

# SAN DIEGO STATE BASKETBALL

15 NCAA Tournament Appearances (10 times in last 14 years) • Record 16-Time Mountain West Conference Champion

Contact: Richard Stern, Assistant Athletic Director - Media Relations (e-mail: [rstern@sdsu.edu](mailto:rstern@sdsu.edu))

## LIVE COVERAGE

### TV/Stream: FS1

Trent Rush (play-by-play)  
Dave Miller (analyst)  
Chirag Devaskar (producer)



### Aztec Radio Network: San Diego Sports 760

(pregame starts at 7 p.m. PT)  
Ted Leitner (play-by-play)  
Jon Schaeffer (pre, half, post)



Live Stats: [GoAztecs.com](http://GoAztecs.com)

SiriusXM: Channel 383 SiriusXM App: Channel 973

## SCHEDULE / RESULTS

Record: 7-2 | Home: 3-0, Away: 1-2, Neutral: 3-0

MW Record: 0-0 | Home: 0-0, Away: 0-0

Date	SDSU	Opp.	Opponent (TV/Stream)	Time/Results
N.6	17/15	CAL STATE FULLERTON (FS1)		W, 83-57
N.10	17/15	at Brigham Young (ESPN+)		L, 65-74
N.14	rv/rv	LONG BEACH STATE (YurView)		W, 88-76
N.17	rv/rv	^vs. Saint Mary's (ESPN+)		W, 79-54
N.19	rv/rv	^vs. Washington (ESPN2)		ot-W, 100-97
N.25	rv/rv	#vs. California (MWN)		ot-W, 76-67
N.27	rv/rv	POINT LOMA NAZARENE (YurView)		W, 71-51
D.1	rv/rv	at UC San Diego (ESPN+)		W, 63-62
D.5		at Grand Canyon (ESPNU)		L, 73-79
D.9		UC IRVINE (FS1)		7:40 p.m. PT
D.19		SAINT KATHERINE (YurView)		7 p.m. PT
D.21		STANFORD (CBSSN)		6 p.m. PT
D.29		at Gonzaga (ESPN2)		6 p.m. PT
J.3		*FRESNO STATE (FS1)		7:30 p.m. PT
J.6		*UNLV (CBS)		1 p.m. PT
J.9		*at San Jose State (CBSSN)		8 p.m. PT
J.13		*at New Mexico (CBS)		TBD
J.17		*NEVADA (CBSSN)		8 p.m. PT
J.20		*at Boise State (CBS)		11 a.m. MT
J.23		*WYOMING (CBSSN)		6 p.m. PT
J.30		*at Colorado State (CBSSN)		7 p.m. MT
F.3		*UTAH STATE (Fox)		12:30 p.m. PT
F.6		*at Air Force (FS1)		8:30 p.m. MT
F.9		*at Nevada (CBSSN)		5 p.m. PT
F.13		*COLORADO STATE (CBSSN)		6 p.m. PT
F.16		*NEW MEXICO (FS1)		7 p.m. PT
F.20		*at Utah State (CBSSN)		7 p.m. MT
F.24		*at Fresno State (CBSSN)		7 p.m. PT
F.27		*SAN JOSE STATE (CBSSN)		8 p.m. PT
M.5		*at UNLV (CBSSN)		8 p.m. PT
M.8		*BOISE STATE (FS1)		7 p.m. PT
M.14		+MWT Quarterfinal (CBSSN)		TBA
M.15		+MWT Semifinal (CBSSN)		TBA
M.16		+MWT Championship (CBS)		TBA

^ - Continental Tires Main Event (Las Vegas, Nev.)

# - SoCal Showcase (San Juan Capistrano, Calif.)

\* - Mountain West Game. + - MW Tournament (Thomas & Mack Center, Las Vegas Nev.)

## GAME 10

No. 25/rv **SAN DIEGO STATE AZTECS** (7-2) vs. **UC IRVINE ANTEATERS** (6-3)

Saturday, December 9 • 7:40 p.m. PT (tip)/possible 5 minute slide • Steve Fisher Court at Viejas Arena • San Diego, Calif.



### SAN DIEGO STATE

Head Coach: Brian Dutcher  
Career Record: 158-49 (7th Season)  
Record at San Diego State: Same  
Record vs. UCI: 2-0



### UC IRVINE

Head Coach: Russell Turner  
Career Record: 271-173 (14th season)  
Record at UC Irvine: Same  
Record vs. SDSU: 0-2

## OFF THE BOUNCE (through the games of December 6)

- Making just its third appearance in Viejas Arena since the 1997-98 season, UC Irvine travels 83 miles south to take on No. 25 San Diego State on Saturday night at Steve Fisher Court.
- The Aztecs and Anteaters are meeting for the 20th time, with San Diego State leading 12-7 in the all-time series, and included in that record the Aztecs have won 8-of-11 at Steve Fisher Court at Viejas Arena. (complete list of results between San Diego State and UC Irvine are listed in the column on page 4)
- When San Diego State tips off against UC Irvine it will play one of the nine teams in the Big West that it has a winning record against, but its 63.2 percent winning percentage (12-7) against the Anteaters is the Aztecs lowest against those nine teams.
- Once again San Diego State's metrics rank among the best in the nation. Through the games of December 6, the Aztecs were ranked No. 26 in the NET, No. 27 in T-Rank, No. 28 in Kenpom, No. 50 in KPI and No. 54 in BPI. San Diego State RPI strength of schedule is No. 5 and its strength of record is No. 36.
- The Aztecs are among the elite programs in the country and that includes winning on its home floor. Since the beginning of the 2009-10 campaign, SDSU has the seventh best home record in the nation, 202-25 (89.0 percent). **Since the start of the 2019-20 campaign, SDSU has lost just five times in 64 games (59-5, 92.2 percent), which is tied for the third best in the nation trailing only Gonzaga (1 loss) and Kansas & Liberty (4 losses) in that time frame.**
- San Diego State, which won both the 2022-23 Mountain West regular season and tournament titles and reached the league tournament championship game for the sixth time in head coach **Brian Dutcher's** six seasons, looks for its unprecedented 17th Mountain West men's basketball title. Entering the 2023-24 season, San Diego State has won nine regular season and seven Mountain West tournament titles.
- For the fifth time since the start of the 2010-11 season, San Diego State opened the season ranked No. 17 in the preseason AP Top 25 Poll and after dropping out for two weeks, returned at No. 25 this week. The Aztecs No. 17 ranking in the initial poll is the second highest in program history, trailing only the 2014-15 preseason poll in which it was No. 16. Since the start of the 2010-11 campaign, SDSU has appeared in the AP poll for 103 weeks, more than any program in the state of California, ahead of UCLA (86 weeks), Saint Mary's (53 weeks), Southern California (38 weeks) and California (11 weeks).
- San Diego State owns a 115-25 record (82.1 percent) since the start of the 2019-20 campaign. That is the fourth best record in the nation trailing only Gonzaga (128-14, 90.1 percent), Houston (125-22, 85.0 percent), & Baylor (113-24, 82.5 percent).
- In its 73-79 loss at Grand Canyon on Tuesday night, San Diego State's senior wing **Micah Parrish** scored 10 points and moved past the 1,000-career points for his college career (1,006). He joined **Darrion Trammell** as the only current Aztecs with at least 1,000-career points. (A list of current SDSU players who have scored at least 700 career-points is located on page 12.)
- Micah Parrish**, a senior wing, finished the Grand Canyon game with 10 points and surpassed the 1,000-career point plateau (389 of his 1,006 points have come as an Aztec). He is one of five Aztecs to reach 1,000-career points since the start of the 2019-20 campaign. Also at Grand Canyon, Parrish equaled his career-high with four steals, a feat he has accomplished twice this season and nine times in his career.

## SERIES INFORMATION

Overall:	San Diego State, 12-7
Current Streak:	San Diego State, W4
In San Diego:	San Diego State, 8-3
In Irvine:	Tied, 4-4
Neutral Sites:	0-0
Last Meeting:	SDSU, 72-69, N.29.22

## A UNICORN

Below is a list of men's basketball players who have, in the history of the NCAA Tournament, scored the game-winning basket in the Final Four, with his team trailing.

Rk.	Player	Yr.	Time Left
1.	Lamont Butler	2023	0.0 sec

## CLASS OF THE MW

The most men's basketball championships (regular-season & tournament) won by current Mountain West teams.

Rk.	Team	Titles
1.	San Diego State	16
2.	New Mexico	8
3.	UNLV	4
4.	Boise State	3
	Nevada	3
	Utah State	3
	Wyoming	3
8.	Air Force	1
	Colorado State	1
	Fresno State	1

## HOME COOKING

Below is a look at the best records in home games since the start of the 2009-10 campaign.

Rk.	Team	W	L	Pct.
1.	Kansas	227	13	.946
2.	Gonzaga	211	14	.938
3.	Belmont	176	17	.912
4.	Kentucky	226	22	.911
5.	Duke	213	22	.906
6.	South Dakota State	172	21	.891
7.	San Diego State	202	25	.890
8.	Arizona	212	29	.880
9.	Murray State	185	27	.873
10.	Saint Mary's	217	33	.868

# San Diego State Aztecs

2023-24 Record: 7-2 (H: 3-0; A: 1-2; N: 3-0) 0-0 MW  
16-Time MW Champions, 15 Postseason Berths in Last 17 Years

- SDSU has won at least 19 games in 18 straight seasons.
- SDSU has advanced to the postseason in 15 of the last 17 seasons in which a champion was crowned (2006 NCAA, 2007-09 NIT, 2010-15 NCAA, 2016 NIT, 2018, 2021-23 NCAA).
- SDSU has won 64 of last 69 games when leading at the half.
- SDSU has won its last 101-of-108 when having a higher FG pct.
- SDSU is 5th nationally in winning percentage (.759) since the beginning of the 2009-10 season.
- Since its founding in 1999, no men's basketball program has won more Mountain West championships (regular-season and tournament) than San Diego State's 16.
- Since 2006, SDSU's 14 appearances in its conference championship game are tied for second most in Division I.

	PPG	RPG	APG	FG	3FG	FT		
<b>2</b> <b>Cade Alger</b> <i>Forward, 6-9, 196, Sr.-SQ</i> <i>Oakdale, Calif. (Ripon Christian HS/Seattle U)</i> <small>(AL-jer)</small>	2023-24 Career	0.0 0.9	0.0 0.2	0.0 0.0	0.0 .474	-. .250	-. .600	Awarded a scholarship prior to the season after three years as a non-scholarship player... After breaking his nose, appeared in 2nd game this year, vs. PLNU... Played in a career-high 9 games in 2022-23 all off the bench... Sank his first two career 3-point FGs vs. CSF (11-7-22) & Occidental (12-2-22)... A career 47.4 percent FG shooter (9-of-19)... Averages 20.0 points, 5.2 rebounds and 1.7 steals per 40 minutes played.
<b>3</b> <b>Micah Parrish</b> <i>Forward, 6-6, 195, Sr.-1L</i> <i>Detroit, Mich. (River Rouge HS/Oakland Univ.)</i> <small>(MIKE-uh)</small>	2023-24 Career	11.0 9.4	4.9 5.0	2.2 1.1	.452 .446	.472 .365	.593 .746	<b>1st double double as an Aztec (15 pts, 10 rebs) at UCSD (12-1-23) - 5th of career; is 1-4 in those games...</b> Multiple steals in 43 games (103 total - 2.4/g)... 5+ rebs 57 times in 107 career games, incl. 6 games in double digits... 17-3 at SDSU w/ 2+ 3FGM... One 1/0 or less in 34 SDSU games (28-6)... Shot .400+ in 61-of-107 games... Equaled CH w/ 5-3-ptrs vs. CSF (11-6-23)... <b>2021-22 Horizon League All-Def. Team</b>
<b>4</b> <b>Jay Pal</b> <i>Forward, 6-9, 185, Sr.-TR</i> <i>Omaha, Neb. (Omaha Central HS/Campbell)</i>	2023-24 Career	2.7 6.6	2.0 4.5	0.9 1.2	10/22 .519	0/3 .279	4/6 .681	SH w/ 6 pts vs. PLNU on 3-of-4 FG... No. 3 in blocks & rebounding in Big South last year... Averaged 12.3 points (58.0% FG) & 6.9 rebounds in 31.1 mins in 2022-23... 32 starts last season was a career-high... Prototypical Aztec wing who can run the floor and score from all three levels... Led SDSU w/ 2 blocks vs. Cal State Fullerton (11-6)... <b>2023 Big South All-Tournament Team.</b>
<b>5</b> <b>Lamont Butler</b> <i>Guard, 6-2, 205, Sr.-3L</i> <i>Moreno Valley, Calif. (Riverside Poly HS)</i>	2023-24 Career	8.1 7.2	2.4 2.3	4.0 2.5	.368 .402	.296 .329	9/24 .693	<b>2023 NCAA All-Tournament Team... 2023 NCAA South Regional All-Tournament Team... 2023-24 Preseason All-MW... 2x MW All-Def. Team...</b> Only player in Final Four history w/a game-winning bucket w/team trailing (vs. FAU, 4-1-23)... SDSU is 24-5 when he has 10+ pts... Matched CH w/ 7 assists vs. Cal State Fullerton (11-6-23)... SDSU is 26-4 when he has at least 4 assists... Is avg. a CH 4.0 assists/gm. this season.
<b>10</b> <b>BJ Davis</b> <i>Guard, 6-2, 160, Fr.-HS</i> <i>Modesto, Calif. (Modesto Christian HS)</i>	2023-24 Career	0.4 0.4	0.0 0.0	0.0 0.0	0/7 0/7	0/6 0/6	2/2 2/2	Made first bucket of career vs. PLNU (11/27)... A 4-star recruit ranked No. 17 PG in the nation by 247Sports.com... Completed HS career with more than 1,400 pts, 500 rebs & 400 assists... As a senior averaged 18.4 pts, 5.8 rebs, 4.4 assists & 1.9 steals... Sac-Joaquin Section Division I champs, named a California All-State third-team honor-ee, Sac-Joaquin Section co-MVP, and <i>Sacramento Bee</i> Player of the Year as a senior.
<b>11</b> <b>Demarshay Johnson Jr.</b> <i>Forward, 6-9, 205, So.-SQ</i> <i>Richmond, Calif. (Salesian College Prep)</i>	2023-24 Career	0.0 0.7	1.7 0.8	0.0 0.1	0/1 3/6	-. 2/5	0/3 2/5	Set CHs in pts (8), rebs (3) assists & block (1) vs Occidental (12-2-22)... 3-star recruit out of HS & ranked the No. 27 center in the nation by 247Sports.com... Was 101-12 in his HS career, including a 37-0 record in Tri-County Athletic League contests... Was back-to-back (Fr. & So. yr) CIF North Coast Section Division III champion... In first three HS yrs, Salesian HS finished ranked No. 16, No. 14 & No. 31 nationally, respectively.
<b>12</b> <b>Darrion Trammell</b> <i>Guard, 5-10, 175, Sr.-1L</i> <i>Marin City, Calif. (Saint Ignatius HS/CCSF/Seattle U)</i> <small>(DAIRY-on TRAH-mel)</small>	2023-24 Career	6.3 14.3	2.3 3.1	3.3 4.2	.294 .389	.269 .331	13/19 .812	<b>NCAA Tournament South Region Most Outstanding Player... 11.2 pts (38.9 FG%), 3.8 rebs in 2023 NCAA Tourney... Hit GW FT vs. Creighton to send SDSU to Final Four...</b> The only player under 5-11 in MW w/ at least 110 assists, 50 stls and four blks in 2022-23 & only 1-of-6 to accomplish it nationally... In 100 career gms: 10+ point gms: 69; 20+ point gms: 26... 3+ assists in 70 of 100 gms (51-19 record).
<b>13</b> <b>Jaedon LeDee</b> <i>Forward, 6-9, 240, Sr.-1L</i> <i>Houston, Texas (The Kinkaid School/Ohio State/TCU)</i> <small>(JAY-din)</small>	2023-24 Career	22.8 6.3	10.3 4.1	1.4 0.5	.563 .508	7/18 .206	.757 .730	<b>No. 6 scorer in the nation (22.8 ppg)... 20 10+pts gms at SDSU (48 gms)/8 in 79 games at OSU &amp; TCU... Main Event MVP &amp; 4 National Player of the Week honors (11/20)...</b> Hit .500+ FG in 63 career games... One turnover or less in 110-of-127 gms... 27-4 at SDSU when he has 5+ rebs... 8 career double double, all w/SDSU & 6 in 9 games of the year... <b>Off to best SDSU 9-game scoring start since at least 1996-97.</b>
<b>14</b> <b>Reese Waters</b> <i>Guard, 6-6, 212, Jr.-TR</i> <i>Long Beach, Calif. (St. Bernard HS/Southern Calif.)</i>	2023-24 Career	14.4 7.1	3.6 2.3	1.4 0.8	.433 .434	.421 .366	1.000 .854	<b>No. 1 FT percentage shooter in the nation with the most attempts with out a miss (36-of-36)...</b> Has 24 career 10+ point games & team is 17-7 (6-2 at SDSU)... Has reached double figure scoring in 8-of-9 at SDSU (avg. 14.4 ppg)... 8 starts as an Aztec are a career high... 15-3 in career when he hits multiple 3-ptrs (5-0 at SDSU)... <b>2022-23 Pac-12 Sixth Player of the Year.</b>
<b>21</b> <b>Miles Byrd</b> <i>Guard, 6-7, 185, So.-SQ</i> <i>Stockton, Calif. (Lincoln HS)</i>	2023-24 Career	2.8 3.4	2.3 1.6	1.2 1.3	5/20 .364	2/16 4/23	5/7 6/9	Set CHs in pts (8) & assts (6) vs Occidental w/ 6 assts equal 2nd most for Frosh in the Dutcher/Fisher era (Chase Topley 9 pts on 12/31/09)... CH 3 boards vs. CSF, CAL & GCU... <b>4-star prospect rated No. 89 nationally, No. 20 shooting guard &amp; No. 10 overall in Calif...</b> Sr. yr. avg 17.2 pts, 5.2 rebs, 3.3 assists, 2.8 steals and 1.2 blocks... 1st tm All-NorCal, all-state CalHSports, SacHSsports PoY & Tri-City All MVP & PoY.
<b>25</b> <b>Elijah Saunders</b> <i>Forward, 6-8, 225, So.-SQ</i> <i>Phoenix, Ariz. (Sunnyslope HS)</i> <small>(ee-LIE-zha SAWN-ders)</small>	2023-24 Career	8.3 3.6	4.9 2.4	1.0 0.7	.448 .408	.385 .324	13/14 15/20	9 starts this year are a CH... 4 blocks vs. SMC are a team-high & most since Nathan Mensah swatted five vs. Ala. in the Sweet 16... 1st three 10+ scoring gms. have come this season... <b>4-star prospect, 1,000-pt scorer &amp; McDonald's All-American nominee...</b> As a HS Jr. & Sr., earned back-to-back Conference 6A Player of the Year, 6A Southwest Section Player of the Year, and Arizona Republic All-Arizona Team honors.
<b>40</b> <b>Miles Heide</b> <i>Forward, 6-10, 224, Fr.-HS</i> <i>North Bend, Wash. (Mount Si HS)</i> <small>(HIGH-dee)</small>	2023-24 Career	2.6 2.6	1.9 1.9	0.3 0.3	11/17 11/17	0/2 0/2	1/4 1/4	A 3-star recruit ranked the No. 32 power forward in the nation by 247Sports.com... <b>2022-23 4A KingCo Player of the Year...</b> As a senior averaged 17.4 pts (.687 FG), 13.4 rebs, 2.0 blks... In 3 varsity seasons (not including 2020-21 due to COVID-19 pandemic) went 76-9, incl. 44-1 in league play & won three 4A KingCo titles... State champs in 2020, runner up in 2022 & 4th in 2023.

**HC** **Brian Dutcher**  
7th year Head Coach / 158-49  
25th season at SDSU / 35th seasons overall

- The only first year coach in the country to guide his team to the NCAA tournament in 2017-18 season.
- At least 21 victories in each of his first 6 seasons as HC.
- A member of all of SDSU's record 16 MW championships.
- Helped Michigan to 3 NCAA national championship game appearances, incl. the program's first national title in 1989
- His teams are 129-10 when owning a higher FG. Pct.
- His teams are 103-9 when the opponent shoots 40 pct. or less from the floor.
- His teams are 86-10 at home & 59-5 in its last 64 gm gms.

RED indicates probable starter, BLACK indicates reserve, GOLD indicates player is injured and is not expected to play. Shooting percentages are calculated once 25 attempts are made in a category.

## SCHEDULE/RESULTS

Date	Opponent (Television/Stream)	Note
Oct. 30	CSU SAN MARCOS (exhibition)	W, 81-50 » The Aztecs and Cougars met for the first time despite being only 31 miles apart, and SDSU won its 30th consecutive exhibition game.
Nov. 6	CAL STATE FULLERTON (FS1)	W, 83-57 » San Diego State is 24-10 all-time against CSF; on its home floor SDSU is 15-4 against the Titans, incl. an 80-57 victory last season.
Nov. 10	at Brigham Young (ESPN+)	L, 65-74 » San Diego State is 4-31 in games at the Marriott Center; overall Coach Dutcher is 3-3 vs. the Cougars.
Nov. 14	LONG BEACH STATE (YouTube)	W, 88-76 » SDSU is 22-10 at home against the Beach, including wins in 10-of-the last 11 at home since 1978 & are 8-0 in the Dutcher/Fisher Era vs. LBSU.
Nov. 17	^vs. Saint Mary's (ESPN+)	W, 79-54 » Aztecs are one of two teams since the start of 2010-11 to hand Saint Mary's multiple 23 point or worse losses (also: Gonzaga)
Nov. 19	^vs. Washington (ESPN2)	ot-W, 100-97 » SDSU & Washington are tied 3-3 in the all-time series, and the Aztecs move to 2-0 in the program's last two meetings.
Nov. 25	#vs. California (MWN)	ot-W, 76-67 » The Aztecs are 8-6 vs. California all-time incl. three neutral site wins.
Nov. 27	POINT LOMA NAZARENE (YouTube)	W, 71-51 » San Diego State is 10-5 all-time vs. PNLU, but 9-1 at home against the Sea Lions. Since moving to DI, SDSU is 3-0 w/ a 19-pt win margin vs. PNLU.
Dec. 1	at UC San Diego (ESPN+)	W, 63-62 » SDSU leads 14-0 in the all-time series and is 3-0 w/ UCSD as a Division I opponents, including 1-0 at UC San Diego.
Dec. 5	at Grand Canyon (ESPN2)	L, 73-79 » Return game from 2019; Aztecs trail 1-4 in the series incl. losses of 74-79 (12-7-16) & 73-79 (12-5-23) in appearances at GCU.
Dec. 9	UC IRVINE (FS1)	7:40 p.m. PT » SDSU is 12-7 all-time & 8-3 in home games vs. the Anteaters, but have met only twice since 1997, both resulting in Aztec victories.
Dec. 19	SAINT KATHERINE (YouTube)	7 p.m. PT » SDSU is 2-0 vs. the Firebirds and the last matchup, on 12-2-20, resulted in a 42-point 83-41 win in Viejas
Dec. 21	STANFORD (CBSN)	6 p.m. PT » SDSU is 1-4 vs. the Cardinal after a 74-62 victory at Stanford last season; this will be the first time Stanford has played at SDSU since 1997.
Dec. 29	at Gonzaga (ESPN2)	6 p.m. PT » The series is ties 2-2 w/ SDSU is 1-1 in games in Spokane. First meeting since a 72-70 SDSU win at Viejas on Dec. 21, 2017.
Jan. 3	*FRESNO STATE (FS1)	7:30 p.m. PT » SDSU leads 70-56 in the all-time series, are 41-20 in San Diego, and has won eight straight vs. Fresno State, regardless of location.
Jan. 6	*UNLV (CBS)	1 p.m. PT » Aztecs are 8-1 in the last 9 vs. UNLV in VA; Had gone 342 days w/o a loss & had a 26-game win streak snapped by UNLV in Viejas (2-22-20).
Jan. 9	*at San Jose State (CBSN)	8 p.m. PT » SDSU has won 11 straight, is 12-0 in VA and 32-8 in San Diego against the Spartans. Last SJSU win in San Diego was Feb. 27, 1997.
Jan. 13	*at New Mexico (CBS)	11 a.m./noon MT » Aztecs' last 2 games at NM; a 28-point win (85-57 on 1-29-20), SDSU's largest in The Pit in 43 games & Lamont Butler buzzer-beater last year.
Jan. 17	*NEVADA (CBSN)	8 p.m. PT » SDSU is 11-0 vs. Nevada in Viejas Arena in the MW era and is 13-1 all-time at home vs. the Wolf Pack.
Jan. 20	*at Boise State (CBS)	11 a.m. MT » SDSU is 4-7 all-time in Boise incl. a 60-66 loss last year in one of the team's only two true road losses.
Jan. 23	*WYOMING (CBSN)	6 p.m. PT » Aztecs are 31-11 vs. the Cowboys in San Diego incl. 18-5 in VA. SDSU has won 15 straight in VA and has not lost at home since 2007 vs. Wyo.
Jan. 30	*at Colorado State (CBSN)	7 p.m. MT » SDSU is 12-5 in its last 17 at CSU incl. a 4-1 record in Moby Arena in the last five & 3 of those 4 Aztec wins have been by double digits.
Feb. 3	*UTAH STATE (Fox)	12:30 p.m. PT » SDSU is 9-0 vs. Utah State at home since the Aggies joined the MW in '13-14 & seven of those nine wins are by double digits.
Feb. 6	*at Air Force (FS1)	8:30 p.m. MT » The Aztecs are 24-17 all-time at USAFA; Aztecs are 7-2 in the last nine visits to Clune Arena, including wins in its last four in a row, all by double digits.
Feb. 9	*at Nevada (CBSN)	5 p.m. PT » Last year's loss in Reno snapped a 9-game win streak, regardless of location; Overall SDSU is 7-6 in games in Reno & 6-5 in Lawlor.
Feb. 13	*COLORADO STATE (CBSN)	6 p.m. PT » SDSU has won 11 of the last 13 regardless of location & swept (3-0) last season's meetings; 20-4 vs. Colorado State all-time in Viejas Arena .
Feb. 16	*NEW MEXICO (FS1)	7 p.m. PT » The Aztecs 19.4 average margin of victory since 2019-20 is largest by any opponent in at least 25 years; 7-2 in last nine vs. UNM at home.
Feb. 20	*at Utah State (CBSN)	7 p.m. MT » SDSU is 5-4 at USU in the MW era & snapped the Aggies 3-game win streak in Logan, its longest losing streak on the USU home floor.
Feb. 24	*at Fresno State (CBSN)	7 p.m. PT » SDSU is 10-4 in Save Mart Center and has won the last five including a 45-43 rock fight-win last year in Fresno.
Feb. 27	*SAN JOSE STATE (CBSN)	8 p.m. PT » The Aztecs are 32-8 all-time vs. SJSU at home incl. 12-0 at VA and are 18-1 in their last 19 regardless of location, including 11 in a row.
March 5	*at UNLV (CBSN)	8 p.m. PT » Aztecs 21-2 in last 23 vs. UNLV (any location); SDSU 13-1 in its last 14 games vs. UNLV at Thomas & Mack Center
March 8	*BOISE STATE (FS1)	7 p.m. PT » San Diego State is 8-3 all-time at home against the Broncos & its 20-pt loss at VA last year, is its second worst MW road loss since 2013-14.

### Mountain West Championship (Thomas & Mack Center; Las Vegas, Nev.)

March 13	First Round (MWN)	TBA	» The Aztecs will be in search of their eighth Mountain West tournament championship.
March 14	Quarterfinal (CBSN)	TBA	» San Diego State has won tourney titles in 2002, 2006, 2010, 2011, 2018, 2021 & 2023.
March 15	Semifinal (CBSN)	TBA	» SDSU is 40-16 (.714) all-time at the MW Championship, representing the best overall record in league history.
March 16	Championship (CBS)	TBA	» San Diego State has won a Mountain West-high 16 conference crowns (regular season, tournament).

^ - Continental Tires Main Event (Las Vegas, Nev.). # - SoCal Showdown (San Juan Capistrano, Calif.). \* - Mountain West game. MW bye dates are Saturday, January 27 and March 2. SDSU will play single MW games vs. Wyoming and at Air Force. All times local to the site. Games and times are subject to change.

- Junior wing **Reese Waters** finished the Grand Canyon game with his eighth 10-plus point effort (11 points) this season. Included in his scoreline, he was 6-of-6 from the charity stripe and is one of five players nationally who have not missed a free throw this season. He is 36-of-36 and is the only player to be perfect from the line with a minimum of 30 free throw attempts.
- Senior guard **Lamont Butler** had six assists, one turnover and scored six points at Grand Canyon. It marked the first time an Aztec had at least six assists with one or fewer turnovers this year and was the third time he has done it in his college career.
- Senior forward **Jaedon LeDee** recorded his sixth double double of the season (No. 2 in the country) finishing with 24 points and 10 boards at Grand Canyon. The Houston native's six double doubles in nine games this season are already halfway to the program's single-season top-10 in the category (T-No. 9 - 12). His six double doubles are the most in a season since Jalen McDaniels totaled 11 in the 2018-19 season and the single-season program record for double doubles is 23 which both Michael Cage and Kawhi Leonard achieved in 1983-84 and 2010-11, respectively. In nine games, he has drawn 73 fouls, an average of 8.1 per game, and nationally ranks No. 7 in free throw attempts (74) and No. 8 in free throws made (56).
- **Darrion Trammell**, a senior guard playing in his 100th career-college game, scored in double figures at Grand Canyon. It was the first time this season he was in double digits, the 19th time as an Aztec and 68th in his career.
- **Brian Dutcher** is in his seventh season as San Diego State's head coach and his 25th season on the Aztec sidelines. In his six-plus seasons as head coach, he has led the Aztecs to five conference titles, six Mountain West championship game appearances, a 157-49 (.762) overall record, the 2023 NCAA national championship game, has been named the national coach of the year, and twice the Mountain West Conference Coach of the Year.

### BIG NOTES

- At Grand Canyon, **Micah Parrish** surpassed the 1,000-career point plateau with a 3-pointer with 3:45 to play in the first half and finished the game with a total of 10 points and sits at 1,006 points for his career.
- With 24 points and 10 rebounds at Grand Canyon, **Jaedon LeDee** recorded a double-double for the sixth time this season and eighth time

## MEDIA RELATIONS

### MEDIA RELATIONS OFFICE

Fowler Athletics Center  
5302 55th Street, Suite 3014  
San Diego, CA 92182  
Office: 619.594.5547  
Fax: 619.582.6541

### RICHARD STERN

#### Assistant Athletic Director - Media Relations

Coaching Staff & Player Interviews  
E-Mail: [rstern@sdsu.edu](mailto:rstern@sdsu.edu)  
Office: 619.594.4348

## STAY CONNECTED

- Athletics Website: [goaztecs.com](http://goaztecs.com)
- Twitter: [@GoAztecs](https://twitter.com/GoAztecs) / [@Aztec\\_MBB](https://twitter.com/Aztec_MBB)
- Facebook: [facebook.com/goaztecs](https://facebook.com/goaztecs) / [AztecMBB](https://facebook.com/AztecMBB)
- Instagram: [@goaztecs](https://instagram.com/goaztecs) / [aztec\\_mbb](https://instagram.com/aztec_mbb)
- YouTube: [youtube.com/goaztecscom](https://youtube.com/goaztecscom)

## SERIES VS. UC IRVINE

Series: San Diego State leads 12-7

Home (Viejas Arena) .....	8-3 (2-0)
Away (Bren Events Center).....	4-4 (1-2)
Neutral .....	0-0 (0-0)
SDSU as Top 25 Team.....	0-0
vs. Top 25 UC Irvine Team.....	0-0
Dutcher vs. UC Irvine .....	2-0

Date	SD	UCI	Location	Score
M.8.68	'''	San Diego (SR)	L	69-78
F.25.69		Irvine	L	56-89
D.13.69		San Diego (PG)	W	80-68
F.6.71		Irvine	W	71-67
D.22.71		Irvine (UC)	L	77-83
F.15.72		San Diego (SA)	W	109-95
J.19.78	*	San Diego (SA)	W	90-65
F.18.78	*	Irvine	W	48-42
M.12.82	~	San Diego (SA)	L	69-70
D.3.83		San Diego (SA)	L	76-79
N.29.84		Irvine (so)	W	86-77
D.2.88		San Diego (SA)	W	102-88
D.16.89		Irvine	L	62-75
D.15.90		San Diego (PG)	W	87-73
N.30.91		Irvine	L	64-79
N.22.96		San Diego (SA) (so)	W	100-88
D.13.97		Irvine	W	69-66
N.27.20		San Diego (VA) (d)	W	77-58
N.29.22		San Diego (VA)	W	72-69

\* - conference game, so - season opener, d - day game, VA - Viejas Arena, SA - Sports Arena, PG - Peterson Gym, UC - UC Irvine Tournament, SR - Semifinal Regional, ''' - NCAA DII Tournament, ~ - NIT

## SERIES HISTORY VS. BIG WEST

vs. CURRENT MEMBERSHIP

vs. Big West: 239-122 (H: 157-48, A: 81-73, N: 1-1)

Streak: W37 (last: D.1.23 at UC San Diego)

	W	L
Cal Poly	36	16
Cal State Fullerton	24	10
CSUN	20	6
Hawai'i	19	27
Long Beach State	40	22
UC Davis	3	0
<b>UC Irvine</b>	<b>12</b>	<b>7</b>
UC Riverside	12	0
UC San Diego	14	0
UC Santa Barbara	59	34
<b>TOTAL</b>	<b>239</b>	<b>122</b>

## 30-WIN SEASONS IN CALIFORNIA (since 2010-11)

California schools that have compiled 30 win seasons since the start of the 2010-11 campaign.

### San Diego State (4)

34-3 (2010-11)  
31-5 (2013-14)  
30-2 (2019-20)  
32-7 (2022-23)

### Saint Mary's (1)

30-6 (2017-18)

### UCLA (2)

31-5 (2016-17)  
31-6 (2022-23)

in his career and all have come while at SDSU. His six double doubles are the most in a season for an Aztec since Jalen McDaniels had 11 in 2018-19.

- **Micah Parrish** (15 points, 10 rebounds) and **Jaedon LeDee** (13 points, 10 rebounds) finished the UC San Diego game with double doubles. It marked the 54 time since 1979 that two Aztecs had a double double in the same game and first since Winston Shepard (20 points, 10 rebounds) and Malik Pope (10 points, 12 rebounds) did it against Washington on March 21, 2016, in the second round of the 2016 NIT.
- **Jaedon LeDee** recorded his fifth double-double (13 points & 10 rebounds) and made the game winning shot against UC San Diego as time expired and off his 10th rebound of the game.
- San Diego State moved to 102-60 (.630) in true road games with its 63-62 win at UC San Diego, since the start of the 2009-10, season which is the sixth best record in the nation in that timeframe.
- With its win at UC San Diego, San Diego State moves to 138-35 (.798) against Division I teams in California since the start of 1999-00.
- Through eight games, junior wing **Reese Waters** is perfect from the free throw line (30-of-30) to be tied with eight other Division I players who have yet to miss a shot from the charity stripe with a minimum of 15 attempts...however no player in the nation besides Waters has made as many as 27 free throws with a miss.
- Against Point Loma Nazarene, forward **Jaedon LeDee** recorded a double-double in the first half and finished with 15 points and 13 rebounds overall for his fourth double-double in seven games this season.
- Versus Washington & California, San Diego State wins back-to-back overtime games for the first time since Dec. 21, 1993 vs. CSUN & Dec. 23, 1993 at Loyola Marymount.
- Versus Washington & California, San Diego State played in back-to-back overtime games for the first time since Feb. 12, 2005 vs. UNLV & Feb. 19, 2005 at Colorado State.
- **Reese Waters** was named the SoCal Showcase MVP; scored a career-high 24 points and grabbed a career-best seven rebounds while also going 10-of-10 from the charity stripe vs. California.
- Against Washington, **Jaedon LeDee** became the first Aztec since at least 1996-97 to have at least 34 points and 17 rebounds in a game and is the only player in Mountain West history to do it and shoot at least 50.0 percent.
- Following the Washington game, **Jaedon LeDee** was the second Division I player over the last 10 seasons to score 20+ points on at least 55.0 percent shooting in the first five games of a season, joining Obi Toppin in 2019-20 enroute to the Wooden Award.
- Against Washington, San Diego State was the only team in the nation with a combined top-25 offense, top-25 defense and top-100 strength of schedule, according to Kenpom.
- SDSU defeated Washington 100-97, the last time San Diego State gave up at least 97 points and won was a 123-103 victory over U.S. International on February 27, 1991.
- San Diego State won the Continental Tire Main Event (CTME) championship and has won the tournament title in three of its four appearances in MTEs in Las Vegas. (also: 2010 Las Vegas Holiday Hoops Classic & 2019 Continental Tire Las Vegas Invitational and was the runner up at the 2015 Continental Tire Las Vegas Invitational).
- **Jaedon LeDee** was named the Tournament MVP and along with **Micah Parrish** were selected for the all-tournament team at the Continental Tire Main Event.
- **A day after being named the CTME Most Valuable Player, LeDee was honored as the Mountain West Player of the Week and earned National Player of the Week distinction by NCAA March Madness National, the Lute Olson Award, Oscar Robertson Award and ESPN.**
- Following the Saint Mary's game, San Diego State was one of just two teams which had handed the Gaels multiple 20-plus point beatings since Feb. 23, 2001 (also: Gonzaga).

## PERFECT FROM THE LINE

Junior wing Reese Waters is off to a nice start from the line, going 36-of-36 in the team's eight games.

- **Nationally through the games of Dec. 6, five players are perfect from the free throw line, but Waters is the only one who has made at least 30 free throws without a blemish.**
- Since the start of the 1999-00 season, only two players have been perfect from the line for a season on a minimum of 30 attempts...the Citadel's Matt Frierson and Wichita State's Connor Frankamp.
- Frierson ended the 2018-19 campaign 44-of-44 on free throw attempts, but through his first eight games was 10-of-10.
- In 2017-18, Frankamp finished 35-of-35 from the stripe and was 9-of-9 through his first eight contests.
- In available records, no Aztec has finished a season without a miss. The single-season free throw percentage leader at San Diego State is Kim Goetz who was 74-of-82 (90.2 percent) from the charity stripe in the 1978-79 campaign.

## CALIFORNIA DREAMIN' FOR SDSU...CALIFORNIA NIGHTMARE FOR IN-STATE OPPONENTS

- Since the start of the Coach Dutcher/Fisher era (1999-2000), the Aztecs are 138-35 (.798) against 24 of the other 25 current Division I schools in California (SDSU has not played Cal Baptist), and have a winning record against all but four of those 24 opponents.
  - In the last 98 home games against those same 24 opponents, and starting in 1999-00, San Diego State is 89-11 (.890).
  - In program history against the 24 schools, the Aztecs are 472-325 (.592) overall.
- San Diego State has already defeated in-state foes Cal State Fullerton, Long Beach State, Saint Mary's, California, and UC San Diego and still has games vs. UC Irvine (12/9), vs. Stanford (12/21), vs. Fresno State (1/3), at San Jose State (1/9), at Fresno State (2/24) & vs. San Jose State (2/27).

## CHECK THE COLLAR

If you look closely at the back of the Aztecs uniforms, you'll notice a silver tag on the collar, and here is what it signifies:

- On the outside of the tag is the intertwined San Diego State SD logo and on the inside of the collar is the term "Elite."
- The collar tags are given by Nike to signify a team that has participated in the Final Four.
- The Aztecs will wear the tag on their home, away and N7 jerseys.

## PARRISH SURPASSES 1,000 POINTS

When the Aztecs played at Grand Canyon on Dec. 5, senior wing Micah Parrish started the game with 996-career points and with 10 points in the game enters the UC Irvine matchup with 1,006-career points.

- Parrish is the fifth player to reach 1,000-career points while wearing an Aztec kit since the start of the 2019-20 season. (also: Malachi Flynn & Matt Mitchell in 2019-20, Jordan Schakel in 2020-21 and Matt Bradley in 2022-23). Note: Flynn scored 564 of his 1,355-career points while at SDSU, Bradley who scored 2,322-career points had 1,033 at San Diego State and 1,289 at California and Parrish has scored 389 in Scarlet and Black & 617 at Oakland.

## STREAKS ON THE LINE FOR THE AZTECS ON SATURDAY

When the Aztecs play at Grand Canyon on Tuesday here are the streaks that are on the line for SDSU:

- 42-game win streak when shooting 50 percent or better.
- 29-game win streak when scoring between 80-89 points.
- 27-game win streak when attempting more free throws than its opponent.
- 23-game win streak when holding its opponent 40.0 percent or less shooting from the floor.
- 18-game win streak when wearing white uniforms.
- 16-game win streak when outrebounding its opponent.
- 13-game win streak when leading with five minutes to play.
- 12-game win streak when leading at the half.
- 9-game win streak when playing at Steve Fisher Court at Viejas Arena.
- 9-game win streak in games played on Saturday.
- 4-game win streak against UC Irvine.

## HOME COURT ADVANTAGE

San Diego State has advanced to the NCAA tournament 10 of the last 12 seasons in which a national championship has been crowned, and has an NIT national semifinalist appearance during that span as well. One reason for the success is that Viejas Arena is a very tough place for opponents. Since the start of the 2009-10 campaign, San Diego State has the seven-highest winning percentage in the country, amassing a 202-25 home record, winning 89.0 percent of its home games during that span.

In the midst of the 2023-24 season, here are a few of the categories to keep an eye on.

- In its last 238 home games, San Diego State has compiled a 212-26 mark (89.1 percent), including a 111-12 record (90.2 percent) in its last 123 home games against non-conference competition.
- **Since the start of the 2002-03 season, San Diego State has a 145-30 (82.9 percent) home record against conference opponents.**
- Since the start of the 2012-13 campaign, the Aztecs are 157-21 (88.2 percent) at home, including a 70-9 (88.6 percent) record in non-conference home contests during that stretch and 67-7 (90.5 percent) against non-top 25 non-conference foes.
- The Aztecs are 77-11 (87.5 percent) in their last 88 conference home games and 74-9 (89.2 percent) in their last 83 non-conference home games.

## MORE HOME COOKING

- In the last 62 home games, San Diego State is 57-5, with an average scoring margin of +16.5 points in those victories. In 44 of those 57 home wins, the game was decided in the Aztecs' favor by at least nine points.
- The Aztecs current 16-game non-conference home court win streak, started on November 9, 2021, against UC Riverside, equals the second-longest in school history; a win streak that began on February 2, 1966 and ran to December 23, 1968.
- **San Diego State is 68-6 in its last 74 home games dating back to January 1, 2019.**
- **The Aztecs are 47-5 in their 50 Mountain West Conference home games since January 24, 2018.**
- San Diego State has never had an undefeated home season as a Division I program. The last time the Aztecs made it through the home portion of the schedule unscathed was 1966-67. That season, San Diego State went 16-0 at home enroute to a 24-5 record. In the Division I era, SDSU has ended the home portion of its schedule with a single loss on nine occasions (1977-78, 2009-10, 2010-11, 2012-13, 2013-14, 2014-15, 2019-20, 2021-22 and 2022-23).

## DUTCHER KEEPS THE BALL ROLLING...AND ROLLING

Brian Dutcher has been on The Mesa for now 25 seasons, 18 of them as the top man on San Diego State Hall of Fame Head Coach Steve Fisher's bench. In that time, he's experienced 544 victories, 16 Mountain West titles and helped the Aztecs to 17 postseason tournaments, including 12 NCAA appearances, a three of Sweet 16 berths (2011, 2014, 20223) and last season past the Sweet 16, to the Elite 8, Final Four and 2023 national championship game.

- Since his ascension to the top job, prior to the 2017-18 season, he has captured six Mountain West crowns and guided his team to the championship game in the league tournament each of his first six years.
- In his inaugural campaign, in 2017-18, he was the only first-year Division I head coach to guide his team to the NCAA Tournament.
- He is the only head coach in program history to win at least 21 games in each of his first six seasons.
- His 151 wins in his first six seasons are a program record for victories in a coach's first six campaigns.
- **His 158 wins to date are the most of any head coach who started at his current institution at the start of the 2017-18 season.**
- Dutcher is the No. 24-ranked head coach in the nation according to *CBSSport.com* top-25 and 1 coaches' rating.

## KEYS TO VICTORY

- San Diego State is 6-0 this season when leading at the half. (SDSU is 197-24 (.891) in the last 221)
- San Diego State is 6-0 this season when leading with five minutes to play. (SDSU is 395-15 (.963) in the last 410)
- San Diego State 3-1 this season when scoring first. (SDSU is 224-57 (.797) in the last 281)
- San Diego State is 5-0 this season when it outrebounds its opponent. (SDSU is 256-38 (.871) in the last 294)
- San Diego State is 6-0 this season when it attempts more free throws than its opponent. (SDSU is 241-33 (.880) in the last 274)
- San Diego State is 5-1 this season when it shoots a higher field goal percentage. (SDSU is 291-19 (.939) in the last 310)
- San Diego State is 5-0 this season when its opponent shoots 40% or lower. (SDSU is 311-39 (.889) in the last 350)
- San Diego State is 3-0 this season when it holds its opponent to under 60 points. (SDSU is 94-7 (.930) in the last 101)
- San Diego State is 4-2 this season when it commits fewer turnovers than its opponent. (SDSU is 153-29 (.841) in the last 182)

## HOW WE WIN

For San Diego State, defense is the calling card. Following the games of Dec. 6, SDSU is ranked No. 28 in KenPom's Adjusted Defensive Efficiency.

- San Diego State has won 94 of its last 101 games (94-7; 93.0 percent) when holding its opponent to less than 60 points.
- San Diego State is 84-4 (95.5 percent) the last 88 times it has outrebounded its opponent.
- San Diego State has won 195 of its last 223 games (195-28; 87.4 percent) when it limits its opponent to 30.0 percent or less from 3-point range.
- In its last 409 games in which it has forced at least 10 turnovers, San Diego State has won 326 times (326-83; 79.7 percent).

## AZTEC COACHING STAFF

### HEAD COACH

#### BRIAN DUTCHER

- **Seventh season as head coach (158-49 record)**
- 25th year at San Diego State
- 1989 NCAA Champion
- 4 NCAA title game appearances
- 20 NCAA tournament appearances
- 16-time Mountain West champion
- 2020 *USA Today* National Coach of the Year
- 2020 & 2021 MW Coach of the Year (coaches & media)
- 2020 & 2021 NABC District 17 Coach of the Year
- 2020 USBWA District IX Coach of the Year

### ASSISTANT COACH

#### DAVE VELASQUEZ

- **22nd season at San Diego State / 11th as AC**
- Started as a student manager in 2002-03, then head manager, walk-on, scholarship athlete, director of player development and now AC

### ASSISTANT COACH

#### CHRIS ACKER

- **5th season with San Diego State**
- 9th year as a Division I AC
- Was 92-9 in six years as HC at Citrus College in Los Angeles
- Won a state title w/Citrus College in 2008
- Played professionally both internationally and domestically

### ASSISTANT COACH

#### JAYDEE LUSTER

- **3rd season with San Diego State**
- 8th as a Division I AC

## ELITE LEADERS

Through his first six-plus seasons, head coach Brian Dutcher has led the Aztecs to 158 wins, the most by any SDSU coach in the 102+ seasons of basketball on The Mesa.

Since the start of the 2017-18 season only two first time head coaches who were hired that year, have amassed at least 140 victories:

1. Brian Dutcher, San Diego State (158)
2. Bob Richey, Furman (143)

## AP APPEARANCES (since 2010-11)

California schools ranked by total number of appearances.

Rk.	Team	No.
1.	San Diego State	103
2.	UCLA	86
3.	Saint Mary's	53
4.	USC	38
5.	California	11

## 2023-24 MW STANDINGS (through Dec. 6)

	Conference			Overall		
	W	L	Pct.	W	L	Pct
Colorado State (13/12)	0	0	.000	9	0	1.000
Nevada (rv/rv)	0	0	.000	7	0	1.000
Utah State	0	0	.000	8	1	.889
New Mexico	0	0	.000	8	1	.889
San Diego St. (25/rv)	0	0	.000	7	2	.778
Air Force	0	0	.000	7	2	.778
Boise State	0	0	.000	5	3	.625
Wyoming	0	0	.000	5	3	.625
Fresno State	0	0	.000	4	4	.500
San Jose State	0	0	.000	5	5	.500
UNLV	0	0	.000	3	3	.500

## MOUNTAIN WEST PLAYER OF THE WEEK

Nov. 13	Kenan Blackshear, Gr., G, Nevada (Freshman) Cam Manyawu, F, Wyoming
Nov. 20	Jaedon LeDee, Sr., F, San Diego State (Freshman) JT Toppin, F, New Mexico
Nov. 27	Isaiah Stevens, Gr., G, Colorado State (Freshman) JT Toppin, F, New Mexico
Dec. 4	Isaiah Stevens, Gr., G, Colorado State (Freshman) Tru Washington, G, New Mexico

## 2023-24 MW PREDICTED ORDER OF FINISH

Place	Team	Points (1st place votes)
1.	San Diego State	333 (25)
2.	Boise State	299 (4)
3.	New Mexico	278 (1)
4.	Nevada	240 (1)
5.	Colorado State	218
6.	UNLV	199
7.	San Jose State	124
8.	Fresno State	115
9.	Utah State	105
10.	Wyoming	74
11.	Air Force	61

## 2023-24 MW PRESEASON AWARDS

### Preseason All-Conference Team

Lamont Butler, Sr., G, San Diego State  
 Isaiah Stevens, Gr., G, Colorado State  
 Jamal Mashburn Jr., Sr., G, New Mexico  
 Jaelen House, Gr., G, New Mexico  
 Tyson Degenhart, Jr., F, Boise State

### Preseason Player of the Year

Isaiah Stevens, Gr., G, Colorado State

### Preseason Newcomer of the Year

Reese Waters, Jr., G, San Diego State

### Preseason Freshman of the Year

Dedan Thomas Jr., G, UNLV

- San Diego State is 59-10 (85.5 percent) in its last 69 games in which it had blocked at least three shots.
- San Diego State has won 31 of its last 35 games (31-4; 88.6 percent) when it limits its opponent to five or fewer offensive rebounds.
- San Diego State has won 42 consecutive games when shooting 50 percent or better from the field and is 54-1 (98.2 percent) in its last 55 when it shoots at least 50.0 percent.
- San Diego State is 32-4 (88.9 percent) when **Lamont Butler** has multiple steals in a game.
- San Diego State is 25-6 (80.6 percent) when **Jaedon LeDee** shoots at least 50.0 percent in a game.

## SERIES HISTORY VS. UC IRVINE

- Tonight's game against UC Irvine marks the 20th meeting between these programs, and the first since March 8, 1968.
- The Aztecs lost the first game in the series on March 8, 1968, in the NCAA Division II men's basketball tournament and only twice since that game, has lost two in a row in the series. The Aztecs are enjoying its current series best four-game win streak. (see the box in the column on page 4)
- On its home floor, in its eight wins, San Diego State has outscored the Anteaters by an average of 13.6 points, while its three losses have come by an average of 4.3 points.
- The game will be just the third matchup since the start of the 1997-98 season despite the campuses being just 83 miles apart.
- All-time series meetings against UC Irvine can be found in the column on page four.
- Current Aztecs who have played against UC Irvine are below:

Player	Record	GP	GS	Min.-Avg.	FG-A	Pct.	3FG-A	Pct.	FT-A	Pct.	OR	DR	TR	RPG	Asst.	TO	Blk.	Stl.	Pts.	PPG
PARRISH, Michah	1-0	1	0	21-21.0	3-7	.429	2-3	.667	1-2	.500	2	3	5	5.0	0	2	0	1	9	9.0
TRAMMELL, Darrion	1-0	1	1	31-31.0	3-8	.375	1-3	.333	0-0	.000	0	1	1	1.0	5	3	0	1	7	7.0
BUTLER, Lamont	2-0	2	1	46-23.0	5-12	.417	1-5	.200	0-0	.000	0	4	4	2.0	5	2	1	4	11	5.5
LEDEE, Jaedon	20	2	0	37-18.5	1-4	.250	0-1	.000	3-4	.750	3	2	5	2.5	3	0	1	3	5	2.5
ALGER, Cade	1-0	1	0	1-1.0	0-0	.000	0-0	.000	0-0	.000	0	0	0	0.0	0	0	0	0	0	0.0

## LAST TIME VS. UC IRVINE

No. 24 San Diego State 72, UC Irvine 69

Nov. 29, 2022 | Steve Fisher Court at Viejas Arena | San Diego, Calif. | Attn: 12,414

**SAN DIEGO** - Michah Parrish hit a 3-pointer from the left corner with 2.4 seconds left to give host No. 24 San Diego State a come-from-behind 72-69 win over UC Irvine on Tuesday night.

"I knew it was good," Parrish said of his winning shot. "As soon as it left my hand, I looked away. I looked back and I saw it was in."

Nathan Mensah scored 18 points to lead the Aztecs (5-2), who came into the game looking to rebound after consecutive defeats to Arizona and Arkansas at the Maui Invitational last week.

"Players are just tired from the flight. It is a long trip," Mensah said of the journey back from Hawaii and having to face a tough Anteaters squad. "It was not just a hangover from Maui but also we played good competition in UC Irvine."

DJ Davis scored 28 points to lead the Anteaters (6-2), who had a three-game winning streak snapped.

"UC Irvine's guards are dynamic," San Diego State coach Brian Dutcher said. "You go out there to take away the three away, you can't give him (Davis) the three."

Davis was 4-for-6 on threes despite the attempt by the Aztecs defense to limit his perimeter shots.

"He shot so far away I couldn't believe it," Dutcher said of Davis. "So you are going to give him angles. You are guarding him 30 feet from the hoop and he is going to get by you."

It was a tight game throughout, especially in the second half when the lead see-sawed between the teams. San Diego State maintained a small advantage throughout the first half and lead 32-30 at the break.

"The first game after Hawaii is always tough. I have been around long enough to know that. It's super tough when you schedule a team that is 6-1 and playing really good basketball," Dutcher said. "We made a lot of mistakes in the first half. Offensively too careless with the ball."

With five minutes to play in the first half, referee Larry Spaulding suffered an apparent leg injury and left the game, leaving just two officials to cover the floor for the remainder of the game. There was no update provided post-game on Spaulding's injury.

"We attacked hard and got to the foul line a lot. Maybe if we had a third official out there we would have shot 100 free throws," Dutcher said. "I feel bad for Mr. Spaulding. That was a tough injury so I am wishing him well."

Matt Bradley had 14 points for the Aztecs and had the crucial assist to Parrish for the game-winner.

"Matt is one of the best passers on the team. I know last year he led the team in assists and he doesn't get enough credit for that," Parrish said. "He is a brilliant passer when he doesn't have a shot."

San Diego State shot 6-for-21 for three-point shooting but hit several huge threes in the final minutes, which clinched the win.

"The most gratifying thing is to see that we got down four late and we didn't fold up," Dutcher said. "We got stops and we made big baskets. We struggled from three, but with the game on the line we made three in a row I think at the end."

## BIG PICTURE

UC Irvine: Coming into the game, UC Irvine was ranked 15th nationally in bench points with a 35-point average. The Anteaters only had 16 against the Aztecs.

San Diego State: The win over UC Irvine was the 33rd consecutive victory by the Aztecs over a Big West opponent.

## SAN DIEGO STATE VS. THE BIG WEST CONFERENCE

- San Diego State has won 66.2 percent (239-122) of its games against the current Big West teams (H: 157-48, A: 81-73, N: 1-1). Most recently: 63-62 at UC San Diego on Dec. 1, 2023.
- San Diego State has a winning record against nine of the 10 current members of the Big West (exception: Hawai'i, 19-27).
- On its home court, San Diego State has won 157-of-205 (.766) games against the current teams of the Big West.
- This game is the final of four matchups against members of the Big West Conference in the 2023-24 campaign for San Diego State. Also: Cal State Fullerton (W, 83-57 on 11/6), Long Beach State (W, 88-76 on 11/14) & at UC San Diego (W, 63-62 on 12/9).
- Since the start of the Dutcher/Fisher era (1999-00 season), San Diego State is 35-2 at Steve Fisher Court at Viejas Arena against all teams who have been members of the Big West and has a 30-game home floor win streak against the conference.

## SOCAL SHOWCASE

On its 76-67 overtime victory over California on Saturday, Nov. 25 in San Juan Capistrano, Calif., San Diego State won the inaugural SoCal Showcase.

- With the win, SDSU has won each of its three regular-season neutral site games in the 2023-24 season.
- The Aztecs complete a regular season sweep of its neutral site games, a minimum of three games played, for the fifth time in the Dutcher/Fisher era (also: 2019-20, 3-0; 2016-17, 3-0; 2011-12, 3-0; 2010-11, 5-0)
- Junior wing **Reese Waters** was named the game's inaugural Most Valuable Player, finishing with career-highs with 24 points and seven rebounds.
- In combination with its 100-97 overtime win against Washington at the Continental Tire Main Event, San Diego State has played in back-to-back overtime games for the first time since Feb. 12, 2005 vs. UNLV & Feb. 19, 2005 at Colorado State.
- San Diego State won back-to-back overtime games for the first time since Dec. 21, 1993 vs. CSUN & Dec. 23, 1993 at Loyola Marymount.

## OVERTIME GAMES

When San Diego State went to overtime in its 76-67 win against California at the SoCal Showcase in San Juan Capistrano, Calif.;

- It improved its overtime record to 42-41 since it went to the Division I level prior to the 1970-71 season.
- In the California game, the Aztecs won their straight overtime affair and since the 2005-06 season SDSU is 27-4 in overtime games.
- In neutral site games which have gone into overtime, San Diego State improved to 8-3.
- Since the start of the 1970-71 campaign, the Aztecs are 5-4 in double overtime contests and 0-2 in triple overtime games.

## GETTING TO THE LINE

In the Aztecs' overtime wins over Washington & California, the team got to the line again...and again...and again.

- Against Washington, SDSU's 41 free throw attempts are its most in a game since it went to the line 41 times against Fresno State on Jan. 15, 2014 and are tied for the third most in the Dutcher/Fisher era.
- SDSU's 31 free throws made in both its Washington and California games are its most in a game since it knocked down 31 versus Wyoming on March 1, 2006 and are tied for the third most in the Dutcher/Fisher era.
- Since at least the start of the Dutcher/Fisher era, the Aztec record for free throw attempts is 44 vs. CSUN on Dec. 1, 2001, and its record for makes is 33, which it achieved against CSUN on Dec. 1, 2001 and versus UNLV on Feb. 12, 2005.
- Since the start of the Dutcher/Fisher era, the team's 78 free throw attempts vs. Washington (41) and California (37) are its most in back-to-back games and the most since the team attempted 75 in back-to-back games vs. Saint Mary's (37) and at Loyola Marymount (38) on Dec. 14, 2004 and Dec. 18, 2004, respectively.

## CONTINENTAL TIRE MAIN EVENT

With its 100-97 win in overtime against Washington on Sunday, Nov. 19, San Diego State won the Continental Tire Main Event at T-Mobile Arena in Las Vegas.

- With the win, SDSU has emerged the champion in three of its four MTEs (Multi-Team Event) played in Las Vegas - 2010 Las Vegas Holiday Hoops Classic, 2019 Continental Tire Las Vegas Invitational & 2023 Continental Tire Main Event & was the runner-up at the 2015 Continental Tire Las Vegas Invitational.
- Jaedon LeDee, in two games, averaged 29.5 points, 12.5 rebounds and 2.5 assists while adding three steals and a block. LeDee shot 54.1 percent from the floor (20-of-37), 33.3 percent from the bonus distance (1-of-3) and 78.3 percent from the line (18-of-23). Among his 25 boards, 12 were on the offensive glass and he drew 19 fouls.
- LeDee was named the Most Valuable Player for the event and earned inclusion on the all-tournament team.
- Micah Parrish was named to the all-tournament team after averaging 13.0 points, 3.5 assists, 3.0 rebounds and added seven assists, three steals and a block. Parrish shot 42.9 percent from both the floor and 3-point range, knocking down 6-of-14 shots from the field and 3-of-7 from distance, and 91.7 percent from the line (11-of-12).

## A JAEDON LEDEE WEEK

For **Jaedon LeDee**, his three games during the week of Nov. 14 are to be remembered for a number of reasons:

- LeDee matched his career-high in points on Nov. 14 vs. Long Beach State and then bettered it on Sunday against Washington with 34 and also grabbed a career-best 17 rebounds.
- LeDee is the first Aztec since at least 1996-97 to have at least 34 points and 17 rebounds in a game and is the only player in Mountain West history to do it and shoot at least 50.0 percent (10-of-20 FG).
- Is the first Aztecs with at least 34 points in a game since Aerick Sanders vs. Portland on Dec. 31, 2003.
- Had two of his four double doubles on the year: 27pts/11 rebs vs. Long Beach State & 34 pts/17 rebs vs. Washington.
- Had his fifth 20+ point effort to start the season, becoming the first Aztec to accomplish that in the first five games of a season since at least the start of the 1996-97 campaign.
- He is the first Mountain West player ever to average 25.0+ points and 10.0+ rebounds over his first five games of a season.
- LeDee is the second Division I player over the last 10 seasons to score 20+ points on at least 55.0 percent shooting in the first five games of a season, joining Obi Toppin in 2019-20 enroute to the Wooden Award.
- His 86 points in three games last week mark the first time an Aztec has totaled at-least 80 points in three games since Matt Bradley combined for 80 points in a three-game stretch at the end of the 2021-22 season. LeDee's 86 points are the most since Jamaal Franklin scored 84 in three games from Feb. 25-March 3, 2012.
- He finished the week averaging 28.7 points, 12.0 rebounds, 2.3 assists, 2.0 steals and added a block. In three games he shot 57.1 percent from the floor (28-of-39), including 50.0 percent from the bonus distance (2-of-4) and 84.8 percent from the line (28-of-33).

## JAEDON LEDEE GARNERS FOUR NATIONAL PLAYER OF THE WEEK AWARDS

On the heels of his Continental Tire Main Event Most Valuable Player honor and the Mountain West Player of the Week Award, senior forward **Jaedon LeDee** received four the national awards listed below:

- NCAA March Madness National Player of the Week (Nov. 20)
- Lute Olson Award National Player of the Week (Nov. 20)
- Oscar Robertson National Player of the Week (Nov. 21)
- ESPN National Player of the Week (Nov. 20)
- LeDee is the first Aztec to receive national player of the week recognition since Matt Bradley was honored by ESPN and NCAA March

## AZTECS IN THE NCAA TOP-100 (through Dec. 6)

### TEAM RANKINGS

W/L Percentage (No. 39).....	778
Free Throw Attempts per Game (No. 43).....	24.0
Free Throws Made per Game (No. 46).....	17.2
Field Goal Percentage Defense (No. 59).....	400
Steals per Game (No. 61).....	8.6
Assist-to-Turnover Ratio (No. 65).....	1.40:1
Three-Point Percentage Defense (No. 66).....	296
Turnovers per Game (No. 68).....	10.8
Rebounds per Game (No. 90).....	38.67
Assists per Game (No. 92).....	15.1
Turnover Margin (No. 94).....	+2.1/g
Scoring Margin (No. 100).....	+9.0

### PLAYER RANKINGS

#### Lamont Butler (Guard)

Assist-to-Turnover Ratio (No. 55)..... 2.89:1

#### Jaedon LeDee (Forward)

Double Doubles (No. 2).....	6
Points (No. 3).....	205
Points per Game (No. 6).....	22.8
Offensive Rebounds per Game (No. 6).....	4.22
Field Goals (No. 7).....	71
Free Throw Attempts (No. 7).....	74
Free Throws (No. 8).....	56
Rebounds (No. 11).....	93
Rebounds per Game (No. 15).....	10.3
Field Goal Attempts (No. 57).....	126
Minutes per Game (No. 59).....	34:48
Defensive Rebounds per Game (No. 66).....	6.11
Field Goal Percentage (No. 77).....	56.3

#### Micah Parrish (Guard)

Steals (No. 56)..... 18  
Steals per Game (No. 71)..... 2.00

#### Darrion Trammell (Guard)

Assist-to-Turnover Ratio (No. 60)..... 2.77:1

#### Reese Waters (Guard)

Free Throw Percentage (No. 1)..... 1.000

## 2023-24 PLAYER HONORS

### Jaedon LeDee

Mountain West Player of the Week (Nov. 20)  
NCAA March Madness National Player of the Week (Nov. 20)  
Lute Olson Award National Player of the Week (Nov. 20)  
ESPN National Player of the Week (Nov. 20)  
Oscar Robertson Award National Player of the Week (Nov. 21)  
Continental Tire Main Event Most Valuable Player  
Continental Tire Main Event All-Tournament Team

### Micah Parrish

Continental Tire Main Event All-Tournament Team

### Lamont Butler

Preseason All-Mountain West

### Reese Waters

Preseason Mountain West Newcomer of the Year  
SoCal Showcase Most Valuable Player

*Purple - denotes in-season Mountain West honors*

*Black - denoted in-season honors*

*Red - denotes preseason honors*

## AZTECS IN THE MOUNTAIN WEST (through games of Dec. 6)

### TEAM RANKINGS

Scoring Offense (No. 5)	77.56/g
Scoring Defense (No. 7)	68.56/g
Scoring Margin (No. 5)	+9.00/g
Field Goal Percentage (No. 10)	.439
Field Goal Percentage Defense (No. 4)	.400
Three-Point Field Goals Made (No. 5)	7.44/g
Three-Point Field Goal Percentage (No. 8)	.337
Three-Point Field Goal Percentage Defense (No. 3)	.296
Free Throw Percentage (No. 4)	.718
Rebounding Offense (No. 4)	38.67/g
Rebounding Defense (No. 11)	36.33/g
Rebounding Margin (No. 5)	+2.33/g
Offensive Rebounds per Game (No. 2)	11.78/g
Defensive Rebounds per Game (No. 4)	26.89/g
Assists (No. 5)	15.11/g
Assist-to-Turnover Ratio (No. 5)	1.40:1
Turnover Margin (No. 5)	+2.11/g
Steals (No. 1)	8.56/g
Blocked Shots (No. 8)	3.44/g

### PLAYER RANKINGS

#### Lamont Butler (Guard)

Assists (No. 8)	4.00/g
Assist-to-Turnover Ratio (No. 7)	2.77:1

#### Jaedon LeDee (Forward)

Scoring (No. 1)	22.78/g
Rebounding (No. 1)	10.33/g
Offensive Rebounds (No. 1)	4.22/g
Defensive Rebounds (No. 2)	6.11/g
Field Goal Percentage (No. 5)	.563
Free Throw Percentage (No. 12)	.757

#### Micah Parrish (Guard)

Steals (No. 1)	2.00/g
3-Point Field Goals (No. 7)	1.89/g

#### Elijah Saunders (Forward)

Offensive Rebounds (No. 12)	1.67/g
-----------------------------	--------

#### Darrion Trammell (Guard)

Assist-to-Turnover Ratio (No. 5)	2.89:1
Assists (No. 11)	3.25/g

#### Reese Waters (Guard)

Free Throw Percentage (No. 1)	1.000
3-Point Field Goals (No. 10)	1.78/g
Scoring (No. 12)	14.44/g

## CLASS OF THE MOUNTAIN WEST

The most men's basketball championships (regular-season & tournament) won by current Mountain West teams.

Rk.	Team	Titles
1.	San Diego State	16
2.	New Mexico	8
3.	UNLV	4
4.	Boise State	3
	Nevada	3
	Utah State	3
	Wyoming	3
8.	Air Force	1
	Colorado State	1
	Fresno State	1
	San Jose State	0

Madness on March 7, 2022.

## JAEDON LEDEE NAMED MW PLAYER OF THE WEEK

Senior forward **Jaedon LeDee** was named the Mountain West Conference Player of the Week for the week ending Sunday, November 19. The announcement was made for the conference office in Colorado Springs, Colorado on Monday, Nov. 20.

The Houston, Texas native, led the Aztecs to a 3-0 record while averaging 28.7 points, 12.0 rebounds, 2.3 assists, 2.0 steals and added a block. In three games he shot 57.1 percent from the floor (28-of-39), including 50.0 percent from the bonus distance (2-of-4) and 84.8 percent from the line (28-of-33). In addition, he dished out seven assists, had six steals and a block.

After wins over Saint Mary's on Friday night and Washington on Sunday evening at the Continental Tire Main Event in Las Vegas, LeDee earned inclusion on the all-tournament team and was honored as the tournament MVP.

In the championship game, a 100-97 overtime thriller against Washington on Sunday evening, he became the first Aztec since at least the start of the 1996-97 season to total at least 34 points and 17 rebounds in a game and is the only player in Mountain West history to do it and shoot at least 50.0 percent from the field. It was his second double double of the week. He shot 50.0 percent from the field (10-of-20), and 77.8 percent from the charity stripe (14-of-18), with three assists, a steal and a block.

His 34 points against the Huskies marked the first time that an Aztec had scored 34 points in a game since Aerick Sanders versus Portland on Dec. 31, 2003.

To start the week, LeDee equaled his career-high with 27 points against Long Beach State where he was 8-of-12 (66.7 percent) from the field, including 1-of-1 from beyond the arc, and 10-of-10 from the line with eight rebounds, three steals and two assists.

In the opener of the Continental Tire Main Event against Saint Mary's, LeDee went for 25 points on 10-of-17 shooting (58.8 percent), including 1-of-2 from distance (50.0 percent) and 4-of-5 from the line (80.0 percent). He had eight boards, two assists and two steals.

LeDee is the second Division I player over the last 10 seasons to score 20+ points on at least 55.0 percent shooting in the first five games of a season, joining Obi Toppin in 2019-20 en route to the Wooden Award.

This is LeDee's first Mountain West Player of the Week award of the year and his career and the first for an Aztec this season.

## JAEDON LEDEE NAMED CONTINENTAL TIRE MAIN EVENT MVP: PARRISH HONORED

For averaging 29.5 points, 12.5 rebounds, 2.5 assists while adding five steals and a block in wins over Saint Mary's, 79-54, and Washington, 100-97 in overtime, **Jaedon LeDee** was named the Most Valuable Player of the tournament and was included on the all-tournament team. He totaled 77 minutes and committed just three turnovers while drawing 19 fouls.

**Micah Parrish** scored at a 13.0 points per game clip at the tournament while dishing out 3.5 assists and grabbing 3.0 rebounds to go along with three steals and a block to garner all-tournament team honors.

## THE CENTURY MARK

When San Diego State defeated Washington 100-97 on Sunday, Nov. 19, it was the 43rd time in its Division I history that the Aztecs reached the century mark.

- With the win, San Diego State moves to 40-3 when it scores at least 100 points in a game and has won 28 straight when reaching 100 points.
- SDSU cracked triple digits for the first time in 169 games: a first since a 103-64 win over Texas Southern on Nov. 14, 2018.
- All three losses, when scoring at least 100 points, occurred in the 1976-77 season and within a six-game span. The first two came within nine days and three games of each other: a 113-118 loss to then No. 5-ranked UNLV on Dec. 11, 1976 in the Sports Arena and a 104-107 defeat at New Mexico on Dec. 20, 1976. The third came on Jan. 3, 1977 against North Texas in Peterson Gym with the final score of 100-108.

## WHAT HAPPENS IN LAS VEGAS...IS USUALLY GOOD FOR SAN DIEGO STATE

- Since the start of the 2008-09 campaign, San Diego State has 45 victories at Thomas & Mack Center. That is the most victories by any school in the nation in any venue in which they have not played a home game during that span. In second place is Villanova in Madison Square Garden with 37 victories.
- San Diego State is 17-1 in its last 18 games in Las Vegas and 34-8 in its last 42 games in the city, regardless of facility.
- In four regular-season MTEs in Las Vegas, San Diego State has three tournament titles (2010 Las Vegas Holiday Hoops Classic, 2019 Continental Tire Las Vegas Invitational & 2023 Continental Tire Main Event) and was the runner up at the 2015 Continental Tire Las Vegas Invitational.
- In going 7-1 in its Las Vegas MTEs, the Aztecs are 2-0 vs. ranked opponents with wins against No.14/13 California & No. rv/22 West Virginia in 2015.

## DUTCHER FEATURED IN CBS SPORTS "HOME COURT"

CBS Sports' original series "Home Court" returns with three episodes featuring San Diego State coach Brian Dutcher, UConn coach Dan Hurlley, and Indiana coach Mike Woodson. All three episodes will premiere on CBS Sports Network, with Dutcher's interview with CBS Sports college basketball analyst Seth Davis. The episode of "Home Court: Brian Dutcher" will debut on CBS Sports Network on Sunday, Nov. 19, at 2 p.m. ET/11 a.m. PT.

Davis talked with Dutcher after San Diego State's first Final Four appearance in program history. The Aztecs reached the national championship game before falling to Connecticut to end their magical March Madness run. Dutcher and Davis talk about SDSU's success in the 2023 NCAA Tournament, his relationship with former Aztecs coach Steve Fisher and Dutcher's years as an assistant coach at Michigan.

## LAST TIME OUT

**Grand Canyon 79, No. 25 San Diego State 73**

**Dec. 5, 2023 | GCU Arena | Phoenix, Ariz. | Attn: 7,282**

**PHOENIX** - Jaedon LeDee recorded his sixth double double in nine games, 24 points and 10 rebounds and Micah Parrish passed the 1,000-point milestone for his career, but No. 25 San Diego State fell to Grand Canyon at GCU Arena 79-73 on Tuesday night.

"We didn't make enough plays to win a game like this," Aztecs coach Brian Dutcher said. "We played well in the second half. We shot 48% and scored one more basket than them. They beat us at the foul line. We both made eight threes. Rebounding was a little difference, but we had 13 offensive and they had 10. The difference was that they scored on theirs and we didn't score on ours."

Joining LeDee in double figure scoring were Reese Waters and Darrion Trammell, each with 11 points, and the aforementioned Parrish who

finished the game with 10 points.

The game started as a defensive struggle and turned into an offensive outburst to start the second half.

The Antelopes (7-1) got hot and didn't stop until late, using a 17-4 run to take a 13-point lead with 4 1/2 minutes left. Grand Canyon kept the Aztecs at bay from there despite not hitting a field goal over the final 4:27 to win its first game in 10 tries against ranked opponents.

Tyon Grant-Foster added 18 points for the Antelopes, off to their best start since joining Division I in 2013-14.

The Aztecs made shots early in the second half but faded during a key stretch, going more than four minutes without a field goal while the Antelopes revved up the crowd even more.

San Diego State has been one of the nation's best defensive teams, a hard-nosed identity that took the Aztecs to last season's national championship.

Grand Canyon collapsed in the lane to force difficult shots and the Aztecs missed several open 3s. San Diego State missed 13 of its first 16 shots and went scoreless over the final 2:54 of the first half.

McClouthian scored the final four points of a closing 9-0 run that put Grand Canyon up 35-28.

The teams switched gears to start the second half, trading baskets and leads until GCU went on a 17-4 run to go up 69-56.

## KEEPING IT THE FAMILY

With an opening on the coaching staff following the national championship game at the 2023 NCAA Tournament, head coach **Brian Dutcher** didn't look too far to fill the vacancy when he announced the hiring of one of the most beloved Aztecs of all time, **Aguek Arop**. Arop's responsibility to the program includes scouting, film preparation, camps and academics.

He earned a bachelor's degree in interdisciplinary studies in 2022 and is working on completing a master's degree in homeland security at San Diego State.

The native of Omaha, Neb., finished his five-year playing career at the national championship game of the 2023 NCAA Men's Basketball Tournament. A team captain in both the 2021-22 and 2022-23 seasons, he completed his career ranked No. 5 in conference victories (54), No. 6 in games played (135) and No. 7 in total victories (102) in the 102 years of SDSU men's basketball.

## AZTECS FINISH AT A PROGRAM-BEST NO. 2 IN FINAL 2022-23 COACHES POLL

Reaching the 2023 NCAA Tournament national championship game, San Diego State garnered a No. 2 rank in the final Coaches Poll of the 2022-23 season.

The ranking is the highest in program history in the Coaches' final poll and the sixth time SDSU has been ranked at the end of the year by the coaches. The previous high ranking at the end of a season was No. 5 in 2010-11. The Aztecs have also slotted in at No. 6 (2019-20), No. 11 (2013-14), No. 18 (2020-21) and No. 23 (2011-12).

## OPENERS

- San Diego State opened its 103rd basketball campaign on The Mesa with an 83-57 victory over Cal State Fullerton and improved to 70-33 (.680) in season opening games, regardless of location.
- This is the 54th season of Division I basketball at San Diego State and the Aztecs are now 35-19 (.648) in DI season-opening games.
- San Diego State has won its last 19 home openers, regardless of if the game was the season opener.
- The Aztecs have won 11 consecutive season openers, regardless of location.

## AZTECS PREDICTED TO FINISH FIRST IN MOUNTAIN WEST PRESEASON MEDIA POLL

- San Diego State has won an unprecedented 16 Mountain West titles in men's basketball (nine regular season & seven tournament), double the next highest Mountain West program (New Mexico - 8), and after its run to the 2023 NCAA Tournament national championship game, but losing despite losing five seniors and 50.7 percent of its scoring from a year ago, has been predicted to finish in first by a poll of the media that regularly cover the conference.
- SDSU has been predicted to finish either first or second in the Mountain West media's preseason poll in each of the last 10 years.
- It is also the 15th time in the last 19 years that San Diego State has been picked first or second in the Mountain West's preseason poll.
- San Diego State received 25 of a possible 31 first place votes.
- The Aztecs have garnered at least one first-place vote in the preseason poll in nine of the last 10 years.
- Complete Mountain West media preseason predicted order of finish is located in the column on page 6.

## BUTLER AND WATERS EARN PRESEASON MOUNTAIN WEST HONORS

- In addition to SDSU being predicted to win its Mountain West-record 17th league title in 2023-24, a pair of Aztec players, **Lamont Butler** and **Reese Waters**, were included on the conference's list of preseason honors. Butler was included on the All-MW Team and Waters was named the Newcomer of the Year by the media who regularly cover the Mountain West.
- Last season Butler, a physical guard, was a member of the league's All-Defensive Team and a third-team all-league performer who exploded in the postseason being named to the NCAA All-South Regional Team and a spot on the NCAA All-Tournament Team after hitting the biggest shot in program history, the game winner against Florida Atlantic to send the Aztecs to the national championship game.
- Butler led the Aztecs in 2022-23 in assists (126) and steals (57), ranked No. 2 in field goals (128), and No. 3 in points (345) and minutes (1,010). Among returners from last year's team, he leads the squad in made baskets, assists, steals and ranks second in points, minutes, and assists-to-turnover ratio (1.59:1), and is third in 3-pointers (40) and rebounds (105).
- Butler is the third Aztec to be named to the preseason All-Mountain West in the last four seasons, joining Matt Mitchell who was named to the team prior to the 2020-21 campaign and Matt Bradley, who garnered the distinction prior to the 2022-23 season. Mitchell went on to be named the Mountain West Player of the Year and a first-team performer following the 2021-22 season and Bradley was a first-team all-league honoree last season.
- Waters, a transfer from Southern California and the reigning Pac-12 Sixth Player of the Year, is one of four players in the nation in the last two seasons to have shot at least .439 from the field, .359 from the distance, and .809 from the line while playing in at least 62 games and starting no more than eight times.
- In 2022-23, Waters, the Trojans' third leading scorer, averaged 9.8 points, 3.2 rebounds and 1.1 assists in 25.3 minutes per game. A starter in eight of 29 appearances, the native of Long Beach, Calif., shot 43.8 percent (102-of-233) from the field, 29.6 percent (24-of-81) from beyond the arc, and 77.5 percent (55-of-71) from the line. In addition, he set career-bests in rebounds (93), steals (21), blocks (12) and minutes (734). He reached double figure scoring in 13 contests, including a career-best 20 points vs. Long Beach State on December 14.
- Joining Malachi Flynn (2019-20), Matt Bradley (2021-22), and Darrion Trammell (2022-23), Waters becomes the fourth Aztec in the last

## BEST OF THE BEST...OF THE BEST

Below is a look at the best records since the start of the 2009-10 campaign. (through Dec. 6)

Rk.	Team	W	L	Pct.
1.	Gonzaga	432	70	.861
2.	Kansas	423	93	.820
3.	Duke	401	106	.791
4.	Kentucky	393	115	.774
5.	<b>San Diego State</b>	<b>371</b>	<b>118</b>	<b>.759</b>
6.	Arizona	370	120	.755
7.	Saint Mary's	359	118	.753
8.	Wichita State	358	120	.749
9.	Belmont	349	120	.744
10.	Villanova	365	127	.742

## BEST HOME RECORDS

Below is a look at the best home records in the nation since the start of the 2009-10 campaign. (through Dec. 6)

Rk.	Team	W	L	Pct.
1.	Kansas	227	13	.946
2.	Gonzaga	211	14	.938
4.	Belmont	176	17	.912
3.	Kentucky	226	22	.911
5.	Duke	213	22	.906
6.	South Dakota State	172	21	.891
7.	<b>San Diego State</b>	<b>202</b>	<b>25</b>	<b>.890</b>
8.	Arizona	212	29	.880
9.	Murray State	185	27	.873
10.	Saint Mary's	217	33	.868

## BEST ROAD RECORDS

Below is a look at the best road records in the nation since the start of the 2009-10 campaign. (through Dec. 6)

Rk.	Team	W	L	Pct.
1.	Gonzaga	112	25	.818
2.	Wichita State	109	47	.699
3.	Saint Mary's	97	44	.688
4.	Kansas	98	50	.662
5.	Vermont	137	81	.628
6.	<b>San Diego State</b>	<b>102</b>	<b>61</b>	<b>.626</b>
7.	Belmont	137	83	.623
8.	VCU	100	61	.621
9.	Villanova	106	66	.616
10.	Arizona	92	59	.609

## BEST NEUTRAL SITE RECORDS

Below is a look at the best neutral site records (min. 95 games) in the nation since the start of the 2009-10 campaign. (through Dec. 6)

Rk.	Team	W	L	Pct.
1.	Duke	107	25	.811
2.	Gonzaga	109	31	.779
3.	Kansas	98	30	.766
4.	Villanova	81	30	.730
5.	Kentucky	82	35	.701
6.	<b>San Diego State</b>	<b>67</b>	<b>32</b>	<b>.677</b>
8.	Arizona	66	32	.673
	Baylor	66	32	.673
9.	Connecticut	65	32	.670
10.	Michigan	73	36	.670

## SDSU AS A NATIONALLY-RANKED TEAM

Date*	AP	Pts.	CO	Rcrrd.	Wks.
<b>2010-11 season - 19 weeks   Highest Rank: 4   Final Rank: 6</b>					
Oct. 28, 2010	25	158	--	0-0	PS 1
Nov. 15, 2010	25	162	--	1-0	2
Nov. 22, 2010	18	567	22	4-0	3
Nov. 29, 2010	17	594	19	6-0	4
Dec. 6, 2010	14	759	15	8-0	5
Dec. 13, 2010	11	914	10	10-0	6
Dec. 20, 2010	7	1,134	7	12-0	7
Dec. 27, 2010	7	1,157	7	14-0	8
Jan. 3, 2011	6	1,198	6	15-0	9
Jan. 10, 2011	6	1,249	6	17-0	10
Jan. 17, 2011	6	1,294	6	19-0	11
Jan. 24, 2011	4	1,386	4	20-0	12
Jan. 31, 2011	7	1,218	7	21-1	13
Feb. 7, 2011	6	1,259	6	23-1	14
Feb. 14, 2011	6	1,256	6	25-1	15
Feb. 21, 2011	6	1,327	4	27-1	16
Feb. 28, 2011	9	1,151	9	27-2	17
Mar. 7, 2011	7	1,197	6	29-2	18
Mar. 14, 2011	6	1,322	5	32-2	F 19

### 2011-12 season - 12 weeks | Highest Rank: 13 | Final Rank: 22

Dec. 26, 2011	25	119	--	11-2	1
Jan. 2, 2012	24	196	25	12-2	2
Jan. 9, 2012	22	313	22	13-2	3
Jan. 16, 2012	16	621	16	15-2	4
Jan. 23, 2012	13	832	12	17-2	5
Jan. 30, 2012	17	566	17	18-3	6
Feb. 6, 2012	13	728	14	20-3	7
Feb. 13, 2012	13	688	15	20-4	8
Feb. 20, 2012	24	176	25	20-6	9
Feb. 27, 2012	21	304	23	22-6	10
Mar. 5, 2012	18	441	21	24-6	11
Mar. 12, 2012	22	223	23	26-7	F 12

### 2012-13 season - 12 weeks | Highest Rank: 15

Oct. 26, 2012	20	463	20	0-0	PS 13
Nov. 12, 2012	25	128	23	0-1	14
Nov. 19, 2012	25	98	25	2-1	15
Nov. 26, 2012	23	182	21	4-1	16
Dec. 3, 2012	17	410	15	5-1	17
Dec. 10, 2012	18	491	15	7-1	18
Dec. 17, 2012	18	493	15	8-1	19
Dec. 24, 2012	17	557	16	11-1	20
Dec. 31, 2012	19	437	17	11-2	21
Jan. 7, 2013	16	591	15	12-2	22
Jan. 14, 2013	15	704	14	14-2	23
Jan. 28, 2013	22	302	20	16-4	1

### 2013-14 season - 16 weeks | Highest Rank: 5 | Final Rank: 13

Dec. 2, 2013	24	150	--	5-1	1
Dec. 9, 2013	25	159	24	7-1	2
Dec. 16, 2013	24	176	23	7-1	3
Dec. 23, 2013	20	378	20	9-1	4
Dec. 30, 2013	21	371	19	10-1	5
Jan. 6, 2014	13	823	15	12-1	6
Jan. 13, 2014	10	1,020	11	14-1	7
Jan. 20, 2014	7	1,211	7	16-1	8
Jan. 27, 2014	5	1,337	5	18-1	9
Feb. 3, 2014	5	1,370	5	19-1	10
Feb. 10, 2014	5	1,373	5	21-1	11
Feb. 17, 2014	6	1,232	7	22-2	12
Feb. 24, 2014	13	886	13	23-3	13
Mar. 3, 2014	10	995	10	25-3	14
Mar. 10, 2014	8	1,143	7	27-3	15
Mar. 17, 2014	13	890	11	29-4	F 16

\* - indicates date of poll. PS - preseason ranking. F - final ranking.  
Continued in the column on the next page.

five seasons to be recognized by the media as the preseason Newcomer of the Year. Both Flynn and Bradley proved the prognosticators correct by earning the award when the season was complete.

- Complete Mountain West media preseason awards are located in the column on page 6.

## ROAD (AND NEUTRAL) WARRIORS

San Diego State will play three neutral site and 13 true road games during the 2023-24 regular season and here are some road and neutral site facts about SDSU:

- Since the start of the 2009-10 season, San Diego State's 102-61 (.626) record in road games is the sixth best in the nation.
- Since the start of the 2009-10 season, San Diego State's 67-32 (.677) record in neutral site games (min. 95 games) is the sixth best in the nation.
- Since the start of the 2009-10 season, in a minimum of 250 games, San Diego State's 169-93 (.645) record in road/neutral games is the fifth best in the nation.
- Since the start of the 2009-10 season, San Diego State's 101-59 (.631) record in road games against the Mountain West, leads the conference.

## PHOENIX NOT FRIENDLY

San Diego State has had a lot of success in a lot of places, but Phoenix, Arizona is not one of them.

- Since the start of the 1999-00 season, San Diego State is 2-6 in games played in the Valley of the Sun.
- San Diego State is 1-1 in neutral site games, both against Saint Mary's in the Jerry Colangelo Classic. (63-53 win on Dec. 17, 2021 & 61-68 loss on Dec. 10, 2022)
- SDSU is 0-2 at Grand Canyon. (L, 72-76 on Dec. 7, 2016 & L, 79-73 on Dec. 5, 2023)
- The Aztecs have won one of their four games (1-3) at Arizona State. (L, 85-99 on Dec. 18, 1999, L, 52-55 on Dec. 19, 2009, L, 68-90 on Nov. 14, 2017 and W, 80-68 on Dec. 10, 2020)

## PLAYER TIDBITS

Senior Forward **Jaedon LeDee**

**2023-24:** 22.8 points, 10.3 rebounds, 1.4 assists, 56.3 FG%, 38.9 3PT FG%, 75.7 FT%

**Career:** 6.3 points, 4.1 rebounds, 0.5 assists, 50.8 FG%, 20.6 3FG%, 73.0 FT%

**2023-24 - Mountain West Player of the Week (Nov. 20), Continental Tire Main Event MVP & All-Tournament Team, NCAA March Madness National Player of the Week (Nov. 20), Oscar Robertson Award National Player of the Week (Nov. 20) Lute Olson National Player of the Week (Nov. 20), ESPN National Player of the Week (Nov. 20)**

**2022-23 - Mountain West All-Tournament Team**

- Nationally: No. 6 in scoring (22.8/g) & in the top-20 of eight other statistical categories.
- As of Dec. 7 - One of two players in the nation to average at least 22 pts and 10 rebs while shooting at least 56.0 percent from the floor (also: Purdue's Zach Edey) and if you add in his seven 3-pointers (Edey has not threes), he is the only player with those minimums.
- Only player in the nation who is averaging at least 22.8 points and 10.3 rebounds while also have hit seven 3-pointers.
- The first Aztec since at least 1996-97 to have at least 34 points and 17 rebounds in a game (vs. Washington) and is the only player in Mountain West history to do it and shoot at least 50.0 percent.
- The first Aztecs to score 34 points in a game since Aerick Sanders vs. Portland on Dec. 31, 2003.
- The second Division I player over the last 10 seasons to score 20+ points on at least 55.0 percent shooting in the first five games of a season, joining Obi Toppin in 2019-20 who did it en route to the Wooden Award.
- The first Mountain West player ever to average 25.0+ points and 10.0+ rebounds over his first five games of a season.
- Became the seventh Aztec since 1996-97 with at least 27 points and 10 rebounds & repeated it two games later (10th & 11th occasions overall) and the first since Jalen McDaniels had 30 and 13 vs. UNLV on Jan. 26, 2019.
- One of two players nationally in 2022-23 to compete in at least 30 games with no more than one start, who shot at least 48.0 percent from the field, grabbed at least 200 rebounds and averaged at least 7.9 points per game.
- In six NCAA Tournament games, averaged 7.8 points, shooting 43.5 percent (20-of-46) from the field, and 6.0 rebounds per game.
- Has drawn an astounding 73 fouls in the first nine games & is on pace to draw more than 250 in the Aztecs 31 regular season games.
- Set career-highs for points (34) and rebounds (17) vs. Washington (11/19).
- Has six double doubles in nine games and all eight of his career double doubles have come in the 48 games of his Aztec career.
- First player in the Dutcher/Fisher era to score at least 20 points in each of the opening five games of a season.
- Averaged 8.3 points, 6.0 rebounds, 1.7 assists and 1.0 block per game at the Mountain West Tournament (March 9-11/23), including 10 points and 8 rebounds against Colorado State in the quarterfinal game (3/9) and 13 points and 10 rebounds in the championship (3/11).
- Sat out the 2021-22 season due to NCAA transfer rules.
- Averaged 5.1 ppg scorer & 3.6 rebounder in his first three seasons, in his last nine games he is averaging 22.8 points (56.3 FG%) and 10.3 rebounds.
- Is the second Aztec to grab at least 12 boards and score two or fewer points in a game since the start of the 1996-97 season (also: Josh Davis vs. Fresno State - January 15, 2014, 13 rebounds, 0 points).
- In 19 home games at SDSU averages 11.2 points (56.6 FG%), 6.1 rebs, 1.2 assists and SDSU is 18-1, compared to 3.0 points (45.5 FG%), 2.5 rebs & 0.3 assists & his team was 28-17 in combined home games at both Ohio State and TCU.
- One of 11 Aztecs, since the start of the Dutcher/Fisher era (1999-00), to have a game with at least 11 free throw attempts in which he shot at least .900 from the line.
- At Stanford (11/15/22), shot 75.0 percent (6-of-8 FG) and scored 14 points. It was the first time in his career he shot at least 75 percent on a minimum of 8 FGAs.
- In 49 career games in which he grabs at least 5 rebounds, his team has a 38-11 record and he is 27-4 as an Aztec when he does it.
- In 20 (18-2) of his 28-career double digit scoring games (22-6) have come in 48 games as an Aztec, incl. a career-high 34 vs. Washington (11/19).
- Totaled five double figure scoring contests in 53 games at TCU & three in 26 games at Ohio State. Has 20 in his 48 SDSU contests.

Senior Guard **Lamont Butler**

**2023-24:** 8.1 points, 2.4 rebounds, 4.0 assists, 36.8 FG%, 29.6 FG%, 37.5 FT%

**Career:** 7.1 points, 2.3 rebounds, 2.5 assists, 40.3 FG%, 32.7 3FG%, 67.8 FT%

**2023-24 - Preseason All-Mountain West**

**2023 - NCAA All-Tournament Team, NCAA South Regional All-Tournament Team, Mountain West All-Defensive Team, Third-team All-Mountain West**

**2021-22 - Mountain West All-Defensive Team, Paycom Wooden Legacy All-Tournament Team**

- Knocked down two game-winning buzzer-beaters in 2022-23: at New Mexico & vs. Florida Atlantic to send the Aztecs to the national championship game.
- The only player in Final Four history to hit a game-winning buzzer beater, when his team was trailing.
- In eight career NCAA tournament games, has 67 points (8.4 ppg), 28 rebounds (3.5 rpg) and 24 assists (3.0 apg) in 24.5 minutes.
- A physical guard who can score from all three levels and is an elite defender.
- In his first two seasons, 55 total games, had 12 double figure scoring games, versus 18 in his last 48 games.
- Recorded career-highs in rebounds (7) and assists (7) vs. UNLV (Feb. 11, 2023).
- Matched career-high with 7 assists vs. Cal State Fullerton (Nov. 6, 2023).
- The team is 81-22 in games in which he has played and is 58-16 in his starts.
- In MW games last year, he averaged 8.6 pts. on 56-of-142 (39.4percent) from the field, 20-of-59 (33.9 percent) from beyond the arc and 23-of-28 (82.1 percent) from the line.
- With 23 points without a turnover at Wyoming (1/7/22), became the sixth Aztec, since the inception of the Mountain West, to score at least 23 points without turning the ball over.
- Since the start of the Dutcher/Fisher era (1999-00) he is just the second Aztec to have four steals and a 6:1 assist-to-turnover ratio in a game (also Deandre Moore vs. Wyoming on March 1, 2001). He did it in the season opener vs. Cal State Fullerton (11/7).
- Dished out six assists without a turnover at Stanford (11/15/22) & at Grand Canyon (12-5-23).
- When he totals at least four assists and one or fewer turnovers, the team is 11-1 and 11 of those wins have come when he starts.
- In games in which he has one or fewer turnovers San Diego State has a 42-9 record & in games in which he has started and recorded one or fewer turnovers, SDSU is 24-7.
- Has 14 games of three or more steals and in those contests San Diego State has an 14-0 record.
- SDSU has won 18 of its last 19 games in which he has shot at least 50.0 percent and for his career the Aztecs are 34-5 when he makes at least half of his field goal attempts.
- Was the only Aztec true freshman (2020-21) to start back-to-back games since Nathan Mensah on March 15 & 16, 2019 and is just the third freshman in the last five seasons to start a game for SDSU (Matt Mitchell & Nathan Mensah).
- Scored a then-best 16 points (6-of-6 FG & 3-of-3 3FG) vs. Georgetown in the semifinal of the Paycom Wooden Legacy (the first SDSU player in 26 seasons to post a perfect night shooting from the field with at least six field goal attempts and at least three 3-point field goal attempts).

Junior Guard **Reese Waters**

**2023-24:** 14.4 points, 3.6 rebounds, 1.4 assists, 43.3 FG%, 42.1 3FG%, 100 FT%

**Career:** 7.1 points, 2.3 rebounds, 0.8 assists, 43.4 FG%, 36.6 3FG%, 85.4 FT%

**2023-24 - SoCal Showcase Most Valuable Player, Preseason Mountain West Newcomer of the Year**

**2022-23 - Pac-12 Sixth Player of the Year**

- Has scored in double figures in 10 of the last 11 games, including 8-of-9 to start his Aztec career.
- Ranks No. 1 in free throw percentage (1.000) in the nation and has attempted more free throws (36) without a miss to start the season than any player in the country.
- One of eight qualifying players who have yet to miss a free throw attempt and is the only one who has made more than 28 FTs without a miss this season. He is 36-of-36 from the charity stripe this year.
- A starter in 8-of-9 games as an Aztec, matching a career best & his seven starts at the beginning of the season also matched his career-high.
- One of four players in the nation in the past two seasons to have shot at least .439 from the field, .359 from the distance, and .809 from the line while playing in at least 62 games and starting no more than eight times.
- With 24 points, including 10-of-10 from the line, vs. California, becomes the eighth Aztec to score at least 20 points in a game and be perfect from the line with a minimum of 10 free throw attempts in the Dutcher/Fisher era.
- In his last 16 games (seven as a Trojan), has averaged 13.3 points on 67-of-151 shooting from the floor (44.4 percent), including 26-of-60 from the bonus distance (43.3 percent), 3.9 rebounds and 1.2 assists.
- Shot 40.0 percent or better in 15-of-29 appearances in 2022-23 and 4-of-9 games as an Aztec.
- Has knocked down multiple 3-pointers in 18 college games and his team is 15-3 when he does and in those games he is hitting treys at a 58.0 percent clip (40-of-69).
- In the 18 career games (14-4) in which he records at least two assists, he is averaging 11.0 points, 2.7 rebounds and 2.3 assists.
- In his first 45 career games, averaged 4.0 points, 1.6 rebounds & 0.4 assists vs. the last 36 games in which those numbers have gone up to 11.0 points, 3.3 rebounds & 1.3 assists, which includes 14.4 points, 3.6 rebounds and 1.4 assists in nine games as an Aztec.
- Among 24 players in the Pac-12 last year who played in at least 29 games with no more than 8 starts, his 9.8 points ranked No. 1 in the league.
- His 9.8 points w/ 8 starts & 29 appearances last year, would have led the MW, ahead of Jaedon LeDee, who paced the MW within those parameters.
- Is the fourth Aztec transfer in the last seven years to start his first career game at SDSU and record double figure points. (15 vs. Cal State Fullerton, 11/6).

Senior Guard **Darrion Trammell**

**2023-24:** 6.3 points, 2.3 rebs, 3.3 assists, 29.4 FG%, 26.9 3FG%, 68.4 FT%

**Career:** 14.3 points, 3.1 rebounds, 4.2 assists, 38.9 FG%, 33.1 3FG%, 81.2 FT%

**2023 - South Region Most Outstanding Player, NCAA South Regional All-Tournament Team, MW Player of the Week (Nov. 14)**

**2021-22 - 1st-team NABC All District 6, 1st-team All-WAC, WAC All-Defensive Team, WAC All-Tournament Team**

- Is one of three active players to have scored at least 1,400 points, dished out at least 415 assists and committed no more than 240 turnovers since the start of the 2020-21 season.
- When he totals at least four assists in a game, his team is 49-14, but as an Aztec he is 20-2 when he does it.
- In four games in the South Regional, averaged 12.8 points, 4.0 rebounds w/ a .413 shooting percentage, including .381 from the bonus distance & hit the game winning FT to send SDSU to the Final Four.
- Can play both point and shooting guard, score from all three levels & in 100 career games, has 68 in which he has scored at least 10 points and his team is 46-22 in those contests.

**SDSU AS A NATIONALLY RANKED TEAM** (continued)

Date*	AP	Pts.	CO	Rcrrd.	Wks.
<b>2014-15 season - 7 weeks   Highest Rank: 13</b>					
Oct. 31, 2014	16	560	17	0-0	PS 17
Nov. 17, 2014	16	564	16	1-0	18
Nov. 24, 2014	15	736	15	3-0	19
Dec. 1, 2014	13	784	14	5-1	20
Dec. 8, 2014	18	390	16	6-2	21
Dec. 15, 2014	19	424	17	7-2	22
Feb. 23, 2015	24	117	22	22-6	1
<b>2019-20 season - 15 weeks   Highest Rank: 4   Final Rank: 6</b>					
Dec. 9, 2019	25	197	24	10-0	1
Dec. 16, 2019	20	431	20	10-0	2
Dec. 23, 2019	15	763	14	12-0	3
Dec. 30, 2019	13	780	12	13-0	4
Jan. 6, 2020	7	1,130	7	15-0	5
Jan. 13, 2020	7	1,266	6	17-0	6
Jan. 20, 2020	4	1,422	4	19-0	7
Jan. 27, 2020	4	1,408	4	21-0	8
Feb. 3, 2020	4	1,447	4	23-0	9
Feb. 10, 2020	4	1,422	4	24-0	10
Feb. 17, 2020	4	1,404	4	26-0	11
Feb. 24, 2020	5	1,287	5	26-1	12
March 2, 2020	5	1,375	5	28-1	13
March 9, 2020	6	1,261	6	30-2	14
March 18, 2020	6	1,279	6	30-2	F 15
<b>2020-21 season - 7 weeks   Highest Rank: 16</b>					
Dec. 7, 2020	24	123	--	4-0	1
Dec. 14, 2020	18	455	20	5-0	2
Dec. 28, 2020	--	--	23	6-1	1
Feb. 15, 2021	25	75	--	15-4	1
Feb. 22, 2021	22	222	25	17-4	2
March 1, 2021	19	406	21	19-4	3
March 8, 2021	19	462	19	20-4	4
March 15, 2021	16	521	18	23-4	F 5
<b>2022-23 season - 13 weeks   Highest Rank: 17</b>					
Oct. 17, 2022	19	394	20	0-0	PS 1
Nov. 14, 2022	17	524	19	2-0	2
Nov. 21, 2022	17	601	19	4-0	3
Nov. 28, 2022	24	189	24	4-2	4
Dec. 5, 2022	22	265	22	6-2	5
Jan. 9, 2023	23	222	25	12-3	1
Jan. 30, 2023	22	170	--	17-4	1
Feb. 6, 2023	25	96	23	18-5	2
Feb. 13, 2023	21	271	20	20-5	3
Feb. 20, 2023	22	336	20	21-5	4
Feb. 27, 2023	18	552	19	23-5	5
March 6, 2023	20	370	20	24-6	6
March 13, 2023	18	550	18	27-6	F 7
April 4, 2023	--	--	2	32-7	F
<b>2023-24 season - 2 weeks   Highest Rank: 17</b>					
Oct. 16, 2023	17	529	15	0-0	PS 1
Dec. 4, 2023	25	168	--	7-1	1

## PERFECT FROM THE STRIPE

Below is the list of players, through the games of Dec. 6, who have attempted at least 19 free throws and have yet to suffer a miss so far this season. These are currently the only players who qualify for the category according to the NCAA. (2.5 made per game & have competed in 75 percent of their team's games)

Rk.	Player	Titles
1.	Reese Waters (San Diego State)	36-of-36
2.	Lonnell Martin Jr. (Arkansas-Pine Bluff)	28-of-28
3.	Nick Davidson (Nevada)	22-of-22
4.	Charles Lane Jr. (Prairie View A&M)	19-of-19
	Steve Verplancken (Weber State)	19-of-19

## 1,000-POINTS OR THERE ABOUT

Below is the list of current Aztecs who have scored 700 or more points in their careers.

Rk.	Player	Points
1.	Darrion Trammell	1,433
2.	Micah Parrish	1,006
3.	Jaedon LeDee	800
4.	Lamont Butler	736

## AZTEC SINGLE-SEASON DOUBLE DOUBLES

Below is the list of the most Aztec single-season double doubles since the start of the 1975-76 season.

Rk.	Player	Year	No.
1.	Kawhi Leonard (So.)	2010-11	23
	Michael Cage (Sr.)	1983-84	23
3.	Marcus Slaughter (Jr.)	2005-06	18
	Michael Cage (Jr.)	1982-83	18
5.	Kawhi Leonard (Fr.)	2009-10	17
6.	Randy Holcomb (Sr.)	2001-02	14
7.	Jamaal Franklin (Jr.)	2012-13	13
	Marty Dow (Sr.)	1990-91	13
9.	Jamaal Franklin (So.)	2011-12	12
	Aerick Sanders (Sr.)	2003-04	12
11.	Jalen McDaniels (So.)	2018-19	11
	Gerald Murray (Sr.)	1986-87	11
13.	Marcus Slaughter	2004-05	10
	Roy Kruswyk (Sr.)	1997-98	10
	Keith Smith (Jr.)	1981-82	10
	Michael Cage (So.)	1981-82	10
	Michael Cage (Fr.)	1980-81	10
	Eddy Gordon (So.)	1979-80	10
	----		
	Jaedon LeDee (Sr.)	2023-24	6

- In six NCAA Tournament games last year, averaged 11.5 points, 3.7 rebounds and 0.8 assist per game.
- Scored 19 points (6.3 avg.) with 8 rebounds (2.7 avg.) in the Mountain West Tournament (3 games).
- Versus Cal State Fullerton (11/7/22) became the first Aztec to shoot at least .857 (6-of-7 FG), with a minimum six made field goals, in an SDSU debut since the start of the 1996-97 season.
- Seven (7) assists vs. Boise State (2/3/23) was a season high last year & six (6) vs. Long Beach State is his high this season.
- The only player in the MW with at least 110 assists, at least 46 steals, and no more than 59 turnovers last year.
- One of five active players in Division I, since the start of the 2020-21 campaign, who has shot at least 81.0 percent from the line with a minimum of 465 attempts.
- Only active player in the nation to score at least 1,430 points, while shooting at least 38.0 percent, getting 180 steals and dishing out at least 415 assists since the start of 2020-21.
- Tallied 44 points (14.7 ppg.) over three games at the Maui Jim Maui Invitational in 2022-23.
- Only active player under 5' 11" in the nation, who since the start of the 2020-21 season has at least 415 assists, 180 steals and 14 blocked shots.
- One of four players in Division I who totaled at least 539 points, dished out at least 157 assists and had a 1.73:1 assist-to-turnover ratio and if you add his 5-10 height to the mix, he is the only player to accomplish those statistics in 2021-22.
- Ranked as the 5th most productive pick and roll scorer in the nation (6.9 ppg) in 2021-22, according to Synergy Sports.

### Senior Guard **Micah Parrish**

**2023-24:** 11.0 points, 4.9 rebounds, 2.2 assists, 45.2 FG%, 47.2 FG%, 59.3 FT%

**Career:** 9.4 points, 5.0 rebounds, 1.1 assists, 44.6 FG%, 36.5 3FG%, 74.6 FT%

**2023-24 - Continental Tire Main Event All-tournament Team**

**2021-22 - Horizon League All-Defensive Team**

- In the GCU game passed the 1,000-career point milestone (1,006).
- Is one of five active players with at least 1,000 points, 500 rebounds and 140 steals in their careers.
- At UCSD (12/1) recorded first double double as an Aztec (15 pts, 10 rebs) & the fifth of his career, but it was the first in a winning effort.
- Averaged 6.3 points and 5.0 rebounds per game in the NCAA Tournament with shooting splits of 29.3 pct. FG (12-of-41), 29.3 pct. 3PG (7-of-26) and 70.0 pct. FT (7-of-10).
- A wing who can score from all three levels, plays Aztec-level defense and is an accomplished rebounder.
- In 10 true road games last year, averaged 8.2 pts on 44.8 percent shooting (26-of-58), including 50.0 percent from the bonus distance (14-of-28).
- Five 3-pointers vs. Cal State Fullerton (11/6) matches a single game career-high.
- Hit the game-winner against UC Irvine (11/29/22) when he drained a 3-pointer from the corner with 2.4 seconds left, putting the Aztecs up 71-69 to seal a 72-69 victory.
- In 20 games as an Aztec in which he's hit multiple 3-pointers, the team is 17-3 and he is shooting 49.4 percent from the floor (81-of-164) and .515 (50-of-97) from beyond the arc.
- Streak of 57 consecutive starts halted vs. Cal State Fullerton (11/7/22) and failed to grab at least one rebound for just the second time in his collegiate career (70 games).
- In the 27 games in which he has grabbed at least four rebounds, the Aztecs are 24-3.

### Sophomore Forward **Elijah Saunders**

**2023-24:** 8.3 points, 4.9 rebounds, 1.0 assists, 44.8 FG%, 38.5 3FG%, 92.9 FT%

**Career:** 3.6 points, 2.4 rebounds, 0.7 assists, 40.8 FG%, 32.4 3FG%, 75.0 FT%

- Earned the first start of his college career vs. Cal State Fullerton (11/6) where he set a then career-high w/ 9 points.
- Versus Long Beach State (11/14), pushed career-high in points to 11, also was a perfect 6-of-6 from the line.
- Set his current career-best 16 points vs. Washington (11/19).
- Four blocks vs. Saint Mary's is a career-high and the most since Nathan Mensah swatted five vs. Alabama in the Sweet 16.
- In the first game of 2023-24 scored nearly 65% of his total point output from 2022-23 (9 pts in 2023-24 vs. 14 pts in 2022-23).
- In games in which he has shot at least 50.0 percent from the field, SDSU is 5-0.
- In the first five games in 2023-24, all starts, bettered his entire stat line from his freshman season (16 games).
- Collected five of his six career blocks in two games (vs. Saint Mary's & Washington), including a career-high 4 vs. Saint Mary's (11/17).
- In nine starts this season, is averaging 8.3 points, 4.9 rebounds while shooting 44.8 percent (26-of-58) vs. 0.9 points, 1.1 rebounds while shooting 27.8 percent (5-of-18) in 16 games last season.
- 10 consecutive appearances, from vs. Connecticut-to-vs. California, is the longest such streak of his career.
- In a small sample size, when he grabs at least four rebounds, the team is 8-1.
- Reached double figure scoring in three of the last seven games, after not getting there in his first 18 career games.

### Senior Forward **Jay Pal**

**2023-24:** 2.7 points, 2.0 rebounds, 0.9 assists, 45.5 FG%, 0.0 3FG%, 66.7 FT%

**Career:** 6.6 points, 4.5 rebounds, 1.2 assists, 51.9 FG%, 27.9 3FG%, 68.1 FT%

- In 2022-23 was the only player in Division I who, on a minimum of 250 field goal attempts, shot at least 58.0 percent from the field and at least 32.5 percent from the bonus distance in a minimum of 75 3-point shot attempts.
- In games in which he attempted at least one field goal, he shot 50.0 percent in 20 of the final 22 games of the 2022-23 season.
- The prototypical Aztec wing with strength, speed and the ability to play above and finish at the rim.
- More than doubled his steals (13-to-30) and quadrupled his blocks (12-to-48) from 2021-22 to 2022-23.
- Shot at least 40.0 percent 30-of-31 games in which he attempted at least one field goal last season.
- Scored in double figures in 23 games in 2022-23 and among them recorded seven double doubles.
- In the 20 career games in which he has at least two blocked shots, he is averaging 11.8 points (53.0 FG%) and grabs 7.6 boards.
- In 64 career games in which he has committed one or fewer turnovers, his teams are 42-22, but as an Aztec when he does it he is 6-2.

## 2023-24 SAN DIEGO STATE ALPHABETICAL ROSTER

### Most Recent Division I Season

No.	Name	Pos.	Ht.	Wt.	Yr.	Exp.	PPG	RPG	APG	Hometown (High School/Previous School)
2	Cade Alger	F	6-9	196	*Sr.	SQ	7.4	3.6	0.6	Oakdale, Calif. (Ripon Christian High/Seattle U)
5	Lamont Butler	G	6-2	205	Sr.	3L	8.7	2.7	3.2	Moreno Valley, Calif. (Riverside Poly High)
21	Miles Byrd	G	6-7	185	So.	SQ	4.3	0.5	1.5	Stockton, Calif. (Lincoln High)
10	B.J. Davis	G	6-2	165	Fr.	HS	--	--	--	Modesto, Calif. (Modesto Christian High)
0	Magoon Gwath	F	7-0	190	Fr.	HS	--	--	--	Eules, Texas (Veritas Prep (Ca.))
40	Miles Heide	F	6-10	224	Fr.	HS	--	--	--	North Bend, Wash. (Mount Si High)
11	Demarshay Johnson Jr.	F	6-10	205	So.	SQ	0.9	0.6	0.1	Oakland, Calif. (Salesian College Prep)
8	Cameron Lawin	G	6-3	180	R-Fr.	RS	--	--	--	Chicago, Ill. (Orr Academy)
13	Jaedon LeDee	F	6-9	240	*Sr.	1L	7.9	5.3	0.9	Houston, Texas (The Kincaid School/Ohio State/TCU)
32	Desai Lopez	G	6-3	195	Jr.	TR	--	--	--	Fremont, Calif. (Saint Francis High/College of San Mateo)
4	Jay Pal	F	6-9	185	*Sr.	TR	^12.3	6.9	1.4	Omaha, Neb. (Omaha Central High/Jacksonville State/Campbell)
3	Micah Parrish	G/F	6-6	195	Sr.	1L	7.4	3.6	0.6	Detroit, Mich. (River Rouge High/Oakland University)
42	Ryan Raad	G	6-5	190	Fr.	HS	--	--	--	La Crescenta, Calif. (Crescenta Valley High)
25	Elijah Saunders	F	6-8	225	So.	SQ	0.9	1.1	0.5	Phoenix, Ariz. (Sunnyslope High)
24	Ryan Schwarz	G	6-1	175	Jr.	HS	--	--	--	Orinda, Calif. (Miramonte High)
12	Darrion Trammell	G	5-10	175	*Sr.	1L	9.8	2.4	2.9	Marin City, Calif. (St. Ignatius High/CCSF/Seattle U)
14	Reese Waters	G	6-6	212	Sr.	TR	^9.8	3.2	1.1	Long Beach, Calif. (St. Bernard High/Southern California)

^ - Stats from the final full season at his previous Division I institution. \* - utilizing the extra year of eligibility offered by the NCAA due to COVID-19. + - Will sit out the 2021-22 season due to NCAA transfer rules

## 2023-24 SAN DIEGO STATE NUMERICAL ROSTER

### Most Recent Division I Season

No.	Name	Pos.	Ht.	Wt.	Yr.	Exp.	PPG	RPG	APG	Hometown (High School/Previous School)
0	Magoon Gwath	F	7-0	190	Fr.	HS	--	--	--	Eules, Texas (Veritas Prep (Ca.))
2	Cade Alger	F	6-9	196	*Sr.	SQ	0.7	0.2	0.0	Oakdale, Calif. (Ripon Christian High/Seattle U)
3	Micah Parrish	G/F	6-6	195	Sr.	1L	7.4	3.6	0.6	Detroit, Mich. (River Rouge High/Oakland University)
4	Jay Pal	F	6-9	185	*Sr.	TR	^12.3	6.9	1.4	Omaha, Neb. (Omaha Central High/Jacksonville State/Campbell)
5	Lamont Butler	G	6-2	205	Sr.	3L	8.7	2.7	3.2	Moreno Valley, Calif. (Riverside Poly High)
8	Cameron Lawin	G	6-3	180	R-Fr.	RS	--	--	--	Chicago, Ill. (Orr Academy)
10	B.J. Davis	G	6-2	165	Fr.	HS	--	--	--	Modesto, Calif. (Modesto Christian High)
11	Demarshay Johnson Jr.	F	6-10	205	So.	SQ	0.9	0.6	0.1	Oakland, Calif. (Salesian College Prep)
12	Darrion Trammell	G	5-10	175	*Sr.	1L	9.8	2.4	2.9	Marin City, Calif. (St. Ignatius High/City College of San Francisco/Seattle U)
13	Jaedon LeDee	F	6-9	240	*Sr.	1L	7.9	5.3	0.9	Houston, Texas (The Kincaid School/Ohio State/TCU)
14	Reese Waters	G	6-6	212	Sr.	TR	^9.8	3.2	1.1	Long Beach, Calif. (St. Bernard High/Southern California)
21	Miles Byrd	G	6-7	185	So.	SQ	4.3	0.5	1.5	Stockton, Calif. (Lincoln High)
24	Ryan Schwarz	G	6-1	175	Jr.	HS	--	--	--	Orinda, Calif. (Miramonte High)
25	Elijah Saunders	F	6-8	225	So.	SQ	0.9	1.1	0.5	Phoenix, Ariz. (Sunnyslope High)
32	Desai Lopez	G	6-3	195	Jr.	TR	--	--	--	Fremont, Calif. (Saint Francis High/College of San Mateo)
40	Miles Heide	F	6-10	224	Fr.	HS	--	--	--	North Bend, Wash. (Mount Si High)
42	Ryan Raad	G	6-5	190	Fr.	HS	--	--	--	La Crescenta, Calif. (Crescenta Valley High)

^ - Stats from the final full season of competition at previous Division I institution \* - Utilizing extra year of eligibility offered by the NCAA due to COVID-19

### Head Coach:

### Assistant Coaches:

### Assistant to the Head Coach:

### Assistant A.D. - Director of Operations:

### Director of Player Development:

### Graduate Assistant:

### Assistant Director of Athletic Medicine:

### Assistant Director of Strength & Conditioning:

Brian Dutcher (Minnesota, 1982), Seventh Season (25th Season Overall at SDSU)

David Velasquez (San Diego State, 2007), 11th Season (22nd Season Overall at SDSU)

Chris Acker (Chaminade, 2004), Fifth Season (Fifth Season Overall at SDSU)

JayDee Luster (Wyoming, 2011) Third Season (Third Season Overall at SDSU)

Mark Fisher (Michigan, 2001), 11th Season (22nd Season Overall at SDSU)

Matt Soria (San Diego State, 2002), 17th Season (24th Season Overall at SDSU)

Aguek Arop (San Diego State, 2022), First Season (First Season Overall at SDSU)

Ali Tavakol (San Diego State, 2022) Second Season (Second Season Overall at SDSU)

Sergio Ibarra (Alfred University, 2006), Eighth Season (Eighth Season Overall at SDSU)

Daniel Marshall (Arizona, 2008), First Season (First Season Overall at SDSU)

## PRONUNCIATIONS

Cade Alger  
AL-jer (like Alger Hiss)

Miles Heide  
HIGH-dee

Jaedon LeDee  
JAY-den LUH-dee

Micah Parrish  
MIKE-uh

Elijah Saunders  
ee-LIE-zhah SAWN-ders

Darrion Trammell  
DAIRY-on truh-MEL

Magoon Gwath  
MAH-goan GA-wath

Cam Lawin  
lah-WEEN


Desai Lopez  
DEH-sigh

Ryan Raad  
rad

Ryan Schwarz  
SH-war-zz

# SDSU BROADCAST ROSTER

San Diego State vs. UC Irvine | Steve Fisher Court at Viejas Arena | San Diego, Calif. | Dec. 9, 2023



**# 0**

## Magoon Gwath

Forward  
7-0, 190, Freshman - HS  
Euless, Texas  
Veritas Prep (Calif.)

PPG: - RPG: - APG: -  
FG%: - 3FG%: - FT%: -



**# 2**

## Cade Alger

Forward  
6-9, 196, Senior - SQ  
Ripon, Calif.  
Ripon Christian High/Seattle U

PPG: - RPG: - APG: -  
FG%: - 3FG%: - FT%: -




**# 3**

## Micah Parrish

Guard  
6-6, 195, Senior - 1L  
Detroit, Mich.  
River Rogue High/Oakland

PPG: 11.0 RPG: 4.9 APG: 2.2  
FG%: 45.2 3FG%: 47.2 FT%: 59.3



**# 4**

## Jay Pal

Forward  
6-9, 185, Senior - TR  
Omaha, Neb.  
Omaha Central High/Campbell

PPG: 2.7 RPG: 2.0 APG: 0.9  
FG%: 45.5 3FG%: 0.0 FT%: 66.7



**# 5**

## Lamont Butler

Guard  
6-2, 205, Senior - 3L  
Moreno Valley, Calif.  
Riverside Poly High

PPG: 8.1 RPG: 2.4 APG: 4.0  
FG%: 36.8 3FG%: 29.6 FT%: 37.5



**# 10**

## BJ Davis

Guard  
6-2, 165, Freshman - HS  
Modesto, Calif.  
Modesto Christian High

PPG: 0.4 RPG: 0.0 APG: 0.0  
FG%: 0.0 3FG%: 0.0 FT%: 100



**# 11**

## Demarshay Johnson Jr.

Forward  
6-10, 205, Sophomore - SQ  
Oakland, Calif.  
Salesian College Prep

PPG: 0.0 RPG: 1.7 APG: 0.0  
FG%: 0.0 3FG%: - FT%: 0.0



**# 12**

## Darrion Trammell

Guard  
5-10, 175, Senior - 1L  
Marin City, Calif.  
Saint Ignatius High/Seattle U

PPG: 6.3 RPG: 2.3 APG: 3.3  
FG%: 29.4 3FG%: 26.9 FT%: 68.4



**# 13**

## Jaedon LeDee

Forward  
6-9, 240, Senior - 1L  
Houston, Texas  
The Kinkaid School/Ohio State/TCU

PPG: 22.8 RPG: 10.3 APG: 1.4  
FG%: 56.3 3FG%: 38.9 FT%: 75.7



**# 14**

## Reese Waters

Guard  
6-6, 212, Junior - TR  
Long Beach, Calif.  
St. Bernard High/Southern California

PPG: 14.4 RPG: 3.6 APG: 1.4  
FG%: 43.3 3FG%: 42.1 FT%: 100



**# 21**

## Miles Byrd

Guard  
6-7, 185, Sophomore - SQ  
Stockton, Calif.  
Lincoln High

PPG: 2.8 RPG: 2.3 APG: 1.2  
FG%: 25.0 3FG%: 12.5 FT%: 71.4



**# 25**

## Elijah Saunders

Forward  
6-8, 225, Sophomore - SQ  
Phoenix, Ariz.  
Sunnyslope High

PPG: 8.3 RPG: 4.9 APG: 1.0  
FG%: 44.8 3FG%: 38.5 FT%: 92.9




**# 40**

## Miles Heide

Forward  
6-10, 224, Freshman - HS  
North Bend, Wash.  
Mount Si High

PPG: 2.6 RPG: 1.9 BPG: 0.3  
FG%: 64.7 3FG%: 0.0 FT%: 25.0



Head Coach

## Brian Dutcher

7th season (158-49, 81-25 MW)  
Honors  
USA Today National Coach of the Year  
2x NABC Division I District 17 Coach of the Year  
USBWA District IX Coach of the Year  
2x MW Coach of the Year  
Naismith Coach of the Year Finalist



Assistant Coach

## Dave Velasquez

11th season (263-87, 136-42 MW)  
Defensive emphasis  
22nd season overall at SDSU  
In 2002-03 was a student manager, then head manager, walk-on, scholarship athlete, director of player development and now AC



Assistant Coach

## Chris Acker


5th season (115-25, 59-11 MW)  
Offensive emphasis  
9th season as a Division 1 AC  
In 6 seasons as HC at Citrus College (92-9), and led Citrus to a California state title in 2008



Assistant Coach

## JayDee Luster

3rd season (62-18, 28-7 MW)  
Recruiting emphasis  
8th season as a Division I AC



# BRIAN DUTCHER

Head Coach

Seventh Season • 25th Season Overall at SDSU • Minnesota, 1982

Brian Dutcher enters his seventh season as head coach after leading the Aztecs to six Mountain West title games, their conference-high 11th, 12th, 13th, 14th, 15th and 16th Mountain West titles and four trips to the NCAA tournament, including a run to the 2023 national championship game.

Dutcher, who ascended to head coach following Steve Fisher's retirement announcement on April 11, 2017, was on The Mesa for all of Fisher's 18 seasons. He held the title of associate head coach/head coach in waiting for six years and is the program's 15th head coach.

Over the course of his 24 years at San Diego State, Dutcher has helped the Aztecs reach the postseason 17 times, including 12 trips to the NCAA tournament, win a conference-best 16 Mountain West titles and record 18 seasons of at least 20 victories. He is the only coach in the 102-year history of San Diego State men's basketball to win at least 20 games in each of his first six seasons and his 151 victories are the most of any first-time Division I head coach who began at their current institution since the start of the 2017-18 season.

His .763-win percentage (151-47) entering the 2023-24 season is the best in program history, as is his .550-win percentage (11-9) against top-25 opposition.

In 2017-18, Dutcher's first roster as head coach featured a pair of seniors, Trey Kell and Malik Pope, that had won multiple league titles and had NCAA tournament experience. The Aztecs won six consecutive games to end the regular season and captured the program's 11th crown, the Mountain West tournament title, and returned to the NCAA tournament. Dutcher was the only first-year head coach to guide his team to the 2018 NCAA tourney and one of six to have won at least 20 games. SDSU finished the campaign with a 22-11 record, with the 22 wins representing the most by a first-year Aztec men's basketball head coach and the second-most among first-year coaches that season.

The 2018-19 season saw the Aztecs return to the Mountain West championship game after twice defeating nationally ranked Nevada, including a 65-56 victory over the Wolf Pack in the semifinal of the MW tournament. The team was 21-13, the 13th consecutive season with at least 19 victories.

In 2019-20, his squad ripped off a program-record 26 straight wins to open the season and peaked, for eight weeks, at No. 4 in both the AP and Coaches top-25 polls, before finishing the regular season at No. 6. The Aztecs went 30-2 on the year, including 17-1 in Mountain West play and Dutcher earned USA Today National Coach of the Year, Mountain West Coach of the Year (in both the coaches and media polls), NABC Division I District 17 Coach of the Year and USBWA District IX Coach of the Year. In addition, he was a finalist for the 2020 Werner Ladder Naismith Men's College Coach of the Year Award.

In program history, the team's 30 wins are the fifth most and its two defeats are the fewest. SDSU's 17 wins in MW play are the most in program history. Its one loss in league action is the fewest in the Aztecs' Division I era and equals the fewest since 1926-27, when it moved from junior college to the National Association of Intercollegiate Athletics (NAIA). San Diego State opened the 2019-20 league slate with a 15-game winning streak also which set a Mountain West record.

Led by junior guard and consensus All-American Malachi Flynn, who would be a first-round selection of the NBA Toronto Raptors, the team won the Continental Tires Las Vegas Invitational with a blowout victory over Creighton and a 16-point comeback win against Iowa in the championship game. In addition, the Aztecs handed Utah a 28-point loss in the Basketball Hall of Fame Classic, three days after the Utes beat No. 6 Kentucky.

In the COVID-affected season of 2020-21, the Aztecs were once again the cream of the Mountain West crop posting a 23-5 record, including a 14-3 mark in league play. San Diego State earned the league's regular season and tournament crowns in the NCAA tournament were a 6-seed. For the second consecutive campaign, Dutcher was named Coach of the Year of both the Mountain West and NABC Division I District 17.

The Aztecs opened 2020-21 with a win over No. 22 UCLA and later won at No. 23 Arizona State. The team reached the MW title game for the fourth straight season earning a measure of revenge in the championship game, defeating Utah State, 68-57, which had had knocked them off in the previous two league title games.

The team was led by seniors Matt Mitchell and Jordan Schakel, who became the 34th and 35th players in program history, respectively, to score 1,000 points in their careers. Mitchell was named an honorable-mention AP All-American honors, Mountain West Player of the Year, first-team All-Mountain West, Mountain West All-Defensive Team, NABC first-team All-District 17, USBWA first-team All-District IX, Basketball Times West Coast All-District Team, Mountain West Tournament Most Valuable Player, Mountain West All-Tournament Team and was the sixth player, and first Aztec, in Mountain West history to earn Player of the Year & Tournament MVP in the same year. Schakel was second-team All-Mountain West, NABC second-team All-District 17 and a Mountain West All-Tournament Team honoree.

The 2021-22 campaign demonstrated that despite losing its top three scorers from the previous

season, the Aztecs reload while other programs rebuild. For the fifth consecutive year, Dutcher guided the Aztecs to 20-plus wins (23-9), and a bid to the NCAA tournament, the third since taking the helm of the program. If not for the cancellation of the 2020 NCAA tournament, SDSU, which was projected to be a No. 1 or No. 2 seed with a 30-2 record, the 2021-22 season would have marked the program's third straight, and fourth overall, NCAA appearance under Dutcher.

San Diego State authored a 79-49 dismantling of No. 20 Colorado State at Viejas Arena, the worst beating SDSU has ever handed to a ranked opponent, and a 63-58 win over the No. 23 Rams in the semifinal of the Mountain West Championship. Entering 2022-23, Dutcher was 5-0 against top-25 opponents in Viejas Arena and 9-6 overall against ranked teams.

Matt Bradley, a transfer from California, slipped seamlessly into the Aztecs offense, led the team in scoring, 16.9 points per game, and was named the Mountain West Newcomer of the Year, first-team All-Mountain West, second team NABC All-District 17 and earned both ESPN and NCAA March Madness National Player of the Week honors. In addition, sophomore guard Lamont Butler was a Mountain West All-Defensive Team designee and Chad Baker was the league's sixth man of the year.

The years leading to 2022-23 set the stage for men's basketball history. Following its 15th and 16th Mountain West Crowns, San Diego State earned a No. 5-seed in the NCAA Tournament and began the most epic run in program history. In its 10th appearance in the last 13 NCAA Tournaments, the Aztecs ended five multi-game win streaks in snapping the College of Charleston's 10-game win streak in the NCAA First Round and Furman's seven-game win streak in the second round. It then ended No. 1/2 Alabama's five-game win streak in the Sweet 16, Creighton's three-game win streak in the Elite 8 and Florida Atlantic's 11-game win streak in the Final Four.

## Brian Dutcher Year-By-Year (Division I Only)

Year	School (Position)	Overall		Conference		Postseason/Championships
		W-L	Pct.	W-L	Pct.	
10 Seasons at Michigan (AC)		233-98	.704	111-67	.624	8 NAAs, 10 Postseason Appearances, NCAA Champion (1989), NCAA Runner Up (1992, 93)
Year	School (Position)	Overall		Conference		Postseason/Championships
Year	School (Position)	W-L	Pct.	W-L	Pct.	
1999-00	SDSU (Asst. HC)	5-23	.179	0-14	.000	
2000-01	SDSU (Asst. HC)	14-14	.500	4-10	.286	
2001-02	SDSU (Asst. HC)	21-12	.636	7-7	.500	NCAA 1st round; MW Tournament
2002-03	SDSU (Asst. HC)	16-14	.533	6-8	.429	NIT second round
2003-04	SDSU (Asst. HC)	14-16	.467	5-9	.357	
2004-05	SDSU (Asst. HC)	11-18	.379	4-10	.286	
2005-06	SDSU (Asst. HC)	24-9	.727	13-3	.813	NCAA 1st Round; MW RS, Tournament
2006-07	SDSU (Asst. HC)	22-11	.667	10-6	.625	NIT 2nd Round
2007-08	SDSU (Asst. HC)	20-13	.606	9-7	.563	NIT 1st Round
2008-09	SDSU (Asst. HC)	26-10	.722	11-5	.688	NIT Semifinals
2009-10	SDSU (Asst. HC)	25-9	.735	11-5	.688	NCAA 1st Round; MW Tournament
2010-11	SDSU (Asst. HC)	34-3	.919	14-2	.875	NCAA Sweet 16; MW RS, Tournament
2011-12	SDSU (HCIW)	26-8	.765	10-4	.714	NCAA 2nd Round; MW RS
2012-13	SDSU (HCIW)	23-11	.676	9-7	.563	NCAA 3rd Round
2013-14	SDSU (HCIW)	31-5	.861	16-2	.889	NCAA Sweet 16; MW RS
2014-15	SDSU (HCIW)	27-9	.750	14-4	.778	NCAA 3rd Round; MW Co-RS
2015-16	SDSU (HCIW)	28-10	.737	16-2	.889	NIT Semifinals; MW RS
2016-17	SDSU (HCIW)	19-14	.576	9-9	.500	
18 Seasons as Asst. Coach		386-209	.648	168-114	.596	8 NAAs, 13 Postseason Appearances
2017-18	SDSU (HC)	22-11	.667	11-7	.611	NCAA 1st Round; MW Tournament
2018-19	SDSU (HC)	21-13	.617	11-7	.611	
2019-20	SDSU (HC)	30-2	.966	17-1	.944	MW Regular Season (postseason canceled)
2020-21	SDSU (HC)	23-5	.821	14-3	.824	NCAA 1st Round, MW RS & Tournament
2021-22	SDSU (HC)	23-9	.719	13-4	.765	NCAA 1st Round
2022-23	SDSU (HC)	32-7	.821	15-3	.833	NCAA title game, MW RS & Tournament
2023-24	SDSU (HC)	7-2	.778			
6+ Seasons as SDSU HC		158-49	.763	81-25	.764	4 NCAA, 6 MW Titles
24 Seasons at SDSU		544-258	.678	249-139	.642	12 NAAs, 17 Postseason Appearances
		Overall		Conference		Postseason
		W-L	Pct.	W-L	Pct.	
34-Season Career Totals		777-356	.686	360-206	.636	21 NAAs, 27 Postseason Appearances



## SEASON/CAREER HIGHS

### Points

Season  
Career 6 vs. Wyoming (1/30/21)

### Rebounds

Season  
Career 2 vs. Occidental (12/2/22)  
2 at Air Force (1/24/21)

### Assists

Season  
Career

### Field Goals

Season  
Career 2 vs. Wyoming (1/30/21)  
2 at Air Force (1/24/21)

### Field Goals Attempted

Season  
Career 3 vs. Long Beach State (11/30/21)  
3 at Air Force (1/24/21)

### Three-Point Field Goals

Season  
Career 1 vs. Occidental (12/2/22)  
1 vs. Cal State Fullerton (11/7/22)

### Three-Point FG Attempted

Season  
Career 2 vs. Occidental (12/2/22)  
2 vs. Long Beach State (11/30/21)

### Free Throws

Season  
Career 2 vs. Wyoming (1/30/21)

### Free Throws Attempted

Season  
Career 2 vs. Wyoming (1/30/21)  
2 at Air Force (1/24/21)

### Steals

Season  
Career 1 vs. Long Beach State (11/30/21)  
1 vs. Georgetown (11/25/21)

### Blocked Shots

Season  
Career 1 vs. UNLV (1/24/22)

### Minutes Played

Season 2:03 vs. Point Loma Nazarene (11/27/23)  
Career 5:08 vs. Occidental (12/2/22)



# 2 • CADE ALGER (AL-ger)

FORWARD • 6-9 • 196 • SENIOR - SQ  
OAKDALE, CALIF. (RIPON CHRISTIAN HIGH/SEATTLE U)

SDSU Record: 24-2 (.923)

MW Record: 12-0 (1.000)

### Quick Hits

- Earned a scholarship prior to 2023-24 after three years (24 appearances in the last three seasons) as a non-scholarship player.
- Utilizing the NCAA's offer of an additional year of eligibility due to the COVID-19 pandemic.
- His .833 field goal percentage (5-of-6), without minimums applied, was the highest on the squad in 2020-21.

### As a Senior (2023-24 Season)

- Made his season debut vs. Saint Mary's (11/17).
- Logged a season-high two minutes against Point Loma Nazarene (11/27).

### As a Junior (2022-23 Season)

- Appeared in a career-high nine contests.
- Knocked down his first career 3-pointer vs. Cal State Fullerton (11/7).
- Scored his second career 3-pointer vs. Occidental, and hauled in 2 rebounds vs. Occidental (12/2).
- Was on the floor for a career-high 5:08 vs. Occidental.
- Attempted one shot vs. UConn (4/3) in the NCAA national championship game.

### As a Sophomore (2021-22 Season)

- Appeared in seven games and played a total of 15 minutes, all of the bench.
- Sank 2-of-8 field goal attempts.
- Set single-season bests with a block vs. UNLV (1/24) and two steals, one each vs. Georgetown (11/25) and Long Beach State (11/30).
- Attempted the first three 3-pointers of his career, including a single-game high two vs. Long Beach State.

### As a Redshirt Freshman (2020-21 Season)

- Made his collegiate debut vs. UC Irvine (11/27).
- Saw a season-high 3:44 of action vs. St. Katherine (12/2).
- Recorded his first collegiate points at Air Force (1/22).
- Scored four points and grabbed the first two rebounds of his career at Air Force (1/24).
- Went 2-of-2 from the floor & the line against Wyoming (1/30) to set a career-high w/ 6 pts.
- Scored in back-to-back games (at Air Force - 1/22 & 1/24) for the first time in his college career.
- Five consecutive appearances (Jan. 22 at Air Force-to-Feb. 8 vs. San Jose State) are a career-high.

### As a Freshman at Seattle U (2019-20 Season)

- Utilized his redshirt season.

### High School

- A graduate of Ripon (Calif.) Christian High School.
- As a senior averaged 18.0 points, 13.2 rebounds and 3.0 assists (according to MaxPreps.com) and finished his career with more than 1,000 points.
- Led his team to a 20-11 record, 10-2 in Trans Valley League (TVL) play, and a berth in the CIF state tournament in 2018-19 and a two-time first-team All-TVL selection.
- In his senior year (2018-19) was named a first-team Front Row Preps All-Region and CalHiSports.com All-State performer as well as D5 Scholar Athlete of the Year.
- As a junior, led team to the CIF Sac-Joaquin Division 6 Section championship, was named *Madesto Bee* All-District Team and earned the CIF Sac-Joaquin Sportsmanship Award.
- Named team MVP as a sophomore and senior.

## 2023-24 GAME-BY-GAME STATISTICS

Opponent	GS	MP	FG	3FG	FT	O-D-R	PF	TP	A	TO	S	B
CAL STATE FULLERTON		INJ										
at Brigham Young		INJ										
LONG BEACH STATE		DNP										
vs. Saint Mary's		1	0-0	0-0	0-0	0-0-0	0	0	0	1	0	0
vs. Washington		DNP										
vs. California		DNP										
POINT LOMA NAZARENE		2	0-0	0-0	0-0	0-0-0	1	0	0	0	0	0
at UC San Diego		DNP										
at Grand Canyon		DNP										
UC IRVINE												
SAINT KATHERINE												
STANFORD												
at Gonzaga												
FRESNO STATE												
UNLV												
at San Jose State												
at New Mexico												
NEVADA												
at Boise State												
WYOMING												
at Colorado State												
UTAH STATE												
at Air Force												
at Nevada												
COLORADO STATE												
NEW MEXICO												
at Utah State												
at Fresno State												
SAN JOSE STATE												
at UNLV												
BOISE STATE												

## MISCELLANEOUS STATS/SAN DIEGO STATE RECORD

Category	2023-24 Season		Career	
	Games	SDSU W/L	Games	SDSU W/L
Double-Figure Scoring	0	0-0	0	0-0
15-Point Games	0	0-0	0	0-0
Led SDSU in Scoring	0	0-0	0	0-0
Led SDSU in Rebounding	0	0-0	0	0-0
Led SDSU in Assists	0	0-0	0	0-0
Multiple Three-Pointers	0	0-0	0	0-0
One Turnover or Less	2	2-0	26	24-2

Consecutive Games	Current	Long
Consecutive Games Played	-	5
Without Fouling Out	26	26*
Scoring A Point	-	3
At Least One Three-Pointer	-	2
One Turnover or Less	26	26*

\* - Denotes an active streak

## HONORS

### 2020-21

Academic All-Mountain West

## ALGER CAREER STATISTICS

Year	G-GS	Min.-Avg.	FG-FGA	Pct.	3P-3PA	Pct.	FT-FTA	Pct.	OR	DR	Reb	Avg.	PF-D	AT	TO	BS	ST	Pts	Avg.
20-21	8-0	17-2.1	5-6	.833	0-0	.000	3-5	.600	2	0	2	0.3	1-0	0	1	0	0	13	1.6
21-22	7-0	15-2.1	2-8	.250	0-3	.000	0-0	.000	0	2	2	0.3	1-0	0	1	1	2	4	0.6
22-23	9-0	18-2.0	2-5	.400	2-5	.400	0-0	.000	0	2	2	0.2	2-0	0	0	0	0	6	0.7
23-24	2-0	4-2.0	0-0	.000	0-0	.000	0-0	.000	0	0	0	0.0	1-0	0	1	0	0	0	0.0
<b>TOTAL</b>	<b>26-0</b>	<b>54-2.1</b>	<b>9-19</b>	<b>.474</b>	<b>2-8</b>	<b>.250</b>	<b>3-5</b>	<b>.600</b>	<b>2</b>	<b>4</b>	<b>6</b>	<b>0.2</b>	<b>5-0</b>	<b>0</b>	<b>3</b>	<b>1</b>	<b>2</b>	<b>23</b>	<b>0.9</b>

## SEASON/CAREER HIGHS

Points	
Season	17 vs. Cal State Fullerton (11/6/23)
Career	20 at Wright State (3/3/22)* 20 vs. Cleveland State (2/26/22)* 20 at Northern Kentucky (2/4/22)*
Rebounds	
Season	10 at UC San Diego (12/1/23)
Career	12 at West Virginia (11/9/21)* 12 at Milwaukee (2/20/21)* 12 vs. Cleveland State (2/5/21)*
Assists	
Season	4 vs. Point Loma Nazarene (11/27/23) 4 vs. Saint Mary's (11/17/23)
Career	4 vs. Point Loma Nazarene (11/27/23) 4 vs. Saint Mary's (11/17/23) 4 at Robert Morris (2/11/22)* 4 vs. Michigan Dearborn (1/24/22)* 4 vs. Ohio Christian (1/7/22)* 4 vs. Cleveland State (3/9/21)* 4 vs. Northern Kentucky (3/8/21)*
Field Goals	
Season	6 at UC San Diego (12/1/23)
Career	6 vs. Cal State Fullerton (11/6/23) 8 vs. Kennesaw State (12/12/22)
Field Goals Attempted	
Season	12 at UC San Diego (12/1/23)
Career	14 vs. Purdue Fort Wayne (2/24/22)* 14 at Northern Kentucky (2/4/22)*
Three-Point Field Goals	
Season	5 vs. Cal State Fullerton (11/6/23)
Career	5 vs. Cal State Fullerton (11/6/23) 5 vs. Wright State (2/18/22)*
Three-Point FG Attempted	
Season	7 at Grand Canyon (12/5/23)
Career	10 vs. IUPUI (3/1/22)*
Free Throws	
Season	6 vs. Saint Mary's (11/17/23)
Career	11 at Robert Morris (2/13/21)*
Free Throws Attempted	
Season	7 vs. Saint Mary's (11/17/23)
Career	15 at Robert Morris (2/13/21)*
Steals	
Season	4 at Grand Canyon (12/5/23)
Career	4 vs. Cal State Fullerton (11/6/23) 4 - 9x; last: at GCU (12/5/23)
Blocked Shots	
Season	2 vs. Long Beach State (11/14/23)
Career	2 - 8x; last vs. LBSU (11/14/23)
Minutes Played	
Season	37:11 vs. Washington (11/19/23)
Career	48 at Milwaukee (2/20/21)* * - at Oakland



# 3 • MICAH PARRISH (MIKE-uh)

GUARD/FORWARD • 6-6 • 195 • SENIOR - 11  
ROCHESTER, MICH. (RIVER ROUGE HIGH/OAKLAND UNIVERSITY)

SDSU Record: 39-9 (.813)  
MW Record: 15-3 (.833)

### Quick Hits

- First name pronounced MIKE-uh.
- A wing who can score from three levels, plays Aztec-level def. and is an accomplished rebounder.
- Has two years of eligibility available.

### As a Senior (2023-24 Season)

- Made five-of-six three point attempts against Cal State Fullerton (11/6) to match a career high.
- Equaled season best w/ six rebs. at Brigham Young (11/10).
- Scored in double figures & matched a career high w/ 2 blocks against Long Beach State (11/14).
- Against Saint Mary's (11/17) recorded four assists for the first time as an Aztec.
- Versus Washington (11/19) reached double figure scoring for the fourth time in five games.
- Put together his first double-double as an Aztec at UC San Diego (12/1).
- Scored in double figures for the sixth time this season at Grand Canyon (12/5).

### As a Junior (2022-23 Season)

- Scored nine points at Stanford (11/15), where he knocked down multiple threes for the first time as an Aztec, and for the 19th time in his collegiate career.
- Hit the game-winner against UC Irvine (11/29) when he drained a 3-pointer from the corner with 2 seconds left, putting the Aztecs up 71-69 to seal the win.
- Set season-best in points (19), field goals (8) and matched a season-high with 13 field goal attempts (13) vs. Kennesaw State (12/12).
- Is the second Aztec (also: Winston Shepard) since at least 1999-00 to go scoreless from the floor, but be successful on at least 7 free throws without a miss (at Air Force, 1/21).
- Scored 16 points (6-for-11 FG, 2-for-5 3PTFG) with 6 rebounds off the bench vs. Furman in the NCAA Second Round, including 14 in the first half.

### As a Sophomore at Oakland (2021-22 Season)

- Horizon League Rankings: No. 6 in steals per game, No. 7 in free-throw percentage, No. 8 in steals, No. 8 in minutes per game, No. 9 in free throws, No. 15 in minutes*  
*NCAA Rankings: No. 105 in steals per game, No. 115 in steals, No. 122 in minutes per game, No. 154 in free-throw percentage, No. 285 in free throws, No. 314 in minutes*
- Reached double figure scoring in 19 games, including three times reaching a career high 20 points at Northern Kentucky (2/4), Cleveland State (2/26) and at Wright State (3/3).
  - Recorded two double doubles 10 points and 12 rebounds at West Virginia (11/9) and 15 points and 11 rebounds at Bowling Green (12/7).
  - Shot at least 40.0 percent in 17 contests and 50.0 percent or better in 12 games.
  - His 179 rebounds were the second most on the squad.
  - Grabbed at least five boards in 20 games and the Golden Grizzlies were 14-6 in those contests.
  - Among 13 games with multiple assists, Oakland was 11-2 in those contests.
  - Would have been the fourth player in the MW in 2021-22 to have scored 363 points, dished out 43 assists, and totaled 51 steals. Add in his 179 rebounds and he is one of two and the only one who will compete in the Mountain West in 2022-23.

### As a Freshman at Oakland (2020-21 Season)

- Horizon League Rankings: No. 1 in steals, No. 3 in steals per game, No. 9 in minutes, No. 10 in offensive rebounds, No. 11 in rebounds, No. 14 in double doubles*  
*NCAA Rankings: No. 34 in steals, No. 82 in steals per game, No. 137 in offensive rebounds, No. 186 in rebounds, No. 212 in minutes, No. 333 in double doubles*
- Made his college debut at Xavier (11/25) grabbing eight rebounds, dishing out an assist and having three steals with two points.
  - Shot over 40.0 percent in 21 games, over 50.0 percent in 19, over 60.0 percent in 15 and 70.0 percent or higher in nine.

### Trending

- Ranks No. 1 in the MW in steals (2.00/g).
- In 20 games as an Aztec in which he's hit multiple 3-pointers, the team is 17-3 and he is shooting 49.4 percent from the floor (81-of-164) and .515 (50-of-97) from beyond the arc.
- In the 27 games in which he has grabbed at least four rebounds, the Aztecs are 24-3.
- In MW games last season, he averaged 7.4 points, 3.6 rebounds and 0.8 assists & 48.8 percent of his buckets are from the bonus distance (21-of-43).
- At UCSD (12/1) recorded first double double as an Aztec (15 pts, 10 rebs) & the fifth of his career, but it was the first in a winning effort.
- Is one of five active players with at least 1,000 points, 500 rebounds and 140 steals in their careers.

## 2023-24 GAME-BY-GAME STATISTICS

Opponent	GS	MP	FG	3FG	FT	O-D-R	PF	TP	A	TO	S	B
CAL STATE FULLERTON	*	21	6-8	5-6	0-2	0-6-6	4	17	3	1	4	0
at Brigham Young	*	27	2-4	1-3	0-1	0-6-6	5	5	1	4	1	0
LONG BEACH STATE	*	36	5-10	1-4	2-4	0-5-5	1	13	2	0	2	2
vs. Saint Mary's	*	31	2-7	1-3	6-7	0-5-5	1	11	4	1	1	1
vs. Washington	*	37	4-7	2-4	5-5	0-1-1	3	15	3	2	2	0
vs. California	*	34	3-9	1-1	1-3	0-3-3	3	8	1	0	2	0
POINT LOMA NAZARENE	*	25	2-6	1-3	0-0	1-4-5	3	5	4	1	0	0
at UC San Diego	*	36	6-12	2-5	1-1	5-5-10	2	15	1	2	2	0
at Grand Canyon	*	31	3-10	3-7	1-4	1-2-3	4	10	1	0	4	0
UC IRVINE												
SAINT KATHERINE												
STANFORD												
at Gonzaga												
FRESNO STATE												
UNLV												
at San Jose State												
at New Mexico												
NEVADA												
at Boise State												
WYOMING												
at Colorado State												
UTAH STATE												
at Air Force												
at Nevada												
COLORADO STATE												
NEW MEXICO												
at Utah State												
at Fresno State												
SAN JOSE STATE												
at UNLV												
BOISE STATE												

## MISCELLANEOUS STATS/SAN DIEGO STATE-OAKLAND RECORD

Category	2023-24 Season		Career	
	Games	SDSU W/L	Games	SDSU/OAK W/L
Double-Figure Scoring	6	5-1	48	29-19
15-Point Games	3	3-0	23	14-9
10-Rebound Games	1	1-0	6	1-5
Double Doubles	1	1-0	5	1-4
Lead TEAM in Scoring	1	1-0	7	6-1
Lead TEAM in Rebounding	1	1-0	15	5-10
Lead TEAM in Assists	1	1-0	5	4-1
Multiple Three-Pointers	4	3-1	38	26-12
One Turnover or Less	6	5-1	67	43-24
Consecutive Games	Current	Long		
Consecutive Games Played	67	67*		
Scoring A Point	9	58		
One Turnover or Less	1	19		

\* - Denotes an active streak

## HONORS

**2023-24**  
Continental Tire Main Event All-Tournament Team

**2021-22**  
Horizon League All-Defensive Team

**2020-21**  
Horizon League All-Freshman Team  
Three-Time Horizon League Freshman of the Week

## PARRISH CAREER STATISTICS

Year	G-GS	Min.-Avg.	FG-FGA	Pct.	3P-3PA	Pct.	FT-FTA	Pct.	OR	DR	Reb	Avg.	PF-D	AT	TO	BS	ST	Pts	Avg.
20-21*	29-27	842-29.0	93-169	.550	15-43	.349	53-75	.707	69	98	167	5.8	79-3	33	32	15	50	254	8.8
21-22*	30-30	1030-34.3	114-259	.440	47-133	.353	88-110	.800	50	129	179	6.0	74-3	43	56	7	51	363	12.1
22-23	39-1	838-21.5	93-246	.378	49-139	.353	55-72	.764	33	108	141	3.6	81-1	25	40	12	27	290	7.4
23-24	9-9	278-30.9	33-73	.452	17-36	.472	16-27	.593	7	37	44	4.9	26-1	20	11	3	18	99	11.0
<b>TOTAL</b>	<b>107-67</b>	<b>2,981-27.9</b>	<b>333-747</b>	<b>.446</b>	<b>128-351</b>	<b>.365</b>	<b>212-284</b>	<b>.746</b>	<b>159</b>	<b>372</b>	<b>531</b>	<b>5.0</b>	<b>260-8</b>	<b>121</b>	<b>139</b>	<b>37</b>	<b>146</b>	<b>1,006</b>	<b>9.4</b>

\* - at Oakland

## SEASON/CAREER HIGHS

<b>Points</b>	6 vs. Point Loma Nazarene (11/27/23)
Career	26 vs. UNC Asheville (3/5/23)*

<b>Rebounds</b>	3 vs. Point Loma Nazarene (11/27/23)
Season	3 vs. California (11/25/23)
Career	12 at Radford (2/25/23)*

<b>Assists</b>	3 vs. Long Beach State (11/14/23)
Career	5 vs. Tennessee State (1/14/21)+

<b>Field Goals</b>	3 vs. Point Loma Nazarene (11/27/23)
Career	11 vs. UNC Asheville (3/5/23)*

<b>Field Goals Attempted</b>	5 vs. Washington (11/19/23)
Career	18 vs. UNC Asheville (3/5/23)*

<b>Three-Point Field Goals</b>	3 vs. Charleston Southern (2/15/23)*
Career	3 at Longwood (2/4/23)*

<b>Three-Point FG Attempted</b>	2 vs. Cal State Fullerton (11/6/23)
Season	7 vs. UNC Asheville (3/5/23)*
Career	7 at Longwood (2/4/23)*
	7 vs. UNC Asheville (1/28/23)*

<b>Free Throws</b>	2 vs. California (11/25/23)
Career	8 vs. Presbyterian (3/1/23)*

<b>Free Throws Attempted</b>	2 vs. California (11/25/23)
Season	2 vs. Washington (11/19/23)
Career	10 vs. Presbyterian (3/1/23)*

<b>Steals</b>	1 at Brigham Young (11/10/23)
Career	4 vs. Jacksonville (11/23/22)*

<b>Blocked Shots</b>	2 vs. Cal State Fullerton (11/6/23)
Season	4 vs. Jacksonville (11/23/22)*
Career	4 vs. St. Augustine's College (11/7/22)*

<b>Minutes Played</b>	14:32 at Brigham Young (11/10/23)
Season	40 at Charleston Southern (1/21/23)*
Career	

\* - at Campbell  
+ - at Jacksonville State



# 4 • JAY PAL

FORWARD • 6-9 • 185 • SENIOR - TR  
OMAHA, NEBRASKA (OMAHA CENTRAL HIGH/JACKSONVILLE STATE/CAMPBELL)

SDSU Record: 7-2 (.778)  
MW Record: 0-0

### Quick Hits

- The prototypical Aztec wing with strength, speed and the ability to play above and finish at the rim.
- In 2022-23 was the only player in Division I who on a minimum of 250 field goal attempts shot at least 58.0 percent from the field and at least 32.5 percent from the bonus distance in a minimum of 75 3-point shot attempts.**
- Utilizing the NCAA's offer of an additional year of eligibility due to the COVID-19 pandemic.

### As a Senior (2023-24 Season)

- Recorded a game-high two blocks in his first game as an Aztec vs. Cal State Fullerton (11/6).
- Set a season high with three assists while matching a season high with two rebounds against Long Beach State (11/14).
- Scored a season-high five points vs. Washington (11/19).
- Recorded his most rebounds as an Aztec (3) against California (11/25).
- Scored his most points as an Aztec (6) vs. Point Loma Nazarene (11/27).

### As a Senior at Campbell (2022-23 Season)

**Big South Rankings:** No. 3 in blocks, No. 3 in defensive rebounding, No. 5 in rebounding, No. 8 in offensive rebounding, No. 16 in scoring

**NCAA Rankings:** No. 59 in blocks per game, No. 63 in blocks, No. 107 in double doubles, No. 175 in rebounds per game, No. 178 in defensive rebounds per game, No. 186 in rebounds, No. 279 in offensive rebounds per game

- A starter in all 32 games in which he appeared.
- Averaged 12.3 points and 6.9 rebounds in 31.1 minutes per game.
- Shot 58.0 percent (149-of-257) from the floor, including 32.9 percent (26-of-79) from the bonus distance, and 73.4 percent (69-of-94) from the line.
- More than doubled his steals (13-to-30) and quadrupled his blocks (12-to-48) from 2021-22 to 2022-23.
- Shot at least 40.0 percent 30-of-31 games in which he attempted at least one field goal.
- Scored in double figures in 23 games and among them recorded seven double doubles.

### As a Junior at Jacksonville State (2021-22 Season)

- Appeared in 28 games including one start for the ASUN regular-season champs.
- Averaged 2.9 points and 2.5 rebounds in 11.4 minutes per game.
- Shot 29-of-57 (50.9 percent) from the floor, including 8-of-13 (61.5 percent) in the final nine games of the campaign.
- The team finished 21-11 overall, 13-3 in the ASUN and played 2-seed Auburn in the NCAA Tournament.

### As a Sophomore at Jacksonville State (2020-21 Season)

**NCAA Rankings:** No. 318 in blocks

- Appeared in 27 games, earning starting assignments in 21.
- Averaged 5.2 points, 4.4 rebounds and 1.7 assists in 24.3 minutes per game.
- Shot 52-of-126 (41.3 percent) from the floor, including 16-of-62 (25.8 percent) from three-point range, and 20-of-31 (64.5 percent) from the line.
- Played at least 20 minutes in 23-of-27 appearances, including a season-high 36 at Morehead State (1/9).

### As a Freshman at Clarendon (Texas) College (2019-20 Season)

- Appeared in 16 games, including nine starts, averaging 10.3 points and 5.6 rebounds.
- Shot 59.0 percent from the field, including 55.3 percent from distance.
- Helped lead the program to a 29-3 record and a top-10 National Junior College Athletic Association (NJCAA) ranking.

### Trending

- In the last 28 games in which he has attempted at least one field goal, he's shot 50.0 percent from the floor in 20 contests.
- In the 20 career games in which he has at least two blocked shots, he is averaging 11.8 points (53.0 FG%) and grabs 7.6 boards.
- In 64 career games in which he has committed one or fewer turnovers, his teams are 42-22, but as an Aztec when he does it he is 6-2.**

## 2023-24 GAME-BY-GAME STATISTICS

Opponent	GS	MP	FG	3FG	FT	O-D-R	PF	TP	A	TO	S	B
CAL STATE FULLERTON	12	1-3	0-2	1-1	0-1-1	1	3	1	0	0	2	
at Brigham Young	15	1-3	0-1	0-1	0-2-2	2	2	1	0	1	0	
LONG BEACH STATE	10	1-1	0-0	0-0	0-2-2	3	2	3	1	0	0	
vs. Saint Mary's	4	1-3	0-0	0-0	1-1-2	0	2	0	0	0	0	
vs. Washington	8	2-5	0-0	1-2	1-0-1	1	5	1	0	0	0	
vs. California	11	0-1	0-0	2-2	3-0-3	1	2	0	2	0	0	
POINT LOMA NAZARENE	14	3-4	0-0	0-0	0-3-3	1	6	1	1	0	0	
at UC San Diego	8	0-1	0-0	0-0	1-1-2	1	0	0	1	0	1	
at Grand Canyon	11	1-1	0-0	0-0	1-1-2	3	2	1	0	0	1	
UC IRVINE												
SAINT KATHERINE												
STANFORD												
at Gonzaga												
FRESNO STATE												
UNLV												
at San Jose State												
at New Mexico												
NEVADA												
at Boise State												
WYOMING												
at Colorado State												
UTAH STATE												
at Air Force												
at Nevada												
COLORADO STATE												
NEW MEXICO												
at Utah State												
at Fresno State												
SAN JOSE STATE												
at UNLV												
BOISE STATE												

## MISCELLANEOUS STATS/SDSU-CAMPBELL-JACKSONVILLE ST.

Category	2023-24 Season		Career	
	Games	SDSU W/L	Games	SDSU/CU/JSU W/L
Double-Figure Scoring	0	0-0	27	14-13
15-Point Games	0	0-0	13	7-6
Double-Figure Rebounding	0	0-0	8	4-4
Double Doubles	0	0-0	7	3-4
Lead Team in Scoring	0	0-0	9	5-4
Lead Team in Rebounding	0	0-0	22	10-12
Lead Team in Assists	0	0-0	3	1-2
Multiple Blocks	1	1-0	20	11-9
One Turnover or Less	8	6-2	64	42-22

Consecutive Games	Current	Long
Consecutive Games Played	24	27
Scoring A Point	1	39
Scoring in Double Digits	-	8
One Turnover or Less	3	17

\* - Denotes an active streak

## PAL CAREER STATISTICS

Year	G-GS	Min.-Avg.	FG-FGA	Pct.	3P-3PA	Pct.	FT-FTA	Pct.	OR	DR	Reb	Avg.	PF-D	AT	TO	BS	ST	Pts	Avg.
20-21+	27-21	655-24.3	52-126	.413	16-62	.258	20-31	.645	34	86	120	4.4	56-2	46	39	18	17	140	5.2
21-22+	28-1	320-11.4	29-57	.509	4-21	.190	18-32	.563	20	51	71	2.5	15-0	18	13	12	13	80	2.9
22-23*	32-32	994-31.1	149-257	.580	26-79	.329	69-94	.734	65	156	221	6.9	88-7	45	57	48	30	393	12.3
23-24	9-0	93-10.3	10-22	.455	0-3	.000	4-6	.667	7	11	18	2.0	13-0	8	5	4	1	24	2.7
<b>TOTAL</b>	<b>96-54</b>	<b>2,062-21.5</b>	<b>240-462</b>	<b>.519</b>	<b>46-165</b>	<b>.279</b>	<b>111-163</b>	<b>.681</b>	<b>126</b>	<b>304</b>	<b>430</b>	<b>4.5</b>	<b>172-9</b>	<b>117</b>	<b>114</b>	<b>82</b>	<b>61</b>	<b>637</b>	<b>6.6</b>

+ - at Jacksonville State \* - at Campbell

## SEASON/CAREER HIGHS

<b>Points</b>	
Season	14 vs. Long Beach State (11/14/23)
Career	23 at Wyoming (1/7/23)
<b>Rebounds</b>	
Season	4 vs. California (11/25/23)
Career	4 vs. Cal State Fullerton (11/6/23) 7 vs. UNLV (2/11/23)
<b>Assists</b>	
Season	7 vs. Cal State Fullerton (11/6/23)
Career	7 vs. Cal State Fullerton (11/6/23) 7 vs. UNLV (2/11/23)

<b>Field Goals</b>	
Season	5 vs. Long Beach State (11/14/23)
Career	8 vs. Creighton (3/26/23) 8 at Wyoming (1/7/23)
<b>Field Goals Attempted</b>	
Season	11 at UC San Diego (12/1/23)
Career	11 at Brigham Young (11/10/23) 15 at Wyoming (1/7/23)

<b>Three-Point Field Goals</b>	
Season	2 at UC San Diego (12/1/23)
Career	2 vs. Long Beach State (11/14/23) 2 at Brigham Young (11/10/23) 5 at Wyoming (1/7/23)

<b>Three-Point FG Attempted</b>	
Season	6 vs. Long Beach State (11/14/23)
Career	11 at Wyoming (1/7/23)

<b>Free Throws</b>	
Season	2 vs. Saint Mary's (11/17/23)
Career	2 vs. Long Beach State (11/14/23) 2 vs. Cal State Fullerton (11/6/23) 5 vs. Colorado State (2/21/23) 5 vs. Saint Mary's (12/10/22) 5 vs. UC Riverside (11/9/21) 5 vs. Nevada (3/12/21)

<b>Free Throws Attempted</b>	
Season	5 vs. Saint Mary's (11/17/23)
Career	8 vs. Saint Mary's (12/10/22)

<b>Steals</b>	
Season	5 vs. Washington (11/19/23)
Career	6 vs. Brigham Young (11/11/22)

<b>Blocked Shots</b>	
Season	1 vs. Washington (11/19/23)
Career	1 vs. Long Beach State (11/14/23) 1 vs. Cal State Fullerton (11/6/23) 1 - 12x: last vs. Washington (11/19/23)

<b>Minutes Played</b>	
Season	33:54 vs. Long Beach State (11/10/23)
Career	35:12 at Utah State (2/8/23)

## HONORS

**2023-24**  
Preseason All-Mountain West

**2022-23**  
NCAA All-Tournament Team  
NCAA All-South Regional Team  
Mountain West All-Defensive Team  
Third Team All-Mountain West

**2021-22**  
Mountain West All-Defensive Team  
Paycom Wooden Legacy All-Tournament Team  
Academic All-Mountain West

**2020-21**  
Mountain West Scholar-Athlete  
Academic All-Mountain West

## BUTLER CAREER STATISTICS

Year	G-GS	Min.-Avg.	FG-FGA	Pct.	3P-3PA	Pct.	FT-FTA	Pct.	OR	DR	Reb	Avg.	PF-D	AT	TO	BS	ST	Pts	Avg.
20-21	28-2	349-12.4	40-101	.396	9-31	.290	32-48	.667	5	43	48	1.7	49-1	43	35	1	24	121	4.3
21-22	27-25	685-25.4	70-179	.391	23-70	.329	34-44	.773	11	46	57	2.1	67-1	57	53	4	46	197	7.3
22-23	39-38	1010-25.9	128-304	.421	40-117	.342	49-67	.731	17	88	105	2.7	106-1	126	79	4	57	345	8.8
23-24	9-9	255-28.3	28-76	.368	8-27	.296	9-24	.375	5	17	22	2.4	24-1	36	13	3	10	73	8.1
<b>TOTAL</b>	<b>103-74</b>	<b>2,298-22.3</b>	<b>266-660</b>	<b>.403</b>	<b>80-245</b>	<b>.327</b>	<b>124-183</b>	<b>.678</b>	<b>38</b>	<b>194</b>	<b>232</b>	<b>2.3</b>	<b>246-4</b>	<b>262</b>	<b>180</b>	<b>12</b>	<b>137</b>	<b>736</b>	<b>7.1</b>



# 5 • LAMONT BUTLER

GUARD • 6-2 • 205 • SENIOR - 3L  
MORENO VALLEY, CALIF. (RIVERSIDE POLY HIGH)

SDSU Record: 81-22 (.786)  
MW Record: 41-10 (.804)

### Quick Hits

- A physical guard who can score from all three levels and is an elite defender.
- **Had two game-winning shots at the buzzer (no time left) in 2022-23, including in the Final Four vs. Florida Atlantic on April 1 and at New Mexico on Feb. 25.**
- Completed his high school career as the leading scorer in Riverside Poly history, passing NBA Hall-of-Fame inductee Reggie Miller.
- Was the only Aztec true freshman (2020-21) to start back-to-back games since Nathan Mensah on March 15 & 16, 2019 and is just the third freshman in the last five seasons to start a game for SDSU (Matt Mitchell & Nathan Mensah).
- **Since the start of the Dutcher/Fisher era (1999-00) is just the second Aztec to have four steals & a 6:1 assist-to-turnover ratio in a game (also Deandre Moore vs. Wyoming on March 1, 2001). He did it in the season opener vs. Cal State Fullerton (11/7).**

### As a Senior (2023-24 Season)

- Matched his single-game high with 7 assists vs. Cal State Fullerton (11/6).
- Vs. Long Beach State (11/14), set season highs with 14 points while recording a block for the 11th time in his career.
- Recorded five steals against Washington (11/19), a season high and one shy of a career high.
- Matched a season high vs. California (11/25) with four rebounds.
- Scored in double figures in consecutive games against Point Loma Nazarene (11/27) and at UC San Diego (12/1).
- Led San Diego State with six assists at Grand Canyon (12/5).

### As a Junior (2022-23 Season)

- MW Rankings: No. 7 in steals, No. 10 in assists-to-turnover ratio, No. 12 in assists*  
*NCAA Rankings: No. 82 in steals, No. 141 in assists, No. 199 in steals per game, No. 209 in assist-to-turnover ratio, No. 179 in assists per game.*
- Scored game-winning jumper as time expired in Aztec win over Florida Atlantic (4/1) in Final Four, making the first buzzer beater in an NCAA Final Four game when trailing.
  - Set a career-high with 23 points at Wyoming (1/7) with a career-best five 3-pointers and overall eight made field goals.
  - Hit the game-winning three at New Mexico (2/25) to secure at least a share of the MW RS title.
  - **Became the second Aztec to record at least 12 points, 6 rebounds and 6 assists in an NCAA Tournament game against Furman (3/18), joining Richie Williams vs. Indiana on March 16, 2006.**

### As a Sophomore (2021-22 Season)

- MW Rankings: No. 2 in steals*  
*NCAA Rankings: No. 104 in steals per game, No. 191 in steals*
- In the first seven games, averaged 9.7 points on 45.8 percent shooting (22-of-48), 47.1 percent from distance (8-of-17) and 72.7 percent from the line (16-of-22), 2.1 rebounds and 2.0 assists, before a wrist injury sidelined him for 40 days.
  - **Scored a then CH 16 points (6-of-6 FG & 3-of-3 3FG) vs. Georgetown in the SF of the Paycom Wooden Legacy (the first SDSU player in 26 seasons to post a perfect night shooting from the field with at least six field goal attempts and at least three 3-point field goal attempts).**

### As A Freshman (2020-21 Season)

- Is the only player, regardless of class, to compile at least 13 points & five steals off the bench (at Utah State on 1/16/21) for SDSU in the last 26 years.
- Combine his 13 pts & 5 steals at Utah State & he is just the third San Diego State true freshman to have at least that many points and steals in a game since the start of the 1996-97 season (Kyle Spain & Richie Williams in 2005-06).
- His 13 pts at Utah State (1/16) are the most by a San Diego State true freshman since Matt Mitchell scored 17 points at Air Force on Feb. 21, 2018.

### Trending

- As an Aztec is 81-22 in games in which he has played, and is 58-16 in his starts.
- In 28 career games with at least 10 points, SDSU has a 24-5 record.
- In games in which he has one or fewer turnovers San Diego State has a 42-9 record & in games in which he has started and recorded one or fewer turnovers, SDSU is 24-7.
- Has 15 career games of three or more steals and in those contests San Diego State has an 14-1 record.
- **One of seven players in the nation who will compete in 2023-24, that last season shot at least 42.0 percent from the field, 34.0 percent from distance (min. 115 attempts), had 126 assists and 57 steals.**
- In six 2023 NCAA Tourney games, averaged 10.5 pts, 3.3 rebs, and 3.3 assists. while shooting 50.0 percent (25-of-50) from the floor, incl. 38.9 percent (7-of-18) from distance.
- In MW games last year, he averaged 8.6 pts. on 56-of-142 (39.4 percent) from the field, 20-of-59 (33.9 percent) from beyond the arc and 23-of-28 (82.1 percent) from the line.

### 2023-24 GAME-BY-GAME STATISTICS

Opponent	GS	MP	FG	3FG	FT	O-D-R	PF	TP	A	TO	S	B
CAL STATE FULLERTON	*	28	3-9	0-3	2-2	0-4-4	4	8	7	2	1	1
at Brigham Young	*	32	3-11	2-4	1-2	0-0-0	1	9	3	1	0	0
LONG BEACH STATE	*	34	5-10	2-6	2-3	0-2-2	2	14	4	3	1	1
vs. Saint Mary's	*	23	3-8	0-0	2-5	2-1-3	2	8	3	1	0	0
vs. Washington	*	32	3-7	1-3	0-3	1-2-3	3	7	4	1	5	1
vs. California	*	18	0-5	0-1	1-2	1-3-4	3	1	1	0	1	0
POINT LOMA NAZARENE	*	28	4-9	1-4	1-3	1-2-3	1	10	3	2	1	0
at UC San Diego	*	33	4-11	2-4	0-0	0-2-2	3	10	5	2	0	0
at Grand Canyon	*	27	3-6	0-2	0-4	0-1-1	5	6	6	1	1	0
UC IRVINE												
SAINT KATHERINE												
STANFORD												
at Gonzaga												
FRESNO STATE												
UNLV												
at San Jose State												
at New Mexico												
NEVADA												
at Boise State												
WYOMING												
at Colorado State												
UTAH STATE												
at Air Force												
at Nevada												
COLORADO STATE												
NEW MEXICO												
at Utah State												
at Fresno State												
SAN JOSE STATE												
at UNLV												
BOISE STATE												

### MISCELLANEOUS STATS/SAN DIEGO STATE RECORD

Category	2023-24 Season	SDSU W/L	Career	SDSU W/L
Double-Figure Scoring	3	3-0	29	24-5
15-Point Games	0	0-0	8	7-1
Lead SDSU in Scoring	0	0-0	6	5-1
Lead SDSU in Rebounding	0	0-0	0	0-0
Lead SDSU in Assists	6	4-2	31	26-5
Multiple Three-Pointers	3	2-1	20	15-5
Multiple Steals	1	1-0	36	32-4
One Turnover or Less	5	3-2	51	42-9

Consecutive Games	Current	Long
Consecutive Games Played	68	68*
Scoring A Point	18	34
One Turnover or Less	1	5

\* - Denotes an active streak

## SEASON HIGHS

### Points

Season

### Rebounds

Season

### Assists

Season 1 vs. Cal State Fullerton (11/6/23)

### Field Goals

Season

### Field Goals Attempted

Season 1 vs. Cal State Fullerton (11/6/23)

### Three-Point Field Goals

Season

### Three-Point FG Attempted

Season 1 vs. Cal State Fullerton (11/6/23)

### Free Throws

Season

### Free Throws Attempted

Season

### Steals

Season

### Blocked Shots

Season

### Minutes Played

Season 2:03 vs. Point Loma Nazarene (11/27/23)



# 8 • CAM LAWIN (lah-WEEN)

GUARD • 6-3 • 180 • REDSHIRT-FRESHMAN - HS  
CHICAGO, ILL. (ORR ACADEMY)

SDSU Record: 3-0 (1.000)  
MW Record: 0-0

### Quick Hits

- A non-scholarship player who is in his second season as an Aztec and has appeared in three contests.

### As a Sophomore (2023-24 Season)

- Made his college debut vs. Cal State Fullerton (11/6), where he had an assist.
- Played a career-high 2:03 against Point Loma Nazarene (11/27).

### As a Freshman (2022-23 Season)

- Utilized his redshirt season.

### High School

- A 2022 graduate of Orr High School in Chicago, Ill.
- As a senior was a fourth-team *Chicago Sun-Times* All-City Team performer.
- Chose to attend San Diego State after offers from De Paul and Detroit Mercy.

## 2023-24 GAME-BY-GAME STATISTICS

Opponent	GS	MP	FG	3FG	FT	O-D-R	PF	TP	A	TO	S	B
CAL STATE FULLERTON	2	0-1	0-1	0-0	0-0-0	0	0	1	0	0	0	0
at Brigham Young	DNP											
LONG BEACH STATE	DNP											
vs. Saint Mary's	1	0-0	0-0	0-0	0-0-0	0	0	0	0	0	0	0
vs. Washington	DNP											
vs. California	DNP											
POINT LOMA NAZARENE	2	0-0	0-0	0-0	0-0-0	0	0	0	0	0	0	0
at UC San Diego	DNP											
at Grand Canyon	DNP											
UC IRVINE												
SAINT KATHERINE												
STANFORD												
at Gonzaga												
FRESNO STATE												
UNLV												
at San Jose State												
at New Mexico												
NEVADA												
at Boise State												
WYOMING												
at Colorado State												
UTAH STATE												
at Air Force												
at Nevada												
COLORADO STATE												
NEW MEXICO												
at Utah State												
at Fresno State												
SAN JOSE STATE												
at UNLV												
BOISE STATE												

## MISCELLANEOUS STATS/SAN DIEGO STATE RECORD

Category	2023-24 Season Games	SDSU W/L	Career Games	SDSU W/L
Double-Figure Scoring	0	0-0	0	0-0
15-Point Games	0	0-0	0	0-0
Led SDSU in Scoring	0	0-0	0	0-0
Led SDSU in Rebounding	0	0-0	0	0-0
Led SDSU in Assists	0	0-0	0	0-0
Multiple Three-Pointers	0	0-0	0	0-0
One Turnover or Less	3	3-0	3	3-0

Consecutive Games	Current	Long
Consecutive Games Played	-	1
Without Fouling Out	3	3*
Scoring A Point	-	-
At Least One Three-Pointer	-	-
One Turnover or Less	3	3*

\* - Denotes an active streak

## LAWIN CAREER STATISTICS

Year	G-GS	Min.-Avg.	FG-FGA	Pct.	3P-3PA	Pct.	FT-FTA	Pct.	OR	DR	Reb	Avg.	PF-D	AT	TO	BS	ST	Pts	Avg.
23-24	3-0	5-1.7	0-1	.000	0-1	.000	0-0	.000	0	0	0	0.0	0-0	1	0	0	0	0	0.0

## SEASON HIGHS

**Points**  
Season 2 vs. Point Loma Nazarene (11/27/23)

**Rebounds**  
Season

**Assists**  
Season

**Field Goals**  
Season

**Field Goals Attempted**  
Season 4 vs. Cal State Fullerton (11/6/23)

**Three-Point Field Goals**  
Season

**Three-Point FG Attempted**  
Season 4 vs. Cal State Fullerton (11/6/23)

**Free Throws**  
Season 2 vs. Point Loma Nazarene (11/27/23)

**Free Throws Attempted**  
Season 2 vs. Point Loma Nazarene (11/27/23)

**Steals**  
Season 2 vs. Point Loma Nazarene (11/27/23)

**Blocked Shots**  
Season

**Minutes Played**  
Season 13:38 vs. Cal State Fullerton (11/6/23)



# 10 • BJ DAVIS

GUARD • 6-2 • 165 • FRESHMAN - HS  
MODESTO, CALIF. (MODESTO CHRISTIAN HIGH)

SDSU Record: 4-1 (.800)  
MW Record: 0-0

### Quick Hits

- A four-star prospect according to 247Sports.com who was rated, at the time of his signing, the No. 122 recruit nationally, the No. 17 point guard and No. 18 overall in California.

### As a Freshman (2023-24 Season)

- Made his college debut in 14 minutes of action vs. Cal State Fullerton (11/6).
- Recorded the first two points and first two steals of his college career against Point Loma Nazarene (11/27).

### High School

- A 2023 graduate of Modesto (Calif.) High School.
- In his senior campaign he averaged 18.4 points, 5.8 rebounds, 4.4 assists, and 1.9 steals, while shooting 44.8 percent from the field, 43.9 percent from distance and 82.4 percent from the line according to *MaxPreps*.
- In leading the Crusaders to a Sac-Joaquin Section Division I championship and the NorCal Regional Open Division final, was named a California All-State third-team honoree, the Sac-Joaquin Section co-MVP, and the Sacramento Bee's Player of the Year in his senior campaign.
- In two varsity seasons, according to *MaxPreps*, his teams went 57-13, including 23-1 in Tri-City Athletic League (TCAL) action.
- Completed his high school career with over 1,400 points, 500 rebounds and 400 assists.
- Chose San Diego State over the likes of Washington, Ole Miss, Washington State as well as Boise State, Fresno State, Wyoming and San Francisco among others.

### 2023-24 GAME-BY-GAME STATISTICS

Opponent	GS	MP	FG	3FG	FT	O-D-R	PF	TP	A	TO	S	B
CAL STATE FULLERTON	14	0-4	0-4	0-0	0-0	3	0	0	1	0	0	0
at Brigham Young	4	0-0	0-0	0-0	0-0	0	0	0	0	0	0	0
LONG BEACH STATE	4	0-1	0-0	0-0	0-0	0	0	0	1	0	0	0
vs. Saint Mary's	1	0-0	0-0	0-0	0-0	0	0	0	0	0	0	0
vs. Washington	DNP											
vs. California	DNP											
POINT LOMA NAZARENE	7	0-2	0-2	2-2	0-0	2	2	0	1	2	0	0
at UC San Diego	DNP											
at Grand Canyon	DNP											
UC IRVINE												
SAINT KATHERINE												
STANFORD												
at Gonzaga												
FRESNO STATE												
UNLV												
at San Jose State												
at New Mexico												
NEVADA												
at Boise State												
WYOMING												
at Colorado State												
UTAH STATE												
at Air Force												
at Nevada												
COLORADO STATE												
NEW MEXICO												
at Utah State												
at Fresno State												
SAN JOSE STATE												
at UNLV												
BOISE STATE												

### MISCELLANEOUS STATS/SAN DIEGO STATE RECORD

Category	2023-24 Season Games	SDSU W/L	Career Games	SDSU W/L
Double-Figure Scoring	0	0-0	0	0-0
15-Point Games	0	0-0	0	0-0
Led SDSU in Scoring	0	0-0	0	0-0
Led SDSU in Rebounding	0	0-0	0	0-0
Led SDSU in Assists	0	0-0	0	0-0
Multiple Three-Pointers	0	0-0	0	0-0
One Turnover or Less	5	4-1	5	4-1

Consecutive Games	Current	Long
Consecutive Games Played	-	4
Without Fouling Out	5	5*
Scoring A Point	1	1*
At Least One Three-Pointer	-	-
One Turnover or Less	5	5*

\* - Denotes an active streak

## DAVIS CAREER STATISTICS

Year	G-GS	Min.-Avg.	FG-FGA	Pct.	3P-3PA	Pct.	FT-FTA	Pct.	OR	DR	Reb	Avg.	PF-D	AT	TO	BS	ST	Pts	Avg.
23-24	5-0	30-6.0	0-7	.000	0-6	.000	2-2	1.000	0	0	0	0.0	5-0	0	3	0	2	2	0.4

## SEASON/CAREER HIGHS

### Points

Season  
Career 8 vs. Occidental (12/2/22)

### Rebounds

Season 2 at Grand Canyon (12/5/23)  
2 vs. Cal State Fullerton (11/6/23)  
Career 3 vs. Occidental (12/2/22)

### Assists

Season  
Career 1 vs. Occidental (12/2/22)

### Field Goals

Season  
Career 3 vs. Occidental (12/2/22)

### Field Goals Attempted

Season 1 at Grand Canyon (12/5/23)  
Career 5 vs. Occidental (12/2/22)

### Three-Point Field Goals

Season  
Career

### Three-Point FG Attempted

Season  
Career

### Free Throws

Season  
Career 2 vs. Occidental (12/2/22)

### Free Throws Attempted

Season 2 vs. Point Loma Nazarene (11/27/23)  
Career 2 vs. Point Loma Nazarene (11/27/23)  
2 vs. Occidental (12/2/22)

### Steals

Season 1 vs. Cal State Fullerton (11/6/23)  
Career 1 vs. Cal State Fullerton (11/6/23)

### Blocked Shots

Season  
Career 1 vs. Occidental (12/2/22)

### Minutes Played

Season 7:11 vs. Cal State Fullerton (11/6/23)  
Career 13:54 vs. Occidental (12/2/22)



# 11 • DEMARSHAY JOHNSON JR.

FORWARD • 6-10 • 205 • SOPHOMORE - SQ  
OAKLAND, CALIF. (SALESIAN COLLEGE PREP)

SDSU Record: 10-2 (.833)

MW Record: 3-0 (1.000)

### Quick Hits

- In four high school seasons, led his team to a 101-12 record, including a 37-0 mark in Tri-County Athletic League (TCAL) play.

### As a Sophomore (2023-24 Season)

- Played seven minutes, grabbing two rebounds and one steal vs. Cal State Fullerton (11/6).
- Played five minutes and grabbed a rebound against Point Loma Nazarene (11/27).
- Matched a season-high with two rebounds at Grand Canyon (12/5).

### As A Redshirt Freshman (2022-23 Season)

- Appeared in his first game as an Aztec playing 4 minutes vs. Cal State Fullerton (11/7).
- Scored a season-high eight points in the win over Occidental (12/2), also added three rebounds, a block and an assist in a career-high 13:54 of court time.
- In total, saw time in nine games.

### As A Freshman (2021-22 Season)

- Utilized his redshirt season.

### High School

- A 2021 graduate of Salesian College Prep in Richmond, California.
- A three-star recruit according to Rivals and 247Sports, who also had him rated as the No. 27 center in the nation.
- The program won three TCAL championships and back-to-back (2017-18 & 2018-19) CIF North Coast Section Division III titles.
- As a sophomore earned honorable mention All-TCAL distinction as Salesian went 31-1, including 10-0 in league play.
- As a junior (2019-20) Salesian posted a 25-7 record, were TCAL champions with a 10-0 mark, and reached the semifinals of the CIF North Coast Section Open Division playoffs.
- In each of his first three years, Salesian finished the season nationally ranked No. 16 (2017-18), No. 14 (2018-19) and No. 31 (2019-20) according to maxpreps.com.
- Selected San Diego State among offers from UNLV, Pepperdine, and Cal Poly among others.

## 2023-24 GAME-BY-GAME STATISTICS

Opponent	GS	MP	FG	3FG	FT	O-D-R	PF	TP	A	TO	S	B
CAL STATE FULLERTON	7	0-0	0-0	0-1	1-1-2	2	0	0	0	1	0	0
at Brigham Young												
LONG BEACH STATE												
vs. Saint Mary's												
vs. Washington												
vs. California												
POINT LOMA NAZARENE	5	0-0	0-0	0-2	0-1-1	0	0	0	0	0	0	0
at UC San Diego												
at Grand Canyon	3	0-1	0-0	0-0	1-1-2	0	0	0	0	0	0	0
UC IRVINE												
SAINT KATHERINE												
STANFORD												
at Gonzaga												
FRESNO STATE												
UNLV												
at San Jose State												
at New Mexico												
NEVADA												
at Boise State												
WYOMING												
at Colorado State												
UTAH STATE												
at Air Force												
at Nevada												
COLORADO STATE												
NEW MEXICO												
at Utah State												
at Fresno State												
SAN JOSE STATE												
at UNLV												
BOISE STATE												

## MISCELLANEOUS STATS/SAN DIEGO STATE RECORD

Category	2023-24 Season		Career	
	Games	SDSU W/L	Games	SDSU W/L
Double-Figure Scoring	0	0-0	0	0-0
15-Point Games	0	0-0	0	0-0
Double Figure Rebounds	0	0-0	0	0-0
Lead SDSU in Scoring	0	0-0	0	0-0
Lead SDSU in Rebounding	0	0-0	0	0-0
Lead SDSU in Assists	0	0-0	0	0-0
Multiple Blocked Shots	0	0-0	0	0-0
One Turnover or Less	3	2-1	11	9-2

### Consecutive Games

Consecutive Games Played	Current	Long
Consecutive Games Played	1	2
Without Fouling Out	12	12*
Scoring A Point	-	1
One Turnover or Less	5	5*

\* - Denotes an active streak

## JOHNSON JR. CAREER STATISTICS

Year	G-GS	Min.-Avg.	FG-FGA	Pct.	3P-3PA	Pct.	FT-FTA	Pct.	OR	DR	Reb	Avg.	PF-D	AT	TO	BS	ST	Pts	Avg.
22-23	9-0	28-3.1	3-5	.600	0-0	.000	2-2	1.000	1	4	5	0.6	1-0	1	4	1	0	8	0.9
23-24	3-0	15-5.0	0-1	.000	0-0	.000	0-3	.000	2	3	5	1.0	2-0	0	0	0	1	0	0.0
<b>TOTAL</b>	<b>12-0</b>	<b>43-3.6</b>	<b>3-6</b>	<b>.500</b>	<b>0-0</b>	<b>.000</b>	<b>2-5</b>	<b>.400</b>	<b>3</b>	<b>7</b>	<b>10</b>	<b>0.8</b>	<b>3-0</b>	<b>1</b>	<b>4</b>	<b>1</b>	<b>1</b>	<b>8</b>	<b>0.7</b>

## SEASON/CAREER HIGHS

<b>Points</b>	Season 11 at Grand Canyon (12/5/23) Career 39 vs. Abilene Christian (3/11/22)*
<b>Rebounds</b>	Season 3 at UC San Diego (12/1/23) 3 vs. Point Loma Nazarene (11/27/23) 3 vs. California (11/25/23) 3 vs. Washington (11/19/23) Career 8 vs. Utah Valley (1/12/22)*
<b>Assists</b>	Season 6 vs. Long Beach State (11/14/23) Career 13 vs. Portland (12/30/20)*
<b>Field Goals</b>	Season 3 at Grand Canyon (12/5/23) 3 vs. Point Loma Nazarene (11/27/23) 3 at Brigham Young (11/10/23) Career 12 vs. UC San Diego (12/12/21)*
<b>Field Goals Attempted</b>	Season 11 at UC San Diego (12/1/23) Career 24 at Long Beach State (12/6/20)*
<b>Three-Point Field Goals</b>	Season 1 at Grand Canyon (12/5/23) 1 vs. Point Loma Nazarene (11/27/23) 1 vs. California (11/25/23) 1 vs. Washington (11/19/23) 1 vs. Saint Mary's (11/17/23) 1 vs. Long Beach State (11/14/23) 1 at Brigham Young (11/10/23) Career 5 at California Baptist (3/5/21)* 5 at Dixie State (2/6/21)* 5 at Long Beach State (12/6/20)*
<b>Three-Point FG Attempted</b>	Season 5 vs. California (11/25/23) Career 12 at California Baptist (3/5/21)*
<b>Free Throws</b>	Season 4 at Grand Canyon (12/5/23) Career 17 vs. Abilene Christian (3/11/22)*
<b>Free Throws Attempted</b>	Season 4 at Grand Canyon (12/5/23) 4 vs. California (11/25/23) 4 vs. Long Beach State (11/14/23) Career 20 vs. Abilene Christian (3/11/22)*
<b>Steals</b>	Season 3 vs. Point Loma Nazarene (11/27/23) Career 6 vs. UC San Diego (12/12/21)* 6 vs. McNeese (12/1/21)*
<b>Blocked Shots</b>	Season 2 vs. UNLV (2/11/23) Career 2 vs. CSUN (11/30/20)*
<b>Minutes Played</b>	Season 32:35 at UC San Diego (12/1/23) Career 42 at California Baptist (1/17/22)*

\* - at Seattle U



# 12 • DARRION TRAMMELL (DAIRY-on trah-MEL)

GUARD • 5-10 • 175 • SENIOR - 1L  
MARIN CITY, CALIF. (ST. IGNATIUS HIGH/CITY COLLEGE OF SAN FRANCISCO/SEATTLE U)

SDSU Record: 37-9 (.804)  
MW Record: 15-3 (.833)

### Quick Hits

- Can play both point and shooting guard & scores from all three levels.
- Utilizing the NCAA's offer of an additional year of eligibility due to the COVID-19 pandemic.
- **One of four players in Division I who totaled at least 539 points, dished out at least 157 assists and had a 1.73:1 assist-to-turnover ratio and if you add his 5-10 height to the mix, he is the only player to accomplish those statistics in 2021-22.**
- At Grand Canyon could appear in his 100th career game.

### As a Senior (2023-24 Season)

- Made his season debut at Brigham Young (11/10) scoring 7 points & getting a steal.
- Led the team with a season-best six assists against Long Beach State (11/14).
- Has led the team in assists in games from Long Beach State to Washington.
- Set a season high with nine points vs. California (11/25).
- Led the Aztecs with five assists against Point Loma Nazarene (11/27).
- Earned his first start of the season at UC San Diego (12/1).
- Scored in double figures for the first time this season at Grand Canyon (12/5) with 11 points.

### As a Senior (2022-23 Season)

- **MW rankings: No. 1 in field goal percentage, No. 1 in 3-point field goal percentage, No. 1 in 3-point field goals made, No. 5 in points scored, No. 6 in steals**
- **NCAA Rankings: No. 38 in field goal percentage**
- Made his Aztec debut vs. Cal State Fullerton (11/7) & totaled a team-high 18 pts on 6-of-7 shooting, incl. 4-of-5 from behind the arc.
- **Is the first Aztec to shoot at least .857 (6-of-7 FG) with a minimum 6 made field goals in an SDSU debut since the start of the 1996-97 season.**

### As a Junior at Seattle U (2021-22 Season)

- **WAC Rankings: No. 1 in assists, No. 1 in assists per game, No. 1 in steals, No. 1 in steals per game, No. 2 in free throws, No. 3 in free throw attempts, No. 5 in points, No. 5 in free-throw percentage, No. 5 in points per game, No. 6 in field goal attempts, No. 6 in minutes per game, No. 7 in field goals, No. 7 in field-goal percentage, No. 8 in assist-to-turnover ratio, No. 8 in minutes, No. 9 in 3-point field goal attempts**
- **NCAA Rankings: No. 5 in steals, No. 5 in steals per game, No. 19 in free throws, No. 33 in free throw attempts, No. 39 in assists per game, No. 45 in assists, No. 96 in points per game, No. 110 in points, No. 116 in free-throw percentage, No. 143 in field goal attempts, No. 177 in assist-to-turnover ratio**
- **Ranked as the 5th most productive pick and roll scorer in the nation (6.9 ppg) according to Synergy Sports.**
- In the 21 games in which he made a minimum of four field goals, the team was 15-6, and in the 16 games in which he shot at least 40.0 percent from the floor, the Redhawks were 11-5.
- Reached double figure scoring in 28-of-31 games averaging 17.3 ppg (No. 5 in the WAC).
- Led the WAC in steals (78), assists (155) and assists per game.
- In 20 games recorded at least five assists and the Redhawks has a 16-4 record in those contests.

### As a Sophomore at Seattle U (2020-21 Season)

- **WAC Rankings: No. 1 in points, No. 1 in points per game, No. 1 in field goal attempts, No. 1 in field goals, No. 1 in steals, No. 1 in steals per game, No. 1 in 3-point field goals, No. 1 in 3-point field goal attempts, No. 1 in free throw attempts, No. 1 in free throws, No. 1 in free-throw percentage, No. 1 in minutes, No. 2 in assists, No. 2 in assists per game, No. 2 in 3-point field goals per game, No. 2 in minutes per game, No. 3 in assist-to-turnover ratio, No. 6 in field goal percentage**
- **NCAA Rankings: No. 17 in free throws, No. 19 in points per game, No. 33 in assists per game, No. 34 in free throw attempts, No. 36 in free-throw percentage, No. 38 in steals per game, No. 43 in points, No. 47 in assists, No. 47 in minutes per game, No. 51 in steals, No. 56 in field goal attempts, No. 115 in field goals**
- Led the WAC (No. 19 nationally) in scoring at 20.5 ppg, reaching double figure scoring 21 times, including 11 games of 20 or more and three games of 30 or more points.
- Made at least three buckets in every contest, led by a single-game best 11 field goals at Dixie State (2/6) and also knocked down 10 baskets at Long Beach State (12/6) and at Dixie State (2/5). The two Dixie State games marked the sixth time since the start of the 2008-09 season that a Redhawk made 10 or more buckets in back-to-back games

### Trending

- Has 68 career games scoring at least 10 points and his team is 46-22 in those contests, but when he does it as an Aztec he is 14-5.
- Knocked down at least one FG in the first 56 games of his collegiate career, a streak broken at Stanford (11/15/22).
- **When he totals at least four assists in a game, his team is 49-14, but as an Aztec he is 20-2 when he does it.**
- Has made at least one 3-pointer in 35 of his 46 games as an Aztec and the team is 28-7, when he knocks down a minimum of one trey in a game.
- **Is one of four active players to have scored at least 1,400 points, dished out at least 410 assists and committed no more than 240 turnovers since the start of the 2020-21 season.**

### 2023-24 GAME-BY-GAME STATISTICS

Opponent	GS	MP	FG	3FG	FT	O-D-R	PF	TP	A	TO	S	B
CAL STATE FULLERTON	INJ											
at Brigham Young	22	3-6	1-2	0-1	0-1-1	0	7	0	1	1	0	0
LONG BEACH STATE	24	1-3	1-2	1-4	1-1-2	2	4	6	3	2	0	0
vs. Saint Mary's	19	1-4	1-2	1-3	0-2-2	1	4	4	0	0	0	0
vs. Washington	20	1-5	1-4	0-0	0-3-3	1	3	4	1	0	0	0
vs. California	31	2-7	1-5	0-0	0-3-3	0	9	1	1	2	0	0
POINT LOMA NAZARENE	25	3-8	1-3	1-1	1-2-3	0	8	5	1	3	0	0
at UC San Diego	* 33	1-11	0-4	2-3	0-3-3	1	4	5	0	0	0	0
at Grand Canyon	20	3-7	1-4	4-4	0-1-1	1	11	1	2	1	0	0
UC IRVINE												
SAINT KATHERINE												
STANFORD												
at Gonzaga												
FRESNO STATE												
UNLV												
at San Jose State												
at New Mexico												
NEVADA												
at Boise State												
WYOMING												
at Colorado State												
UTAH STATE												
at Air Force												
at Nevada												
COLORADO STATE												
NEW MEXICO												
at Utah State												
at Fresno State												
SAN JOSE STATE												
at UNLV												
BOISE STATE												

### MISCELLANEOUS STATS/SAN DIEGO STATE-SEATTLE U RECORD

Category	2023-24 Season		Career	
	Games	SDSU W/L	Games	SDSU/SU W/L
Double-Figure Scoring	1	0-1	68	46-22
15-Point Games	0	0-0	45	30-15
Double-Figure Assists	0	0-0	1	1-0
Double Doubles	0	0-0	1	1-0
Led TEAM in Scoring	0	0-0	32	20-12
Led TEAM in Rebounding	0	0-0	6	3-3
Led TEAM in Assists	4	4-0	71	49-22
Multiple Steals	3	3-0	50	32-18
One Turnover or Less	6	5-1	33	29-4
Consecutive Games	Current	Long		
Consecutive Games Played	8	31		
Scoring A Point	16	77		
One Turnover or Less	-	5		

\* - Denotes an active streak

## HONORS

### 2022-23

NCAA South Regional Most Outstanding Player  
All-South Regional Team  
Mountain West Player of the Week (Nov. 14)

### 2021-22

NABC First Team All-District 6  
First Team All-Western Athletic Conference (WAC)  
WAC All-Defensive Team  
WAC All-Tournament Team

### 2020-21

NABC First Team All-District 6  
First-Team All-WAC  
WAC All-Newcomer Team  
WAC All-Tournament Team  
Two-Time WAC Player of the Week

## TRAMMELL CAREER STATISTICS

Year	G-GS	Min.-Avg.	FG-FGA	Pct.	3P-3PA	Pct.	FT-FTA	Pct.	OR	DR	Reb	Avg.	PF-D	AT	TO	BS	ST	Pts	Avg.
20-21*	23-18	820-35.7	148-359	.412	46-132	.348	129-149	.866	14	73	87	3.8	57-2	123	79	6	45	471	20.5
21-22*	31-31	1036-33.5	162-403	.402	54-158	.342	161-196	.821	15	102	117	3.8	70-1	157	91	4	80	539	17.4
22-23	38-37	1033-27.2	123-340	.362	50-159	.314	77-104	.740	11	80	91	2.4	60-0	112	61	4	50	373	9.8
23-24	8-1	193-24.1	15-51	.294	7-26	.269	13-19	.684	2	16	18	2.3	6-0	26	9	0	9	50	6.3
<b>TOTAL</b>	<b>100-87</b>	<b>3,080-30.8</b>	<b>448-1,153</b>	<b>.389</b>	<b>157-475</b>	<b>.331</b>	<b>380-468</b>	<b>.812</b>	<b>42</b>	<b>271</b>	<b>313</b>	<b>3.1</b>	<b>193-3</b>	<b>418</b>	<b>240</b>	<b>14</b>	<b>184</b>	<b>1,433</b>	<b>14.3</b>

\* - at Seattle U

## SEASON/CAREER HIGHS

<b>Points</b>	
Season	34 vs. Washington (11/19/23)
Career	34 vs. Washington (11/19/23)
<b>Rebounds</b>	
Season	17 vs. Washington (11/19/23)
Career	17 vs. Washington (11/19/23)
<b>Assists</b>	
Season	3 vs. Washington (11/19/23)
Career	3 - 5x; last: vs. Wash. (11/19/23)
<b>Field Goals</b>	
Season	10 vs. Washington (11/19/23)
	10 vs. Saint Mary's (11/17/23)
Career	10 vs. Washington (11/19/23)
	10 vs. Saint Mary's (11/17/23)
<b>Field Goals Attempted</b>	
Season	20 vs. Washington (11/19/23)
Career	20 vs. Washington (11/17/23)
<b>Three-Point Field Goals</b>	
Season	2 at Grand Canyon (12/5/23)
Career	2 at Grand Canyon (12/5/23)
<b>Three-Point FG Attempted</b>	
Season	3 at Grand Canyon (12/5/23)
	3 at Brigham Young (11/10/23)
	3 vs. Cal State Fullerton (11/6/23)
Career	3 at Grand Canyon (12/5/23)
	3 at Brigham Young (11/10/23)
	3 vs. Cal State Fullerton (11/6/23)
<b>Free Throws</b>	
Season	14 vs. Washington (11/19/23)
Career	14 vs. Washington (11/19/23)
<b>Free Throws Attempted</b>	
Season	18 vs. Washington (11/19/23)
Career	18 vs. Washington (11/19/23)
<b>Steals</b>	
Season	3 vs. Long Beach State (11/14/23)
Career	3 vs. Long Beach State (11/14/23)
	3 vs. Arizona (11/22/22)
	3 vs. UC Irvine (11/21/19)*
<b>Blocked Shots</b>	
Season	2 at UC San Diego (12/1/23)
Career	4 vs. Purdue Ft. Wayne (11/11/18)+
<b>Minutes Played</b>	
Season	42:22 vs. California (11/25/23)
Career	42:22 vs. California (11/25/23)
	* - at TCU + - at Ohio State



# 13 • JAEDON LEDEE (JAY-den luh-DEE)

FORWARD • 6-9 • 240 • SENIOR - 11  
HOUSTON, TEXAS (THE KINKAID SCHOOL/OHIO STATE/TCU)

SDSU Record: 39-9 (.813)  
MW Record: 15-3 (.833)

### Quick Hits

- Name is pronounced JAY-den luh-DEE.
- Is the second Division I player over the last 10 seasons to score 20+ points on at least 55.0 percent shooting in the first five games of a season, joining Obi Toppin in 2019-20 en route to the Wooden Award.
- Utilizing the NCAA's offer of an additional year of eligibility due to the COVID-19 pandemic.
- Nationally: No. 6 in scoring (22.6/g) & in the top-20 of nine other statistical categories.

### As a Senior (2023-24 Season)

- Became the seventh Aztec since 1996-97 with at least 27 points and 10 rebounds (against Cal State Fullerton (11/6)) and the first since Jalen McDaniel's had 30 and 13 vs. UNLV on Jan. 26, 2019 & repeated it two games later (10th & 11th occasions overall).
- Recorded 27 pts and 11 rebs & matched a career high with 3 steals vs. Long Beach State (11/14).
- Set career highs against Washington (11/19) in points (34), free throws (14), free throw attempts (18), rebs (17), off. rebs (9), assists (3), field goals (10) and minutes (40:56).
- His 34 pts vs. Washington marked the first time since Aerick Sanders vs. Portland on Dec. 31, 2003 tha an Aztec finished a game with that point total.
- With two assists vs. California (11/25), he led the team for the second time in his career.
- Scored at least 15 points in seven straight games to start the season & double figures in all eight.
- Finished with his fifth double-double of the season at UC San Diego (12/1).
- Logged another double-double including his first career game with multiple 3-pointers at Grand Canyon (12/5).

### As a Senior (2022-23 Season)

- MW Rankings: No. 6 in assists-to-turnover ratio, No. 11 in assists
- One of two players nationally in 2022-23 to compete in at least 30 games with no more than one start, who shot at least 48.0 percent from the field, grab at least 200 rebounds and average at least 7.9 points per game.
  - In three years before competing for SDSU (79 games) scored in double figures 8 times (4-4 record), vs. in 2022-23 (39 games) he did it 11 times and SDSU was 11-0 in those contests.
  - Led SDSU in rebounds 13 times and in those games the Aztecs went 11-2.
  - In games in which he grabs at least 5 rebounds, the Aztecs went 20-2.
  - Committed one or fewer turnovers in 28 games (SDSU was 25-3 in those contests).
  - First two career-double doubles came vs. Utah State & at the time all four 10+ rebounding games have come at SDSU.

### As a Senior (2021-22 Season)

- Utilized his redshirt season

### As a Junior at TCU (2020-21 Season)

- Played in 23 games, including his first start for the Horned Frogs vs. Providence (12/9).
- Ranked No. 5 on the team in points per game (5.8) despite playing fewer minutes than any of the top-9 regular players.

### As a Sophomore at TCU (2019-20 Season)

- Made his TCU debut vs. Air Force (11/18) after transferring from Ohio State.
- His .523 field goal percentage (23-of-44) ranked No. 2 on the squad.
- 2.9 rebounds per game was 5th best on the team and tops among non-starters.

### As a Freshman at Ohio State (2018-19 Season)

- Made his collegiate debut vs. Purdue Fort Wayne (11/11) and played in 26 games w/ two starts.
- Reached double-figure scoring three times, including season-highs of 16 points vs. Purdue Fort Wayne (11/11) and at Purdue (3/2).

### Trending

- One of two players in the nation to average at least 22 points and 10 rebounds while shooting at least 56.0 percent from the floor (also: Purdue's Zach Edey) and if you add in his five 3-pointers, he is the only player with those minimums.
- Is the first Aztec to average 25.0 ppg over six games to open a season since at least the start of the 1996-97 campaign.
- Is the first Aztec since at least 1996-97 to have at least 34 pts and 17 rebs in a game and is the only player in Mountain West history to do it and shoot at least 50.0 percent.
- First player in Mountain West history to average 25.0+ points and 10.0+ rebounds over his first five games of a season.
- The only player in the nation who is shooting at least 57.1 percent, pulling down at least 10.4 rebounds per game, while scoring at least 24.0 points per outing.
- In games in which he grabs at least 5 rebounds in his career, his team is 38-11 & when he has done it as an Aztec, SDSU is 27-4.
- Averaged 5.1 ppg scorer & 3.6 rebounder in his first three seasons, in his last nine games he is averaging 22.8 points (56.3 FG%) and 10.3 rebounds.
- Started his career 0-of-18 from the bonus distance, but snapped the streak w/ his first collegiate triple vs. Cal State Fullerton (11/6/23).

## 2023-24 GAME-BY-GAME STATISTICS

Opponent	GS	MP	FG	3FG	FT	O-D-R	PF	TP	A	TO	S	B
CAL STATE FULLERTON	*	34	8-12	1-3	10-15	4-6-10	1	27	1	2	1	1
at Brigham Young	*	32	9-16	0-3	3-5	3-4-7	1	21	1	3	1	1
LONG BEACH STATE	*	34	8-12	1-1	10-10	4-7-11	3	27	2	4	3	0
vs. Saint Mary's	*	36	10-17	1-2	4-5	3-5-8	2	25	2	1	2	0
vs. Washington	*	41	10-20	0-1	14-18	9-8-17	3	34	3	2	1	1
vs. California	*	42	6-13	0-2	7-10	2-5-7	3	19	2	0	1	1
POINT LOMA NAZARENE	*	29	5-8	1-2	4-5	4-9-13	2	15	0	4	1	1
at UC San Diego	*	30	6-12	1-1	0-0	3-7-10	2	13	2	1	0	2
at Grand Canyon	*	35	9-16	2-3	4-6	6-4-10	2	24	0	2	1	0
UC IRVINE												
SAINT KATHERINE												
STANFORD												
at Gonzaga												
FRESNO STATE												
UNLV												
at San Jose State												
at New Mexico												
NEVADA												
at Boise State												
WYOMING												
at Colorado State												
UTAH STATE												
at Air Force												
at Nevada												
COLORADO STATE												
NEW MEXICO												
at Utah State												
at Fresno State												
SAN JOSE STATE												
at UNLV												
BOISE STATE												

## MISCELLANEOUS STATS/SDSU-OHIO STATE-TCU RECORD

Category	2023-24 Season		Career		SDSU/TCU/OSU	
	Games	SDSU W/L	Games	W/L	Games	W/L
Double-Figure Scoring	9	7-2	28	22-6		
15-Point Games	8	6-2	13	9-4		
Double Figure Rebounding	6	5-1	10	9-1		
Double Doubles	6	5-1	8	7-1		
Lead TEAM in Scoring	7	5-2	15	11-4		
Lead TEAM in Rebounding	9	7-2	28	20-8		
Lead TEAM in Assists	1	1-0	2	2-0		
Multiple Blocked Shots	1	1-0	8	8-0		
Multiple Steals	2	2-0	9	7-2		
One Turnover or Less	3	3-0	100	62-38		

Consecutive Games	Current	Long
Consecutive Games Played	71	71*
Without Fouling Out	20	60
Scoring A Point	31	31*
One Turnover or Less	-	23

\* - Denotes an active streak

## HONORS

### 2023-24

MW Player of the Week (11/20)  
NCAA March Madness National POW (11/20)  
Oscar Robertson Award National POW (11/20)  
ESPN National POW (11/20)  
Lute Olson National POW (11/20)

### 2022-23

Arthur Ashe Jr. Sports Scholar

### 2021-22

Mountain West Scholar-Athlete

## LEDEE CAREER STATISTICS

Year	G-GS	Min.-Avg.	FG-FGA	Pct.	3P-3PA	Pct.	FT-FTA	Pct.	OR	DR	Reb	Avg.	PF-D	AT	TO	BS	ST	Pts	Avg.
18-19+	26-2	171-6.6	18-47	.383	0-3	.000	41-55	.745	18	27	45	1.7	27-0	6	12	6	3	77	3.0
19-20*	30-0	348-11.6	23-44	.523	0-0	.000	36-51	.706	45	41	86	2.9	75-2	3	14	12	13	82	2.7
20-21*	23-1	350-15.2	49-91	.538	0-4	.000	35-50	.700	40	50	90	3.9	48-0	6	12	3	7	133	5.8
22-23	39-1	706-18.1	109-223	.489	0-9	.000	91-125	.728	80	125	205	5.3	75-1	37	39	14	19	309	7.9
23-24	9-9	313-34.8	71-126	.563	7-18	.389	56-74	.757	38	55	93	10.3	19-0	13	19	7	11	205	22.8
<b>TOTAL</b>	<b>127-13</b>	<b>1,884-14.8</b>	<b>270-531</b>	<b>.508</b>	<b>7-34</b>	<b>.206</b>	<b>259-355</b>	<b>.730</b>	<b>221</b>	<b>298</b>	<b>519</b>	<b>4.1</b>	<b>244-3</b>	<b>65</b>	<b>96</b>	<b>42</b>	<b>53</b>	<b>806</b>	<b>6.3</b>

+ - at Ohio State \* - at TCU

## SEASON/CAREER HIGHS

<b>Points</b>	
Season	24 vs. California (11/25/23)
Career	24 vs. California (11/25/23)

<b>Rebounds</b>	
Season	7 vs. California (11/25/23)
Career	7 vs. California (11/25/23)

<b>Assists</b>	
Season	3 vs. Washington (11/19/23)
	3 vs. Cal State Fullerton (11/6/23)
Career	4 vs. Long Beach State (12/14/22)*
	4 vs. Utah (1/14/23)*

<b>Field Goals</b>	
Season	7 vs. Saint Mary's (11/17/23)
Career	8 vs. Long Beach State (12/14/22)*

<b>Field Goals Attempted</b>	
Season	13 vs. Cal State Fullerton (11/6/23)
Career	15 vs. Arizona (3/2/23)*

<b>Three-Point Field Goals</b>	
Season	3 vs. Point Loma Nazarene (11/27/23)
	3 vs. Saint Mary's (11/17/23)
Career	3 vs. Point Loma Nazarene (11/27/23)
	3 vs. Saint Mary's (11/17/23)
	3 vs. Alabama State (11/10/22)*

<b>Three-Point FG Attempted</b>	
Season	6 vs. Point Loma Nazarene (11/27/23)
	6 vs. Long Beach State (11/14/23)
Career	6 vs. Point Loma Nazarene (11/27/23)
	6 vs. Long Beach State (11/14/23)

<b>Free Throws</b>	
Season	10 vs. California (11/25/23)
Career	10 vs. California (11/25/23)

<b>Free Throws Attempted</b>	
Season	10 vs. California (11/25/23)
Career	10 vs. California (11/25/23)

<b>Steals</b>	
Season	2 vs. California (11/25/23)
	2 at Brigham Young (11/10/23)
	2 vs. Cal State Fullerton (11/6/23)
Career	3 at Washington State (12/4/21)*
	3 vs. Saint Joseph's (11/25/21)*

<b>Blocked Shots</b>	
Season	2 at Brigham Young (11/10/23)
Career	2 at Brigham Young (11/10/23)
	2 vs. Utah (1/14/23)*
	2 vs. Colorado (1/12/23)*
	2 vs. Long Beach State (12/14/22)*
	2 vs. Tennessee (11/24/22)*

<b>Minutes Played</b>	
Season	39:55 vs. California (11/25/23)
Career	40 vs. Tennessee (11/24/22)*

\* - at Southern California



# 14 • REESE WATERS

GUARD • 6-6 • 212 • JUNIOR - TR  
LONG BEACH, CALIF. (ST. BERNARD HIGH/SOUTHERN CALIFORNIA)

SDSU Record: 7-2 (.778)  
MW Record: 0-0

### Quick Hits

- A transfer who is immediately available and has two years of eligibility remaining.
- Reigning Pac-12 Sixth Player of the Year.
- 2023 SoCal Showcase Most Valuable Player
- **One of four players in the nation in the last two seasons to have shot at least .439 from the field, .359 from the distance, and .809 from the line while playing in at least 62 games and starting no more than eight times.**

### As a Junior (2023-24 Season)

- Made his Aztec debut vs. Cal State Fullerton (11/6) w/ 15 points, 3 assists & 2 steals.
- Vs. Long Beach State (11/14), recorded 15 points for the third consecutive game.
- Scored 19 points on 7/9 shooting vs. Saint Mary's (11/17) to set a season high.
- Matched a career high with six free throws against Washington (11/19).
- Set career highs in points (24) and rebounds (7) vs. California (11/25).
- Tied his career high with three 3-pointers against Point Loma Nazarene (11/27).
- Grabbed exactly four rebounds for the third straight game at Grand Canyon (12/5).

### As a Sophomore (2022-23 Season)

- Earned his first career start in the season opener, vs. Florida Gulf Coast (11/7), and then started the next six contests, as well as the team's regular-season finale vs. Arizona State (3/4).
- Averaged 9.8 points and 3.2 rebounds in 25.3 minutes per game.
- Added 33 assists, 21 steals and 12 blocks in 734 minutes
- Shot 102-of-233 (43.8 percent), 24-of-81 from distance (29.6 percent), & 55-of-71 from the line (77.5 percent).
- Scored in double figures in 13 times, including a career-high 20 vs. Long Beach State (12/14).
- Shot 40.0 percent or better in 15 contests, including a 7-of-7 effort at No. 10 UCLA (1/5).
- Established a career-high when he made three 3-pointers vs. Alabama State (11/10).
- In four games pulled down a career-best six rebounds – at California (11/30), vs. Utah (1/14), at Utah (2/25) and vs No. 8 Arizona (3/2).
- Dished out a season-best four assists vs. Long Beach State and Utah among 10 multi-assist games, including a season-high two assists vs. Mount Saint Mary's (11/18), Cal State Fullerton (12/7), Long Beach State, No. 19 Auburn (12/18), Washington State (12/2) and Stanford.
- Set and then equaled a career-best two blocks vs. No. 22 Tennessee (11/24), Long Beach State, Colorado (1/12) and Utah.
- Saw a career-high 40 minutes of action vs. Tennessee.

### As a Freshman (2021-22 Season)

- Appeared in 33 of the team's 34 games, all off the bench.
- Averaged 4.8 points and 1.8 rebounds in 13.8 minutes per game.
- Led the Trojans in both three-point (46.0 percent) and free throw shooting (86.4 percent on 38-of-44).
- In games in which he attempted multiple field goals, the team went 20-5 and he shot 46.2 percent (49-of-106).
- When he grabbed at least three rebounds, the team posted an 11-2 mark.

### As a Freshman (2020-21 Season)

- Joined the team in midseason and made his collegiate debut against Santa Clara (12/29) hitting his first shot attempt, a 3-pointer, and grabbing a rebound while scoring five points in five minutes.
- Played a season-best 10 minutes vs. Stanford (3/3), where he grabbed a season-high two rebounds.

### Trending

- In his last 16 games (seven as a Trojan), has averaged 13.3 points on 67-of-151 shooting from the floor (44.4 percent), including 26-of-60 from the bonus distance (43.3 percent), 3.9 rebounds and 1.2 assists.
- **Has knocked down multiple 3-pointers in 18 college games and his team is 15-3 when he does and in those games he is hitting treys at a 58.0 percent clip (40-of-69).**
- In the 18 career games (14-4) in which he records at least two assists, he is averaging 11.0 points, 2.7 rebounds and 2.3 assists.
- In his first 45 career games, averaged 4.0 points, 1.6 rebounds & 0.4 assists vs. the last 36 games in which those numbers have gone up to 11.0 points, 3.3 rebounds & 1.3 assists, which includes 14.4 points, 3.6 rebounds and 1.4 assists in eight games as an Aztec.
- **Has scored in double figures in 10 of the last 11 games, including eight-of-nine to start his Aztec career.**
- **Rank No. 1 in free throw percentage (1.000) in the nation and has attempted more free throws (36) without a miss to start the season than any player in the country.**

### 2023-24 GAME-BY-GAME STATISTICS

Opponent	GS	MP	FG	3FG	FT	O-D-R	PF	TP	A	TO	S	B
CAL STATE FULLERTON	*	34	5-13	2-5	3-3	0-3-3	0	15	3	1	2	0
at Brigham Young	*	36	5-11	1-3	4-4	0-4-4	3	15	2	2	2	2
LONG BEACH STATE	*	22	5-10	3-6	2-2	1-1-2	4	15	1	1	0	0
vs. Saint Mary's	*	32	7-9	3-4	2-2	0-4-4	1	19	2	1	1	0
vs. Washington	*	37	3-11	1-5	6-6	0-0-0	3	13	2	0	0	1
vs. California	*	40	6-11	2-3	10-10	0-7-7	0	24	0	1	2	0
POINT LOMA NAZARENE	*	23	4-9	3-6	3-3	0-4-4	2	14	2	3	1	0
at UC San Diego	*	17	2-7	0-2	0-0	0-4-4	1	4	0	1	0	1
at Grand Canyon	*	34	2-9	1-4	6-6	0-4-4	2	11	1	0	1	0
UC IRVINE												
SAINT KATHERINE												
STANFORD												
at Gonzaga												
FRESNO STATE												
UNLV												
at San Jose State												
at New Mexico												
NEVADA												
at Boise State												
WYOMING												
at Colorado State												
UTAH STATE												
at Air Force												
at Nevada												
COLORADO STATE												
NEW MEXICO												
at Utah State												
at Fresno State												
SAN JOSE STATE												
at UNLV												
BOISE STATE												

### MISCELLANEOUS STATS/SDSU-SOUTHERN CALIFORNIA RECORD

Category	2023-24 Season Games	SDSU W/L	Career Games	SDSU/USC W/L
Double-Figure Scoring	8	6-2	24	17-7
15-Point Games	5	4-1	12	7-5
Led TEAM in Scoring	1	1-0	5	3-2
Led TEAM in Rebounding	1	1-0	1	1-0
Led TEAM in Assists	0	0-0	1	1-0
Multiple Steals	3	2-1	12	11-1
15-Turnover or Less	7	6-1	57	45-12
Consecutive Games Played	16	23		
Without Fouling Out	42	42*		
Scoring A Point	44	44*		
One Turnover or Less	2	19		

\* - Denotes an active streak

## HONORS

### 2023-24

SoCal Showcase Most Valuable Player  
Mountain West Newcomer of the Year  
Blue Ribbon Yearbook - Newcomer of the Year

### 2022-23

Pac-12 Sixth Player of the Year

## WATERS' CAREER STATISTICS

Year	G-GS	Min.-Avg.	FG-FGA	Pct.	3P-3PA	Pct.	FT-FTA	Pct.	OR	DR	Reb	Avg.	PF-D	AT	TO	BS	ST	Pts	Avg.
20-21*	10-0	33-3.3	2-8	.250	1-6	.167	0-0	.000	2	4	6	0.6	6-0	0	2	1	0	5	0.5
21-22*	33-0	45.4-13.8	49-111	.441	23-50	.460	38-44	.864	21	38	59	1.8	45-2	18	21	6	13	159	4.8
22-23*	29-8	73.4-25.3	102-233	.438	24-81	.296	55-71	.775	22	71	93	3.2	62-0	33	55	12	21	283	9.8
23-24	9-8	27.5-30.6	39-90	.433	16-38	.421	36-36	1.000	1	31	32	3.6	16-0	13	10	4	9	130	14.4
<b>TOTAL</b>	<b>81-16</b>	<b>1,496-18.5</b>	<b>192-442</b>	<b>.434</b>	<b>64-175</b>	<b>.366</b>	<b>129-151</b>	<b>.854</b>	<b>46</b>	<b>144</b>	<b>190</b>	<b>2.3</b>	<b>129-2</b>	<b>64</b>	<b>88</b>	<b>23</b>	<b>43</b>	<b>577</b>	<b>7.1</b>

\* - at Southern California

## SEASON HIGHS

### Points

Season 5 vs. Washington (11/19/23)  
 Career 8 vs. Occidental (12/2/22)

### Rebounds

Season 3 at Grand Canyon (12/5/23)  
 3 vs. California (11/25/23)  
 3 vs. Cal State Fullerton (11/6/23)  
 Career 3 at Grand Canyon (12/5/23)  
 3 vs. California (11/25/23)  
 3 vs. Cal State Fullerton (11/6/23)

### Assists

Season 4 vs. Saint Mary's (11/7/23)  
 Career 6 vs. Occidental (12/2/22)

### Field Goals

Season 2 vs. Washington (11/19/23)  
 Career 3 vs. Kennesaw State (12/12/22)  
 3 vs. Occidental (12/2/22)

### Field Goals Attempted

Season 4 at Grand Canyon (12/5/23)  
 4 vs. California (11/25/23)  
 Career 9 vs. Occidental (12/2/22)

### Three-Point Field Goals

Season 1 vs. Point Loma Nazarene (11/27/23)  
 1 vs. Washington (11/19/23)  
 Career 2 vs. Occidental (12/2/22)

### Three-Point FG Attempted

Season 4 vs. California (11/25/23)  
 Career 7 vs. Occidental (12/2/22)

### Free Throws

Season 4 vs. California (11/25/23)  
 Career 4 vs. California (11/25/23)

### Free Throws Attempted

Season 4 vs. California (11/25/23)  
 Career 4 vs. California (11/25/23)

### Steals

Season 2 at Grand Canyon (12/5/23)  
 Career 2 at Grand Canyon (12/5/23)

### Blocked Shots

Season 1 vs. Saint Mary's (11/17/23)  
 1 vs. Cal State Fullerton (11/6/23)  
 Career 1 vs. Saint Mary's (11/17/23)  
 1 vs. Cal State Fullerton (11/6/23)

### Minutes Played

Season 18:43 vs. Cal State Fullerton (11/6/23)  
 Career 19:35 vs. Occidental (12/2/22)



# 21 • MILES BYRD

GUARD • 6-7 • 185 • SOPHOMORE - SQ  
 STOCKTON, CALIF. (LINCOLN HIGH)

SDSU Record: 9-1 (.900)

MW Record: 0-0

### Quick Hits

- A four-star prospect according to 247Sports.com who was rated, at the time of his signing, the No. 89 recruit nationally, the No. 20 shooting guard and No. 10 overall in California.

### As a Sophomore (2023-24 Season)

- Pulled down a career-best three rebounds vs. Cal State Fullerton (11/6).
- Tied for the team lead with four assists vs. Saint Mary's (11/17), a career best.
- Scored a season-best five points against Washington (11/19), incl. his first trey of the campaign.
- Set a career high for free throws (4) while matching a career high for rebounds (3) vs. California (11/25).
- Recorded multiple steals for the first time in his career while matching a career-high with three rebounds at Grand Canyon (12/5).

### As a Freshman (2022-23)

- Collegiate debut came vs Cal State Fullerton (11/7) where he knocked down his first FG attempt.
- Scored a season-high eight points, incl. a season-best two 3-pointers, and dished out a season-high six assists vs. Occidental (12/2).
- Was 3-of-3 vs. Kennesaw State (12/12), the second game, out of three appearances, where he is perfect from the floor (also: vs. Cal State Fullerton).
- Appeared in back-to-back games (vs. Kennesaw State & UC San Diego) for the first time in his college career.

### High School

- A 2022 graduate of Lincoln High School in Stockton, California.
- A four-star prospect according to 247Sports.com who was rated, at the time of his signing, the No. 89 recruit nationally, the No. 20 shooting guard and No. 10 overall in California.
- In his senior campaign he averaged 17.2 points, 5.2 rebounds, 3.3 assists, 2.8 steals and 1.2 blocks according to *MaxPreps*.
- As a senior was a McDonald's All-American nominee, named first team All-Northern California by *MaxPreps*, first-team all-state by *CalHiSports* and the *SachiSports* Winter Player of the Year, TCAL co-Most Valuable Player of the Year.
- In three varsity seasons, according to *MaxPreps*, his teams went 58-11, including 26-4 in Tri-City Athletic League (TCAL) action and, as a senior, won the TCAL title for the first time since 2018 and its first playoff game since 2013.
- He led the program to the state playoffs for the first time since 1982.
- In the classroom, earned inclusion on the West team of the All-Academic All-America Game as a senior and was an honor roll designee in six of his eight high school semesters
- In a shortened junior campaign, due to COVID, he averaged 16.8 points, 6.8 rebounds 3.5 assists, 3.5 steals and 2.2 blocks
- Chose San Diego State over the likes of Villanova, Washington, Minnesota, Saint Mary's, and Colorado State among others.

### Trending

- When he hits multiple field goals, the team is 3-0 and he is knocking down shots at a 53.3 percent rate (8-of-15).
- When he dishes out at least two assists in a game, the team is 3-0.

## 2023-24 GAME-BY-GAME STATISTICS

Opponent	GS	MP	FG	3FG	FT	O-D-R	PF	TP	A	TO	S	B
CAL STATE FULLERTON	19	0-3	0-3	1-2	0-3-3	2	1	2	3	1	1	
at Brigham Young	INJ											
LONG BEACH STATE	INJ											
vs. Saint Mary's	11	1-3	0-2	0-0	0-2-2	2	2	4	0	1	1	
vs. Washington	9	2-3	1-2	0-1	1-1-2	2	5	1	0	1	0	
vs. California	13	0-4	0-4	4-4	0-3-3	1	4	0	1	0	0	
POINT LOMA NAZARENE	7	1-3	1-3	0-0	0-1-1	1	3	0	0	0	0	
at UC San Diego	INJ											
at Grand Canyon	9	1-4	0-2	0-0	1-2-3	2	2	0	1	2	0	
UC IRVINE												
SAINT KATHERINE												
STANFORD												
at Gonzaga												
FRESNO STATE												
UNLV												
at San Jose State												
at New Mexico												
NEVADA												
at Boise State												
WYOMING												
at Colorado State												
UTAH STATE												
at Air Force												
at Nevada												
COLORADO STATE												
NEW MEXICO												
at Utah State												
at Fresno State												
SAN JOSE STATE												
at UNLV												
BOISE STATE												

## MISCELLANEOUS STATS/SAN DIEGO STATE RECORD

Category	2023-24 Season Games	SDSU W/L	Career Games	SDSU W/L
Double-Figure Scoring	0	0-0	0	0-0
15-Point Games	0	0-0	0	0-0
Leads SDSU in Scoring	0	0-0	0	0-0
Leads SDSU in Rebounding	0	0-0	0	0-0
Leads SDSU in Assists	1	1-0	1	1-0
Multiple Three-Pointers	0	0-0	1	1-0
One Turnover or Less	5	4-1	8	7-1

Consecutive Games	Current	Long
Consecutive Games Played	1	4
Without Fouling Out	10	10*
Scoring A Point	6	6*
At Least One Three-Pointer	-	1
One Turnover or Less	5	5*

\* - Denotes an active streak

## BYRD CAREER STATISTICS

Year	G-GS	Min.-Avg.	FG-FGA	Pct.	3P-3PA	Pct.	FT-FTA	Pct.	OR	DR	Reb	Avg.	PF-D	AT	TO	BS	ST	Pts	Avg.
22-23	4-0	40-10.0	7-13	.538	2-7	.286	1-2	.500	0	2	2	0.5	3-0	6	4	0	2	17	4.3
23-24	6-0	68-11.3	5-20	.250	2-16	.125	5-7	.714	2	12	14	2.3	10-0	7	5	2	5	17	2.8
<b>TOTAL</b>	<b>10-0</b>	<b>108-10.8</b>	<b>12-33</b>	<b>.364</b>	<b>4-23</b>	<b>.174</b>	<b>6-9</b>	<b>.667</b>	<b>2</b>	<b>14</b>	<b>16</b>	<b>1.6</b>	<b>13-0</b>	<b>13</b>	<b>9</b>	<b>2</b>	<b>7</b>	<b>34</b>	<b>3.4</b>

## SEASON/CAREER HIGHS

### Points

Season

### Rebounds

Season

### Assists

Season

### Field Goals

Season

### Field Goals Attempted

Season

### Three-Point Field Goals

Season

### Three-Point FG Attempted

Season

### Free Throws

Season

### Free Throws Attempted

Season

### Steals

Season

### Blocked Shots

Season

### Minutes Played

Season 2:06 vs. Cal State Fullerton  
(11/6/23)



# 24 • RYAN SCHWARZ

GUARD • 6-1 • 175 • JUNIOR - HS  
ORINDA, CALIF. (MIRAMONTE HIGH)

SDSU Record: 1-0 (1.000)

MW Record: 0-0

### Quick Hits

- A non-scholarship player who has been a member of the program since the start of the 2021-22 season as a student manager .

### As a Junior (2023-24 Season)

- Made his college debut in two minutes of action vs. Cal State Fullerton (11/6).

### High School

- A 2021 graduate of Miramonte High School in Orinda, Calif.
- A three-year letterwinner who, as a senior, earned first-team All-Diablo Athletic League (DAL) honors and was named the team's most inspirational player.
- In his junior season, he garnered the squads most improved player award and second-team All-DAL designation.
- In each of his four years at Miramonte High, he participated in Boys Team Charity, a volunteer service organization dedicated to developing an altruistic spirit in young men through active participation in philanthropic projects in their communities.
- Chose San Diego State over UC Santa Cruz and Cal Lutheran among others.

## 2023-24 GAME-BY-GAME STATISTICS

Opponent	GS	MP	FG	3FG	FT	O-D-R	PF	TP	A	TO	S	B
CAL STATE FULLERTON	2	0-0	0-0	0-0	0-0-0	0	0	0	0	0	0	0
at Brigham Young	DNP											
LONG BEACH STATE	INJ											
vs. Saint Mary's	INJ											
vs. Washington	INJ											
vs. California	INJ											
POINT LOMA NAZARENE	INJ											
at UC San Diego	INJ											
at Grand Canyon	DNP											
UC IRVINE												
SAINT KATHERINE												
STANFORD												
at Gonzaga												
FRESNO STATE												
UNLV												
at San Jose State												
at New Mexico												
NEVADA												
at Boise State												
WYOMING												
at Colorado State												
UTAH STATE												
at Air Force												
at Nevada												
COLORADO STATE												
NEW MEXICO												
at Utah State												
at Fresno State												
SAN JOSE STATE												
at UNLV												
BOISE STATE												

## MISCELLANEOUS STATS/SAN DIEGO STATE RECORD

Category	2023-24 Season Games	SDSU W/L	Career Games	SDSU W/L
Double-Figure Scoring	0	0-0	0	0-0
15-Point Games	0	0-0	0	0-0
Led SDSU in Scoring	0	0-0	0	0-0
Led SDSU in Rebounding	0	0-0	0	0-0
Led SDSU in Assists	0	0-0	0	0-0
Multiple Three-Pointers	0	0-0	0	0-0
One Turnover or Less	1	1-0	1	1-0

Consecutive Games	Current	Long
Consecutive Games Played	-	1
Without Fouling Out	1	1*
Scoring A Point	-	-
At Least One Three-Pointer	-	-
One Turnover or Less	1	1*

\* - Denotes an active streak

## SCHWARZ CAREER STATISTICS

Year	G-GS	Min.-Avg.	FG-FGA	Pct.	3P-3PA	Pct.	FT-FTA	Pct.	OR	DR	Reb	Avg.	PF-D	AT	TO	BS	ST	Pts	Avg.
23-24	1-0	2-2.0	0-0	.000	0-0	.000	0-0	.000	0	0	0	0.0	0-0	0	0	0	0	0	0.0

## SEASON HIGHS

### Points

Season	16 vs. Washington (11/19/23)
Career	16 vs. Washington (11/19/23)

### Rebounds

Season	8 vs. Washington (11/19/23)
Career	8 vs. Washington (11/9/23) 8 vs. Occidental (12/2/22)

### Assists

Season	2 vs. Point Loma Nazarene (11/27/23) 2 vs. California (11/25/23) 2 at Brigham Young (11/10/23)
Career	3 vs. Kennesaw State (12/12/22) 3 vs. Occidental (12/2/22)

### Field Goals

Season	5 at UC San Diego (12/1/23)
Career	5 at UC San Diego (12/1/23)

### Field Goals Attempted

Season	8 vs. Washington (11/19/23) 8 vs. Cal State Fullerton (11/6/23)
Career	8 vs. Washington (11/19/23) 8 vs. Cal State Fullerton (11/6/23)

### Three-Point Field Goals

Season	3 at UC San Diego (12/1/23) 3 vs. Washington (11/19/23)
Career	3 at UC San Diego (12/1/23) 3 vs. Washington (11/19/23)

### Three-Point FG Attempted

Season	4 at UC San Diego (12/1/23) 4 vs. Long Beach State (11/14/23) 4 vs. Cal State Fullerton (11/6/23)
Career	4 at UC San Diego (12/1/23) 4 vs. Long Beach State (11/14/23) 4 vs. Cal State Fullerton (11/6/23) 4 vs. Kennesaw State (12/12/22)

### Free Throws

Season	6 vs. Long Beach State (11/14/23)
Career	6 vs. Long Beach State (11/14/23)

### Free Throws Attempted

Season	6 vs. Washington (11/19/23) 6 vs. Long Beach State (11/14/23)
Career	6 vs. Washington (11/19/23) 6 vs. Long Beach State (11/14/23)

### Steals

Season	4 at Brigham Young (11/10/23)
Career	4 at Brigham Young (11/10/23)

### Blocked Shots

Season	4 vs. Saint Mary's (11/17/23)
Career	4 vs. Saint Mary's (11/17/23)

### Minutes Played

Season	35:23 vs. Washington (11/19/23)
Career	35:23 vs. Washington (11/19/23)



# 25 • ELIJAH SAUNDERS

FORWARD • 6-8 • 225 • SOPHOMORE - SQ  
PHOENIX, ARIZ. (SUNNYSLOPE HIGH)

SDSU Record: 20-5 (.800)

MW Record: 6-1 (.857)

### Quick Hits

- A four-star prospect by 247Sports.com who was ranked No. 115 at his position nationally and No. 23 at power forward and No. 8 in Arizona at the time of his signing.

### As a Sophomore (2023-24 Season)

- First career start vs. Cal State Fullerton (11/6) & established a then career-high w/ 9 points.
- Played a CH 25 minutes at Brigham Young (11/10) while dishing out a season-best two dimes.
- Versus Long Beach State (11/14) reached double figures for the first time w/ 11 points while setting a career high going 6-of-6 from the line.
- Recorded a career high four blocks vs. Saint Mary's (11/17).
- Dropped a career high 16 points against Washington (11/19).
- Set career-highs in made baskets (5) and made 3-pointers (3) at UC San Diego (12/1).

### As a Freshman (2022-23)

- Made his collegiate debut vs. Cal State Fullerton (11/7) playing nine minutes.
- Scored his first collegiate points vs. Occidental (12/2), also hauled in a game-best eight rebounds and recorded three assists.
- In hitting his first two 3-pters of the year, set a season-best w/ 6 points vs. Kennesaw State (12/12).

### High School

- A 2022 graduate of Sunnyslope High School in Phoenix, Arizona.
- As a senior, averaged 22.3 points, 8.4 rebounds, and 2.4 assists per game according to *MaxPreps* and had 11 double doubles.
- Physically is ready to play immediately and can score from all three levels.
- In three seasons at Sunnyslope, according to *MaxPreps*, his teams went 69-10, including 23-3 in league play & never finished worse than second place and won the 2021 6A state championship and 2021-22 6A Southwest title finishing ranked No. 6 in the state.
- The *Arizona Republic* honored him with inclusion on its All-Arizona team following both his junior and senior campaigns.
- Chose San Diego State over the likes of Miami, Notre Dame, South Carolina, St. John's and Virginia, and multiple teams in the Mountain West.

### Trending

- Collected five of his six career blocks in two games (vs. Saint Mary's & Washington), including a career-high 4 vs. Saint Mary's (11/17).
- In nine starts this season, is averaging 8.3 points, 4.9 rebounds while shooting 44.8 percent (26-of-58) vs. 0.9 points, 1.1 rebounds while shooting 27.8 percent (5-of-18) in 16 games last season.
- Ten consecutive appearances, from vs. Connecticut-to-at Grand Canyon, is the longest such streak of his career.
- In a small sample size, when he grabs at least four rebounds, the team is 8-1.
- Reached double figure scoring in three of the last seven games, after not getting there in his first 18 career games.

## 2023-24 GAME-BY-GAME STATISTICS

Opponent	GS	MP	FG	3FG	FT	O-D-R	PF	TP	A	TO	S	B
CAL STATE FULLERTON	*	18	4-8	1-4	0-0	1-4-5	3	9	1	2	2	0
at Brigham Young	*	25	3-7	0-2	0-0	1-3-4	4	6	2	1	4	0
LONG BEACH STATE	*	25	2-7	1-4	6-6	2-4-6	3	11	0	1	0	0
vs. Saint Mary's	*	24	2-3	0-1	0-0	2-3-5	3	4	0	2	0	4
vs. Washington	*	35	4-8	3-3	5-6	3-5-8	2	16	1	1	1	1
vs. California	*	30	2-6	1-3	2-2	1-4-5	4	7	2	0	0	0
POINT LOMA NAZARENE	*	22	2-6	0-2	0-0	2-2-4	0	4	2	0	0	0
at UC San Diego	*	31	5-6	3-4	0-0	2-3-5	1	13	1	2	0	0
at Grand Canyon	*	23	2-7	1-3	0-0	1-1-2	3	5	0	0	0	0
UC IRVINE												
SAINT KATHERINE												
STANFORD												
at Gonzaga												
FRESNO STATE												
UNLV												
at San Jose State												
at New Mexico												
NEVADA												
at Boise State												
WYOMING												
at Colorado State												
UTAH STATE												
at Air Force												
at Nevada												
COLORADO STATE												
NEW MEXICO												
at Utah State												
at Fresno State												
SAN JOSE STATE												
at UNLV												
BOISE STATE												

## MISCELLANEOUS STATS/SAN DIEGO STATE RECORD

Category	2023-24 Season Games	SDSU W/L	Career Games	SDSU W/L
Double-Figure Scoring	3	3-0	3	3-0
15-Point Games	1	1-0	1	1-0
Led SDSU in Scoring	0	0-0	0	0-0
Led SDSU in Rebounding	0	0-0	1	1-0
Led SDSU in Assists	1	1-0	1	1-0
Multiple Three-Pointers	2	2-0	3	3-0
One Turnover or Less	6	4-2	21	16-5
Consecutive Games	Current	Long		
Consecutive Games Played	10	10*		
Without Fouling Out	26	26*		
Scoring A Point	9	9*		
At Least One Three-Pointer	2	2*		
One Turnover or Less	1	13		

\* - Denotes an active streak

## SAUNDERS CAREER STATISTICS

Year	G-GS	Min.-Avg.	FG-FGA	Pct.	3P-3PA	Pct.	FT-FTA	Pct.	OR	DR	Reb	Avg.	PF-D	AT	TO	BS	ST	Pts	Avg.
22-23	16-0	92-6.1	5-18	.278	2-11	.182	2-6	.333	5	12	17	1.1	3-0	8	8	1	1	14	0.9
23-24	9-9	233-25.9	26-58	.448	10-26	.385	13-14	.929	15	29	44	4.9	23-0	9	9	5	7	75	8.3
<b>TOTAL</b>	<b>25-9</b>	<b>322-12.9</b>	<b>31-76</b>	<b>.408</b>	<b>12-37</b>	<b>.324</b>	<b>15-20</b>	<b>.750</b>	<b>20</b>	<b>41</b>	<b>61</b>	<b>2.4</b>	<b>26-0</b>	<b>17</b>	<b>17</b>	<b>6</b>	<b>8</b>	<b>89</b>	<b>3.6</b>

## SEASON HIGHS

### Points

Season

### Rebounds

Season

### Assists

Season

### Field Goals

Season

### Field Goals Attempted

Season

### Three-Point Field Goals

Season

### Three-Point FG Attempted

Season

### Free Throws

Season

### Free Throws Attempted

Season

### Steals

Season

### Blocked Shots

Season

### Minutes Played

Season 2:03 vs. Point Loma Nazarene (11/27/23)



# 32 • DESAI LOPEZ (DEH-sigh)

GUARD • 6-3 • 195 • JUNIOR - TR  
FREMONT, CALIF. (SAINT FRANCIS HIGH/COLLEGE OF SAN MATEO)

SDSU Record: 1-0 (1.000)

MW Record: 0-0

### Quick Hits

- A non-scholarship player who is in his first year as an Aztec.

### As a Junior (2023-24 Season)

- Made his college debut in two minutes of action vs. Point Loma Nazarene (11/27).

### College of San Mateo (2021-22 season)

- A starter in 19 of 26 appearances.
- Averaged 6.5 points, 4.4 rebounds, 2.0 assists and 0.8 steals per game for a team that posted a 20-9 record.

### High School

- A 2019 graduate of Saint Francis High School in Mountain View, Calif.
- A two-year letterwinner.

## 2023-24 GAME-BY-GAME STATISTICS

Opponent	GS	MP	FG	3FG	FT	O-D-R	PF	TP	A	TO	S	B
CAL STATE FULLERTON												
at Brigham Young												
LONG BEACH STATE												
vs. Saint Mary's												
vs. Washington												
vs. California												
POINT LOMA NAZARENE	2		0-0	0-0	0-0	0-0-0	0	0	0	0	0	0
at UC San Diego												
at Grand Canyon												
UC IRVINE												
SAINT KATHERINE												
STANFORD												
at Gonzaga												
FRESNO STATE												
UNLV												
at San Jose State												
at New Mexico												
NEVADA												
at Boise State												
WYOMING												
at Colorado State												
UTAH STATE												
at Air Force												
at Nevada												
COLORADO STATE												
NEW MEXICO												
at Utah State												
at Fresno State												
SAN JOSE STATE												
at UNLV												
BOISE STATE												

## MISCELLANEOUS STATS/SAN DIEGO STATE RECORD

Category	2023-24 Season		Career	
	Games	SDSU W/L	Games	SDSU W/L
Double-Figure Scoring	0	0-0	0	0-0
15-Point Games	0	0-0	0	0-0
Lead SDSU in Scoring	0	0-0	0	0-0
Lead SDSU in Rebounding	0	0-0	0	0-0
Lead SDSU in Assists	0	0-0	0	0-0
Multiple Three-Pointers	0	0-0	0	0-0
One Turnover or Less	1	1-0	1	1-0

Consecutive Games	Current	Long
Consecutive Games Played	1	1*
Without Fouling Out	1	1*
Scoring A Point	-	-
At Least One Three-Pointer	-	-
One Turnover or Less	1	1*

\* - Denotes an active streak

## LOPEZ CAREER STATISTICS

Year	G-GS	Min.-Avg.	FG-FGA	Pct.	3P-3PA	Pct.	FT-FTA	Pct.	OR	DR	Reb	Avg.	PF-D	AT	TO	BS	ST	Pts	Avg.
23-24	1-0	2-2.0	0-0	.000	0-0	.000	0-0	.000	0	0	0	0.0	0-0	0	0	0	0	0	0.0

## SEASON/CAREER HIGHS

Points
Season 4 at UC San Diego (12/1/23)
4 vs. Point Loma Nazarene (11/27/23)
4 vs. Saint Mary's (11/17/23)

Rebounds
Season 5 vs. Cal State Fullerton (11/6/23)

Assists
Season 2 vs. Long Beach State (11/14/23)

Field Goals
Season 2 at UC San Diego (12/1/23)
2 vs. Point Loma Nazarene (11/27/23)
2 vs. Saint Mary's (11/17/23)

Field Goals Attempted
Season 4 vs. Long Beach State (11/14/23)

Three-Point Field Goals
Season

Three-Point FG Attempted
Season 1 at UC San Diego (12/1/23)
1 vs. Long Beach State (11/14/23)

Free Throws
Season 1 vs. Cal State Fullerton (11/6/23)

Free Throws Attempted
Season 2 vs. Cal State Fullerton (11/6/23)

Steals
Season 3 vs. Long Beach State (11/14/23)

Blocked Shots
Season 2 vs. Point Loma Nazarene (11/27/23)

Minutes Played
Season 15:32 vs. Saint Mary's (11/17/23)



# 40 • MILES HEIDE (HIGH-dee)

FORWARD • 6-10 • 224 • FRESHMAN - HS  
NORTH BEND, WASH. (MOUNT SI HIGH)

SDSU Record: 7-2 (.778)  
MW Record: 0-0

### Quick Hits

- Last name pronounced HIGH-dee
- A three-star prospect by 247Sports.com who was ranked No. 218 nationally and No. 32 at power forward and No. 3 in Washington.

### As a Freshman (2023-24 Season)

- Made his college debut vs. Cal State Fullerton (11/6) w/ three points and five boards.
- Notched his first career assists (2) and set season-high with 3 steals vs. Long Beach State (11/14).
- Set a season-high four points while getting his first college block vs. Saint Mary's (11/17).
- Made his only attempt in a win over California (11/25).
- Put together his first career multi-block game against Point Loma Nazarene (11/27).
- Made multiple shots for the third time in his career at UC San Diego (12/1).

### High School

- A 2023 graduate of Mount Si High School in Snoqualmie, Washington.
- As a senior, averaged 17.4 points (shooting 68.7 percent), 13.4 rebounds, 2.7 assists and 2.0 blocks per game according to *MaxPreps* and had 26 double doubles in 29 games.
- Named the 2022-23 4A KingCo Player of the Year.
- In three seasons at Mount Si (not including 2020-21 due to the COVID-19 pandemic), according to *MaxPreps*, his teams went 76-9, including 44-1 in league play & won three 4A KingCo championships and won the 2020 4A state championship and was the state runner-up in 2022 and finished fourth in 2023.
- Chose San Diego State over offers from Brigham Young, Iowa, Washington State, and multiple teams in the Mountain West among others.

### Trending

- Has scored in eight of his first nine games as an Aztec.
- In his last six games is shooting 75.0 percent (9-of-12) from the field, scoring 3.0 points & grabbing 1.5 boards.
- In five of eight games in which he has attempted at least one field goal, he has been perfect from the field.

### 2023-24 GAME-BY-GAME STATISTICS

Opponent	GS	MP	FG	3FG	FT	O-D-R	PF	TP	A	TO	S	B
CAL STATE FULLERTON	9	1-1	0-0	1-2	3-2-5	1	3	0	2	0	0	0
at Brigham Young	8	0-0	0-0	0-0	0-1-1	2	0	0	1	1	0	0
LONG BEACH STATE	11	1-4	0-1	0-1	2-0-2	1	2	2	1	3	0	0
vs. Saint Mary's	16	2-2	0-0	0-1	2-2-4	2	4	0	0	0	1	0
vs. Washington	6	1-3	0-0	0-0	2-0-2	1	2	0	0	0	0	0
vs. California	6	1-1	0-0	0-0	0-0-0	0	2	0	0	0	0	0
POINT LOMA NAZARENE	9	2-2	0-0	0-0	0-1-1	2	4	0	1	0	2	0
at UC San Diego	13	2-3	0-1	0-0	0-1-1	0	4	1	0	0	0	0
at Grand Canyon	7	1-1	0-0	0-0	1-0-1	0	2	0	0	0	0	0
UC IRVINE												
SAINT KATHERINE												
STANFORD												
at Gonzaga												
FRESNO STATE												
UNLV												
at San Jose State												
at New Mexico												
NEVADA												
at Boise State												
WYOMING												
at Colorado State												
UTAH STATE												
at Air Force												
at Nevada												
COLORADO STATE												
NEW MEXICO												
at Utah State												
at Fresno State												
SAN JOSE STATE												
at UNLV												
BOISE STATE												

### MISCELLANEOUS STATS/SAN DIEGO STATE RECORD

Category	2023-24 Season		Career	
	Games	SDSU W/L	Games	SDSU W/L
Double-Figure Scoring	0	0-0	0	0-0
15-Point Games	0	0-0	0	0-0
Led SDSU in Scoring	0	0-0	0	0-0
Led SDSU in Rebounding	0	0-0	0	0-0
Led SDSU in Assists	0	0-0	0	0-0
Multiple Three-Pointers	0	0-0	0	0-0
One Turnover or Less	8	6-2	8	6-2

Consecutive Games	Current	Long
Consecutive Games Played	9	9*
Without Fouling Out	9	9*
Scoring A Point	7	7*
At Least One Three-Pointer	-	-
One Turnover or Less	8	8*

\* - Denotes an active streak

## HEIDE CAREER STATISTICS

Year	G-GS	Min.-Avg.	FG-FGA	Pct.	3P-3PA	Pct.	FT-FTA	Pct.	OR	DR	Reb	Avg.	PF-D	AT	TO	BS	ST	Pts	Avg.
23-24	9-0	86-9.6	11-17	.647	0-2	.000	1-4	.250	10	7	17	1.9	9-0	3	5	3	4	23	2.6



## GAME 1

### No. 17 San Diego State 83 Cal State Fullerton 57

Nov. 6, 2023 | San Diego, Calif.  
Viejas Arena | Att.: 12,414

**SAN DIEGO** - Jaedon LeDee scored six of his career-high 27 points in the first three minutes of the second half and No. 17 San Diego State broke open a close game to beat Cal State Fullerton 83-57 in their season opener Monday night.

LeDee also pulled down 10 rebounds for SDSU, runner-up for last season's national title. Before the game, the school unveiled banners for being an NCAA finalist and for winning the Mountain West regular-season and tournament crowns. The Aztecs reached their first Final Four, beat Florida Atlantic 72-71 on Lamont Butler's buzzer-beater and then lost to UConn 76-59 in the championship game.

"It's great. I'm going to look at it every day and then go to work," coach Brian Dutcher said. "Step onto Steve Fisher Court and look at a Final Four banner. A lot of good stuff's happened here. And the crowd tonight, come on. The energy in the building was incredible. We feed off that. It's a fun place to play and a fun place to come watch a game. It was exciting."

Micah Parrish had five 3-pointers and scored 17 for SDSU, while newcomer Reese Waters added 15.

The Aztecs went on a 15-4 run after the Titans closed to 39-38 on Grayson Carper's 3 early in the second half. The spurt started when LeDee scored six straight points, including a coast-to-coast dunk and a 3-point play. Elijah Saunders had a steal and dunk, Parrish hit a 3 and Butler sank a jumper to make it 54-42.

The Aztecs say it's time to move on from last year's thrilling run through March Madness.

Dominic Brewton scored 13 for the Titans. Max Jones had 11 points and Donovan Oday added 10.

San Diego State lost five key players from last season's team, including leading scorer Matt Bradley and leading rebounder Nathan Mensah. Aztecs guard Darrion Trammell, the leading returning scorer, has been sidelined with a shoulder injury since early October.

SDSU is at former league rival BYU on Friday night, where the Aztecs are 4-30 overall but have split the last two games there.

Cal State Fullerton	FG	3FG	FT	R	F	TP	A	TO	S	B	MP
Lee	* 4-4	0-0	1-1	4	2	9	0	1	0	0	12
Square	* 0-0	0-0	2-2	3	4	2	0	0	0	0	11
Jones	* 4-18	3-9	0-0	8	3	11	1	6	1	0	30
Brewton	* 4-15	1-5	4-6	2	1	13	6	2	4	0	34
Carper	* 2-5	1-4	0-0	9	2	5	0	1	0	1	23
Kabamba	1-3	0-0	1-3	4	3	3	1	2	0	0	24
Oday	3-9	0-2	4-6	2	2	10	0	3	2	0	21
De Luna	1-1	0-0	0-0	2	1	2	0	1	0	1	14
Cooper	1-3	0-1	0-0	4	4	2	0	1	0	0	15
Robinson	0-3	0-3	0-0	0	0	0	1	1	0	0	13
Shipp	0-0	0-0	0-0	1	0	0	0	0	0	0	2
Williams	0-0	0-0	0-0	0	0	0	0	0	0	0	2
TEAM				3			0				
<b>Totals</b>	<b>20-61</b>	<b>5-24</b>	<b>12-18</b>	<b>42</b>	<b>22</b>	<b>57</b>	<b>9</b>	<b>18</b>	<b>7</b>	<b>2</b>	<b>200</b>

San Diego State	FG	3FG	FT	R	F	TP	A	TO	S	B	MP
Parrish	* 6-8	5-6	0-2	6	4	17	3	1	4	0	21
LeDee	* 8-12	1-3	10-15	10	1	27	1	2	1	1	34
Saunders	* 4-8	1-4	0-0	5	3	9	1	2	2	0	18
Butler	* 3-9	0-3	2-2	4	4	8	7	2	1	1	28
Waters	* 5-13	2-5	3-3	3	0	15	3	1	2	0	34
Byrd	0-3	0-3	1-2	3	2	1	2	3	1	1	19
Davis	0-4	0-4	0-0	0	3	0	0	1	0	0	14
Pal	1-3	0-2	1-1	1	1	3	1	0	0	2	12
Heide	1-1	0-0	1-2	5	1	3	0	2	0	0	9
Johnson Jr.	0-0	0-0	1-2	2	2	0	0	1	0	0	7
Schwarz	0-0	0-0	0-0	0	0	0	0	0	0	0	2
Lavin	0-1	0-1	0-0	0	0	0	1	0	0	0	2
TEAM				3			0				
<b>Totals</b>	<b>28-62</b>	<b>9-31</b>	<b>18-28</b>	<b>42</b>	<b>21</b>	<b>83</b>	<b>19</b>	<b>14</b>	<b>12</b>	<b>5</b>	<b>200</b>

**Halftime:** San Diego State 37, Cal State Fullerton 35. **FG%:** San Diego State 45.1, Cal State Fullerton 32.8. **3FG%:** San Diego State 29.0, Cal State Fullerton 20.8. **FT%:** Cal State Fullerton 66.7, San Diego State 64.2. **Officials:** Bill Vinovich, Frank Harvey III, Janetta Graham. **Technical:** Cooper, Cal State Fullerton.



## GAME 2

### Brigham Young 74 No. 17 San Diego State 65

Nov. 10, 2023 | Provo, Utah  
Marriott Center | Att.: 15,689

**PROVO, Utah** - Dallin Hall scored 16 of his 18 points in the second half to lead BYU to a 74-65 victory over No. 17 San Diego State on Friday night.

Jaxson Robinson, Richie Saunders and Fousseyni Traore each finished with 12 points for the Cougars and Traore grabbed a team-high eight rebounds as BYU earned just its fifth victory over an AP Top 25 opponent in coach Mark Pope's tenure.

Hall and Trevin Knell combined for three 3-pointers to fuel a 9-0 run that gave BYU a 57-50 lead with 5:30 left.

Micah Parrish cut the deficit to two on back-to-back baskets, but the Aztecs were unable to draw closer. Hall made a pair of free throws and followed with a pair of baskets to help boost BYU's lead to 66-57 with 2:34 remaining.

Hall, who is working his way back from a knee injury, played for 25 minutes.

Jaedon LeDee led San Diego State with 21 points and seven rebounds and Reese Waters chipped in 15 points.

Keeping BYU off the glass proved to be a chore for the Aztecs. The Cougars outrebounded San Diego State 42-32.

The Cougars missed 13 of their first 17 shots as they struggled to create a consistent rhythm against a stifling Aztec defense.

Once Robinson got going, however, San Diego State struggled to cool off the Cougars.

BYU took its first lead midway through the half, going up 17-15 on Robinson's 3-pointer that capped a 7-0 run. Robinson then made back-to-back baskets to fuel a 10-0 run that put the Cougars up 29-20.

The Aztecs went 5 1/2 minutes without making a basket late in the first half. They missed seven straight shots and committed four turnovers in that stretch.

BYU outscored San Diego State 42-9 in bench points. Hall, Robinson, and Saunders — three of the Cougars' top four scorers — did not start. Hall and Robinson combined for six of BYU's 10 3-pointers.

The Aztecs were thin on bench depth because of injuries to rotation players Miles Byrd and Demarshay Johnson, Jr.

San Diego State: Prolonged scoring droughts and a lack of depth put the Aztecs in a tough position. San Diego State has some work to do to reach a similar level it enjoyed a season ago when it reached the national championship game.

San Diego State: Hosts Long Beach State on Tuesday.

San Diego State	FG	3FG	FT	R	F	TP	A	TO	S	B	MP
Parrish	* 2-4	1-3	0-1	6	5	5	1	4	1	0	27
LeDee	* 9-16	0-3	3-5	7	1	21	1	3	1	1	32
Saunders	* 3-7	0-2	0-0	4	4	6	2	1	4	0	25
Butler	* 3-11	2-4	1-2	0	1	9	3	1	0	0	32
Waters	* 5-11	1-3	4-4	4	3	15	2	2	2	2	36
Heide	0-0	0-0	0-0	1	2	0	0	1	1	0	8
Pal	1-3	0-1	0-1	2	2	2	1	0	1	0	15
Trammell	3-6	1-2	0-0	1	0	7	0	1	1	0	22
Davis	0-0	0-0	0-0	0	0	0	0	0	0	0	4
TEAM				7			0				
<b>Totals</b>	<b>26-58</b>	<b>5-18</b>	<b>8-13</b>	<b>32</b>	<b>18</b>	<b>65</b>	<b>10</b>	<b>13</b>	<b>11</b>	<b>3</b>	<b>200</b>

Brigham Young	FG	3FG	FT	R	F	TP	A	TO	S	B	MP
Waterman	* 0-3	0-1	0-0	5	5	0	1	1	0	0	18
Traore	* 5-9	0-0	2-2	8	1	12	4	2	0	1	30
Stewart	* 1-4	1-3	0-0	2	2	3	0	3	0	0	15
Johnson	* 4-11	2-5	0-2	7	2	10	2	2	0	0	33
Knell	* 2-7	1-4	2-3	4	2	7	1	0	2	0	30
Hall	6-13	4-8	2-3	2	2	18	3	4	1	0	25
Khalifa	0-0	0-0	0-0	0	2	0	0	0	0	0	5
Robinson	5-10	2-5	0-0	4	1	12	1	1	1	1	21
Saunders	3-4	0-1	6-6	3	1	12	1	0	1	0	22
Aiki	0-0	0-0	0-0	0	1	0	0	1	1	0	5
TEAM				7			0				
<b>Totals</b>	<b>26-61</b>	<b>10-27</b>	<b>12-16</b>	<b>42</b>	<b>19</b>	<b>74</b>	<b>13</b>	<b>14</b>	<b>6</b>	<b>2</b>	<b>200</b>

**Halftime:** Brigham Young 33, San Diego State 28. **FG%:** San Diego State 44.8, Brigham Young 42.6. **3FG%:** Brigham Young 37.0, San Diego State 27.8. **FT%:** Brigham Young 75.0, San Diego State 61.5. **Officials:** Kipp Kissingner, Keith Kimble, Brooks Wells. **Technical:** None.



## GAME 3

### San Diego State 88 Long Beach State 76

Nov. 14, 2023 | San Diego, Calif.  
Viejas Arena | Att.: 12,414

**SAN DIEGO** - Senior forward Jaedon LeDee matched his career-high with 27 points to lead the San Diego State Aztecs in an 88-76 win over Long Beach State on Tuesday evening at Steve Fisher Court at Viejas Arena.

LeDee also contributed 11 rebounds and three steals for the Aztecs who improve to 2-1 on the year. Reese Waters scored 15 points for the third time in as many games while shooting 5-of-10, including 3-of-6 from beyond the arc. Lamont Butler had 14 points and shot 5-for-10 (2-of-6 from 3-point range) and 2-of-3 from the free throw line. Micah Parrish added 13 points also on 5-of-10 from the floor and Elijah Saunders set a career-best with 11 points and pulled down six rebounds. Each of the aforementioned five players started the game and the contest marked the first time all five SDSU starters reached double digits in the scoring column since Feb. 16, 2020, when the Aztecs won 72-55 at Boise State.

SDSU won its 36th straight game against a current Big West school. In addition, SDSU defeated Long Beach State for the 16th time in the last 17 meetings between these programs, regardless of location, and for the eighth straight time.

San Diego State got the first bucket of the contest, a LeDee layup just 16 second in, and never trailed in the game for the second time in three games this season. SDSU used a 10-0 run over 2:08 of the first half to turn a 15-12 lead into a 25-12 advantage with 10:36 to play before intermission and took a 47-39 lead into the break.

The Beach (1-2) which were led in scoring by Marcus Tsohonis, who finished with 17 points, cut the lead to three twice early in the second half. But the Aztecs put together a 12-2 run midway through the half to go up 78-63 and never looked back in the 12 point victory.

San Diego State returns to action on Friday, when it plays Saint Mary's College in its opening game at the Continental Tire Main Event in Las Vegas.

Long Beach State	FG	3FG	FT	R	F	TP	A	TO	S	B	MP
L. Traore	* 3-6	0-0	0-0	4	5	6	0	1	0	0	21
A. Traore	* 4-4	0-0	6-9	6	4	14	8	3	1	2	30
Tsohonis	* 7-17	3-7	0-0	5	4	17	0	3	1	0	33
Silva	* 0-1	0-0	2-3	1	1	2	2	1	2	0	20
Jones	* 3-6	2-5	2-3	1	5	10	0	2	2	2	16
Stroud	1-1	1-1	0-0	2	3	2	0	3	1	0	21
Thompson	3-7	0-3	0-0	0	1	6	0	3	3	0	24
George	5-10	0-0	5-5	3	1	15	0	1	1	0	29
Lewis	1-1	1-1	0-0	0	1	3	0	1	1	0	7
TEAM				2			0				
<b>Totals</b>	<b>27-54</b>	<b>7-17</b>	<b>15-20</b>	<b>24</b>	<b>25</b>	<b>76</b>	<b>10</b>	<b>18</b>	<b>12</b>	<b>4</b>	<b>200</b>

San Diego State	FG	3FG	FT	R	F	TP	A	TO	S	B	MP
Parrish	* 5-10	1-4	2-4	5	1	13	2	0	2	2	36
LeDee	* 8-12	1-1	10-10	11	3	27	2	4	3	0	34
Saunders	* 2-7	1-4	6-6	6	3	11	0	1	0	0	25
Butler	* 5-10	2-6	2-3	2	2	14	4	3	1	1	34
Waters	* 5-10	3-6	2-2	2	4	15	1	1	0	0	22
Trammell	1-3	1-2	1-4	2	2	4	6	3	2	0	24
Pal	1-1	0-0	0-0	2	3	2	3	1	0	0	10
Heide	1-4	0-1	0-1	2	1	2	2	1	3	0	11
Davis	0-1	0-0	0-0	0	0	0	0	1	0	0	4
TEAM				2			3				
<b>Totals</b>	<b>28-58</b>	<b>9-24</b>	<b>23-30</b>	<b>34</b>	<b>19</b>	<b>88</b>	<b>20</b>	<b>18</b>	<b>11</b>	<b>3</b>	<b>200</b>

**Halftime:** San Diego State 47, Long Beach State 35. **FG%:** Long Beach State 50.0, San Diego State 48.3. **3FG%:** Long Beach State 41.2, San Diego State 37.5. **FT%:** San Diego State 76.7, Long Beach State 75.0. **Officials:** Eric Curry, Robert Lehigh, De Selle Dean. **Technical:** None.



## GAME 4

### San Diego State 79 Saint Mary's 54

Nov. 17, 2023 | Las Vegas, Nev.  
T-Mobile Arena | Att.: 2,307

**LAS VEGAS** - Jaedon LeDee scored 25 points as San Diego State beat Saint Mary's 79-54 in the Main Event at T-Mobile Arena on Friday night.

LeDee added eight rebounds for the Aztecs (3-1). Reese Waters shot 7 for 9, including 3 for 4 from beyond the arc to add 19 points. Micah Parrish shot 2 for 7 (1 for 3 from 3-point range) and 6 of 7 from the free throw line to finish with 11 points.

Mitchell Saxen led the Gaels (2-2) in scoring, finishing with 16 points, eight rebounds and two blocks. Joshua Jefferson added 12 points and four assists. Aidan Mahaney also had eight points.

Saint Mary's	FG	3FG	FT	R	F	TP	A	TO	S	B	MP
Jefferson *	5-11	0-4	2-2	5	3	12	4	3	1	1	23
Saxen *	7-13	0-0	2-5	8	3	16	0	0	1	2	30
Marciluniois *	0-5	0-3	0-0	2	1	0	0	1	0	0	17
Mahaney *	3-12	2-5	0-1	1	3	8	1	0	0	0	37
Ducas *	2-7	2-5	1-2	4	2	7	1	0	0	0	26
Wessels	0-1	0-0	0-0	0	2	0	0	1	0	0	8
Forbes	0-1	0-0	0-2	3	1	0	0	1	0	0	10
Barrett	2-4	1-2	0-0	4	1	5	0	0	0	0	21
Howell	0-4	0-3	1-2	0	1	1	2	1	0	0	14
Ross	1-1	0-0	0-0	2	0	2	1	1	1	0	9
Bennett	0-1	0-1	0-0	0	0	0	1	0	0	0	3
Hawke	1-1	1-1	0-0	0	0	3	0	0	0	0	1
TEAM				4				2			
<b>Totals</b>	<b>21-61</b>	<b>6-24</b>	<b>6-14</b>	<b>33</b>	<b>17</b>	<b>54</b>	<b>10</b>	<b>10</b>	<b>3</b>	<b>3</b>	<b>200</b>

San Diego State	FG	3FG	FT	R	F	TP	A	TO	S	B	MP
Parrish *	2-7	1-3	6-7	5	1	11	4	1	1	1	31
LeDee *	10-17	1-2	4-5	8	2	25	2	1	2	0	36
Saunders *	2-3	0-1	0-0	5	3	4	0	2	0	4	24
Butler *	3-8	0-0	2-5	3	2	8	3	1	0	0	23
Waters *	7-9	3-4	2-2	4	1	4	4	0	0	0	32
Tammell	1-4	1-2	1-3	2	1	4	4	0	0	0	19
Heide	2-2	0-0	0-1	4	2	4	0	0	0	1	16
Pal	1-3	0-0	0-0	2	0	2	0	0	0	0	4
Byrd	1-3	0-2	0-0	2	2	4	0	1	1	1	11
Alger	0-0	0-0	0-0	0	0	0	0	1	0	0	1
Lowin	0-0	0-0	0-0	0	0	0	0	0	0	0	1
Davis	0-0	0-0	0-0	0	0	0	0	0	0	0	1
TEAM				5				2			
<b>Totals</b>	<b>29-56</b>	<b>6-14</b>	<b>15-23</b>	<b>40</b>	<b>14</b>	<b>79</b>	<b>19</b>	<b>9</b>	<b>5</b>	<b>7</b>	<b>200</b>

**Halftime:** San Diego State 34, Saint Mary's 33. **FG%:** San Diego State 51.8, Saint Mary's 34.4. **3FG%:** San Diego State 42.9, Saint Mary's 25.0. **FT%:** San Diego State 65.2, Saint Mary's 42.9. **Officials:** Tony Padilla, Roy Natili, Michael Irving. **Technical:** Heide, San Diego State; Waters, San Diego State.



## GAME 5

### San Diego State 100 Washington 97 (OT)

Nov. 19, 2023 | Las Vegas, Nev.  
T-Mobile Arena | Att.: 2,064

**LAS VEGAS** - Jaedon LeDee scored a career-high 34 points - 10 after regulation - and grabbed 17 rebounds to help San Diego State beat Washington 100-97 in overtime Sunday night and win the Continental Tire Main Event championship.

Elijah Saunders made 3 of 3 from 3-point range and scored 16 points for San Diego State (4-1). Micah Parrish added 15 points and Reese Waters 13.

Keion Brooks Jr. scored eight of his 22 points in overtime, Sahvir Wheeler finished with 19 points and six assists, and Moses Wood added 18 points for Washington (3-2). Paul Mulcahy had 11 points and tied his career-high with 13 of the Huskies' 27 assists - their most since recording 30 against California on February 10, 2011.

LeDee made two free throws with 1:17 to play and hit layup with 36 seconds left gave the Aztecs the lead for good at 98-97. Waters made two free throws to cap the scoring with 9 seconds left and Moses Wood missed a potential tying 3-point shot as time expired.

Wheeler made a layup with 50 seconds left in regulation, Mulcahy also made a layup and Wheeler followed with a third that trimmed Washington's deficit to 85-84 with 7 seconds left. After a tie-up on the inbound, Washington gained possession, threw the ball in to Mulcahy, who drove into the lane and drew a foul on a fadeaway with 1.0 seconds left. The grad transfer from Rutgers missed the first of two free throws but made the second to force overtime.

San Diego State plays California at the SoCal Showcase on Saturday and Washington is off until the Huskies play host to UC San Diego on Nov. 28.

Washington	FG	3FG	FT	R	F	TP	A	TO	S	B	MP
Brooks Jr. *	9-15	1-4	3-3	6	2	22	3	4	0	0	41
Wood *	7-15	4-11	0-0	4	4	18	1	2	0	0	36
Keppang *	4-6	0-0	2-2	8	5	10	0	1	0	0	23
Wheeler *	8-13	2-5	1-1	2	3	19	6	4	4	0	42
Mulcahy *	3-9	0-0	5-8	4	3	11	13	1	3	1	39
Johnson	3-8	0-3	3-3	1	2	9	4	0	0	1	19
Meah	2-2	0-0	4-4	4	5	8	0	1	0	0	14
Holland	0-0	0-0	0-0	0	1	0	0	0	0	0	4
Breidenbach	0-0	0-0	0-0	2	2	0	0	0	0	0	7
TEAM				4				0			
<b>Totals</b>	<b>36-68</b>	<b>7-23</b>	<b>18-21</b>	<b>35</b>	<b>27</b>	<b>97</b>	<b>27</b>	<b>13</b>	<b>7</b>	<b>2</b>	<b>225</b>

San Diego State	FG	3FG	FT	R	F	TP	A	TO	S	B	MP
Parrish *	4-7	2-4	5-5	1	3	15	3	2	2	0	37
LeDee *	10-20	0-1	14-18	17	3	34	3	2	1	1	41
Saunders *	4-8	3-3	5-6	8	2	16	1	1	1	1	35
Butler *	3-7	1-3	0-3	3	3	7	4	1	5	1	32
Waters *	3-11	1-5	6-6	0	3	13	2	0	0	1	37
Pal	2-5	0-0	1-2	1	1	5	1	0	0	0	8
Tammell	1-5	1-4	0-0	3	1	3	4	1	0	0	20
Byrd	2-3	1-2	0-1	2	2	5	1	0	1	0	9
Heide	1-3	0-0	0-0	2	1	2	0	0	0	0	6
TEAM				5				1			
<b>Totals</b>	<b>30-69</b>	<b>9-22</b>	<b>31-41</b>	<b>42</b>	<b>19</b>	<b>100</b>	<b>19</b>	<b>8</b>	<b>10</b>	<b>4</b>	<b>225</b>

**Halftime:** San Diego State 43, Washington 40. **FG%:** Washington 52.9, San Diego State 43.5. **3FG%:** San Diego State 40.9, Washington 30.4. **FT%:** Washington 85.7, San Diego State 75.6. **Officials:** Tony Padilla, Roy Natili, Michael Irving. **Technical:** None.



## GAME 6

### San Diego State 76 California 67 (OT)

Nov. 25, 2023 | San Juan Capistrano, Calif.  
The Pavilion | Att.: 2,293

**SAN JUAN CAPISTRANO, Calif.** - Jaedon Ledee knocked down a pair of jumpers and Reese Waters was 4-for-4 from the line in overtime and San Diego State hit 9-of-10 free-throw attempts in overtime as the Aztecs beat California 76-67 in the SoCal Showcase Saturday in San Juan Capistrano.

San Diego State is now 8-6 all-time against the Golden Bears and 3-0 in games played on a neutral court this season. The Aztecs (5-1) entered the game after winning the 2023 Continental Main Event tournament while Cal (2-5) lost both of its games at the SoCal Classic tournament.

Ledee hit two free throws with 6:15 left to take a 63-54 lead but did not score again in regulation. Rodney Brown Jr. hit back-to-back 3-pointers and Fardaws Aimaq hit 3 of 4 from the line to tie the game with 1:42 left and force overtime.

Waters hit 6 of 11 from the field, including 2 of 3 from long range, and was 10-for-10 from the line to lead the Aztecs with 24 points. Ledee added 19 points, going 7 of 10 from the line. The Aztecs collectively were 31 of 37 from the line (83.8%).

Jaylon Tyson hit 9 of 21 from the field, including 2 of 10 from distance, to lead the Golden Bears with 23 points before fouling out of the game. Aimaq had a double-double, scoring 14 points and grabbing 18 rebounds.

San Diego State plays host to Point Loma Nazarene Monday. Cal will look to snap a four-game losing streak when it plays host to Santa Clara December 2.

California	FG	3FG	FT	R	F	TP	A	TO	S	B	MP
Bowser *	0-2	0-2	0-0	6	1	0	0	0	0	0	17
Newell *	4-12	2-7	1-2	8	3	11	0	4	1	0	34
Aimaq *	4-11	1-1	5-9	18	3	14	1	1	0	1	39
Cone *	2-14	1-9	3-3	6	2	8	5	2	1	0	42
Tyson *	9-21	2-10	3-4	5	5	23	1	4	0	0	41
Brown Jr.	3-4	3-3	0-0	3	2	9	0	1	1	0	25
Larson	1-4	0-2	0-0	3	4	2	0	0	0	0	11
Pavlovic	0-0	0-0	0-0	0	1	0	0	0	0	0	1
Okafor	0-0	0-0	0-0	0	2	0	0	0	0	0	6
Robinson	0-4	0-4	0-0	2	2	0	0	0	0	0	9
TEAM				1				2			
<b>Totals</b>	<b>23-72</b>	<b>9-38</b>	<b>12-18</b>	<b>52</b>	<b>26</b>	<b>67</b>	<b>7</b>	<b>14</b>	<b>3</b>	<b>1</b>	<b>225</b>

San Diego State	FG	3FG	FT	R	F	TP	A	TO	S	B	MP
Parrish *	3-9	1-1	1-3	3	3	8	1	0	2	0	34
LeDee *	6-13	0-2	7-10	7	3	19	2	0	1	1	42
Saunders *	2-6	1-3	2-2	5	4	7	2	0	0	0	30
Butler *	0-5	0-1	1-2	4	3	1	1	0	1	0	18
Waters *	6-11	2-3	10-10	7	0	24	0	1	2	0	40
Tammell	2-7	1-5	4-4	3	0	9	1	1	2	0	31
Byrd	0-4	0-4	4-4	3	1	4	0	1	0	0	13
Pal	0-1	0-0	2-2	3	1	2	0	2	0	0	11
Heide	1-1	0-0	0-0	0	0	2	0	0	0	0	6
TEAM				3				0			
<b>Totals</b>	<b>20-57</b>	<b>5-19</b>	<b>31-37</b>	<b>38</b>	<b>15</b>	<b>76</b>	<b>7</b>	<b>5</b>	<b>8</b>	<b>1</b>	<b>225</b>

**Halftime:** San Diego State 39, California 34. **FG%:** San Diego State 35.1, California 31.9. **3FG%:** San Diego State 26.3, California 23.7. **FT%:** San Diego State 83.8, California 66.7. **Officials:** Michael Littlewood, Deron White, Larry Spaulding. **Technical:** California Coach 2nd 9:24.



## GAME 7

### San Diego State 71 Point Loma Nazarene 51

Nov. 27, 2023 | San Diego, Calif.  
Viejas Arena | Att.: 12,240

**SAN DIEGO** - Three Aztecs scored in double figures led by senior forward Jaedon LeDee's 15 points, 13 rebound double double, his fourth in seven games this season, as San Diego State beat Point Loma Nazarene 71-51 on Monday evening at Steve Fisher Court at Viejas Arena.

"That was a good game for us" Aztec head men's basketball coach Brian Dutcher said. "Point Loma is a ranked Division II program. They played us without their best player tonight. They stretch the floor, they shoot threes, and they provide a whole different challenge than we have faced this year. We've played teams where we're not even guarding certain players because they can't shoot, and we're trying to over-help, and this is a game where you really can't help off anybody because they shoot the ball so well. They do a good job spreading the floor, they run a good offense, and they have a good team. We played a pretty good first half, even though we got down, we had 15 baskets, and 13 of them assisted. We shot 51% from the field, made a lot of threes, and we played good offensive basketball."

Junior wing Reese Waters shot 4-of-9 from the floor, including 3-of-6 from 3-point range, and was 3-of-3 from the free throw line for 14 points and added four rebounds, two assists and a steal. Lamont Butler, a senior guard, had 10 points shooting 4-of-9 from the field with three rebounds, three assists and a steal. Senior guard Darrion Trammell finished with game-highs of five assists and three steals while totaling eight points.

Point Loma Nazarene hit two early 3-pointers to forge a 6-2 lead, but the Aztecs (6-1) responded with a 14-0 run over the next 3:38 of game time to turn that four-point deficit into a 16-6 advantage and never looked back. SDSU led by 15 at the half on its way to a 20-point victory.

San Diego State shot 45.6 percent for the game (26-of-57) while limiting the Sea Lions (4-3) to just 29.3 percent (17-of-58). It is SDSU's 15th straight win when holding its opponent to under 35 percent and the team improved to 50-2 in Brian Dutcher era when holding its opponent to less than 35 percent.

Luke Smith led the way for the Sea Lions with 19 points. Zack Paulsen added 13 points, six rebounds and two steals.

Pt Loma Nazarene	FG	3FG	FT	R	F	TP	A	TO	S	B	MP
Smith	* 6-11	5-7	2-2	4	2	19	0	1	0	0	34
Brown	* 2-6	0-1	0-1	4	4	4	3	2	1	1	24
T. Paulsen	* 2-8	1-5	0-0	1	2	5	1	1	0	2	30
Barnes	* 0-12	0-8	2-2	1	1	2	4	3	0	0	29
Z. Paulsen	* 5-11	3-8	0-0	6	4	13	1	2	2	0	36
Davis	0-0	0-0	0-0	2	0	0	0	0	0	0	7
Matingou	0-7	0-3	2-2	2	3	2	2	3	1	0	19
Dhol	2-2	0-0	2-2	4	0	6	0	0	2	0	15
Carlson	0-1	0-1	0-0	0	0	0	0	0	0	0	3
Watkins	0-0	0-0	0-0	0	0	0	0	0	0	0	3
TEAM				7							0
<b>Totals</b>	<b>17-58</b>	<b>9-33</b>	<b>8-9</b>	<b>31</b>	<b>17</b>	<b>51</b>	<b>11</b>	<b>12</b>	<b>6</b>	<b>3</b>	<b>200</b>

San Diego State	FG	3FG	FT	R	F	TP	A	TO	S	B	MP
Parrish	* 2-6	1-3	0-0	5	3	5	4	1	0	0	25
LeDee	* 5-8	1-2	4-5	13	2	15	0	4	1	1	29
Saunders	* 2-6	0-2	0-0	4	0	4	2	0	0	0	22
Butler	* 4-9	1-4	1-3	3	1	10	3	2	1	0	28
Waters	* 4-9	3-6	3-3	4	2	14	2	3	1	0	23
Pal	3-4	0-0	0-0	3	1	6	1	1	0	0	14
Trammell	3-8	1-3	1-1	3	0	8	5	1	3	0	25
Byrd	1-3	1-3	0-0	1	1	3	0	0	0	0	7
Heide	2-2	0-0	0-0	1	2	4	0	1	0	2	9
Davis	0-2	0-2	2-2	0	2	2	0	1	2	0	7
Johnson Jr.	0-0	0-0	0-2	1	0	0	0	0	0	0	5
Alger	0-0	0-0	0-0	0	0	0	0	0	0	0	2
Lavin	0-0	0-0	0-0	0	0	0	0	0	0	0	2
Lopez	0-0	0-0	0-0	0	0	0	0	0	0	0	2
TEAM				7							0
<b>Totals</b>	<b>26-57</b>	<b>8-25</b>	<b>11-16</b>	<b>45</b>	<b>15</b>	<b>71</b>	<b>17</b>	<b>14</b>	<b>8</b>	<b>3</b>	<b>200</b>

**Halftime:** San Diego State 41, Point Loma Nazarene 26. **FG%:** San Diego State 45.6, Point Loma Nazarene 29.3. **3FG%:** San Diego State 32.0, Point Loma Nazarene 27.3. **FT%:** Point Loma Nazarene 88.9, San Diego State 68.8. **Officials:** Bill Vinovich, Tommy Nunez, Frank Harvey III. **Technical:** None.



## GAME 8

### San Diego State 63 UC San Diego 62

Dec. 1, 2023 | La Jolla, Calif.  
LionTree Arena | Att.: 4,000

**LA JOLLA, Calif.** - Four Aztecs reached double figures highlighted by double-doubles from Micah Parrish and Jaedon LeDee as San Diego State beat UC San Diego at the buzzer 63-62 on Friday night in LionTree Arena in La Jolla, California.

LeDee had a layup with 38 seconds left to play to pull the Aztecs (7-1) within 62-61. Bryce Pope missed a 3-pointer with 10 seconds to go and LeDee grabbed the rebound. Lamont Butler misfired from beyond the arc at the other end with two seconds remaining, but LeDee was there to grab the miss and score the winning basket.

Parrish topped San Diego State with 15 points and 10 rebounds. LeDee and Elijah Saunders scored 13 apiece with LeDee adding 10 boards. Butler scored 10 with five assists.

Francis Nwaokorie, Hayden Gray and Pope all finished with 15 points for the Tritons (4-4). Gray added five assists.

Prior to LeDee's game winner, San Diego State only led for 28 seconds at the beginning of the second half. With 7:36 remaining in the game, the Aztecs trailed 57-43 following a 10-0 Triton run. The Aztecs did not lose faith, going on a 13-0 run to bring the score to 57-56 with just over two minutes to go.

"We've got to weather the storm." Parrish said on the team's attitude when they trailed by 14. "We knew they were going to come in here and play hard. They had a great environment tonight. They have a great team. We knew we had to come in and step it up. We knew that we had to get stops and rely on defense getting stops and getting stops. We got three stops in a row at the end of the game. We knew we were going to go down and score. We just needed to get stops."

The Scarlet and Black outshot UC San Diego 41.3 percent (26-of-63) to 39.7 percent (23-of-58) from the field and 38.1 percent (8-of-21) to 34.5 percent (10-of-29) from beyond the arc. The biggest Aztec advantage came in rebounds, where SDSU led by a 43-28 margin overall and 14-5 on the offensive glass.

San Diego State faces a tough road test in its next matchup, when it travels to Phoenix to face the Grand Canyon Antelopes at 7 p.m. MT on Tuesday night. The game will be broadcast by ESPNU on television and San Diego Sports 760 on radio.

San Diego State	FG	3FG	FT	R	F	TP	A	TO	S	B	MP
Parrish	* 6-12	2-5	1-1	10	2	15	1	2	2	0	36
LeDee	* 6-12	1-1	0-0	10	2	13	2	1	0	2	30
Saunders	* 5-6	3-4	0-0	5	1	13	1	2	0	0	31
Butler	* 4-11	2-4	0-0	2	3	10	5	2	0	0	33
Trammell	* 1-11	0-4	2-3	3	1	4	5	0	0	0	33
Waters	2-7	0-2	0-0	4	1	4	0	1	0	1	17
Heide	2-3	0-1	0-0	1	0	4	1	0	0	0	13
Pal	0-1	0-0	0-0	2	1	0	0	1	0	1	8
TEAM				6				1			0
<b>Totals</b>	<b>26-63</b>	<b>8-21</b>	<b>3-4</b>	<b>43</b>	<b>11</b>	<b>63</b>	<b>15</b>	<b>10</b>	<b>2</b>	<b>4</b>	<b>200</b>

UC San Diego	FG	3FG	FT	R	F	TP	A	TO	S	B	MP
Tait-Jones	* 3-10	0-1	1-1	6	1	7	4	0	2	0	28
Brooks	* 0-0	0-0	0-0	2	2	0	1	0	0	0	11
Nwaokorie	* 4-14	4-10	3-4	4	2	15	0	2	0	0	38
Pope	* 7-15	1-6	0-0	3	2	15	0	0	1	0	40
Gray	* 6-11	3-6	0-0	5	1	15	5	2	1	38	
DeGraaf	1-3	1-3	0-0	0	1	3	2	2	0	1	20
McCormick	1-3	1-2	0-0	0	1	3	0	0	0	0	9
Tshimanga	1-1	0-0	2-2	4	0	4	0	0	0	2	10
Pearson, Jr.	0-1	0-1	0-0	1	0	0	0	0	0	0	6
TEAM				3							0
<b>Totals</b>	<b>23-58</b>	<b>10-29</b>	<b>6-7</b>	<b>28</b>	<b>10</b>	<b>62</b>	<b>12</b>	<b>4</b>	<b>5</b>	<b>4</b>	<b>200</b>

**Halftime:** UC San Diego 31, San Diego State 30. **FG%:** San Diego State 41.3, UC San Diego 39.7. **3FG%:** San Diego State 38.1, UC San Diego 34.5. **FT%:** UC San Diego 85.7, San Diego State 75.0. **Officials:** Randy McCall, Mike Reed, Michael Kashirsky. **Technical:** None.



## GAME 9

### Grand Canyon 79 No. 25 San Diego State 73

Dec. 5, 2023 | Phoenix, Ariz.  
GCU Arena | Att.: 7,282

**PHOENIX** - Jadeon LeDee recorded his sixth double double in nine games, 24 points and 10 rebounds and Micah Parrish passed the 1,000-point milestone for his career, but No. 25 San Diego State fell to Grand Canyon at GCU Arena 79-73 on Tuesday night.

"We didn't make enough plays to win a game like this," Aztecs coach Brian Dutcher said. "We played well in the second half. We shot 48% and scored one more basket than them. They beat us at the foul line. We both made eight threes. Rebounding was a little difference, but we had 13 offensive and they had 10. The difference was that they scored on theirs and we didn't score on ours."

Joining LeDee in double figure scoring were Reese Waters and Darrion Trammell, each with 11 points, and the aforementioned Parrish who finished the game the 10 points.

The game started as a defensive struggle and turned into an offensive outburst to start the second half.

The Antelopes (7-1) got hot and didn't stop until late, using a 17-4 run to take a 13-point lead with 4 1/2 minutes left. Grand Canyon kept the Aztecs at bay from there despite not hitting a field goal over the final 4:27 to win its first game in 10 tries against ranked opponents.

Tyon Grant-Foster added 18 points for the Antelopes, off to their best start since joining Division I in 2013-14.

The Aztecs made shots early in the second half but faded during a key stretch, going more than four minutes without a field goal while the Antelopes revved up the crowd even more.

San Diego State has been one of the nation's best defensive teams, a hard-nosed identity that took the Aztecs to last season's national championship.

Grand Canyon collapsed in the lane to force difficult shots and the Aztecs missed several open 3s. San Diego State missed 13 of its first 16 shots and went scoreless over the final 2:54 of the first half.

McGlothian scored the final four points of a closing 9-0 run that put Grand Canyon up 35-28.

The teams switched gears to start the second half, trading baskets and leads until GCU went on an 17-4 run to go up 69-56.

San Diego State	FG	3FG	FT	R	F	TP	A	TO	S	B	MP
Parrish	* 3-10	3-7	1-4	3	4	10	1	0	4	0	31
LeDee	* 9-16	2-3	4-6	10	2	24	0	2	1	0	35
Saunders	* 2-7	1-3	0-0	2	3	5	0	0	0	0	23
Butler	* 3-6	0-2	0-4	1	5	6	6	1	1	0	27
Waters	* 2-9	1-4	6-6	4	2	11	1	0	1	0	34
Johnson Jr.	0-1	0-0	0-0	2	0	0	0	0	0	0	3
Trammell	3-7	1-4	4-4	1	1	11	1	2	1	0	20
Pal	1-1	0-0	0-0	2	3	2	1	0	0	1	11
Byrd	1-4	0-2	0-0	3	2	2	0	1	2	0	9
Heide	1-1	0-0	0-0	1	0	2	0	0	0	0	7
TEAM				3							0
<b>Totals</b>	<b>25-62</b>	<b>8-25</b>	<b>15-24</b>	<b>32</b>	<b>22</b>	<b>73</b>	<b>10</b>	<b>6</b>	<b>10</b>	<b>1</b>	<b>200</b>

Grand Canyon	FG	3FG	FT	R	F	TP	A	TO	S	B	MP
Brennan	* 2-2	0-0	1-2	3	3	5	2	0	0	1	27
McGlothian	* 4-7	1-3	6-6	13	3	15	2	3	1	1	37
Harrison	* 6-11	2-6	9-10	8	3	23	1	3	1	0	34
Grant-Foster	* 5-15	2-8	6-9	5	1	18	5	3	2	2	36
Moore	* 6-12	3-7	0-0	5	4	15	3	1	1	1	30
Curry	1-2	0-0	0-2	3	2	2	0	1	1	0	13
Baker	0-0	0-0	0-0	1	1	0	0	1	0	0	9
Shaw	0-1	0-1	1-2	1	3	1	0	0	0	0	12
Wur	0-0	0-0	0-0	0	1	0	0	0	0	0	3
TEAM				1							0
<b>Totals</b>	<b>24-50</b>	<b>8-25</b>	<b>23-31</b>	<b>40</b>	<b>21</b>	<b>79</b>	<b>13</b>	<b>13</b>	<b>6</b>	<b>5</b>	<b>200</b>

**Halftime:** Grand Canyon 35, San Diego State 28. **FG%:** Grand Canyon 48.0, San Diego State 40.3. **3FG%:** San Diego State 32.0, Grand Canyon 32.0. **FT%:** Grand Canyon 74.2, San Diego State 62.5. **Officials:** Michael Irving, Brooks Wells, Mike Littlewood. **Technical:** None.



## SEASON STATISTICS

Record: 7-2 (Home: 3-0, Away: 1-2, Neutral: 3-0)

No.	Player	GP	GS	Min	Avg	TOTAL			3-PTS			FT			REBOUNDS				PF	FO	A	TO	Blk	Stl	Pts	Avg	
						FG	FGA	Pct	3FG	FGA	Pct	FT	FTA	Pct	Off	Def	Tot	Avg									
13	LEDEE, Jaedon	9	9	311	34.6	71	126	.563	7	18	.389	56	74	.757	38	55	93	10.3	19	0	13	19	7	11	205	22.8	
14	WATERS, Reese	9	8	275	30.6	39	90	.433	16	38	.421	36	36	1.000	1	31	32	3.6	16	0	13	10	4	9	130	14.4	
03	PARRISH, Micah	9	9	278	30.9	33	73	.452	17	36	.472	16	27	.593	7	37	44	4.9	26	1	20	11	3	18	99	11.0	
25	SAUNDERS, Elijah	9	9	233	25.9	26	58	.448	10	26	.385	13	14	.929	15	29	44	4.9	23	0	9	9	5	7	75	8.3	
05	BUTLER, Lamont	9	9	257	28.6	28	76	.368	8	27	.296	9	24	.375	5	17	22	2.4	24	1	36	13	3	10	73	8.1	
12	TRAMMELL, Darrion	8	1	192	24.0	15	51	.294	7	26	.269	13	19	.684	2	16	18	2.3	6	0	26	9	0	9	50	6.3	
21	BYRD, Miles	6	0	69	11.5	5	20	.250	2	16	.125	5	7	.714	2	12	14	2.3	10	0	7	5	2	5	17	2.8	
04	PAL, Jay	9	0	91	10.1	10	22	.455	0	3	.000	4	6	.667	7	11	18	2.0	13	0	8	5	4	1	24	2.7	
40	HEIDE, Miles	9	0	86	9.6	11	17	.647	0	2	.000	1	4	.250	10	7	17	1.9	9	0	3	5	3	4	23	2.6	
10	DAVIS, BJ	5	0	30	6.0	0	7	.000	0	6	.000	2	2	1.000	0	0	0	0.0	5	0	0	3	0	2	2	0.4	
32	LOPEZ, Desai	1	0	2	2.0	0	0	.000	0	0	.000	0	0	.000	0	0	0	0.0	0	0	0	0	0	0	0	0.0	
02	ALGER, Cade	2	0	4	2.0	0	0	.000	0	0	.000	0	0	.000	0	0	0	0.0	1	0	0	1	0	0	0	0.0	
08	LAWIN, Cam	3	0	5	1.7	0	1	.000	0	1	.000	0	0	.000	0	0	0	0.0	0	0	1	0	0	0	0	0.0	
24	SCHWARZ, Ryan	1	0	2	2.0	0	0	.000	0	0	.000	0	0	.000	0	0	0	0.0	0	0	0	0	0	0	0	0.0	
11	JOHNSON, Demarshay	3	0	15	5.0	0	1	.000	0	0	.000	0	3	.000	2	3	5	1.7	2	0	0	0	0	1	0	0.0	
TEAM															17	24	41	4.6	0			7			0		
SAN DIEGO STATE		9					238	542	.439	67	199	.337	155	216	.718	106	242	348	38.7	154	2	136	97	31	77	698	77.6
OPPONENTS		9					217	543	.400	71	240	.296	112	154	.727	97	230	327	36.3	183	6	112	116	26	55	617	68.6

## SCORE BY PERIODS:

	1st	2nd	OT	Total
SAN DIEGO STATE	327	343	28	-698
OPPONENTS	306	295	16	-617

## HOME/AWAY STATISTICS

## Home: 3-0

No.	Player	GP	GS	Min	Avg	TOTAL			3-PTS			REBOUNDS			PF	FO	A	TO	Blk	Stl	Pts	Avg				
						FG	FGA	Pct	3FG	FGA	Pct	FT	FTA	Pct									Off	Def	Tot	Avg
13	LEDEE, Jaedon	3	3	96	32.0	21	32	.656	3	6	.500	24	30	.800	12	22	34	11.3	6	0	3	10	2	5	69	23.0
14	WATERS, Reese	3	3	79	26.3	14	32	.438	8	17	.471	8	8	1.000	1	8	9	3.0	6	0	6	5	0	3	44	14.7
03	PARRISH, Micah	3	3	82	27.3	13	24	.542	7	13	.538	2	6	.333	1	15	16	5.3	8	0	9	2	2	6	35	11.7
05	BUTLER, Lamont	3	3	91	30.3	12	28	.429	3	13	.231	5	8	.625	1	8	9	3.0	7	0	14	7	2	3	32	10.7
25	SAUNDERS, Elijah	3	3	66	22.0	8	21	.381	2	10	.200	6	6	1.000	5	10	15	5.0	6	0	3	3	0	2	24	8.0
12	TRAMMELL, Darrion	2	0	48	24.0	4	11	.364	2	5	.400	2	5	.400	2	3	5	2.5	2	0	11	4	0	5	12	6.0
04	PAL, Jay	3	0	35	11.7	5	8	.625	0	2	.000	1	1	1.000	0	6	6	2.0	5	0	5	2	2	0	11	3.7
40	HEIDE, Miles	3	0	30	10.0	4	7	.571	0	1	.000	1	3	.333	5	3	8	2.7	4	0	2	4	2	3	9	3.0
21	BYRD, Miles	2	0	26	13.0	1	6	.167	1	6	.167	1	2	.500	0	4	4	2.0	3	0	2	3	1	1	4	2.0
10	DAVIS, BJ	3	0	25	8.3	0	7	.000	0	6	.000	2	2	1.000	0	0	0	0.0	5	0	0	3	0	2	2	0.7
11	JOHNSON, Demarshay	2	0	12	6.0	0	0	.000	0	0	.000	0	3	.000	1	2	3	1.5	2	0	0	0	0	1	0	0.0
32	LOPEZ, Desai	1	0	2	2.0	0	0	.000	0	0	.000	0	0	.000	0	0	0	0.0	0	0	0	0	0	0	0	0.0
08	LAWIN, Cam	2	0	4	2.0	0	1	.000	0	1	.000	0	0	.000	0	0	0	0.0	0	0	1	0	0	0	0	0.0
02	ALGER, Cade	1	0	2	2.0	0	0	.000	0	0	.000	0	0	.000	0	0	0	0.0	1	0	0	0	0	0	0	0.0
24	SCHWARZ, Ryan	1	0	2	2.0	0	0	.000	0	0	.000	0	0	.000	0	0	0	0.0	0	0	0	0	0	0	0	0.0
TEAM															7	5	12	4.0	0			3				0
SAN DIEGO STATE		3				82	177	.463	26	80	.325	52	74	.703	35	86	121	40.3	55	0	56	46	11	31	242	80.7
OPPONENTS		3				64	173	.370	21	74	.284	35	47	.745	25	72	97	32.3	64	2	30	48	9	25	184	61.3

SCORE BY PERIODS:	1st	2nd	Total
SAN DIEGO STATE	125	117	-242
OPPONENTS	100	84	-184

## Away/Neutral: 4-2 (Away: 1-2, Neutral: 3-0)

No.	Player	GP	GS	Min	Avg	TOTAL			3-PTS			REBOUNDS			PF	FO	A	TO	Blk	Stl	Pts	Avg				
						FG	FGA	Pct	3FG	FGA	Pct	FT	FTA	Pct									Off	Def	Tot	Avg
13	LEDEE, Jaedon	6	6	215	35.8	50	94	.532	4	12	.333	32	44	.727	26	33	59	9.8	13	0	10	9	5	6	136	22.7
14	WATERS, Reese	6	5	196	32.7	25	58	.431	8	21	.381	28	28	1.000	0	23	23	3.8	10	0	7	5	4	6	86	14.3
03	PARRISH, Micah	6	6	196	32.7	20	49	.408	10	23	.435	14	21	.667	6	22	28	4.7	18	1	11	9	1	12	64	10.7
25	SAUNDERS, Elijah	6	6	167	27.8	18	37	.486	8	16	.500	7	8	.875	10	19	29	4.8	17	0	6	6	5	5	51	8.5
05	BUTLER, Lamont	6	6	166	27.7	16	48	.333	5	14	.357	4	16	.250	4	9	13	2.2	17	1	22	6	1	7	41	6.8
12	TRAMMELL, Darrion	6	1	144	24.0	11	40	.275	5	21	.238	11	14	.786	0	13	13	2.2	4	0	15	5	0	4	38	6.3
21	BYRD, Miles	4	0	43	10.8	4	14	.286	1	10	.100	4	5	.800	2	8	10	2.5	7	0	5	2	1	4	13	3.3
40	HEIDE, Miles	6	0	56	9.3	7	10	.700	0	1	.000	0	1	.000	5	4	9	1.5	5	0	1	1	1	1	14	2.3
04	PAL, Jay	6	0	56	9.3	5	14	.357	0	1	.000	3	5	.600	7	5	12	2.0	8	0	3	3	2	1	13	2.2
08	LAWIN, Cam	1	0	1	1.0	0	0	.000	0	0	.000	0	0	.000	0	0	0	0.0	0	0	0	0	0	0	0	0.0
02	ALGER, Cade	1	0	2	2.0	0	0	.000	0	0	.000	0	0	.000	0	0	0	0.0	0	0	0	1	0	0	0	0.0
10	DAVIS, BJ	2	0	5	2.5	0	0	.000	0	0	.000	0	0	.000	0	0	0	0.0	0	0	0	0	0	0	0	0.0
11	JOHNSON, Demarshay	1	0	3	3.0	0	1	.000	0	0	.000	0	0	.000	1	1	2	2.0	0	0	0	0	0	0	0	0.0
TEAM															10	19	29	4.8	0			4				0
SAN DIEGO STATE		6				156	365	.427	41	119	.345	103	142	.725	71	156	227	37.8	99	2	80	51	20	46	456	76.0
OPPONENTS		6				153	370	.414	50	166	.301	77	107	.720	72	158	230	38.3	119	4	82	68	17	30	433	72.2

SCORE BY PERIODS:	1st	2nd	OT	Total
SAN DIEGO STATE	202	226	28	-456
OPPONENTS	206	211	16	-433

## WIN/LOSS STATISTICS

Wins: 7

No.	Player	GP	GS	Min	Avg	TOTAL			3-PTS			REBOUNDS			PF	FO	A	TO	Blk	Stl	Pts	Avg								
						FG	FGA	Pct	3FG	FGA	Pct	FT	FTA	Pct									Off	Def	Tot	Avg				
13	LEDEE, Jaedon	7	7	244	34.9	53	94	.564	5	12	.417	49	63	.778	29	47	76	10.9	16	0	12	14	6	9	160	22.9				
14	WATERS, Reese	7	6	206	29.4	32	70	.457	14	31	.452	26	26	1.000	1	23	24	3.4	11	0	10	8	2	6	104	14.9				
03	PARRISH, Micah	7	7	220	31.4	28	59	.475	13	26	.500	15	22	.682	6	29	35	5.0	17	0	18	7	3	13	84	12.0				
25	SAUNDERS, Elijah	7	7	186	26.6	21	44	.477	9	21	.429	13	14	.929	13	25	38	5.4	16	0	7	8	5	3	64	9.1				
05	BUTLER, Lamont	7	7	196	28.0	22	59	.373	6	21	.286	8	18	.444	5	16	21	3.0	18	0	27	11	3	9	58	8.3				
12	TRAMMELL, Darrion	6	1	150	25.0	9	38	.237	5	20	.250	9	15	.600	2	14	16	2.7	5	0	25	6	0	7	32	5.3				
40	HEIDE, Miles	7	0	71	10.1	10	16	.625	0	2	.000	1	4	.250	9	6	15	2.1	7	0	3	4	3	3	21	3.0				
21	BYRD, Miles	5	0	60	12.0	4	16	.250	2	14	.143	5	7	.714	1	10	11	2.2	8	0	7	4	2	3	15	3.0				
04	PAL, Jay	7	0	66	9.4	8	18	.444	0	2	.000	4	5	.800	6	8	14	2.0	8	0	6	5	3	0	20	2.9				
10	DAVIS, BJ	4	0	26	6.5	0	7	.000	0	6	.000	2	2	1.000	0	0	0	0.0	5	0	0	3	0	2	2	0.5				
08	LAWIN, Cam	3	0	5	1.7	0	1	.000	0	1	.000	0	0	.000	0	0	0	0.0	0	0	1	0	0	0	0	0.0				
32	LOPEZ, Desai	1	0	2	2.0	0	0	.000	0	0	.000	0	0	.000	0	0	0	0.0	0	0	0	0	0	0	0	0.0				
02	ALGER, Cade	2	0	4	2.0	0	0	.000	0	0	.000	0	0	.000	0	0	0	0.0	1	0	0	1	0	0	0	0.0				
24	SCHWARZ, Ryan	1	0	2	2.0	0	0	.000	0	0	.000	0	0	.000	0	0	0	0.0	0	0	0	0	0	0	0	0.0				
11	JOHNSON, Demarshay	2	0	12	6.0	0	0	.000	0	0	.000	0	3	.000	1	2	3	1.5	2	0	0	0	0	1	0	0.0				
TEAM														13	18	31	4.4	0											7	0
SAN DIEGO STATE		7				187	422	.443	54	156	.346	132	179	.737	86	198	284	40.6	114	0	116	78	27	56	560	80.0				
OPPONENTS		7				167	432	.387	53	188	.282	77	107	.720	75	170	245	35.0	143	5	86	89	19	43	464	66.3				

SCORE BY PERIODS:	1st	2nd	OT	Total
SAN DIEGO STATE	271	261	28	-560
OPPONENTS	238	210	16	-464

Losses: 2

No.	Player	GP	GS	Min	Avg	TOTAL			3-PTS			REBOUNDS			PF	FO	A	TO	Blk	Stl	Pts	Avg								
						FG	FGA	Pct	3FG	FGA	Pct	FT	FTA	Pct									Off	Def	Tot	Avg				
13	LEDEE, Jaedon	2	2	67	33.5	18	32	.563	2	6	.333	7	11	.636	9	8	17	8.5	3	0	1	5	1	2	45	22.5				
14	WATERS, Reese	2	2	69	34.5	7	20	.350	2	7	.286	10	10	1.000	0	8	8	4.0	5	0	3	2	2	3	26	13.0				
12	TRAMMELL, Darrion	2	0	42	21.0	6	13	.462	2	6	.333	4	4	1.000	0	2	2	1.0	1	0	1	3	0	2	18	9.0				
05	BUTLER, Lamont	2	2	61	30.5	6	17	.353	2	6	.333	1	6	.167	0	1	1	0.5	6	1	9	2	0	1	15	7.5				
03	PARRISH, Micah	2	2	58	29.0	5	14	.357	4	10	.400	1	5	.200	1	8	9	4.5	9	1	2	4	0	5	15	7.5				
25	SAUNDERS, Elijah	2	2	47	23.5	5	14	.357	1	5	.200	0	0	.000	2	4	6	3.0	7	0	2	1	0	4	11	5.5				
21	BYRD, Miles	1	0	9	9.0	1	4	.250	0	2	.000	0	0	.000	1	2	3	3.0	2	0	0	1	0	2	2	2.0				
04	PAL, Jay	2	0	25	12.5	2	4	.500	0	1	.000	0	1	.000	1	3	4	2.0	5	0	2	0	1	1	4	2.0				
40	HEIDE, Miles	2	0	15	7.5	1	1	1.000	0	0	.000	0	0	.000	1	1	2	1.0	2	0	0	1	0	1	2	1.0				
11	JOHNSON, Demarshay	1	0	3	3.0	0	1	.000	0	0	.000	0	0	.000	1	1	2	2.0	0	0	0	0	0	0	0	0.0				
10	DAVIS, BJ	1	0	4	4.0	0	0	.000	0	0	.000	0	0	.000	0	0	0	0.0	0	0	0	0	0	0	0	0.0				
TEAM														4	6	10	5.0	0											0	0
SAN DIEGO STATE		2				51	120	.425	13	43	.302	23	37	.622	20	44	64	32.0	40	2	20	19	4	21	138	69.0				
OPPONENTS		2				50	111	.450	18	52	.346	35	47	.745	22	60	82	41.0	40	1	26	27	7	12	153	76.5				

SCORE BY PERIODS:	1st	2nd	Total
SAN DIEGO STATE	56	82	-138
OPPONENTS	68	85	-153

## 2023 CONTINENTAL TIRE MAIN EVENT

Record: 2-0 (Neutral: 2-0)

No.	Player	GP	GS	Min	Avg	TOTAL			3-PTS			REBOUNDS				PF	FO	A	TO	Blk	Stl	Pts	Avg				
						FG	FGA	Pct	3FG	FGA	Pct	FT	FTA	Pct	Off									Def	Tot	Avg	
13	LEDEE, Jaedon	2	2	77	38.5	20	37	.541	1	3	.333	18	23	.783	12	13	25	12.5	5	0	5	3	1	3	59	29.5	
14	WATERS, Reese	2	2	70	35.0	10	20	.500	4	9	.444	8	8	1.000	0	4	4	2.0	4	0	4	1	1	1	32	16.0	
03	PARRISH, Micah	2	2	68	34.0	6	14	.429	3	7	.429	11	12	.917	0	6	6	3.0	4	0	7	3	1	3	26	13.0	
25	SAUNDERS, Elijah	2	2	59	29.5	6	11	.545	3	4	.750	5	6	.833	5	8	13	6.5	5	0	1	3	5	1	20	10.0	
05	BUTLER, Lamont	2	2	54	27.0	6	15	.400	1	3	.333	2	8	.250	3	3	6	3.0	5	0	7	2	1	5	15	7.5	
04	PAL, Jay	2	0	12	6.0	3	8	.375	0	0	.000	1	2	.500	2	1	3	1.5	1	0	1	0	0	0	7	3.5	
21	BYRD, Miles	2	0	21	10.5	3	6	.500	1	4	.250	0	1	.000	1	3	4	2.0	4	0	5	0	1	2	7	3.5	
12	TRAMMELL, Darrion	2	0	39	19.5	2	9	.222	2	6	.333	1	3	.333	0	5	5	2.5	2	0	8	1	0	0	7	3.5	
40	HEIDE, Miles	2	0	21	10.5	3	5	.600	0	0	.000	0	1	.000	4	2	6	3.0	3	0	0	0	1	0	6	3.0	
10	DAVIS, BJ	1	0	1	1.0	0	0	.000	0	0	.000	0	0	.000	0	0	0	0.0	0	0	0	0	0	0	0	0.0	
08	LAWIN, Cam	1	0	1	1.0	0	0	.000	0	0	.000	0	0	.000	0	0	0	0.0	0	0	0	0	0	0	0	0.0	
02	ALGER, Cade	1	0	2	2.0	0	0	.000	0	0	.000	0	0	.000	0	0	0	0.0	0	0	0	1	0	0	0	0.0	
TEAM														3	7	10	5.0	0					3				0
SAN DIEGO STATE		2				59	125	.472	15	36	.417	46	64	.719	30	52	82	41.0	33	0	38	17	11	15	179	89.5	
OPPONENTS		2				57	129	.442	13	47	.277	24	35	.686	24	44	68	34.0	44	2	37	23	5	10	151	75.5	

SCORE BY PERIODS:	1st	2nd	OT	Total
SAN DIEGO STATE	77	87	15	-179
OPPONENTS	73	66	12	-151

## 2023 SOCIAL SHOWCASE

Record: 1-0 (Neutral: 1-0)

No.	Player	GP	GS	Min	Avg	TOTAL			3-PTS			REBOUNDS				PF	FO	A	TO	Blk	Stl	Pts	Avg				
						FG	FGA	Pct	3FG	FGA	Pct	FT	FTA	Pct	Off									Def	Tot	Avg	
14	WATERS, Reese	1	1	40	40.0	6	11	.545	2	3	.667	10	10	1.000	0	7	7	7.0	0	0	0	1	0	2	24	24.0	
13	LEDEE, Jaedon	1	1	42	42.0	6	13	.462	0	2	.000	7	10	.700	2	5	7	7.0	3	0	2	0	1	1	19	19.0	
12	TRAMMELL, Darrion	1	0	30	30.0	2	7	.286	1	5	.200	4	4	1.000	0	3	3	3.0	0	0	1	1	0	2	9	9.0	
03	PARRISH, Micah	1	1	34	34.0	3	9	.333	1	1	1.000	1	3	.333	0	3	3	3.0	3	0	1	0	0	2	8	8.0	
25	SAUNDERS, Elijah	1	1	30	30.0	2	6	.333	1	3	.333	2	2	1.000	1	4	5	5.0	4	0	2	0	0	0	7	7.0	
21	BYRD, Miles	1	0	13	13.0	0	4	.000	0	4	.000	4	4	1.000	0	3	3	3.0	1	0	0	1	0	0	4	4.0	
04	PAL, Jay	1	0	11	11.0	0	1	.000	0	0	.000	2	2	1.000	3	0	3	3.0	1	0	0	2	0	0	2	2.0	
40	HEIDE, Miles	1	0	7	7.0	1	1	1.000	0	0	.000	0	0	.000	0	0	0	0.0	0	0	0	0	0	0	2	2.0	
05	BUTLER, Lamont	1	1	18	18.0	0	5	.000	0	1	.000	1	2	.500	1	3	4	4.0	3	0	1	0	0	1	1	1.0	
TEAM														0	3	3	3.0	0					0				0
SAN DIEGO STATE		1				20	57	.351	5	19	.263	31	37	.838	7	31	38	38.0	15	0	7	5	1	8	76	76.0	
OPPONENTS		1				23	72	.319	9	38	.237	12	18	.667	21	31	52	52.0	25	1	7	14	1	3	67	67.0	

SCORE BY PERIODS:	1st	2nd	OT	Total
SAN DIEGO STATE	39	24	13	-76
OPPONENTS	34	29	4	-67

# QUADRANT 1 & 2 GAMES

**Record: 1-2** (Home: 0-0, Away: 0-2, Neutral: 1-0)

No.	Player	GP	GS	Min	Avg	TOTAL			3-PTS			FT			REBOUNDS				PF	FO	A	TO	Blk	Stl	Pts	Avg
						FG	FGA	Pct	3FG	FGA	Pct	FT	FTA	Pct	Off	Def	Tot	Avg								
13	LEDEE, Jaedon	3	3	108	36.0	28	52	.538	2	7	.286	21	29	.724	18	16	34	11.3	6	0	4	7	2	3	79	26.3
14	WATERS, Reese	3	3	107	35.7	10	31	.323	3	12	.250	16	16	1.000	0	8	8	2.7	8	0	5	2	3	3	39	13.0
03	PARRISH, Micah	3	3	95	31.7	9	21	.429	6	14	.429	6	10	.600	1	9	10	3.3	12	1	5	6	0	7	30	10.0
25	SAUNDERS, Elijah	3	3	82	27.3	9	22	.409	4	8	.500	5	6	.833	5	9	14	4.7	9	0	3	2	1	5	27	9.0
05	BUTLER, Lamont	3	3	92	30.7	9	24	.375	3	9	.333	1	9	.111	1	3	4	1.3	9	1	13	3	1	6	22	7.3
12	TRAMMELL, Darrion	3	0	61	20.3	7	18	.389	3	10	.300	4	4	1.000	0	5	5	1.7	2	0	5	4	0	2	21	7.0
21	BYRD, Miles	2	0	19	9.5	3	7	.429	1	4	.250	0	1	.000	2	3	5	2.5	4	0	1	1	0	3	7	3.5
04	PAL, Jay	3	0	33	11.0	4	9	.444	0	1	.000	1	3	.333	2	3	5	1.7	6	0	3	0	1	1	9	3.0
40	HEIDE, Miles	3	0	21	7.0	2	4	.500	0	0	.000	0	0	.000	3	1	4	1.3	3	0	0	1	0	1	4	1.3
11	JOHNSON, Demarshay	1	0	3	3.0	0	1	.000	0	0	.000	0	0	.000	1	1	2	2.0	0	0	0	0	0	0	0	0.0
10	DAVIS, BJ	1	0	4	4.0	0	0	.000	0	0	.000	0	0	.000	0	0	0	0.0	0	0	0	0	0	0	0	0.0
TEAM															4	11	15	5.0	0			1			0	
<b>SAN DIEGO STATE</b>		<b>3</b>				<b>81</b>	<b>189</b>	<b>.429</b>	<b>22</b>	<b>65</b>	<b>.338</b>	<b>54</b>	<b>78</b>	<b>.692</b>	<b>37</b>	<b>69</b>	<b>106</b>	<b>35.3</b>	<b>59</b>	<b>2</b>	<b>39</b>	<b>27</b>	<b>8</b>	<b>31</b>	<b>238</b>	<b>79.3</b>
<b>OPPONENTS</b>		<b>3</b>				<b>86</b>	<b>179</b>	<b>.480</b>	<b>25</b>	<b>75</b>	<b>.333</b>	<b>53</b>	<b>68</b>	<b>.779</b>	<b>30</b>	<b>87</b>	<b>117</b>	<b>39.0</b>	<b>67</b>	<b>3</b>	<b>53</b>	<b>40</b>	<b>9</b>	<b>19</b>	<b>250</b>	<b>83.3</b>

SCORE BY PERIODS:	1st	2nd	OT	Total
SAN DIEGO STATE	99	124	15	-238
OPPONENTS	108	130	12	-250

## TEAM GAME-BY-GAME

Opponent	Site/Date	FG-FGA	Pct	3P-3PA	Pct	FT-FTA	Pct	Off-Def	Tot	PF	AT	TO	ST	BS	1st-2nd	Pts
at (17/15) SDSU	H	28-62	.452	9-31	.290	18-28	.643	11-31	42	21	19	14	12	5	37-46	83
Cal State Fullerton	11/6	20-61	.328	5-24	.208	12-18	.667	13-29	42	22	9	18	7	2	35-22	57
(17/15) SDSU	A	28-56	.448	5-18	.278	8-13	.615	7-25	32	18	10	13	11	3	28-37	65
at Brigham Young	11/10	26-61	.426	10-27	.370	12-16	.750	12-30	42	19	13	14	6	2	33-41	74
at (rv/rv) SDSU	H	28-58	.483	9-24	.375	23-30	.767	12-22	34	19	20	18	11	3	47-41	88
Long Beach State	11/14	27-54	.500	7-17	.412	15-20	.750	3-21	24	25	10	18	12	4	39-37	76
(rv/rv) SDSU	N	29-56	.518	6-14	.429	15-23	.652	13-27	40	14	19	9	5	7	34-45	79
vs. (rv/rv) Saint Mary's	11/17	21-61	.344	6-24	.250	6-14	.429	16-17	33	17	10	10	3	3	33-21	54
(rv/rv) SDSU	N	30-69	.435	9-22	.409	31-41	.756	17-25	42	19	19	8	10	4	43-42-15	100
vs. Washington	11/19	36-68	.529	7-23	.304	18-21	.857	8-27	35	27	27	13	7	2	40-45-12	97
(rv/rv) SDSU	N	20-57	.351	5-19	.263	31-37	.838	7-31	38	15	7	5	8	1	39-24-13	76
vs. California	11/25	23-72	.319	9-38	.237	12-18	.667	21-31	52	26	7	14	3	1	34-29-4	67
at (rv/rv) SDSU	H	26-57	.456	8-25	.320	11-16	.688	12-33	45	15	17	14	8	3	41-30	71
Point Loma Nazarene	11/27	17-58	.293	9-33	.273	8-9	.889	9-22	31	17	11	12	6	3	26-25	51
(rv/rv) SDSU	A	26-63	.413	8-21	.381	3-4	.750	14-29	43	11	15	10	2	4	30-33	63
at UC San Diego	12/1	23-58	.397	10-29	.345	6-7	.857	5-23	28	10	12	4	5	4	31-31	62
(25/rv) SDSU	A	25-62	.403	8-25	.320	15-24	.625	13-19	32	22	10	6	10	1	28-45	73
at Grand Canyon	12/5	24-50	.480	8-25	.320	23-31	.742	10-30	40	21	13	6	5	1	35-44	79

## INDIVIDUAL GAME-BY-GAME (POINTS/REBOUNDS/ASSISTS)

Opponent	0 Magoon Gwath	2 Cade Alger	3 Micah Parrish	4 Jay Pal	5 Lamont Butler	8 Cam Lawin	10 BJ Davis	11 Demarshay Johnson Jr.	12 Darrion Trammell	13 Jaedon LeDee	14 Reese Waters	21 Miles Byrd	24 Ryan Schwarz	25 Elijah Saunders	32 Desai Lopez	40 Miles Heide	42 Ryan Radd
CAL STATE FULLERTON	INJ	INJ	17/6/3	3/1/1	8/4/7	0/0/1	0/0/0	0/2/0	INJ	27/10/1	15/3/3	1/3/2	0/0/0	9/5/1	DNP	3/5/0	DNP
at Brigham Young	DNT	DNT	5/6/1	2/2/1	9/0/3	DNP	0/0/0	INJ	7/1/0	21/7/1	15/4/2	INJ	DNP	6/4/2	DNT	0/1/0	DNT
LONG BEACH STATE	INJ	INJ	13/5/2	2/2/3	14/2/4	DNP	0/0/0	INJ	4/2/6	27/11/2	15/2/1	INJ	INJ	11/6/0	DNP	2/2/2	DNP
#vs. Saint Mary's	DNT	0/0/0	11/5/4	2/2/0	8/3/3	0/0/0	0/0/0	INJ	4/2/4	25/8/2	19/4/2	2/2/4	DNT	4/5/0	DNT	4/4/0	DNT
#vs. Washington	DNT	DNP	15/1/3	5/1/1	7/3/4	DNP	DNP	INJ	3/3/4	34/17/3	13/0/2	5/2/1	DNT	16/8/1	DNT	2/2/0	DNT
^vs. California	INJ	DNP	8/3/1	2/3/0	1/4/1	DNP	DNP	DNP	9/3/1	19/7/2	24/7/0	4/3/0	INJ	7/5/2	DNT	2/0/0	DNT
POINT LOMA NAZARENE	INJ	0/0/0	5/5/4	6/3/1	10/3/3	0/0/0	2/0/0	0/1/0	8/3/5	15/13/0	14/4/2	3/1/0	INJ	4/4/2	0/0/0	4/1/0	DNP
at UC San Diego	INJ	DNP	15/10/1	0/2/0	10/2/5	DNP	DNP	DNP	4/3/5	13/10/2	4/4/0	INJ	DNP	13/5/1	DNP	4/1/1	DNP
at Grand Canyon	INJ	DNT	10/3/1	2/2/1	6/1/6	DNP	DNP	0/2/0	11/1/1	24/10/0	11/4/1	2/3/0	DNP	5/2/0	DNT	2/1/0	DNT
UC IRVINE																	
SAINT KATHERINE																	
STANFORD																	
at Gonzaga																	
*FRESNO STATE																	
*UNLV																	
*at San Jose State																	
*at New Mexico																	
*NEVADA																	
*at Boise State																	
*WYOMING																	
*at Colorado State																	
*UTAH STATE																	
*at Air Force																	
*at Nevada																	
*COLORADO STATE																	
*NEW MEXICO																	
*at Utah State																	
*at Fresno State																	
*SAN JOSE STATE																	
*at UNLV																	
*BOISE STATE																	
+vs. (MWC-QF)																	
+vs. MWC-SF)																	
+vs. (MWC-CH)																	

Red indicates players started. CD – Did Not Play-Coach's Decision. DND - Did Not Dress. DNT - Did Not Travel. INJ – Did Not Play-Injured. SUSP - Suspension. Caps denotes home game. # - Continental Tires Main Event (T-Mobile Arena; Las Vegas, Nev.). ^ - SoCal Showcase (The Pavilion; San Juan Capistrano, Calif.). \* - Mountain West Game. + - Mountain West Men's Basketball Championship (Thomas & Mack Center; Las Vegas, Nevada).

## STARTING LINEUPS

F	F	G	G	G	W-L	Record As SDSU Starter	Season	Career*
LeDee	Saunders	Waters	Parrish	Butler	6-2	Lamont Butler	7-2	58-16
LeDee	Saunders	Trammell	Parrish	Butler	1-0	Jaedon LeDee	7-2	8-2
						Micah Parrish	7-2	8-2
						Elijah Saunders	7-2	7-2
						Darrion Trammell	1-0	31-8
						Reese Waters	6-2	6-2

\* - Aztec career

# INDIVIDUAL SUPERLATIVES

Category	San Diego State	Opponent
<b>Points Scored</b>	34, Jaedon LeDee vs. Washington (11-19-23)	23 - 2x; last Ray Harrison, Grand Canyon (12-5-23)
<b>Field Goals</b>	10 - 2x; last: Jaedon LeDee vs. Washington (11-19-23)	9 - 2x; last: Jaylon Tyson, California (11-25-23)
<b>Field Goals Attempted</b>	20, Jaedon LeDee vs. Washington (11-19-23)	21, Jaylon Tyson, California (11-25-23)
<b>Highest FG Percentage (min. 5 made)</b>	.833 (5-of-6), Elijah Saunders at UC San Diego (12-1-23)	.555 (8-of-13), Sahvir Wheeler, Washington (11-19-23)
<b>Highest FG Percentage (min. 10 made)</b>	.588 (10-17), Jaedon LeDee vs. Saint Mary's (11-17-23)	
<b>3-Point Field Goals Made</b>	5, Micah Parrish vs. Cal State Fullerton (11-6-23)	5, Luke Smith, Point Loma Nazarene (11-27-23)
<b>3-Point Field Goals Attempted</b>	7, Micah Parrish at Grand Canyon (12-5-23)	11, Moses Wood, Washington (11-19-23)
<b>3-Point Field Goal Percentage (min. 4 made)</b>	.833 (5-of-6), Micah Parrish vs. Cal State Fullerton (11-6-23)	.714 (5-of-7), Luke Smith, Point Loma Nazarene (11-27-23)
<b>3-Point Field Goal Percentage (min. 5 made)</b>	.833 (5-of-6), Micah Parrish vs. Cal State Fullerton (11-6-23)	.714 (5-of-7), Luke Smith, Point Loma Nazarene (11-27-23)
<b>Free Throws</b>	14, Jaedon LeDee vs. Washington (11-19-23)	9, Ray Harrison, Grand Canyon (12-5-23)
<b>Free Throws Attempted</b>	18, Jaedon LeDee vs. Washington (11-19-23)	10, Ray Harrison, Grand Canyon (12-5-23)
<b>Free Throw Percentage (min. 7 made)</b>	1.000 (10-of-10) - 2x; last: Reese Waters vs. California (11-25-23)	.900 (9-of-10) Ray Harrison, Grand Canyon (12-5-23)
<b>Free Throw Percentage (min. 10 made)</b>	1.000 (10-of-10) - 2x; last: Reese Waters vs. California (11-25-23)	
<b>Offensive Rebounds</b>	9, Jaedon LeDee vs. Washington (11-19-23)	8, Fardaws Aimaq, California (11-25-23)
<b>Defensive Rebounds</b>	9, Jaedon LeDee vs. Point Loma Nazarene (11-27-23)	10, Fardaws Aimaq, California (11-25-23)
<b>Total Rebounds</b>	17, Jaedon LeDee vs. Washington (11-19-23)	18, Fardaws Aimaq, California (11-25-23)
<b>Assists</b>	7, Lamont Butler vs. Cal State Fullerton (11-6-23)	13, Paul Mulcahy, Washington (11-19-23)
<b>Blocked Shots</b>	4, Elijah Saunders vs. Saint Mary's (11-17-23)	2 - 6x; last: Tyon Grant-Foster, Grand Canyon (12-5-23)
<b>Steals</b>	5, Lamont Butler vs. Washington (11-19-23)	4 - 2x; last: Sahvir Wheeler, Washington (11-19-23)
<b>Minutes Played</b>	42:22, Jaedon LeDee vs. California (11-25-23)	42:28, Sahvir Wheeler, Washington (11-19-23)

# TEAM SUPERLATIVES

SDSU High	SDSU Low	Category	Opponent High	Opponent Low
100, vs. Washington (11-19-23)	63, at UC San Diego (12-1-23)	<b>Points Scored</b>	97, Washington (11-19-23)	51, Point Loma Nazarene (11-27-23)
30, vs. Washington (11-19-23)	20, vs. California (11-25-23)	<b>Field Goals</b>	36, Washington (11-19-23)	17, Point Loma Nazarene (11-27-23)
69, vs. Washington (11-19-23)	56, vs. Saint Mary's (11-17-23)	<b>Field Goals Attempted</b>	72, California (11-25-23)	50, Grand Canyon (12-5-23)
.518, vs. Saint Mary's (11-17-23)	.351, vs. California (11-25-23)	<b>FG Percentage</b>	.529, Washington (11-19-23)	.293, Point Loma Nazarene (11-27-23)
9 - 3x; last: vs. Washington (11-19-23)	5 - 2x; last: vs. California (11-25-23)	<b>3-Point Field Goals Made</b>	10 - 2x; last: UC San Diego (12-1-23)	5, Cal State Fullerton (11-6-23)
31, vs. Cal State Fullerton (11-6-23)	14, vs. Saint Mary's (11-17-23)	<b>3-Point Field Goals Attempted</b>	38, California (11-25-23)	17, Long Beach State (11-14-23)
.429, vs. Saint Mary's (11-17-23)	.263, vs. California (11-25-23)	<b>3-Point Field Goal Percentage</b>	.412, Long Beach State (11-14-23)	.208, Cal State Fullerton (11-6-23)
31 - 2x; last: vs. California (11-25-23)	3, at UC San Diego (12-1-23)	<b>Free Throws Made</b>	23, Grand Canyon (12-5-23)	6 - 2x; last: UC San Diego (12-1-23)
41, vs. Washington (11-19-23)	4, at UC San Diego (12-1-23)	<b>Free Throws Attempted</b>	31, Grand Canyon (12-5-23)	7, UC San Diego (12-1-23)
.838, vs. California (11-25-23)	.615, at Brigham Young (11-10-23)	<b>Free Throw Percentage</b>	.889, Point Loma Nazarene (11-27-23)	.429, Saint Mary's (11-17-23)
17, vs. Washington (11-19-23)	7 - 2x; last: vs. California (11-25-23)	<b>Offensive Rebounds</b>	21, California (11-25-23)	3, Long Beach State (11-14-23)
33, vs. Point Loma Nazarene (11-27-23)	22, vs. Long Beach State (11-14-23)	<b>Defensive Rebounds</b>	31, California (11-25-23)	17, Saint Mary's (11-17-23)
45, vs. Point Loma Nazarene (11-27-23)	32 - 2x; last: at Grand Canyon (12-5-23)	<b>Total Rebounds</b>	52, California (11-25-23)	24, Long Beach State (11-14-23)
22, at Grand Canyon (12-5-23)	11, at UC San Diego (12-1-23)	<b>Fouls</b>	27, Washington (11-19-23)	10, UC San Diego (12-1-23)
1 - 2x; last: at Grand Canyon (12-5-23)	0 - 6x; last: at UC San Diego (12-1-23)	<b>Fouled Out</b>	2 - 2x; last: Washington (11-19-23)	0 - 4x; last: Grand Canyon (12-5-23)
20, vs. Long Beach State (11-14-23)	7, vs. California (11-25-23)	<b>Assists</b>	27, Washington (11-19-23)	7, California (11-25-23)
18, vs. Long Beach State (11-14-23)	5, vs. California (11-25-23)	<b>Turnovers</b>	18 - 2x; last: Long Beach State (11-14-23)	4, UC San Diego (12-1-23)
7, vs. Saint Mary's (11-17-23)	1 - 2x; last: at Grand Canyon (12-5-23)	<b>Blocked Shots</b>	5, Grand Canyon (12-5-23)	1, California (11-25-23)
12, vs. Cal State Fullerton (11-6-23)	2, at UC San Diego (12-1-23)	<b>Steals</b>	12, Long Beach State (11-14-23)	3 - 2x; last: California (11-25-23)
47 (1st), vs. Long Beach State (11-14-23)	24 (1st), vs. California (11-25-23)	<b>Points/Half</b>	45 (2nd), Washington (11-19-23)	21, (2nd), Saint Mary's (11-17-23)
.594, vs. Saint Mary's (11-17-23)	.222 (2nd), vs. California (11-25-23)	<b>FG Percentage/Half</b>	.600 (2nd), Grand Canyon (12-5-23)	.241 (1st), Point Loma Nazarene (11-27-23)
5, vs. Long Beach State (11-14-23)	2 - 2x; last: vs. California (11-25-23)	<b>Double-Figure Scorers</b>	5 - 2x; last: Washington (11-19-23)	2 - 2x; last: Point Loma Nazarene (11-27-23)
+15, at UC San Diego (12-1-23)	-14, vs. California (11-25-23)	<b>Rebound Margin</b>	+14, California (11-25-23)	-15, UC San Diego (12-1-23)
+16, vs. Point Loma Nazarene (11-27-23)	-7, at Grand Canyon (12-5-23)	<b>Halftime Scoring Margin</b>	7, Grand Canyon (12-5-23)	-16, Point Loma Nazarene (11-27-23)

# BIGGEST LEADS/TIME IN LEAD/SPECIALTY STATISTICS

Date	Opponent	SDSU Result	SDSU Big		Opp Big		Ties	LC	SDSU in			Point		Off TOs		2nd Ch.		Bench	
			Lead	Lead	Lead	Lead			Tied	SD	Opp	SD	Opp	SD	Opp	SD	Opp		
Nov. 6	CAL STATE FULLERTON	W	83-57	27	0	1	0	! 39:18	0:00	0:42	36	30	22	16	7	12	7	17	
Nov. 10	at Brigham Young	L	65-74	7	11	6	9	16:49	20:07	3:04	22	26	10	11	8	6	9	42	
Nov. 14	LONG BEACH STATE	W	88-76	16	0	1	0	! 38:19	0:00	1:41	38	34	19	20	13	5	8	27	
Nov. 17	#vs. Saint Mary's	W	79-54	28	6	6	8	22:38	14:01	3:21	44	30	11	11	12	11	12	11	
Nov. 19	#vs. Washington	W	ot-100-97	12	7	11	13	22:45	15:46	6:29	28	46	22	13	17	12	15	17	
Nov. 25	^vs. California	W	ot-76-67	12	5	7	5	35:34	2:58	6:28	14	26	15	8	7	8	17	11	
Nov. 27	POINT LOMA NAZARENE	W	71-51	26	4	0	1	! 35:30	3:06	1:24	36	14	14	4	4	5	23	8	
Dec. 1	at UC San Diego	W	63-62	2	14	6	3	0:28	35:38	3:54	32	18	10	13	13	0	8	10	
Dec. 5	at Grand Canyon	L	73-79	3	13	7	10	4:17	32:58	2:45	20	26	11	5	9	16	17	3	

Caps denotes home game. ! - Game in which San Diego State never trailed in the second half. D - Game what was played during the day (tip prior to 5 p.m. local time). # - Continental Tire Main Event (T-Mobile Arena; Las Vegas, Nev.). ^ - SoCal Showcase (The Pavillion; San Juan Capistrano, Calif.). \* - Mountain West Game. + - Mountain West Men's Basketball Championship (Thomas & Mack Center; Las Vegas, Nevada).

# LARGEST SAN DIEGO STATE RUNS (runs of at least 10-0)

Date	Opponent	Run	H Time Elapsed	SDSU First		Opponent Score	SDSU FGM-A	SDSU 3FG-A	SDSU FTM-A	Opp. FGM-A	Opp. 3FG-A	Opp. FTM-A	San Diego State
				Scored	Scored								Points By:
Nov. 6	CAL STATE FULLERTON	14-0	1st	4:42	19:18	14:36	5-8	2-4	2-3	0-9	0-5	0-0	LeDee 6, Saunders 5, Waters 3
Nov. 14	LONG BEACH STATE	10-0	1st	1:56	12:14	10:18	4-4	2-2	0-1	0-2	0-0	0-0	Butler 5, Parrish 3, Pal 2
Nov. 17	#vs. Saint Mary's	11-0	2nd	3:28	16:38	13:10	4-5	1-1	2-2	0-4	0-3	0-1	LeDee 8, Waters 3
		14-0	2nd	3:47	6:49	3:02	5-5	1-1	0-0	0-7	0-4	0-0	LeDee 5, Trammell 3, Butler 2, Saunders 2, Waters 2
Nov. 27	POINT LOMA NAZARENE	14-0	1st	3:59	17:35	13:36	6-7	4-4	0-0	0-6	0-5	0-0	Waters 8, LeDee 5, Butler 3
		10-0	2nd	6:22	11:29	5:07	4-11	4-7	0-0	0-10	0-5	0-0	Trammell 5, Waters 3, Butler 2
Dec. 1	at UC San Diego	13-0	2nd	5:13	6:57	1:46	5-7	2-3	1-1	0-8	0-4	0-0	Butler 8, Parrish 3, LeDee 2

Caps denotes home game. D - Game what was played during the day. # - Continental Tires Main Event (T-Mobile Arena; Las Vegas, Nev.). ^ - SoCal Showcase (The Pavillion; San Juan Capistrano, Calif.). \* - Mountain West Game. + - Mountain West Men's Basketball Championship (Thomas & Mack Center; Las Vegas, Nevada).

# LARGEST LEADS/DEFICITS

LEADS AND DEFICITS	SEASON	MOUNTAIN WEST GAME
SDSU Biggest Halftime Lead	16, vs. Point Loma Nazarene (11-27-23)	
SDSU Biggest Halftime Lead Lost		
SDSU Biggest Halftime Lead Lost in a Loss		
SDSU Biggest Halftime Deficit	7, at Grand Canyon (12-5-23)	
SDSU Biggest Halftime Deficit Overcome	7, at Grand Canyon (12-5-23)	
SDSU Biggest Halftime Deficit Overcome for Victory	1, at UC San Diego (12-1-23)	
SDSU Biggest Lead	28, vs. Saint Mary's (11-17-23)	
SDSU Biggest Lead Lost	12, vs. Washington (11-19-23)	
SDSU Biggest Lead Lost in a Loss	7, at Brigham young (11-10-23)	
SDSU Biggest Deficit	14, at UC San Diego (12-1-23)	
SDSU Biggest Deficit Overcome	14, at UC San Diego (12-1-23)	
SDSU Biggest Deficit Overcome in a Victory	14, at UC San Diego (12-1-23)	

# MISCELLANEOUS STATISTICS

SEASON	SDSU Team Leader			Games With				Double-Doubles		
	Points	Rebounds	Assists	10+ Pts	20+Pts	30+Pts	10+Rebs	10+Ast	Point/Reb.	Point/Ast.
ALGER, Cade										
BUTLER, Lamont			5	3						
BYRD, Miles			1							
DAVIS, BJ										
GWATH, Magoon										
HEIDE, Miles										
JOHNSON JR., Demarshay										
LAWIN, Cam										
LEDEE, Jaedon	7	9	1	9	6	1	6		6	
PAL, Jay										
PARRISH, Micah	1	1	1	6			1		1	
RAAD, Ryan										
SAUNDERS, Elijah			1	3						
SCHWARZ, Ryan										
TRAMMELL, Darrion			5	1						
WATERS, Reese	1	1		8	1					

CAREER	SDSU/Team Leader			Games With				Double-Doubles		
	Points	Rebounds	Assists	10+ Pts	20+Pts	30+Pts	10+Rebs	10+Ast	Point/Reb.	Point/Ast.
ALGER, Cade										
BUTLER, Lamont	6		27	29	1					
BYRD, Miles			1							
DAVIS, BJ										
GWATH, Magoon										
HEIDE, Miles										
JOHNSON JR., Demarshay										
LAWIN, Cam										
LEDEE, Jaedon	12	22	2	28	9	1	10		8	
PAL, Jay	9	22	3	27	3		8		7	
PARRISH, Micah	3	3	2	48	3		6		5	
RAAD, Ryan										
SAUNDERS, Elijah		1	1	3						
SCHWARZ, Ryan										
TRAMMELL, Darrion	6		23	68	26	5		1		
WATERS, Reese	5	1	1	24	2					

# SEASON BESTS

DUNKS	Season	Gm. High
Jaedon LeDee	7	2
Elijah Saunders	6	2
Miles Heide	3	2
Lamont Butler	2	1
Micah Parrish	2	2
Reese Waters	2	1
Miles Byrd	1	1
Jay Pal	1	1
<b>TOTAL</b>	<b>24</b>	<b>2</b>

TOP SCORING PERFORMANCES	
Jaedon LeDee vs. Washington (11-19-23)	34
Jaedon LeDee vs. Long Beach State (11-14-23)	27
Jaedon LeDee vs. Cal State Fullerton (11-6-23)	27
Jaedon LeDee vs. Saint Mary's (11-17-23)	25
Jaedon LeDee at Grand Canyon (12-5-23)	24
Reese Waters vs. California (11-25-23)	24
Jaedon LeDee at Brigham Young (11-10-23)	21
Jaedon LeDee vs. California (11-25-23)	19
Reese Waters vs. Saint Mary's (11-17-23)	19
Micah Parrish vs. Cal State Fullerton (11-6-23)	17
Elijah Saunders vs. Washington (11-19-23)	16
Micah Parrish at UC San Diego (12-1-23)	15
Jaedon LeDee vs. Point Loma Nazarene (11-27-23)	15
Micah Parrish vs. Washington (11-19-23)	15
Reese Waters vs. Long Beach State (11-14-23)	15
Reese Waters at Brigham Young (11-10-23)	15

Reese Waters vs. Cal State Fullerton (11-6-23) ..... 15

### TOP REBOUNDING PERFORMANCES

Jaedon LeDee vs. Washington (11-19-23)	17
Jaedon LeDee vs. Point Loma Nazarene (11-27-23)	13
Jaedon LeDee vs. Long Beach State (11-14-23)	11
Jaedon LeDee at Grand Canyon (12-5-23)	10
Jaedon LeDee at UC San Diego (12-1-23)	10
Micah Parrish at UC San Diego (12-1-23)	10
Jaedon LeDee vs. Cal State Fullerton (11-6-23)	10
Elijah Saunders vs. Washington (11-19-23)	8
Jaedon LeDee vs. Saint Mary's (11-17-23)	8
Reese Waters vs. California (11-25-23)	7
Jaedon LeDee vs. California (11-25-23)	7
Jaedon LeDee at Brigham Young (11-10-23)	7

### TOP ASSISTS PERFORMANCES

Lamont Butler vs. Cal State Fullerton (11-6-23)	7
Lamont Butler at Grand Canyon (12-5-23)	6
Darrion Trammell vs. Long Beach State (11-14-23)	6
Lamont Butler at UC San Diego (12-1-23)	5
Darrion Trammell at UC San Diego (12-1-23)	5
Darrion Trammell vs. Point Loma Nazarene (11-27-23)	5
Micah Parrish vs. Point Loma Nazarene (11-27-23)	4
Darrion Trammell vs. Washington (11-19-23)	4
Lamont Butler vs. Washington (11-19-23)	4
Micah Parrish vs. Saint Mary's (11-17-23)	4
Darrion Trammell vs. Saint Mary's (11-17-23)	4

Miles Byrd vs. Saint Mary's (11-17-23) ..... 4  
Lamont Butler vs. Long Beach State (11-14-23) ..... 4

### TOP 3-POINT FG PERFORMANCES

Micah Parrish vs. Cal State Fullerton (11-6-23)	5
Elijah Saunders at UC San Diego (12-1-23)	3
Elijah Saunders vs. Washington (11-19-23)	3
Reese Waters vs. Point Loma Nazarene (11-27-23)	3
Reese Waters vs. Saint Mary's (11-17-23)	3
Reese Waters vs. Long Beach State (11-14-23)	3

### TOP STEALS PERFORMANCES

Lamont Butler vs. Washington (11-19-23)	5
Micah Parrish at Grand Canyon (12-5-23)	4
Micah Parrish vs. Cal State Fullerton (11-6-23)	4
Elijah Saunders at Brigham Young (11-10-23)	4
Darrion Trammell vs. Point Loma Nazarene (11-27-23)	3
Miles Heide vs. Long Beach State (11-14-23)	3
Jaedon LeDee vs. Long Beach State (11-14-23)	3

### GAMES MISSED

Magoon Gwath	9
Ryan Schwarz	6
Demarshay Johnson Jr.	4
Cade Alger	4
Miles Byrd	3
Darrion Trammell	1

\* - conference game. ^ - conference tournament game. red - career high

## SEASON/CAREER HIGHS

## #2 • CADE ALGER

	Season	Career
Points		6 vs. Wyoming*, 1-30-21
Rebounds		2 - 2x; last: vs. Occidental, 12-2-22
Assists		
Steals		1 - 2x; last: vs. Long Beach State, 11-30-21
Blocked Shots		1 vs. UNLV*, 1-24-22
Minutes	2:03 vs. Point Loma Nazarene, 11-27-23	5:08 vs. Occidental, 12-2-22
10+ Scoring Games		

## #3 • MICAH PARRISH (+ - at Oakland)

	Season	Career
Points	17 vs. Cal State Fullerton, 11-6-23	20 - 3x; last: Wright State+, 3-3-22
Rebounds	10 at UC San Diego, 12-1-23	12 - 3x; last: at West Virginia+, 11-9-21
Assists	4 - 2x; last: vs. PLNU, 11-27-23	4 - 7x; last: vs. PLNU, 11-27-23
Steals	4 - 3x; last: at Grand Canyon, 12-5-23	4 - 10x; last: at Grand Canyon, 12-5-23
Blocked Shots	2 vs. Long Beach State, 11-14-23	2 - 8x; last: vs. Long Beach State, 11-14-23
Minutes	37:11, vs. Washington, 11-19-23	48:09 at Milwaukee+, 2-20-21
20+ Scoring Games		3 times (1-2)
10+ Scoring Games	6 times (5-1)	48 times (29-19)
10+ Rebounding Games	1 time (1-0)	6 times (1-5)
Double Doubles	1 time (1-0)	5 times (1-4)

## #4 • JAY PAL (+- at Campbell, ^ - at Jacksonville State)

	Season	Career
Points	6 vs. Point Loma Nazarene, 11-27-23	26 vs. UNC Asheville+, 3-5-23
Rebounds	3 - 2x; last: vs. PLNU, 11-27-23	12 at Radford+, 2-25-23
Assists	3 vs. Long Beach State, 11-14-23	5 vs. Tennessee State^, 1-14-21
Steals	1 at Brigham Young, 11-10-23	4 vs. Jacksonville+, 11-23-22
Blocked Shots	2 vs. Cal State Fullerton, 11-6-23	4 - 2x; last: vs. Jacksonville+, 11-23-22
Minutes	14:32 at Brigham Young, 11-10-23	41 vs. Charleston Southern+, 1-21-23
20+ Scoring Games		3 times (2-1)
10+ Scoring Games		27 times (14-13)
10+ Rebounding Games		8 times (4-4)
Double Doubles		7 times (3-4)

## #5 • LAMONT BUTLER

	Season	Career
Points	14 vs. Long Beach State, 11-14-23	23 at Wyoming*, 1-7-23
Rebounds	4 - 2x; last: vs. California, 11-25-23	7 vs. UNLV*, 2-11-23
Assists	7 vs. Cal State Fullerton, 11-6-23	7 - 2x; last: vs. Cal State Fullerton, 11-6-23
Steals	5 vs. Washington, 11-19-23	6 vs. Brigham Young, 11-11-22
Blocked Shots	1 - 3x; last: vs. Washington, 11-19-23	1 - 11x; last: vs. Long Beach State, 11-14-23
Minutes	33:54 vs. Long Beach State, 11-14-23	36:12 at Utah State*, 2-8-23
20+ Scoring Games		1 time (1-0)
10+ Scoring Games	3 times (3-0)	29 times (24-5)

## #8 • CAM LAWIN

	Season	Career
Points		
Rebounds		
Assists	1 vs. Cal State Fullerton, 11-6-23	1 vs. Cal State Fullerton, 11-6-23
Steals		
Blocked Shots		
Minutes	2:03 vs. Point Loma Nazarene, 11-27-23	2:03 vs. Point Loma Nazarene, 11-27-23
10+ Scoring Games		

## #10 • BJ DAVIS

	Season	Career
Points	2 vs. Point Loma Nazarene, 11-27-23	2 vs. Point Loma Nazarene, 11-27-23
Rebounds		
Assists		
Steals	2 vs. Point Loma Nazarene, 11-27-23	2 vs. Point Loma Nazarene, 11-27-23
Blocked Shots		
Minutes	13:38 vs. Cal State Fullerton, 11-6-23	13:38 vs. Cal State Fullerton, 11-6-23
10+ Scoring Games		

## #11 • DEMARSHAY JOHNSON JR.

	Season	Career
Points		8 vs. Occidental, 12-2-22
Rebounds	2 - 2x; last: at Grand Canyon, 12-5-23	3 vs. Occidental, 12-2-22
Assists		1 vs. Occidental, 12-2-22
Steals	1 vs. Cal State Fullerton, 11-6-23	1 vs. Cal State Fullerton, 11-6-23
Blocked Shots		1 vs. Occidental, 12-2-22
Minutes	7:11 vs. Cal State Fullerton, 11-6-23	13:54 vs. Occidental, 12-2-22
10+ Scoring Games		

## #12 • DARRION TRAMMELL (+ - at Seattle U)

	Season	Career
Points	11 at Grand Canyon, 12-5-23	39 vs. Abilene Christian+, 3-11-22
Rebounds	3 - 4x; last: at UC San Diego, 12-1-23	8 vs. Utah Valley+, 1-12-22
Assists	6 vs. Long Beach State, 11-14-23	13 vs. Portland+, 12-30-20
Steals	3 vs. Point Loma Nazarene, 11-27-23	6 - 3x; last: at Stanford, 11-15-22
Blocked Shots		2 - 2x; last: vs. UNLV*, 2-11-23
Minutes	33:54 vs. Long Beach State, 11-14-23	41 at Cal Baptist+, 1-17-22
30+ Scoring Games		5 times (2-3)
20+ Scoring Games		26 times (15-11)
10+ Scoring Games	1 time (0-1)	68 times (46-22)
10+ Assist Games		1 time (1-0)
Double Doubles		1 time (1-0)

## #13 • JAEDON LeDEE (+- at Ohio State)

	Season	Career
Points	34 vs. Washington, 11-19-23	34 vs. Washington, 11-19-23
Rebounds	17 vs. Washington, 11-19-23	17 vs. Washington, 11-19-23
Assists	3 vs. Washington, 11-19-23	3 - 5x; last: vs. Washington, 11-19-23
Steals	3 vs. Long Beach State, 11-14-23	3 - 3x; last: vs. Long Beach State, 11-14-23
Blocked Shots	2 at UC San Diego, 12-1-23	4 vs. Purdue Fort Wayne+, 11-11-18
Minutes	42:22 vs. California, 11-25-23	40:56 vs. Washington, 11-19-23
30+ Scoring Games	1 time (1-0)	1 time (1-0)
20+ Scoring Games	6 times (4-2)	9 times (6-3)
10+ Scoring Games	9 times (7-2)	27 times (21-6)
10+ Rebounding Games	6 times (5-1)	10 times (9-1)
Double Doubles	6 times (5-1)	8 times (7-1)

## #14 • REESE WATERS (+- at Southern California)

	Season	Career
Points	24 vs. California, 11-25-23	24 vs. California, 11-25-23
Rebounds	7 vs. California, 11-25-23	7 vs. California, 11-25-23
Assists	3 vs. Cal State Fullerton, 11-6-23	4 - 2x; last: vs. Utah+, 1-14-23
Steals	2 - 3x; last: vs. California, 11-25-23	3 - 2x; last: at Washington State+, 12-4-21
Blocked Shots	2 at Brigham Young, 11-10-23	2 - 5x; last: at Brigham Young, 11-10-23
Minutes	39:55 vs. California, 11-25-23	40 vs. Tennessee+, 11-24-22
20+ Scoring Games	1 time (1-0)	2 times (2-0)
10+ Scoring Games	8 times (6-2)	24 times (17-7)

## #21 • MILES BYRD

	Season	Career
Points	5 vs. Washington, 11-19-23	8 vs. Occidental, 12-2-22
Rebounds	3 - 3x; last: at Grand Canyon, 12-5-23	3 - 3x; last: at Grand Canyon, 12-5-23
Assists	4 vs. Saint Mary's, 11-17-23	6 vs. Occidental, 12-2-22
Steals	2 at Grand Canyon, 12-5-23	2 at Grand Canyon, 12-5-23
Blocked Shots	1 - 2x; last: vs. Saint Mary's, 11-17-23	1 - 2x; last: vs. Saint Mary's, 11-17-23
Minutes	18:43 vs. Cal State Fullerton, 11-6-23	19:35 vs. Occidental, 12-2-22
10+ Scoring Games		

## #24 • RYAN SCHWARZ

	Season	Career
Points		
Rebounds		
Assists		
Steals		
Blocked Shots		
Minutes	2:06 vs. Cal State Fullerton, 11-6-23	2:06 vs. Cal State Fullerton, 11-6-23
10+ Scoring Games		

\* - Mountain West game; ^ - Mountain West Tournament game.

# SEASON/CAREER HIGHS

## #25 • ELIJAH SAUNDERS

	Season	Career
Points	16 vs. Washington, 11-19-23	16 vs. Washington, 11-19-23
Rebounds	8 vs. Washington, 11-19-23	8 - 2x; last: vs. Washington, 11-19-23
Assists	2 - 4x; last: vs. PLNU, 11-27-23	3 - 2x; last: vs. Kennesaw State, 12-12-22
Steals	4 at Brigham Young, 11-10-23	4 at Brigham Young, 11-10-23
Blocked Shots	4 vs. Saint Mary's, 11-17-23	4 vs. Saint Mary's, 11-17-23
Minutes	35:23 vs. Washington, 11-19-23	35:23 vs. Washington, 11-19-23
10+ Scoring Games	3 times (3-0)	3 times (3-0)

## #40 • MILES HEIDE

	Season	Career
Points	4 - 3x; last: at UC San Diego, 12-1-23	4 - 3x; last: at UC San Diego, 12-1-23
Rebounds	5 vs. Cal State Fullerton, 11-6-23	5 vs. Cal State Fullerton, 11-6-23
Assists	2 vs. Long Beach State, 11-14-23	2 vs. Long Beach State, 11-14-23
Steals	3 vs. Long Beach State, 11-14-23	3 vs. Long Beach State, 11-14-23
Blocked Shots	2 vs. Point Loma Nazarene, 11-27-23	2 vs. Point Loma Nazarene, 11-27-23
Minutes	15:32 vs. Saint Mary's, 11-17-23	15:32 vs. Saint Mary's, 11-17-23
10+ Scoring Games		

\* - Mountain West game; ^ - Mountain West Tournament game.

# MISCELLANEOUS STATISTICS

## San Diego State's Record When...

Category	2023-24 Season	Dutcher Era	SDSU Streak	Note
Home	3-0	86-10	Won 9	SDSU is 41-2 in its last 43, 59-5 in its last 64 and 68-6 in its last 74 home games; 16-game homecourt win streak snapped vs. New Mexico (1-14-23)
Away	1-2	40-25	Lost 1	SDSU is 32-11 in its last 43 road games and 95-54 in its last 149 road games; Aztecs are 92-44 in last 136 road games vs. non-AP top 25 teams.
Neutral	3-0	32-14	Won 3	Aztecs have won 65 of the last 96 games at neutral sites (65-31); 8-game win streak snapped by Connecticut (4-3-23); Won six of last 12 meetings with AP Top 25 teams
Scoring First	3-2	106-23	Lost 1	SDSU is 223-58 in its last 281 games in which it has scored first. Last loss: at Grand Canyon (12-5-23)
Opponent Scores First	4-0	51-25	Won 4	SDSU is 40-13 in its last 53 and 122-51 in its last 173 games in which the opponent has scored first
Leading at Half	6-0	134-16	Won 12	SDSU is 65-5 in its last 70; 103-8 in its last 111 and 197-24 in its last 221 games when ahead at half; <b>152-9 in last 161 at home when leading at half</b>
Trailing at Half	1-2	22-30	Lost 1	SDSU is 27-41 the last 68 times trailing at the half and 52-70 since the start of '10-11
Tied at Half		1-3	Lost 1	SDSU is 8-6 in last 14 games that have been tied at half
Leading with 5:00 Left	6-0	142-10	Won 13	Won 395 of last 410; 164-game win streak snapped vs. Boise (2-27-16); Last loss before 164-game win streak: at WYO (1-9-10); 37-game streak snapped vs. Creighton (3-17-22)
Trailing with 5:00 Left	1-2	13-35	Lost 1	SDSU is 20-78 in its last 98; 2022-23 wins: vs. FAU (4-1-23), vs. Creighton (3-26-23), vs. CSU (1-19-23), at Wyoming (1-7-23), vs. UC Irvine (11-29-22), vs. BYU (11-11-22)
Tied with 5:00 Left		3-4	Lost 3	SDSU is 6-7 in last 12 outings
In Overtime	2-0	6-2	Won 3	SDSU is 26-4 in its last 30 in OT; Last loss: vs. Arkansas (11-23-22); <b>Won last nine OT home games</b>
SDSU Outrebounds Opp.	5-0	115-12	Won 16	SDSU is 67-3 in its last 70; 84-4 in its last 88; 146-19 in its last 165 and 256-38 in its last 294 games
SDSU is Outrebounded	1-2	35-37	Lost 1	SDSU is 25-22 in its last 47 and 75-67 in its last 142 games when outrebounded; Last win: vs. California (11-25-23)
SDSU Commits Fewer TOs	4-2	107-22	Lost 1	SDSU is 79-16 in its last 95 and 152-29 in its last 181 when committing fewer turnovers. Last loss: at Grand Canyon (12-5-23)
Opp. Commits Fewer TOs	2-0	38-23	Won 9	SDSU is 101-57 in its last 158 games when committing more turnovers; Last win: at UC San Diego (12-1-23)
SDSU More FT Attempts	6-0	104-8	Won 27	SDSU is 75-3 in its last 78 and 242-33 in its last 275 games in this category. Last loss: vs. Arizona (11-22-22)
Opp. More FT Attempts	1-2	50-36	Lost 1	SDSU is 93-67 in its last 160 games in this category. Last win: at UC San Diego (12-1-23)
SDSU Shoots Better than Opp.	5-1	129-9	Won 4	SDSU is 47-3 in last 50; 101-5 in last 106; 131-9 in last 140; 291-19 in last 310 with higher FG pct. Last loss: at Brigham Young (11-10-23)
Opp. Shoots Better than SDSU	2-1	28-40	Lost 1	SDSU is 62-88 since the start of '10-11 when the opponent has a higher FG pct.; Last win: vs. Washington (11-19-23)
SDSU Shoots 50% or Better	1-0	54-1	Won 42	70-game win streak snapped at California (12-8-18). <b>Have won 96 straight at home when FG pct. &gt;= 50.0 pct. (last loss: UNLV, 1-26-02)</b>
SDSU Shoots Between 40-50%	5-2	74-25	Lost 1	Since March 3, 2010, SDSU is 169-43 overall and <b>90-11 at home</b>
SDSU Shoots 40% or Less	1-0	29-23	Won 1	<b>SDSU is 165-32 when shooting 38.9 pct. or better (since Jan. 31, 2015); SDSU is 124-9 since Feb. 22, 2012, at home, when shooting at least 38.9 pct.</b>
Opp. Shoots 50% or Better	2-0	5-13	Won 2	Last win: vs. Washington (11-19-23)
Opp. Shoots Between 40-50%	0-2	50-29	Lost 1	Last loss: at Grand Canyon (12-5-23); Last win: vs. Florida Atlantic (4-1-23)
Opp. Shoots 40% or Less	5-0	103-9	Won 22	SDSU is 79-6 in last 85; 312-39 in last 351 times the opponent has shot 40 pct. or less; Last loss: vs. Arkansas (11-23-22)
Opp. Shoots 35% or Less	4-0	51-2	Won 15	Had won 35 straight until vs. Boise State (1-22-22); Prior last loss in the category was at CSU (2-25-17); <b>SDSU 41-1 in last 42 gms. at Viejas dating back to 12-18-15 (GCU)</b>
SDSU Bench Outscores Opp.	3-1	103-24	Lost 1	SDSU is 82-16 in its last 98 and 230-48 in this category since the beginning of the 2010-11 season; Aztecs are 198-44 in last 242 games
Opp. Bench Outscores SDSU	4-1	51-24	Won 3	SDSU is 107-58 in this category since the beginning of the 2010-11 season
SDSU Scores Less Than 60		4-17	Lost 1	SDSU is 27-45 in its last 72 games when scoring less than 60 pts; Last wins: vs. Creighton (3-26-23), at Fresno St. (2/15/23), vs. Fresno St. (3-10-22) - snapped 9-gm losing streak
SDSU Scores At Least 60 & Less Than 70	1-1	43-21	Won 1	SDSU is 99-44 in its last 143 games. Last loss: at Brigham Young (11-10-23); <b>71-4 since March 15, 2019 at home</b>
SDSU Scores Between 70-79	3-1	59-8	Lost 1	SDSU is 61-8 in last 69; 148-16 in its last 164 when scoring 70-79; 31-game win streak snapped vs. Arizona (11-22-22); <b>54-3 at home in last 57</b>
SDSU Scores Between 80-89	2-0	36-3	Won 29	SDSU is 57-5 in its last 62 games when scoring between 80-89 points
SDSU Scores Between 90-99		14-0	Won 29	The Aztecs have won 29 straight games and are 39-2 since 1999-2000 when scoring 90+ points
SDSU Scores 100+	1-0	2-0	Won 28	The Aztecs have won 28 straight games when reaching triple digits. SDSU is 5-0 in games where it has scored 100+ points since the 1999-2000 season
Opp. Scores Less Than 50	1-0	17-1	Won 6	SDSU is 21-1 in last 22; 70-4 in last 74 in this category (losses: at UW, 12-7-14; vs. Wyo., 3-14-15; Little Rock, 11-21-15; vs. Boise 1-22-22)
Opp. Scores Less Than 60	2-0	84-7	Won 18	SDSU is 93-7 in its last 100 games in the category; Last loss: vs. Boise State (3-12-22) <b>SDSU is 140-4 the last 144 home games when holding the opponent to 60 points or less (last loss: vs. Boise State, 1-22-22)</b>
Opp. Scores Between 50-59	3-0	65-5	Won 14	SDSU is 65-5 in its last 70 games and 105-13 in last 118 games in this category
Opp. Scores Between 60-69	2-0	46-10	Won 4	SDSU is 29-4 in last 33 games; 101-32 in the category since the start of 2010-11.
Opp. Scores Between 70-79	1-2	25-18	Lost 1	SDSU is 41-39 in its last 80 games when allowing between 70-79 points
Opp. Scores Between 80-89		1-11	Lost 5	SDSU is 3-16 since the beginning of the 2010-11 season in this category.
Opp. Scores Between 90-99	1-0	1-3	Won 1	SDSU snapped a 24-game losing streak in the category by winning at TCU (3-3-12); Last win: vs. Washington (11-19-23)
Opp. Scores 100+			Lost 9	The Aztecs are 0-3 in this category since the 1999-2000 season.
Wearing Black	1-2	49-31	Lost 1	SDSU is 35-14 in last 49 and 92-62 in its last 154 in the black uniforms; Last worn at home: vs. Air Force (2-12-22)
Wearing Alternate Black (Red Writing)		19-6	Lost 1	Worn for first time of season at Colorado St. (1-18-23); Last loss vs. Connecticut (4-3-23)
Wearing Red		2-0	Won 3	Aztecs are 17-5 in their last 22 when wearing red since the start of 2010-11; Last worn: vs. Nevada (1-18-20)
Wearing White	5-0	100-16	Won 18	Aztecs are 70-7 in last 77; Last worn on the road at Stanford (11-15-22); Last neutral: vs. California (11-25-23); 15-game win streak ended vs. Utah State (3-7-20)
Wearing Retro White		3-1	Won 2	Wore vs. USD and vs. No. 2/3 Kansas in 2015-16; vs. Alabama State, Wyoming, Air Force in 2016-17; vs. Georgia and California, USU, CSU in 2017-18
Wearing Retro White Shorts		7-0	Won 7	Debuted vs. Colorado State (1-4-21)
Wearing Camouflage			Lost 1	SDSU lost to No. 9/9 Syracuse (11-11-12)
Wearing Pewter Gray			Won 2	Uniforms made its debut vs. USD (12-15-12); Also worn against UNLV (1-16-13), FS (2-9-13), BSU (3-13-13)
Wearing Turquoise	1-0	7-1	Won 1	Made its debut vs. Bakersfield (11-20-14); Also vs. SD Christian (11-18-15), vs. Savannah St. (11-28-16), vs. McNeese (11-17-17), vs. Jackson St. (11-27-18), vs. Tennessee State (11-25-19), vs. UC Irvine (11-27-20), vs. UT Arlington (11-20-21), vs. UC Irvine (11-29-22), vs. Saint Mary's (12-10-22), vs. Long Beach State (11-14-23)
On Monday	2-0	13-2	Won 2	Aztecs are 25-4 on Monday since the beginning of 2010-11. Last loss: vs. Connecticut (4-3-23) which snapped a 10-game win streak on the day
On Tuesday	1-1	25-10	Lost 1	SDSU is 57-17 in its last 74 games played on Tuesday. Last loss: at Grand Canyon (12-5-23)
On Wednesday		26-7	Won 5	SDSU is 41-11 in last 52 and 71-19 in its last 90 games played on Wednesday
On Thursday		19-3	Won 2	Aztecs played just 44 Thursday games since the start of the 2010-11 season and only two this season (3-9-23 vs. Colorado State & 3-17-23 vs. Charleston)
On Friday	2-1	21-6	Won 2	SDSU is 43-11 in its last 54 games played on the day
On Saturday	1-0	45-20	Won 9	SDSU is 99-44 in its last 143 games played on Saturday
On Sunday	1-0	9-1	Won 9	The Aztecs have played only 30 Sunday games since the beginning of the 2010-11 campaign (22-8)
In November	6-1	36-9	Won 5	SDSU is 70-18 in November since the beginning of the 2010-11 campaign
In December	1-1	25-9	Lost 1	The Aztecs are 69-18 in their last 87 games played in December. Last loss: at Grand Canyon (12-5-23)
In January		34-14	Lost 1	SDSU is 62-21 in last 83 and 78-25 in last 103 January games
In February		37-8	Lost 1	SDSU is 64-21 in its last 85 games played during the month
In March		25-8	Won 8	The Aztecs are 71-25 in their last 96 March games
In April		1-1	Lost 1	SDSU beat Florida Atlantic (4-1-23) in first-ever April game, but lost to Connecticut (4-3-23) in the national championship game