AVANEC BASKENBALI

FOUR STRAIGHT NCAA TOURNAMENT APPEARANCES | SEVEN-TIME MOUNTAIN WEST CHAMPIONS

2013-14

#AztecMBB Preseason Prospectus

Inside Look at #AztecMBB

Starters Returning: 2 - junior forward JJ O'Brien, senior guard Xavier Thames

Starters Lost: 3 - junior guard Jamaal Franklin, senior foward DeShawn Stephens, senior guard Chase Tapley

<u>Letterwinners Returning</u>: 6 - junior forward James Johnson, junior forward JJ O'Brien, junior forward Dwayne Polee II, sophomore forward Winston Shepard, sophomore forward Skylar Spencer, senior guard Xavier Thames

Letterwinners Lost: 8 - junior guard Jeremy Castleberry (graduation), senior guard Aaron Douglas (graduation), senior guard Narbeh Ebrahimian (graduation), junior guard LaBradford Franklin (transferred), junior guard Jamaal Franklin (NBA Draft), senior guard James Rahon (graduation), senior foward DeShawn Stephens (graduation), senior guard Chase Tapley (graduation)

Others Returning: 1 - junior guard Ryan Staten (walk-on and did not letter)

Newcomers: 5 - senior forward Josh Davis (Tulane graduate transfer; eligible immediately), freshman guard/forward Dakarai Allen (Rivals four-star recruit), junior guard Aqeel Quinn (Cal State Northridge transfer, eligible immediately), redshirt freshman forward Matt Shrigley (redshirted 2012-13), freshman guard **D'Erryl Williams** (Rivals three-star recruit)

Eligible in 2014-15: 1 - junior forward Angelo Chol (Arizona transfer; must sit out 2013-14 season)

- ▶ SDSU enters '13-14 having advanced to the NCAA tourney a school-record four straight seasons and won 23 or more games in five straight after last season's 23-11 effort.
- ▶ SDSU heads into the new season having earned a postseason berth and won 20 or more games eight years running. Both streaks are program records.

- ▶ Head coach Steve Fisher returns two starters and six letterwinners, and welcomes six others, half of which were with the program a season ago. The other three consist of one high-major Division I graduate student transfer and a pair of highly regarded prep teammates who garnered national recognition as seniors.
- ▶ The two returning starters represents Fisher's fewest since welcoming one back at the start of the 2011-12 campaign. What did Fisher and the Aztecs do that season? They went on to capture a share of the Mountain West regular-season title, earned an at-large berth to the NCAA tournament and finished with a 26-8 record, which equaled the second-most victories in program history.
- ▶ The Aztecs feature a roster that includes just two seniors, five juniors, a pair of sophomores and three freshmen. Ironically, the last time SDSU had just two seniors on the squad was in 2011-12, when they had a graduate transfer (Garrett Green) and an Aztec veteran (Tim Shelton), and went 26-8. This season, San Diego State has graduate transfer Josh Davis and SDSU vet Xavier Thames.
- ▶ The 2013-14 Aztecs enter the upcoming season having played in 450 career Division I games, which includes 220 starts. Among those on the active roster (12), half have played in the postseason (6), while 10 have been a part of programs that advanced to postseason play.
- ▶ Even though San Diego State is set to lose 1,461 points, 649 rebounds and 64 blocked shots from a year ago, it will replenish a big chunk of those figures with the addition of Josh Davis. Last year, the Tulane transfer scored 617 points, which would make up 42.2 percent of the lost scoring, grabbed 374 rebounds, which is 57.6 percent of the departed rebounding, and blocked 30 shots, which is 46.9 percent of the lost rejections.
- ▶ SDSU also returns its leading shot blocker (Skylar Spencer) and second-leading assist man (Xavier Thames) and rebounder (JJ O'Brien) from a year ago.

2012-13 Results

Overall: 23-11 | MW: 9-7 H: 14-1 | A: 4-6 | N: 5-4

NOVEMBER

11 \$vs. [9/9] Syracuse L, 49-62 13 San Diego Christian W, 91-57 W. 60-44 17 at Missouri State

21 Arkansas-Pine Bluff 25 at USC

W. 79-43 W, 66-60

DECEMBER

%vs. [rv/24] UCLA W, 78-69 W, 74-62 Texas Southern UC Santa Barbara W, 84-70 San Diego W, 72-56

18 Point Loma Nazarene W, 76-49 22 #vs. San Francisco W, 80-58

23 #vs. Indiana State W, 62-55 25 #vs. [3/3] Arizona L, 67-68

> JANUARY CSU Bakersfield W, 72-57

*at Fresno State W, 65-62 12 *Colorado State ot-W, 79-72

16 *[rv/23] UNLV L, 75-82 *at Wvomina L. 45-58

23 *at Nevada W, 78-57

*[15/17] New Mexico W, 55-34 26 **FEBRUARY**

2

L, 67-70 *at Air Force *Boise State W, 63-62

W, 75-53 *Fresno State 13 *at [24/24] Colorado State L, 60-66

16 *at UNLV L, 70-72 19 *Wyoming W, 79-51

W, 88-75 23 *Nevada

27 *at [14/14] New Mexico L, 60-70 MARCH

W, 58-51 *Air Force *at Boise State L, 65-69 13 !vs. Boise State W, 73-67

15 !vs. [15/14] New Mexico L, 50-60 W, 70-55 22 `vs. Oklahoma

24 `vs. Florida Gulf Coast L, 71-81

\$ - USS Midway, % - Wooden Classic, # Diamond Head Classic, * - MW game, ! - MW Championship, ` - NCAA Tournament

Aztecs At-A-Glance

No.	Name (Career G/GS)	Pos.	Ht.	Wt.	CI.	PPG*	RPG*	Misc.*	Note Returning Starter; * - Most Recent Div. I Stats
0	Skylar Spencer (34/0)	F	6-9	235	So.	2.9	2.9	1.5 bpg	1 of 3 to play in every game in '12-13; Returning leader in blocked shots
_ 2	► Xavier Thames (92/59)	G	6-3	190	Sr.	9.5	2.7	2.4 apg	Leading returner in scoring and assists; Two-year returning starter
_ 3	Angelo Chol (63/0)	F	6-9	225	Jr.	1.9	2.0	44.7 FG	Will sit out 2013-14 after transferring from Arizona; San Diego native
4	Dakarai Allen (0/0)	G	6-5	185	Fr.				Attended Sheldon High in Sacramento, Calif.; Rivals.com: four stars
_ 5	Dwayne Polee II (59/27)	F	6-7	195	Jr.	2.8	1.9	71.4 FT	Played in 26 games in his first year as an Aztec (2012-13); Avg. 9.4 mins.
_10	Aqeel Quinn (55/10)	G	6-3	200	Jr.	6.8	2.1	1.7 apg	Walk-on; Sat out last year after transferring from Cal State Northridge
_11	D'Erryl Williams (0/0)	G	6-3	190	Fr.				Attended Sheldon High in Sacramento, Calif.; Rivals.com: three stars
_12	James Johnson (19/0)	F	6-9	235	Jr.	1.1	0.2	50.0 FG	Played in 13 games after becoming eligible at mid-year last season
_13	Winston Shepard (31/2)	F	6-8	210	So.	5.7	3.5	2.0 apg	Second-leading returner in rebounding and assists, third in scoring
_20	▶ JJ O'Brien (56/54)	F	6-7	225	Jr.	7.2	4.5	52.6 FG	Leading returner in rebounding and field-goal percentage
_22	Josh Davis (97/68)	F	6-8	215	Sr.	17.6	10.7	49.2 FG	Graduate student; Eligible immediately after transferring from Tulane
_24	Ryan Staten (7/0)	G	6-1	195	Jr.	0.4	0.2	0.4 spg	Walk-on; Played in a career-high five games in 2012-13
_40	Matt Shrigley (0/0)	F	6-6	195	R-Fr.				Redshirted last season after attending La Costa Canyon in San Diego

Head Coach: Steve Fisher (Illinois State, 1967) • 465-253 (23rd full season overall) • 281-171 (15th season at SDSU) Associate Head Coach/Head Coach In Waiting: Brian Dutcher, 15th season (Minnesota, 1982) Assistant Coaches: Mark Fisher, 12th season (Michigan, 2001), Justin Hutson, 6th season (CSU Bakersfield, 1994) Director of Operations: Matt Soria, 14th season (San Diego State, 2002) Director of Player Development: David Velasquez, 12th season (San Diego State, 2007) Athletic Trainer: Tom Abdenour, 3rd season (Wayne State, 1976)

Team Notes

- ▶ San Diego State returns six letterwinners off a squad which...
 - Finished 23-11 and advanced to the school's fourth consecutive NCAA tournament.
 - Held a national ranking for 15 consecutive weeks.
 - Won at least 23 games for the fifth consecutive season.
 - Won 20-plus games for a school-record eighth straight season and reached the 20-win plateau for the ninth time during Steve Fisher's tenure and the 11th time in SDSU's Division I history.
 - Reached the postseason for an eighth straight season (5 NCAA, 3 NIT).
 - Reached the third round of the NCAAs for the second time in three seasons and was one of just two MW schools to advance past the second round.
- ▶ SDSU is one of 16 schools nationally to have won 20 or more games eight straight seasons (Akron, Brigham Young, Butler, Duke, Florida, Gonzaga, Kansas, Louisville, Marquette, Memphis, North Carolina, Ohio State, Pittsburgh, Syracuse, Utah State).
- ▶ The Aztecs are the class of California having won 33 straight games vs. schools from the state. Last year, San Diego State went 10-0 vs. California schools, which included victories over USC (away) and UCLA (neutral). SDSU also went 2-1 vs. the Pac-12 Conference in 2012-13 and have won 11 of the last 12 vs. the current Pac-12 configuration.
- ▶ San Diego State loses a lot of staples from an NCAA tournament team, but returns solid core as it heads into the 2013-14 season. Gone are starters Jamaal Franklin, Chase Tapley and DeShawn Stephens, and part-time starter James Rahon. Back are starters Xavier Thames and JJ O'Brien and one huge get in Tulane graduate transfer Josh Davis. Throw in the ultra-versatile Winston Shepard and one of the Mountain West's top shot blockers in Skylar Spencer, and the Aztecs looked poised to compete for a league championship and a fifth-straight NCAA berth.
- ▶ Thames returns for his senior campaign as the team's top returner in scoring (9.5), assists (2.4), three-point field goals made (37), three-point field-goal percentage (.356) and free-throw percentage (.815), while sharing the honor in steals (31) with O'Brien. A two-year SDSU starter and one the most experienced point guards in the West, Thames is aiming to return to his sophomore season form (All-Mountain West) after a back injury suffered right before conference limited his time on the floor throughout the MW slate and into the postseason as a junior a year ago.
- ▶ O'Brien, who is one the smartest basketball players in America, is back for his second season at SDSU as a junior. The versatile forward, who can play 1-5 on the floor, is the Aztecs' returning leader in rebounding (4.5) and field-goal percentage (.526), and second-leading returner in scoring (7.2). Having sat out the previous year after transferring from Utah, last season O'Brien picked up his game as the year progressed, averaging 9.1 points and 5.6 rebounds in conference games. In fact, his three double-digit rebounding games and two double-doubles came against the top MW opposition (Colorado State, New Mexico, UNLV).
- ▶ Davis is on Montezuma Mesa expected to fill the void left by the departed seniors. Tough task. But if anyone can accomplish it, Davis is the guy, especially after the season he had at Tulane last year when he averaged 17.6 points and 10.7 rebounds, shot 49.2 percent from the floor, 71.6 percent from the free-throw line and posted 19 double-doubles. To put it in perspective, Davis averaged more points, more rebounds, shot a higher percentage from the floor, and had more blocked shots and double-doubles than two-time All-American and Mountain West first-teamer Jamaal Franklin. At 6-8, 215-pounds, expect Davis, who was tabbed as the No. 2 transfer by ESPN's Jeff Goodman, to give SDSU the size and impact not seen around these parts since Kawhi Leonard graced the Viejas Arena floor.
- ▶ Shepard is one of the most exciting players in the Mountain West with his above-average ability to do all things well. Need a ball-handler? Check. Need a stop defensively? Check. Need to get to the rim? Check. Need a post touch? Check. You get the picture. As a true freshman last year, Shepard showed glimpses of what he can do (third-leading returning scorer, second-leading returning assist man) and with a Division I season under his belt, the sophomore should be even that much more impactful in 2013-14.
- ➤ Spencer was one of three Aztecs to play in all 34 games last season as a true freshman and made his mark on the defensive end of the floor. The 6-9, 235-pound fly swatter blocked a San Diego State-freshman-record 51 shots, which eclipsed the previous record of 45 (1982). In fact, Spencer's 51 blocks was 31 more than Michael Cage's freshman total in 1981 and four more than Cage's senior-year figure before he went on to become a first-round NBA Draft pick in 1984. Still raw offensively, one can expect him to shoot a high percentage after connecting on 66.2 percent of his field-goal attempts in 2012-13.
- ▶ The team will also welcome back **Dwayne Polee II** and **James Johnson**, a pair of high-level Division I transfers who made their debut with the Aztecs last season. Polee II saw limited time on the floor, but played in 26 of SDSU's 34 games last season. The ultra-athletic wing is expected to see plenty of time as a junior with the graduation of Tapley and the void left by Franklin after declaring for the NBA Draft. Johnson, meanwhile, became eligible at mid-season last year and saw action in 13 games. With a full season with the Aztecs under his belt, Johnson should benefit and be able to use his 6-9, 235-pound frame down low.
- Not new to the program, but new to the floor are Matt Shrigley and Aqeel Quinn. Shrigley redshirted last season, but at times was the best player on the practice court. The local product out of La Costa Canyon High can fill it up from deep and beat defenders off the bounce and get to the rack. Expect him to see plenty of minutes on the wing. Quinn, meanwhile, will be eligible after sitting out last year following his transfer from Cal State Northridge. The guard averaged nearly seven points for the Matadors during his sophomore campaign and will compete for time at shooting guard. His time with the Aztecs in 2012-13 will prove invaluable this season.
- Making their debut for SDSU will be a pair of high school teammates in Dakarai Allen and D'Erryl Williams out of Sheldon High in Sacramento. Allen is a decorated four-star standout, according to Rivals.com, while Williams is a three-star performer. The duo led Sheldon to the semifinals of the California state tournament and ultimately a 27-6 record, a No. 27 national ranking and No. 5 state ranking (MaxPreps.com). Both are expected to come in and compete immediately for time with Allen on the wing and Williams at point. Sacramento has been good to the Aztecs of late, producing a 1,000-point scorer in the recently departed Tapley and returning starter Thames.
- ▶ Angelo Chol will sit out this season, but his impact on the practice floor cannot be denied. A local product out of San Diego, Chol returns home after a two-year stay at Arizona. His presence, which covers 6 feet, 9 inches and weighs 225 pounds, will undoubtedly help SDSU in skill building and game planning.

Awards Candidates

Josh Davis

*** All-America, All-Conference, All-Region Candidate, Newcomer of the Year ***

Senior, Forward, 6-8, 215, Raleigh, N.C. (Tulane)

- ▶ 17.6 ppg, 10.7 rpg, 1.7 apg, 49.2 FG pct., 71.6 FT pct.
- Averaged a double-double for Tulane last season, while shooting nearly 50 percent from the floor, en route to all-Conference USA first-team honors.
- ▶ Would return as SDSU's leading scorer and rebounder and the Mountain West's second-leading returning scorer (by 0.01 point) and top rebounder had he competed for the Aztecs in 2012-13.
- ▶ Recorded 19 double-doubles, scored in double figures 31 times (11 20-point efforts) and pulled down at least 10 rebounds 21 times last season.
- ▶ Finished fourth nationally in double-doubles and eighth in rebounds per game.

Xavier Thames

- *** All-Conference, All-Region Candidate ***
- Senior, Guard, 6-3, 190, Sacramento, Calif. (Pleasant Grove HS)
- ▶ 9.5 ppg, 2.7 rpg, 2.4 apg, 1.0 spg, 81.5 FT pct.
- ► San Diego State's top returner in scoring, assists, steals, three-point field-goal percentage, free-throw percentage.
- ▶ Reached double figures in scoring 15 times and led the team in assists eight times.
- ▶ Had one turnover or less 13 times and had a positive assist-to-turnover ratio 18 times
- ▶ Made at least one three-point field goal in 23 of his 30 games played and multiple threes eight times.
- ▶ Earned all-Mountain West accolades as a sophomore (2011-12).

JJ O'Brien

- *** All-Conference, All-Region Candidate ***
- Junior, Forward, 6-7, 225, Rancho Cucamonga, Calif. (Utah)
- ▶ 7.2 ppg, 4.5 rpg, 1.5 apg, 1.0 spg, 52.6 FG pct.
- ▶ SDSU's leading returner in rebounding, offensive rebounding, steals and fieldgoal percentage, and second-leading returner in scoring.
- ▶ Is the ninth-leading returner in the MW in rebounding (seventh in conference games only) and top returning player in the league in offensive rebounds (3.4; conference games only).
- ▶ Upped his production in conference play and returns as the team's leading scorer (9.1; MW games only). Scored in double figures 10 times in league action, compared to three in non-conference games
- ▶ His two double-doubles and his three double-figure rebounding efforts occurred against Mountain West foes.
- ▶ Led the team in scoring twice, in rebounding five times and in assists six times.

Winston Shepard

*** All-Conference ***

Sophomore, Forward, 6-8, 210, Houston, Texas (Findlay Prep)

- ▶ 5.7 ppg, 3.5 rpg, 2.0 apg
- ▶ Returns as SDSU's second-leading rebounder, assists and steals man from a season ago, and third-leading scorer.
- Led the team in assists four times and rebounding once.
- ▶ Scored in double figures six times last season, including his career-high 18 points to go along with five rebounds and five assists vs. UNLV.
- ▶ Had a positive assist-to-turnover ratio 13 times and had four or more assists five times as a true freshman.
- ▶ Production increased in Mountain West play (non-conference-MW splits): scoring (4.3-7.3), rebounding (2.7-4.1), assists (1.9-2.3), field-goal percentage (33.3-44.3), three-point percentage (25.0-26.3), free-throw percentage (50.0-63.0).
- ▶ Per 40-minute averages in 2012-13: 11.3 ppg, 7.0 rpg, 3.9 apg.

Skylar Spencer

- *** All-Conference, Conference Defensive Player of the Year *** Sophomore, Forward, 6-9, 235, Inglewood, Calif. (Price HS)
- ▶ 2.9 ppg, 2.9 rpg, 1.5 bpg, 66.2 FG pct.
- ▶ Returns as SDSU's top shot blocker and the No. 2 shot blocker in the Mountain West, while averaging just 14.2 minutes.
- ▶ Is the second-best returning offensive rebounder on the team after grabbing 40 last season.
- ▶ Owns the top shooting accuracy, percentage wise, after connecting on 66.2 percent of his attempts last year.
- ▶ Pulled down a career-high 11 boards at USC in 30 minutes of action.
- ▶ Per 40-minute averages in 2012-13: 8.0 ppg, 8.3 rpg, 4.2 bpg.

Media Information

General Information
Location San Diego, Calif., 92182
Founded
Enrollment
Nickname
Colors
PMS Color
Arena
Opened1997
Capacity
AffiliationNCAA Division
Conference
President Dr. Elliot Hirshman
Alma Mater (Year)Yale (1983
Athletics DirectorJim Ster
Alma Mater (Year) Western Washington (1980
Athletic Department Phone619-594-3019
Ticket Office Phone
or 619-283-SDSU

History

Seasons of Basketball Entering 93rd
First Season of Basketball 1921-22
All-Time Record
NCAA Tournament Appearances11
Seasons of Div. I Basketball $\ \ldots \ $. Entering 44th
First Season of Div. I Basketball 1970-71
All-Time Div. I Record
NCAA Div. I Tournament Appearances9
Last NCAA Appearance
NIT Appearances5
Last NIT Appearance

Media Relations

Media Kelalions
Assistant AD/MBB Mike May
May Cell Phone
May E-mail
Assistant MRD/MBB Darin Wong
Wong Cell Phone
Wong E-mail
SID Mailing Address Aztec Media Relations
Fowler Athletics Center
5302 55th Street, Suite 3014
San Diego State University
San Diego, CA 92182
SID Main Office Number 619-594-5547
SID Fax Number 619-582-6541



Basketball Staff

Head Coach Steve Fisher
Alma Mater (Year) Illinois State (1967)
Record at SDSU (Years)281-171 (14)
Record Overall (Years)465-253 (22 full)
Basketball Office Phone619-594-6249
Best Time to Contact Fisher Contact May
Associate Head Coach/
Head Coach in Waiting Brian Dutcher
Alma Mater (Year) Minnesota (1982)
Assistant Coach
Alma Mater (Year) Michigan (2001)
Assistant Coach Justin Hutson
Alma Mater (Year) CSU Bakersfield (1994)
Director of Basketball Operations Matt Soria
Alma Mater (Year) San Diego State (2002)
Director of Player Development David Velasquez
Alma Mater (Year) San Diego State (2007)
Basketball Trainer Tom Abdenour
Alma Mater (Year)Wayne State (1976)
$\mbox{Administrative Assistant} \ \dots \dots \ \ . \ \ . \ \ . \ \ . \ \ . \ \ . \ $

Team Information

Tourn Innomman	OII			
	Total	Home	Away	Neu.
2012-13 Record	23-11	14-1	4-6	5-4
2012-13 MW Record	9-7	7-1	2-6	
Mountain West Finish				.T-4th
MW Tournament		Sen	nifinalis	t (1-1)
Postseason				NCAA
NCAA Finish	Sou	th Third	Round	1 (1-1)
Starters Returning/Lost				2/3
Letterwinners Returning	/Lost .			6/8

Media Information

Radio Station	AM 600 KOGO
Play-By-Play Announcer	Ted Leitner
PBP Phone Number	.858-560-6671
Video Footage Contact	Jason Bott
VFC Phone Number	.619-594-2428
Beat Writer	Mark Zeigler
	U-T San Diego
	619-293-1341

Media Services

SID Office Phone619-594-5547
SID Office Fax
Viejas Arena Press Row619-265-5853
Website
Twitter @GoAztecs
${\sf Facebook} \ldots {\sf facebook}.{\sf com/goaztecs}$
Instagram@GoAztecs

2013-14 Roster Breakdown

Starters Returning (2)						
Player	Ht.	Wt.	CI.	Pos.	PPG	RPG
JJ O'Brien	6-7	225	Jr.	F	7.2	4.5
Xavier Thames	6-3	190	Sr.	G	9.5	*2.4

Total Letterwinners Returning (6)

Player	Ht.	Wt.	CI.	Pos.	PPG	RPG
James Johnson	6-9	235	Jr.	F	1.1	0.2
JJ O'Brien	6-7	225	Jr.	F	7.2	4.5
Dwayne Polee II	6-7	195	Jr.	F	2.8	1.9
Winston Shepard	6-8	210	So.	F	5.7	3.5
Skylar Spencer	6-9	235	So.	F	2.9	2.9
Xavier Thames	6-3	190	Sr.	G	9.5	*2.4

Others Returning (1)

Player	Ht.	Wt.	CI.	Pos.	PPG	RPG
Ryan Staten	6-1	195	Jr.	G	0.4	0.2

Newcomers (5)

Player	Ht.	Wt.	Cl.	Pos.
Dakarai Allen	6-5	185	Fr.	G
Josh Davis	6-8	215	Sr.	F
Aqeel Quinn	6-3	200	Jr.	G
Matt Shrigley	6-6	195	RFr.	F
D'Erryl Williams	6-3	190	Fr.	G

Starters Lost (3)

Player	Ht.	Wt.	Cl.	Pos.	PPG	RPG
Jamaal Franklin	6-5	205	Jr.	G	17.0	9.5
DeShawn Stephens	6-8	225	Sr.	F	6.1	5.1
Chase Tapley	6-3	195	Sr.	G	13.5	3.2

Total Letterwinners Lost (8)

Player	Ht.	Wt.	CI.	Pos.	PPG	RPG
Jeremy Castleberry	5-10	205	Jr.	G	0.5	0.3
Aaron Douglas	6-1	195	Sr.	G	1.3	0.0
Narbeh Ebrahimian	6-3	200	Sr.	G	0.5	0.0
LaBradford Franklin	6-2	175	Jr.	G	3.0	0.7
Jamaal Franklin	6-5	205	Jr.	G	17.0	9.5
James Rahon	6-5	205	Sr.	G	7.0	1.8
DeShawn Stephens	6-8	225	Sr.	F	6.1	5.1
Chase Tapley	6-3	195	Sr.	G	13.5	3.2

Honors Candidates

Josh Davis - All-America, All-MW, All-Region, MW Newcomer of the Year

Xavier Thames - All-MW, All-Region

JJ O'Brien - All-MW, All-Region

Skylar Spencer - All-MW, MW Defensive Player of the Year

Winston Shepard - All-MW

Dakarai Allen - MW Freshman of the Year

* - Indicates assists per game.

Aztec Players

2013-14 San Diego State Alphabetical Roster

							Most Rec	ent Div.	l Season	
No.	Name	Pos.	Ht.	Wt.	Yr.	Ехр.	PPG	RPG	APG	Hometown (High School/Previous School)
4	Dakarai Allen	G	6-5	185	Fr.	HS				Sacramento, Calif. (Sheldon High)
22	Josh Davis	F	6-8	215	Sr.	TR	17.6	10.7	1.7	Raleigh, N.C. (Athens Drive (N.C) High/Tulane Univ.)
12	James Johnson	F	6-9	235	Jr.	1 L	1.1	0.2	0.1	Wildomar, Calif. (Elsinore High/Univ. of Virginia)
20	JJ O'Brien	F	6-7	225	Jr.	1 L	7.2	4.5	1.5	Rancho Cucamonga, Calif. (Alta Loma High/Univ. of Utah)
_ 5	Dwayne Polee II	F	6-7	195	Jr.	1 L	2.8	1.9	0.2	Los Angeles, Calif. (Westchester High/St. John's Univ.)
10	Ageel Quinn	G	6-3	200	Jr.	TR	6.8	2.1	1.7	Gardena, Calif. (Leuzinger High/CS Northridge)
13	Winston Shepard	F	6-8	210	So.	1 L	5.7	3.5	2.0	Fresno, Texas (Findlay Prep (Nev.))
40	Matt Shrigley	F	6-6	195	Fr.	RS				San Diego, Calif. (La Costa Canyon High)
0	Skylar Spencer	F	6-9	235	So.	1 L	2.9	2.9	0.2	Inglewood, Calif. (Price High)
24	Ryan Staten	G	6-1	195	Jr.	SQ	0.4	0.2	0.0	San Pablo, Calif. (Piedmont High)
2	Xavier Thames	G	6-3	190	Sr.	2L	9.5	2.7	2.4	Sacramento, Calif. (Pleasant Grove High/Washington State Univ.)
11	D'Erryl Williams	G	6-3	190	Fr.	HS				Sacramento, Calif. (Sheldon High)

2013-14 San Diego State Numerical Roster

							Most Re	cent Div.	I Season	
No.	Name	Pos.	Ht.	Wt.	Yr.	Exp.	PPG	RPG	APG	Hometown (High School/Previous School)
0	Skylar Spencer	F	6-9	235	So.	1L	2.9	2.9	0.2	Inglewood, Calif. (Price High)
2	Xavier Thames	G	6-3	190	Sr.	2L	9.5	2.7	2.4	Sacramento, Calif. (Pleasant Grove High/Washington State Univ.)
4_	Dakarai Allen	G	6-5	185	Fr.	HS				Sacramento, Calif. (Sheldon High)
_ 5	Dwayne Polee II	F	6-7	195	Jr.	1L			0.2	Los Angeles, Calif. (Westchester High/St. John's Univ.)
10	Ageel Quinn	G	6-3	200	Jr.	TR	6.8	2.1	1.7	Gardena, Calif. (Leuzinger High/CS Northridge)
11	D'Erryl Williams	G	6-3	190	Fr.	HS				Sacramento, Calif. (Sheldon High)
12	James Johnson	F	6-9	235	Jr.	1 L	1.1	0.2	0.1	Wildomar, Calif. (Elsinore High/Univ. of Virginia)
13	Winston Shepard	F	6-8	210	So.	1 L	5.7	3.5	2.0	Fresno, Texas (Findlay Prep (Nev.))
20	JJ O'Brien	F	6-7	225	Jr.	1L	7.2	4.5	1.5	Rancho Cucamonga, Calif. (Alta Loma High/Univ. of Utah)
22	Josh Davis	F	6-8	215	Sr.	TR	17.6	10.7	1.7	Raleigh, N.C. (Athens Drive (N.C) High/Tulane Univ.)
24	Ryan Staten	G	6-1	195	Jr.	SQ	0.4	0.2	0.0	San Pablo, Calif. (Piedmont High)
40	Matt Shrigley	F	6-6	195	Fr.	RS				San Diego, Calif. (La Costa Canyon High)

Head Coach: Steve Fisher (Illinois State, 1967)
Associate Head Coach: Brian Dutcher (Minnesota, 1982)

Assistant Coaches: Mark Fisher (Michigan, 2001), Justin Hutson (CSU Bakersfield, 1994)

Director of Operations: Matt Soria (San Diego State, 2002)
Director of Player Development: David Velasquez (San Diego State, 2007)

Eligible in 2014-15

							Most Re	cent Div.	I Season	
No.	Name	Pos.	Ht.	Wt.	Yr.	Exp.	PPG	RPG	APG	Hometown (High School/Previous School)
3	Angelo Chol	F	6-9	225	Jr.	TŘ	1.9	2.0	0.1	San Diego, Calif. (Hoover High)

► Pronunciations Dakarai Allen Duh-kar-ree Allen Aqeel Quinn Uh-keel Quinn Xavier Thames Xavier Th-AllMS D'Erryl Williams Dee-errol Williams Debugger By Class Seniors (2) Josh Davis, Xavier Thames Juniors (5) James Johnson, JJ O'Brien, Dwayne Polee II, Aqeel Quinn, Ryan Staten	Sophomores (2) Winston Shepard, Skylar Spencer Freshmen (3) Dakarai Allen, Matt Shrigley, D'Erryl Williams	■ By Position Guards (5) Dakarai Allen, Aqeel Quinn, Ryan State, Xavier Thames, D'Erryl Williams Forwards (7) Josh Davis, James Johnson, JJ O'Brien, Dwayne Polee II, Winston Shepard, Matt	Shrigley, Skylar Spencer Centers (0) None
---	--	---	---



Record Breakdown

Career

Home	264-72
Away	121-143
Neutral	80-37
By Month	
November	68-23
December	124-42
January	102-68
February	85-69
March	81-46
April	4-2

Games Decided By/In 1-Point Games 22-9 2 Points 24-20 3 Points or Less 88-60 Overtime 35-16

Steve Fisher

Entering 23rd-Full Season • 15th Season at SDSU • Illinois St., 1967

Steve Fisher has guided the Aztec basketball program to unparalleled heights. In 14 seasons, he has taken a program that regularly missed out on the conference postseason tournament, to one which has become one of the best programs in the country.

The best news for SDSU fans is that the school exercised its contract option on Fisher prior to the 2011-12 season, which keeps the coach on Montezuma Mesa through 2014-15.

When Fisher arrived on the scene in March of 1999, he found a basketball program that wasn't good enough to be called average. The Aztecs had suffered through 13 losing seasons in 14 years. Members of the school's last NCAA team were in the early stages of middle age. The expectations were set. The Aztecs were expected to lose. The year before Fisher's arrival on campus, San Diego State won just four games.

Now those days are a distant memory. Fisher has guided San Diego State to the NCAA Tournament six times, including four straight with third-round appearances in two of the last three years. In 2011, he led SDSU to a 34-3 record and a berth in the Sweet 16. Fisher has also taken the Aztecs to the NIT four times, including their run to the national semifinals in 2009. San Diego State has currently been to the postseason eight straight years.

On March 26, 1999, San Diego State announced its arrival on the basketball scene when it introduced Fisher as its new coach. Fresh from a stint with the Sacramento Kings and with three appearances in the Final Four and a national championship in his pocket, he rolled up his sleeves and went to work. And work was needed. It looked to be a daunting challenge and yet the man with one of the highest winning percentages in NCAA Tournament history had no reservations.

No head-coaching career, at any level, started quicker than that of Fisher. Six games into his head-coaching career he was undefeated and sporting a national championship ring. And the success didn't stop with the national title.

Fisher's eight-plus seasons at Michigan produced a 184-82 (.692) record, nine postseason tournament berths and three trips to the NCAA championship game, including the magical run to the 1989 national title.

Under Fisher, the Wolverines also claimed an NIT championship, won at least 20 games four times and finished among the top three in the powerful Big Ten Conference five times. In 1995, Michigan set a league record by holding opponents to just 39.4 percent shooting from the floor.

Fisher and Co., raised the bar even higher in the postseason. His seven NCAA Tournament teams at Michigan combined for a 20-6 record, which put him fourth among active coaches and ninth in NCAA history with a winning percentage of .769 in the national bracket after his stint in Ann Arbor. Only 13 coaches have taken more teams to the Final Four, including just five that are still active. He is one of three coaches to take three squads to the Final Four in the first five years of a head-coaching career, and one of just six coaches to lead a team to a NIT title as well as the NCAA.

His accomplishments may be even greater at San Diego State. In 2001-02 he led the Aztecs to the postseason for the first time since 1985 and for just the fourth time ever. The 21 wins were second most for the school as a Division I program and the most since 1985. The fact that those numbers came after just three seasons signifies what is one of the great turnarounds in college basketball.

He followed that up with a third consecutive season with a .500 or better record in 2002-03 and led SDSU back to the postseason for the second consecutive season for only the second time in the school's Division I history. In addition, SDSU claimed its first Division I postseason victory with a win in the NIT.

In 2006-07, he led SDSÜ to the MW regular season and tournament crowns and a berth in the NCAA Tournament. That team finished with a Division I then-school-record 24 wins. And the last seven seasons, Fisher has led the Aztecs to seven additional 20-win seasons, including five straight 23-win campaigns, and seven consecutive postseason appearances. In 2012, in what was perceived as a rebuilding year, Fisher led SDSU to a 26-8 record, a spot in the NCAA Tournament and its second straight Mountain West regular-season title. Then last season, Fisher and the Aztecs advanced to the third round of the NCAAs for the second time in three years with their third-ever NCAA tournament win.

	e Fisher Year-	-,	•			Confere	nce	
ear	School	W	L	Pct.	W	L	Pct.	Postseason/Honors
989	Michigan	6	0	1.000	-	-		NCAA Champions
989-90	Michigan	23	8	.742	12	6	.667	NCAA Second Round
990-91	Michigan	14	15	.483	7	11	.389	NIT First Round
991-92	Michigan	25	9	.735	11	7	.611	NCAA Runner-Up, Basketball Times Coach of the Year
992-93	Michigan	31	5	.861	15	3	.833	NCAA Runner-Up
993-94	Michigan	24	8	.750	13	5	.722	NCAA Regional Finalist
994-95	Michigan	17	14	.548	11	7	.611	NCAA First Round
995-96	Michigan	20	12	.625	10	8	.556	NCAA First Round
996-97	Michigan	24	11	.686	9	9	.500	NIT Champions
ight Full S	easons at UM	184	82	.692	88	56	.611	7 NCAA Tournaments, 9 Postseason Appearances
ear	School	W		Pct.	W		Pct.	Postseason/Honors
999-00	San Diego State	vv 5	23	.179	VV	14	.000	Posisedson/ Floriors
000-01	San Diego State	14	14	.500	4	10	.286	8th-most improved team in the country (Sagarin Ratings)
001-02	San Diego State	21	12	.636	7	7	.500	NCAA First Round; Aztecs' first NCAA trip since 1985
002-03	San Diego State	16	14	.552	6	8	.429	NIT Second Round; Aztecs reach postseason in consecutive yrs
003-04	San Diego State	14	16	.483	5	9	.357	Two players that earned all-league honors return in 04-05
004-05	San Diego State	11	18	.379	4	10	.286	Young Aztecs drop seven gms. by four pts. or less or OT
005-06	San Diego State	24	9	.727	13	3	.813	MWC regular season and tournament champs.; NCAA berth
006-07	San Diego State	22	11	.667	10	6	.625	NIT Second Round; First road win in D-I postseason tourney
007-08	San Diego State	20	13	.606	9	7	.563	NIT First Round; Third straight 20-win season
008-09	San Diego State	26	10	.722	11	5	.688	NIT Semifinals; Fourth straight 20-win year; SDSU-record 26 wins
009-10	San Diego State	25	9	.735	11	5	.667	NCAA First Round, MWC tournament champions
010-11	San Diego State	34	3	.919	14	2	.875	NCAA Sweet 16; MWC champions (co-reg. season, tourney), MWC COY
011-12	San Diego State	26	8	.765	10	4	.714	NCAA Second Round; MW co-reg. season champs; MW COY
012-13	San Diego State	23	11	.676	9	7	.563	NCAA Third Round; Fifth straight season with at least 23 wins
4 Seasons	s at SDSU	281	171	.622	113	97	.538	6 NCAA Tournaments; 10 Postseason Appearances
		W	1	Pct.	W	1	Pct.	Postsegson/Honors
	son Career	465	253	.648	201	153	.568	13 NCAA Tournaments, 19 Postseason Appearances



Brian Dutcher
Associate Head
Coach/Head Coach in
Waiting
15th Season at SDSU
Minnesota '82

One of Steve Fisher's first moves as head coach at San Diego State was to hire Brian Dutcher as his top assistant. Dutcher, 53, was a regional scout for the Sacramento Kings before assuming the role of assistant head coach at SDSU.

When Fisher decides to retire, Dutcher will assume head coaching duties as he was anointed "head coach in waiting" in August of 2011.

Dutcher served as assistant coach and later associate head coach at Michigan under Fisher. He spent 10 seasons on the Wolverine staff, establishing himself as one of the nation's top assistant coaches. His first year in Ann Arbor was 1989 and resulted in a national title for Michigan as he assisted then-interim head coach Steve Fisher on the bench.

Dutcher headed up UM's recruiting efforts in 1990-91 when the Wolverines inked Juwan Howard, Ray Jackson, Jimmy King, Jalen Rose and Chris Webber. The "Fab Five" is considered perhaps the best recruiting class in NCAA history. Dutcher helped lead that group to nearly 100 wins, two berths in the NCAA championship game and a regional final over a four-year period. He was also on the Michigan staff for an NIT championship and a Big Ten tournament title (1998).

Dutcher's recruiting prowess, however, was demonstrated by more than just the "Fab Five" haul. Michigan had the nation's top-ranked recruiting class in 1993-94 and in 1994-95, with a group that included Maurice Taylor and Jerod Ward. The accomplishment marked the first time that a university had the nation's top class in consecutive years.

His efforts at SDSU have gained accolades as well. The first full-year recruiting effort by Fisher, Dutcher and Co., resulted in a consensus top-40 group. Their second resulted in a top-25 class without counting a pair of high-profile transfers. Ten seasons ago, Dutcher helped attract SDSU's first McDonald's All-American. In 2004, freshmen Brandon Heath and Marcus Slaughter earned starting spots and all-league recognition. Dutcher was a key figure in bringing in classes that produced two NBA draft picks the last three seasons and the No. 24 class in 2012. He also helped land Tulane transfer Josh Davis and Arizona transfer Angelo Chol at the start of summer.

Dutcher is firmly entrenched as one of the nation's top recruiters after showing that his rapport is as strong with potential student-athletes on the West Coast as it was in the vaunted Big Ten.

Dutcher was born Oct. 30, 1959, in Alpena, Mich. He attended Bloomington (Minn.) Jefferson High School and went on to earn a bachelor's degree in physical education from Minnesota in 1982. While an undergraduate, he worked for his father, then-Minnesota head coach Jim Dutcher. He then spent one season in the prep ranks at Apple Valley (Minn.) High School before becoming a graduate assistant at Illinois, where he earned his master's degree in physical education and athletic administration.

While in Champaign, Dutcher helped Lou Henson lead the Illini to a Big Ten title, two appearances in the Sweet 16 and one regional final.

Dutcher's first full-time coaching job came at South Dakota State, where he spent three seasons helping turn around the Division II program before departing in 1988 for Michigan.

His final season in Ann Arbor ended with the Wolverines claiming the first-ever Big Ten Tournament championship.



Mark Fisher
Assistant Coach
12th Season at SDSU
Michigan '01

Mark Fisher enters his seventh season as assistant coach and 12th overall at San Diego State.

The son of 15th-year head coach Steve Fisher, Mark Fisher has taken on assistant coach duties after being the program's director of operations the five prior seasons.

Fisher's responsibilities include on-court coaching and skill development with SDSU's post players, opponent scouting, player development and recruiting. Fisher also plays a huge role in the Aztecs' offensive concepts, such as ball screening, spacing and the like.

In his first six years of coaching at SDSU, Fisher helped the Aztecs to their eighth straight 20-win season and eighth consecutive appearance in the postseason, including 2011's 34-3 record and Sweet 16 appearance.

When not on the practice court, Fisher can be found on the road in high school gyms around America recruiting.

The seventh-year assistant helped secure the 2009-10 incoming group, which featured the California Player of the Year in Kawhi Leonard. The class was ranked No. 15 in the nation by The HOOP SCOOP Online and was rated as the No. 1 class among non-automatic qualifying BCS schools by The HOOP SCOOP Online and Rivals.com. Meanwhile, ESPN.com slotted the Aztec incoming class at No. 4 in its "midmajor recruiting." The 2012 class, meanwhile, was rated the 24th-best by Rivals and the last three classes have produced two NBA draft picks.

As the director of operations, Fisher handled many of the day-to-day operations, including scheduling, summer camps and organizing all aspects of team travel. He represented the basketball program with the athletic administration.

During his time supervising scheduling, the Aztecs have played high-profile games against Arizona, California, Providence, Iowa State, Washington and Washington State among others. In addition, he has arranged San Diego State to play in the BP Top of the World Classic in Fairbanks, Alaska, the Shamrock Invitational in Moraga, Calif., the World Vision Classic in Fresno, Calif., and the prestigious John R. Wooden Classic in past seasons.

In previous years, when San Diego State had two assistant coaches, Fisher officially took on coaching responsibilities, including conducting individual workouts and off-campus recruiting.

Fisher, the oldest of Steve Fisher's two sons, graduated from Michigan in December of 2001. A member of Psi Chi, a psychology honors fraternity, he graduated with a bachelor's degree in psychology.

Around basketball a majority of his life, Mark Fisher has amassed a variety of experience in a short period of time.

From 1998-2001, Fisher worked in a variety of capacities for Lincoln High School in Ann Arbor, Mich. He served as the varsity assistant head coach, head junior varsity coach and the head freshman coach during his tenure, assisting in all areas of the program.

He served as associate head coach for an Ann Arbor AAU team in the summer of 2001. Many of the players on that squad went on to play college basketball. He has also assisted in numerous camps, including the Steve Fisher Basketball Camps - both in Ann Arbor and in San Diego.



Justin Hutson
Assistant Coach
6th Season at SDSU
CSU Bakersfield '94

Justin Hutson, a former San Diego State assistant coach, returned to Montezuma Mesa for

a second stint on April 15, 2013. Hutson, who served as assistant coach at SDSU from 2006-2011, returns to the Aztecs after serving as an associate head coach at UNLV the past two seasons. The 2013-14 campaign will be his sixth overall at San Diego State.

Hutson is reunited with Fisher, Brian Dutcher and Mark Fisher, a coaching group with which he spent five seasons previously. During that staffs five-year tenure, the Aztecs earned postseason berths and won 20 or more games in each of those five campaigns (25.4 wins per year). SDSU also won six postseason tournament games, including three in the 2009 NIT where they appeared in the national semifinals and two in the 2011 NCAA tournament in a year in which San Diego State finished with a 34-3 record, advanced to the Sweet 16 and ended with a national ranking of No. 6/11 (AP/Coaches). At the Mountain West level, the Aztecs won the 2010 and 2011 tournament titles and the 2011 regular-season crown.

Hutson was part of a staff that set numerous school records, including many that still stand today. Among those are wins, conference wins, most games above .500, longest winning streaks, highest winning percentage, most points, highest scoring margin, lowest opponent scoring average, highest rebound margin, most field goals, most three-point field goals made, most blocked shots and most steals. During the latter part of his time with the Aztecs, Hutson took on the role of defensive coordinator and helped SDSU lead the MW in scoring defense in 2009, 2010 and 2011.

While on The Mesa, Hutson played a pivotal part in San Diego State's recruiting efforts. He was instrumental in securing a pair of nationally recognized recruiting classes, including the No. 15 class leading into the 2009-10 campaign, which included 2011 NBA first-round draft pick Kawhi Leonard and the recently departed and four-year starter Chase Tapley. That class was also rated the top group among non-automatic qualifying BCS schools by a pair of recruiting sites. He also recruiting Jamaal Franklin, who was drafted by Memphis in June.

Prior to his decision to return to San Diego State, Hutson helped UNLV to a pair of 25-plus-win seasons and two NCAA tournament appearances. He played a key role in helping the Rebels bring in a highly regarded recruiting class last year.

Before arriving at SDSU in July 2006, Hutson served as an assistant coach at Cal Poly.

The Mustangs went 10-19 in 2005-06, doubling their previous season's win total. He was responsible for recruiting the 2006 Big West Freshman of the Year and landing two freshmen on the Big West all-freshmen team, along with bringing two first-team all-Big West selections and the defensive player of the year to San Luis Obispo in 2006-07.

Prior to his stint at Cal Poly, Hutson served as the head varsity coach at Bakersfield High School where he led it to a CIF Central Section Championship and four appearances in the playoffs in four seasons. His 2004 team was ranked as high as No. 22 in the nation and fourth in California and his 2003 squad finished the season with a 25-5 record and won the section title. Prior to entering the high school ranks, he was an assistant coach at his alma mater, CSU Bakersfield, for two seasons (1999-00).

As a collegiate player, Hutson enjoyed a storied college career, winning two NCAA Division II championships at CSU Bakersfield. In the 1993 championship season, the Roadrunners were undefeated with a 33-0 record and followed that up with a 27-6 record during the 1994 season.

Josh Davis

Jersey No. 22

Senior Forward, Ht.: 6-8, Wt.: 215

Last College: Tulane Univ.

High School: Athens Drive High (Raleigh, N.C.)

Birthdate: Jan. 22, 1991 SDSU Letters (0): None



A graduate student, who is eligible immediately following his transfer from Tulane... Will provide size upfront and fill the stat sheet as he is a double-double machine... Versatile player, who does a little bit of everything... Continues to work on perimeter shot.

Quick Hits

- * Recorded 31 double-doubles in his two-year Tulane career (19 in 2012-13, including six straight at one point).
- * Scored in double figures 52 times (50 at Tulane; 31 in 2012-13).
- * Grabbed at least 10 rebounds 37 times at Tulane.

As A Junior at Tulane (2012-13 Season)

C-USA Rankings: 1st in rebounding, 1st in offensive rebounding, 2nd in defensive rebounding, 3rd in minutes played, 4th in scoring, 11th in blocked shots, 12th in field-goal percentage

NCAA Rankings: 4th in double-doubles, 8th in rebounding, 66th in scoring, 89th in field-goal percentage

Picked up first-team All-Conference USA honors and first-team All-District 11 accolades from the NABC... Named CollegehoopsDaily.com C-USA Player of the Year and first-team all-conference... Earned Louisiana Player of the Year and first-team All-Louisiana honors from the LSWA... Averaged 17.6 points and 10.7 rebounds for a Tulane team that reached the second round of the CIT and finished 20-15... Named Conference USA Player of the Week on Dec. 31 and Jan. 21... Recorded 19 double-doubles, bringing his two-year Tulane total to 31, the third most in school history... Became the third player to score at least 600 points in a season and finished with 617, third most in a season... Pulled down 374 rebounds, the third most in a single season in school history... Scored in double figures 31 times (50 at Tulane)... Posted 11 20-point games (14 at Tulane)... Posted double figures in rebounds in 21 times (37 at Tulane)... Poured in a career-high 27 points in the season-opening loss at Georgia Tech (11-9-12)... Scored 14 points and grabbed nine rebounds against Bethune-Cookman (11-13-12)... Recorded a double double with 17 points and 11 rebounds against Omaha (11-16-12)... Had another double-double against Chicago State (11-18-12) with 18 points and 10 boards... Collected his third straight double-double with 19 points and 13 rebounds at Nebraska (11-21-12)... Went for a fourth straight doubledouble with 20 points and a career-high 16 rebounds against Southern (11-24-12)... Collected his fifth straight double-double with 17 points and a then-careerhigh 16 rebounds against Loyola (N.O.) (11-27-12)... Had his sixth straight double-double with 17 points and 10 boards against Navy (12-1-12)... Added 19 points at San Diego (12-8-12)... Poured in 23 points in the victory over UTPA (12-19-12)... Added 19 points in the win over Pepperdine (12-20-12) to earn Tulane Classic MVP honors... Had 18 points and nine rebounds in the win over Hofstra (12-22-12) in Brooklyn... Led Tulane with 18 points and 12 rebounds in the win at Alabama (12-30-12)... Just missed a triple double with 19 points, 11 rebounds and a career-high 8 assists in the win over Tulsa (1-19-13)... Scored 22 points in the win over Rice (1-26-13)... Posted 23 points and 12 rebounds in the win over Marshall (2-6-13)... Collected 21 points and 12 rebounds in the come-frombehind win at Houston (2-9-13)... Added 19 points and 10 rebounds at Southern Miss (2-13-13)... Scored 23 points and grabbed a career-high 16 boards in the win at Rice (2-23-13)... Posted 23 points and 16 rebounds at East Carolina (3-6-13)... Had 21 points in the loss to Houston (3-9-13)... Posted 18 points and 12 rebounds against Marshall (3-13-13) in the C-USA tournament... Added 21 points and 15 boards against Memphis (3-14-13) in the C-USA tournament... Posted 26 points and grabbed 12 rebounds in the win over South Alabama in the CIT (3-20-13)... Grabbed a career-high 17 boards at Bradley in the CIT second round (3-23-13).

As A Sophomore at Tulane (2011-12 Season)

<u>C-USA Rankings:</u> 3rd in offensive rebounding, 3rd in defensive rebounding, 4th in rebounding, 6th in minutes played, 8th in blocked shots, 22nd in scoring <u>NCAA Rankings:</u> 35th in rebounding, 183rd in blocked shots

Named to the All-C-USA third team by collegesportsmadness.com... Tabbed third-team All-Louisiana by the LSWA... One of three players to start all 31 games... Led Tulane with 9.3 rebounds and 37 blocked shots, and had the second most assists with 72... His 11.2 scoring average was fourth on the team... Logged 12 double doubles... Scored in double figures in 19 games... Posted double figures in rebounds 16 times... Recorded 15 points and 12 rebounds in his first game with Tulane vs. Alabama A&M (11-11-11)... Returned the next game to score a career-high 23 points and grab 11 rebounds against Nicholls State (11-15-11)... Posted 15 points and 10 rebounds against Maryland-Eastern Shore (11-18-11)... Added 12 points and 12 rebounds against Alcorn State (11-25-11)... Pulled down a career-best 15 boards against San Diego (11-27-11) and was later named the 2011 Hoops for Hope Classic MVP... Earned Louisiana (LSWA) Player of the Week on Nov. 28... Scored 10 points and grabbed 14 boards at UTPA (12-30-11)... Added 14 points and 11 rebounds against SMU (1-25-12)... Posted 15 points and 10 rebounds in the victory over Houston (2-4-12)... Grabbed a game-high 11 boards against UTEP (2-11-12)... Pulled down 10 rebounds at Rice (1-28-12)... Collected 19 points, nine rebounds and four assists against Memphis (2-15-12)... Posted 15 points and 11 boards at UAB (2-18-12)... Had 11 rebounds at SMU (2-22-12)... Poured in 22 points with three beyond the arc and grabbed 12 rebounds at Houston (2-29-12)... Closed the season with 20 points against UAB (3-7-12) in the opening round of the C-USA tournament.

As A Redshirt at Tulane (2010-11 Season)

Sat out the season after transferring from N.C. State... Practice with the squad the entire campaign.

As A Freshman at N.C. State (2009-10 Season)

Saw action in all 31 regular season games at small forward, including a pair of starts in early February... Averaged 2.6 points and 1.7 rebounds in 10.4 minutes for 20-16 N.C. State, an NIT squad... An aggressive offensive rebounder, as 32 of his 52 rebounds came on the offensive end... Made 11 of his last 16 free throw attempts (.688), started the season 5-of-18 (.278)... Started the games at Georgia Tech (2-6-10) and at home against Virginia Tech (2-10-10), his first career starts... Averaged 8.0 points and 4.0 rebounds in 29.5 minutes of action in those starting assignments... Played 16 minutes at Marquette (12-5-09) and

finished with nine points and six rebounds... In the second half at Marquette, held Marquette's star forward, Lazar Hayward, to 2-of-6 shooting and forced him into five turnovers... Posted 10 points against Georgia Southern (12-12-09), shooting 5-of-6 from the field... Scored six points and pulled down five boards in 17 minutes against Elon (12-17-09)... Scored eight points in 11 minutes against N.C. Central (1-30-10). Had scored a total of nine points in the previous nine games... Played 28 minutes, scoring four points, going 4-of-6 from the free throw line against Georgia Tech (2-6-10)... Set new career-highs with 12 points, six rebounds and 31 minutes played in the home loss to Virginia Tech (2-10-10).

High School

Played at Athens Drive High School in Raleigh, N.C.... Averaged 25.4 points and 8.3 rebounds as a senior... Scored in double figures in 27 of the 28 games as a senior, and posted more than 30 points seven times and more than 20 points 22 times... Had a season high of 37 points his final year... Helped team to a 22-6 record and into the state playoffs... Averaged 16 points, eight rebounds and five assists as a junior... Named MVP of the 2009 North Carolina/South Carolina All-Star Basketball Classic in Myrtle Beach... He scored 15 points and had 10 rebounds in his team's 106-82 win, setting an all-time game record for most rebounds.

Personal

Full name is Josh M. Davis... Born Jan. 22, 1991... Son of Veronia Davis... Has two brothers, Gabe and Breyon Hooper... Is a graduate student at SDSU.

Career Statistics (*N.C. State Univ.; ! Tulane Univ.)

Year	G-GS	MinAvg.	FG-FGA	Pct.	3P-3PA	Pct.	FT-FTA	Pct.	OR	DR	Reb	Avg.	PF-D	ΑT	TO	BS	ST	Pts	Avg.
2009-10	0* 31-2	321-10.4	32-69	.464	0-1	.000	16-34	.471	32	20	52	1.7	25-0	14	18	5	5	80	2.6
2011-12	2! 31-31	1064-34.3	131-312	.420	10-27	.370	75-138	.543	99	189	288	9.3	64-1	72	72	37	32	347	11.2
2012-13	3! 35-35	1250-35.7	207-421	.492	1-2	.500	202-282	.716	143	231	374	10.7	87-1	61	92	30	28	617	17.6
Totals	97-68	2635-27.2	370-802	.461	11-30	.367	293-454	.645	274	440	714	7.4	176-2	147	182	72	65	1044	10.8

MW Career Statistics

FG-FGA 3P-3PA Pct. FT-FTA DR PF-D BS Year G-GS Min.-Avg. Pct. Pct. OR Reb AT TO Pts None

Davis Career Highs

Points

27 at Georgia Tech, 11-9-12

Rebounds

17 at Bradley, 3-23-13

Assists

8 vs. Tulsa, 1-19-13

Field Goals

12 at Georgia Tech, 11-9-12

Field Goals Attempted

20 vs. Marshall, 2-6-13

Three-Point Field Goals

3 at Houston, 2-29-12

Three-Point Field Goals Attempted

5 vs. Southern, 11-30-11

Free Throws

13 vs. Pepperdine, 12-20-12

Free Throws Attempted

16 at Rice, 2-23-13

Steals

3 vs. UAB, 2-27-13

3 vs. UCF, 1-30-13

3 vs. Rice, 1-14-12

3 at UCF, 1-4-12

Blocked Shots

6 vs. UCF, 1-30-13

Minutes Played

42 at UTEP, 2-11-12

James Johnson

Jersey No. 12

Sophomore Forward, Ht.: 6-9, Wt.: 235

Last College: Univ. of Virginia

High School: Elsinore High (Wildomar, Calif.)

Birthdate: Nov. 4, 1991 SDSU Letters (1): 2012-13



A forward, who will give San Diego State size up front... Has an array of inside moves, but can step out and hit the mid-range jumper... Is a workout warrior who bang inside with the best of them.

Quick Hits

- * Is one of three returners to connect on half of their field-goal attempts from a season ago.
- * Returns as the third-best free-throw shooter, percentage-wise, from a year ago.
- * Is one of five returning Aztecs to have played in more than a third of the games in 2012-13.

As A Sophomore (2012-13 Season)

Became eligible at midseason and played 13 games, seven of which occurred during Mountain West action... Averaged 1.1 points and 0.2 rebounds in 4.0 minutes... Made half of his eight field-goal attempts... Scored a career-high six points and had one assist in 12 minutes vs. Point Loma Nazarene (12-18-12), his first game as an Aztec after sitting out due to transfer rules... Matched his season high with two free-throws made vs. CSU Bakersfield (1-3-13)... Finished with two points at Nevada (1-23-13)... Made 1-of-2 free-throws and grabbed his first rebound of his SDSU career in seven minutes vs. Fresno State (2-9-13)... Scored a point, grabbed a seson-high one rebound and blocked his first career shot in six minutes vs. Wyoming (2-19-13).

As A Redshirt Freshman at Virginia (2011-12 Season)

Played in six games and averaged 6.2 minutes... Finished with averages of 1.5 points and 1.3 rebounds... Tallied a career-high six points, on 6-of-8 shooting from the charity stripe, and a personal-best three rebounds in 13 minutes vs. South Carolina State (11-13-11)... Grabbed one rebound in five minutes of action vs. Winthrop (11-15-11)... Played two minutes vs. Drexel (11-19-11)... Connected on both free-throw attempts to finish with two points vs. Drake (11-19-11)... Matched his career high with three rebounds in seven minutes vs. Green Bay (11-25-11)... Picked up his second assist of his career and played six minutes vs. Longwood (12-3-11).

As A Freshman at Virginia (2010-11 Season)

Utilized his redshirt season... Did not compete, but practiced with the team.

High School

Averaged 18 points, 12 rebounds and three blocked shots in his senior campaign at Elsinore High... Graduated as the nation's No. 22 power forward and No. 108 player overall, according to Rivals.com, and was given a grade of 93 (out of 100) by ESPN... Led his squad to the 2009-10 Sunbelt Conference title with a 10-0 record and then guided Elsinore to the semifinals of the CIF Southern Section Division III tournament... His effort garnered him co-MVP honors of the Sunbelt, first-team all-valley accolades from the North County Times/The Californian, first-team placement on the all-CIF Southern Section Division III-AA squad, third-team all-state honors from Cal-Hi Sports and first-team all-Division III distinction from ESPNRise.com... Prior to his time at Elsinore, he played two seasons at Lethbridge Collegiate Institute in Lethbridge, Alberta, Canada, and attended Morse High in San Diego as a junior... While in Canada, Johnson was an all-conference pick after averaging 16 points, 13 rebounds and three blocks as a sophomore and was a member of the Alberta Provincial Men's U-17 team in 2007 and 2008.

Personal

Full name is James Parker Johnson... Born on Nov. 4, 1991... Son of Carolyn and Ted Johnson... Has an older and a younger sister.

Career Statistics (*Univ. of Virginia)

			0 - /																
Year	G-GS	MinAvg.	FG-FGA	Pct.	3P-3PA	Pct.	FT-FTA	Pct.	OR	DR	Reb	Avg.	PF-D	ΑT	TO	BS	ST	Pts	Avg.
2010-1]						Utili	zed Red	lshirt Se	eason									
2011-1	2* 6-0	37-6.2	0-3	.000	0-0	.000	9-16	.563	2	6	8	1.3	8-0	2	3	0	0	9	1.5
2012-1	3 13-0	52-4.0	4-8	.500	0-0	.000	6-10	.600	1	1	2	0.2	7-0	1	6	1	0	14	1.1
Totals	19-0	89-4.7	4-11	.364	0-0	.000	15-26	.577	3	7	10	0.5	15-0	3	9	1	0	23	1.2
MW Co	ıreer Stati	stics																	
Year	G-GS	MinAvg.	FG-FGA	Pct.	3P-3PA	Pct.	FT-FTA	Pct.	OR	DR	Reb	Avg.	PF-D	ΑT	TO	BS	ST	Pts	Avg.
2012-1	3 7-0	23-3.3	1-2	.500	0-0	.000	2-4	.500	1	1	2	0.3	4-0	0	2	1	0	4	0.6

Johnson Career Highs

Points

6 vs. Point Loma Nazarene, 12-18-12 6 vs. South Carolina State, 11-13-11

Rebounds

3 vs. Green Bay, 11-25-11

3 vs. South Carolina State, 11-13-11

Assists

1 vs. Point Loma Nazarene, 12-18-12

1 vs. Longwood, 12-3-11

1 vs. South Carolina State, 11-13-11

Field Goals

2 vs. Point Loma Nazarene, 12-18-12

Field Goals Attempted

3 vs. Point Loma Nazarene, 12-18-12

Three-Point Field Goals

None

Three-Point Field Goals Attempted

Nlama

Free Throws

6 vs. South Carolina State, 11-13-11

Free Throws Attempted

8 vs. South Carolina State, 11-13-11

Steals

None

Blocked Shots

1 vs. Wyoming, 2-19-13

Minutes Played

13 vs. South Carolina State, 11-13-11

JJ O'Brien


Jersey No. 20

Sophomore Forward, Ht.: 6-7, Wt.: 225

Last College: Univ. of Utah

High School: Alta Loma High (Rancho Cucamonga, Calif.)

Birthdate: April 8, 1992 SDSU Letters (1): 2012-13



One of two returning starters and one of the smartest players in America... Has a high basketball IQ... Can play all five positions on the floor at an above-average level... Is a good rebounder, especially on the offensive side... Continues to work on his perimeter shot.

Quick Hits

- * Started 54 of his 56 career games.
- * Recorded multiple rebounds in 47 of his last 51 games.
- * One of two returning starters.

As A Sophomore (2012-13 Season)

MW Rankings: 5th in offensive rebounding, 19th in rebounding

Played in all 34 games, starting 33... The lone non-start was on Senior Day... Averaged 7.2 points on 52.6 percent shooting and 4.5 rebounds... Added 1.5 assists... Scored in double figures in 10 of his final 16 outings, including six of his final 11 games... Scored in double figures 13 times... Led the Aztecs in scoring twice, rebounding five times and assists six times... Logged two double-doubles... Pulled down at least 10 rebounds three times... Finished the season by making 95 for his last 174 from the field (54.6 pct.)... Started his first game of his Aztec career vs. No. 9/9 Syracuse and finished with nine points, seven rebounds and a then-career-high-tying two steals... Matched his then-career high with three assists and two steals vs. San Diego Christian (11-13-12)... Grabbed a then-season-high eight boards, including five offensive, at Missouri State (11-17-12)... Had a then-career-high three assists and blocked a shot for the third straight game vs. Arkansas-Pine Bluff (11-21-12)... Finished with 12 points on 6-of-9 shooting at USC (11-25-12)... Dished out a then-career-high five assists vs. UCLA (12-1-12)... Produced 12 points on 6-of-8 shooting, added a then-career-high-tying two steals, and grabbed a team-high four boards vs. UC Santa Barbara (12-6-12)... Had a career-high four steals vs. San Diego (12-15-12)... Pulled down nine rebounds, while racking up six points, a game-high four assists and two steals vs. Point Loma Nazarene (12-18-12)... Finished with 10 points and five rebounds vs. No. 3/3 Arizona (12-25-12)... Collected 10 rebounds and added nine points and three assists in a career-high 38 minutes vs. Colorado State (1-12-13)... Recorded 12 points on 4-of-5 shooting while starting at point guard at Nevada (1-23-13)... Posted his first double-double as an Aztec vs. No. 15/17 New Mexico (1-26-13) with 12 points and 10 rebounds, seven of which were offensive. Also recorded two assists, a season-high two blocks and one steal... Was the Mountain West Player of the Week on Jan. 28... Finished with his third straight doublefigure scoring game at Air Force (2-2-13) as produced 10 points and seven boards... Scored 10 points and pulled down five rebounds, including four offensive, vs. Boise State (2-6-13)... Scored 12 points, grabbed five rebounds and had a team-high two assists at No. 24/24 Colorado State (2-13-13)... Scored a seasonhigh 15 points on a career-high seven field goals, including a personal-best one three-pointer at UNLV (2-16-13). He also grabbed a career-high 11 rebounds and had a team-high two assists... Filled the stat sheet with 10 points, four rebounds, two assists and two steals vs. Wyoming (2-19-13)... Logged a game- and career-high seven assists to go along with 14 points and six boards vs. Nevada (2-23-13)... Scored 10 points and pulled down nine rebounds (season-high seven offensive) at No. 14/14 New Mexico (2-27-13)... Went for a team-high 12 points, which included a season-high four free-throws, and six rebounds (five offensive) vs. Air Force (3-6-13)... Had a game-high three steals at Boise State (3-9-13)... Produced six points, four rebounds, three assists and a block in the second round of the NCAA tournament vs. Oklahoma (3-22-13)... Logged two points, one rebound and a blocked shot vs. Florida Gulf Coast (3-24-13) in the third round of the NCAA tournament.

As A Redshirt (2011-12 Season)

Used his redshirt season after transferring from Utah prior to the 2011-12 academic year... Practiced with the team throughout the campaign.

As A Freshman at Utah (2010-11 Season)

Played his freshman campaign at former Mountain West Conference school Utah... Averaged 6.4 points, 5.5 rebound and 1.2 assists in 27.7 minutes... His average minutes per game was the third-highest among all Utes... Played in 22 games, making 21 starts... The 21 starting assignments were the fourth-highest total on the team... His 5.5 rebounding average was the second-best on the team, while his scoring average was fifth... Missed nine games in the early going due to a broken foot... In conference games only, he finished in a tie for 10th place in rebounding (6.2) and tied for fifth in offensive rebounding (2.44)... Posted six double-figure scoring games, which all came in his final 15 games... Reached double digits in rebounding five times... Posted two double-doubles... Led Utah in rebounding six times... First action of the season was in the season opener vs. Grand Canyon (11-12-10) and he registered six points and a team-best eight rebounds in a starting role... Suffered a broken foot and sat out the next nine games... First game back from injury was against Butler (12-22-10) at the Diamond Head Classic where he played 16 minutes... Workload increased in his sixth game back against San Diego State (1-8-11); Finished with a team-high 10 boards in 31 minutes... In his next outing vs. Brigham Young (1-11-11), he posted his first double-double with 13 points and 11 rebounds... Went for a career-high 18 points and a team-high 10 rebounds vs. New Mexico (1-19-11)... Had a career-high three assists in back-to-back games at TCU (1-22-11) and vs. Colorado State (1-29-11)... Also scored 11 points vs. the Rams... Recorded 10 points and seven rebounds at BYU (2-12-11)... Finished with 11 points, which included a career-high five free throws, and a personal-best three assists vs. Wyoming (2-16-11)... matched his career high with 11 boards at New Mexico (2-19-11)... The game vs. the Lobos was the first of three straight 38-minute outings... Scored 13 points vs. TCU (2-22-11).

High School

Attended Alta Loma High where he averaged 24.0 points, 7.4 rebounds and 2.1 steals his senior season... Was a McDonald's All-America nominee... Left Alta Loma has the school's all-time leading scorer (2,200)... A first-team all-league selection as a senior... Led his squad to a 22-8 record and the third round of the CIF playoffs, the furthest the school had been in more than 20 years... Long Beach Press-Telegram Best in the West second-team pick... Was a two-time CIF Div. II first-team choice... As a junior, he averaged 27.0 points and 13.0 rebounds... Posted at least 30 points 11 times and reached 40 once... Named the MVP of

the Baseline Conference... Graduated as one of the top-15 players in California.

Persona

Full name is Jaleel O'Brien... Born April 8, 1992, in San Diego, Calif.... Son of Cathy O'Brien... Has two sisters, Noelle and Malika... Social science major at San Diego State.

Career Statistics (*Univ. of Utah)

Year	G-GS	MinAvg.	FG-FGA	Pct.	3P-3PA	Pct.	FT-FTA	Pct.	OR	DR	Reb	Avg.	PF-D	ΑT	TO	BS	ST	Pts	Avg.
2010-1	1*22-21	610-27.7	54-131	.412	2-18	.111	30-51	.588	46	74	120	5.5	50-3	27	39	4	10	140	6.4
2011-1	2					DNF	- NCAA	Transfe	r Rules-										
2012-1	334-33	919-27.0	111-211	.526	1-5	.200	23-51	.451	82	70	152	4.5	62-2	51	48	14	31	246	7.2
Totals	56-54	1529-27.3	165-342	.482	3-23	.130	53-102	.520	128	144	272	4.9	112-5	78	87	18	41	386	6.9

MW Career Statistics (*Univ. of Utah)

.,.,,	ear G-GS MinAvg. FG-FGA Pct. 3P-3PA Pct. FT-FTA Pct. OR DR Reb Avg. PF-D AT TO BS ST Pts Avg.																		
Year	G-GS	MinAvg.	FG-FGA	Pct.	3P-3PA	Pct.	FT-FTA	Pct.	OR	DR	Reb	Avg.	PF-D	ΑT	TO	BS	ST	Pts	Avg.
2010-1	1*16-16	502-31.4	46-106	.434	2-11	.182	29-47	.617	39	60	99	6.2	34-1	23	26	3	8	123	7.7
2011-1	2					DNP	- NCAA	Transfer	Rules-										
2012-1	316-15	457-28.6	65-120	.542	1-3	.333	15-29	.517	55	35	90	5.6	37-1	24	19	7	13	146	9.1
Totals	32-31	959-29.9	111-226	.491	3-14	.214	44-76	.579	94	95	189	5.9	71-2	47	45	10	21	269	8.4

O'Brien Career Highs

Points

18 vs. New Mexico, 1-19-11

Rebounds

11 at UNLV, 2-16-13 11 at New Mexico, 2-19-11 11 vs. Brigham Young, 1-11-11

Assists

7 vs. Nevada, 2-23-13

Field Goals

7 at UNLV, 2-16-13 7 vs. New Mexico, 1-19-11

Field Goals Attempted

17 at UNLV, 2-16-13

Three-Point Field Goals

1 at UNLV, 2-16-13

1 vs. Colorado State, 1-29-11

1 vs. New Mexico, 1-19-11

Three-Point Field Goals Attempted

2 vs. San Diego State, 3-10-11

2 vs. Air Force, 2-5-11

2 vs. San Diego State, 1-8-11

2 at Portland, 12-31-10

Free Throws

5 vs. TCU, 2-22-11

5 vs. Wyoming, 2-16-11

5 vs. Brigham Young, 1-11-11

Free Throws Attempted

7 at Nevada, 1-23-13

7 vs. Wyoming, 2-16-11

Steals

4 vs. San Diego, 12-15-12

Blocked Shots

3 vs. UNLV, 3-5-11

Minutes Played

38 vs. Colorado State, 1-12-13 38 at Colorado State, 3-3-11

38 vs. TCU, 2-22-11

38 at New Mexico, 2-19-11

Dwayne Polee II


Jersey No. 5

Junior Forward, Ht.: 6-7, Wt.: 195

Last College: St. John's Univ.

High School: Westchester High (Los Angeles, Calif.)

Birthdate: Jan. 30, 1992 SDSU Letters (1): 2012-13



A talented and athletic wing, who looks to see plenty of time on the court... Is a second-year Aztec and boasts the second-most Division I games played of any San Diego State player... Continues to work hard on improving his perimeter game and ball-handling.

Quick Hits

- * Has played the second-most Division I games on the team (Xavier Thames).
- * Averaged 11.8 points and 8.0 rebounds per 40 minutes a season ago.
- * Enters the season having made 15 of his last 18 free-throws.

As A Sophomore (2012-13 Season)

Played in 26 games in his first season at San Diego State... Averaged 2.8 points and 1.9 rebounds in 9.4 minutes... Reached double-figures in scoring twice with SDSU winning both of those games... Was named preseason Mountain West Co-Newcomer of the Year... Grabbed two rebounds in five minutes vs. No. 9/9 Syracuse (11-11-12), his first game as an Aztec... Finished with Aztec career highs in points (8), after making a personal-record four free throws, and rebounds (6) in 20 minutes vs. San Diego Christian (11-13-12)... Contributed three rebounds and a season-high-matching one steal in 19 minutes at USC (11-25-12)... Scored 10 points on 3-of-4 shooting and 4-of-4 from the free-throw line to finish with an Aztec career-high of 10 points vs. Texas Southern (12-3-12)... Matched his career high with four free-throws (4-4) and his season high with one assist and one steal vs. UC Santa Barbara (12-6-12)... Snatched five rebounds in 10 minutes off the bench vs. San Francisco (12-22-12)... Logged five points, his highest scoring output since the Texas Southern game, and four rebounds in 17 minutes vs. CSU Bakersfield (1-2-13)... Played 12 minutes and grabbed three rebounds at Wyoming (1-19-13)... Broke a 1-for-10 slump from the three-point line and made both of his attempts, while scoring eight points on a season-high three field goals vs. Fresno State (2-9-13)... Grabbed two offensive rebounds (two rebounds overall) in four minutes at UNLV (2-16-13)... Scored a career-high 16 points on a career-high six field goals and a trio of three-pointers, and pulled down five rebounds in 18 minutes off the bench vs. Wyoming (2-19-13)...

As A Redshirt (2011-12 Season)

Used his redshirt season after transferring from St. John's prior to the 2011-12 academic year... Practiced with the team throughout the campaign.

As A Freshman at St. John's (2010-11 Season)

Played in all of St. John's 33 games, while making 27 starts... The Red Storm with a 21-12 record (12-6 Big East)... He was one of five to play in every game... His 27 starts were the fourth-most on the squad... Averaged 4.4 points and 2.5 rebounds in 14.9 minutes... Shot 45.6 percent, which was the fifth-highest on the team... Blocked 15 shots, the second-most among the Red Storm... His minutes (15.1) and shooting percentage (.476) increased during conference play... Led the team in scoring and rebounding once... Started the season opener at Saint Mary's (11-16-10) in front of a national television audience and scored a career-high 16 points on the strength of a personal-best six field goals and two three-pointers... Connected on another two three-pointers en route to 10 points and a career-high nine rebounds vs. Columbia (11-17-10)... Had 10 points and five boards vs. Northwestern (12-21-10)... Blocked a career-high three shots at West Virginia (12-29-10)... In a career-high 31 minutes at Notre Dame (1-8-11), he had 12 points and six rebounds... Against DePaul (2-23-11), he matched his personal-best with three blocked shots, while adding eight points and four rebounds... In the second round of the NCAA Tournament vs. Gonzaga (3-17-11), he had 12 points, on 4-of-6 shooting and a career-high four free throws, three rebounds, a personal-high three assists and a career-best three steals.

High School

Attended Westchester High and played for coach Ed Azzam, who coached SDSU all-time scoring leader Brandon Heath and current Aztec assistant coach Tony Bland... Was the California State Player of the Year and Los Angeles City Section Player of the Year after guiding the Comets to a 32-3 record and their second consecutive Division I title... Rated a top-30 prospect after averaging 20.9 points, 9.8 rebounds and 2.0 blocks as a senior... Father, Dwayne Polee, Sr., was the 1981 Los Angeles High School Player of the Year, which made the father-son duo just the second-such tandem to accomplish the feat in L.A.

Personal

Full name is Dwayne Lamont Polee II... Born Jan. 30, 1992, in Los Angeles, Calif... Son of Yolanda Polee and Dwayne Polee Sr... Has one sibling, Ashli Polee... Father was a third-round draft pick of the Los Angeles Clippers... His uncle, Larry Kenon, the brother of Polee II's mother, played in the NBA for seven season... Has five high school teammates who are playing Division I basketball... Studying communication at San Diego State.

Career Statistics (*St. John's Univ.)

Year	G-GS	MinAvg.	FG-FGA	Pct.	3P-3PA	Pct.	FT-FTA	Pct.	OR	DR	Reb	Avg.	PF-D	ΑT	TO	BS	ST	Pts	Avg.
2010-1	1*33-27	491-14.9	62-136	.456	5-22	.227	17-27	.630	26	55	81	2.5	51-0	19	20	15	17	146	4.4
2011-1	2					DNP	- NCAA	Transfer	Rules-										
2012-1	3 26-0	245-9.4	23-54	.426	6-18	.333	20-28	.714	13	36	49	1.9	23-0	4	16	4	6	72	2.8
Totals	59-27	736-12.5	85-190	.447	11-40	.275	37-55	.673	39	91	130	2.2	74-0	23	36	19	23	218	3.7

SAN DIEGO STATE PRESEASON PROSPECTUS

Page 15

MW Career Statistics

Year	G-GS	MinAvg.	FG-FGA	Pct.	3P-3PA	Pct.	FT-FTA	Pct.	OR	DR	Reb	Avg.	PF-D	ΑT	TO	BS	ST	Pts	Avg.
2011-1	2					DNP	- NCAA	Transfer	Rules-										
2012-1	13 11-0	71-6.5	11-23	.478	5-10	.500	1-1	1.000	4	13	17	1.5	8-0	0	7	0	0	28	2.5

Polee II Career Highs

Points

16 at Saint Mary's, 11-16-11

Rebounds

9 vs. Columbia, 11-17-11

Acciete

3 vs. Gonzaga, 3-17-11

Field Goals

6 vs. Wyoming, 2-19-13 6 at Saint Mary's, 11-16-11

Field Goals Attempted

16 at Saint Mary's, 11-16-11

Three-Point Field Goals

3 vs. Wyoming, 2-19-13

Three-Point Field Goals Attempted

5 vs. Wyoming, 2-19-13 5 at Saint Mary's, 11-16-11

Free Throws

4 vs. UC Santa Barbara, 12-6-12 4 vs. Texas Southern, 12-3-12 4 vs. San Diego Christian, 11-13-12

4 vs. Gonzaga, 3-17-11

Free Throws Attempted

6 vs. CSU Bakersfield, 1-2-13 6 vs. San Diego Christian, 11-13-12

Steals

3 vs. Gonzaga, 3-17-11

Blocked Shots

3 vs. DePaul, 2-23-11 3 at West Virginia, 12-29-10

Minutes Played

31 at Notre Dame, 1-8-11

Aqeel Quinn

Jersey No. 10

Junior Guard, Ht.: 6-3, Wt.: 200 Last College: CS Northridge

High School: Leuzinger High (Lawndale, Calif.)

Birthdate: Dec. 10, 1991 SDSU Letters (0): None



A transfer with major Division I experience... He will be eligible at the start of the 2013-14 campaign... Provides depth at shooting guard... Can knock down the open shot... Worked hard on improving his ball-handling.

Quick Hits

- * Is a career 81.1 percent free-throw shooter after connecting on 83.1 percent as a sophomore.
- * Has seven double-figure scoring games, while averaging just 16.2 minutes in his career.
- * One of five Aztecs with Division I starting experience.

As A Redshirt (2012-13 Season)

Used his redshirt season after transferring from CS Northridge prior to the 2012-13 academic year... Practiced with the team throughout the campaign.

As A Sophomore at Cal State Northridge (2011-12 Season)

Saw action in 23 games and earned the starting nod 10 times... Averaged 6.8 points, the fifth-highest on the squad, and 2.1 rebounds in 21.1 minutes... Shot 83.1 percent from the free-throw line... Connected on 20 three-pointers, the third-highest total on the team... Scored in double figures four times... First career start came vs. CSU Bakersfield (11-30-11) and he finished with five points and a season-high four assists... Grabbed a personal-best six boards at Santa Clara (12-3-11)... Went for a career-high 17 points at Pepperdine (12-10-11)... Followed with 10 points and a career-high six rebounds vs. Pacifica (12-17-11)... Scored 15 points and had four assists vs. UC Irvine (12-29-11)... Recorded 12 points and a career-high three steals vs. Long Beach State (1-7-12).

As A Freshman at Cal State Northridge (2010-11 Season)

Played in 32 games as a true freshman... Averaged 3.2 points and 1.4 rebounds... Scored in double figures three times... Saw minutes increase in the last 19 games as he averaged 16.4 minutes during that time frame... Was 14-for-29 from beyond the arc in his last 16 games... Recorded 11 points and four rebounds vs. Cal State Fullerton (1-5-11)... Added 10 points (4-4 FG) at UC Irvine (1-27-11)... Scored a career-high 12 points and added a personal-best seven assists vs. UC Irvine (2-5-11).

High School

Attended Leuzinger High in Hawthorne, Calif.... Helped Leuzinger to the CIF Southern Section Div. I-A title in 2009-10... Averaged 12.3 points, 4.2 rebounds, 4.0 assists and 1.3 steals as a senior... Guided the Olympians to a 25-7 record in his final campaign... Earned all-Bay League first-team honors and first-team all-CIF Southern Section Div. I-A honors.

Personal

Full name is Aqeel K. Quinn... Born Dec. 10, 1991, in Santa Monica, Calif.... Son of Deanna Quinn... A communication major at San Diego State.

Career Statistics (*CS Northridge)

Year G-GS	MinAvg.	FG-FGA	Pct.	3P-3PA	Pct.	FT-FTA	Pct.	OR	DR	Reb	Avg.	PF-D	ΑT	TO	BS	ST	Pts	Avg.
2010-11* 32-0	405-12.7	29-88	.330	16-37	.432	28-36	.778	7	38	45	1.4	46-1	51	38	3	16	102	3.2
2011-12*23-10	486-21.1	44-151	.291	20-77	.260	49-59	.831	12	37	49	2.1	39-0	39	41	5	15	157	6.8
2012-13					DNP	- NCAA	Transfer	Rules-										
Totals 55-10	891-16.2	73-239	.305	36-114	.316	77-95	.811	19	75	94	1.7	85-1	90	79	8	31	259	4.7

MW Career Statistics

Year G-GS Min.-Avg. FG-FGA Pct. 3P-3PA Pct. FT-FTA Pct. OR DR Reb Avg. PF-D AT TO BS ST Pts Avg. 2012-13------DNP - NCAA Transfer Rules-------

Quinn Career Highs

Points

17 at Pepperdine, 12-10-11

Rebounds

6 vs. Pacifica, 12-17-11 6 at Santa Clara, 12-3-11

Assists

7 vs. UC Irvine, 2-5-11

Field Goals

6 vs. UC Irvine, 12-29-11

Field Goals Attempted

14 vs. UC Irvine, 12-29-11

Three-Point Field Goals

3 vs. UC Irvine, 12-29-11

Three-Point Field Goals Attempted

9 vs. UC Irvine, 12-29-11

Free Throws

7 at Cal Poly, 1-21-12 7 vs. Long Beach State, 1-7-12 7 at Pepperdine, 12-10-11

Free Throws Attempted

9 vs. Long Beach State, 1-7-12

Steals

3 vs. Long Beach State, 1-7-12

Blocked Shots

1 vs. Pacific, 1-12-12
1 vs. UC Irvine, 12-29-11
1 at Washington, 12-22-11
1 vs. Pacifica, 12-17-11
1 vs. CSU Bakersfield, 11-30-11
1 vs. CS Fullerton, 3-10-11
1 vs. UC Irvine, 2-5-11
1 at UC Santa Barbara, 1-29-11

Minutes Played


36 vs. UC Irvine, 12-29-11

Winston Shepard

Jersey No. 13

Sophomore Forward, Ht.: 6-8, Wt.: 210 High School: Findlay Prep (Henderson, Nev.)

Birthdate: Sept. 22, 1993 SDSU Letters (1): 2012-13



One of the most exciting players in the Mountain West... His versatility is unrivaled... Can play every position with the exception of center... Worked hard on improving his perimeter game and ball-handling.

Quick Hits

- * Over his final nine games, he shot nearly 46 percent form the field (.459).
- * Has played in 30 consecutive games.
- * Final 26 games: 58 assists, 48 turnovers. First four games: three assists, 15 turnovers.

As A Freshman (2012-13 Season)

Played 31 games, starting twice... Averaged 5.7 points, 3.5 rebounds and 1.9 assists in 20.3 minutes... In conference play, averaged 7.3 points, 4.1 rebounds and 2.3 assists in 21.1 minutes... Scored in double figures six times... Led the team in rebounding once and assists four times... Had multiple assists 15 times and one turnover or less 14 times... In his first four games, he had three assists and 15 turnovers, but rebounded in his final 27 with 58 assists and 48 miscues... Played 21 minutes off the bench, the most of any reserve, vs. No. 9/9 Syracuse and finished with four points, seven rebounds and one block... Finished with two points, two rebounds and one assist at USC (11-25-12), his first game back after serving a three-game NCAA penalty... Scored five points and connected on his first three-pointer vs. UCLA (12-1-12)... Had a then-career-high four assists and added four points vs. UC Santa Barbara (12-6-12)... Tied his then-career high with a game-high four assists and pulled down six rebounds vs. Point Loma Nazarene (12-18-12)... In 18 minutes vs. San Francisco (12-22-12), he finished with a then-career-high five points, three boards and two assists... Recorded a then-career-high five points, five rebounds and three assists in a career-high 23 minutes vs. No. 3/3 Arizona (12-25-12)... Scored a then-career-high 11 points, his first double-figure scoring game of his career, and added four rebounds, three assists and one steal vs. CSU Bakersfield (1-3-13). He also made a career-high seven free-throws... Started his first career game for the injured Xavier Thames at Fresno State (1-9-13). Responded with a career-high seven rebounds, personal-best seven assists, career-high two blocks, four points and one steal in a career-high 34 minutes... Scored a career-high 18 points, including 10 on a personal-best 10 free-throws, a game-high five assists and a career-high two steals in 24 minutes vs. No. rv/23 UNLV (1-16-13)... Started at Wyoming (1-19-13) for the injured Xavier Thames and produced 10 points and six rebounds... Finished with nine points, a career-high eight rebounds and three assists at Nevada (1-23-13)... Had four points, five rebounds, four assists and zero turnovers in 20 minute at Air Force (2-2-13)... Pulled down six rebounds and added five points vs. Boise State (2-6-13)... Matched his then-career high with four field goals en route to 10 points and added three boards, two assists and a steal vs. Fresno State (2-9-13)... Registered seven points and five rebounds in 23 minutes at UNLV (2-16-13)... Posted his fifth double-figure scoring game with 12 points vs. Wyoming (2-19-13), while adding three assists and two rebounds... Scored 14 points on a career-high five field goals and three three-pointers vs. Nevada (2-23-13), and added three assists... Had six points and a team-best three assists off the bench at No. 14/14 New Mexico (2-27-13)... Recorded seven points, seven rebounds and a career-high three blocked shots in 30 minutes off the bench, his most as a reserve, vs. Boise State (3-13-13) in the quarterfinals of the MW tournament... Recorded two points and two rebounds in 14 minutes off the bench in the second round of the NCAA tournament vs. Oklahoma (3-22-13)... Had two points, three rebounds and three assists vs. Florida Gulf Coast (3-24-13) in the third round of the NCAA tournament.

High School

Helped lead the Pilots to a 32-1 record in 2011-12 as Findlay Prep finished the campaign ranked No. 2 by USA Today and second in the POWERADE FAB 50 poll... Guided the Pilots to the ESPNHS National High School Invitational title, Findlay Prep's third championship in four years... Rivals.com pegged him a five-star recruit, while ESPN.com, CBSSports.com and Scout.com gave him four stars... Was also rated No. 21 on The Rivals 150, No. 40 by CBSSports.com and No. 53 on the ESPNU 100... At his position, meanwhile, he was ranked as the 10th-best small forward by Rivals and was considered the 14th-best at the position by ESPN... Scout ranked him as the No. 9 power forward in the country... ESPN and MaxPreps All-American.

Personal

Full name is Winston Clyde Shepard III... Born Sept. 22, 1993, in Houston, Texas... Son of Eurica Johnson and Winston Shepard, Jr.... Has one sister, Maci... Chose San Diego State over Connecticut, Texas, Oklahoma State, Memphis and New Mexico... Is undecided on a major at San Diego State.

Career	Statistics																		
Year	G-GS	MinAvg.	FG-FGA	Pct.	3P-3PA	Pct.	FT-FTA	Pct.	OR	DR	Reb	Avg.	PF-D	ΑT	TO	BS	ST	Pts	Avg.
2012-1	3 31-2	629-20.3	57-145	.393	7-28	.250	57-99	.576	30	80	110	3.5	39-0	61	63	12	13	178	5.7
MW Co Year	reer Stati G-GS		FG-FGA	Pct.	3P-3PA	Pct.	FT-FTA	Pct.	OR	DR	Reb	Avg.	PF-D	AT	то	BS	ST	Pts	Ava.
		338-21.1										4.1	22-0	36	32	5	8	117	7.3

Shepard Career Highs

Points

18 vs. UNLV, 1-16-13

Rebounds

8 at Nevada, 1-23-13

Assists

7 vs. Fresno State, 1-9-13

Field Goals

5 vs. Nevada, 2-23-13

Field Goals Attempted

12 at Wyoming, 1-19-13

Three-Point Field Goals

3 vs. Nevada, 2-23-13

Three-Point Field Goals Attempted

4 vs. Nevada, 2-23-13

Free Throws

10 vs. UNLV, 1-16-13

Free Throws Attempted

12 vs. UNLV, 1-16-13

Steals

2 vs. UNLV, 1-16-13

Blocked Shots

3 vs. Boise State, 3-13-13

Minutes Played

34 at Fresno State, 1-9-13


Matt Shrigley

Jersey No. 40

Redshirt Freshman Forward, Ht.: 6-6, Wt.: 195

High School: La Costa Canyon High (San Diego, Calif.)

Birthdate: Sept. 29, 1993 SDSU Letters (0): None



An athletic wing, who can knock down the three-point shot... Has the ability to put the ball on the deck and get to the rim... Is perhaps the best leaper on the team... Spent his redshirt season working on all aspects of his game and getting stronger in the weight room.

Quick Hits

- * Came to SDSU last season as the ninth-best player in the state of California (ESPN.com).
- * Guided La Costa Canyon High to the 2012 San Diego Section and Southern California Regional titles.
- * Averaged 16.5 points as a senior at La Costa Canyon.

As A Redshirt (2012-13 Season)

Used his redshirt season... Practiced with the team throughout the campaign.

High School

Led La Costa Canyon to a 35-3 record and a perfect 8-0 mark in league action during his senior season... Helped the Mavericks to the San Diego Section and Southern California Regional titles in 2011-12 after averaging 16.5 points... LCC reached the 2012 CIF Division II state championship game... ESPN.com gave him a scout grade of 92 and four stars... The website listed him as the ninth-best player in California, the 12th-best in the region and the 18th-best as the shooting guard position... Earned three stars from Rivals.com, Scout.com and MaxPreps.com... Scout.com rated him as the 27th-best shooting guard nationally... Was named the CIF San Diego Section Player of the Year... Earned fourth-team all-state accolades and was a first-team Division II selection from Cal-Hi Sports... As a junior at LCC in 2010-11, he averaged 18.4 points, 7.1 rebounds, 2.1 blocks, 1.8 assists and 1.6 steals, while helping his squad to a 29-5 record.

Personal

Full name is Matthew Richard Shrigley... Born Sept. 29, 1993, in La Jolla, Calif.... Son of Heidi and Richard Shrigley... Has two sisters, Sammi and Sarah... Chose SDSU over Oregon and Boston College... Business administration major at San Diego State.

Career Statistics

Skylar Spencer

Jersey No. 0

Sophomore Forward, Ht.: 6-9, Wt.: 235 High School: Price High (Los Angeles, Calif.)

Birthdate: July 11, 1994 SDSU Letters (1): 2012-13



One of the top shot blockers on the West Coast... Can protect the rim with the best of them as he alters many shots... Shoots a high percentage with many of his buckets coming off offensive rebounds... Continues to work on his free-throw shooting and overall game... Has worked hard to get stronger in the weight room.

Quick Hits

- * Became the all-time SDSU and MW freshman leader in blocked shots last season.
- * Had at least one blocked shot in 24 games last season and multiple blocks 13 times.
- * Enters the season having made 23 of his last 36 field-goal attempts (.639).

As A Freshman (2012-13 Season)

MW Rankings: 3rd in blocked shots NCAA Rankings: 114th in blocked shots

Played in all 34 games, averaging 14.2 minutes... Averaged 2.9 points and 2.9 rebounds... Set the SDSU and Mountain West freshman record for blocked shots in a season with 51 (team-high 1.5 bpg)... His season blocked shot total was the fourth-most in the Aztec record book... Blocked at least one shot 24 times and had multiple blocks 13 times... His 40 offensive rebounds were the fourth most on the team... Had one double-figure scoring and rebounding game... Played three minutes in his Aztec debut vs. No. 9/9 Syracuse (11-11-12)... Set then-career highs in points (7), blocks (1) and minutes (14) vs. San Diego Christian (11-13-12)... Established then-career highs with five rebounds and a blocked shot at Missouri State (11-17-12)... Enjoyed his best night as an Aztec with personalbests in scoring (12), rebounding (then-career-high 5), blocks (then-career-high 2), steals (1), field goals (4), free throws (4) and minutes (16) vs. Arkansas-Pine Bluff (11-21-12)... Grabbed a career-high 11 rebounds in 30 minutes at USC (11-25-12)... Blocked a then-career-high three shots vs. UCLA (12-1-12)... Swatted a then-career-high three shots, grabbed six boards and assisted on his first basket vs. San Diego (12-15-12)... Blocked a career-high four shots, while adding five points and two boards vs. Point Loma Nazarene (12-18-12)... Made all three of his field-goal attempts and finished with six points and a game-high three blocks vs. No. 3/3 Arizona (12-25-12)... Blocked a pair of shots and tied his career high with one assist vs. Colorado State (1-12-13)... Made both of his field-goal attempts and ultimately finished with four points, three rebounds, three blocks and one steal vs. No. rv/23 UNLV (1-16-13)... Connected on all three of his attempts from the field and finished with six points at Nevada (1-23-13)... Was successful on both field-goal attempts and recorded four points, three rebounds, two blocks and a career-high three steals vs. No. 15/17 New Mexico (1-26-13)... Blocked a career-high four shots and pulled down three rebounds vs. Boise State (2-6-13)... Made all three of his field-goal attempts en route to six points, grabbed six rebounds and blocked a game-high three shots vs. Fresno State (2-9-13)... Blocked a team-high three shots in 14 minutes at UNLV (2-16-13)... Scored eight points on a career-high four field goals, grabbed six rebounds, had a careerhigh one assist and blocked a career-high four shots vs. Wyoming (2-19-13)... Set the SDSU (45) and Mountain West (44) freshman record for blocks in a season with his career-high four vs. Nevada (2-23-13)... In just 10 minutes, he contributed four points, two rebounds, one block and one steal vs. Boise State (3-13-13) in the quarterfinals of the MW tournament... Scored two points and had a blocked shot in the second round of the NCAA tournament vs. Oklahoma (3-22-13)... Pulled down four rebounds (three offensive) and blocked one shot vs. Florida Gulf Coast (3-24-13) in the third round of the NCAA tournament.

High School

Finished the season ranked No. 126 on the 2012 Rivals 150 and No. 22 among the nation's centers... ESPN.com gave him a scout grade of 89 and three stars... The website tabbed him as the 16th-best player in California, the 26th-best in the region and the 37th-best power forward... Scout.com pegged him as the 30th-best center nationally and a three-star athlete... MaxPreps.com rated him as a four-star player... Helped Price High to a runner-up state finish in Division IV of CIF in 2011-12... Averaged 13 points, 12 rebounds and six blocked shots for a Price team that finished 26-9... Was named the 2012 Wave Newspapers Player of the Year and was a first-team selection... Tabbed a third-team performer on the Cal-Hi Sports all-state team... Led his squad to victory in the 2012 Collison All-American game.

Personal

Full name is Skylar Rodrigo Spencer... Born July 11, 1994, in Inglewood, Calif.... Son of Celia and Victor Spencer... Has two sisters, Shea and Alicia... Chose San Diego State over Washington, Washington State, Minnesota and Nevada... A communication major at San Diego State.

Career	Statistics																		
Year	G-GS	MinAvg.	FG-FGA	Pct.	3P-3PA	Pct.	FT-FTA	Pct.	OR	DR	Reb	Avg.	PF-D	ΑT	TO	BS	ST	Pts	Avg.
2012-1	3 34-0	484-14.2								60	100	2.9	50-0		17	51	10	97	
MW Co	areer Stati	istics																	
Year	G-GS	MinAvg.	FG-FGA	Pct.	3P-3PA	Pct.	FT-FTA	Pct.	OR	DR	Reb	Avg.	PF-D	ΑT	TO	BS	ST	Pts	Avg.

Spencer Career Highs

Points

12 vs. Arkansas-Pine Bluff, 11-21-12

Rebounds

11 at USC, 11-25-12

Assists

1 vs. Wyoming, 2-19-13 1 vs. Colorado State, 1-12-13 1 vs. San Diego, 12-15-12

Field Goals

4 vs. Wyoming, 2-19-13 4 vs. Arkansas-Pine Bluff, 11-21-12

Field Goals Attempted

5 vs. Arkansas-Pine Bluff, 11-21-12

Three-Point Field Goals

None

Three-Point Field Goals Attempted

None

Free Throws

4 vs. Arkansas-Pine Bluff, 11-21-12

Free Throws Attempted

7 vs. Arkansas-Pine Bluff, 11-21-12

Steals

3 vs. New Mexico, 1-26-13

Blocked Shots

4 vs. Nevada, 2-23-134 vs. Wyoming, 2-19-134 vs. Boise State, 2-6-134 vs. Point Loma Nazarene, 12-18-12

Minutes Played

30 at USC, 11-25-12

Ryan Staten

Jersey No. 24

Junior Guard, Ht.: 6-1, Wt.: 195

High School: Piedmont High (San Pablo, Calif.)

Birthdate: Jan. 21, 1992 SDSU Letters (0): None



A walk-on, who is entering his third season with the Aztecs... Is a valuable member of the program, who sees his work on the scout team... Continues to work on his overall game and strength.

Quick Hits

- * Set a career-high for steals last season with two.
- * Coming off a season in which he played a career-high five games.

As A Sophomore (2012-13 Season)

Played in a career-high five games... Averaged 0.4 points and 0.2 rebounds in 1.6 minutes... Saw his first action of the regular season vs. San Diego Christian (11-13-12) and finished with a career-high-tying one rebound and a personal-best one steal... Equaled his career high with one steal in a season-high two minutes vs. Arkansas-Pine Bluff (11-21-12)... Scored a season-high two points, equaled his career high for field goals (1) and set a career high for field-goal attempts (2) vs. Fresno State (2-9-13)... Played a season-high two minutes vs. Wyoming (2-19-13).

As A Freshman (2011-12 Season)

Played in two games as a walk-on... Averaged 1.5 points and 0.5 rebounds in 2.5 minutes... Scored a career-high three points on 1-of-1 shooting and 1-of-2 free-throw shooting, and grabbed a person-best one rebound vs. San Diego Christian (1-5-12)... Played one minute vs. TCU (2-4-12).

High School

Attended Piedmont High in Piedmont, Calif.... Played three seasons of varsity basketball... Helped the Highlanders to the playoffs as a sophomore and senior... Was an all-league selection, team most valuable player and defensive MVP his senior campaign... Earned the team's Iron Man award as a senior... Averaged 9.0 points and 4.0 assists as a junior and finished his senior season by averaging 14.0 points and 4.0 assists... Was a three-time scholar-athlete.

Personal

Full name is Ryan Christopher Staten... Born Jan. 21, 1992, in San Francisco, Calif.... Son of Pamela and Jeff Staten... Is studying criminal justice at San Diego State.

Caree	r Statistics																		
Year	G-GS	MinAvg.	FG-FGA	Pct.	3P-3PA	Pct.	FT-FTA	Pct.	OR	DR	Reb	Avg.	PF-D	ΑT	TO	BS	ST	Pts	Avg.
2011-	12 2-0	5-2.5	1-1	1.000	0-0	.000	1-2	.500	0	1	1	0.5	0-0	0	1	0	0	3	1.5
2012-	13 5-0	8-1.6	1-5	.200	0-0	.000	0-0	.000	0	1	1	0.2	0-0	0	0	0	2	2	0.4
Totals	7-0	13-1.9	2-6	.333	0-0	.000	1-2	.500	0	2	2	0.3	0-0	0	1	0	2	5	0.7
MW C	areer Stati	stics																	
Year	G-GS	MinAvg.	FG-FGA	Pct.	3P-3PA	Pct.	FT-FTA	Pct.	OR	DR	Reb	Avg.	PF-D	ΑT	TO	BS	ST	Pts	Avg.
2011-	12 1-0	1-1.0	0-0	.000	0-0	.000	0-0	.000	0	0	0	0.0	0-0	0	1	0	0	0	0.0
2011-	12 2-0	3-1.5	1-3	.333	0-0	.000	0-0	.000	0	0	0	0.0	0-0	0	0	0	0	2	1.0
Totals	3-0	4-1.3	1-3	.333	0-0	.000	0-0	.000	0	0	0	0.0	0-0	0	1	0	0	2	0.7

Staten Career Highs

Points

3 vs. San Diego Christian, 1-5-12

Rebounds

1 vs. San Diego, Christian, 1-5-12

Assists

None

Field Goals

1 vs. Fresno State, 2-9-13 1 vs. San Diego Christian, 1-5-12

Field Goals Attempted

2 vs. Fresno State, 2-9-13

Three-Point Field Goals

None

Three-Point Field Goals Attempted

None

Free Throws

1 vs. San Diego Christian, 1-5-12

Free Throws Attempted

2 vs. San Diego Christian, 1-5-12

Steals

1 vs. Arkansas-Pine Bluff, 11-21-12 1 vs. San Diego Christian, 11-13-12

Blocked Shots

None

Minutes Played

4 vs. San Diego Christian, 1-5-12

Xavier Thames

Jersey No. 2

Senior Guard, Ht.: 6-3, Wt.: 190 Last College: Washington State Univ.

High School: Pleasant Grove High (Sacramento, Calif.)

Birthdate: Jan. 9, 1991

SDSU Letters (2): 2011-12, 2012-13



A veteran guard, who is one of the top true point guards along the west coast... A leader on and off the floor... Is one of two returning starters... Has the ability to get into the paint with ease... Can drain the mid-range jumpshot... Is an excellent free-throw shooter.

Quick Hits

- * Has more assists (238) than turnovers (160) in his collegiate career.
- * Enters the season having made 97 of his last 116 free-throw attempts (.836), which covers the last two years
- * Tallied three or more assists 14 times last season.

As A Junior (2012-13 Season)

<u>MW Rankings:</u> 3rd in free-throw percentage <u>NCAA Rankings:</u> 111th in free-throw percentage

Played in 30 games and earned the starting nod 25 times... A back injury forced him to miss four games, all of which were during conference play... Averaged 9.5 points, 2.7 rebounds and 2.4 assists in 28.7 minutes... Scored in double figures 15 times... Led the team in scoring three times and in assists seven times... Ended the season having played 32 or more minutes in a season-best six straight games, which was a season first... Posted three or more assists 14 times... Had a career-high five steals and a team-high three assists vs. No. 9/9 Syracuse (11-11-12)... Finished with nine points and three rebounds vs. San Diego Christian (11-12-13)... Scored 11 points and had a game-high five assists and a career-high two blocks at Missouri State (11-17-12)... Shared team-high honors with four assists vs. Arkansas-Pine Bluff (11-21-12)... Connected on a then-career-high three three-pointers en route to a season-best 14 points at USC (11-25-12)... Made a career-high five three-point field goals and finished with a season-high 19 points, while adding four assists vs. UCLA (12-1-12)... Nailed 3-of-4 three-point field goals and finished with 11 points and three assists vs. UC Santa Barbara (12-6-12)... Scored a game-high 17 points and had three assists vs. Point Loma Nazarene (12-18-12)... Finished with 10 points, three assists and a pair of steals vs. San Francisco (12-22-12)... Recorded 12 points, three assists and a game-high four steals vs. Indiana State (12-23-12)... Made all four free-throws before finishing with 11 points vs. No. 3/3 Arizona (12-25-12)... Made 2-of-3 three-point attempts in the first half vs. CSU Bakersfield (1-2-13) before not returning in the second due to a low-back strain. He finished with six points, which snapped his four-game double-figure scoring streak... Connected on 3-of-5 from distance and 5-of-6 from the free-throw line en route to 14 points in 31 minutes vs. Colorado State (1-12-13). The game was his first since missing one game (at Fresno State) due to a strained back... Returned from a back injury at Nevada (1-23-13) and scored eight points in 20 minutes... After missing two straight games (back), returned to play 13 minutes, scored five points, grabbed a season-high four rebounds, added three assists and blocked a career-high two shots vs. Fresno State (2-9-13)... Scored 12 points, his first double-digit scoring game in his last five games played, and pulled down a season-high four rebounds at No. 24/24 Colorado State (2-13-13)... Was a perfect 5-for-5 from the free-throw line to help him reach double figures in scoring with 10 vs. Nevada (2-23-13)... Knocked down half of his 10 field-goal attempts to finish with 11 points, while also recording four rebounds, two assists and zero turnovers vs. Air Force (3-6-13)... Scored team-high 18 points (season-high six field goals), which was his second-highest output of the season, at Boise State (3-9-13)... In a season-high 37 minutes, he scored 18 points, on a season-high nine free-throws, and added a season-high six rebounds and five assists vs. Boise State (3-13-13) in the quarterfinals of the MW tournament... Scored a team-high 14 points, had a season-high six rebounds and two steals vs. No. 15/14 New Mexico (3-15-13) in the semifinals of the MW tournament... Produced five pointns, a season-high six rebounds and four assists in the second round of the NCAA tournament vs. Oklahoma (3-22-13)... Started vs. Florida Gulf Coast (3-24-13) in the third round of the NCAA tournament and finished with eight points and a team-high six assists.

As A Sophomore (2011-12 Season)

<u>MW Rankings:</u> 3rd in free-throw percentage, 3rd in minutes played, 5th in assists, 5th in assist-to-turnover ratio, 19th in scoring NCAA Rankings: 80th in free-throw percentage, 130th in assists per game, 171st in assist-to-turnover ratio

Earned honorable mention all-Mountain West accolades... Played in 31 games and earned the starting nod 30 times... One of three to average double figures in scoring at 10.1 points... Led the team in assists with 128 and assist average (4.1)... Also led the team in assist-to-turnover ratio (1.64)... Was SDSU's top freethrow shooter among those with 50 or more attempts at 82.8 percent... Grabbed 3.2 rebounds per game... Scored in double figures 13 times and poured in 20 or more points three times... Led the team in scoring three times, rebounding three times and assists 21 times... Had at least six assists 10 times... Finished the season with 128 assists, which is the 16th-most in SDSU single-season history and the third-most by a sophomore... Ended the season by making 24 of his last 25 free-throw attempts... Had 16 points and eight assists in his first game as an Aztec vs. Bryant (11-11-11)... Finished with 10 points and four assists at No. 11/12 Baylor (11-15-11)... Went the length of the floor and hit the game-winning layup with less than two seconds left vs. USC (11-17-11); he finished with 12 points and a game-high four assists... Had one of his best games of his career as he went for 20 points and 10 rebounds, for his first career double-double, and added a game-high six assists at UC Santa Barbara (11-26-11)... In 41 minutes vs. the Gauchos, he made a career-best 13 free throws and committed just one turnover... Recorded his second straight 20-point game with a then career-high 21 points on a personal-record seven field goals vs. No. rv/22 Creighton (11-30-11); he also added a game-high six assists... Finished with a game-high seven assists vs. No. 24/23 California (12-4-11)... Registered his second double-double with 11 points and a game-high 11 assists at San Diego (12-7-11)... His points-assists double-double and his double-digit assist game were SDSU's first since March 1, 2008... The 11 assists were the most in a road game since Dec. 1, 1986... Missed three games (Elon, Redlands, San Diego Christian) due to a strained right MCL suffered at practice... Scored a career-high 22 points on a career-high seven field goals, including a personal-record three three-pointers, and added four assists against one turnover at New Mexico (1-18-12)... Made all six free throws and finished with 10 points, a team-high three assists and zero miscues at Colorado State (1-28-12)... Recorded a game-high eight assists and grabbed six rebounds at No. 14/16 UNLV (2-11-12)... Went for nine points, a game-high six assists and a game-high two steals vs. Wyoming (2-22-12)... Scored all 15 of his points in the second half vs. Colorado State (2-25-12) to spark SDSU's successful rally... Enjoyed a near perfect shooting night by going 7-for-8 from the field and 2-for-2 from the free-throw line en route to 16 points at TCU (3-3-12);

he also grabbed seven rebounds... Knocked down both of his three-point field goal attempts and finished with 14 points, five rebounds, three assists and two steals vs. Boise State in the MW quarterfinals (3-8-12)... Finished with seven points and six rebounds vs. Colorado State (3-9-12) in the semifinals of the MW Championship... Turned in five points and three rebounds vs. North Carolina State (3-16-12) in the second round of the NCAA Tournament.

As A Redshirt (2010-11 Season)

Sat out after transferring from Washington State prior to the 2010-11 campaign... Practiced with the team the entire season.

As A Freshman at Washington State (2009-10 Season)

Played in all 31 games, while making four starts... The Cougars finished with a 16-15 record (6-12 Pac-10)... Three of his four starts came during Pac-10 play (at Arizona State, at Washington, vs. UCLA)... Averaged 4.6 points and 1.5 rebounds... Was the first player off the bench 10 times... Played at least 12 minutes in 29 of WSU's 31 contests... Had four double-figure scoring games, the first of which came at No. 17 Gonzaga (12-2-09) when he scored 11 points... Prior to the Gonzaga game, he helped the Cougars to the 2009 Great Alaska Shootout title... In the championship game vs. San Diego (11-28-09), he had a careerhigh five assists... Scored 11 points vs. Oregon (12-31-09)... Finished with 10 points vs. California (1-14-10)... His best game came in his start at Washington (1-30-10)... He made a career-high six field goals en route to a personal-best 15 points; he also played a career-high 26 minutes vs. the Huskies... Grabbed a career-high four rebounds vs. Stanford (1-16-10) and at UCLA (1-23-10)... Recorded a career-high three steals vs. Oregon State (1-2-10) and had at least one steal in the final five games of the season (1.6 spg).

High School

Was a three-year team captain at Pleasant Grove High School... Was a top-20 point guard in the class of 2009... Team advanced to the third round of playoffs as a senior before losing on a buzzer beater... The team finished 25-6... Was named a first-team all-league and first-team all-city selection... Averaged 21
points, six assists, six rebounds and three steals a game... Team MVP, first-team all-league and second-team all-city as a junior... Averaged 26 points, six assists,
five rebounds and three steals... Averaged 20 points, four assists, five rebounds and four steals a game while earning first-team all-league honors as a sophomore... Played football his first two years and was a wide receiver and free safety... Received interest from Arizona, lowa State, Colorado, Oregon State and Saint
Mary's.

Personal

Full name is Xavier Raynard Thames... Born Jan. 9, 1991, in Sacramento, Calif.... Son of Ray and Angie Thames... Has a brother, Malik, and a sister, Melissa Johnson... Uncle, Al Gross, played safety in the NFL for the Cleveland Browns... Cousin, Jalen Saunders, plays football at Oklahoma... Social science major at SDSU.

Career Statistics (* Washington State)

Year	G-GS	MinAvg.	FG-FGA	Pct.	3P-3PA	Pct.	FT-FTA	Pct.	OR	DR	Reb	Avg.	PF-D	ΑT	TO	BS	ST	Pts	Avg.
2009-10	0* 31-4	546-17.6	54-131	.412	9-34	.265	25-39	.641	13	32	45	1.5	59-0	38	29	1	24	142	4.6
2010-1	1					DN	P - NCAA	Transfer	Rules-										
2011-1	231-30	1048-33.8	98-244	.402	16-52	.308	101-122	.828	15	85	100	3.2	69-1	128	78	7	30	313	10.1
2012-1	330-25	861-28.7	87-248	.351	37-104	.356	75-92	.815	14	67	81	2.7	42-0	72	53	9	31	286	9.5
Totals	92-59	2455-26.7	239-623	.384	62-190	.326	201-253	.794	42	184	226	2.5	1 <i>7</i> 0-1	238	160	17	85	741	8.1

MW Career Statistics

Year	G-GS	MinAvg.	FG-FGA	Pct.	3P-3PA	Pct.	FT-FTA	Pct.	OR	DR	Reb	Avg.	PF-D	ΑT	TO	BS	ST	Pts	Avg.
2010-1]					DNP	- NCAA	Transfer	Rules-										
2011-1	214-14	478-34.1	45-110	.409	6-20	.300	39-43	.907	7	30	37	2.6	33-1	47	35	5	11	135	9.6
2012-1	3 12-7	316-26.3	29-95	.305	14-41	.341	26-32	.813	1	27	28	2.3	20-0	18	13	3	10	98	8.2
Totals	26-21	794-30.5	74-205	.361	20-61	.328	65-75	.867	8	57	65	2.5	53-1	65	48	8	21	233	8.9

Thames Career Highs

Points

22 at New Mexico, 1-18-12

Rebounds

10 at UC Santa Barbara, 11-26-11

Assists

11 at San Diego, 12-7-11

Field Goals

7 at TCU, 3-3-12 7 at New Mexico, 1-18-12

7 vs. Creighton, 11-30-11

Field Goals Attempted

15 at Boise State, 3-9-13

Three-Point Field Goals

5 vs. UCLA, 12-1-12

Three-Point Field Goals Attempted

6 at Boise State, 3-9-13 6 at New Mexico, 2-27-13

6 at Colorado State, 2-13-13

6 vs. UCLA, 12-1-12 6 at USC, 11-25-12

Free Throws

13 at UC Santa Barbara, 11-26-11

Free Throws Attempted

16 at UC Santa Barbara, 11-26-11

Steals

5 vs. Syracuse, 11-11-12

Blocked Shots

2 at Missouri State, 11-17-12 2 vs. Fresno State, 2-9-13

Minutes Played

41 at UC Santa Barbara, 11-26-11

Angelo Chol

Jersey No. 3

Junior Forward, Ht.: 6-9, Wt.: 225

High School: Hoover High (San Diego, Calif.)

Birthdate: July 15, 1993 SDSU Letters (0): None



An energy guy, who must sit out the 2013-14 campaign after transferring from Arizona... Can score in a variety of ways... Is a great shot blocker... Participated in SDSU's summer weightlifting program.

Quick Hits

- * Has a career field-goal percentage of 51.7 percent.
- * Last season, 43 percent of his rebounds came on the offensive glass.
- * More than 40 percent of his minutes played came in his last 10 appearances last year.

As A Sophomore at Arizona (2012-13 Season)

Was a part of a 27-8 Arizona team that advanced to the Sweet 16 of the NCAA tournament... Averaged 1.9 points and 2.0 rebounds in 8.5 minutes... More than 40 percent of his minutes played came in his last 10 appearances (99 of 239), though he played in just two of UA's last six games... 43 percent of his rebounds come on the offensive glass (24 of 56)... Averaged 11.5 points and 5.0 rebounds to go with four blocked shots in Arizona's Summer of Thunder Tour of the Bahamas prior to the 2012-13 season... Connected on 7-of-9 (.778) field-goal attempts in 32 minutes of action... Tallied 12 points, six rebounds and three blocks vs. the Real Deal Shockers (8-11-12)... Dropped in a field goal in 11 minutes in the season opener vs. Charleston Southern (11-11-12)... Equaled a career high with three field goals on the way to six points and two boards vs. UTEP (11-15-12)... Tallied two points and four boards vs. Long Beach State (11-19-12)... Posted his first career double-figure scoring game with 10 points and four boards vs. Northern Arizona (11-28-12)... Posted season-high totals of six rebounds and three blocks vs. Oral Roberts (12-18-12)... Collected six boards vs. East Tennessee State (12-22-12)... Registered three rebounds and a steal vs. Miami (12-23-12)... Collected two boards in three minutes vs. Colorado (1-3-13)... Collected one point and two rebounds in eight minutes vs. USC (1-26-13)... Grabbed two boards in one minute at Washington (1-31-13)... Pulled down an offensive rebound and a put-back at Washington State (2-2/13)... Put forth the best game of his career with six points and a career-high eight rebounds in a career-best 24 minutes vs. Stanford (2-6-13)... Had eight points (4-of-6 FG) and four rebounds at Colorado (2-14-13)... Notched a board, block and an assist at Utah (2-17-13)... Collected two boards and a block in his NCAA tournament debut vs. Harvard (3-23-13)...

As A Freshman at Arizona (2011-12 Season)

Helped Arizona to a 23-12 record and an NIT berth... Played in all 35 games... Averaged 2.8 points and 2.3 rebounds in 12.2 minutes... Led the team in blocked shots with 29... Shot a team-best 56.3 percent from the floor... Was UA's blocked shot leader 16 times... Collected six points, six rebounds and four steals in 23 minutes vs. Valparaiso (11-17-11) in his collegiate debut... Posted six points, seven boards and a block vs. Duquesne (11-9-11)... Registered two boards and a steal vs. Ball State (11-13-11)... Tallied a field goal and two offensive rebounds vs. St. John's (11-17-11)... Had a steal in a brief appearance vs. Mississippi State (11-18-11)... Collected a field goal and a rebound in 19 minutes vs. San Diego State (11-23-11)... Posted two points and four rebounds in eight minutes at New Mexico State (11-29-11)... Recorded two blocks, two boards and a bucket vs. Northern Arizona (12-3-11)... Posted four rebounds and two blocks at Florida (12-7-11)... Posted five points, five rebounds and a block vs. Clemson (12-10-11).. Collected a pair of rebounds and blocks vs. Gonzaga (12-17-11)... Grabbed a pair of offensive rebounds vs. Oakland (12-20-11)... Posted five points (3-of-4 FT), and two steals vs. Bryant (12-22-11)... Collected four points and five rebounds at UCLA (1-5-12)... Posted four points, two boards and a block vs. Oregon (1-14-12)... Hit both field-goal attempts, grabbed two boards and added an assist, block and steal at Utah (1-19-12)... Pulled down two boards in 13 minutes vs. Washington State (1-26-12)... Registered two boards, a block and steal vs. Washington (1-28-12)... Put forth his best effort of the season with eight points (3-of-5 FG), four boards and two blocks at California (2-2-12)... Blocked a season-high four shots at Stanford (2-4-12)... Equaled a season high with eight points (4-of-4 FT) vs. Colorado (2-9-12)... Collected two blocks vs. Utah (2-11-12)... Hit a season-best 4-of-7 FTs on the way to equaling a season-high with eight points at Washington State (2-16-12) to go with four rebounds... Registered four points, three boards, an assist and block at Washington (2-18-12)... Collected seven points and a block vs. USC (2-23-12)... Saw two minutes of action vs. UCLA (3-8-12) in Pac-12 Tournament, but contributed a key and-one, finishing with three points... Tallied two points, two boards and two steals vs. Colorado (3-10-12)... Collected four points, four rebounds and three blocks vs. Oregon State (3-9-12)... Hit 4-of-6 FGs in Pac-12 Tournament run... Collected five points and five boards vs. Bucknell (3-14-12) in the NIT.

High School

Prepped at Herbert Hoover High School in San Diego, Calif.... Rated as the No. 73 overall prospect in the country and the No. 9 forward by rivals.com to go with a scout grade of 94 by espn.com... Finished his prep career with more than 2,000 points scored (2,133), ranks second on the national high school career blocked shot list (1,120), and is second in California high school history in rebounds (1,732) and games played (135)... Averaged 23.4 points, 14.9 rebounds and 7.8 blocked shots per game as a senior in leading Hoover to a 26-8 record and a berth in the CIF San Diego Section Division II championship game for coach Ollie Goulston... A Parade magazine second-team All-America selection and the Union-Tribune San Diego Section Player of the Year, a MaxPreps honorable mention All-America, an ESPN RISE All-American and the runner-up for California Mr. Basketball honors... A four-time all-state pick, Chol helped HHS to four consecutive Eastern League championships and four straight section title-game appearances during his prep career, guiding Hoover to a cumulative 108-30 (.783) record... Posted 97 double-doubles and 31 triple-doubles to go with single-game highs of 41 points, 23 rebounds and 19 blocked shots.

Persona

Born July 15, 1993, in Khartoum, Sudan ... Son of Ajieng Chol ... Became a naturalized U.S. citizen in June 2010.

Page 30 SAN DIEGO STATE PRESEASON PROSPECTUS Career Statistics (* Univ. of Arizona) G-GS Min.-Avg. FG-FGA Pct. 3P-3PA Pct. FT-FTA OR DR PF-D ΑT TO BS ST Pts Avg. Year Pct. Reb Avg. 2011-12* 35-0 427-12.2 40-71 0-0 .000 19-28 .679 30 50 80 2.3 74-1 5 23 29 13 99 2.8 .563 56 2012-13* 28-0 239-8.5 21-47 .447 0-0 .000 12-19 .632 24 32 2.0 27-0 3 19 9 54 1.9 4 Totals 63-0 666-10.6 61-118 .517 0-0 .000 31-47 .660 54 82 136 2.2 101-1 8 42 38 17 153 2.4 MW Career Statistics Min.-Avg. FG-FGA PF-D 3P-3PA Pct. FT-FTA TO ST Year G-GS Pct. Pct. OR DR Reb Avg. ΑT BS Pts Avg. None

Chol Career Highs

Points

10 vs. Northern Arizona, 11-28-12

Rebounds

8 vs. Stanford, 2-6-13

Assists

1 vs. Washington State, 2-23-13

1 at Utah, 2-17-13

1 vs. Northern Arizona, 11-28-12

1 at Washington, 2-18-12

1 at Utah, 1-19-12

1 vs. Clemson, 12-10-11

1 vs. Duquesne, 11-9-11

1 vs. Valparaiso, 11-7-11

Field Goals

4 at Colorado, 2-14-13

Field Goals Attempted

6 at Colorado, 2-14-13

6 vs. Stanford, 2-6-13

6 vs. USC, 2-23-12

Three-Point Field Goals

None

Three-Point Field Goals Attempted

None

Free Throws

4 vs. Northern Arizona, 11-28-12

4 at Washington State, 2-16-12

4 vs. Colorado, 2-9-12

Free Throws Attempted

7 at Washington State, 2-16-12

Steals

4 vs. Valparaiso, 11-7-11

Blocked Shots

4 at Stanford, 2-4-12

Minutes Played

24 vs. Stanford, 2-6-13

Dakarai Allen

Jersey No. 4

Freshman Guard, Ht.: 6-5, Wt.: 185

High School: Sheldon High (Sacramento, Calif.)

Hometown: Sacramento, Calif.

High School

Helped Sheldon to a 27-6 overall record and a 10-0 mark in league play in 2012-13... Guided his squad to the semifinals of the California state tournament and a No. 27 national ranking and No. 5 state ranking (MaxPreps.com) as senior... Averaged 18.0 points, 7.0 rebounds and 4.0 assists his final season... A four-star recruit by Rivals.com... Rated the 19th-best player at the small forward position and No. 103 on the Rivals 150... ESPN.com gave him a score of 80 and a four-star rating... ESPN listed him at No. 20 for his position, No. 18 in the region and No. 12 in the state... Tabbed a four-star player and the No. 11 player at his position by Scout.com... 247Sports pegged him the 106th-best player nationally, No. 20 at his position and eighth-best in California... Earned 2012-13 MaxPreps California Boys Basketball Division I second-team honors and was on the all-Northern California first-team... Named the Sacramento Bee all-Metro Player of the Year and the Delta River League MVP in 2012-13... Won 109 games over his career, including four Sac-Joaquin Section Division I titles.

D'Erryl Williams

Jersey No. 11

Freshman Guard, Ht.: 6-3, Wt.: 190

High School: Sheldon High (Sacramento, Calif.)

Hometown: Sacramento, Calif.

High School

Guided Sheldon to a 27-6 overall record and an unblemished 10-0 mark in league play in 2012-13... Helped his team to the semifinals of the California state tournament and a No. 27 national ranking and No. 5 state ranking (MaxPreps.com) as as senior... A four-year starter, he averaged 14.0 points, 6.0 rebounds and 5.0 assists... Earned a three-star rating from Rivals.com... ESPN.com pegged him as a three-star recruit, the 60th-best point guard nationally, 43th-best in the region and 25th-best in California... Picked up three stars from Scout.com... 247Sports tabbed him the 25th-best player in the state and the 64th-best point guard nationally... Earned 2012-13 MaxPreps California Boys Basketball Division I second-team honors and was on the all-Northern California second-team... Placed on the Sacramento Bee all-Metro first team his senior year.

2012-13 SAN DIEGO STATE SCHEDULE/RESULTS

Record: 23-11 (Home: 14-1, Away: 4-6, Neutral: 5-4) Mountain West: 9-7 (Home: 7-1, Away: 2-6)

	SDSU					`	ŕ	San D	iego State High		
Date	NR	Opponent	SDSU R	esult	W-L	Record	MW	Scorer	Rebounder	Assists	Attendance
Nov. 11	20/20	~vs. (9/9) Syracuse	L	49-62	L1	0-1		J. Franklin-11	J. Franklin/Tapley-8	Tapley/Thames-3	5,119
Nov. 13	25/23	SAN DIEGO CHRISTIAN	W	91-57	W1	1-1		J. Franklin-28	J. Franklin-12	Tapley-5	(c) 12,414
Nov. 17	25/23	at Missouri State	W	60-44	W2	2-1		J. Franklin-22	J. Franklin-12	Thames-5	7,272
Nov. 21	25/25	ARKANSAS-PINE BLUFF	W	79-43	W3	3-1		J. Franklin/Tapley-15	J. Franklin-12	J. Franklin/Thames	s-4(c) 12,414
Nov. 25	25/25	at USC	W	66-60	W4	4-1		J. Franklin/Rahon-17	Spencer-11	J. Franklin-3	4,421
Dec. 1	23/21	#vs. (rv/24) UCLA	W	78-69	W5	5-1		J. Franklin-28	J. Franklin-7	O'Brien-5	17,204
Dec. 3	17/15	TEXAS SOUTHERN	W	74-62	W6	6-1		J. Franklin-18	J. Franklin-15	Tapley-5	(c) 12,414
Dec. 6	17/15	UC SANTA BARBARA	W	84-70	W7	7-1		Tapley-23	J. Franklin/O'Brien-4	J. Franklin-5	(c) 12,414
Dec. 15	18/15	SAN DIEGO	W	72-56	W8	8-1		Tapley-15	J. Franklin-8	Thames-3	(c) 12,414
Dec. 18	18/15	POINT LOMA NAZARENE	W	76-49	W9	9-1		Thames-17	O'Brien-9	O'Brien/Shepard-4	(c) 12,414
Dec. 22	18/15	\$vs. San Francisco	W	80-58	W10	10-1		Tapley-33	Stephens-8	J. Franklin-5	6,691
Dec. 23	18/15	\$vs. Indiana State	W	62-55	W11	11-1		J. Franklin-19	J. Franklin-15	Tapley/Thames-3	6,419
Dec. 25	17/16	\$vs. (3/3) Arizona	L	67-68	L1	11-2		Tapley-19	J. Franklin-8	J. Franklin-6	6,514
Jan. 2	19/17	CSU BAKERSFIELD	W	72-57	W1	12-2		J. Franklin-18	J. Franklin-12	J. Franklin-4	(c) 12,414
<u>Jan. 9</u>	16/15	*at Fresno State	W	65-62	W2	13-2	1-0	J. Franklin-20	J. Franklin-18	Shepard-7	7,203
Jan. 12	16/15	*(/rv) COLORADO STATE	W-ot	79-72	W3	14-2	2-0	J. Franklin-23	O'Brien-10	O'Brien/Tapley-3	(c) 12,414
Jan. 16	15/14	*(rv/23) UNLV	L	75-82	L1	14-3	2-1	J. Franklin-27	J. Franklin-7	Shepard-5	(c) 12,414
Jan. 19	15/14	*at (rv/rv) Wyoming	L	45-58	L2	14-4	2-2	J. Franklin-13	Stephens-7	J. Franklin-3	9,573
Jan. 23	rv/25	*at Nevada	W	78-57	W1	15-4	3-2	Tapley-17	Shepard-8	J. Franklin-5	7,924
Jan. 26	rv/25	*(15/17) NEW MEXICO	W	55-34	W2	16-4	4-2	O'Brien-12	O'Brien-10	J. Franklin-3	(c) 12,414
Feb. 2	22/20	*at Air Force	L	67-70	L1	16-5	4-3	J. Franklin-25	J. Franklin-10	J. Franklin/Tapley-	5,011
Feb. 6	rv/T-25	*BOISE STATE (:02.8)	W	63-62	W1	17-5	5-3	Rahon-16	J. Franklin-8	Tapley-5	(c) 12,414
Feb. 9	rv/T-25	*FRESNO STATE	W	75-53	W2	18-5	6-3	J. Franklin/Rahon-14	J. Franklin-11	Tapley-6	(c) 12,414
Feb. 13	rv/22	*at (24/24) Colorado State	L	60-66	L1	18-6	6-4	Tapley-16	J. Franklin-7	O'Brien/Rahon-2	(c) 8,745
Feb. 16	rv/22	*at (rv/rv) UNLV	L	70-72	L2	18-7	6-5	Tapley-22	O'Brien-11	J. Franklin/O'Brien-	2 (c) 18,577
Feb. 19	/rv	*WYOMING	W	79-51	W1	19-7	7-5	J. Franklin-20	J. Franklin-7	Tapley-7	(c) 12,414
Feb. 23	/rv	*NEVADA	W	88-75	W2	20-7	8-5	J. Franklin-23	J. Franklin-12	O'Brien-7	(c) 12,414
Feb. 27	/rv	*at (14/14) New Mexico	L	60-70	L1	20-8	8-6	J. Franklin-16	J. Franklin-9	Shepard-3	(c) 15,411
Mar. 6	/rv	*AIR FORCE	W	58-51	W1	21-8	9-6	J. Franklin/O'Brien-12	J. Franklin-14	J. Franklin/Tapley-	4 (c) 12,414
Mar. 9	/rv	*at Boise State	L	65-69	L1	21-9	9-7	Thames-18	J. Franklin-13	three with-2	10,455
Mar. 13	/rv	`vs. [5] Boise State (MW-QF)	W	73-67	W1	22-9		J. Franklin-19	J. Franklin-8	Thames-5	13,297
Mar. 15	/rv	`vs. [1] (15/14) New Mexico (MW-SF) L	50-60	L1	22-10		Tapley/Thames-14	J. Franklin-12	J. Franklin-5	(c) 18,500
Mar. 22	/	^vs. [10] Oklahoma (NCAA-2R)	W	70-55	W1	23-10		J. Franklin-21	Stephens-11	J. Franklin-5	(c) 20,125
Mar. 24	/	^vs. [15] Florida Gulf Coast (NCAA-3R)	L	71-81	L1	23-11		J.Franklin-20	J. Franklin-11	Thames-6	(c) 20,125

Caps denotes home game. ~ - Northrop Grumman Presents Battle on the Midway (USS Midway; San Diego, Calif.). # - John R. Wooden Classic (Honda Center; Anaheim, Calif.). \$ - Hawaiian Airlines Diamond Head Classic (Stan Sheriff Center; Honolulu, Hawaii). * – Mountain West Game. ` - Indicates the 2013 Reese's Mountain West Men's Basketball Championship (Thomas & Mack Center; Las Vegas, Nev.). ^ - NCAA Second (2R) - Third-Round Games (3R) (Philadelphia, Pa.). c - Indicates capacity crowd. SDSU NR - San Diego State national ranking (Associated Press and ESPN/USA Today coaches polls at game time). Time to the right of opponent name indicates time remaining on a game-winning shot.

Record/Attendance Summary

G	W-L	Total	Average	High	
15	14-1	186,210	12,414	12,414 - 15 times	
8	7-1	99,312	12,414	12,414 - eight times	
10	4-6	94,592	9,459	18,577 at UNLV (Feb. 16)	
8	2-6	82,899	10,362	18,577 at UNLV (Feb. 16)	
9	5-4	113,994	12,666	20,125 vs. Florida Gulf Coast (Mar. 24) and Oklahoma (Mar. 22)	
34	23-11	394,796	11,612	20,125 vs. Florida Gulf Coast (Mar. 24) and Oklahoma (Mar. 22)	
16	9-7	182,211	11,388	18,577 at UNLV (Feb. 16)	
	15 8 10 8 9 34	15 14-1 8 7-1 10 4-6 8 2-6 9 5-4 34 23-11	15 14-1 186,210 8 7-1 99,312 10 4-6 94,592 8 2-6 82,899 9 5-4 113,994 34 23-11 394,796	15 14-1 186,210 12,414 8 7-1 99,312 12,414 10 4-6 94,592 9,459 8 2-6 82,899 10,362 9 5-4 113,994 12,666 34 23-11 394,796 11,612	15 14-1 186,210 12,414 12,414 - 15 times 8 7-1 99,312 12,414 12,414 - eight times 10 4-6 94,592 9,459 18,577 at UNLV (Feb. 16) 8 2-6 82,899 10,362 18,577 at UNLV (Feb. 16) 9 5-4 113,994 12,666 20,125 vs. Florida Gulf Coast (Mar. 24) and Oklahoma (Mar. 22) 34 23-11 394,796 11,612 20,125 vs. Florida Gulf Coast (Mar. 24) and Oklahoma (Mar. 22)

Win/Loss Margin

	1	2	3	4	5	6	7	8	9	10	11	12	13	14	15	16	17	21	22	28	34	36	=<3	=<5	=<10
Win	1		1			2	3		1			1	1	1	2	2	1	2	2	1	1	1	2	2	8
Loss	1	1	1	1		1	1			3			2										3	4	9

2012-13 SAN DIEGO STATE SEASON STATS

Record: 23-11 (Home: 14-1, Away: 4-6, Neutral: 5-4)

					TOTAL		3-PTS				F	REBO	JNDS									
No.	Player	GP GS	Min	Avg	FG-FGA	Pct	3FG-FGA	Pct	FT-FTA	Pct	Off	Def	Tot	Avg	PF	FO	Α	TO	Blk	Stl	Pts	Avg
21	FRANKLIN, Jamaal	33 33	1091	33.1	169-409	.413	42-150	.280	180-229	.786	56	256	312	9.5	85	1	109	112	26	53	560	17.0
22	TAPLEY, Chase	33 32	1016	30.8	162-378	.429	70-186	.376	53-66	.803	10	95	105	3.2	55	0	90	43	18	46	447	13.5
02	THAMES, Xavier	30 25	861	28.7	87-248	.351	37-104	.356	75-92	.815	14	67	81	2.7	42	0	72	53	9	31	286	9.5
20	O'BRIEN, JJ	34 33	919	27.0	111-211	.526	1-5	.200	23-51	.451	82	70	152	4.5	62	2	51	48	14	31	246	7.2
11	RAHON, James	32 11	730	22.8	88-234	.376	36-121	.298	13-19	.684	12	44	56	1.8	54	0	20	15	2	20	225	7.0
23	STEPHENS, DeShawn	34 34	738	21.7	86-145	.593	0-0	.000	34-67	.507	76	97	173	5.1	76	2	8	28	17	21	206	6.1
13	SHEPARD, Winston	31 2	629	20.3	57-145	.393	7-28	.250	57-99	.576	30	80	110	3.5	39	0	61	63	12	13	178	5.7
00	SPENCER, Skylar	34 0	484	14.2	43-65	.662	0-0	.000	11-29	.379	40	60	100	2.9	50	0	6	17	51	10	97	2.9
05	POLEE II, Dwayne	26 0	245	9.4	23-54	.426	6-18	.333	20-28	.714	13	36	49	1.9	23	0	4	16	4	6	72	2.8
12	JOHNSON, James	13 0	52	4.0	4-8	.500	0-0	.000	6-10	.600	1	1	2	0.2	7	0	1	6	1	0	14	1.1
03	FRANKLIN, LaBradford	3 0	20	6.7	3-3	1.000	1-1	1.000	2-3	.667	0	2	2	0.7	2	0	2	0	1	2	9	3.0
32	DOUGLAS, Aaron	6 0	9	1.5	3-4	.750	2-3	.667	0-0	.000	0	0	0	0.0	0	0	0	1	0	0	8	1.3
25	EBRAHIMIAN, Narbeh	8 0	17	2.1	1-4	.250	0-0	.000	2-4	.500	0	0	0	0.0	1	0	1	0	0	0	4	0.5
04	STATEN, Ryan	5 0	8	1.6	1-5	.200	0-0	.000	0-0	.000	0	1	1	0.2	0	0	0	0	0	2	2	0.4
33	CASTLEBERRY, Jeremy	4 0	6	1.5	1-3	.333	0-2	.000	0-0	.000	1	0	1	0.3	0	0	0	0	0	0	2	0.5
	TEAM										41	68	109	3.2	1			8			0	
SAN	DIEGO STATE	34			839-1916	.438	202-618	.327	476-697	.683	376	877	1253	36.9	497	5	425	410	155	235	2356	69.3
OPPO	ONENTS	34			754-1917	.393	203-628	.323	366-540	.678	341	787	1128	33.2	601	-	425	429	102	180	2077	61.1

SCORE BY PERIODS:	1st	2nd	OT	20T	Total	
SAN DIEGO STATE	1,118	1,222	16		- 2,356	
OPPONENTS	918	1,150	9		- 2,077	

Mountain West: 9-7 (Home: 7-1, Away: 2-6)

					TOTAL		3-PTS				F	REBOL	JNDS									
No.	Player	GP GS	Min	Avg	FG-FGA	Pct	3FG-FGA	Pct	FT-FTA	Pct	Off	Def	Tot	Avg	PF	FO	Α	TO	Blk	Stl	Pts	Avg
21	FRANKLIN, Jamaal	16 16	546	34.1	82-215	.381	21-79	.266	83-109	.761	27	117	144	9.0	43	1	45	50	12	25	268	16.8
22	TAPLEY, Chase	16 16	512	32.0	68-174	.391	26-85	.306	23-31	.742	3	40	43	2.7	29	0	49	23	5	18	185	11.6
20	O'BRIEN, JJ	16 15	457	28.6	65-120	.542	1-3	.333	15-29	.517	55	35	90	5.6	37	1	24	19	7	13	146	9.1
13	SHEPARD, Winston	16 2	338	21.1	39-88	.443	5-19	.263	34-54	.630	15	51	66	4.1	22	0	36	32	5	8	117	7.3
11	RAHON, James	14 8	350	25.0	41-104	.394	16-52	.308	2-5	.400	6	19	25	1.8	25	0	7	8	1	8	100	7.1
02	THAMES, Xavier	12 7	316	26.3	29-95	.305	14-41	.341	26-32	.813	1	27	28	2.3	20	0	18	13	3	10	98	8.2
23	STEPHENS, DeShawn	16 16	358	22.4	38-62	.613	0-0	.000	11-27	.407	31	46	77	4.8	38	1	4	13	8	14	87	5.4
00	SPENCER, Skylar	16 0	237	14.8	22-30	.733	0-0	.000	0-2	.000	15	28	43	2.7	23	0	4	7	27	7	44	2.8
05	POLEE II, Dwayne	11 0	71	6.5	11-23	.478	5-10	.500	1-1	1.000	4	13	17	1.5	8	0	0	7	0	0	28	2.5
12	JOHNSON, James	7 0	23	3.3	1-2	.500	0-0	.000	2-4	.500	1	1	2	0.3	4	0	0	2	1	0	4	0.6
32	DOUGLAS, Aaron	3 0	4	1.3	1-1	1.000	1-1	1.000	0-0	.000	0	0	0	0.0	0	0	0	1	0	0	3	1.0
04	STATEN, Ryan	2 0	3	1.5	1-3	.333	0-0	.000	0-0	.000	0	0	0	0.0	0	0	0	0	0	0	2	1.0
25	EBRAHIMIAN, Narbeh	4 0	7	1.8	0-1	.000	0-0	.000	0-0	.000	0	0	0	0.0	1	0	0	0	0	0	0	0.0
33	CASTLEBERRY, Jeremy	2 0	3	1.5	0-1	.000	0-1	.000	0-0	.000	0	0	0	0.0	0	0	0	0	0	0	0	0.0
	TEAM										22	30	52	3.3	1			2			0	
SAN	DIEGO STATE	16			398-919	.433	89-291	.306	197-294	.670	180	407	587	36.7	251	3	187	177	69	103	1082	67.6
OPPO	ONENTS	16			346-876	.395	99-299	.331	213-295	.722	156	380	536	33.5	252	-	203	187	45	82	1004	62.8

SCORE BY PERIODS:	1st	2nd	OT	20T	Total	
SAN DIEGO STATE	516	550	16		- 1,082	
OPPONENTS	445	550	9		- 1,004	

2012-13 SAN DIEGO STATE - HOME/AWAY STATS

Home: 14-1

					TOTAL		3-PTS				F	REBOU	INDS									
No.	Player	GP GS	Min	Avg	FG-FGA	Pct	3FG-FGA	Pct	FT-FTA	Pct	Off	Def	Tot	Avg	PF	FO	Α	TO	Blk	Stl	Pts	Avg
21	FRANKLIN, Jamaal	14 14	447	31.9	77-166	.464	22-54	.407	74-97	.763	25	111	136	9.7	31	0	43	44	15	15	250	17.9
22	TAPLEY, Chase	15 15	434	28.9	73-159	.459	35-84	.417	26-30	.867	3	44	47	3.1	19	0	50	20	12	17	207	13.8
20	O'BRIEN, JJ	15 14	420	28.0	52-92	.565	0-2	.000	12-25	.480	37	35	72	4.8	17	0	30	15	9	19	116	7.7
02	THAMES, Xavier	14 12	362	25.9	31-91	.341	16-38	.421	30-37	.811	6	28	34	2.4	19	0	31	18	4	7	108	7.7
13	SHEPARD, Winston	13 0	248	19.1	31-66	.470	5-14	.357	30-50	.600	7	32	39	3.0	13	0	31	23	1	8	97	7.5
23	STEPHENS, DeShawn	15 15	312	20.8	39-65	.600	0-0	.000	17-41	.415	36	39	75	5.0	30	1	5	15	8	9	95	6.3
11	RAHON, James	13 5	313	24.1	36-103	.350	14-53	.264	4-9	.444	5	25	30	2.3	19	0	9	5	0	12	90	6.9
05	POLEE II, Dwayne	11 0	151	13.7	19-34	.559	6-12	.500	19-26	.731	5	20	25	2.3	11	0	2	12	3	4	63	5.7
00	SPENCER, Skylar	15 0	242	16.1	25-32	.781	0-0	.000	9-19	.474	15	35	50	3.3	23	0	5	8	35	6	59	3.9
12	JOHNSON, James	6 0	36	6.0	2-5	.400	0-0	.000	6-10	.600	1	1	2	0.3	5	0	1	3	1	0	10	1.7
03	FRANKLIN, LaBradford	3 0	20	6.7	3-3	1.000	1-1	1.000	2-3	.667	0	2	2	0.7	2	0	2	0	1	2	9	3.0
32	DOUGLAS, Aaron	6 0	9	1.5	3-4	.750	2-3	.667	0-0	.000	0	0	0	0.0	0	0	0	1	0	0	8	1.3
25	EBRAHIMIAN, Narbeh	7 0	17	2.4	1-4	.250	0-0	.000	2-4	.500	0	0	0	0.0	0	0	1	0	0	0	4	0.6
04	STATEN, Ryan	5 0	8	1.6	1-5	.200	0-0	.000	0-0	.000	0	1	1	0.2	0	0	0	0	0	2	2	0.4
33	CASTLEBERRY, Jeremy	4 0	6	1.5	1-3	.333	0-2	.000	0-0	.000	1	0	1	0.3	0	0	0	0	0	0	2	0.5
	TEAM										16	26	42	2.8	0			2			0	
SAN	DIEGO STATE	15			394-832	.474	101-263	.384	231-351	.658	157	399	556	37.1	189	1	210	166	89	101	1120	74.7
OPPO	ONENTS	15			328-863	.380	94-284	.331	124-194	.639	154	327	481	32.1	274	-	180	201	39	64	874	58.3

SCORE BY PERIODS:	1st	2nd	OT	20T	Total
SAN DIEGO STATE	561	543	16		- 1,120
OPPONENTS	357	508	9		- 874

Road/Neutral: 9-10 (Away: 4-6, Neutral: 5-4)

					TOTAL		3-PTS				F	REBOL	JNDS									
No.	Player	GP GS	Min	Avg	FG-FGA	Pct	3FG-FGA	Pct	FT-FTA	Pct	Off	Def	Tot	Avg	PF	FO	Α	TO	Blk	Stl	Pts	Avg
21	FRANKLIN, Jamaal	19 19	644	33.9	92-243	.379	20-96	.208	106-132	.803	31	145	176	9.3	54	1	66	68	11	38	310	16.3
22	TAPLEY, Chase	18 17	582	32.3	89-219	.406	35-102	.343	27-36	.750	7	51	58	3.2	36	0	40	23	6	29	240	13.3
02	THAMES, Xavier	16 13	499	31.2	56-157	.357	21-66	.318	45-55	.818	8	39	47	2.9	23	0	41	35	5	24	178	11.1
11	RAHON, James	19 6	417	21.9	52-131	.397	22-68	.324	9-10	.900	7	19	26	1.4	35	0	11	10	2	8	135	7.1
20	O'BRIEN, JJ	19 19	499	26.3	59-119	.496	1-3	.333	11-26	.423	45	35	80	4.2	45	2	21	33	5	12	130	6.8
23	STEPHENS, DeShawn	19 19	426	22.4	47-80	.588	0-0	.000	17-26	.654	40	58	98	5.2	46	1	3	13	9	12	111	5.8
13	SHEPARD, Winston	18 2	381	21.2	26-79	.329	2-14	.143	27-49	.551	23	48	71	3.9	26	0	30	40	11	5	81	4.5
00	SPENCER, Skylar	19 0	242	12.7	18-33	.545	0-0	.000	2-10	.200	25	25	50	2.6	27	0	1	9	16	4	38	2.0
05	POLEE II, Dwayne	15 0	94	6.3	4-20	.200	0-6	.000	1-2	.500	8	16	24	1.6	12	0	2	4	1	2	9	0.6
12	JOHNSON, James	7 0	16	2.3	2-3	.667	0-0	.000	0-0	.000	0	0	0	0.0	2	0	0	3	0	0	4	0.6
25	EBRAHIMIAN, Narbeh	1 0	0	0.0	0-0	.000	0-0	.000	0-0	.000	0	0	0	0.0	1	0	0	0	0	0	0	0.0
	TEAM										25	42	67	3.5	1			6			0	
SAN	DIEGO STATE	19			445-1084	.411	101-355	.285	245-346	.708	219	478	697	36.7	308	4	215	244	66	134	1236	65.1
OPPO	ONENTS	19			426-1054	.404	109-344	.317	242-346	.699	187	460	647	34.1	327	-	245	228	63	116	1203	63.3

SCORE BY PERIODS:	1st	2nd	OT	2OT	Total	
SAN DIEGO STATE	557	679			- 1,236	
OPPONENTS	561	642			- 1,203	

2012-13 SAN DIEGO STATE - WIN/LOSS STATS

Wins: 23

					TOTAL		3-PTS				F	REBOL	INDS									
No.	Player	GP GS	Min	Avg	FG-FGA	Pct	3FG-FGA	Pct	FT-FTA	Pct	Off	Def	Tot	Avg	PF	FO	Α	TO	Blk	Stl	Pts	Avg
21	FRANKLIN, Jamaal	22 2	726	33.0	117-262	.447	34-95	.358	126-158	.797	34	186	220	10.0	53	0	78	79	23	31	394	17.9
22	TAPLEY, Chase	22 2	652	29.6	107-232	.461	50-120	.417	36-43	.837	6	63	69	3.1	31	0	67	31	13	28	300	13.6
02	THAMES, Xavier	21 18	594	28.3	60-161	.373	30-70	.429	55-65	.846	7	47	54	2.6	28	0	57	37	7	16	205	9.8
11	RAHON, James	21 8	501	23.9	65-157	.414	28-84	.333	10-14	.714	8	37	45	2.1	40	0	13	8	1	14	168	8.0
20	O'BRIEN, JJ	23 2	611	26.6	73-126	.579	0-3	.000	18-36	.500	50	48	98	4.3	31	1	42	28	13	23	164	7.1
23	STEPHENS, DeShawn	23 23	3 476	20.7	62-105	.590	0-0	.000	23-50	.460	54	62	116	5.0	47	1	6	21	11	13	147	6.4
13	SHEPARD, Winston	20	395	19.8	38-85	.447	7-18	.389	32-60	.533	12	52	64	3.2	20	0	40	44	7	9	115	5.8
00	SPENCER, Skylar	23 (353	15.3	33-47	.702	0-0	.000	11-29	.379	27	50	77	3.3	36	0	6	12	39	7	77	3.3
05	POLEE II, Dwayne	18 (214	11.9	21-44	.477	6-17	.353	20-28	.714	9	31	40	2.2	19	0	4	13	4	6	68	3.8
12	JOHNSON, James	9 () 43	4.8	4-8	.500	0-0	.000	6-10	.600	1	1	2	0.2	5	0	1	4	1	0	14	1.6
03	FRANKLIN, LaBradford	3 (20	6.7	3-3	1.000	1-1	1.000	2-3	.667	0	2	2	0.7	2	0	2	0	1	2	9	3.0
32	DOUGLAS, Aaron	6 () 9	1.5	3-4	.750	2-3	.667	0-0	.000	0	0	0	0.0	0	0	0	1	0	0	8	1.3
25	EBRAHIMIAN, Narbeh	7 () 17	2.4	1-4	.250	0-0	.000	2-4	.500	0	0	0	0.0	0	0	1	0	0	0	4	0.6
04	STATEN, Ryan	5 (8	1.6	1-5	.200	0-0	.000	0-0	.000	0	1	1	0.2	0	0	0	0	0	2	2	0.4
33	CASTLEBERRY, Jeremy	4 () 6	1.5	1-3	.333	0-2	.000	0-0	.000	1	0	1	0.3	0	0	0	0	0	0	2	0.5
	TEAM										22	51	73	3.2	1			7			0	
SAN	DIEGO STATE	23			589-1246	.473	158-413	.383	341-500	.682	231	631	862	37.5	313	2	317	285	120	151	1677	72.9
OPP	ONENTS	23			487-1321	.369	141-441	.320	204-315	.648	237	489	726	31.6	422		262	295	52	115	1319	57.3

SCORE BY PERIODS:	ist	∠na	O1	201	iotai
SAN DIEGO STATE	816	845	16		- 1,677
OPPONENTS	562	748	9		-1,319

Losses: 11

										T	OTAL	3	-PTS				F	EBOL	JNDS	3		
No.	Player	GP G	S Min	Avg	FG-FGA	Pct	3FG-FGA	Pct	FT-FTA	Pct	Off	Def	Tot	Avg	PF	FO	Α	то	Blk	Stl	Pts	Avg
21	FRANKLIN, Jamaal	11 1	1 365	33.2	52-147	.354	8-55	.145	54-71	.761	22	70	92	8.4	32	1	31	33	3	22	166	15.1
22	TAPLEY, Chase	11 1	1 364	33.1	55-146	.377	20-66	.303	17-23	.739	4	32	36	3.3	24	0	23	12	5	18	147	13.4
20	O'BRIEN, JJ	11 1	1 308	28.0	38-85	.447	1-2	.500	5-15	.333	32	22	54	4.9	31	1	9	20	1	8	82	7.5
02	THAMES, Xavier	9	7 267	29.7	27-87	.310	7-34	.206	20-27	.741	7	20	27	3.0	14	0	15	16	2	15	81	9.0
13	SHEPARD, Winston	11	1 234	21.3	19-60	.317	0-10	.000	25-39	.641	18	28	46	4.2	19	0	21	19	5	4	63	5.7
23	STEPHENS, DeShawn	11 1	1 262	23.8	24-40	.600	0-0	.000	11-17	.647	22	35	57	5.2	29	1	2	7	6	8	59	5.4
11	RAHON, James	11	3 229	20.8	23-77	.299	8-37	.216	3-5	.600	4	7	11	1.0	14	0	7	7	1	6	57	5.2
00	SPENCER, Skylar	11	0 131	11.9	10-18	.556	0-0	.000	0-0	.000	13	10	23	2.1	14	0	0	5	12	3	20	1.8
05	POLEE II, Dwayne	8	0 31	3.9	2-10	.200	0-1	.000	0-0	.000	4	5	9	1.1	4	0	0	3	0	0	4	0.5
12	JOHNSON, James	4	0 9	2.3	0-0	.000	0-0	.000	0-0	.000	0	0	0	0.0	2	0	0	2	0	0	0	0.0
25	EBRAHIMIAN, Narbeh	1	0 0	0.0	0-0	.000	0-0	.000	0-0	.000	0	0	0	0.0	1	0	0	0	0	0	0	0.0
	TEAM										19	17	36	3.3	0			1			0	
SAN	DIEGO STATE	11			250-670	.373	44-205	.215	135-197	.685	145	246	391	35.5	184	3	108	125	35	84	679	61.7
OPP	ONENTS	11			267-596	.448	62-187	.332	162-225	.720	104	298	402	36.5	179		163	134	50	65	758	68.9

SCORE BY PERIODS:	1st	2nd	OT	2OT	Total	
SAN DIEGO STATE	302	377			- 679	
OPPONENTS	356	402			- 758	

2012-13 SAN DIEGO STATE - INDOOR STATS

Record: 23-10 (Home: 14-1, Away: 4-6, Neutral: 5-3) Excludes game on the USS Midway

						TOTAL		3-PTS			,		REBOL	INDS									
No.	Plaver	GP (GS	Min	Ava	FG-FGA	Pct	3FG-FGA	Pct	FT-FTA	Pct		Def	Tot	Ava	PF	FO	Α	то	Blk	StI	Pts	Avg
21	FRANKLIN, Jamaal	32		1060	33.1	166-397	.418	42-144	.292	175-217	.806	54	250	304	9.5	81	1	108	105	25	50	549	17.2
22	TAPLEY, Chase	32	31	983	30.7	159-365	.436	70-182	.385	51-63	.810	9	88	97	3.0	53	0	87	42	18	43	439	13.7
02	THAMES, Xavier	29	24	829	28.6	86-237	.363	37-100	.370	74-90	.822	11	67	78	2.7	39	0	69	53	9	26	283	9.8
20	O'BRIEN, JJ	33	32	888	26.9	107-202	.530	1-5	.200	22-45	.489	77	68	145	4.4	61	2	49	46	14	29	237	7.2
11	RAHON, James	31	11	714	23.0	84-226	.372	35-117	.299	13-19	.684	12	44	56	1.8	54	0	20	15	2	20	216	7.0
23	STEPHENS, DeShawn	33	33	710	21.5	85-143	.594	0-0	.000	31-63	.492	75	92	167	5.1	75	2	8	27	17	20	201	6.1
13	SHEPARD, Winston	30	2	608	20.3	56-139	.403	7-28	.250	55-93	.591	26	77	103	3.4	36	0	61	59	11	13	174	5.8
00	SPENCER, Skylar	33	0	481	14.6	43-65	.662	0-0	.000	11-29	.379	40	60	100	3.0	50	0	6	17	51	10	97	2.9
05	POLEE II, Dwayne	25	0	240	9.6	23-52	.442	6-18	.333	20-28	.714	11	36	47	1.9	22	0	4	15	4	6	72	2.9
12	JOHNSON, James	13	0	52	4.0	4-8	.500	0-0	.000	6-10	.600	1	1	2	0.2	7	0	1	6	1	0	14	1.1
03	FRANKLIN, LaBradford	3	0	20	6.7	3-3	1.000	1-1	1.000	2-3	.667	0	2	2	0.7	2	0	2	0	1	2	9	3.0
32	DOUGLAS, Aaron	6	0	9	1.5	3-4	.750	2-3	.667	0-0	.000	0	0	0	0.0	0	0	0	1	0	0	8	1.3
25	EBRAHIMIAN, Narbeh	8	0	17	2.1	1-4	.250	0-0	.000	2-4	.500	0	0	0	0.0	1	0	1	0	0	0	4	0.5
04	STATEN, Ryan	5	0	8	1.6	1-5	.200	0-0	.000	0-0	.000	0	1	1	0.2	0	0	0	0	0	2	2	0.4
33	CASTLEBERRY, Jeremy	4	0	6	1.5	1-3	.333	0-2	.000	0-0	.000	1	0	1	0.3	0	0	0	0	0	0	2	0.5
	TEAM											39	67	106	3.2	1			8			0	
SAN	DIEGO STATE	33				822-1853	.444	201-600	.335	462-664	.696	356	853	1209	36.6	482	5	416	394	153	221	2307	69.9
OPP	ONENTS	33				729-1861	.392	202-624	.324	355-521	.681	331	752	1083	32.8	578		416	411	92	168	2015	61.1
sco	ORE BY PERIODS:			1st		2nd		ОТ	20	DΤ		To	tal										
-	DIEGO STATE			1.099		1.192		16				- 2.3											
	ONENTS			885		1,121		9				- 2,0											
				200		.,		-				-, -											

2012-13 SAN DIEGO STATE VS. NATIONALLY RANKED OPPONENTS

Record: 2-6 (Home: I-I, Away: 0-2, Neutral: I-3)

					TOTAL		3-PTS				F	REBOL	INDS									
No.	Player	GP GS	Min	Avg	FG-FGA	Pct	3FG-FGA	Pct	FT-FTA	Pct	Off	Def	Tot	Avg	PF	FO	Α	то	Blk	Stl	Pts	Avg
21	FRANKLIN, Jamaal	8 8	268	33.5	37-111	.333	10-46	.217	36-51	.706	14	51	65	8.1	25	0	20	25	4	12	120	15.0
22	TAPLEY, Chase	8 7	236	29.5	37-92	.402	12-40	.300	11-13	.846	2	22	24	3.0	20	0	16	7	4	12	97	12.1
02	THAMES, Xavier	8 6	221	27.6	23-76	.303	9-34	.265	17-23	.739	7	17	24	3.0	10	0	11	12	1	11	72	9.0
20	O'BRIEN, JJ	8 8	231	28.9	30-62	.484	0-1	.000	1-10	.100	28	14	42	5.3	16	0	12	15	2	6	61	7.6
13	SHEPARD, Winston	8 0	161	20.1	13-40	.325	1-10	.100	21-32	.656	10	18	28	3.5	10	0	14	15	5	4	48	6.0
23	STEPHENS, DeShawn	8 8	182	22.8	16-29	.552	0-0	.000	8-14	.571	17	25	42	5.3	19	1	1	7	3	7	40	5.0
11	RAHON, James	8 3	173	21.6	16-53	.302	5-24	.208	1-2	.500	2	10	12	1.5	10	0	7	1	1	4	38	4.8
00	SPENCER, Skylar	8 0	102	12.8	8-9	.889	0-0	.000	0-0	.000	8	7	15	1.9	12	0	0	1	13	5	16	2.0
05	POLEE II, Dwayne	6 0	17	2.8	1-4	.250	0-1	.000	0-0	.000	2	1	3	0.5	2	0	0	1	0	0	2	0.3
12	JOHNSON, James	4 0	9	2.3	0-1	.000	0-0	.000	0-0	.000	0	0	0	0.0	1	0	0	1	0	0	0	0.0
	TEAM										9	17	26	3.3	0			2			0	
SAN	DIEGO STATE	8			181-477	.379	37-156	.237	95-145	.655	99	182	281	35.1	125	1	81	87	33	61	494	61.8
OPP	ONENTS	8			184-439	.419	38-118	.322	105-150	.700	82	212	294	36.8	127		107	99	34	34	511	63.9

SCORE BY PERIODS:	1st	2nd	OT	20T	Total	
SAN DIEGO STATE	233	261			- 494	
OPPONENTS	250	261			- 511	

2012-13 SAN DIEGO STATE - NCAA TOURNAMENT STATS

Record: I-I

					TOTAL		3-PTS				F	REBOU	NDS									
No.	Player	GP GS	Min	Avg	FG-FGA	Pct	3FG-FGA	Pct	FT-FTA	Pct	Off	Def	Tot	Avg	PF	FO	Α	то	Blk	Stl	Pts	Avg
21	FRANKLIN, Jamaal	2 2	73	36.5	14-26	.538	4-9	.444	9-9	1.000	2	17	19	9.5	4	0	9	7	0	6	41	20.5
11	RAHON, James	2 0	43	21.5	10-23	.435	4-10	.400	5-6	.833	2	3	5	2.5	4	0	1	3	0	3	29	14.5
22	TAPLEY, Chase	2 2	60	30.0	10-28	.357	4-12	.333	3-3	1.000	1	5	6	3.0	3	0	4	4	1	3	27	13.5
23	STEPHENS, DeShawn	2 2	49	24.5	7-10	.700	0-0	.000	3-4	.750	9	7	16	8.0	5	0	1	2	3	0	17	8.5
02	THAMES, Xavier	2 2	71	35.5	5-17	.294	2-7	.286	1-2	.500	0	9	9	4.5	1	0	10	5	1	3	13	6.5
20	O'BRIEN, JJ	2 2	49	24.5	3-4	.750	0-0	.000	2-2	1.000	2	3	5	2.5	3	0	3	3	2	0	8	4.0
13	SHEPARD, Winston	2 0	30	15.0	1-4	.250	0-0	.000	2-4	.500	4	1	5	2.5	2	0	3	2	0	0	4	2.0
00	SPENCER, Skylar	2 0	25	12.5	1-5	.200	0-0	.000	0-0	.000	3	1	4	2.0	0	0	0	2	2	0	2	1.0
	TEAM										2	3	5	2.5	0			0			0	
SAN	DIEGO STATE	2			51-117	.436	14-38	.368	25-30	.833	25	49	74	37.0	22	0	31	28	9	15	141	70.5
OPP	ONENTS	2			56-117	.479	12-39	.308	12-20	.600	17	43	60	30.0	33		31	22	7	19	136	68.0
SC	ORE BY PERIODS:		1st		2nd		ОТ	20	T		To	tal										
SAN	DIEGO STATE		66		75						- 1	41										
OPPONENTS 67					69						-1	36										

2012-13 SAN DIEGO STATE - MOUNTAIN WEST TOURNAMENT STATS

Record: I-I

						TOTAL		3-PTS				F	REBOU	INDS									
No.	Player	GP	GS	Min	Avg	FG-FGA	Pct	3FG-FGA	Pct	FT-FTA	Pct	Off	Def	Tot	Avg	PF	FO	Α	TO	Blk	Stl	Pts	Avg
02	THAMES, Xavier	2	2	69	34.5	9-19	.474	1-8	.125	13-16	.813	3	9	12	6.0	3	0	5	6	0	3	32	16.0
22	TAPLEY, Chase	2	2	62	31.0	13-28	.464	5-12	.417	0-0	.000	0	8	8	4.0	4	0	6	2	0	6	31	15.5
21	FRANKLIN, Jamaal	2	2	66	33.0	7-20	.350	4-9	.444	9-10	.900	4	16	20	10.0	6	0	9	4	0	3	27	13.5
13	SHEPARD, Winston	2	0	54	27.0	2-8	.250	0-1	.000	6-11	.545	3	6	9	4.5	3	0	1	5	4	1	10	5.0
11	RAHON, James	2	0	40	20.0	3-14	.214	1-7	.143	0-0	.000	0	2	2	1.0	4	0	2	1	0	1	7	3.5
20	O'BRIEN, JJ	2	2	51	25.5	3-11	.273	0-1	.000	0-0	.000	1	2	3	1.5	8	1	0	3	0	1	6	3.0
23	STEPHENS, DeShawn	2	2	36	18.0	2-4	.500	0-0	.000	2-2	1.000	2	5	7	3.5	5	0	0	0	0	0	6	3.0
00	SPENCER, Skylar	2	0	20	10.0	2-5	.400	0-0	.000	0-0	.000	2	2	4	2.0	3	0	0	1	2	1	4	2.0
12	JOHNSON, James	1	0	2	2.0	0-0	.000	0-0	.000	0-0	.000	0	0	0	0.0	0	0	0	0	0	0	0	0.0
05	POLEE II, Dwayne	1	0	0	0.0	0-0	.000	0-0	.000	0-0	.000	0	0	0	0.0	0	0	0	0	0	0	0	0.0
	TEAM											2	3	5	2.5	0			1			0	
SAN	DIEGO STATE	2				41-109	.376	11-38	.289	30-39	.769	17	53	70	35.0	36	1	23	23	6	16	123	61.5
OPP	ONENTS	2				43-114	.377	13-38	.342	28-40	.700	21	54	75	37.5	37		25	22	5	11	127	63.5

SCORE BY PERIODS:	1st	2nd	OT	20T	Total	
SAN DIEGO STATE	53	70			- 123	
OPPONENTS	55	72			-127	

2012-13 TEAM GAME-BY-GAME

Opponent	Site/Date	FG-FGA	Pct	3P-3PA	Pct	FT-FTA	Pct	Off-Def	Tot	PF	AT	то	BS	ST	1st-2nd	Pts
(20/20) SDSU vs. (9/9) Syracuse	N 11/11	17-63 25-56	.270 .446	1-18 1-4	.056 .250	14-33 11-19	.424 .579	20-24 10-35	44 45	15 23	9 9	16 18	2 10	14 12	19-30 33-29	49 62
at (25/23) SDSU San Diego Christian	H 11/13	32-63 21-61	.508 .344	4-19 9-27	.211 .333	23-39 6-10	.590 .600	17-28 13-23	45 36	8 23	17 9	12 24	10 1	15 5	49-42 24-33	91 57
(25/23) SDSU at Missouri State	A 11/17	19-59 16-57	.322 .281	4-22 4-23	.182 .174	18-26 8-16	.692 .500	21-31 13-21	52 34	15 25	8	17 15	9 2	9 4	29-31 20-24	60 44
at (25/25) SDSU Arkansas-Pine Bluff	H 11/21	27-65 18-54	.415 .333	11-27 0-11	.407 .000	14-25 7-17	.560 .412	11-35 5-31	46 36	15 21	16 10	7 15	5 4	7 3	36-43 14-29	79 43
(25/25) SDSU at USC	A 11/25	21-50 22-66	.420 .333	7-15 5-17	.467 .294	17-22 11-20	.773 .550	6-30 18-25	36 43	17 21	6 13	12 8	3 7	5 7	35-31 23-37	66 60
(23/21) SDSU vs. (rv/24) UCLA	N 12/1	27-54 27-64	.500 .422	11-27 8-20	.407 .400	13-14 7-11	.929 .636	6-25 12-22	31 34	9 15	18 16	15 14	4	7 6	31-47 29-40	78 69
at (17/15) SDSU Texas Southern	H 12/3	27-58 24-62	.466 .387	5-10 7-21	.500 .333	15-17 7-12	.882 .583	7-32 6-23	39 29	11 16	15 13	14 12	6 7	2 5	34-40 16-46	74 62
at (17/15) SDSU UC Santa Barbara	H 12/6	29-52 27-57	.558 .474	11-17 12-29	.647 .414	15-21 4-4	.714 1.000	9-16 11-17	25 28	10 22	17 18	12 15	3 5	8	46-38 29-41	84 70
at (18/15) SDSU San Diego	H 12/15	26-50 23-60	.520	4-12 5-15	.333	16-19 5-6	.842 .833	9-22 14-16	31	10 15	12 15	11 13	8	9	39-33 26-30	72 56
at (18/15) SDSU Point Loma Nazarene	H 12/18	28-51 18-49	.549	7-15 8-16	.467 .500	13-21 5-8	.619 .625	10-24 9-16	34 25	11 19	16 10	12 17	5	8	35-41 30-19	76 49
(18/15) SDSU vs. San Francisco	N 12/22	32-58 21-53	.552	10-19 8-18	.526 .444	6-10 8-14	.600 .571	9-25 9-16	34 25	18 13	14 12	12 12	3	5	38-42 33-25	80 58
(18/15) SDSU vs. Indiana State	N 12/23	20-48 21-48	.417 .438	4-17 4-13	.235	18-28 9-10	.643	7-24 3-26	31 29	15 22	9	13 17	0 2	6	28-34 25-30	62 55
(17/16) SDSU vs. (3/3) Arizona	N 12/25	24-55 22-59	.436 .373	4-17 5-20	.235 .250	15-18 19-27	.833 .704	11-23 13-19	34 32	21 16	14 10	16 8	8	3 1	27-40 29-39	67 68
at (19/17) SDSU CSU Bakersfield	H 1/2	20-45 24-64	.444 .375	5-16 3-18	.313 .167	27-41 6-11	.659 .545	11-29 11-20	40 31	13 28	13 16	13 10	5 1	3 7	37-35 20-37	72 57
(16/15) SDSU at Fresno State	A 1/9	26-54 21-58	.481 .362	6-18 6-18	.333	7-12 14-17	.583 .824	11-27 12-19	38 31	15 11	16 9	11 5	6	5 7	33-32 26-36	65 62
at (16/15) SDSU (/rv) Colorado State	H 1/12	24-62 27-75	.387	13-29 6-22	.448 .273	18-25 12-19	.720 .632	8-30 19-35	38 54	15 16	14	9	4	4	41-22-16 23-40-9	79 72
at (15/14) SDSU (rv/23) UNLV	H 1/16	26-67 33-64	.388	3-19 4-13	.158	20-27 12-17	.741 .706	11-20 12-31	31 43	14 19	7 15	5 12	5	7	42-33 48-34	75 82
(15/14) SDSU at (rv/rv) Wyoming	A 1/19	17-59 18-42	.288 .429	2-18 4-16	.111 .250	9-11 18-27	.818 .667	11-26 4-32	37 36	23 14	4	11 15	1	5 8	9-36 20-38	45 58
(rv/25) SDSU at Nevada	A 1/23	31-57 19-55	.544	6-19 5-21	.316	10-16 14-18	.625 .778	9-29 8-21	38 29	17 15	15 12	14 14	4 2	6	39-39 38-19	78 57
at (rv/25) SDSU (15/17) New Mexico	H 1/26	23-57 11-44	.404	3-15 3-15	.200	6-10 9-11	.600	13-28 6-20	41 26	14 10	9	12 17	5 5	10 7	39-22 19-15	55 34
(22/20) SDSU at Air Force	A 2/2	25-57 25-51	.439 .490	2-19 12-30	.105	15-18 8-9	.833	15-22 5-18	37 23	14 18	19 20	13 10	1 2	4	30-37 35-35	67 70
at (rv/T-25) SDSU Boise State	H 2/6	24-52 24-60	.462	7-17 8-17	.412 .471	8-18 6-9	.444	11-22 15-20	33 35	13 17	11 11	10	7	6	38-25 28-34	63 62
at (rv/T-25) SDSU Fresno State	H 2/9	26-52 17-58	.500	8-16 4-19	.500	15-25 15-23	.600 .652	11-32 13-20	43	14 18	14	12	6	4 6	25-50 17-36	75 53
(rv/22) SDSU at (24/24) Colorado Stat	Α	23-59 24-57	.390	6-16 6-14	.375	8-14 12-17	.571 .706	11-20 14-29	31 43	14 12	7 16	8 11	6	6	35-25 35-31	60 66
(rv/22) SDSU	Α	28-72	.389	6-15	.400	8-12	.667	18-24	42	17	7	14	3	12	40-30	70

2012-13 TEAM GAME-BY-GAME

Opponent	Site/Date	FG-FGA	Pct	3P-3PA	Pct	FT-FTA	Pct	Off-Def	Tot	PF	ΑT	то	BS	ST	1st-2nd	Pts
at (/rv) SDSU	H	30-44	.682	6-12	.500	13-17	.765	4-31	35	9	17	16	8	6	37-42	79
Wyoming	2/19	20-53	.377	4-16	.250	7-11	.636	4-12	16	9	12	10	2	5	13-38	51
at (/rv) SDSU	H	32-55	.582	10-22	.455	14-19	.737	7-23	30	17	22	13	7	5	46-42	88
Nevada	2/23	25-54	.463	12-24	.500	13-21	.619	9-18	27	18	13	12	0	2	32-43	75
(/rv) SDSU	A	21-58	.362	4-23	.174	14-21	.667	15-21	36	23	7	11	1	7	26-34	60
at (14/14) New Mexic	so 2/27	21-44	.477	4-13	.308	24-32	.750	6-24	30	20	18	9		1	28-42	70
at (/rv) SDSU	H	20-59	.339	4-17	.235	14-27	.519	18-27	45	15	10	8	5	7	23-35	58
Air Force	3/6	16-48	.333	9-21	.429	10-15	.667	7-25	32	23	13	14	1	3	18-33	51
(/rv) SDSU	A	22-55	.400	3-16	.188	18-22	.818	7-25	32	17	8	10	0 2	9	19-46	65
at Boise State	3/9	22-55	.400	5-19	.263	20-24	.833	8-27	35	17	10	11		6	31-38	69
(/rv) SDSU	N, MW-QF	21-45	.467	6-17	.353	25-31	.806	5-32	37	21	13	19	4	9	33-40	73
vs. Boise State	3/13	22-63	.349	6-19	.316	17-24	.708	12-22	34	25	10	12	0	10	26-41	67
(/rv) SDSU	N. MWC-SF	20-64	.313	5-21	.238	5-8	.625	12-21	33	15	10	4	2	7	20-30	50
vs. (15/14) New Mexi	co 3/15	21-51	.412	7-19	.368	11-16	.688	9-32	41	12	15	10	5	1	29-31	60
SDSU	N, NCAA-2R	24-56	.429	6-15	.400	16-17	.941	11-29	40	11	15	11	3	5	31-39	70
vs. Oklahoma	3/22	23-58	.397	5-21	.238	4-8	.500	8-21	29	20	10	9	2	6	33-22	55
SDSU	N, NCAA-3R	27-61	.443	8-23	.348	9-13	.692	14-20	34	11	16	17	6	10	34-47	81
vs. Fla. Gulf Coast	3/24	33-59	.559	7-18	.389	8-12	.667	9-22	31	13	21	13	5	13	35-36	71

2012-13 INDIVIDUAL GAME-BY-GAME (POINTS/REBS./ASTS.)

	0	2	3	4	5	11	12	13	20	21	22	23	25	32	33	40
	Skylar	Xavier	LaBradford	Ryan	Dwayne	James	James	Winston	JJ	Jamaal	Chase	DeShawn	Narbeh	Aaron	Jeremy	Matt
Opponent	Spencer	Thames	Franklin	Staten	Polee II	Rahon	Johnson	Shepard	O'Brien	Franklin	Tapley	Stephens	Ebrahimian	Douglas	Castleberry	Shrigley
~vs. (9/9) Syracuse	0/0/0	3/3/3	DNP	DNP	0/2/0	9/0/0	DND	4/7/0	9/7/2	11/8/1	8/8/3	5/6/0	DNP	DNP	DNP	DND
SAN DIEGO CHRISTIAN	7/1/0	9/3/2	4/0/1	0/1/0	8/6/1	2/3/1	DND	SUSP	2/2/3	28/12/4	18/6/5	9/8/0	2/0/0	2/0/0	0/0/0	DND
at Missouri State	0/5/0	11/3/5	DNP	DNT	3/4/1	10/4/0	DNT	SUSP	6/8/0	22/12/2	6/2/0	2/5/0	DNP	DNT	DNT	DND
ARKANSAS-PINE BLUFF	12/5/0	6/2/4	5/2/1	0/0/0	6/2/0	4/2/3	DND	SUSP	2/2/3	15/12/4	15/4/0	11/10/0	0/0/1	3/0/0	DNP	DND
at USC	2/11/0	14/2/1	DNP	DNT	0/3/0	17/2/0	DNT	2/2/1	12/3/1	17/9/3	INJ	2/0/0	DNP	DNT	DNT	DND
#vs. (rv/24) UCLA	2/3/0	19/2/4	DNP	DNT	0/0/0	3/1/2	DNT	5/1/1	0/2/5	28/7/3	9/3/3	12/6/0	DNP	DNT	DNT	DND
TEXAS SOUTHERN	0/2/0	6/2/2	DNP	DNP	10/2/0	7/3/0	DND	2/1/1	2/2/3	18/15/4	16/3/5	13/5/0	DNP	DNP	DNP	DND
UC SANTA BARBARA	4/3/0	11/3/3	0/0/0	DNP	4/2/1	10/1/0	DND	4/1/4	12/4/1	14/4/5	23/3/3	2/3/0	DNP	DNP	DNP	DND
SAN DIEGO	3/6/1	8/3/3	DNP	DNP	3/0/0	6/2/0	DND	4/0/2	8/4/1	14/8/2	15/1/2	11/6/1	DNP	DNP	DNP	DND
POINT LOMA NAZARENE	5/2/0	17/3/3	DND	DNP	3/1/0	9/2/1	6/0/1	3/6/4	6/9/4	INJ	15/3/3	8/4/0	2/0/0	0/0/0	2/1/0	DND
\$vs. San Francisco	0/1/0	10/1/3	DNT	DNT	0/5/1	5/0/2	2/0/0	5/3/2	4/2/0	11/7/5	33/5/1	10/8/0	DNP	DNT	DNT	DND
\$vs. Indiana State	2/5/1	12/1/3	DNT	DNT	0/1/0	3/0/0	0/0/0	2/0/0	8/3/0	19/15/3	13/2/2	3/3/0	DNP	DNT	DNT	DND
\$vs. (3/3) Arizona	6/2/0	11/3/1	DNT	DNT	2/0/0	2/2/0	0/0/0	5/5/3	10/5/1	9/8/6	19/3/2	3/4/1	DNP	DNT	DNT	DND
CSU BAKERSFIELD	4/3/0	6/1/2	DND	DNP	5/4/0	2/2/1	2/0/0	11/4/3	5/1/0	18/12/4	14/5/2	5/5/1	0/0/0	DNT	DNT	DND
*at Fresno State	4/1/0	INJ	DNT	DNT	2/2/0	16/2/0	DNP	4/7/7	2/2/1	20/18/5	4/0/3	13/5/0	DNP	DNT	DNT	DND
*(/rv) COLORADO STATE	0/3/1	14/1/2	DND	DNP	DNP	8/1/1	0/0/0	4/2/1	9/10/3	23/7/2	19/5/3	2/5/1	DNP	DNP	DNP	DND
*(rv/23) UNLV	4/3/0	0/2/0	DND	DNP	DNP	1/1/1	DNP	18/5/5	8/4/0	27/7/0	16/2/1	1/4/0	DNP	DNP	DNP	DND
*at (rv/rv) Wyoming	4/3/0	INJ	DNT	DNT	0/3/0	0/1/0	0/0/0	10/6/0	2/4/0	13/4/3	9/3/1	7/7/0	0/0/0	DNT	DNT	DND
*at Nevada	6/2/0	8/1/1	DNT	DNT	0/0/0	8/5/0	2/0/0	2/5/0	12/3/2	14/7/5	17/3/4	2/5/0	DNP	DNT	DNT	DND
*(15/17) NEW MEXICO	4/3/0	5/2/1	DND	DNP	0/0/0	6/4/0	0/0/0	5/3/1	12/10/2	10/7/3	8/2/2	5/6/0	DNP	DNP	DNP	DND
*at Air Force	2/2/0	INJ	DNT	DNT	0/1/0	14/0/1	DNP	4/5/4	10/7/1	25/10/6	2/1/6	10/8/1	DNP	DNT	DNT	DND
*BOISE STATE	2/3/0	INJ	DND	DNP	DNP	16/5/0	DNP	5/6/2	10/5/1	14/8/3	12/2/5	4/3/0	DNP	DNP	DNP	DND
*FRESNO STATE	6/6/0	5/4/3	DND	2/0/0	8/1/0	14/0/1	1/1/0	10/3/2	4/3/0	14/11/1	9/4/6	2/5/1	0/0/0	0/0/0	0/0/0	DND
*at (24/24) Colorado State	0/3/0	12/4/1	DNT	DNT	DNP	5/0/2	0/0/0	2/3/0	12/5/2	11/7/1	16/3/1	2/4/0	DNP	DNT	DNT	DND
*at (rv/rv) UNLV	2/3/0	7/1/1	DNT	DNT	2/2/0	0/0/0	DNP	7/5/1	15/11/2	11/3/2	22/6/1	4/4/0	DNP	DNT	DNT	DND
*WYOMING	8/6/1	0/2/2	DND	0/0/0	16/5/0	INJ	1/1/0	12/2/3	10/4/2	20/7/2	0/2/7	9/3/0	0/0/0	3/0/0	DND	DND
*NEVADA	0/2/2	10/2/2	DND	DNP	0/2/0	INJ	DNP	14/2/3	14/6/7	23/12/5	17/3/2	10/1/1	DNP	DNP	DNP	DND
*at (14/14) New Mexico	0/0/0	8/2/1	DNT	DNT	0/1/0	5/2/1	DNP	6/2/3	10/9/0	16/9/1	7/1/1	8/7/0	DNP	DNT	DNT	DND
*AIR FORCE	0/2/0	11/4/2	DND	DNP	DNP	5/4/0	DNP	5/4/0	12/6/0	12/14/4	10/2/4	3/7/0	0/0/0	0/0/0	0/0/0	DND
*at Boise State	2/2/0	18/3/2	DNT	DNT	0/0/0	2/0/0	DNP	2/3/1	4/1/1	15/13/2	17/4/2	5/3/0	DNP	DNT	DNT	DND
`vs. Boise State	4/2/0	18/6/5	DNT	DNT	DNP	0/0/1	DNP	7/7/0	6/3/0	19/8/4	17/6/3	2/2/0	DNP	DNT	DNT	DND
`vs. (15/14) New Mexico	0/2/0	14/6/0	DNT	DNT	0/0/0	7/2/1	0/0/0	3/2/1	0/0/0	8/12/5	14/2/3	4/5/0	DNP	DNT	DND	DND
^vs. Oklahoma	2/0/0	5/6/4	DNT	DNT	DNP	17/2/0	DNP	2/2/0	6/4/3	21/8/5	10/3/2	7/11/1	DNP	DNT	DNT	DND
^vs. Florida Gulf Coast	0/4/0	8/3/6	DNT	DNT	DNP	12/3/1	DNP	2/3/3	2/1/0	20/11/4	17/3/2	10/5/0	DNP	DNT	DND	DND

Bold and red indicates players started. CD – Did Not Play-Coach's Decision. DND - Did Not Dress. DNT - Did Not Travel. INJ – Did Not Play-Injured. SUSP - Suspension. ~ - Northrop Grumman Presents Battle on the Midway (USS Midway; San Diego, Calif.). # - John R. Wooden Classic (Honda Center; Anaheim, Calif.). \$ - Hawaiian Airlines Diamond Head Classic (Stan Sheriff Center; Honolulu, Hawaii). * Mountain West Game. ` - Indicates the 2013 Reese's Mountain West Men's Basketball Championship (Thomas & Mack Center; Las Vegas, Nev.). ^ - NCAA Second- Third-Round Games (Philadelphia, Pa.).

2012-13 STARTING LINEUPS

F	F	С	G	G	W-L	Record As SDSU Starter	Season	Career*
O'Brien	J. Franklin	Stephens	Tapley	Thames	14-6	Jamaal Franklin	22-11	39-16
O'Brien	J. Franklin	Stephens	Rahon	Thames	2-0	LaBradford Franklin		1-0
O'Brien	Tapley	Stephens	Rahon	Thames	1-0	JJ O'Brien	22-11	22-11
O'Brien	J. Franklin	Stephens	Tapley	Shepard	1-1	James Rahon	8-3	36-11
O'Brien	J. Franklin	Stephens	Tapley	Rahon	4-3	Winston Shepard	1-1	1-1
Rahon	J. Franklin	Stephens	Tapley	Thames	1-0	DeShawn Stephens	23-11	26-11
						Chase Tapley	21-11	87-27
						Xavier Thames	18-7	40-15
						* Aztec career		

2012-13 INDIVIDUAL SUPERLATIVES

Category	San Diego State	Opponent
Points Scored	33 - Chase Tapley vs. San Francisco (12-22-12)	33 - Malik Story vs. Nevada (2-23-13)
Field Goals	13 - Chase Tapley vs. San Francisco (12-22-12)	12 - Malik Story vs. Nevada (2-23-13)
Field Goals Attempted	21 - Jamaal Franklin vs. UNLV (1-16-13)	22 - Derrick Marks vs. Boise State (3-13-13) / Malik Story vs. Nevada (2-23-13)
Highest FG Percentage (min. 5 made)	100.0 (5-5) - DeShawn Stephens vs. Nevada / vs. San Diego	83.3 (5-6) Matt Sellers vs. UW / Khem Birch at UNLV / Kenny Buckner vs. Boise
Highest FG Percentage (min. 10 made)	68.4 (13-19) - Chase Tapley vs. San Francisco (12-22-12)	54.5 (12-22) Malik Story vs. Nevada (2-23-13)
3-Point Field Goals Made	6 - Chase Tapley vs. San Francisco / UC Santa Barbara	7 - Malik Story vs. Nevada / Kyle Boswell vs. UC Santa Barbara
3-Point Field Goals Attempted	12 - Jamaal Franlin vs. Colorado State (1-12-13)	13 - Malik Story vs. Nevada (2-23-13)
3-Point Field Goal Percentage (min. 4 made)	83.3 (5-6) - Xavier Thames vs. UCLA (12-1-12)	75.0 (4-5) - Bennett at UNLV (2-16-13) / Thompson vs. Boise State (2-6-13)
3-Point Field Goal Percentage (min. 5 made)	83.3 (5-6) - Xavier Thames vs. UCLA (12-1-12)	70.0 (7-10) - Kyle Boswell vs. UC Santa Barbara (12-6-12)
Free Throws	11 - Jamaal Franklin at Air Force (2-2-13)	9 - Derrick Marks at Boise State (3-9-13)
Free Throws Attempted	12 - Franklin at Air Force / Shepard vs. UNLV / J. Franklin vs. Syracuse	12 - Colton Iverson vs. Colorado State / Solomon Hill vs. Arizona
Free Throw Percentage (min. 7 made)	100.0 (9-9) - Jamaal Franklin vs. CSU Bakersfield (1-2-13)	66.7 (8-12) - Colton Iverson vs. Colorado State (1-12-13)
Free Throw Percentage (min. 10 made)	91.7 (11-12) - Jamaal Franklin at Air Force (2-2-13)	NA
Offensive Rebounds	7 - O'Brien vs. New Mexico (1-26-13) / Stephens vs. SD Christian	6 - Pierce Hornung vs. Colorado State / Dewayne Dedmon at USC
Defensive Rebounds	14 - Jamaal Franlin at Fresno State / vs. Indiana State / vs. Texas So.	11 - Leonard Washington at Wyoming (1-19-13)
Total Rebounds	18 - Jamaal Franklin at Fresno State (1-9-13)	14 - Leonard Washington at Wyoming / Pierce Hornung vs. CSU
Assists	7 - O'Brien vs. Nev. / Tapley vs. UW / Shepard at FSU	14 - Brett Comer vs. Florida Gulf Coast (3-24-13)
Blocked Shots	4 - Spencer vs. Nevada / Wyo. / Boise St. / vs. PLNU	6 - Raymond Penn vs. Texas Southern (12-3-12)
Steals	5 - J. Franklin at UNLV (2-16-13) / Thames vs. Syracuse (11-11-12)	5 - Thompson, FGCU / Washington, Wyoming / Carter-Williams vs. Syracuse
Minutes Played	43 - Jamaal Franklin vs. Colorado State (1-12-13)	42 - Wes Eikmeier vs. Colorado State (1-12-13)

2012-13 TEAM SUPERLATIVES

SDSU High	SDSU Low	Category	Opponent High	Opponent Low
91 vs. San Diego Christian (11-13-12)	45 at Wyoming (1-19-13)	Points Scored	82 vs. UNLV (1-16-13)	34 vs. New Meico (1-26-13)
32 vs. Nevada / vs. USF / San Diego Christian	17 at Wyoming (1-19-13) / vs. Syracuse	Field Goals	33 vs. Florida Gulf Coast / vs. UNLV	11 vs. New Meico (1-26-13)
72 at UNLV (2-16-13)	44 vs. Wyoming (2-19-13)	Field Goals Attempted	75 vs. Colorado State (1-12-13)	42 at Wyoming (1-19-13)
68.2 vs. Wyoming (2-19-13)	27.0 vs. Syracuse (11-11-12)	FG Percentage	55.9 vs. Florida Gulf Coast (3-24-13)	25.0 vs. New Meico (1-26-13)
13 vs. Colorado State (1-12-13)	1 vs. Syracuse (11-11-12)	3-Point Field Goals Made	12 vs. Nevada / at Air Force / vs. UCSB	0 vs. Arkansas-Pine Bluff (11-21-12)
29 vs. Colorado State (1-12-13)	10 vs. Texas Southern (12-3-12)	3-Point Field Goals Attempted	30 at Air Force (2-2-13)	4 vs. Syracuse (11-11-12)
64.7 vs. UC Santa Barbara (12-6-12)	5.6 vs. Syracuse (11-11-12)	3-Point Field Goal Percentage	50.0 vs. Nev. (2-23-13) / vs. PLNU (12-18-12)	0.0 vs. Arkansas-Pine Bluff (11-21-12)
27 vs. CSU Bakersfield (1-2-13)	5 vs. New Mexico (3-15-13)	Free Throws Made	24 at New Mexico (2-27-13)	4 vs. Oklahoma / UCSB
41 vs. CSU Bakersfield (1-2-13)	8 vs. New Mexico (3-15-13)	Free Throws Attempted	32 at New Mexico (2-27-13)	4 vs. UC Santa Barbara (12-6-12)
94.1 vs. Oklahoma (3-22-13)	42.4 vs. Syracuse (11-11-12)	Free Throw Percentage	100.0 vs. UC Santa Barbara (12-6-12)	41.2 vs. Arkansas-Pine Bluff (11-21-12)
21 at Missouri State (11-17-12)	4 vs. Wyoming (2-19-13)	Offensive Rebounds	19 vs. Colorado State (1-12-13)	3 vs. San Francisco (12-22-12)
35 vs. Arkansas-Pine Bluff (11-21-12)	16 vs. UC Santa Barbara (12-6-12)	Defensive Rebounds	35 vs. Colorado State / vs. Syracuse	12 vs. Wyoming (2-19-13)
52 at Missouri State (11-17-12)	25 vs. UC Santa Barbara (12-6-12)	Total Rebounds	54 vs. Colorado State (1-12-13)	16 vs. Wyoming (2-19-13)
23 at UNM (2-27-13) / at Wyoming (1-19-13)	8 vs. San Diego Christian (11-13-12)	Fouls	28 vs. CSU Bakersfield (1-2-13)	9 vs. Wyoming (2-19-13)
1 - five times	0 - 28 times	Fouled Out	3 vs. CSUB / UC Santa Barbara	0 - many times
22 vs. Nevada (2-23-13)	4 at Wyoming (1-19-13)	Assists	21 vs. Florida Gulf Coast (3-24-13)	7 vs. San Francisco (12-22-12)
19 vs. Boise State (3-13-13)	4 vs. New Mexico (3-15-13)	Turnovers	24 vs. San Diego Christian (11-13-12)	5 at Fresno State (1-9-13)
10 vs. San Diego Christian (11-13-12)	0 at Boise State (3-9-13) / vs. USF(12-22-12)	Blocked Shots	10 at UNLV (2-16-13)/ vs. Syracuse (11-11-12)	0 - three times
15 vs. San Diego Christian (11-13-12)	2 vs. Texas Southern (12-3-12)	Steals	13 vs. Florida Gulf Coast (3-24-13)	1 vs. UNM / at UNM / vs. UNLV / vs. UA
50, 2nd vs. Fresno State (2-9-13)	9, 1st at Wyoming (1-19-13)	Points/Half	48, 1st vs. UNLV (1-16-13)	13, 1st vs. Wyoming (2-19-13)
68.2, 1st & 2nd vs. Wyoming (2-19-13)	16.7, 1st at Wyoming (1-19-13)	FG Percentage/Half	60.0, 2nd at New Mexico (2-27-13)	16.7, 1st vs. Wyoming (2-19-13)
6 vs. Nevada (2-23-13)	1 at UNM (2-27-13) / vs. Syracuse (11-11-12)	Double-Figure Scorers	5 vs. Florida Gulf Coast (3-24-13)	1 - six times
+19 vs. Wyoming (2-19-13)	-16 vs. Colorado State (1-12-13)	Rebound Margin	+16 vs. Colorado State (1-12-13)	-19 vs. Wyoming (2-19-13)
+25 vs. San Diego Christian (11-13-12)	-14 vs. Syracuse (11-11-12)	Halftime Scoring Margin	+14 vs. Syracuse (11-11-12)	-25 vs. San Diego Christian (11-13-12)

2012-13 BIGGEST LEADS/TIME IN LEAD/SPECIALTY STATS

				SDSU Big	Opp Big			SDSU in	Opp in		Pa	int	Off	TOs	2nd	Ch.	Ber	nch
Date	Opponent	SDSU	J Result	Lead	Lead	Ties	LC	Lead	Lead	Tied	SD	Орр	SD	Орр	SD	Орр	SD	Орр
Nov. 11	~vs. (9/9) Syracuse	L	49-62	2	17	1	1	0:19	37:39	2:02	30	44	16	10	8	10	13	8
Nov. 13	SAN DIEGO CHRISTIAN	W	91-57	40	0	0	0	! 39:49	0:00	0:11	50	20	19	11	23	11	25	23
Nov. 17	at Missouri State	W	60-44	18	6	3	1	! 25.24	11:59	2:37	18	20	6	12	11	10	13	3
Nov. 21	ARKANSAS-PINE BLUFF	W	79-43	36	0	1	0	! 38:50	0:00	1:10	30	28	10	2	12	4	30	16
Nov. 25	at USC	W	66-60	19	2	2	10	35:23	3:19	1:18	20	26	9	12	8	16	4	20
Dec. 1	#vs. (rv/24) UCLA	W	78-69	12	4	4	11	28:31	8:33	2:56	28	20	14	18	7	4	16	10
Dec. 3	TEXAS SOUTHERN	W	74-62	18	0	0	0	! 39:43	0:00	0:00	30	28	11	13	4	3	19	22
Dec. 6	UC SANTA BARBARA	W	84-70	27	1	0	2	! 39:20	0:19	0:21	30	26	25	10	7	16	22	31
Dec. 15	SAN DIEGO	W	72-56	22	2	3	10	! 34:20	2:30	3:10	40	30	21	10	14	7	16	9
Dec. 18	POINT LOMA NAZARENE	W	76-49	27	0	0	0	! 38:54	0:00	0:16	42	18	20	10	10	2	17	0
Dec. 22	\$vs. San Francisco	W	80-58	23	7	1	2	! 33:57	4:55	1:08	36	20	17	16	2	6	12	12
Dec. 23	\$vs. Indiana State	W	62-55	7	4	5	6	31:11	6:10	2:39	30	24	18	12	9	7	7	6
Dec. 25	\$vs. (3/3) Arizona	L	67-68	8	7	11	10	12:32	22:08	5:20	36	26	8	20	9	16	15	18
Jan. 2	CSU BAKERSFIELD	W	72-57	24	0	0	0	! 39:45	0:00	0:15	34	26	14	16	9	12	12	24
Jan. 9	*at Fresno State	W	65-62	10	2	4	6	34:32	0:54	4:34	34	26	9	17	14	10	22	12
Jan. 12	*(/rv) COLORADO STATE	W-ot	79-72	18	2	4	5	! 40:38	1:15	3:07	16	36	10	14	14	23	12	15
Jan. 16	*(rv/23) UNLV	L	75-82	3	10	5	9	4:17	34:04	1:39	48	40	10	18	12	11	23	23
Jan. 19	*at (rv/rv) Wyoming	L	45-58	0	14	0	0	0:00	38:07	1:53	28	20	9	9	12	6	4	5
Jan. 23	*at Nevada	W	78-57	21	1	2	6	35:54	1:03	3:03	28	20	16	13	12	9	25	10
Jan. 26	*(15/17) NEW MEXICO	W	55-34	21	0	0	0	! 39:29	0:00	0:31	32	8	13	13	11	2	14	4
Feb. 2	*at Air Force	L	67-70	5	12	7	8	6:28	30:45	2:47	38	20	9	13	16	6	6	23
Feb. 6	*BOISE STATE	W	63-62	17	3	4	2	32:51	4:47	2:22	28	22	8	18	12	9	7	15
Feb. 9	*FRESNO STATE	W	75-53	29	2	1	1	! 36:49	0:22	2:49	34	14	12	12	13	12	32	32
Feb. 13	*at (24/24) Colorado State	L	60-66	6	6	11	15	19:05	11:45	9:10	22	34	11	9	9	20	14	11
Feb. 16	*at (rv/rv) UNLV	L	70-72	11	10	4	9	21:41	14:21	3:58	34	28	19	20	14	17	20	18
Feb. 19	*WYOMING	W	79-51	31	1	3	2	! 38:10	0:28	1:22	36	16	7	9	2	3	40	20
Feb. 23	*NEVADA	W	88-75	22	4	3	3	! 36:36	2:22	1:02	32	22	17	18	4	5	14	12
Feb. 27	*at (14/14) New Mexico	L	60-70	2	15	5	6	1:58	34:03	3:59	26	22	11	12	17	4	13	4
Mar. 6	*AIR FORCE	W	58-51	14	1	3	2	! 35:59	2:14	1:47	22	12	10	12	13	0	17	14
Mar. 9	*at Boise State	L	65-69	0	16	0	0	0:00	38:43	1:17	24	24	12	13	9	2	6	14
Mar. 13	^vs. [5] Boise State (MWC-QF)	W	73-67	13	1	2	2	39:12	0:00	0:48	18	32	14	15	3	16	11	16
Mar. 15	^vs. [1] (15/14) New Mexico (MWC-SF)) L	50-60	0	21	2	0	0:00	38:13	1:47	22	24	17	5	9	16	10	2
Mar. 22	^vs. [10] Oklahoma (NCAA-2R)	W	70-55	15	9	4	7	18:39	17:51	3:30	26	30	11	16	11	10	21	14
Mar. 24	^vs. Fla. Gulf Coast (NCAA-3R)	L	71-81	6	19	10	9	12:50	20:12	6:58	30	44	12	22	13	9	14	11

Caps denotes home game. ~ - Northrop Grumman Presents Battle on the Midway (USS Midway; San Diego, Calif.). # - John R. Wooden Classic (Honda Center; Anaheim, Calif.). \$ - Hawaiian Airlines Diamond Head Classic (Stan Sheriff Center; Honolulu, Hawaii). * - Mountain West Game. ` - Indicates the 2013 Reese's Mountain West Men's Basketball Championship (Thomas & Mack Center; Las Vegas, Nev.). ^ - NCAA Second (2R) - Third-Round Games (3R) (Philadelphia, Pa.). c - Indicates capacity crowd. Number in parentheses to the left of team name indicates opponent national ranking at game time. Number to the left of team name in brackets indicates opponent seed. ! - Next to time indicates SDSU did not trail in the second half.

LEADS AND DEFICITS

SDSU Biggest Halftime Lead

SDSU Biggest Halftime Lead Lost

SDSU Biggest Halftime Lead Lost in a Loss

SDSU Biggest Halftime Deficit

SDSU Biggest Halftime Deficit Overcome

SDSU Biggest Halftime Deficit Overcome for Victory

SDSU Biggest Lead

SDSU Biggest Lead Lost SDSU Biggest Lead Lost in a Loss

SDSU Biggest Deficit

SDSU Biggest Deficit Overcome

SDSU Biggest Deficit Overcome in a Victory

SEASON

25 vs. San Diego Christian (11-13-12)

18 vs. Colorado State (1-12-13)

6 at UNLV (2-16-13)

14 vs. Syracuse (11-11-12)

6 vs. UNLV (1-16-13)

2 vs. Oklahoma (3-22-13)

40 vs. San Diego Christian (11-13-12)

19 at USC (11-25-12)

11 at UNLV (2-16-13) 21 vs. New Mexico (3-15-13)

12 at Air Force (2-2-13)

9 vs. Oklahoma (3-22-13)

MOUNTAIN WEST GAME

24 vs. Wyoming (2-19-13)

18 vs. Colorado State (1-12-13)

6 at UNLV (2-16-13)

12 at Boise Statae (3-9-13)

6 vs. UNLV (1-16-13)

31 vs. Wyoming (2-19-13)

18 vs. Colorado State (1-12-13)

11 at UNLV (2-16-13)

21 vs. New Mexico (3-15-13) 12 at Air Force (2-2-13)

4 vs. Nevada (2-23-13)

2012-13 MISCELLANEOUS STATISTICS

	Team Lead	er		Games With			Double-Doubles			
SEASON	Points	Rebounds	Assists	10+ Pts	20+Pts	30+Pts	10+Rebs	10+Ass.	Point/Reb.	Point/Ast.
Jeremy Castleberry										
Aaron Douglas										
Narbeh Ebrahimian										
Jamaal Franklin	22	26	16	31	11		14		13	
LaBradford Franklin										
JJ O'Brien	2	5	6	13			3		2	
Dwayne Polee II				2						
James Rahon	3		1	9						
Winston Shepard			4	6						
Skylar Spencer		1		1			1			
Ryan Staten										
DeShawn Stephens		3		9						
Chase Tapley	9	1	10	23	3	1				
Xavier Thames	3		8	15						

	Team Leade	er		Games With					bles	
CAREER	Points	Rebounds	Assists	10+ Pts	20+Pts	30+Pts	10+Rebs	10+Ass.	Point/Reb.	Point/Ast.
Jeremy Castleberry										
Aaron Douglas										
Nabeth Ebrahimian										
Jamaal Franklin	39	43	22	61	20	3	27		26	
LaBradford Franklin			3	3						
JJ O'Brien	2	5	6	19			5		4	
Dwayne Polee II				7						
James Rahon	6	1	2	51	6					
Winston Shepard			4	6						
Skylar Spencer		1		1			1			
Ryan Staten										
DeShawn Stephens	1	11		13						
Chase Tapley	29	5	30	80	13	1	1		1	
Xavier Thames	6	3	29	32	3		1	1	1	1

DUNKS	SEASON	GM. HIGH
DeShawn Stephens	24	4
Jamaal Franklin	18	2
Skylar Spencer	15	2
JJ O'Brien	7	2
Winston Shepard	3	1
James Johnson	2	2
Chase Tapley	2	1
Dwayne Polee II	1	1
TOTAL	72	7

TOP SCORING PERFORMANCES

- 33, Chase Tapley vs. San Francisco (12-22-12)
- 28, Jamaal Franklin vs. UCLA (12-1-12)
- 28, Jamaal Franklin vs. San Diego Christian (11-14-12)
- 27, Jamaal Franklin vs. UNLV* (1-16-13)
- 25, Jamaal Franklin at Air Force* (2-2-13)
- 23, Jamaal Franklin vs. Nevada* (2-23-13)
- 23, Jamaal Franklin vs. Colorado State* (1-12-13)
- 23, Chase Tapley vs. UC Santa Barbara (12-6-12)
- 22, Chase Tapley at UNLV* (2-16-13)
- 22, Jamaal Franklin at Missouri State (11-17-12)
- 21, Jamaal Franklin vs. Oklahoma (3-22-13)
- 20. Jamaal Franklin vs. Florida Gulf Coast (3-24-13)
- 20, Jamaal Franklin vs. Wyoming* (2-19-13)

20, Jamaal Franklin at Fresno State (1-9-13)

TOP REBOUNDING PERFORMANCES

- 18, Jamaal Franklin at Fresno State* (1-9-13)
- 15, Jamaal Franklin vs. Indiana State (11-23-12)
- 15, Jamaal Franklin vs. Texas Southern (12-3-12)
- 14, Jamaal Franklin vs. Air Force* (3-6-13)
- 13, Jamaal Franklin at Boise State* (3-9-13)
- 12, Jamaal Franklin vs. New Mexico[^] (3-15-13)
- 12, Jamaal Franklin vs. Nevada* (2-23-13)
- 12, Jamaal Franklin vs. CSU Bakersfield (1-2-13)
- 12, Jamaal Franklin vs. Arkansas-Pine Bluff (11-21-12)
- 12, Jamaal Franklin at Missouri State (11-17-12)
- 12, Jamaai Frankiin at Missouri State (11-17-12)
- 12, Jamaal Franklin vs. San Diego Christian (11-14-12)

TOP ASSIST PERFORMANCES

- 7, JJ O'Brien vs. Nevada* (2-23-13)
- 7, Chase Tapley vs. Wyoming* (2-19-13)
- 7, Winston Shepard at Fresno State* (1-9-13)
- 6, Xavier Thames vs. Florida Gulf Coast (3-24-13)
- 6, Chase Tapley vs. Fresno State* (2-9-13)
- 6, Jamaal Franklin at Air Force* (2-2-13)
- 6, Chase Tapley at Air Force* (2-2-13)
- 6, Jamaal Franklin vs. Arizona (12-25-12)

TOP 3-POINT FG PERFORMANCES

- 6, Chase Tapley vs. San Francisco (12-22-12)
- 6, Chase Tapley vs. UC Santa Barbara (12-6-12)
- 5, Jamaal Franklin vs. Nevada* (2-23-13)
- 5, Jamaal Franklin vs. Colorado State* (1-12-13)
- 5, Xavier Thames vs. UCLA (12-1-12)
- 5, Chase Tapley vs. Arkansas-Pine Bluff (11-21-12)

TOP STEALS

- 5, Jamaal Franklin at UNLV* (2-16-13)
- 5, Xavier Thames vs. Syracuse (11-11-12)
- 4, Jamaal Franklin vs. Florida Gulf Coast (3-24-13)
- 4, Xavier Thames vs. Indiana State (11-23-12)
- 4, JJ O'Brien vs. San Diego (12-15-12)

GAMES MISSED

CAMES MICOLD
Xavier Thames
Winston Shepard
James Rahon
Jamaal Franklin
Chase Tapley
TOTAL

* - conference game. ^ - conference tournament game.

SAN DIEGO STATE SEASON/CAREER HIGHS

#0 • SKYLAR SPENCER

	Season/Career	
Points	12 vs. Arkansas-Pine Bluff, 11-21-12	
Rebounds	11 at USC, 11-25-12	
Assists	2 vs. Nevada, 3-23-13	
Steals	3 vs. New Mexico, 1-26-13	
Blocked Shots	4 - four times	
Minutes	30 at USC, 11-25-12	

#2 • XAVIER THAMES

	Season	Career
Points	19 vs. UCLA, 12-1-12	22 at New Mexico, 1-14-12
Rebounds	6 - three times	10 at UCSB, 11-26-11
Assists	6 vs. Florida Gulf Coast, 3-24-13	11 at San Diego, 12-7-11
Steals	5 vs. Syracuse, 11-11-12	5 vs. Syracuse, 11-11-12
Blocked Shots	2 - two times	2 - two times
Minutes	37 - two times	41 at UCSB, 11-26-11
10 + Points	15 times	32 times
20 + Points		3 times

#3 • LABRADFORD FRANKLIN

	Season	Career
Points	5 vs. Arkansas-Pine Bluff, 11-21-12	13 vs. UC Davis, 11-13-11
Rebounds	2 vs. Arkansas-Pine Bluff, 11-21-12	5 vs. Redlands,12-30-11
Assists	1 - two times	6 vs. SD Christian, 11-26-10
Steals	2 vs. San Diego Christian, 11-13-12	2 - two times
Blocked Shots	1 vs. San Diego Christian, 11-13-12	1 - two times
Minutes	9 vs. Arkansas-Pine Bluf, 11-21-12	27 vs. Redlands,12-30-11

#4 • RYAN STATEN

	Season	Career
Points	2 vs. Fresno State, 2-9-13	3 vs. San Diego Christian, 1-5-12
Rebounds	1 vs. San Diego Christian, 11-13-12	1 - two times
Assists		
Steals	1 - two times	1 v- two times
Blocked Shots		
Minutes	2 - three times	4 vs. San Diego Christian, 1-5-12

#5 • DWAYNE POLEE II

	Season	Career
Points	16 vs. Wyoming, 2-19-13	16 - two times
Rebounds	6 vs. San Diego Christian, 11-13-12	9 vs. Columbia, 11-17-10
Assists	1 - four times	3 vs. Gonzaga, 3-17-11
Steals	1 - six times	3 vs. Gonzaga, 3-17-11
Blocked Shots	1 - four times	3 vs. DePaul, 2-23-11
Minutes	20 vs. San Diego Christian, 11-13-12	31 at Notre Dame, 1-8-11
10 + points	2 time	7 times

#11 • JAMES RAHON

		_
	Season	Career
Points	17 - two times	25 - two times
Rebounds	5 - two times	7 at Baylor, 11-15-11
Assists	3 vs. Arkansas-Pine Bluff, 11-21-12	5 - two times
Steals	2 - six times	3 at Miami (Ohio), 11-22-10
Blocked Shots	1 - two times	1 - four times
Minutes	39 vs. Boise State, 2-6-13	43 vs. Portland, 2-28-09
10 + points	9 times	51 times
20 + points		6 times

#12 • JAMES JOHNSON

	3642011	Career
Points	6 vs. PLNU, 12-18-12	6 - two times
Rebounds	1 - two times	3 - two times
Assists	1 vs. PLNU, 12-18-12	1 - three times
Steals		
Blocked Shots	1 vs. Wyoming, 2-19-13	1 vs. Wyoming, 2-19-13
Minutes	12 vs. PLNU, 12-18-12	13 vs. South Carolina State, 11-13-11

#13 • WINSTON SHEPARD

	Season/Career
Points	18 vs. UNLV, 1-16-13
Rebounds	8 at Nevada, 1-23-13
Assists	7 at Fresno State, 1-9-13
Steals	2 vs. UNLV, 1-16-13
Blocked Shots	3 vs. Boise State, 3-14-13
Minutes	34 at Fresno State, 1-9-13
10 + points	6 times

#20 • JJ O'BRIEN

	Season	Career
Points	15 at UNLV, 2-16-13	18 vs. New Mexico, 1-19-11
Rebounds	11 at UNLV, 2-16-13	11 - three times
Assists	7 vs. Nevada, 3-23-13	7 vs. Nevada, 3-23-13
Steals	4 vs. San Diego, 12-15-12	4 vs. San Diego, 12-15-12
Blocked Shots	2 - two times	3 vs. UNLV, 3-5-11
Minutes	38 vs. Colorado State, 1-12-13	38 - four times
10 + points	13 times	19 times
Double-Double	2 times	4 times

#21 • JAMAAL FRANKLIN

	Season	Career
Points	28 - two times	35 at TCU, 3-3-12
Rebounds	18 at Fresno State, 1-9-13	18 at Fresno State, 1-9-13
Assists	6 - two times	6 - two times
Steals	5 at UNLV, 2-16-13	6 vs. Redlands, 12-30-11
Blocked Shots	3 - four times	3 - six times
Minutes	43 vs. Colorado State, 1-12-13	43 vs. Colorado State, 1-12-13
10 + points	31 times	61 times
20 + points	11 times	20 times
30 + points		3 times
Double-Double	13 times	26 times

#22 • CHASE TAPLEY

	Season	Career
Points	33 vs. San Francisco, 12-22-12	33 vs. San Francisco, 12-22-12
Rebounds	8 vs. Syracuse, 11-11-12	11 vs. Bryant, 11-11-11
Assists	7 vs. Wyoming, 2-19-13	9 vs. P-P, 12-31-09
Steals	4 vs. Boise State, 3-14-13	7 vs. UC Davis, 11-13-11
Blocked Shots	3 vs. San Diego Christian, 11-13-12	3 vs. San Diego Christian, 11-13-12
Minutes	35 - eight times	43 at TCU, 3-3-12
10 + points	23 times	80 times
20 + points	3 times	13 times
30 + points	1 time	2 times

#23 • DESHAWN STEPHENS

	Season	Career
Points	13 - two times	18 vs. San Diego Christian, 1-5-12
Rebounds	11 vs. Oklahoma, 3-22-13	11 vs. Oklahoma, 3-22-13
Assists	1 - eight times	2 vs. Long Beach St., 11-19-11
Steals	2 - three times	2 - three times
Blocked Shots	2 - two times	3 vs. Colorado State, 3-9-12
Minutes	29 - two times	32 at San Diego, 12-7-11
10 + points	9 times	13 times
Double-Doubles	1 time	1 time

#25 • NARBEH EBRAHIMIAN

	Season	Career
Points	2 - two times	4 vs. San Diego Christian, 1-5-12
Rebounds		6 vs. Redlands, 12-30-11
Assists	1 vs. Arkansas-Pine Bluff, 11-21-12	2 vs. Elon, 12-22-11
Steals		1 - two times
Blocked Shots		
Minutes	3 - four times	23 vs. Redlands, 12-30-11

#32 • AARON DOUGLAS

	Season	Career
Points	3 - two times	3 - two times
Rebounds		
Assists		
Steals		
Blocked Shots		
Minutes	2 - three times	5 vs. San Diego Christian, 1-5-12

#33 • JEREMY CASTLEBERRY

	Season	Career
Points	2 vs. PLNU (12-18-12)	3 vs. Redlands, 12-30-11
Rebounds	1 vs. PLNU (12-18-12)	1 - two times
Assists		
Steals		
Blocked Shots		
Minutes	2 - two times	5 vs. Redlands, 12-30-11

#40 • MATT SHRIGLEY

Season/Career	
Points	
Rebounds	
Assists	
Steals	
Blocked Shots	
Minutes	

2012-13 MISCELLANEOUS STATISTICS

San Diego State's Record When...

	2012-13	Fisher	SDSU	
Category	Season	Era	Streak	Note
Home	14-1	171-51	Won 6	SDSU is 64-5 in its last 69 home games; Aztecs are 59-1 in last 60 home games vs. unranked teams
Away	4-6	75-99	Lost 5	SDSU is 25-11 in its last 36 road games; Aztecs are 28-6 in last 34 road games vs. non-top 25 teams
Neutral	5-4	35-21	Lost 1	Aztecs have won 15 of the last 22 games at neutral sites
Scoring First	17-5		Lost 1	SDSU is 49-12 in its last 61 games in which it has scored first
Opponent Scores First	6-6		Won 1	SDSU is 34-10 in its last 44 games in which the opponent has scored first
Leading at Half	22-2	214-42	Lost 1	SDSU is 34-2 in its last 36 games when ahead at halftime. Losses during that time: at UNLV (2-16-13), vs. FGCU (3-24-13)
Trailing at Half	1-7	53-124	Won 1	SDSU is 15-15 since the beginning of the 2010-11 season when trailing at halftime
Tied at Half	0-1	14-4	Lost 2	SDSU is 5-2 in last seven games that have been tied at half
Leading with 5:00 Left	22-0		Won 92	SDSU is 80-0 in this category since the beginning of the 2010-11 campaign
Trailing with 5:00 Left	1-9		Lost 5	SDSU is 2-12 in its last 14 when trailing with 5:00 left; last wins: vs. Wyoming (2-22-12) and vs. Boise State (2-6-13)
Tied with 5:00 Left	0-2		Lost 4	Creighton (11-30-11), at Air Force (2-18-12), vs. Arizona (12-25-12), at CSU (2-13-13) are games that were tied with 5 mins. to play
In Overtime	1-0	16-13	Won 6	SDSU is 15-1 in its last 16 overtime games. Last loss: at No. 15/23 New Mexico (2-6-10)
SDSU Outrebounds Opp.	18-5	205-70	Lost 1	SDSU is 62-10 in its last 72 games when outrebounding. Last loss: vs. Florida Gulf Coast (3-24-13)
SDSU is Outrebounded	5-6	70-96	Lost 4	SDSU is 19-11 in its last 30 games when outrrebounded.
Opp. Commits More TOs	10-7	162-57	Lost 2	SDSU is 41-10 in its last 51 games when committing fewer turnovers. Last loss: vs. No. 15/14 New Mexico (3-15-13)
SDSU Commits More TOs	11-4	102-102	Lost 1	SDSU is 34-10 in its last 44 games when committing more turnovers
SDSU More FT Attempts	20-4	204-59	Lost 1	SDSU is 59-9 in its last 68 games in the category, Last loss: vs. Florida Gulf Coast (3-24-13)
Opp. More FT Attempts	3-7	68-109	Lost 3	SDSU is 21-13 in its last 34 games in this category; Last win: vs. Nevada (2-23-13)
SDSU Shoots Better than Opp.	22-1	230-35	Won 12	SDSU is 81-2 in last 83 games when outshooting the opponent. Losses during that stretch: at No. 14/16 UNLV (2-11-12), vs. No. 3/3 Arizona
Opp. Shoots Better than SDSU	1-9	46-133	Lost 8	SDSU is 10-19 since the beginning of the 2010-11 season when the opponent has a higher FG pct.
SDSU Shoots 50% or Better	10-0	109-14	Won 38	SDSU has won 38 straight games when shooting 50 percent or better from the field
SDSU Shoots 40-50%	10-3	134-75	Lost 1	SDSU is 38-7 in its last 45 games and 14-2 in last 16 games in this category. Losses during stretch: at AFA (2-2-13), vs. FGCU (3-24-13)
SDSU Shoots 40% or Less	3-8	37-82	Lost 2	SDSU is 12-15 in last 27 games when shooting less than 40 percent.
Opp. Shoots 50% or Better	0-2	20-55	Lost 4	SDSU has allowed just four teams in the last 85 games to shoot 50 percent from the field
Opp. Shoots 40-50%	4-6	118-98	Lost 2	Last loss: vs. No. 15/14 New Mexico (3-15-13)
Opp. Shoots 40% or Less	19-3	143-18	Won 2	SDSU is 54-5 in last 59 games when the opponent shoots less than 40 pct. Last loss: at Boise State (3-9-13)
орр. опоска 40 % от 2033	100	140 10	WOII Z	obdo is 64 o in tast of games when the opporent should less than 40 pet. East 1005, at bolse date (0.0.10)
SDSU Bench Outscores Opp.	14-5	144-68	Lost 1	SDSU is 46-8 in this category since the beginning of the 2010-11 season; Aztecs are 14-4 in last 18 games
Opp. Bench Outscores SDSU	7-5	130-94	Won 1	SDSU is 34-12 in this category since the beginning of the 2010-11 season
Opp. Bench Outscores ODOO	1-5	100-04	VVOIT	obdo is 34-12 in this category since the beginning of the 2010-11 season
SDSU Scores Less Than 60	2-3	24-56	Lost 1	SDSU is 10-6 in its last 16 games when scoring less than 60 points; Last win: vs. Air Force (3-6-13)
SDSU Scores Between 60-69	5-5	76-73	Lost 3	SDSU is 22-12 in its last 34 games when scoring test than 60 points, East with vs. Air 10 (cc (3-0-10))
SDSU Scores Between 70-79	12-3	103-24	Lost 1	The Aztecs are 44-3 in its last 47 games when scoring between 70-79 points. Last loss: vs. FGCU (3-24-13)
SDSU Scores Between 80-89	3-0	62-16	Won 7	SDSU is 14-2 in its last 16 games when scoring between 80-89 points
SDSU Scores Between 90-99	1-0	17-2	Won 10	The Aztecs have won 10 straight games and are 17-2 under Steve Fisher in this category
SDSU Scores 100+	1-0	1-0	Won 24	The Aztecs have won'to straight games and are 17-2 times citizen in this category The Aztecs have won 24 straight games when reaching triple digits
0000 000103 1001		10	WOII Z4	The 7 Ecos have won 24 studying union when readining tiple digits
Opp. Scores Less Than 60	14-1	132-12	Won 6	SDSU is 59-2 in the category in last 61 games; Those losses: at Air Force (2-18-12), at Wyoming (1-19-13)
Opp. Scores Between 60-69	6-5	89-43	Lost 1	SDSU is 21-7 in the category since the start of the 2010-11 season. Last loss: vs. No. 15/14 New Mexico (3-15-13)
Opp. Scores Between 70-79	3-3	55-61	Lost 1	SDSU is 12-9 in its last 21 games when allowing between 70-79 points
Opp. Scores Between 80-89	0-2	4-38	Lost 9	SDSU is 0-4 since the beginning of the 2010-11 season in this category.
Opp. Scores Between 90-99		1-14	Won 1	SDSU snapped a 24-game losing streak in the category by winning at TCU (3-3-12)
Opp. Scores 100+		0-3	Lost 9	
Wearing Black	3-6		Lost 5	SDSU is 17-10 in its last 27 games in the black unifoms; Last wore: vs. No. 15/14 New Mexico (3-15-13)
Wearing Red	2-2		Lost 2	Aztecs are 9-3 in their last 12 when wearing red uniforms since the start of the 2010-11 campaign; Last wore: at UNLV (2-16-13)
Wearing White	15-1		Lost 1	SDSU is 54-7 in white uniforms since the beginning of the 2010-11 season
Wearing Camouflage	0-1	0-1	Lost 1	SDSU lost to No. 9/9 Syracuse (11-11-12)
Wearing Pewter Gray	3-1	3-1	Won 2	Uniforms made their debut vs. San Diego (12-15-12); also worn against UNLV (1-16-13), Fresno State (2-9-13), Boise State (3-13-13)
On Monday	1-0		Won 5	Aztecs are 4-0 on Monday since the beginning of 2010-11
On Tuesday	3-1		Won 1	SDSU is 15-2 in its last 17 games played on Tuesday. Last loss: vs. No. 3/3 Arizona (12-25-12)
On Wednesday	7-3		Won 2	SDSU is 21-6 in its last 27 games played on Wednesday
On Thursday	1-0		Won 4	Aztecs played just eight Thursday games since the start of the 2010-11 season
On Friday	1-1		Won 1	SDSU is 12-2 in its last 14 games played on the day
On Saturday	8-4		Lost 1	SDSU is 30-9 in its last 39 games played on Saturday
On Sunday	2-2		Lost 1	The Aztecs have played only seven Sunday games since the beginning of the 2010-11 campaign (5-2)
In November	4-1		Won 4	SDSU is 17-3 in November since the beginning of the 2010-11 campaign
In December	7-1		Lost 1	The Aztecs are 24-1 in their last 25 games played in December. Last loss: vs. No. 3/3 Arizona (12-25-12)
In January	5-2		Won 2	SDSU is 18-4 in last 22 Januray games
In February	4-4		Lost 1	SDSU is 7-4 in its last 11 games played during the month
In March	3-3		Lost 1	The Aztecs are 24-9 in their last 33 March games

SAN DIEGO STATE CAREER RECORDS

Points

Rk	DI	Name	Years	GP	Points
1.	1.	 ◆Brandon Heath 	04-05-06-07	125	2,189
2.	2.	Michael Cage	81-82-83-84	112	1,846
3.	3.	Anthony Watson	83-84-85-86	110	1,735
4.	4.	Chase Tapley	10-11-12-13	134	1,526
5.	-	Tony Pinkins	55-56-57	82	1,475
6.	-	Bob Brady	52-53-54	74	1,389
7.	5.	Steve Copp	73-74-75-76	93	1,307
8.	6.	◆Billy White	08-09-10-11	134	1,294
9.	-	Al Skalecky	66-67-68	82	1,271
10.	7.	Tony Ross	87-88-89	85	1,259
11.	8.	◆Kyle Spain	06-07-08-09	115	1,230
12.	9.	Chad Nelson	94-95-96-97	112	1,225
13.	10.	 Marcus Slaughter 	04-05-06	87	1,211
14.	11.	◆Lorrenzo Wade	07-08-09	92	1,200
15.	12.	Will Connelly	75-76-77	82	1,188
16.	-	Von Jacobsen	69-70-71	78	1,188
17.	13.	◆Jamaal Franklin	11-12-13	87	1,181
18.	14.	◆D.J. Gay	08-09-10-11	140	1,178
19.	-	Bernie Finlay	58-59-60	73	1,110
20.	15.	 Myron Epps 	99-00-01-02	113	1,090
21.	16.	Eddie Morris	80-81-82-83	105	1,089
22.	-	Danny Newport	54-55-56	76	1,048
23.	-	Milton Phelps	39-40-41	97	1,043
24.	-	Dave Miller	66-67-68	82	1,034
25.	17.	Leonard Allen	82-83-84-85	116	1,019
26.	18.	◆Tony Bland	02-03	63	1,012
26.	18.	Kim Goetz	78-79	54	1,005
28.	20.	◆Randy Holcomb	01-02	61	1,002
	21.	◆Kawhi Leonard	10-11	70	990
	22.	Joel Kramer	74-76-77-78	99	949
	23.	Mike Dodd	76-77-78-79	91	928
	24.	Tony Gwynn	78-79-80-81	107	925
	25.	Jason Richey	97-98	52	908

Rebounds

NU	IJU	ullus			
Rk	DI	Name	Years	GP	Rebs.
1.	1.	Michael Cage	81-82-83-84	112	1,317
2.	-	Al Skalecky	66-67-68	82	1,090
3.	2.	 Marcus Slaughter 	04-05-06	87	775
4.	-	Larry Meek	63-64-65	75	764
5.	3.	Steve Copp	73-74-75-76	93	737
6.	4.	Leonard Allen	82-83-84-85	116	724
7.	5.	 Kawhi Leonard 	10-11	70	716
8.	6.	Joel Kramer	74-76-77-79	99	711
9.	7.	 ◆Aerick Sanders 	01-02-03-04	109	686
_10.	-	Noel Mickelsen	54-55-56	79	642
_11.	8.	Will Connelly	75-76-77	82	641
12.	9.	Eddy Gordon	80-81-82-83	107	631
_13.	10.	◆Billy White	08-09-10-11	134	614
14.	11.	Jamaal Franklin	11-12-13	87	605
15.	-	Tony Pinkins	55-56-57	82	604
	12.	◆Kyle Spain	06-07-08-09	115	596
	13.	Joe McNaull	91-92-93	86	572
	14.	 Malcolm Thomas 	10-11	71	561
	15.	 Marcelo Correa 	97-98-99-00-01	112	522
	16.	 Myron Epps 	99-00-01-02	113	508
	17.	Chris McMurray	72-73	42	492
	18.	Steve Malovic	78-79	55	484
	19.	 Randy Holcomb 	01-02	61	481
	20.	Allen Bunting	74-75-76	78	456
	21.	 Richie Williams 	06-07-08-09	127	445
	22.	◆Lorrenzo Wade	07-08-09	92	443
	23.	Larry Jones	72-73	53	420
	24.	◆Brandon Heath	04-05-06-07	125	419
	25.	Marty Dow	90-91	52	415

Assists

		since 1972-73 season		
Rk	Name	Years	GP	Assists
1	Tony Gwynn	78-79-80-81	107	590
2.	◆Richie Williams	06-07-08-09	127	479
3.	Chad Nelson	94-95-96-97	112	412
4.	 ◆Brandon Heath 	04-05-06-07	125	394
5.	Mark Delsman	74-75-76-77	109	376
6.	Anthony Watson	83-84-85-86	110	356
7.	Keith Smith	82-83	53	349
8.	◆D.J. Gay	08-09-10-11	140	344
9.	◆Deandre Moore	01-02-03	88	339
10.	Dean Decker	77-78	56	307
11.	◆Chase Tapley	10-11-12-13	134	303
12.	Ray Leary	74-75-76	76	279
13.	◆Lorrenzo Wade	07-08-09	92	275
14.	Mike Dodd	76-77-78-79	91	271
15.	Creon Dorsey	85-86	59	263
16.	Bryan Williams	88-89	48	243
17.	Michael Best	89-90	56	238
18.	◆Tony Bland	02-03	63	213
19.	Arthur Massey	90-91	59	212
20.	Jeff Konek	85	57	211
21.	 Xavier Thames 	12-13	61	200
22.	◆David Abramowitz	99-00-01	79	189
23.	Jason Richey	97-98	52	184
23.	Gary Earle	74-75-76	81	184
25.	 Wesley Stokes 	04	30	176
26.	Steve Copp	73-74-75-76	93	171

Three-Point Field Goals

		in existence sinc	e 1986-8	7 season
Rk	Name	Years	GP	3FG
1	◆Brandon Heath	04-05-06-07	125	281
2.	Tony Ross	87-88-89	85	270
3.	 Chase Tapley 	10-11-12-13	134	223
4.	◆D.J. Gay	08-09-10-11	140	219
5.	 John Sharper 	03-04-05-06	119	166
6.	Jason Richey	97-98	52	136
7.	 Kyle Spain 	06-07-08-09	115	130
8.	 James Rahon 	11-12-13	100	129
9.	Chad Nelson	94-95-96-97	112	122
10.	◆Richie Williams	06-07-08-09	127	112
_11.	Michael Best	89-90	56	107
12.	◆Al Faux	01-02	57	106
13.	Jamaal Franklin	11-12-13	87	100
14.	◆David Abramowitz	99-00-01	79	98
15.	◆Deandre Moore	01-02-03	88	84
16.	◆Kelvin Davis	08-09-10	74	79
17.	Berry Randle	93-94-95-96	113	76
18.	Matt Watts	98-99	53	65
19.	◆Lorrenzo Wade	07-08-09	92	64
20.	 ◆Chris Manker 	03-04-05	82	58

Three-Point Field Goal Percentage

	mi	nimum 40 career t	hree-point fie	ld goals
Rk	Name	Years	3FG/3FGA	3FG%
1.	Tony Ross	87-88-89	270/589	45.8
2.	◆Al Faux	01-02	106/256	41.4
3.	 ◆John Sharper 	03-04-05-06	166/412	40.3
4.	◆Steve Sir	03-04	47/118	39.8
5.	 Chase Tapley 	10-11-12-13	223/565	39.5
6.	 Kyle Spain 	06-07-08-09	130/332	39.2
7.	◆Richie Williams	06-07-08-09	112/303	37.0
8.	Michael Best	89-90	107/292	36.64
9.	Tony Clark	92-93	52/142	36.62
10.	Chad Nelson	94-95-96-97	122/337	36.2
11.	◆D.J. Gay	08-09-10-11	219/607	36.1
12.	Jason Richey	97-98	136/381	35.7
13.	◆Brandon Heath	04-05-06-07	281/798	35.21
14.	◆Deandre Moore	01-02-03	84/239	35.15

15.	 James Rahon 	11-12-13	129/368	35.05
16.	Darryl Gaines	86-87	40/115	34.78
17.	◆Karlo Kovacic	01-02	47/136	34.6
	Xavier Thames	12-13	53/156	34.0

Free Throw Percentage

	_		311111		
			minimum 4	0 career free	throws
Rk	DI	Name	Years	FT/FTA	FT%
1.	1.	Kim Goetz	78-79	135/158	85.4
2.	-	Mike Spigler	69-70	112/134	83.6
3.	2.	◆LaBradford Franklin	11-12-13	45/54	83.33
4.	3.	Steve Malovic	78-79	164/199	82.41
5.	4.	 Mohamed Abukar 	06-07	186/226	82.30
6.	5.	•Xavier Thames	12-13	176/214	82.24
7.	6.	Jason Richey	97-98	218/271	80.44
8.	7.	Tony Ross	87-88-89	163/203	80.30
9.	8.	Chad Nelson	94-95-96-97	415/519	79.96
10.	9.	◆Jamaal Franklin	11-12-13	349/446	78.25
11.	10.	 ◆Brandon Heath 	04-05-06-07	410/524	78.24
12.	11.	Mike Dodd	76-77-78-79	144/185	77.84
13.	-	Bernie Finlay	58-59-60	352/453	77.70
14.	12.	◆Kyle Spain	06-07-08-09	336/434	77.42
15.	13.	Chris McMurray	72-73	130/169	76.9
16.	-	Gary Schneider	70-71	116/157	76.8
	14.	Joel Kramer	74-76-77-78	137/179	76.5
	15.	Jimmy Wilkins	71-72	149/195	76.4
	16.	Courtie Miller	90-91-92-93-94	302/398	75.9

Blocks

		since	e 1978-79	season
Rk	Name	Years	GP	Blk.
1.	Leonard Allen	82-83-84-85	116	214
2.	 Malcolm Thomas 	10-11	71	127
3.	Michael Cage	81-82-83-84	112	118
4.	Joe McNaull	91-92-93	86	114
5.	 Aerick Sanders 	01-02-03-04	109	105
6.	◆Billy White	08-09-10-11	134	102
7.	 Marcelo Correa 	97-98-99-00-01	112	100
8.	 Marcus Slaughter 	04-05-06	87	78
9.	◆Lorrenzo Wade	07-08-09	92	72
10.	Eddy Gordon	80-81-82-83	107	71
11.	Marty Dow	90-91	52	68
11.	Rodney Hawkins	86-87-88	70	68
13.	Leon Carter	95-96	57	58
14.	Marc Carter	94-95	56	55
15.	 Chase Tapley 	10-11-12-13	134	54
16.	◆Skylar Spencer	13	34	51
16.	 Jamaal Franklin 	11-12-13	87	51
16.	◆Randy Holcomb	01-02	61	51
16.	Courtie Miller	90-91-92-93-94	101	51
20.	Mitch McMullen	88-89	58	46
21.	◆Kawhi Leonard	10-11	70	45
22.	◆Kyle Spain	06-07-08-09	115	44

Steals

		SINCE	9 19/8-/	9 season
Rk	Name	Years	GP	Steals
1.	 ◆Richie Williams 	06-07-08-09	127	246
2.	 ◆Brandon Heath 	04-05-06	125	217
3.	Anthony Watson	83-84-85-86	110	192
4.	 Chase Tapley 	10-11-12-13	134	187
5.	Chad Nelson	94-95-96-97	112	175
6.	◆Billy White	08-09-10-11	134	149
7.	Tony Gwynn	78-79-80-81	107	141
8.	◆Kyle Spain	06-07-08-09	115	137
9.	Eddie Morris	80-81-82-83	105	131
10.	◆D.J. Gay	08-09-10-11	140	126
10.	Matt Watts	98-99	53	126
10.	Michael Best	89-90	56	126
10.	Michael Cage	81-82-83-84	112	126
14.	◆Lorrenzo Wade	07-08-09	92	125

SAN DIEGO STATE CAREER RECORDS (CONT.)

15.	◆Deandre Moore	01-02-03	88	114
16.	Eddy Gordon	80-81-82-83	107	111
17.	Creon Dorsey	85-86	59	109
18.	 ◆Marcus Slaughter 	04-05-06	87	107
19.	 Marcelo Correa 	97-98-99-00-01	112	102
20	◆Matt Thomas	05-06-07-08-09	124	100

Efficiency Points

		since 1978-79 season			
Rk	Name	Years	GP	Eff. Pts.	
1.	Michael Cage	81-82-83-84	112	2,534	
2.	 ◆Brandon Heath 	04-05-06-07	125	1,652	
3.	◆Billy White	08-09-10-11	134	1,635	
4.	◆Chase Tapley	10-11-12-13	134	1,574	
5.	 ◆Marcus Slaughter 	04-05-06	87	1,495	
6.	Steve Copp	73-74-75-76	93	1,450	
7.	Joel Kramer	74-76-77-78	99	1,407	
8.	Leonard Allen	82-83-84-85	116	1,395	
9.	Chad Nelson	94-95-96-97	112	1,351	
10.	Anthony Watson	83-84-85-86	110	1,337	
11.	 Kawhi Leonard 	10-11	70	1,322	
12.	◆Kyle Spain	06-07-08	115	1,308	
13.	+Jamaal Franklin	11-12-13	87	1,282	
14.	 Aerick Sanders 	01-02-03-04	109	1,276	
15.	◆Lorrenzo Wade	07-08-09	92	1,244	
16.	◆Richie Williams	06-07-08-09	127	1,220	
17.	Will Connelly	75-76-77	82	1,216	
18.	 ◆Malcolm Thomas 	10-11	71	1,153	
19.	Steve Malovic	78-79	55	1,137	
20.	Tony Gwynn	78-79-80-81	107	1,114	
21.	Joe McNaull	91-92-93	86	1,056	

Points-Rebounds-Assists

		since	1972-7	3 season
Rk	Name	Years	GP	PRA
1.	Michael Cage	81-82-83-84	112	3,261
2.	◆Brandon Heath	04-05-06-07	125	3,002
3.	Anthony Watson	83-84-85-86	110	2,453
4.	◆Chase Tapley	10-11-12-13	134	2,238
5.	Steve Copp	73-74-75-76	93	2,215
6.	 Marcus Slaughter 	04-05-06	87	2,099
7.	◆Billy White	08-09-10-11	134	2,069
8.	Chad Nelson	94-95-96-97	112	2,007
9.	 Kyle Spain 	06-07-08-09	115	1,959
10.	Jamaal Franklin	11-12-13	87	1,952
11.	◆Lorrenzo Wade	07-08-09	92	1,918
12.	Will Connelly	75-76-77	82	1,901
13.	 Kawhi Leonard 	10-11	70	1.862
14.	Joel Kramer	74-76-77-78	99	1,822
15.	◆Richie Williams	06-07-08-09	127	1,807
16.	◆D.J. Gay	08-09-10-11	140	1,783
17.	Leonard Allen	82-83-84-85	116	1,765
18.	Tony Gwynn	78-79-80-81	107	1,730
19.	◆Myron Epps	99-00-01-02	113	1,679
20.	◆Randy Holcomb	01-02	61	1,580
21.	Tony Ross	87-88-89	85	1,578

Games Played

Rk	DI	Name	Years	GP
1.	1.	◆D.J. Gay	08-09-10-11	140
2.	2.	 Chase Tapley 	10-11-12-13	134
2.	2.	◆Billy White	08-09-10-11	134
4.	4.	◆Richie Williams	06-07-08-09	127
5.	5.	◆Brandon Heath	04-05-06-07	125
6.	6.	 ◆Matt Thomas 	05-06-07-08-09	124
7.	7.	 John Sharper 	03-04-05-06	119
8.	8.	Leonard Allen	82-83-84-85	116
9.	9.	◆Kyle Spain	06-07-08-09	115
10.	10.	◆Myron Epps	99-00-01-02	113
10.	10.	Berry Randle	93-94-95-96	113
12.	12.	◆Marcelo Correa	97-98-99-00-01	112
12.	12.	Chad Nelson	94-95-96-97	112

12. 12.	Michael Cage	81-82-83-84	112
15. 15.	◆Chris Walton	01-02-04-05	110
15. 15.	Anthony Watson	83-84-85-86	110
17. 17.	◆Tim Shelton	08-09-10-11-12	109
17. 17.	 Aerick Sanders 	01-02-03-04	109
17. 17.	Mark Delsman	74-75-76-77	109
20. 20.	Eddy Gordon	80-81-82-83	107
20. 20.	Tony Gwynn	78-79-80-81	107
20	Noel Mickelsen	53-54-55-56	107

Games Started

			since	1978-79
Rk	Name	Years	GP	GS
1.	◆Billy White	08-09-10-11	134	124
2.	◆D.J. Gay	08-09-10-11	140	120
2.	◆Brandon Heath	04-05-06-07	125	120
4.	◆Chase Tapley	10-11-12-13	134	114
5.	Michael Cage	81-82-83-84	112	112
6.	Leonard Allen	82-83-84-85	116	110
7.	 ◆Richie Williams 	06-07-08-09	127	109
8.	Chad Nelson	94-95-96-97	112	103
9.	◆Kyle Spain	06-07-08-09	115	95
10.	Anthony Watson	83-84-85-86	110	93
11.	 Marcelo Correa 	97-98-99-00-01	112	91
12.	◆Myron Epps	99-00-01-02	113	81
13.	 Marcus Slaughter 	04-05-06	87	74
14.	◆Lorrenzo Wade	07-08-09	92	73
14.	◆Deandre Moore	01-02-03	88	73
16.	 ◆Malcolm Thomas 	10-11	71	70
17.	 Kawhi Leonard 	10-11	70	69
18.	◆Tony Bland	02-03	63	62
18.	Joe McNaull	91-92-93	86	62
18.	Eddie Morris	80-81-82-83	105	62

Minutes Played

		since 1978-79 season		
Rk	Name	Years	GP	Min.
1.	◆Brandon Heath	04-05-06-07	125	4,275
2.	Michael Cage	81-82-83-84	112	4,262
3.	◆D.J. Gay	08-09-10-11	140	4,222
4.	◆Chase Tapley	10-11-12-13	134	3,813
5.	◆Richie Williams	06-07-08-09	127	3,780
6.	Chad Nelson	94-95-96-97	103	3,692
7.	◆Billy White	08-09-10-11	134	3,532
8.	Anthony Watson	83-84-85-86	110	3,330
9.	Leonard Allen	82-83-84-85	116	3,191
10.	◆Myron Epps	99-00-01-02	113	2,971
11.	◆Kyle Spain	06-07-08-09	115	2,948
12.	◆Lorrenzo Wade	07-08-09	92	2,911
13.	 ◆Marcus Slaughter 	04-05-06	87	2,659
14.	Eddie Morris	80-81-82-83	105	2,627
15.	 Marcelo Correa 	97-98-99-00-01	112	2,594
16.	◆Deandre Moore	01-02-03	88	2,462
17.	 ◆Aerick Sanders 	01-02-03-04	109	2,460
18.	Tony Gwynn	78-79-80-81	107	+2,422
19.	Tony Ross	87-88-89	85	2,402
20.	◆John Sharper	03-04-05-06	119	2,381

Victories

			since	1975-76
Rk	Name	Years	GP	Wins
1.	◆D.J. Gay	08-09-10-11	140	105
2.	◆Chase Tapley	10-11-12-13	134	103
3.	◆Billy White	08-09-10-11	134	101
4.	◆Tim Shelton	08-09-10-11-12	109	85
4.	◆Richie Williams	06-07-08-09	127	85
6.	◆Kyle Spain	06-07-08-09	115	80
7.	◆James Rahon	11-12-13	100	78
8.	Leonard Allen	82-83-84-85	116	76
9.	 Matt Thomas 	05-06-07-08-09	124	74
10.	◆Brandon Heath	04-05-06-07	125	71
11.	+.lamaal Franklin	11-12-13	87	68

11.	Michael Cage	81-82-83-84	112	68
13.	 ◆John Sharper 	03-04-05-06	119	63
13.	Anthony Watson	83-84-85-86	110	63
15.	 Aerick Sanders 	01-02-03-04	109	61
16.	◆Lorrenzo Wade	07-08-09	92	60
17.	◆Brian Carlwell	10-11	71	59
17.	 ◆Malcolm Thomas 	10-11	71	59
17.	Eddie Morris	80-81-82-83	105	59
20.	 Kawhi Leonard 	10-11	70	58
20.	Eddy Gordon	80-81-82-83	107	58

Conference Victories

UUII	IGIGIICG WICL	ULIUS	ainaa	1975-76
Rk	Name	Years	CGP	Wins
1.	◆D.J. Gay	08-09-10-11	64	45
2.	◆Billy White	08-09-10-11	56	43
3.	Chase Tapley	10-11-12-13	59	41
4.	◆Richie Williams	06-07-08-09	60	39
5.	◆Kyle Spain	06-07-08-09	51	36
5.	Leonard Allen	82-83-84-85	64	36
7.	Michael Cage	81-82-83-84	64	33
8.	 Matt Thomas 	05-06-07-08-09	59	32
8.	◆Brandon Heath	04-05-06-07	60	32
8.	Anthony Watson	83-84-85-86	64	32
11.	◆James Rahon	11-12-13	44	31
12.	Tim Shelton	08-09-10-11-12	43	30
13.	◆Lorrenzo Wade	07-08-09	46	29
14.	Eddie Morris	80-81-82-83	58	29
15.	◆Jamaal Franklin	11-12-13	38	28
16.	◆John Sharper	03-04-05-06	57	27
16.	Eddy Gordon	80-81-82-83	57	27
16.	Joel Kramer	74-76-77-78	42	27
19.	◆Brian Carlwell	10-11	32	25
19.	◆Kawhi Leonard	10-11	32	25
19.	 ◆Malcolm Thomas 	10-11	32	25
18.	Tony Gwynn	78-79-80-81	55	25
18.	Mike Dodd	76-77-78-79	38	25

SAN DIEGO STATE SINGLE-SEASON RECORDS

Po	jin	ts		
Rk	DI	Name	Pts.	Yr.
1.	1.	Michael Cage (Sr.)	686	84
2.	2.	◆Brandon Heath (Sr.)	637	07
3.	3.	Anthony Watson (Sr.)	630	86
4.	4.	◆Brandon Heath (Jr.)	607	06
5.	-	Bob Brady (Jr.)	585	53
6.	5.	◆Jamaal Franklin (Jr.)	560	13
7.	6.	◆Randy Holcomb (Sr.)	558	02
8.	7.	◆Jamaal Franklin (So.)	557	12
8.	7.	◆Kawhi Leonard (So.)	557	11
10.	9.	Michael Cage (Jr.)	547	83
11.	10.	Anthony Watson (Jr.)	544	85
12.	11.	◆Chase Tapley (Jr.)	537	12
13.	12.	◆Brandon Heath (So.)	532	05
13.	12.	Kim Goetz (Sr.)	532	79
15.	-	Tony Pinkins (Sr.)	529	57
16.	-	Bernie Finlay (Sr.)	522	60
17.	-	Tony Pinkins (Jr.)	522	56
18.	14.	Shawn Jamison (Jr.)	520	90
18.	14.	Steve Copp (Sr.)	520	76
	16.	◆Tony Bland (Jr.)	519	02
	17.	◆Mohamed Abukar (Sr.)	505	07
	18.	◆Kyle Spain (Sr.)	504	09
	19.	 ◆Marcus Slaughter (Jr.) 	494	06
	20.	◆Al Faux (Sr.)	494	02
	21.	Marty Dow (Sr.)	494	91
	22.	Tony Bland (Sr.)	493	03
	23.	◆Lorrenzo Wade (Jr.)	487	08
	24.	◆Aerick Sanders (Sr.)	482	04
_	25.	Will Connelly (Jr.)	481	76

Scoring Average

26. • Marcus Slaughter (So.)

480

9 f	Ur	IIIY AVETAYE		
Rk	DI	Name (Class)	PPG	Yr.
1.	1.	Michael Cage (Sr.)	24.5	84
2.	2.	Anthony Watson (Sr.)	22.5	86
3.	-	Bob Brady (Jr.)	20.9	53
4.	3.	Kim Goetz (Sr.)	20.5	79
5.	-	Bernie Finlay (Sr.)	20.1	60
6.	-	Tony Pinkins (Sr.)	19.6	57
7.	4.	Michael Cage (Jr.)	19.5	83
8.	5.	◆Brandon Heath (Sr.)	19.3	07
9.	-	Bob Brady (Sr.)	18.7	54
10.	6.	◆Brandon Heath (Jr.)	18.4	06
10.	-	Von Jacobsen (So.)	18.4	69
12.	7.	◆Brandon Heath (So.)	18.34	05
13.	8.	Carlus Groves (Sr.)	18.27	94
14.	-	Tony Pinkins (Jr.)	18.0	56
	9.	Steve Copp (Sr.)	17.9	76
	10.	◆Marcus Slaughter (So.)	17.8	05
	11.	Will Connelly (So.)	17.7	75
	12.	Jason Richey (Jr.)	17.6	97
	13.	Anthony Watson (Jr.)	17.5	85
	14.	Steve Malovic (Sr.)	17.44	79
	15.	◆Jamaal Franklin (So.)	17.41	12
	16.	Jason Richey (Sr.)	17.36	98
	17.	Zach Jones (Jr.)	17.1	81
	18.	+Al Faux (Sr.)	17.0	02
	19.	Marty Dow (Sr.)	17.0	91
	20.	Jamaal Franklin (Jr.)	16.97	13
	21.	◆Randy Holcomb (Sr.)	16.91	02
	22.	Kim Goetz (Jr.)	16.89	78
	23.	Shawn Jamison (Jr.)	16.8	90
	24.	Will Connelly (Jr.)	16.6	76
	25.	◆Marcus Slaughter (Jr.)	16.5	06
	26.	◆Tony Bland (Sr.)	16.4	03

Rehounds

Ш	IICHUUIIUƏ						
Rk	DI	Name (Class)	Rebs.	Yr.			
1.	-	Al Skalecky (Jr.)	394	67			
2.	1.	◆Kawhi Leonard (So.)	380	11			
3.	-	Al Skalecky (So.)	356	66			
4.	2.	Michael Cage (Fr.)	355	81			
5.	3.	Michael Cage (Jr.)	354	83			
6.	4.	Michael Cage (Sr.)	352	84			
_7.	5.	Chris McMurray (Jr.)	350	72			
8.	-	Tony Pinkins (Jr.)	346	56			
9.	-	Al Skalecky (Sr.)	340	68			
10.	6.	◆Kawhi Leonard (Fr.)	336	10			
11.	7.	◆Marcus Slaughter (Jr.)	329	06			
12.	8.	◆Jamaal Franklin (Jr.)	312	13			
13.	9.	 Malcolm Thomas (Sr.) 	301	11			
14.	10.	◆Randy Holcomb (Sr.)	296	02			
15.	11.	Aerick Sanders (Sr.)	295	04			
16.	-	Eric Martensen (Jr.)	278	69			
17.	-	Larry Meek (So.)	277	63			
	12.	Marty Dow (Sr.)	274	91			
	13.	Steve Malovic (Sr.)	265	79			
	13.	 Malcolm Thomas (Jr.) 	260	10			
	15.	Will Connelly (Jr.)	258	76			
	16.	Joel Kramer (Jr.)	257	77			
	17.	Michael Cage (So.)	256	82			
	18.	Joel Kramer (Sr.)	255	78			
	19.	◆Jamaal Franklin (So.)	252	12			
	20.	Leonard Allen (Sr.)	252	85			
	21.	Steve Copp (Sr.)	248	76			
	21.	Will Connelly (So.)	248	75			
	23.	Steve Copp (Jr.)	247	75			
	24.	 Marcus Slaughter (So.) 	242	05			
	25.	Eddy Gordon (Fr.)	239	80			
	26.	Joe McNaull (Jr.)	238	93			
	26.	Gerald Murray (Jr.)	238	87			

Rebound Average

Rk	DI	Name (Class)	RPG	Yr.
1.	-	Al Skalecky (So.)	13.7	66
2.	-	Al Skalecky (Jr.)	13.6	67
3.	1.	Michael Cage (Fr.)	13.1	81
4.	2.	Michael Cage (Jr.)	12.64	83
5.	-	Al Skalecky (Sr.)	12.59	68
6.	3.	Michael Cage (Sr.)	12.57	84
7.	4.	Chris McMurray (Jr.)	12.50	72
8.	-	Tony Pinkins (Jr.)	11.9	56
9.	5.	◆Marcus Slaugther (Jr.)	11.0	06
10.	-	Larry Meek (Sr.)	10.68	65
11.	-	Larry Meek (So.)	10.654	63
12.	6.	◆Kawhi Leonard (So.)	10.56	11
	7.	Chris McMurray (Sr.)	10.1	73
	8.	◆Kawhi Leonard (Fr.)	9.9	10
	9.	Aerick Sanders (Sr.)	9.83	04
	10.	Steve Malovic (Sr.)	9.81	79
	11.	◆Jamaal Franklin (Jr.)	9.45	13
	12.	Marty Dow (Sr.)	9.4	91
	13.	Will Connelly (So.)	9.19	75
	14.	Joel Kramer (Jr.)	9.18	77
	15.	Steve Copp (Jr.)	9.15	75
	16.	Joel Kramer (Sr.)	9.11	78
	17.	◆Randy Holcomb (Sr.)	8.97	02
	18.	 Marcus Slaughter (So.) 	8.96	05
	19.	Will Connelly (Jr.)	8.90	76
	20.	Eddy Gordon (Fr.)	8.85	80
	21.	Michael Cage (So.)	8.83	82
	22.	Gary Schneider (Sr.)	8.80	71
	23.	Larry Jones (Jr.)	8.7	72

24.	Steve Copp (Sr.)	8.6	76
25.	Steffond Johnson (Sr.)	8.41	86
26.	Roy Kruiswyk (Sr.)	8.39	98

Assists

Rk	Name (Class)	Asts.	Yr.
1.	Tony Gwynn (Jr.)	221	80
2.	Keith Smith (Jr.)	212	82
3.	Dean Decker (Sr.)	176	78
4.	◆Wesley Stokes (Jr.)	175	04
5.	Creon Dorsey (Jr.)	171	85
6.	Tony Gwynn (Sr.)	164	81
7.	Ray Leary (Sr.)	163	76
8.	Tony Gwynn (So)	153	79
9.	◆Richie Williams (So.)	151	07
10.	Raymond King (Fr.)	150	96
11.	Bryan Williams (Jr.)	148	88
12.	Arthur Massey (Sr.)	139	91
13.	Keith Smith (Sr.)	137	83
14.	Jeff Konek (Jr.)	132	84
15.	Dean Decker (Jr.)	131	77
16.	◆Xavier Thames (So.)	128	12
17.	◆Richie Williams (Fr.)	127	06
18.	◆Richie Williams (Sr.)	126	09
19.	Michael Best (Sr.)	125	90
20.	Deandre Moore (So.)	124	03
21.	◆Deandre Moore (Sr.)	122	01
21.	Chad Nelson (Jr.)	122	96
23.	Mike Dodd (Sr.)	121	79
24.	◆Brandon Heath (Sr.)	120	07
24.	Mark Delsman (Fr.)	120	74

Assist Average

	in existence since	1972-73 season		
Rk	Name (Class)	APG	Yr.	
1.	Tony Gwynn (Jr.)	8.2	80	
2.	Keith Smith (Jr.)	7.3	82	
3.	Tony Gwynn (Sr.)	6.31	81	
4.	Dean Decker (Sr.)	6.28	78	
5.	◆Wesley Stokes (Jr.)	5.8	04	
6.	Bryan Williams (Jr.)	5.8	88	
7.	Keith Smith (Sr.)	5.71	83	
8.	Tony Gwynn (So.)	5.67	79	
9.	Ray Leary (Sr.)	5.6	76	
10.	Creon Dorsey (Jr.)	5.5	85	

Field Goals

Rk	DI	Name (Class)	FG	Yr
1.	1.	Michael Cage (Sr.)	250	84
2.	2.	Anthony Watson (Sr.)	246	86
3.	3.	Kim Goetz (Sr.)	229	79
4.	4.	◆Brandon Heath (Sr.)	225	07
5.	5.	Anthony Watson (Jr.)	222	85
6.	6.	◆Randy Holcomb (Sr.)	220	02
7.	7.	◆Kawhi Leonard (So.)	211	11
8.	8.	Marty Dow (Sr.)	207	91
8.	8.	Steve Copp (Sr.)	207	76
10.	10.	Kim Goetz (Jr.)	206	78
11.	11.	◆Brandon Heath (Jr.)	204	06
12.	12.	Shawn Jamison (Jr.)	203	90
13.	13.	◆Chase Tapley (Jr.)	200	12
13.	13.	◆Aerick Sanders (Sr.)	200	04
15.	15.	Will Connelly (So.)	196	75
16.	16.	Steve Malovic (Sr.)	192	79
	17.	Michael Cage (Jr.)	191	83
	18.	Will Connelly (Jr.)	187	76

19.	 Mohamed Abukar (Sr.) 	185	07
19.	◆Tony Bland (Jr.)	185	02
21.	Zach Jones (Jr.)	183	81
22.	◆Tony Bland (Sr.)	180	03
23.	Jimmy Harris (Sr.)	179	72
24.	Chris McMurray (Jr.)	177	72
25.	Brandon Heath (So.)	176	05

Field Goal Attempts

DI	Name (Class)	FGA	Yr.
1.	◆Brandon Heath (Sr.)	534	07
2.	Anthony Watson (Sr.)	520	86
3.	◆Brandon Heath (Jr.)	481	06
4.	◆Kawhi Leonard (So.)	475	11
4.	Anthony Watson (Jr.)	475	85
6.	Kim Goetz (Sr.)	451	79
7.	Michael Cage (Sr.)	445	84
8.	◆Chase Tapley (Jr.)	440	12
9.	◆Brandon Heath (So.)	432	05
10.	Chris McMurray (Jr.)	428	72
11.	◆Randy Holcomb (Sr.)	426	02
12.	Steve Copp (Sr.)	417	76
13.	◆Tony Bland (Jr.)	416	02
14.	Jimmy Harris (Sr.)	413	72
15.	Will Connelly (So.)	410	75
16.	+Jamaal Franklin (Jr.)	409	13
17.	Kim Goetz (Jr.)	401	78
18.	◆Jamaal Franklin (So.)	400	12
19.	Will Connelly (Jr.)	397	76
20.	◆Mohamed Abukar (Sr.)	392	07
20.	◆Tony Bland (Sr.)	392	03
22.	Zach Jones (Jr.)	387	81
22.	◆Lorrenzo Wade (Jr.)	387	08
24.	◆Randy Holcomb (Jr.)	386	01
25.	Matt Watts (Jr.)	381	98
26.	Brian Fishman (Sr.)	379	77

Field Goal Percentage

		min. 5	FGA per g	ame
Rk	DI	Name (Class)	Pct.	Yr.
1.	-	Danny Newport (Fr.)	79.9	54
2.	1.	◆Billy White (So.)	66.3	09
3.	2.	◆Billy White (Fr.)	61.5	08
4.	3.	Leon Carter (Sr.)	60.5	96
5.	4.	Leonard Allen (Sr.)	60.1	85
6.	5.	Kevin Betts (Sr.)	59.8	98
7.	6.	◆Jerome Habel (Jr.)	59.6	07
8.	7.	◆Billy White (Jr.)	58.3	10
9.	8.	Mitch McMullen (Sr.)	58.0	89
10.	9.	Joe McNaull (So.)	57.9	92
11.	10.	Von Jacobsen (Sr.)	57.3	71
12.	11.	Marty Dow (Sr.)	57.2	91
13.	12.	Michael Cage (Jr.)	57.0	83
14.	13.	Kevin Betts (Jr.)	56.9	97
15.	14.	Shawn Jamison (Jr.)	56.23	90
	15.	Leonard Allen (So.)	56.20	83
	16.	◆Billy White (Sr.)	56.18	11
	16.	Michael Cage (Sr.)	56.18	84
	18.	Steve Malovic (Jr.)	56.0	78
	19.	Michael Kennedy (Sr.)	55.93	85
	20.	Leonard Allen (Jr.)	55.88	84
	21.	Roy Kruiswyk (Sr.)	55.84	98
	22.	Michael Cage (Fr.)	55.83	81
	23.	◆Aerick Sanders (Sr.)	55.4	04
	24.	◆Myron Epps (Jr.)	54.88	01
	25.	Steve Malovic (Sr.)	54.86	79

SAN DIEGO STATE SINGLE-SEASON RECORDS (CONT.)

Three-Point Field Goals

◆JJ O'Brien (So.) 52.6 13

i iiree-puiiil fielu uuais				
	in existence since 1	986-87 se	ason	
Rk	Name (Class)	3FGs	Yr.	
_1	Tony Ross (Fr.)	104	87	
2.	Tony Ross (So.)	100	88	
3.	◆Brandon Heath (Jr.)	98	06	
4.	◆Brandon Heath (Sr.)	87	07	
5.	◆John Sharper (Sr.)	79	06	
6.	◆Chase Tapley (Jr.)	77	12	
7.	◆D.J. Gay (Sr.)	73	11	
8.	Jason Richey (Sr.)	72	98	
9.	◆Chase Tapley (Sr.)	70	13	
10.	◆Kyle Spain (Sr.)	67	09	
11.	◆Al Faux (Sr.)	66	02	
11.	Tony Ross (Jr.)	66	89	
13.	Jason Richey (Jr.)	64	97	
14.	◆D.J. Gay (Jr.)	61	10	
15.	Michael Best (Sr.)	56	90	
16.	Josko Visnjic (Jr.)	55	98	
17.	◆James Rahon (So.)	53	11	
18.	◆Jamaal Franklin (So.)	51	12	
19.	Michael Best (Jr.)	51	89	
20.	Derric Croft (Jr.)	49	94	
21.	◆Brandon Heath (So.)	48	05	
21.	◆Brandon Heath (Fr.)	48	04	
23.	◆Steve Sir (Fr.)	46	03	
24.	◆D.J. Gay (Fr.)	45	08	
25.	◆John Sharper (Jr.)	43	05	
26.	+Jamaal Franklin (Jr.)	42	13	
26.	Tony Clark (So.)	42	92	

Three-Pt. Field Goal Att.

	in existence since 1986-87 season				
Rk	Name (Class)	3FGA	Yr.		
1.	◆Brandon Heath (Sr.)	247	07		
2.	◆Brandon Heath (Jr.)	240	06		
3.	Tony Ross (Fr.)	223	87		
4.	Tony Ross (So.)	213	88		
5.	◆D.J. Gay (Sr.)	204	11		
6.	Jason Richey (Sr.)	202	98		
7.	◆John Sharper (Sr.)	188	06		
8.	◆Chase Tapley (Sr.)	186	13		
9.	Josko Visnjic (Jr.)	179	98		
9.	Jason Richey (Jr.)	179	97		
11.	◆Chase Tapley (Jr.)	178	12		
12.	Michael Best (Sr.)	173	90		
13.	◆Kyle Spain (Sr.)	171	09		
14.	◆Al Faux (Sr.)	161	02		
15.	◆D.J. Gay (Jr.)	160	10		
15.	◆Brandon Heath (Fr.)	160	04		
17.	◆Jamaal Franklin (So.)	157	12		
18.	Tony Ross (Jr.)	153	89		
19.	Derric Croft (Jr.)	152	94		
20.	◆Brandon Heath (So.)	151	05		
21.	◆Jamaal Franklin (Jr.)	150	13		
22.	◆Wesley Stokes (Jr.)	138	04		
22.	Arthur Massey (Sr.)	135	91		
24.	Matt Watts (Jr.)	134	98		
25.	Josh Lowery (So.)	133	87		
26.	◆Kelvin Davis (Sr.)	128	10		
27.	◆James Rahon (Jr.)	125	12		

Three-Pt. Field Goal Pct.

	min 20 3FGs; in e	xistence since 1986-87	season
Rk	Name (Clas	s) Pct	. Yr.

1.	Jason Hamilton (Fr.)	50.0	93
2.	Tony Ross (So.)	46.9	88
3.	Chad Nelson (Fr.)	46.7	94
4.	Tony Ross (Fr.)	46.6	87
5.	◆Richie Williams (So.)	45.8	07
6.	◆James Rahon (So.)	43.4	11
7.	◆Chase Tapley (Jr.)	43.3	12
8.	Tony Ross (Jr.)	43.1	89
9.	Michael Best (Jr.)	42.9	89
10.	◆Al Faux (Jr.)	42.1	01
11.	◆John Sharper (Sr.)	42.0	06
12.	◆Al Faux (Sr.)	41.0	02
13.	Brady Trenkle (So.)	40.84	97
14.	Brandon Heath (Jr.)	40.83	06
15.	◆Steve Sir (Fr.)	40.4	03
16.	John Sharper (So.)	40.0	04
17.	◆Kyle Spain (Sr.)	39.2	09
18.	Deandre Moore (Jr.)	39.0	02
19.	◆Kyle Spain (Jr.)	38.6	08
20.	D.J. Gay (Jr.)	38.1	10
21.	◆Chase Tapley (So.)	38.0	11
22.	◆Chase Tapley (Sr.)	37.6	13
22.	◆Chase Tapley (Fr.)	37.6	10
24.	◆Richie Williams (Sr.)	37.5	09
26.	◆D.J. Gay (Fr.)	37.2	08
27.	◆John Sharper (Jr.)	36.8	05

◆Xavier Thames (Jr.) 34.0 13

Free Throws

	v			
Rk	DI	Name (Class)	FT	Yr.
_1.	-	Bob Brady (Jr.)	213	53
2.	1.	◆Marcus Slaughter (Jr.)	192	06
3.	2.	Michael Cage (Sr.)	186	84
3.	-	Bernie Finlay (Sr.)	186	60
5.	3.	◆Jamaal Franklin (Jr.)	180	13
6.	-	Tony Pinkins (So.)	170	55
7.	4.	Michael Cage (Jr.)	165	83
8.	-	Tony Pinkins (Sr.)	165	57
9.	5.	◆Jamaal Franklin (So.)	160	12
10.	-	Tony Pinkins (Jr.)	150	56
11.	-	Bob Brady (Sr.)	145	54
12.	6.	Chad Nelson (Sr.)	142	97
13.	7.	 Marcus Slaughter (So.) 	141	05
14.	8.	Anthony Watson (Sr.)	138	86
	9.	◆Kyle Spain (Sr.)	137	09
	9.	Leonard Allen (Sr.)	137	85
	11.	◆Brandon Heath (So.)	132	05
	12.	John Martens (Sr.)	130	86
	13.	Jason Richey (Jr.)	122	97
	14.	Chad Nelson (So.)	122	95
	15.	◆Tony Bland (Jr.)	120	02
	16.	◆Lorrenzo Wade (Jr.)	116	80
	17.	 Mohamed Abukar (Sr.) 	116	07
	18.	Shawn Jamison (Jr.)	114	90
	19.	◆Tony Bland (Sr.)	113	03
	20.	◆Kawhi Leonard (So.)	110	11
	21.	 Mike Mackell (Sr.) 	108	03
_	22.	Courtie Miller (Jr.)	107	93
	23.	Will Connelly (Jr.)	107	76
	24.	◆Randy Holcomb (Sr.)	106	02
	25.	Steve Copp (Sr.)	106	76
	26.	 ◆Malcolm Thomas (Sr.) 	104	11
	26.	◆Myron Epps (So.)	104	00
	26.	Mitch McMullen (Sr.)	104	89

Free Throw Attempts

DI	Name (Class)	FTA	Yr.
1.	◆Marcus Slaughter (Jr.)	252	06
2.	Michael Cage (Sr.)	251	84
3.	Shawn Jamison (Jr.)	232	90
4.	◆Jamaal Franklin (Jr.)	229	13
5.	Michael Cage (Jr.)	221	83
6.	Leonard Allen (Sr.)	204	85
7.	 ◆Marcus Slaughter (So.) 	202	05
8.	◆Jamaal Franklin (So.)	200	12
9.	John Martens (Sr.)	183	86
10.	Anthony Watson (Sr.)	182	86
11.	Mitch McMullen (Jr.)	181	88
12.	Mitch McMullen (Sr.)	175	89
13.	◆Lorrenzo Wade (Jr.)	173	08
14.	◆Myron Epps (So.)	172	00
15.	◆Tony Bland (Sr.)	171	03
16.	◆Tony Bland (Jr.)	169	04
17.	◆Malcolm Thomas (Jr.)	167	10
17.	◆Randy Holcomb (Sr.)	167	02
19.	Chad Nelson (Sr.)	166	97
20.	◆Kyle Spain (Sr.)	164	09
21.	◆Mike Mackell (Sr.)	164	03
22.	◆Malcolm Thomas (Sr.)	162	11_
23.	◆Brandon Heath (So.)	161	05
24.	Steve Copp (Sr.)	160	76
25.	Jason Richey (Jr.)	159	97
25.	Will Connelly (So.)	159	75

Free Throw Percentage

ne (Class) Goetz (Sr.)	3 FTA per g Pct.	game
Goetz (Sr.)	Pct.	
	. •••	Yr.
Disham (Ca)	90.2	79
on Richey (Sr.)	85.7	98
d Nelson (Sr.)	85.5	97
y Schneider (Sr.)	85.2	71
andon Heath (Jr.)	84.9	06
re Malovic (Sr.)	83.7	79
le Spain (Sr.)	83.5	09
e Spilger (Sr.)	83.3	70
Brady (Sr.)	83.3	54
hamed Abukar (Sr.)	82.9	07
vier Thames (So.)	82.8	12
nie Finlay (So.)	82.6	59
andon Heath (So.)	82.0	05
rtie Miller (Jr.)	81.7	93
k Delsman (Sr.)	81.3	77
rtie Miller (Sr.)	81.1	94
re Malovic (Jr.)	81.1	78
maal Franklin (So.)	80.0	12
le Spain (Jr.)	80.0	08
d Nelson (Jr.)	79.8	96
/ Gwynn (Jr.)	79.0	80
maal Franklin (Jr.)	78.6	13
ny Wilkins (Jr.)	78.5	71
s McMurray (Jr.)	78.4	72
nony Watson (Jr.)	78.1	85
e Geoff (Sr.)	78.1	73
Kramer (Sr.)	77.9	78
n Carter (Sr.)	77.8	96
d Nelson (So.)	77.7	95
	77.7	71
	n Carter (Sr.) d Nelson (So.) Pete (So.)	n Carter (Sr.) 77.8 d Nelson (So.) 77.7

Blocks

	III existence since 1970-79 season		
Rk	Name (Class)	Blks.	Yr.
1.	Leonard Allen (Sr.)	82	85
2.	◆Malcolm Thomas (Sr.)	75	11

3.	◆Malcolm Thomas (Jr.)	52	10
4.	+Skylar Spencer (Fr.)	51	13
5.	Michael Cage (Sr.)	47	84
5.	Marty Dow (Sr.)	46	91
5.	Leonard Allen (Jr.)	46	84
7.	Leonard Allen (Fr.)	45	82
8.	Eddy Gordon (Fr.)	43	80
10.	◆Jerome Habel (Jr.)	41	07
10.	Joe McNaull (Jr.)	41	93
10.	Joe McNaull (So.)	41	92
10.	Leonard Allen (So.)	41	83

Steals

in existence since 1978-79 season			
Rk	Name (Class)	Stls.	Yr.
_1	◆Richie Williams (Sr.)	77	09
2.	Anthony Watson (Jr.)	74	85
_3	◆Richie Williams (So.)	69	07
4.	Matt Watts (Sr.)	65	99
4.	Michael Best (Sr.)	65	90
6.	◆Brandon Heath (Sr.)	64	07
7.	◆Brandon Heath (So.)	63	05
7.	Raymond King (Fr.)	63	96
7.	Creon Dorsey (Jr.)	63	85
10.	◆Lorrenzo Wade (So.)	62	07

Minutes Played

Rk	Name (Class)	Min.	Yr.
1.	◆D.J. Gay (Sr.)	1,302	11
2.	◆Brandon Heath (Sr.)	1,217	07
3.	◆D.J. Gay (Jr.)	1,175	10
4.	◆Kawhi Leonard (So.)	1,172	11
5.	◆Brandon Heath (Jr.)	1,164	06
6.	◆Chase Tapley (Jr.)	1,157	12
7.	◆Tony Bland (Jr.)	1,140	02
8.	 ◆Malcolm Thomas (Sr.) 	1,126	11
9.	◆Richie Williams (So.)	1,123	07
10.	◆Jamaal Franklin (Jr.)	1,091	13
11.	◆Richie Williams (Sr.)	1,090	06
12.	Michael Cage (Sr.)	1,085	84
13.	Shawn Jamison (Jr.)	1,082	90
14.	Michael Cage (So.)	1,076	82
15.	Michael Cage (Jr.)	1,070	83
16.	◆Randy Holcomb (Sr.)	1,067	02
17.	◆Kawhi Leonard (Fr.)	1,064	10
18.	◆Malcolm Thomas (Jr.)	1,063	10
19.	◆Mohamed Abukar (Sr.)	1,061	07
20.	◆Lorrenzo Wade (Jr.)	1,059	80
21.	Xavier Thames (So.)	1,048	12
22.	Chad Nelson (So.)	1,044	95
23.	◆Tony Bland (Sr.)	1,042	03
24.	◆Lorrenzo Wade (So.)	1,037	07
25.	Michael Cage (Fr.)	1,031	81
26.	Marty Dow (Sr.)	1,030	91

Efficiency Points

	since 1	978-79 se	eason
Rk	Name (Class)	Pts.	Yr.
_1	Michael Cage (Sr.)	820	84
2.	◆Kawhi Leonard (So.)	725	11
3.	Michael Cage (Jr.)	717	83
4.	+Jamaal Franklin (Jr.)	659	13
5.	◆Marcus Slaughter (Jr.)	643	06
6.	◆Aerick Sanders (Sr.)	634	04
7.	◆Malcolm Thomas (Sr.)	628	11
8.	Steve Malovic (Sr.)	620	79

SAN DIEGO STATE SINGLE-SEASON RECORDS (CONT.)

	◆Chase Tapley (Sr.)	434	13
26.	Anthony Watson (Jr.)	465	85
25.	◆Brandon Heath (Jr.)	468	06
24.	Kim Goetz (Sr.)	474	79
23.	◆Mohamed Abukar (Sr.)	475	07
22.	◆Kyle Spain (Sr.)	477	09
21.	 ◆Marcus Slaughter (So.) 	492	05
19.	Rodney Hawkins (Sr.)	503	98
19.	◆Brandon Heath (Sr.)	503	07
18.	Leon Carter (Sr.)	504	96
17.	◆Chase Tapley (Jr.)	517	12
16.	◆Malcolm Thomas (Jr.)	525	10
15.	Anthony Watson (Sr.)	527	86
14.	Michael Cage (Fr.)	537	81
13.	◆Jamaal Franklin (So.)	545	12
11.	Leonard Allen (Sr.)	584	85
11.	◆Randy Holcomb (Sr.)	584	02
10.	Marty Dow (Sr.)	589	91
9.	◆Kawhi Leonard (Fr.)	597	10

Efficiency Average

Since 1	978-79 se	
Nama (Olasa)		
Name (Class)	EPG	Yr.
		84
Michael Cage (Jr.)		83
Steve Malovic (Sr.)	22.96	79
 Marcus Slaughter (Jr.) 	21.43	06
 Aerick Sanders (Sr.) 	21.13	04
Marty Dow (Sr.)	20.31	91
◆Kawhi Leonard (So.)	20.14	11
+Jamaal Franklin (Jr.)	19.97	13
Michael Cage (Fr.)	19.89	81
Leonard Allen (Sr.)	18.84	85
Anthony Watson (Sr.)	18.82	86
Kim Goetz (Sr.)	18.23	79
 Marcus Slaughter (So.) 	18.22	05
◆Randy Holcomb (Sr.)	17.70	02
◆Kawhi Leonard (Fr.)	17.55	10
Leon Carter (Sr.)	17.38	96
Rodney Hawkins (Sr.)	17.34	88
◆Jamaal Franklin (So.)	17.03	12
◆Malcolm Thomas (Sr.)	16.97	11
Eddy Gordon (Fr.)	16.78	80
Joe McNaull (So.)	15.93	92
Michael Cage (So.)	15.86	82
Carlus Groves (Sr.)	15.68	94
Mitch McMullen (Sr.)	15.52	89
Arthur Massey (Sr.)	15.46	91
◆Malcolm Thomas (Jr.)	15.44	10
	Michael Cage (Sr.) Michael Cage (Jr.) Steve Malovic (Sr.) • Marcus Slaughter (Jr.) • Aerick Sanders (Sr.) Marty Dow (Sr.) • Kawhi Leonard (So.) • Jamaal Franklin (Jr.) Michael Cage (Fr.) Leonard Allen (Sr.) Anthony Watson (Sr.) • Marcus Slaughter (So.) • Randy Holcomb (Sr.) • Kawhi Leonard (Fr.) Leon Carter (Sr.) Rodney Hawkins (Sr.) • Jamaal Franklin (So.) • Malcolm Thomas (Sr.) Eddy Gordon (Fr.) Joe McNaull (So.) Michael Cage (So.) Carlus Groves (Sr.) Mitch McMullen (Sr.) Arthur Massey (Sr.)	Michael Cage (Sr.) 29.29 Michael Cage (Jr.) 25.61 Steve Malovic (Sr.) 22.96 • Marcus Slaughter (Jr.) 21.43 • Aerick Sanders (Sr.) 21.13 Marty Dow (Sr.) 20.31 • Kawhi Leonard (So.) 20.14 • Jamaal Franklin (Jr.) 19.97 Michael Cage (Fr.) 19.89 Leonard Allen (Sr.) 18.84 Anthony Watson (Sr.) 18.23 • Marcus Slaughter (So.) 18.22 • Randy Holcomb (Sr.) 17.70 • Kawhi Leonard (Fr.) 17.55 Leon Carter (Sr.) 17.38 Rodney Hawkins (Sr.) 17.34 • Jamaal Franklin (So.) 17.03 • Malcolm Thomas (Sr.) 16.97 Eddy Gordon (Fr.) 16.78 Joe McNaull (So.) 15.93 Michael Cage (So.) 15.86 Carlus Groves (Sr.) 15.68 Mitch McMullen (Sr.) 15.52 Arthur Massey (Sr.) 15.46

Points-Rebounds-Assists

	since 1	972-73 se	ason
Rk	Name (Class)	PRA	Yr.
1.	Michael Cage (Sr.)	1,050	84
2.	◆Kawhi Leonard (So.)	1,028	11
3.	◆Jamaal Franklin (Jr.)	981	13
4.	Michael Cage (Jr.)	932	83
5.	◆Randy Holcomb (Sr.)	911	02
6.	◆Brandon Heath (Sr.)	884	07
7.	◆Marcus Slaughter (Jr.)	879	06
8.	Anthony Watson (Sr.)	868	86
9.	◆Jamaal Franklin (So.)	856	12
10.	◆Kawhi Leonard (Fr.)	834	10
11.	◆Brandon Heath (Jr.)	832	06
11.	Steve Copp (Sr.)	832	76
13.	Aerick Sanders (Sr.)	808	04

14.	 Malcolm Thomas (Sr.) 	807	11
15.	Steve Malovic (Sr.)	793	79
16.	Marty Dow (Sr.)	786	91
17.	Will Connelly (Jr.)	771	76
18.	◆Tony Bland (Jr.)	762	02
19.	◆Chase Tapley (Jr.)	760	12
20.	Shawn Jamison (Jr.)	759	90
21.	 ◆Marcus Slaughter (So.) 	757	05
22.	◆Lorrenzo Wade (Jr.)	756	08
23.	Anthony Watson (Jr.)	751	85
24.	◆Kyle Spain (Sr.)	745	09
25.	Will Connelly (So.)	743	75
26.	◆Mohamed Abukar (Sr.)	741	07

PRA Average

	972-73 sea	2-73 season		
Rk	Name (Class)	PRA/G	Yr.	
1.	Michael Cage (Sr.)	37.50	84	
2.	Michael Cage (Jr.)	33.29	83	
3.	Anthony Watson (Sr.)	31.00	86	
4.	+Jamaal Franklin (Jr.)	29.73	13	
5.	Steve Malovic (Sr.)	29.37	79	
6.	◆Marcus Slaughter (Jr.)	29.30	06	
7.	Steve Copp (Sr.)	28.69	76	
8.	Chris McMurray (Jr.)	28.64	72	
9.	◆Kawhi Leonard (So.)	28.56	11	
10.	Marcus Slaughter (So.)	28.04	05	
11.	◆Randy Holcomb (Sr.)	27.61	02	
12.	Will Connelly (So.)	27.52	75	
13.	Marty Dow (Sr.)	27.10	91	
14.	Aerick Sanders (Sr.)	26.93	04	
15.	Brandon Heath (Sr.)	26.78	07	
16.	Kim Goetz (Sr.)	26.77	79	
17.	◆Jamaal Franklin (So.)	26.75	12	
18.	Will Connelly (Jr.)	26.59	76	
19.	Carlus Groves (Sr.)	25.95	94	
20.	Brandon Heath (So.)	25.52	05	
21.	Jason Richey (Jr.)	25.48	97	
22.	Brandon Heath (Jr.)	25.21	06	
23.	Steve Copp (Jr.)	25.11	75	
24.	Steffond Johnson (Sr.)	24.76	86	
25.	Joel Kramer (Sr.)	24.68	78	
26.	◆Kawhi Leonard (Fr.)	24.53	10	

Victories DI Name (Class)

DI	Name (Class)	Wins	Yr.
1.	◆Brian Carlwell (Sr.)	34	11
	◆D.J. Gay (Sr.)	34	11
	◆James Rahon (So.)	34	11
	◆Malcolm Thomas (Sr.)	34	11_
5.	◆Kawhi Leonard (So.)	33	11_
	◆Billy White (Sr.)	33	11_
7.	◆Chase Tapley (So.)	31	11
8.	◆Tim Shelton (Jr.)	28	11
9.	◆Garrett Green (Sr.)	26	12
	◆DeShawn Stephens (Jr.)	26	12
	◆Chase Tapley (Jr.)	26	12
	◆D.J. Gay (So.)	26	09
	◆Kyle Spain (Sr.)	26	09
	◆Matt Thomas (Sr.)	26	09
	◆Richie Williams (Sr.)	26	09

SAN DIEGO STATE FRESHMAN RECORDS

Points

Rk	Name	Points	Year
1.	Tony Ross	455	1987
2.	◆Kawhi Leonard	433	2010
3.	◆Brandon Heath	413	2004
4.	Eddy Gordon	345	1980
5.	Presnell Gilbert	338	1977
6.	Anthony Watson	319	1983
7.	Eddie Morris	319	1980
8.	Myron Epps	308	1999
9.	Michael Cage	295	1981
10	◆Billy White	279	2008

Scoring Average

Rk	Name	PPG	Year
1.	Tony Ross	16.3	1987
2.	Presnell Gilbert	15.4	1977
3.	 ◆Brandon Heath 	13.8	2004
4.	Eddie Morris	13.3	1980
5.	Eddy Gordon	12.8	1980
6.	 Kawhi Leonard 	12.7	2010
7.	Myron Epps	11.8	1999
8.	Anthony Watson	11.4	1983
9.	Michael Cage	10.9	1981
10.	Steve Copp	10.4	1973
11.	◆Kyle Spain	9.2	2006

Rebounds

Rk	Name	Rebounds	Year
1.	Michael Cage	355	1981
2.	 Kawhi Leonard 	336	2010
3.	Eddy Gordon	239	1980
4.	 ◆Marcus Slaughter 	204	2004
5.	◆Billy White	195	2008
6.	Steve Copp	173	1973
7.	◆Tim Shelton	161	2009
8.	◆Kyle Spain	158	2006
9.	Myron Epps	149	1999
10	Presnell Gilbert	143	1977

Rebound Average

Rk	Name	RPG	Year
1.	Michael Cage	13.1	1981
2.	◆Kawhi Leonard	9.9	2010
3.	Eddy Gordon	8.9	1980
4.	 ◆Marcus Slaughter 	6.8	2004
5.	Steve Copp	6.7	1973
6.	Presnell Gilbert	6.5	1977
7.	◆Billy White	5.9	2008
8.	◆Kyle Spain	5.6	2006
8.	Myron Epps	5.6	1999
10.	◆Evan Burns	5.1	2003

Assists

Rk	Name	Assists	Year
1.	Raymond King	150	1996
2.	◆Richie Williams	127	2006
3.	Mark Delsman	120	1974
4.	◆Bradley Jackson	101	2000
5.	Jason Hamilton	97	1993
6.	Chad Nelson	90	1994
7.	Anthony Watson	85	1983
8.	Tracy Dildy	73	1986
9.	◆Chase Tapley	72	2010
10.	◆Kawhi Leonard	65	2010
	◆Winston Shepard	61	2013

Assist Average

	Rk	Name	APG	Year
	1.	Raymond King	5.2	1996
	2.	Mark Delsman	4.6	1974
	3.	◆Richie Williams	3.8	2006

4.	Jason Hamilton	3.7	1993		
5.	◆Bradley Jackson	3.6	2000		
6.	Chad Nelson	3.2	1994		
7.	Anthony Watson	3.0	1983		
8.	Tracy Dildy	2.5	1986		
9.	David Abramowitz	2.3	1999		
10.	◆Chase Tapley	2.2	2010		
	◆Winston Shepard	1.9	2013		

Blocks

Rk	Name	Blocks	Year
1.	Skylar Spencer	51	2013
2.	Leonard Allen	45	1982
3.	Eddy Gordon	43	1980
4.	Joe McNaull	32	1991
5.	◆Billy White	25	2008
6.	◆Evan Burns	25	2003
7.	 Kawhi Leonard 	24	2010
8.	Michael Cage	20	1981
9.	 Marcus Slaughter 	17	2004
10.	Chris Davis	16	1992
11.	Courtie Miller	16	1991

Steals

Rk	Name	Steals	Year
1.	Raymond King	63	1996
2.	 ◆Richie Williams 	58	2006
3.	Jason Hamilton	55	1993
4.	◆Kawhi Leonard	47	2010
4.	◆Billy White	47	2008
6.	 ◆Brandon Heath 	41	2004
7.	Tracy Dildy	40	1986
8.	 ◆Bradley Jackson 	38	2000
9.	 Chase Tapley 	37	2010
10.	Chad Nelson	36	1994

Field Goals

Rk	Name	FG	Year
1.	 Kawhi Leonard 	166	2010
2.	Tony Ross	152	1987
3.	Eddy Gordon	149	1980
4.	Presnell Gilbert	148	1977
5.	◆Brandon Heath	144	2004
5.	Eddie Morris	144	1980
7.	Anthony Watson	132	1983
8.	◆Billy White	118	2008
9.	Myron Epps	116	1999
10.	Michael Cage	115	1981

Field Goals Attempted

Rk	Name	FGA	Year
1.	 ◆Brandon Heath 	368	2004
2.	◆Kawhi Leonard	365	2010
3.	Tony Ross	364	1987
4.	Eddie Morris	326	1980
5.	Presnell Gilbert	321	1977
6.	Anthony Watson	320	1983
7.	Eddy Gordon	312	1980
8.	Myron Epps	241	1999
9.	Steve Copp	234	1973
10.	◆Tim Shelton	209	2009

Field Goal Percentage

	min. 5 FGA per ga		oer game
Rk	Name	Pct.	Year
1.	◆Billy White	61.5	2008
2.	Michael Cage	55.8	1981
3.	◆Tim Shelton	50.2	2009
4.	◆Chase Tapley	50.0	2010
5.	◆Kyle Spain	49.5	2006
6.	◆Evan Burns	49.2	2003
7.	Myron Epps	48.1	1999

8.	Eddy Gordon	47.8	1980
9.	 Marcus Slaughter 	47.3	2004
10.	Presnell Gilbert	46.1	1977

Three-Point Field Goals

i iii oo i oiiit i iola adalo					
in existence since 1986-87 season					
Rk	Name	3FGs	Year		
1.	Tony Ross	104	1987		
2.	◆Brandon Heath	48	2004		
3.	◆Steve Sir	46	2003		
4.	◆D.J. Gay	45	2008		
5.	◆Chase Tapley	35	2010		
6.	David Abramowitz	29	1999		
7.	Jason Hamilton	28	1993		
8.	Robert Ringo	27	1992		
9.	Will Porter	24	1997		
10.	 ◆Bradley Jackson 	21	2000		
10.	Chad Nelson	21	1994		
10.	John Molle	21	1992		

Three-Point Field Goals Att.

	in existence s	ince 1986-8	7 seasor
Rk	Name	3FGA	Year
1.	Tony Ross	223	1987
2.	◆Brandon Heath	160	2004
3.	◆D.J. Gay	121	2008
4.	◆Steve Sir	114	2003
5.	◆Chase Tapley	93	2010
6.	David Abramowitz	87	1999
7.	Robert Ringo	84	1992
8.	Will Porter	83	1997
9.	◆Kawhi Leonard	78	2010
10.	John Molle	73	1992

Three-Point Field Goal Pct.

min 20 3FGs; in existence since 1986-87 season				
Rk	Name	Pct.	Year	
1.	Jason Hamilton	50.0	1993	
2.	Chad Nelson	46.7	1994	
3.	Tony Ross	46.6	1987	
4.	◆Steve Sir	40.4	2003	
5.	◆Chase Tapley	37.6	2010	
6.	◆D.J. Gay	37.2	2008	
7.	◆Bradley Jackson	33.9	2000	

Free Throws

Rk	Name	FT	Year
1.	◆Kawhi Leonard	85	2010
2.	 ◆Brandon Heath 	77	2004
3.	Myron Epps	76	1999
3.	Steve Copp	76	1973
5.	 Matt Thomas 	65	2005
5.	Michael Cage	65	1981
7.	◆Kyle Spain	63	2006
8.	Chad Nelson	60	1996
8.	Courtie Miller	60	1991
10.	Vincent Okotie	59	1999

Free Throws Attempted

Rk	Name	FTA	Year
1.	Myron Epps	147	1999
2.	◆Kawhi Leonard	117	2010
3.	Steve Copp	113	1973
4.	◆Brandon Heath	110	2004
5.	Vincent Okotie	96	1999
6.	 ◆Matt Thomas 	95	2005
7.	◆Kyle Spain	92	2006
8.	◆Tim Shelton	87	2009
9.	Michael Cage	86	1981
10.	Courtie Miller	84	1991

Free Throw Percentage

		min. 2.5 FTA per game	
Rk	Name	Pct.	Year
1.	Michael Cage	75.6	1981
2.	 Bradley Jackson 	74.0	2000
3.	Chad Nelson	73.2	1994
4.	◆Kawhi Leonard	72.6	2010
5.	 ◆Marcus Slaughter 	72.4	2004
6.	◆Richie Williams	71.6	2006

Minutes Played

		since 1978-7	9 season
Rk	Name	Min.	Year
1.	◆Kawhi Leonard	1,064	2010
2.	Michael Cage	1,031	1981
3.	Raymond King	1,016	1996
4.	◆Billy White	946	2008
5.	◆Richie Williams	935	2006
6.	 ◆Brandon Heath 	897	2004
7.	Jason Hamilton	874	1993
8.	 Bradley Jackson 	830	2000
9.	Eddy Gordon	805	1980
10.	◆D.J. Gay	784	2008

Efficiency Points

	since 1978-79 season	
Name	Points	Year
 Kawhi Leonard 	597	2010
Michael Cage	537	1981
Eddy Gordon	453	1980
◆Billy White	429	2008
 ◆Marcus Slaughter 	360	2004
◆Tim Shelton	329	2009
◆Kyle Spain	320	2006
 ◆Chase Tapley 	304	2010
◆Evan Burns	304	2003
Raymond King	292	1996
	Kawhi Leonard Michael Cage Eddy Gordon Billy White Marcus Slaughter Tim Shelton Kyle Spain Chase Tapley Evan Burns	Name Points •Kawhi Leonard 597 Michael Cage 537 Eddy Gordon 453 •Billy White 429 •Marcus Slaughter 360 •Tim Shelton 329 •Kyle Spain 320 •Chase Tapley 304 •Evan Burns 304

Efficiency Average

		since 1978-79 season	
Rk	Name	EPG	Year
1.	Michael Cage	19.89	1981
2.	 Kawhi Leonard 	17.55	2010
3.	Eddy Gordon	16.78	1980
4.	◆Billy White	13.00	2008
5.	 ◆Marcus Slaughter 	12.00	2004
6.	◆Evan Burns	11.69	2003
7.	 Kyle Spain 	11.43	2006
8.	Jason Hamilton	10.42	1993
9.	Raymond King	10.07	1996
10.	Tony Ross	10.00	1987

Points-Rebounds-Assists

		since 1972-73 season	
Rk	Name	PRA	Year
1.	 Kawhi Leonard 	834	2010
2.	Michael Cage	661	1981
3.	Eddy Gordon	630	1980
4.	Tony Ross	551	1987
5.	 ◆Brandon Heath 	546	2004
6.	Presnell Gilbert	516	1977
7.	◆Billy White	508	2008
8.	Steve Copp	476	1973
9.	◆Tim Shelton	471	2009
10.	Myron Epps	467	1999
11.	 ◆Marcus Slaughter 	463	2004