OHIO STATE MEN'S BASKETBAL

1898 FIRST SEASON • 1 NATIONAL CHAMPIONSHIP • 10 NCAA FINAL FOURS • 14 SWEET 16 APPEARANCES 31 NCAA APPEARANCES · 20 BIG TEN CONFERENCE CHAMPIONSHIPS · 28 CONSENSUS ALL-AMERICANS

WAYS TO WATCH/LISTEN

Watch: ESPN/ESPN2 (Dan Shulman, Jay Bilas, John Schriffen and Daymeon Fishback)

Listen: 97.1 The Fan / OhioStateBuckeyes.com (Matt Andrews and Ron Stokes)

	20	22-23 SCHEDULE/RES	SULTS
NOVE	EMBE	R	
Tue	1	CHAMINADE (Exh.)	W, 101-57
Mon	7	ROBERT MORRIS	W, 91-53
Thur	10	CHARLESTON SOUTHER	
Wed	16	EASTERN ILLINOIS	W, 65-43
Mon	21	vs. San Diego State ¹ (ESPN2	2) 9:00
Tue	22	vs. Cincinnati/Arizona ¹ (ESP	N) 5:00/10:30
Wed	23	vs. TBA ¹	
Wed	30	at Duke ² (ESPN)	7:15
DECE			
Sat	3	ST. FRANCIS (PA.) (BTN)	Noon
Thur	8	RUTGERS* (ESPN2)	7:00
Sat	17	vs. North Carolina ³ (CBS)	3:00
Wed	21	MAINE (BTN)	8:30
Thur	29	ALABAMA A&M (BTN)	3:00
JANU			
Sun	1	at Northwestern* (BTN)	7:30
Thur	5	PURDUE* (FS1)	7:00
Sun	9 8	at Maryland* (TBA)	1:00/3:00
Thur	。 12	MINNESOTA* (FS1)	6:30
Sun	12 15		loon/2:15/4:30
Wed	18	at Nebraska* (BTN)	7:00
Sat	21		2:00/8:00
Tue	24	at Illinois* (ESPN/ESPN2)	7:00
Sat	28	at Indiana* (FOX)	8:00
Cat	20		0.00
FEBR	UAR	Y	
Thur	2	WISCONSIN [*] (FS1)	7:00
Sun	5	at Michigan* (CBS)	1:00
Thur	9	NORTHWESTERN* (FS1)	8:00
Sun	12	MICHIGAN STATE* (CBS)	1:00
Thur	16	at lowa* (ESPN2)	9:00
Sun	19	at Purdue [*] (CBS)	1:00
Thur	23	PENN STATE* (FS1)	6:30
Sun	26	ILLINOIS* (CBS)	Noon
MAR Wed Sat We-Su	1 4	MARYLAND* (втм) at Michigan State* N Big Ten Tournament ⁴	7:00 oon/2:00/4:00
* Big ⁻	Ten C	onference game itational (Lahaina, Hawaii)	

(2) ACC/Big Ten Men's Basketball Challenge

(3) CBS Sports Classic (New York, N.Y.)

(4) Big Ten Tournament (Chicago, III.)

GAMES 4-5-6 -

OHIO STATE (3-0) AT MAUI INVITATIONAL

Mon-Wed, November 21-23 · Lahaina, Hawaii · Lāhainā Civic Center



Head Coach: Chris Holtmann 12th year overall 6th year at Ohio State Career Record: 224-141



Maui Invitational 4th appearance (2003, 1993, 1988) Record: 6-3 Best Finish: Third in 1993



- The much anticipated trip to Hawaii is finally here as Ohio State makes the trek to compete in the prestigious Maui Invitational this week.
- The Buckeyes will open the tournament against San Diego State on Monday. The last meeting between the two teams also came in the opening round of the 2003 Maui Invitational. SDSU won that game 83-61. All-time, San Diego State leads the series 2-1.
- This is the fourth appearance in the Maui Invitational for Ohio State. The Buckeyes finished fifth in 2003, third in 1993 and fifth in 1988. Ohio State has gone 2-1 in each of its previous three appearances.
- This week will be the first trip to Hawaii for all but two of Ohio State's 14 players. Justice Sueing, a Hawaii native, and Zed Key are the only two players who have visited the islands in the past. Key's high school team, Long Island Lutheran, played in a holiday tournament in Hawaii during his senior season.
- Ohio State has opened the year with three consecutive victories at home over Robert Morris, Charleston Southern and Eastern Illinois. The defense has held each opponent to fewer than 60 points and the Buckeyes have not lost under head coach Chris Holtmann when opponents fail to reach 60 points.
- Opponents are shooting just 30.2 percent against the Buckeyes which is the best defensive shooting percentage in the Big Ten and is in the Top 10 nationally.
- Zed Key has had a double-double in each of the first three games and is now just the third Buckeye in the last 40 years to open a season with three consecutive double-doubles. He joins Keita Bates-Diop (2017) and Evan Turner (2009).
- Freshman Brice Sensabaugh has been in double-figures in each of his first three collegiate games. He scored 17 vs. Robert Morris, 14 vs. Charleston Southern and a game-high 20 vs. Eastern Illinois. He is just the fourth Buckeye since 2000 to score 10 or more in his first three career games, joining Greg Oden in 2006, Kosta Koufos in 2007 and Jared Sullinger in 2010. Not bad company.
- The FIFA World Cup starts this week and, this may or may not be a note, but Ohio State has made the NCAA Tournament in each of the last six World Cup years.

GAME 3 \	/s. EASTER	N ILLINOIS
----------	------------	------------

AND A	#0 ⁻	TAN	NER	HO	LDE	Ν			
	GRAD		200 • WH	EELERSE	BURG, OH	HO/WH	eelersb	URG/WR	IGHT ST.
12 21	PPG	RPG	MPG	BLK	STL	APG	FG%	3FG%	FT%
A Gen I	7.3	3.7	17.3	0	1	1.0	.636	.500	.750
S	 Didn't mi Has scor Played ir points ar Two-time 	ed over 1, n 92 game nd 7.0 reb	.500 pts in es at WSU, ounds	his caree averaging	r 12 g 16.1 5 2	2 - 11/7/22 - 11/10/22. - 11/10/22. - 11/16/22	Pt Rel As St	s3 bs1 ts5	Career 8 - 1/22/22 7 - 12/21/19 7 - 1/10/20 5 - 2/22/20 x) - 1/18/20
	#1 F FR・G・	-		-	-		VASATO	CH ACAI	DEMY
Carlos La	DDC	DDC	MDC		сті	ADC	EC%	256%	ET%

	points ar • Two-time	nd 7.0 rebo e first team		on League			11/16/22	Stl	s5 s2 (2)	- 2/22/20	
	#1 F FR・G・	-		-		-	-	/ASATC		DEMY	
ĥ	PPG	RPG	MPG	BLK	STL		APG	FG%	3FG%	FT%	
	8.0	2.0	18.0	2	2		2.3	.529	.667	.000	
Z	 Made the career Smooth e multiple No. 41 ra 	combo gu positions	ard who c	an guard		9 3 3 2	- 11/10/22 . - 11/7/22 (2x) - 11/16/ - 11/16/22 .	Pt Rel 22As St	hs s ps ts s s		



#2 BRUCE THORNTON

FR • G • 6-2 • 215 • ALPHARETTA, GA. / MILTON										
PPG	RPG	MPG	BLK	-	APG	FG%	3FG%	FT%		
5.3	3.0	23.3	0	0		3.0	.000			
Georgia							hs s			
 No. 42 ra Strong, p 				5	7 -	11/16/22	Re	bs		
					4 -	11///22	As St	ts Is		
							Bll	(S		



#3 EUGENE BROWN III JR • G • 6-7 • 195 • CONYERS, GA. / SOUTHWEST DEKALB PPG RPG MPG BLK STL APG FG% 3FG% FT% Hasn't played because of a concussion Season Hiahs Career 12 - 11/15/21 .Pts. One of four returners Rebs . 8 (2x) - 2/12/22 Started 10 of the last 12 games last seasor Asts 3 - 3/1/22 "Three and D guy" Stis 3 - 2/21/22 • One of the team's better defenders Blks . 2 (2x) - 2/21/22



#4 SEAN MCNEIL GRAD • G • 6-4 • 205 • UNION, KY. / COOPER / SINCLAIR CC / WEST VIRGINIA

PPG	RPG	MPG	BLK	STL	APG	FG%	3FG%	FT%
6.3	2.7	25.7	1	1	1.0	.412	.400	1.000
 Transfer Knock de Made 15 seasons 	own shoo	ter pinters ove	er last thre	e	Season 13 - 11/10/22 6 - 11/10/22 2 - 11/7/22 1 - 11/10/22	Pi Re As	s 26 (: bs ts4 (3:	2x) - 1/8/22 6 - 3/9/22 x) - 1/29/22
				1 - 11/7/22				

Season

20 - 11/16/22

9 - 11/7/22

- 11/7/22

11/7/22

0 3 500 357 750

Hiahs

Pts

Rebs

Asts.

Stls

Blks

Career



	#13 GRAD·	-	-				MBERV	IEW / OI	KLA. ST.
- 3 -	PPG	RPG	MPG 26.7	BLK 3	STL 3	APG	FG%	3FG%	FT%
	 Great all- Voted a t Played ir more that Versatile 	around ga team capt 114 game 11,000 p	ame in his ain in his f es at Okla. oints	irst seaso St. and ha	n g ad 1 6	9 - 11/7/22 0 - 11/16/22 5 - 11/7/22 ? - 11/7/22	P Re As	Jhs	6 - 11/27/19 3 - 11/25/20 .11 - 2/5/20

#10 BRICE SENSABAUGH

17.0 5.7 17.7 0 1

One of 4 Buckeye freshmen to scored 10+

Florida's Gatorade Player of the Year in '22

Averaged 25.1 pts and 7.2 rebs while lead-

ing Lake Highland Prep to state semis

in his first 3 career games since 2000

FR • F • 6-6 • 235 • ORLANDO, FLA. / LAKE HIGHLAND PREP PPG RPG MPG BLK STL APG FG% 3FG% FT%

#14	#14 JUSTICE SUEING									
SR • F • 6-7 • 215 • HONOLULU, HAWAII / MATER DEI / CAL										
PPG	RPG	MPG	BLK	STL	APG	FG%	3FG%	FT%		
12.3	3.0	23.0	2	3	1.3	.419	.182	.818		
 Scored 2 Named a tive seas Can play 	a team cap on	otain for a	2nd conse	ecu-	Season 20 - 11/7/22 4 - 11/16/22. 2 - 11/7/22 3 - 11/7/22 (2x) - 11/16/	Pi Re As St	ts 27 (2 bs 11 (2 ts ls	2x) - 1/12/19 2x) - 2/4/21 6 - 2/28/19		

(COR)	# F
P.P.	
	•
	:



#15 BOWEN HARDMAN

R • G • 6-3 • 175 • CINCINNATI, OHIO / PRINCETON											
PPG RPG MPG BLK STL APG FG% 3FG% FT%											
0.0	0.0	4.0	0	0		0.0	.000	.000	.000		
Lights-out shooter Season											
shot on the perimeter Rebs											
							BI				

#23 ZED KEY

JR・F・	6-8 • 2!	55 • BA	Y SHOR	E, N.Y.	/ LONG	ISLAND) LUTHE	RAN
PPG	RPG	MPG	BLK	STL	APG	FG%	3FG%	FT%
13.3	12.3	22.3	1	0	0.6	.762	.500	.417
	-double in E. Turner, H team cap	the first 3 K. Bates-D otain	games o iop)	fa 17 14 1(' - 11/10/22 - 11/16/22 (2x) - 11/16/	Pt Rel 22 As Stl	hs) - 11/30/21) - 11/16/22 łx) - 1/2/22 :) - 2/15/22

#24 KALEN ETZLER

	FR・F・	6-8 • 2	00 • VA	N WER	r, ohi	0	/ CRES	TVIEW		
	PPG	RPG	MPG	BLK	STL		APG	FG%	3FG%	FT%
	0.0	2.0	4.7	0	0		0.0	.000	.000	.000
)	on his ju Has beer shooters	ed last sea mp shot n one of th on the te 5 pounds o	ne more co am	onsistent				Pi As	hs s ts ls (s	

#34 FELIX OKPARA

FR • C • 6-11 • 215 • LAGOS, NIGERIA / HAMILTON HEIGHTS CHRIST. ACAD./ LINK ACAD.								
PPG	RPG	MPG	BLK	STL	APG	FG%	3FG%	FT%
3.3	3.0	15.7	4	1	0.3	.556	.000	.000
 Long, ag Elite shot presence Top-60 ra 	-blocker v around t	who bring: he rim		ive is	Season 4 (2x) - 11/16 4 - 11/10/22. 1 - 11/16/22. 1 - 11/10/22. 2 - 11/16/22	/22P Re As St	ts bs sts ils	

#42 COLBY BAUMANN

FR・G・	6-3 · 18	85 • HO	USTON	, TEXA	S / IMG	ACADE	MY		
PPG	RPG	MPG	BLK	STL	APG	FG%	3FG%	FT%	
0.0	1.0	3.0	0	0	0.0	.000	.000	.000	
 One of tw Brings a 				-	Season		jhs ts		
 Prime a defensive presence on the perimeter Big Kobe Bryant fan and tries to model his 					1 - 11/7/22 Rebs Asts				
 BIG KODE game aft 		n and the	s to mode	i nis			ls ks		

#44 OWEN SPENCER

JR • F • 6-9 • 215 • CINCINNATI, OHIO / TURPIN / CITADEL						
MPG	BLK	STL	APG	FG%	3FG%	FT%
3.0	0	0	0.0	.333	.000	.000
adel		2 neart 2	- 11/10/22 - 11/10/22	Pi Re As St	ts5 (2) bs5 (2) its1 (6)	7 - 12/5/20 k) - 1/29/22 k) - 11/22/21 1 - 11/22/21
	MPG 3.0 mes over adel	MPG BLK 3.0 0 mes over the last twatedel	MPG BLK STL 3.0 0 0 mes over the last two addel \$ 2 would like to be a heart 2	MPG BLK STL APG 3.0 0 0 0.0 mes over the last two adel would like to be a heart 2 - 11/10/22 2 - 11/10/22 2 - 11/10/22	MPG BLK STL APG FG% 3.0 0 0 0,0 .333 mes over the last two adel Season Hig 2 - 11/10/22 Hig 2 - 11/10/22 would like to be a heart 2 - 11/10/22 P Season As Season Season	MPG BLK STL APG FG% 3FG% 3.0 0 0 0.0 .333 .000 mes over the last two adel Season Highs

CHRIS HOLTMANN

TAYLOR, 1994

Record at Ohio State 110-56 (6th season)

- Three-time Naismith National Coach of the
- Year Finalist (2015, 2018, 2021) · Big Ten Coach of the Year (2018)
- Big South Coach of the Year (2013)
- Big East Coach of the Year (2017)







Overall Coaching Record

224-141 (12th season)

Has won 20+ games each of the last

• 7 NCAA Tournament appearances

Self proclaimed "college coaching's

Mike Netti Assistant Coach David Egelhoff Dir. of Operations

nine seasons

worst golfer"

Brad Watson Athletic Traine











Jake Diebler Jack Owens Associate Head Coach Assistant Coach

_	1	
_		-
		1
	<u>_</u>	1

2

2022-23 ROSTER BREAKDOWN

BY CLASS

Graduates (2) Isaac Likekele Sean McNeil

Seniors (2)

Tanner Holden Justice Sueing

Juniors (3)

Eugene Brown III Zed Key Owen Spencer

Freshman (7)

Colby Baumann Kalen Etzler Roddy Gayle Jr. Bowen Hardman Felix Okpara Brice Sensabaugh Buce Thornton

BY STATE

Ohio (4)

Kalen Etzler Bowen Hardman Tanner Holden Owen Spencer

Florida (1)

Brice Sensabaugh

Georgia (2)

Eugene Brown III Bruce Thornton

Hawaii (1) Justice Sueing

International (1) Felix Okpara (Lagos, Nigeria)

Kentucky (1) Sean McNeil

New York (2) Roddy Gayle Jr.

Zed Key

Texas (2)

Colby Baumann Isaac Likekele

No.	Name Pos.	Ht.	Wt.	CI.	Hometown	H.S./Last School
0	Tanner Holden G	6-6	200	Sr.	Wheelersburg, Ohio	Wheelersburg/Wright State
1	Roddy Gayle Jr G	6-4	205	Fr.	Niagara Falls, N.Y.	Wasatch Academy
2	Bruce Thornton G	6-2	215	Fr.	Alpharetta, Ga.	Milton
3	Eugene Brown III** G	6-7	195	Jr.	Conyers, Ga.	Southwest DeKalb
4	Sean McNeilG	6-4	205	Grad.	Union, Ky.	Cooper HS/Sinclair CC/West Virginia
10	Brice Sensabaugh F	6-6	235	Fr.	Orlando, Fla.	Lake Highland Prep
13	lsaac LikekeleG	6-5	215	Grad.	Arlington, Texas	Timberview/Oklahoma State
14	Justice Sueing*** F	6-6	210	R-Sr.	Honolulu, Hawaii	Mater Dei/California
15	Bowen Hardman G	6-3	175	Fr.	Cincinnati, Ohio	Princeton
23	Zed Key**F	6-8	255	Jr.	Bay Shore, N.Y.	Long Island Lutheran
24	Kalen Etzler* F	6-8	190	R-Fr.	Van Wert, Ohio	Crestview
34	Felix OkparaC	6-11	220	Fr.	Lagos, Nigeria	Hamilton Heights Christian Acad./Link Acad.
42	Colby Baumann G	6-3	185	Fr.	Houston, Texas	IMG Academy
44	Owen Spencer F	6-9	215	Jr.	Cincinnati, Ohio	Turpin/Citadel
* don	otos lottors ograad at Ohio Sta	to				

* denotes letters earned at Ohio State

SOCIAL MEDIA ROSTER

NUMERICAL ROSTER

No.	Name	Twitter	Instagram	TikTok
0	Tanner Holden	tannerholden_23	tannerholden23	
1	Roddy Gayle Jr.	roddy_gayle	roddyg_23	
2	Bruce Thornton	Bruce2T_	brucethornton_	bruxe1
3	Eugene Brown III	eugenebrown3_	eugenebrown3_	eugenebrown3_
4	Sean McNeil	SeanMcNeil22	seanmcneil22	hb22_
10	Brice Sensabaugh	bricepsensa	babysensa	notbabysensa
13	Isaac Likekele	_lssaaac	_issaaac13	iceboogie13
14	Justice Sueing	JusticeSueing	justicesueing	justicesueing
15	Bowen Hardman	BowenHardman	hardmanbowen	bowenhardman
23	Zed Key	iamzedkey	iamzedkey	iamzedkey
24	Kalen Etzler	kalen_etzler24	kalenetzler24	kalenetzler
34	Felix Okpara	Felixokpara24	okpara_felix	
42	Colby Baumann	colby_baumann	colby_baumann	colbybaumann
44	Owen Spencer	owenspencer23	obrochill	bigspence22

COACHES AND STAFF

Chris Holtmann, Head Coach Jake Diebler, Associate Head Coach Jack Owens, Assistant Coach Mike Netti, Assistant Coach David Egelhoff, Director of Basketball Operations Nick Kellogg, Assistant to the Head Coach Brad Watson, Athletic Trainer Quadrian Banks, Strength and Conditioning Coach Terence Dials, Director of Professional Development Kyle Davis, Director of Recruiting/Branding Robbie Rucki, Video Coordinator John McCausland, Program Assistant

PRONUNCIATION GUIDE

Players

Kalen Etzler	KAY-lin
Isaac Likekele	like-lee
Felix Okpara	AHK-par-uh
Brice Sensabaugh	
Justice Sueing	SUE-ing

Coaches

Quadrian Banks	KWAY-dree-un
Jake Diebler	DEEB-ler

MAJORS

Colby Baumann	Exploration
Eugene Brown III	
Kalen Etzler	Finance
Roddy Gayle Jr	Accounting
Bowen Hardman	Finance
Tanner Holder	Strategic Communication
Zed Key	Consumer & Family Financial Services
Isaac Likekele	Early Childhood Education
Sean McNeil	Public Management (Grad. Certificate)
Felix Okpara	Economics
Brice Sensabaugh	Finance
Owen Spencer	Biology
Justice Sueing	Public Management (Grad. Certificate)
Bruce Thornton	Sport Industry

PLAYERS BY HEIGHT

Felix Okpara	6-11
Owen Spencer	
Kalen Etzler, Zed Key	6-8
Eugene Brown III	6-7
Tanner Holden, Brice Sensabaugh, Justice Sueing	6-6
Isaac Likekele	6-5
Roddy Gayle Jr., Sean McNeil	6-4
Colby Baumann, Bowen Hardman	6-3
Bruce Thornton	6-2

UNIVERSITY AT A GLANCE

	ANGL
Name of School	The Ohio State University
City (Pop.)	Columbus, Ohio (1.7 m)
Founded	
Enrollment	
Nickname	Buckeyes
School Colors . Scarlet (Pl	MS 200) & Gray (PMS 429)
Mascot	Brutus Buckeye
Primary Arena Name	Value City Arena (19,049)
Affiliation	NCAA Division I
Conference	Big Ten Conference
President	Dr. Kristina M. Johnson
AD & Associate Vice Pres	identEugene Smith
Alma Mater, Year	Notre Dame, 1977
Associate AD/SWA	Janine Oman
Ticket Office Phone	614-292-2624 or
	1-800-GO-BUCKS

BASKETBALL HISTORY

First Year of Basketball1898
All-Time Record (Years)* 1,753-1,125 (124th season)
NCAA Appearances
NCAA Record
National Championships1 (1960)
National Runners-up4
NCAA Final Fours10
NCAA Elite Eights14
NCAA SWEET 16s14
NIT Appearances
NIT Record19-8
NIT Championships2
NIT Runner-up1
Big Ten Conference Season 111th
All-Time Big Ten Regular Season Record* 836-740
Big Ten Championships20
Outright Big Ten Titles13
Big Ten Tournament Title Game Appearances9
Big Ten Tournament Titles4
Big Ten Tournament Record
*The NCAA vacated 113 games (82-31) between 1998-99 and 2001-02

BASKETBALL STAFF

Head CoachChris Holtmann
Alma Mater, YearTaylor (Ind.), 1994
Associate Head Coach Jake Diebler (Valparaiso, 2009)
Assistant Coaches Jack Owens (E. Illinois, 1999)
Mike Netti (Syracuse, 2002)
Director of Basketball OperationsDavid Egelhoff
Director of Professional DevelopmentTerence Dials
Special Assistant to the Head CoachNick Kellogg
Director of Recruiting & BrandingKyle Davis
Video CoordinatorRobbie Rucki
Program AssistantJohn McCausland
Strength/ConditioningQuadrian Banks
Athletic TrainerBrad Watson
Team PhysicianDr. Grant Jones
Equipment ManagerEric Buchanan
Athletic Academic Counselor Alexa Webb
Athletic Administrator Dan Cloran

RADIO INFORMATION

Radio Station	97.1 FM The Fan
Radio Contact Person	Skip Mosic
Phone	614-460-3850
Play-by-Play Announcer	Paul Keels
Analyst	Ron Stokes

ATHLETICS COMMUNICATIONS

Men's Basketball Contact E-mail:	Gary Petit
E-mail:	petit.38@osu.edu
Work:	614-292-3270
Cell:	
Twitter/Instagram:	@GPetitOSU/petitgm

LAST TIME OUT			
Eastern Illinois 43			
Ohio State	65		
Wednesday, Nov.	16 in Columbus, Ohio		

RECAPPING THE EASTERN ILL. GAME

- Led by freshman Brice Sensabaugh and a stout defensive effort, the Ohio State men's basketball team pushed their early-season record to 3-0 with a 65-43 victory over Eastern Illinois on Wednesday evening.
- The Buckeye reserves were the key in the ball game, as the Ohio State bench outscored the Panther reserves 40-7. Sensabaugh notched his first 20-point game, adding seven to his first-half total. The first-year guard is averaging a team-best 17 points per game through the opening three contests of the season.
- In addition to Sensabaugh, Gayle and senior Tanner Holden added eight points, each, while Okpara finished with four. Key posted another double-double, totaling 10 points and finishing with a career-high 14 rebounds.
- Defensively, Ohio State held Eastern Illinois to 25 percent shooting (16-of-64) for the game. The 43-point output by the Panthers marked the tenth time in the Chris Holtmann era that the Buckeyes have held their opponent under 50 points. It's also the third-lowest scoring output by an Ohio State opponent in that same time period.

BUCKEYES IN MAUI

- Ohio State is making its fourth appearance in the Maui Invitational this week. They also participated in the 1988, 1993 and 2003 events.
- All-time, Ohio State is 6-3 in the event. The Buckeyes have gone 2-1 in each of their three trips Maui.
- In 2003, Ohio State also opened against San Diego State, falling 83-61 to the Aztecs. The Buckeyes then rebounded with wins over Central Michigan and Villanova.
- The 1993 tournament was the best finish for the Buckeyes. They beat Tennessee Tech before losing to Kentucky and then topping Boston College to finish third.
- In 1988, OSU lost to Oklahoma before rebounding with wins over DePaul and Vanderbilt.
- Ohio State's Director of Player Development Terence Dials played in the 2003 Maui Invitational for the Buckeyes. He averaged a double-double in the three games with 11.7 points, 10.3 rebounds and 2.0 assists. That included a 14-point, 14-rebound effort against Central Michigan. Dials had nine points, eight rebounds, three assists and two blocks against San Diego State in the opening round.

OHIO STATE VS. THE MAUI FIELD

- Ohio State holds a combined record of 23-17 against the other seven teams in the Maui Invitational field.
- The Buckeyes are 1-2 all-time against San Diego State. The teams split a home-andhome series in 1995 and 1996 with each team winning on its home floor and then SDSU won the 2003 Maui opener.
- Against in-state rival Cincinnati, the Buckeyes are 8-4 all-time. The teams met in back-to-back Final Fours in 1961 and 1962 with UC winning both games. Since then, the Buckeyes have won the last three meetings, including a 64-56 win in the 2018 season-opener in Cincinnati.
- Against Arizona, the Buckeyes are 2-1. They won a neutral site regular season game in 1971 and then also beat the Wildcats in the 2013 Sweet 16 on a LaQuinton Ross three-pointer with two seconds remaining. Arizona won the most recent meeting, a 73-58 win in the 3rd round of the 2015 NCAA Tournament in Portland, Ore.
- Looking at the other side of the bracket, the Buckeyes are 1-2 vs. Arkansas, 6-3 against Creighton, 4-4 against Louisville and 1-1 against Texas Tech.

60 POINTS IS THE DEFENSIVE NUMBER

- Ohio State has limited each of its first three opponent to under 60 points for the game.
- The Buckeyes are 42-0 under head coach Chris Holtmann when holding its opponent to fewer than 60 points

DOUBLE-DOUBLES TO START THE YEAR

- Zed Key has had a double-double in each of the first three games of the season. He had 13/10 vs. Robert Morris and 17/13 vs. Charleston Southern and 10/14 vs. Eastern Illinois
- Key joins Keita Bates-Diop (2017) and Evan Turner (2009) as the only Buckeyes to start the year with a double-doubles in the first three games in the last 40 seasons. Jared Sullinger had two double-doubles to start the 2010 season.
- Bates-Diop opened the 2017 season with three-consecutive doubles-doubles while Turner had five-consecutive in the 2009 season.
- Since 1970, just six Buckeyes have started a season with three consecutive double-doubles: Key (2022), Bates-Diop (2017), Turner (2009), Clark Kellogg (1980), Herb Williams (1979, 1978, 1977) and Luke Witte (1970)

GAME 3 -- vs. EASTERN ILLINOIS

FIRST POINTS / FIRST SUBSTITUTION					1	ST	ARTER	RS			
Opponent	1st Pts	How	Time	Орр	1st Sub	Time	1	2	3	4	5
Chaminade	Key	Lay-up	18:28	19:05	Holden-Sensabaugh	15:49	Thornton	McNeil	Likekele	Sensabaugh	Key
ROBERT MORRIS	S Key	3-pointer	19:05	18:38	Holden-Thornton	15:00	Thornton	McNeil	Likekele	Sueing	Key
CHARLESTON SO	D.Key	Dunk	1849	19:31	Holden-Sueing	12:08	Thornton	McNeil	Likekele	Sueing	Key
EASTERN ILL.	Key	3-pointer	19:05	14:08	Sensabaugh-Likekele	15:11	Thornton	McNeil	Likekele	Sueing	Key

FRESHMEN WITH 10+ TO START A CAREER

- Freshman Brice Sensabaugh came to Ohio State known for his scoring. He has started the season doing just that.
- Sensabaugh has been in double figures in each of the first three games, scoring 17 on opening night, 14 vs. Charleston Southern and a game-high 20 against Eastern Illinois.
- Since 2000, just four Buckeyes have began their collegiate careers with three games of 10 or more points. Sensabaugh joins Jared Sullinger in 2010, Greg Oden in 2006 and Kosta Koufos in 2007.
- Koufos scored 61 points in his first three games while Sullinger netted 58. D'Angelo Russell scored just six points in his second game but followed it with a 32-point effort to total 54 points in his first three games.
- Sensabaugh is shooting 50 percent from the floor and has scored 51 points.

NO CASE OF THE MONDAYS

- Ohio State won its season-opener 91-53 over Robert Morris on Monday, Nov. 7
- The Buckeyes are now 9-0 on Mondays under head coach Chris Holtmann
- In fact, the Buckeyes have won their last 13 games on Mondays. The last lost on a Monday was Jan. 20, 2014 at Nebraska.
- There is just the potential of two more Monday games on the schedule this season --Monday, Nov. 21 vs. San Diego State in Maui and Monday, April 3 for the NCAA Championship Game in Houston (just sayin...)

WELCOME BACK JUSTICE

- Much was made about Justice Sueing and his health over the last year and a half but he silenced a lot of that noise with his performance on opening night.
- The Hawaii native scored a game-high 20 points on 8-of-14 shooting with three steals, two assists and a block.
- The 20 points were two-shy of his Ohio State high.

ZED KEY SHOOTS THREES??

- After not attempting a three-pointer in his first two seasons, junior forward Zed Key connected from long range on his first two career attempts in the season opener against Robert Morris.
- His first three was the first points for Ohio State of the 2022-23 season. If you say you had a Key Three as your first Buckeye points of the season, I call BS.
- He finished the night with 13 points and 10 rebounds for his third career double-double.

TRANSFERS STARTING QUICK

- On a team full of new faces, three of the most veteran new faces in transfer Isaac Likekele, Tanner Holden and Sean McNeil needed to hit the ground running. They did just that on opening night.
- Likekele led the Buckeyes with a great allaround performance, scoring nine points, grabbing nine rebounds and dishing-out six assists.
- Holden didn't miss a shot, going 5-for-5 from the floor, including 1-of-1 from deep and 1-of-1 from the line to finish with 12 points.
- McNeil, who was brought to be the team's sharp-shooter, knocked-down a pair of threes and also dished-out a pair of assists.

NEW FACES, HALF THE EXPERIENCE

- Ohio State returns just four players from last year's roster and just three that have played a game in an Ohio State uniform prior to this season.
- The three returners made up just 14 percent of the scoring from last year's team.
- Of those 10 new players, six are true freshmen and four are transfers.
- Last season, the Buckeyes were a largely experienced group, having a total of 1,001 career games played entering the year. That was the most of any team in college basketball.
- This year, the Buckeyes have just about half of that total with 529 of collegiate game experience

20-WIN SEASONS

- The Buckeyes are one of just three Power 5 programs to win 20 games the previous five years, joining Kansas and Oregon.
- Broadening it out to three other conferences, Houston and Memphis from the AAC, Creighton from the Big East and Gonzaga from the WCC have also won 20 games in each of the last five seasons
- Head coach Chris Holtmann's teams have won 20 or more games in each of the last nine seasons.

RECORD BY UNIFORM COLOR		
Home White	2-0	
Road Scarlet	1-0	
Clark Kellogg era Scarlet	0-0	
Jim Jackson era Gray	0-0	
Anthracite Gray	0-0	
Home White with script Buckeyes	0-0	

MISCELLANEOUS STATS

GAMES STARTED					
Player	22-23	Career	Streak		
Isaac Likekele	3	113	35		
Justice Sueing	3	95	3		
Tanner Holden	-	91	-		
Sean McNeil	3	58	38		
Zed Key	3	27	3		
Eugene Brown III	-	10	-		
Bruce Thornton	3	3	3		

GAMES SCORED IN DOUBLE-FIGURES

Player	22-23	Career
Tanner Holden	1	75
Justice Sueing	2	66
Isaac Likekele	-	50
Sean McNeil	1	48
Zed Key	3	19
Brice Sensabaugh	3	3
Eugene Brown III	-	3

20-POINT GAMES			
Player	22-23	Career	
Tanner Holden	-	26	
Justice Sueing	1	13	
Sean McNeil	-	8	
Isaac Likekele	-	5	
Zed Key	-	1	
Brice Sensabaugh	1	1	

30-POINT GAMES			
Player	22-23	Career	
Tanner Holden	-	2	

10-REBOUND GAMES				
Player			22-23	Career
Tanner Holden			-	15
Justice Sueing			-	7
Zed Key			3 1	6 6
Isaac Likekele			1	0
	10-ASSI	ST GAM	ES	
Player			22-23	Career
Isaac Likekele			-	1
	DOUBLE		FS	
Player	200211		22-23	Career
Tanner Holden			-	12
Zed Key			3	5
Justice Sueing			-	5
Isaac Likekele			-	4
WIN	INING TH	E OPEN	ING TIP	
Discourse				
Player				22-23
Zed Key				22-23 2-1
•	Charges	3-Pt		
•	Charges Drawn	3-Pt Plays	Dunks	2-1
Zed Key	Drawn		Dunks	2-1 Go-Ahead
Zed Key Player Roddy Gayle Jr Tanner Holden	Drawn	Plays	-	2-1 Go-Ahead Threes
Zed Key Player Roddy Gayle Jr Tanner Holden Zed Key	Drawn	Plays 2-2 1-1	- 6	2-1 Go-Ahead
Zed Key Player Roddy Gayle Jr Tanner Holden Zed Key Isaac Likekele	Drawn	Plays	- 6 1	2-1 Go-Ahead Threes
Zed Key Player Roddy Gayle Jr Tanner Holden Zed Key Isaac Likekele Felix Okpara	Drawn 1 - - -	Plays 2-2 1-1 0-1	- 6 1 5	2-1 Go-Ahead Threes
Zed Key Player Roddy Gayle Jr Tanner Holden Zed Key Isaac Likekele Felix Okpara Brice Sensabau	Drawn 1 - - -	Plays 2-2 1-1 0-1 - 2-3	- 6 1	2-1 Go-Ahead Threes
Zed Key Player Roddy Gayle Jr Tanner Holden Zed Key Isaac Likekele Felix Okpara	Drawn 1 - - -	Plays 2-2 1-1 0-1	- 6 1 5 3	2-1 Go-Ahead Threes
Zed Key Player Roddy Gayle Jr Tanner Holden Zed Key Isaac Likekele Felix Okpara Brice Sensabau Justice Sueing	Drawn - 1 - - - - - - - - - - - - -	Plays 2-2 1-1 0-1 - 2-3 1-1 6-8	- 6 1 5 3 1 15	2-1 Go-Ahead Threes - 2 - - - - - - -
Zed Key Player Roddy Gayle Jr Tanner Holden Zed Key Isaac Likekele Felix Okpara Brice Sensabau Justice Sueing	Drawn 1 - - - - ugh - -	Plays 2-2 1-1 0-1 - 2-3 1-1 6-8	- 6 1 5 3 1 15	2-1 Go-Ahead Threes - 2 - - - - 2 2 2
Zed Key Player Roddy Gayle Jr Tanner Holden Zed Key Isaac Likekele Felix Okpara Brice Sensabau Justice Sueing	Drawn 1 - - - - - 1 MISCEL	Plays 2-2 1-1 0-1 - 2-3 1-1 6-8	- 6 1 5 3 1 15 JS	2-1 Go-Ahead Threes - 2 - - - - - - -
Zed Key Player Roddy Gayle Jr Tanner Holden Zed Key Isaac Likekele Felix Okpara Brice Sensabau Justice Sueing Totals	Drawn 1 - - - - - 1 MISCEL tion	Plays 2-2 1-1 0-1 - 2-3 1-1 6-8	- 6 1 5 3 1 15 JS	2-1 Go-Ahead Threes - 2 - - - - 2 2 2
Zed Key Player Roddy Gayle Jr Tanner Holden Zed Key Isaac Likekele Felix Okpara Brice Sensabau Justice Sueing Totals 5-second viola	Drawn 1 - - - - - - 1 MISCEL tion ation	Plays 2-2 1-1 0-1 - 2-3 1-1 6-8	- 6 1 5 3 1 15 JS	2-1 Go-Ahead Threes - 2 - - - - 2 2 2

HOLTMANN SIGNS ANOTHER TOP CLASS

- For the second consecutive cycle, Ohio State head coach Chris Holtmann has inked one of the top classes in the country. This year's signing class of Taison Chatman, Scotty Middleton, Austin Parks and Devin Royal is ranked as the No. 5 class according to 247Sports.
- Chatman 6-4, 175, CG, Minneapolis, Minn. No. 31 prospect overall and 8th-best combo guard in the 247 composite national rankings. Top-ranked player in the state of Minnesota
- Middleton 6-7, 190, G/W, Miami, Fla. A five-star prospect, ranked 18th nationally according to ESPN. Ranked 38th nationally and the second ranked player in the state of Florida in the 247 composite rankings
- Versatile perimeter player who plays on one of the most talented teams in the country at Sunrise Christian
- Parks 6-10, 250, Saint Mary's, Ohio EPSN four-star prospect and a Top-10 ranked center nationally. Strong, physical post player. Has scored over 1,000 points in his high school career
- Royal 6-6, 210, W/F, Pickerington, Ohio Consensus four-star recruit who is ranked 26th according the On3 rankings. Topranked player in Ohio. Led Pickerington Central to a DI state title in 2022 as a junior. Scored a game-high 20 points in the win.

MILESTONE WATCH

1,000 Career Points	Current Mark
Sean McNeil	919 <i>(needs 81)</i>
700 Career Rebounds	Current Mark
Isaac Likekele	656 (needs 44)
Tanner Holden	650 (needs 50)
500 Career Points	Current Mark
Zed Key	426 (needs 74)
500 Career Assists	Current Mark
Isaac Likekele	454 (needs 46)
200 Career 3-pointers	Current Mark
Sean McNeil	159 <i>(needs 41)</i>

TEAM NAMES THREE CAPTAINS FOR 2022-23 SEASON

- Zed Key, Isaac Likekele and Justice Sueing were all selected to lead Team 124 this year.
- **Key** is the Buckeye's leading returning scorer and rebounder. He averaged 7.8 points and 5.6 rebounds per game last year and has also led the team in shooting percentage each of the last two seasons.
- Likekele is one of the most versatile and dynamic players in the Big Ten. The Oklahoma State transfer has scored over 1,000 points in his career and at just 6-5, he has also pulled down more than 600 career rebounds. He recorded over 100 assists in three of his four seasons in Stillwater and will be used in a multitude of ways this season.
- Sueing has now been named a captain fr the second consecutive season. The 6-6 wing appeared in two games last season after starting in all 31 games during the 2020-21 campaign. He averaged 10.7 points and 5.5 rebounds per season in 2020-21 while shooting nearly 50 percent from the floor and 37 percent from long range. He also led team in steals and scored an Ohio State high 22 points in the Big Ten Tournament Championship game against Illinois.



CHRIS HOLTMANN AT A GLANCE...

FULL NAME: Christopher Holtmann BORN: Nov. 11, 1971 HOMETOWN: Nicholasville, Kentucky HIGH SCHOOL: Jessamine County ALMA MATER: Taylor, 1994 Ball State, 2000

FAMILY: Wife, Lori. Daughter, Nora

COACHING TIME LINE:

2017-Pres.:	Ohio State (head coach)
2014-17:	Butler (head coach)
2013-14:	Butler (asst. coach)
2010-13:	Gardner-Webb (head coach)
2008-10:	Ohio (asst. coach)
2003-08:	Gardner-Webb (asst. coach)
1999-03:	Taylor (asst. coach)
1998-99:	Geneva (asst. coach)
1997-98:	Taylor (grad assistant)

Assisted Under: Paul Patterson (Taylor); Jeff Santarsiero (Geneva); Rick Scruggs (Gardner-Webb); John Groce (Ohio); Brandon Miller (Butler)

PLAYING CAREER:

Lettered from 1991-94 at Taylor (Ind.) University. As a senior, earned All-America honors while leading Taylor to a No. 1 ranking in the NAIA rankings.

EDUCATION:

- Bachelor's degree in psychology from Taylor in 1994

- Master's degree in Athletic
- Administration from Ball State in 2000

CHRIS HOLTMANN HEAD COACH | 6TH SEASON at OSU | 12TH OVERALL

NOTING HOLTMANN...

- Three-time Naismith National Coach of the Year Finalist (2015, 2018, 2021)
- Two-time Jim Phelan National Coach of the Year Finalist (2014, 2017)
- Big Ten Coach of the Year (2018)
- Big South Coach of the Year (2013)
- Big East Coach of the Year (2017)
- Collegeinsider.com John McLendon National Coach of the Year (2017)
- USBWA District V Coach of the Year (2018)
- NAIA All-American (1994)
- Has won 20+ games each of the last nine seasons
- Holtmann teams have won an opening-round game in the NCAA Tournament in six of the last seven years in which the NCAA Tournament was contested.
- In his first four years as Ohio State coach his 87 combined wins were third-most behind Thad Matta and Fred Taylor
- Recorded his 100th victory at Ohio State on Jan. 27, 2022 at Minnesota
- Became the 14th head coach in Ohio State history when he was named to the position June 9, 2017
- His 25 wins in his first season at Ohio State were the most for a first-year head coach in program history
- Career win No. 200 was an 87-78 overtime victory over Purdue in the Big Ten Tournament on March 12, 2021
- One of only two coaches in Butler history to lead the Bulldogs to the NCAA Tournament in each of his first three seasons, joining Brad Stevens
- Led Butler to 20+ wins and a NCAA Tournament appearance in each of his three seasons
- Went to the Sweet 16 in 2017 with Butler after earning a No. 4 seed.
- Career win No. 100 was an 81-69 Butler victory over Vermont on Dec. 21, 2016
- Led Gardner-Webb to a school Division I record 21 victories in 2012-13, his final season, after taking over a program that won just eight games in 2009-10.
- In his last season at Gardner-Webb, he was named Big South Conference and NABC District 3 Coach of the Year

HOLTMANN VS. 2022-23 OPPONENTS

Alabama A&M	0	0	Michigan State	2	5
Arizona	1	0	Minnesota	5	3
Charleston South	5	2	Nebraska	6	1
Cincinnati	4	0	North Carolina	2	3
Duke	1	0	Northwestern	7	2
Eastern Illinois	1	0	Penn State	5	5
Illinois	5	4	Purdue	4	5
Indiana	8	4	Robert Morris	2	0
Iowa	4	4	Rutgers	6	2
Maine	1	0	San Diego St.	0	0
Maryland	4	4	St. Francis	0	0
Michigan	6	5	Wisconsin	3	4

HOTLMANN'S YEARLY RECORDS

-							
Year	School	Reco	rd	Co	nf.		Postseason
2010-11	Gardner-Webb	11-21		6-1	2/9th		
2011-12	Gardner-Webb	12-20		6-1	2/9th		
2012-13	Gardner-Webb	21-13		11-5	5/2nd		CIT 1st Rd
2014-15	Butler	23-11		12-	6/3rd	Ν	NCAA 3rd Rd
2015-16	Butler	22-11		10-	8/4th	Ν	CAA 2nd Rd
2016-17	Butler	25-9		12-	6/2nc	I NC	AA Sweet 16
2017-18	Ohio State	25-9		15-	3/2nc	N	CAA 2nd Rd
2018-19	Ohio State	20-15		8-1	2/8th	Ν	CAA 2nd Rd
2019-20	Ohio State	21-10		11-9	9/5th		Canceled
2020-21	Ohio State	21-10		12-	8/5th		NCAA 1st Rd
2021-22	Ohio State	20-12		12-	8	Ν	CAA 2nd Rd
<u>2022-23</u>	Ohio State	3-0		0-0)		
Overall		224-1	41	115	5-89		
		(.614))	(.5	64)		
OVERAL	L		w		L	Pct.	
Ohio Sta	te (5th year)		110)	56	.663	
Butler (3	years)		70		31	.693	
Gardner-	Webb (3 years)		44		54	.449	
CONFER	ENCE		w		L	Pct.	
Big Ten (5th year)		58		40	.592	
Big East	(3 years)		34		20	.630	
Big Sout	n (3 years)		23		29	.442	

HOLTMANN'S TEAMS

Most Points	144 vs. Citadel 11/14/15 (BUT)
Most Points Allowed	
Fewest Points	42 at Wofford 12/5/12 (G-W)
Fewest Points Allowed	37 vs. UT Martin 12/22/14 (BUT)
Largest victory	+73 vs. Citadel 11/14/15 (BUT)
Largest defeat	35 at Purdue 3/2/19 (OSU)
Longest winning streak	
Longest losing streak	9 in 2010-11 (G-W)
Decided by 1 point	
Decided by 5 pts or less	
vs. ranked teams	
vs. Top-10 teams	
Home games	
Away games	
Neutral site games	
Overtime games	13-9
Conference Tournament g	James 5-10
NCAA Tournament games	s 7-7

2022-23 SEASON STATS

Game Records					Score by Periods				
Record	Overall	Home	Away	Neutral	Team	1st	2nd	ОТ	тот
ALL GAMES	3-0	3-0	0-0	0-0	Ohio St.	114	124	0	238
CONFERENCE	0-0	0-0	0-0	0-0				0	
NON-CONFERENCE	3-0	3-0	0-0	0-0	Opponents	70	82	0	152

Team Box Score

No	Player				Tota	al	3-Poir	nt	F-Th	row		Reb	ounds	5								
NO.	Flayer	GP-GS	MIN	AVG	FG-FGA	FG%	3FG-3FGA	3FG%	FT-FTA	FT%	OFF	DEF	тот	AVG	PF	DQ	Α	то	BLK	STL	PTS	AVG
10	SENSABAUGH, Brice	3-0	52:42	17.6	17-34	.500	5-14	.357	12-16	.750	4	13	17	5.7	2	0	1	6	0	1	51	17.0
23	KEY, Zed	3-3	67:15	22.4	16-21	.762	3-6	.500	5-12	.417	14	23	37	12.3	5	0	2	3	1	0	40	13.3
14	SUEING, Justice	3-3	69:04	23.0	13-31	.419	2-11	.182	9-11	.818	3	6	9	3.0	1	0	4	8	2	3	37	12.3
1	GAYLE JR., Roddy	3-0	53:31	17.8	9-17	.529	4-6	.667	2-2	1.000	2	4	6	2.0	8	0	7	4	2	2	24	8.0
0	HOLDEN, Tanner	3-0	52:28	17.5	7-11	.636	2-4	.500	6-8	.750	2	9	11	3.7	5	0	3	5	0	1	22	7.3
4	MCNEIL, Sean	3-3	76:58	25.7	7-17	.412	4-10	.400	1-1	1.000	3	5	8	2.7	3	0	3	2	1	1	19	6.3
13	LIKEKELE, Isaac	3 - 3	81:32	27.2	8-18	.444	0 - 2	.000	1 - 3	.333	5	19	24	8.0	3	0	13	5	3	3	17	5.7
2	THORNTON, Bruce	3-3	69:41	23.2	5-13	.385	2 - 7	.286	4-4	1.000	0	9	9	3.0	4	0	9	6	0	0	16	5.3
34	OKPARA, Felix	3-0	47:12	15.7	5-9	.556	0-0	.000	0-0	.000	1	8	9	3.0	6	0	1	2	4	1	10	3.3
44	SPENCER, Owen	2-0	06:05	3.0	1-3	.333	0-0	.000	0-0	.000	2	1	3	1.5	0	0	0	1	0	0	2	1.0
24	ETZLER, Kalen	3-0	13:49	4.6	0-3	.000	0-3	.000	0-0	.000	0	6	6	2.0	3	0	0	2	0	0	0	0.0
15	HARDMAN, Bowen	2-0	07:11	3.6	0-1	.000	0-1	.000	0-0	.000	0	0	0	0.0	0	0	0	0	0	0	0	0.0
42	BAUMANN, Colby	1-0	02:33	2.6	0-0	.000	0-0	.000	0-0	.000	1	0	1	1.0	0	0	0	0	0	0	0	0.0
Tea	im										1	6	7					1				
Tot	al	3	600		88-178	.494	22-64	.344	40-57	.702	38	109	147	49.0	40	0	43	45	13	12	238	79.3
Op	ponents	3	600		58-192	.302	13-66	.197	23-42	.548	33	59	92	30.7	48	0	18	33	3	16	152	50.7

Team Statistics

Team Results

	osu	OPP
Scoring	238	152
Points per game	79.3	50.7
Scoring margin	+28.7	-
Field goals-att	88-178	58-192
Field goal pct	.494	.302
3 point fg-att	22-64	13-66
3-point FG pct	.344	.197
3-pt FG made per game	7.3	4.3
Free throws-att	40-57	23-42
Free throw pct	.702	.548
F-Throws made per game	13.3	7.7
Rebounds	147	92
Rebounds per game	49.0	30.7
Rebounding margin	+18.3	-
Assists	43	18
Assists per game	14.3	6.0
Turnovers	45	33
Turnovers per game	15.0	11.0
Turnover margin	-4.0	-
Assist/turnover ratio	1.0	0.5
Steals	12	16
Steals per game	4.0	5.3
Blocks	13	3
Blocks per game	4.3	1.0
Winning streak	3	-
Home win streak	3	-
Attendance	25900	0
Home games-Avg/Game	3-8633	0-0
Neutral site-Avg/Game	-	0-0

ream Results				
Date	Opponent		Score	Att.
11/07/2022	Robert Morris	W	91-53	9141
11/10/2022	Charleston So.	W	82-56	8409
11/16/2022	Eastern III.	W	65-43	8350

2022-23 SCHEDULE / RESULTS

OVERALL: 3-0 / BIG TEN: 0-0 / HOME: 3-0 / ROAD: 0-0 / NEUTRAL: 0-0

	osu	OPP													
Date	Rank	Rank	Opponent	W/L	Score	Record	OSU High Score		OPP High Score	r	High Rebound	5	High Assists		Attend.
N1			Indianapolis (Exh.)	W	101-57		Tanner Holden	25	Braden Olsen	12	Felix Okpara	9	Bruce Thornton	11	7,884
									I. Amaral-Artharee	e 12					
<u>N7</u>			ROBERT MORRIS	W	91-53	1-0	Justice Sueing	20	Enoch Cheeks	17	Zed Key	10	Isaac Likekele	6	9,141
N10			CHARLESTON SOUTH	1. W	82-56	2-0	Zed Key	17	Tahlik Chavez	13	Zed Key	13	Isaac Likekele	4	8,409
N16			EASTERN ILLINOIS	W	65-43	3-0	B. Sensabaugh	20	Yaakema Rose	17	Zed Key	14	Isaac Likekele	3	8,350
													Bruce Thornton	3	
													Roddy Gayle Jr.	3	
N21			vs San Diego State ¹												
N22			vs. TBD ¹												
N23			vs. TBD ¹												
N30			at Duke ²												
D3			ST. FRANCIS												
D8			RUTGERS*												
D17			vs. North Carolina ³												
D21			MAINE												
D29			ALABAMA A&M												
J1			at Northwestern*												
J5			PURDUE*												
J8			at Maryland*												
J12			MINNESOTA*												
J15			at Rutgers*												
J18			at Nebraska*												
J21			IOWA*												
J24			at Illinois*												
J28			at Indiana*												
F2			WISCONSIN*												
F5			at Michigan*												
F6			NORTHWESTERN*												
F12			MICHIGAN STATE*												
F16			at Iowa*												
F19			at Purdue*												
F23			PENN STATE*												
F26			ILLINOIS*												
M1			MARYLAND*												
M4			at MIchigan State*												
M8-12			Big Ten Tournament	4											

CAPS - home game

* - Big Ten game

1 - Maui Invitational (Lahaina, Hawaii)

2 - ACC/Big Ten Challenge

3 - CBS Sports Classic (New York, N.Y.)

4 - Big Ten Tournament (Chicago, III.)

Rank = Associated Press / Coaches (at time of game)

SEASON / CAREER STATISTICS

-				Seaso	on Stat	istics					Career Statistics									
Player	GP-GS	GP-GS MIN/G FG% 3FG% FT% R/G A/G STL BLK PTS/G										MIN/G	FG%	3FG%	FT%	R/G	A/G	STL	BLK	PTS/G
BAUMANN, Co l by	1-0	2.6	.000	.000	.000	1.0	0.0	0	0	0.0	1-0	2.6	.000	.000	.000	1.0	0.0	0	0	0.0
ETZLER, Kalen	3-0	4.6	.000	.000	.000	2.0	0.0	0	0	0.0	3 - 0	4.6	.000	.000	.000	2.0	0.0	0	0	0.0
GAYLE JR., Roddy	3-0	17.8	.529	.667	1.000	2.0	2.3	2	2	8.0	3 - 0	17.8	.529	.667	1.000	2.0	2.3	2	2	8.0
HARDMAN, Bowen	2 - 0	3.6	.000	.000	.000	0.0	0.0	0	0	0.0	2 - 0	3.6	.000	.000	.000	0.0	0.0	0	0	0.0
HOLDEN, Tanner	3-0	17.5	.636	.500	.750	3.7	1.0	1	0	7.3	95-91	32.3	.531	.355	.746	6.8	2.2	114	22	15.8
KEY, Zed	3-3	22.4	.762	.500	.417	12.3	0.7	0	1	13.3	63-27	15.9	.595	.500	.552	4.8	0.4	9	47	6.8
LIKEKELE, Isaac	3-3	27.2	.444	.000	.333	8.0	4.3	3	3	5.7	117-113	31.2	.460	.271	.618	5.6	3.9	163	33	8.8
MCNEIL, Sean	3-3	25.7	.412	.400	1.000	2.7	1.0	1	1	6.3	92-58	26.4	.404	.369	.862	2.0	0.9	48	7	10.0
OKPARA, Fe l ix	3-0	15.7	.556	.000	.000	3.0	0.3	1	4	3.3	3-0	15.7	.556	.000	.000	3.0	0.3	1	4	3.3
SENSABAUGH, Brice	3-0	17.6	.500	.357	.750	5.7	0.3	1	0	17.0	3-0	17.6	.500	.357	.750	5.7	0.3	1	0	17.0
SPENCER, Owen	2-0	3.0	.333	.000	.000	1.5	0.0	0	0	1.0	25-0	7.3	.286	.000	.462	1.8	0.2	1	5	0.9
SUEING, Justice	3-3	23.0	.419	.182	.818	3.0	1.3	3	2	12.3	99 - 95	31.0	.445	.309	.742	5.5	1.6	133	38	12.8
THORNTON, Bruce	3-3	23.2	.385	.286	1.000	3.0	3.0	0	0	5.3	3-3	23.2	.385	.286	1.000	3.0	3.0	0	0	5.3

Sc	or	in	g

			Seas	on Sta	tistics						Car	eer Sta	atistics			
Player	FG-FGA	FG%	3FG-3FGA	3FG%	FT-FTA	FT%	PTS	PTS/G	FG-FGA	FG%	3FG-3FGA	3FG%	FT-FTA	FT%	PTS	PTS/G
BAUMANN, Co l by	0-0	.000	0-0	.000	0-0	.000	0	0.0	0-0	.000	0-0	.000	0-0	.000	0	0.0
ETZLER, Kalen	0-3	.000	0-3	.000	0-0	.000	0	0.0	0-3	.000	0-3	.000	0-0	.000	0	0.0
GAYLE JR., Roddy	9-17	.529	4-6	.667	2-2	1.000	24	8.0	9-17	.529	4-6	.667	2-2	1.000	24	8.0
HARDMAN, Bowen	0-1	.000	0-1	.000	0-0	.000	0	0.0	0-1	.000	0-1	.000	0-0	.000	0	0.0
HOLDEN, Tanner	7 - 11	.636	2 - 4	.500	6 - 8	.750	22	7.3	520 - 979	.531	43 - 121	.355	420 - 563	.746	1503	15.8
KEY, Zed	16 - 21	.762	3-6	.500	5 - 12	.417	40	13.3	172 - 289	.595	3-6	.500	79 - 143	.552	426	6.8
LIKEKELE, Isaac	8-18	.444	0-2	.000	1-3	.333	17	5.7	391-850	.460	19-70	.271	231-374	.618	1032	8.8
MCNEIL, Sean	7-17	.412	4-10	.400	1-1	1.000	19	6.3	308-762	.404	159-431	.369	144-167	.862	919	10.0
OKPARA, Fe l ix	5-9	.556	0-0	.000	0-0	.000	10	3.3	5-9	.556	0-0	.000	0-0	.000	10	3.3
SENSABAUGH, Brice	17-34	.500	5-14	.357	12-16	.750	51	17.0	17-34	.500	5-14	.357	12-16	.750	51	17.0
SPENCER, Owen	1-3	.333	0-0	.000	0-0	.000	2	1.0	8-28	.286	0-4	.000	6-13	.462	22	0.9
SUEING, Justice	13-31	.419	2-11	.182	9-11	.818	37	12.3	424-952	.445	101-327	.309	319-430	<u>.</u> 742	1268	12.8
THORNTON, Bruce	5 - 13	.385	2 - 7	.286	4-4	1.000	16	5.3	5-13	.385	2 - 7	.286	4-4	1.000	16	5.3

			S	eason S	tatistic	c					ſ	areer S	tatistic	5		
Player	O-REB	D-REB	_	PF	FO	<u> </u>	то	A/TO	O-REB	D-REB		PF	FO	<u> </u>	то	A/TO
BAUMANN, Colby	1	0	1	0	0	0	0	0.0	1	0	1	0	0	0	0	0.0
ETZLER, Kalen	0	6	6	3	0	0	2	0.0	0	6	6	3	0	0	2	0.0
GAYLE JR., Roddy	2	4	6	8	0	7	4	1.8	2	4	6	8	0	7	4	1.8
HARDMAN, Bowen	0	0	0	0	0	0	0	0.0	0	0	0	0	0	0	0	0.0
HOLDEN, Tanner	2	9	11	5	0	3	5	0.6	217	433	650	198	6	210	182	1.2
KEY, Zed	14	23	37	5	0	2	3	0.7	119	186	305	134	0	26	60	0.4
LIKEKELE, Isaac	5	19	24	3	0	13	5	2.6	145	511	656	229	4	454	273	1.7
MCNEIL, Sean	3	5	8	3	0	3	2	1.5	29	156	185	98	0	85	73	1.2
OKPARA, Fe l ix	1	8	9	6	0	1	2	0.5	1	8	9	6	0	1	2	0.5
SENSABAUGH, Brice	4	13	17	2	0	1	6	0.2	4	13	17	2	0	1	6	0.2
SPENCER, Owen	2	1	3	0	0	0	1	0.0	13	31	44	21	0	6	7	0.9
SUEING, Justice	3	6	9	1	0	4	8	0.5	146	398	544	232	4	155	187	0.8
THORNTON, Bruce	0	9	9	4	0	9	6	1.5	0	9	9	4	0	9	6	1.5

OHIO STATE GAME-BY-GAME STATS

				Tota	1	3-Pointe	ers	Free th	rows		Rebo	ounds	5							
Opponent	Date	Score		FG-FGA	РСТ	3FG-3FGA	РСТ	FT-FTA	РСТ	OFF	DEF	тот	AVG	PF	Α	то	BLK	STL	PTS	AVG
Robert Morris	11/07/2022	91-53	W	34-61	.557	10-21	.476	13-21	.619	14	34	48	48.0	14	18	14	5	6	91	91.0
Charleston So.	11/10/2022	82-56	W	31-60	.517	4-15	.267	16-18	.889	14	33	47	47.5	11	11	14	2	2	82	86.5
Eastern III.	11/16/2022	65-43	W	23-57	.404	8-28	.286	11-18	.611	10	42	52	49.0	15	14	17	6	4	65	79.3
Total		238		88-178	.494	22-64	.344	40-57	.702	38	109	147	49.0	40	43	45	13	12	238	79.3
Opponents		152		58-192	.302	13-66	.197	23-42	.548	33	59	92	30.7	48	18	33	3	16	152	50.7

Ohio St. Averages

Games Played	Points/ game	FG Pct	3FG Pct	FT Pct	Rebounds/ game	Assists/ game	Turnovers/ game	Assist/Turnover ratio	Steals/ game	Blocks/ game
3	79.3	49.4	34.4	70.2	49.0	14.3	15.0	1.0	4.0	4.3

OPPONENT GAME-BY-GAME STATS

			Tota	a	3-Pointe	ers	Free th	rows		Rebo	ounds	5							
Opponent	Date	Score	FG-FGA	РСТ	3FG-3FGA	РСТ	FT-FTA	РСТ	OFF	DEF	тот	AVG	PF	Α	то	BLK	STL	PTS	AVG
Robert Morris	11/07/2022	91-53 W	20-63	.317	4-24	.167	9-17	.529	13	14	27	27.0	16	6	11	1	5	53	53.0
Charleston So.	11/10/2022	82-56 W	22-65	.338	5-22	.227	7-10	.700	11	17	28	27.5	13	6	9	2	3	56	54.5
Eastern III.	11/16/2022	65-43 W	16-64	.250	4-20	.200	7-15	.467	9	28	37	30.7	19	6	13	0	8	43	50.7
Total		152	58-192	.302	13-66	.197	23-42	.548	33	59	92	30.7	48	18	33	3	16	152	50.7
Ohio St.		238	88-178	.494	22-64	.344	40-57	.702	38	109	147	49.0	40	43	45	13	12	238	79.3

Opponents Averages

Games Played	Points/ game	FG Pct	3FG Pct	FT Pct	Rebounds/ game	Assists/ game	Turnovers/ game	Assist/Turnover ratio	Steals/ game	Blocks/ game
3	50.7	30.2	19.7	54.8	30.7	6.0	11.0	0.5	5.3	1.0

POINTS-REBOUNDS-ASSISTS

Opponent	Date	Score		0	1	2	4	10	13	14	15	23	24	34
opponent	Date	Score		HOLDEN, TAN	GAYLE JR.,	THORNTON,B	MCNEIL, SEA	SENSABAUGH	LIKEKELE,I	SUEING,JUS	HARDMAN,BO	KEY,ZED	ETZLER,KAL	OKPARA,FEL
Robert Morris	11/07/2022	91-53	W	12-3-0	7-3-3	3-2-4	6-0-2	17-9-1	9-9-6	20-2-2	0-0-0	13-10-0	0-2-0	4-2-0
Charleston So.	11/10/2022	82-56	W	2-5-2	9-1-1	8-0-2	13-6-0	14-4-0	4-5-4	11-3-1	0-0-0	17-13-1	0-3-0	2-4-0
Eastern III.	11/16/2022	65-43	W	8-3-1	8-2-3	5-7-3	0-2-1	20-4-0	4-10-3	6-4-1	DNP	10-14-1	0-1-0	4-3-1
-		-		42	44									
Opponent	Date													
	Date	Score		BAUMANN,CO	SPENCER,	ow								
Robert Morris	11/07/2022			BAUMANN,CC 0-1-0	SPENCER, 0-1-0	ow								
		91-53	W		· · ·	ow								

ANALYSIS STATISTICS

				Larges	t Lead			Time	e Led	Pa	int	Off	TOs	2nd C	hance	Fastb	oreak	Ber	nch
Date	Opponent	W/L	Score	OSU	Орр	Ties	LC	OSU	Орр	OSU	Орр	OSU	Орр	OSU	Орр	OSU	Орр	OSU	Орр
11/7/22	ROBERT MORRIS	W	91-53	40	2	-	2	37:04	2:01	44	22	11	11	16	7	11	0	40	14
11/10/22	CHARLESTON SO.	W	82-56	32	2	1	1	38:09	:42	50	20	12	10	18	6	7	0	29	23
11/16/22	EASTERN ILLINOIS	W	65-43	25	-	-	-	39:05	-	24	20	13	13	13	5	2	3	40	7

INDIVIDUAL SUPERLATIVES

		OHIO STATE		OPPONENT
Points	20	Justice Sueing vs Robert Morris (11/07/22) Brice Sensabaugh vs Eastern III. (11/16/22)	17	Enoch Cheeks vs Robert Morris (11/07/22) Yaakema Rose vs Eastern III. (11/16/22)
FGs Made	8	Justice Sueing vs Robert Morris (11/07/22) Zed Key vs Charleston So. (11/10/22)	7	Enoch Cheeks vs Robert Morris (11/07/22)
FG Attempts	14	Justice Sueing vs Robert Morris (11/07/22) Brice Sensabaugh vs Eastern III. (11/16/22)	16	Claudell Harris Jr. vs Charleston So. (11/10/22) Yaakema Rose vs Eastern III. (11/16/22)
FG % (min 5 made)	1.000 (5-5)	Tanner Holden vs Robert Morris (11/07/22)	.500 (5-10)	Tahlik Chavez vs Charleston So. (11/10/22)
3-Pt FGs Made	3	Brice Sensabaugh vs Eastern III. (11/16/22)	3	Three times
3-Pt FG Attempts	7	Brice Sensabaugh vs Eastern III. (11/16/22)	7	Three times
3-Pt FG % (min 4 made)				
FTs Made	6	Brice Sensabaugh vs Robert Morris (11/07/22)	4	Sincere Malone vs Eastern III. (11/16/22)
FT Attempts	8	Brice Sensabaugh vs Robert Morris (11/07/22)	6	Three times
FT % (min 8 made)				
Rebounds	14	Zed Key vs Eastern III. (11/16/22)	7	Kinyon Hodges vs Eastern III. (11/16/22)
Assists	6	Isaac Likekele vs Robert Morris (11/07/22)	3	Claudell Harris Jr. vs Charleston So. (11/10/22) Kinyon Hodges vs Eastern III. (11/16/22)
Steals	3	Justice Sueing vs Robert Morris (11/07/22)	3	Sincere Malone vs Eastern III. (11/16/22) Yaakema Rose vs Eastern III. (11/16/22)
Blocked Shots	2	Isaac Likekele vs Robert Morris (11/07/22) Felix Okpara vs Eastern III. (11/16/22)	1	Three times
Turnovers	5	Justice Sueing vs Eastern III. (11/16/22)	4	Sincere Malone vs Eastern III. (11/16/22)
Fouls	3	Four times	4	Four times
Minutes	30:21	Isaac Likekele vs Robert Morris (11/07/22)	35:02	Kinyon Hodges vs Eastern III. (11/16/22)

TEAM SUPERLATIVES

		OSU HIGH		OSU LOW		OPPONENT HIGH		OPPONENT LOW
Points	91	ROBERT MORRIS (11/07/22)	65	EASTERN ILL. (11/16/22)	56	CHARLESTON SO. (11/10/22)	43	EASTERN ILL. (11/16/22)
FGs Made	34	ROBERT MORRIS (11/07/22)	23	EASTERN ILL. (11/16/22)	22	CHARLESTON SO. (11/10/22)	16	EASTERN ILL. (11/16/22)
FG Attempts	61	ROBERT MORRIS (11/07/22)	57	EASTERN ILL. (11/16/22)	65	CHARLESTON SO. (11/10/22)	63	ROBERT MORRIS (11/07/22)
FG %	.557 (34-61)	ROBERT MORRIS (11/07/22)	.404 (23-57)	EASTERN ILL. (11/16/22)	.338 (22-65)	CHARLESTON SO. (11/10/22)	.250 (16-64)	EASTERN ILL. (11/16/22)
Single Half FG %	.600 (18-30)	ROBERT MORRIS (11/07/22)	.310 (9-29)	EASTERN ILL. (11/16/22)	.382 (13-34)	CHARLESTON SO. (11/10/22)	.250 (8-32)	EASTERN ILL. (11/16/22)
3-PT FGs Made	10	ROBERT MORRIS (11/07/22)	4	CHARLESTON SO. (11/10/22)	5	CHARLESTON SO. (11/10/22)	4	ROBERT MORRIS (11/07/22) EASTERN ILL. (11/16/22)
3-PT FG Attempts	28	EASTERN ILL. (11/16/22)	15	CHARLESTON SO. (11/10/22)	24	ROBERT MORRIS (11/07/22)	20	EASTERN ILL. (11/16/22)
3 PT FG %	.476 (10-21)	ROBERT MORRIS (11/07/22)	.267 (4-15)	CHARLESTON SO. (11/10/22)	.227 (5-22)	CHARLESTON SO. (11/10/22)	.167 (4-24)	ROBERT MORRIS (11/07/22)
FTs Made	16	CHARLESTON SO. (11/10/22)	11	EASTERN ILL. (11/16/22)	9	ROBERT MORRIS (11/07/22)	7	CHARLESTON SO. (11/10/22) EASTERN ILL. (11/16/22)
FT Attempts	21	ROBERT MORRIS (11/07/22)	18	CHARLESTON SO. (11/10/22) EASTERN ILL. (11/16/22)	17	ROBERT MORRIS (11/07/22)	10	CHARLESTON SO. (11/10/22)
FT %	.889 (16-18)	CHARLESTON SO. (11/10/22)	.611 (11-18)	EASTERN ILL. (11/16/22)	.700 (7-10)	CHARLESTON SO. (11/10/22)	.467 (7-15)	EASTERN ILL. (11/16/22)
Rebounds	52	EASTERN ILL. (11/16/22)	47	CHARLESTON SO. (11/10/22)	37	EASTERN ILL. (11/16/22)	27	ROBERT MORRIS (11/07/22)
Assists	18	ROBERT MORRIS (11/07/22)	11	CHARLESTON SO. (11/10/22)	6	Three times		
Steals	6	ROBERT MORRIS (11/07/22)	2	CHARLESTON SO. (11/10/22)	8	EASTERN ILL. (11/16/22)	3	CHARLESTON SO. (11/10/22)
Blocked Shots	6	EASTERN ILL. (11/16/22)	2	CHARLESTON SO. (11/10/22)	2	CHARLESTON SO. (11/10/22)	0	EASTERN ILL. (11/16/22)
Turnovers	17	EASTERN ILL. (11/16/22)	14	ROBERT MORRIS (11/07/22) CHARLESTON SO. (11/10/22)	13	EASTERN ILL. (11/16/22)	9	CHARLESTON SO. (11/10/22)
Fouls	15	EASTERN ILL. (11/16/22)	11	CHARLESTON SO. (11/10/22)	19	EASTERN ILL. (11/16/22)	13	CHARLESTON SO. (11/10/22)
DQ's								

2022-23	HALF HIGHS AND	LOWS			
	Ohio	State		Орро	onent
	High	Low		High	Low
1st Half	46 (11/10/22)	26 (11/16/22)	1st Half	28 (11/7/22)	20 (11/16/22)
2nd Half	49 (11/7/22)	36 (11/10/22)	2nd Half	34 (11/10/22)	23 (11/16/22)

2022-23	POI		IEEER	RENTIALS Under Ho	ltmann	22-23
				1 point games	3-3	0-0
Margin	22	26	38	5 or fewer points	17-17	0-0
Wins	1	1	1	6-10 points 11-15 points	28-17 22-13	0-(0-(
Losses				16-20 points	15-6	0-0
				21+ points	27-3	3-(

OHIO	STAT	ER	ECO	RD \	WHI	EN

DAY Under Ho	Itmann 2	22-23
On Monday	9-0	1-0
On Tuesday	14-4	0-0
On Wednesday	17-8	1-0
On Thursday	16-11	1-0
On Friday	10-5	0-0
On Saturday	23-11	0-0
On Sunday	21-17	0-0
MONTH Under Ho	ltmann 2	22-23
In November	27-6	3-0
In December	25-5	0-0
In January	22-17	0-0
In February	25-13	0-0
In March	10-15	0-0
OVERTIME Under Ho	ltmann 2	22-23
At home	1-1	0-0
On road	2-0	0-0
Neutral site	1-3	0-0
	- 14	22.22
HALVESUnder HLeading at halftime	90-14	22-23 3-0
Trailing at halftime	90-14 15-41	0-0
Tied at halftime	4-1	0-0
		00
VS. RANKED Under Ho		22-23
vs. ranked team at home	9-6	0-0
vs. ranked team on road	7-11	0-0
vs. ranked team on neutral site	5-9	0-0
REBOUNDS Under Ho	ltmann 2	22-23
OSU has more rebounds	85-20	3-0
OSU has fewer rebounds	23-32	0-0
Rebounds are tied	2-3	0-0
ASSISTS Under Ho	ltmann 2	22-23
OSU has 15 or more	56-11	1-0
OSU has 20 or more	10-0	0-0
Allow 9 or fewer	30-10	2-0
TURNOVERS Under Ho	ltmann 2	22-23
OSU has 10 or fewer	31-14	0-0
OSU has fewer than opponent	47-17	0-0
Force 15 or more	22-11	0-0
BLOCKS Under H OSU has 5 or more	oltman 2 41-9	22-23 2-0
OSU has 0 blocks	3-4	2-0 0-0
Opponent has 5 or more	16-18	0-0
opponent has 5 of more	10-10	0-0

STEALS Under H	oltmann 2	22-23
OSU has 10 or more	7-0	0-0
OSU has 5 or more	66-31	1-0
Opponent has 10 or more	4-7	0-0
EXTRA POSSESSION Under H	loltmann 2	22-23
OSU has more rebounds & fewer turnovers	43-10	0-0
	43-10	0-0
	oltmann 2	
OSU scores 49 or fewer OSU scores 50-59	0-2 2-14	0-0 0-0
OSU scores 60-69	19-26	1-0
OSU scores 70-79	41-11	0-0
OSU scores 80-89	33-3	1-0
OSU scores 90-99	13-0	1-0
OSU scores 100+	2-0	0-0
OPP POINTS Under H	oltmann 2	22-23
Opponent scores 49 or fewer	11-0	1-0
Opponent scores 50-59	31-0	2-0
Opponent scores 60-69	42-16	0-0
Opponent scores 70-79	19-27	0-0
Opponent scores 80-89	7-9 0-4	0-0 0-0
Opponent scores 90-99 Opponent scores 100+	0-4	0-0
	0-0	0-0
SHOOTING % Under H		22-23
OSU shoots 50% or better (FG)	45-5	2-0
OSU shoots 40% or better (3FG) OSU shoots 80% or better (FT)	44-12	1-0
Opp shoots under 40% (FG)	39-14 53-12	1-0 3-0
Opp shoots under 30% (1G)	45-12	3-0
	oltmann 2 42-9	22-23
OSU makes 10 or more OSU makes 5 or fewer	42-9 22-18	1-0 0-0
Opponent makes 5 or fewer	28-12	3-0
	2012	50
FT ATTEMPTS Under H		22-23
OSU attempts more FT	76-18	3-0
OSU attempts fewer FT	31-34	0-0
STARTING LINEUP		22-23
Thornton, McNeil, Likekele, Sue	eing, Key	3-0

3	PLAYER	Career 2	02-23
3 0 0 0 3	Eugene Brown III Scores 5 or more points Makes multiple three-pointers Grabs 4 or more rebounds	5-4 3-0 7-5	0-0 0-0 0-0
С	Isaac Likekele Grabs 6 or more rebounds Has 5 or more assists		2-0 1-0
3 0 0 0 0 0 0 0 0	Brice Sensabaugh Scores 10 or more points Scores 20 or more points Grabs 6 or more rebounds Has 5 or more assists		3-0 1-0 1-0 1-0
3 0 0 0 0 0 0 0 0 0 0 0 0 0 0 0 0 0 0 0	Justice Sueing Scores 10 or more points Scores 20 or more points Makes multiple three-pointers Grabs 10 or more rebounds Records a double-double Has 3 or more steals Has 3 or more assists	15-4 1-1 3-3 5-0 4-0 4-0 4-2	2-0 1-0 0-0 0-0 1-0 0-0
2 3 3 2 2 2 2 2 2 2 2 2 2 2 2 2 2 2 2 2	Zed Key Scores 10 or more points Grabs 10 or more rebounds Records a double-double Makes a three-pointer Has 2 or more blocks	17-2 5-2 4-1 2-0 9-2	3-0 3-0 3-0 2-0 0-0
3 0 0 0 3 0			
3			

THE LAST TIME OHIO STATE...

SCORING Team

100 Points Scored vs. Big Ten 120 Points Scored 50 or Fewer Points Scored vs. Big Ten

Half

50 Points Scored at Halftime vs. Big Ten 50+ Points Scored in Both Halves 60 Points Scored in Both Halves 50 Points Scored in Either Half vs. Big Ten 60 Points Scored in Either Half vs. Big Ten 10 or Fewer Pts Scored before Half 15 or Fewer Pts Scored before Half 20 or Fewer Pts Scored during a Half vs. Big Ten 30+ point improvement 1st to 2nd half/W 30+ point improvement 1st to 2nd half/W

Individual

40 Points by a Player vs. Big Ten 30 Points by a Player vs. Big Ten Double-Double in 1st Half Double-Double in 1st Half (Big Ten) Triple-Double (Pts./Rebs./Asts.) Double-Double (Pts./Asts.) vs. Big Ten 2+ Double-Doubles, game

Double-Double off the bench Two Players with 20+ Points Two Freshmen with 20+ Points

Back to Back Gms Two Players with 20 Pts

Three Players with 20 Points

Two Players with 25 Points

25 points in 1st half 25 points in either half vs. Big Ten 25+ pts in back to back games 25+ pts in 3 consecutive games

Player scored 20+ off the Bench

Player had 20+pts, 15+ Rebounds 5-Consecutive 20 pt. Games Scored 15+ consecutive pts in a game

Double Figures

Five Players in Double Figures

vs. Big Ten

Six Players in Double Figures

vs. Big Ten

Seven Players in Double Figures

Zero Players in Double Figures Five Starters in Double Figures

vs. Big Ten

Zero Starters in Double Figures

106, vs. Penn State (12/7/19) 106, vs. Penn State (12/7/19) 121, vs. George Mason (1/8/95) 50, at Northwestern (3/6/19) 50, at Northwestern (3/6/19)

50, vs. Northwestern (1/9/22) 51, vs. Northwestern (1/9/22) 52/50 vs. North Carolina A&T (11/12/10) 60, vs. Marshall (11/25/16) 50 (2nd), at No. 15 Illinois (2/24/22) 50 (2nd), vs. Penn State (12/7/19) 60 (2nd) vs. Penn State (12/7/19) 60 (2nd) vs. Penn State (12/7/19) 9, vs. Michigan State (2/7/96) 9, vs. Michigan State (2/7/96) 20 (1st) at Wisconsin (2/9/20) 431 (22/53 W, 75-56) vs. Youngstown State (12/18/18) +31 (16/47 L, 73-67 OT) vs. Wisconsin (3/10/19)

40, Jared Sullinger, vs. IUPUI (12/19/10) 42, Clark Kellogg, vs. Northwestern (1/15/81) 31, Malaki Branham at No. 15 Illinois (2/24/22) 31, Malaki Branham at No. 15 Illinois (2/24/22) Zed Key (13p/10r) vs. Charleston Southern (11/10/22) Jae'Sean Tate (13p/10r) vs. Wisconsin (2/23/17) JaQuan Lyle vs Rutgers (16p/12r/11a on 1/13/16) JaQuan Lyle (10p/11a) vs. Jackson St. (11/23/16) JaQuan Lyle (16p/12r/11a) vs. Rutgers (1/13/16) E.J. Liddell (23p/14r) vs. Oral Roberts (3/19/21) D. Washington Jr. (18p/10r) vs. Oral Roberts (3/19/21) Trevor Thompson (17p/17r) vs. Connecticut (12/10/16) Malaki Branham (31), E.J. Liddell (21) at No. 15 Illinois (2/24/22) D'Angelo Russell (23), Jae'Sean Tate (20) at Rutgers (2/8/15) J. Sullinger (30), D. Thomas (22) vs. Purdue (3/9/12), J. Sullinger (24), D. Thomas (22) vs. Michigan (3/10/12) Keita Bates-Diop (24), Kam Williams (20), C.J. Jackson (20) SDSU (3/15/18) David Lighty (26) and Jared Sullinger (26), vs. Florida (11/16/10) D'Angelo Russell (25) at Minnesota (1/6/15) Justin Ahrens (25-2nd/29 for game) vs. Iowa (2/26/19) Justin Ahrens (25-2nd/29 for game) vs. Iowa (2/26/19) E.J. Liddell (25) vs. Akron 11/9/21, (29) vs. Niagara 11/12/21 Keita Bates-Diop (27) at Iowa 1/4/18, (32) vs. MSU 1/7/18, (26) vs. Maryland 1/11/18 20, Duane Washington Jr. (20) vs. Purdue Fort Wayne (11/11/18) 23/15, E.J. Liddell at Minnesota (1/27/22) Deshaun Thomas (1/2-13/2013) 16 (half 2), JaQuan Lyle at Illinois (1/1/17) at Wisconsin (1/13/22); E.J. Liddell (18), Jamari Wheeler (11) Zed Key (10), Kyle Young (10), Malaki Branham (10) at Wisconsin (1/13/22); E.J. Liddell (18), Jamari Wheeler (11) Zed Key (10), Kyle Young (10), Malaki Branham (10) vs. Nebraska (1/14/20); A. Wesson (11), Young (10), K. Wesson (13), D.J. Carton (13), CJ Walker (18), E.J. Liddell (10) vs. Nebraska (1/14/20); A. Wesson (11), Young (10), K. Wesson (13), D.J. Carton (13), CJ Walker (18), E.J. Liddell (10) Bethune-Cookman (11/25/89) Jackson, Lee, Carter, Brown, Baker, Jent, Skelton vs. Illinois (1/24/96) vs. Morehead State (12/2/20); Justice Sueing (11), Kyle Young (10), E.J. Liddell (16), Duane Washington Jr. (11), CJ Walker (11) vs. No. 19 Michigan (3/1/20); A. Wesson (14), Muhammad (10), K. Wesson (14), CJ Walker (20), Washington Jr. (20) at Creighton (11/15/16)

FIELD GOALS 40 Field Goals

30 FGs in Back to Back games

in Overtime 20 or Fewer Field Goals vs. Big Ten 15 or Fewer Field Goals Starters Made 1st 15 Field Goals Att.

Team made 10-Consecutive FGs

Individual

Made 10+ consecutive 2 pt FGs Made 15+ consecutive 2 pt. FGs

10 Field Goals Made 10 Field Goals and Free Throws Made

Field Goal Attempts

40 or Fewer Attempts 70 Attempts 80 Attempts

Field Goal Percentage 70+ Percent Shooting

60+ Percent Shooting vs. Big Ten Back to Back Games 60+ Pct. Shooting

Five-Consecutive gms 50+ FG Pct.

50+ Percent Shooting vs. Big Ten 30 Percent Shooting or Less 70+ Percent Shooting (half). vs. Big Ten

Individual

Perfect from the field (min. 10 made)

THREE-POINTERS

10 3-Pointers vs. Big Ten 10 3-pointers in a half 15 3-Pointers Zero 3-Pointers Eight Players with a Made 3-pointer Three Players with 4 Made 3s in a game

Equal 3s and 2s More 3s than 2s

Three-Point Attempts

35 or More Attempts 30 or More Attempts 10 or Fewer Attempts

FREE THROWS Team

25 Made Free Throws vs. Big Ten 30 Made Free Throws Five or Fewer Made Free Throws vs. Big Ten 20 Consecutive Made Free Throws Final 15 points scored from FT line Perfect from FT line (min 15 made)

Attempts

10 or Fewer Free Throws Attempted 30 Free Throws Attempted vs. Big Ten 40 Free Throws Attempted 50 Free Throws Attempted

Individual

20 Consecutive Made FTs 30 Consecutive Made FTs 40 Consecutive Made FTs 40 (67), vs. Robert Morris (11/10/17) 34 (61), vs. Robert Morris (11/7/22); 31 (60) Charleston Southern (11/18/19); 30 (63), at Nebraska (1/2/22, 1ot) 18 (43), vs. Loyola Chicago (31/8/22) 17 (44), vs. Penn State (1/16/22) 15 (48), vs. West Virginia (12/29/19) vs. N. Florida (11/29/13); Scott (3-3), A. Williams (4-4), Smith Jr. (2-2), Craft (3-3), Ross (3-3)

vs. William & Mary (12/9/17); (6 2s/4 3s) 19:18-12:24 (2nd)

 K. Wesson vs Youngstown State (12/18/18)
 Deshaun Thomas vs. SC Upstate (6, 12/14/11) and South Carolina (11, 12/17/11)
 (14), Malaki Branham at No. 15 Illinois (2/24/22)
 (1/0, Kaleb Wesson at No. 15 Illinois (2/24/22)

37 (21), vs. Northwestern (1/29/11) 70 (36), vs. Bowling Green (11/15/21) 82 (45), vs. Marshall (11/25/16)

.714 (35-49), vs. Presbyterian (12/15/07) .600 (30-50), vs. No. 10 Villanova (11/13/19) .660 (31-47), at Wisconsin (12/2/17) .653 (32-49), vs. Marquette (11/18/14) .617 (37-60), UMass-Lowell (11/14/14) (11/29-12/14/13 vs. UNF (.692), vs. Maryland (.521), vs. CCSU (.527), vs. Bryant (.525), vs. NDSU (.529) .517 (31-60) vs. Charleston Southern (11/10/22) .547 (29-53) vs. Michigan State (3/3/22) .266 (17-64), at Northwestern (3/6/19) .708 (17-24/2nd) vs. High Point (12/29/18) .783 (18-23/1st) at Wisconsin (12/2/17)

10 (10), Jae'Sean Tate vs. Northeastern (11/19/17)

10 (21), vs. Robert Morris (11/7/22) 10 (23), vs. Minnesota (2/15/22) 12/18, (2) vs. Penn State (12/7/19) 16/34, at Nebraska (1/2/22) 0/11, at Indiana (3/2/14) vs. IUPUI (1/18/22) K. Wesson (4-6), Muhammad (4-5), Washington Jr. (4-6) vs. Penn State (W, 106-74) 8/8 at Indiana (1/6/22) 16/14 at Nebraska (1/2/22)

35 (14), vs. Purdue (1/19/21) 34 (16), at Nebraska (1/2/22) 9 (5), at Wisconsin (2/1/14)

26 (32) at No. 15 Illinois (2/24/22) 26 (32) at No. 15 Illinois (2/24/22) 30 (37), vs. Penn State (12/7/19) 5 (10), at Wisconsin (1/13/22) 20 (26-27) vs. Northwestern (1/9/22) vs. Stanford (11/24/17) W 79-71 16-16 vs. Penn State (1/25/18)

10 (6), vs. Minnesota (2/15/22) 32 (26) at No. 15 Illinois (2/24/22) 32 (26) at No. 15 Illinois (2/24/22) 42 (31), vs. Syracuse (3/24/12) 51 (38) vs. Ohio (11/12/13)

45, CJ Walker (11/29/20 to 1/31/21) 45, CJ Walker (11/29/20 to 1/31/21) 45, CJ Walker (11/29/20 to 1/31/21)

THE LAST TIME OHIO STATE ...

REBOUNDS Team

50 Rebounds vs. Big Ten 60 Rebounds

Individual

15 Rebounds 20 Rehounds 25 Rebounds Three Players with 10 Rebounds 12+ Rebounds before halftime

ASSISTS

Team 30 or More Assists 25 or More Assists vs. Big Ten Five or Fewer Assists

Individual

10 Assists 15 Assists Consecutive games with 10 or more

3 consecutive games with 10 or more

Most assists in back to back games

Most assists in 3 consecutive games

TURNOVERS

Team

Five or Fewer Turnovers vs. Big Ten

STEALS

Team 15 or More vs. Big Ten 10 or More vs. Big Ten 10+ in consecutive games 10+ in 3 consecutive games

0 steals

Individual

5 Steals 3 Players 3 or more

BLOCKS

10+ Blocks Team vs. Big Ten 0 Blocked Shots vs. Bia Ten 6 players with at least 1 block 7 players with at least 1 block 3 players with at least 3 blocks

Individual

5 Blocks 10 Blocks

PLAYER USAGE

Six Players Used Seven Players Used Playing 40 Minutes (non-OT) Playing 45 Minutes (OT) Played 50 Minutes (20T)

FOULS

Three Players Fouled Out

vs. Big Ten

52, vs. Eastern Illinois (11/16/22) 51, at Illinois (1/28/16) 61, vs. Marshall (11/25/16)

15, E.J. Liddell at Minnesota (1/27/22) 22, Herb Williams vs. Marshall (11/28/77) 30, Jerry Lucas (3/9/62) Carter, Jent, Robinson, vs. Tenn. State (12/17/90) 12, Trevor Thompson vs. Youngstown St. (12/20/16)

30, vs. VMI (11/23/11) 27, vs. Bowling Green (11/15/21) 25, vs. Maryland (1/11/18) 4, Michigan State (2/23/16)

10, Keyshawn Woods vs. UCLA (12/22/18) 16, Shannon Scott vs. Sacred Heart (11/23/14) Shannon Scott: 14 vs. Marguette (11/18/14); 16 vs. Sacred Heart (11/23/14) Shannon Scott: 11 vs UMass-Lowell (11/14/14); 14 vs. Marquette (11/18/14); 16 vs. Sacred Heart (11/23/14) 30, Shannon Scott: 14 vs. Marquette (11/18/14); 16 vs. Sacred Heart (11/23/14) 41, Shannon Scott: 11 vs UMass-Lowell (11/14/14); 14 vs. Marquette (11/18/14); 16 vs. Sacred Heart (11/23/14)

5 vs. Michigan State (1/5/19) 5 vs. Michigan State (1/5/19)

15. vs. Mercer (12/22/15) 17, vs. Michigan (2/5/05) 12, vs. Indiana (3/14/19) 12, vs. Indiana (3/14/19) 10 vs. Illinois (1/3/15); 10 at Minnesota (1/6/15) 10 vs High Point (12/10/14); 10 vs. Morehead St. (12/13/14); 18 vs. NC A&T (12/17/14) vs. Michigan (2/16/16)

5, Jamari Wheeler vs. Northwestern (1/9/22) Scott (3), Craft (3), Ravenel (3) vs. Minnesota (2/20/13)

10, at Wisconsin (1/12/17) 10, at Wisconsin (1/12/17) vs. Houston (3/24/19) vs. Maryland (1/18/19) vs. Nebraska (1/14/20) vs. North Carolina (12/20/14) Thompson (3), Bell (3), Bates-Diop (3) vs. Youngstown St. (12/20/16)

5. E.J. Liddell vs. Iowa (2/19/22) 11, Ken Johnson, vs. Iowa (2/9/00)

vs. Michigan State (2/21/10) vs. Akron (3/15/16) Andre Wesson vs. Illinois (3/5/20) Keita Bates-Diop at Indiana-OT (2/23/18) David Lighty, William Buford vs. Illinois-2ot (3/13/10)

A. Wesson, K. Wesson, Muhammad, vs. Michigan State (1/5/19) A. Wesson, K. Wesson, Muhammad, vs. Michigan State (1/5/19)

MARGIN OF VICTORY

40-Point Victory vs. Big Ten 30-Point Victory vs. Bia Ten 30+ Pt. Wins, Back-to-Back Home Games 80-48 (+32) vs. SEMO (12/17/19) 3 30-point Big Ten wins, season 50-Point Victory 60-Point Victory 70-Point Victory 80-Point Victory Halftime/Deficits 20+ Point Lead at Halftime vs. Big Ten 30-Point Lead at Halftime 30+ Deficit at Halftime 20+ Deficit at Halftime 10-Point Halftime Deficit Overcome 10-Point Deficit Overcome (any point) 20-Point Halftime Deficit Overcome 20-Point Deficit Overcome 15-19 Point Deficit Overcome

VS. RANKED OPPONENTS

Ohio State Played a Ranked Opponent Ohio State Win Ohio State Loss Ohio State Played an AP No. 1-Ranked Team Ohio State Win Ohio State Loss Ohio State Played an AP Top 5 Team Ohio State Win Ohio State Loss Ohio State Played an AP Top 10 Team Ohio State Win Ohio State Loss

OVERTIME

Overtime Game Ohio State Home Win Ohio State Home Loss Ohio State Neutral Win Ohio State Neutral Loss Ohio State Away Win Ohio State Away Loss Double Overtime Game Ohio State Win Ohio State Loss Triple Overtime Game Ohio State Win Ohio State Loss

ONE-POINT GAMES

Ohio State Home Win Ohio State Home Loss Ohio State Neutral Win Ohio State Neutral Loss Ohio State Away Win Ohio State Away Loss

OPENERS

Home Openers Ohio State Win Ohio State Loss Road Opener Ohio State Win Ohio State Loss Neutral Opener Ohio State Win

Ohio State Loss

107-61 (+46) vs. Purdue Fort Wayne (11/11/18) 102-62 (+40), vs. Northwestern (1/10/91) 91-53 (+38) vs. Robert Morris (11/7/22) 90-54 (+36) vs. Nebraska (12/30/20) 106-74 (+32) vs. Penn State (12/7/19) vs. Northwestern (87-54), Nebraska (71-40), at Nebraska (79-45) in 2012 97-43 (+54) vs. High Point (12/10/14) 100-40, vs. UT Martin (12/27/10) 116-44, vs. Chicago State (11/30/91) 88-2, vs. Ohio (2/6/1903)

46-22 (+24), vs. Charleston Southern (11/10/22) 49-26 (+23), at Wisconsin (12/2/17) 47-17 (+30), vs. Northeastern (11/19/17) 48-18 (-30) at Indiana (1/10/16) 45-21 (-24) at Penn State (2/15/18) -15, Duke (11/30/21), down 43-30, W 71-66 -11 at Iowa (2/4/21), down 61-50 14:29-2nd W 89-85 -20, vs. Penn State (3/3/01) -20, at No. 6 Purdue (1/30/22), down 52-32 14:35-2nd, L 78-81 -15, vs. Duke (11/30/21), 45-30 (19:36/2nd), W 71-66

86-83 at No 15 Illinois (2/24/22) 61-71, vs. No. 6 Villanova (3/20/22)

71-66, vs. No. 1 Duke (11/30/21) 81-68, vs. No. 1 Indiana (2/10/13)

71-66, vs. No. 1 Duke (11/30/21) 91-88 ot, vs. No. 3 Illinois (3/14/21)

71-66, vs. No. 1 Duke (11/30/21) 61-71, vs. No. 6 Villanova (3/20/22)

80-69, Indiana (2/21/22) 73-67, Wisconsin (3/10/19) 87-78, vs. Purdue (3/12/21 1ot) 75-72, vs. Oral Roberts (3/19/21 1ot) 87-79, at Nebraska (1/2/22 1ot) 72-68, at Michigan State (1/7/14)

80-78, at Indiana (2/23/18 2ot) 74-72, vs. Siena (3/20/09)

93-92, vs. Purdue (3/5/81) 97-96, vs. Rutgers (12/30/78)

67-66, Akron (11/9/21) 58-57, Nebraska (2/18/17) 68-67, vs. No. 4 Michigan (3/13/21) 69-68 vs. Penn State (3/2/18) 71-70, at Penn State (2/28/17) 71-70, at Northwestern (12/26/20)

91-53, vs. Robert Morris (11/7/22) 73-53, vs. Georgia Tech (12/16/03)

90-85, at Notre Dame (12/8/20) 65-71, at Xavier (11/18/21)

79-76, vs. Seton Hall (11/22/21) Rocket Mortgage Fort Myers Tip-off, Fort Myers, Fla. 86-59, vs. No. 17 Gonzaga (11/23/17) Veterans Coliseum, Portland, Oregon

THE LAST TIME AN OPPONENT...

SCORING Team

Scored 100 Points in OT Scored 120 Points Scored 50 or Fewer Points By a Big Ten Opponent

Half

50 Points Scored at Halftime 60 Points Scored at Halftime 50 Points Scored in Either Half By a Big Ten Opponent 60 Points Scored in Either Half 15 or Fewer Pts Scored before Half By a Big Ten Opponent 20 or Fewer Points Scored during a Half By a Big Ten Opponent

Individual

40+ Points by a Player 30+ Points by a Player Triple-Double (Pts./Reb./Asts.) Two Players with 20 Points

Three Players with 20 Points

Two Players with 25 Points

Player scored 20+ Points off the Bench

Double Figures

Five Players in Double Figures No. 15 Illinois (1/24/22); Plummer (26), Grandison (14), Cockburn (12), Frazier (12), Hawkins (10) By Big Ten Opponent Cockburn (12), Frazier (12), Hawkins (10) No. 3 Illinois (3/14/21); Cockburn (16), Frazier (10), Six Players in Double Figures

Dosunmu (16), Curbelo (16), Bezhanishvili (12), Williams (13) No. 3 Illinois (3/14/21); Cockburn (16), Frazier (10), By Big Ten Opponent Dosunmu (16), Curbelo (16), Bezhanishvili (12), Williams (13)

Zero Players in Double Figures Zero Starters in Double Figures

FIELD GOALS

30 Field Goals By Big Ten Opponent in OT 20 or Fewer Field Goals By Big Ten Opponent

20 or Fewer FGs in back to back games

By Big Ten Opponents

15 or Fewer Field Goals By Big Ten Opponent 1-5 2-pt FGs made in a half

Field Goal Attempts

40 or Fewer Attempts 70+ Attempts By Big Ten Opponent 80 Attempts 90 Attempts

Field Goal Percentage

70 Percent Shooting 60 Percent Shooting by Big Ten Opponent 50 Percent Shooting by Big Ten Opponent Under 30 Pct. Shooting by Big Ten Opponent Consecutive Opps. Under 30 Pct. Shooting

Under 20 Pct. Shooting Under 20 Pct. Shooting/Half

THREE-POINTERS

10 3-Pointers By Big Ten Opponent 17 3-Pointers Most By Big Ten Opponent Zero 3-Pointers By Big Ten Opponent

100, at Maryland (1/16/15) 113. LSU (2-OT) (1/15/10) 122, Indiana (2/2/59) 43, vs. Eastern Illinois (11/16/22) 45, vs. Minnesota (2/15/22)

54. Indiana (3/4/17) 61, Illinois (2/17/88) 50 (2), Michigan State (1/5/19) 50 (2), Michigan State (1/5/19) 63 (2), Penn State (2/16/98) 14, Stetson (11/18/19) 15, at Rutgers (1/14/18) 20 (1), vs. Eastern Illinois (11/16/22) 20 (2), vs. Minnesota (2/15/22)

- 43, Brandon Paul, Illinois (1/10/12) 30, Kevin Obanor, Oral Roberts (3/19/21 ot) Zavier Simpson (11p/10r/12a), Michigan (1/29/19) Fatts Russell (27), Eric Ayala (23), at Maryland (2/27/22) Ty Berry (23), Pete Nance (20), Chase Audige (20) Northwestern (1/9/22) Kevin Obanor (30), Max Abmas (29), Oral Roberts (3/19/21 ot) 21, Jaden Ivey, No. 6 Purdue (1/30/22)
- No. 15 Illinois (1/24/22); Plummer (26), Grandison (14),

Louisiana-Monroe (12/27/13) Rutgers (2/13/20), OSU win 72-66

> 30 (63), at No. 15 Illinois (2/24/22) 30 (63), at No. 15 Illinois (2/24/22)) 31 (75), Illinois (2-OT) (3/13/10) 16 (64), Eastern Illinois (11/16/22) 20 (57), No. 4 Michigan (3/13/21) 19 (42), Indiana (2/1/20) 20 (60), Michigan (2/4/20) 19 (42), Indiana (2/1/20) 20 (60), Michigan (2/4/20) 15 (56), vs. Loyola Chicago (3/18/22) 15 (53), at Illinois (2/15/14) 2 (17)-1st, at Cincinnati (11/7/18)

40 (13), IUPUI (1/18/22) 70 (25), Oral Roberts (3/19/21 ot) 77 (28), vs. Minnesota (3/11/21) 91 (36), George Mason (12/9/95) 91 (36), George Mason (12/9/95)

.733 (33-45), Michigan State (2/7/04) .667 (34-51), at Michigan State (3/5/16) .667 (34-51), at Michigan State (3/5/16) .532 (25-47), at Rutgers (2/9/22) .532 (25-47), at Rutgers (2/9/22) .250 (18-64), vs. Eastern Illinois (11/16/22) .283 (17-60), vs. Nebraska (12/30/20) .275 (14-51) Western Carolina (11/21/16); .295 (18-61) Jackson State (11/23/16) .185 (10-54) vs. La.-Monroe (12/27/13) .190 (4-21/2nd) IUPUI (1/18/22) OSU W 83-37

12 (25), at No. 15 Illinois (2/24/22) 12 (25), at No. 15 Illinois (2/24/22) 17 (35), UMBC (12/29/07) 16 (26), Purdue (2/7/98) 0/13. Minnesota (12/2/18) 0/13, Minnesota (12/2/18)

More 3s than 2s

Equal 3s and 2s Back to Back to Back with 10+ 3-pointers 10 (31) at Michigan (2/4/20);

Three-Point Attempts 40 or More Attempts

30 or More Attempts By Big Ten Opponent 25 or More Attempts By Big Ten Opponent 10 or Fewer Attempts By Big Ten Opponent

FREE THROWS

Team 25 Free Throws Made By Big Ten Opponent 30 Free Throws 5 or Fewer Made Free Throws By Big Ten Opponent Perfect from Foul Line (at least 10 made) 0 Free Throws

Attempts

5 or Fewer Free Throws Attempted By Big Ten Opponent 10 or Fewer Free Throws Attempted By Big Ten Opponent 30 Free Throws Attempted By Big Ten Opponent 40 Free Throws Attempted By Big Ten Opponent 0 free throws attempted

Individual

Perfect From Foul Line (min. 10 FTA) 20 Free Throws 15 Free Throws

REBOUNDS

Team 50 Rebounds 15 or Fewer Individual 10+ Rebounds 15+ Rebounds

Δςςιςτς

Team Five or Fewer Assists Individual 10 Assists By Big Ten Opponent 15 Assists

TURNOVERS Team

Five or Fewer Turnovers By Big Ten Opponent 25 Turnovers By Big Ten Opponent 30 Turnovers

Individual 10 Turnovers

STEALS

Team 10 or More By Big Ten Opponent

Individual 5 Steals by a Player 5 Steals by 2 players

BLOCKS

10+ Team By Big Ten Opponent Zero Blocked Shots By Big Ten Opponent 3 Consecutive Games 0 Blocks 4 Consecutive Games 0 Blocks

8/7, vs. Loyola Chicago (3/18/22) Back to Back teams with more 3s than 2s 10/9 at No. 5 Louisville (12/2/14); 11/7 vs. Colgate (12/6/14) 12 each. Towson (12/8/21) 12 (32) at Wisconsin (2/9/20)

> 43 (13) Citadel (11/19/17) 35 (11) Oral Roberts (3/19/21 ot) 32 (8) vs. Minnesota (3/11/21) 25 (12) at No. 15 Illinois (2/24/22) 25 (12) at No. 15 Illinois (2/24/22) 9, Jackson State (11/18/11) 5, Michigan State (2/15/11)

30 (37), Michigan State (1/5/19) 30 (37), Michigan State (1/5/19) 30 (37), Michigan State (1/5/19) 3 (10), vs. Loyola Chicago (3/18/22) 5 (6), at Michigan (2/12/22) 11/11, Michigan (3/6/22) 0 (0) Wisconsin (1/29/13)

5 (3), vs. Nebraska (1/14/20) 5 (3), vs. Nebraska (1/14/20) 10 (7), vs. Charleston Southern (11/10/22) 6 (5), at Michigan (2/12/22) 33 (23), No. 23 Florida (11/24/21) 32 (24), No. 3 Illinois (3/14/21) 46, Wisconsin (2/6/02) 46, Wisconsin (2/6/02) Wisconsin (1/29/13)

10-10, Xavier Johnson, Indiana (2/21/22) 20 (22), Glenn Robinson, Purdue (2/23/94) 16 (18), Devin Harris, Wisconsin (2/14/04)

53, vs. North Carolina (12/20/14) 14, Presbyterian (12/15/07)

10, DeVante' Jones, at Michigan (2/12/22) 15, Bruno Fernando, Maryland (1/18/19)

4, vs. No. 21 Seton Hall (11/22/21)

11, Alonzo Verge Jr., Nebraska (3/1/22) 11, Alonzo Verge Jr., Nebraska (3/1/22) 15, Tony Miller, Marquette (12/12/93)

4, vs. Nebraska (3/1/22) 4, vs. Nebraska (3/1/22) 25, Mercer (12/22/15) 27, Nebraska (1/21/12) 33, Denver (12/7/00)

10, Corey Hemphill, Tennessee Tech (11/24/98)

13, vs. No. 23 Florida (11/24/21) 11, at Indiana (1/11/20)

5, Carlos Jurgens, Oral Roberts (3/19/21 ot) 5, Jamari Wheeler, Josh Reaves, Penn State (2/7/19)

12, Minnesota (1/8/17) 12, Minnesota (1/8/17) vs. Eastern Illinois (11/16/22) vs. Maryland (2/6/22) Mercer, SCSU, Minnesota (2015-16) Mercer, SCSU, Minnesota, Illinois (2015-16)

THE LAST TIME AN OPPONENT...

Individual 5 Blocks

PLAYER USAGE

Six Players Used Seven Players Used Playing 40 Minutes (non-OT)

FOULS

Three Players Fouled Out Four Players Fouled Out

Five Players Fouled Out

MARGIN OF VICTORY

30-Point Victory 40-Point Victory By Big Ten Opponent

Halftime/Deficits

30-Point Lead at Halftime 20-Point Lead at Halftime By Big Ten Opponent Comeback Win down 10+ at half Comeback Win After Trailing by 10+ Trailed OSU by 25+ (any point) Trailed OSU by 35+ (any point) Trailed OSU by 40+ (any point)

MISCELLANEOUS-Ohio State

30+ Ohio State Bench Points by Opponent 40+ Bench Points by Opponent 50+ Bench Points 60+ Points in the Paint 50+ Points in the Paint 10+ lead any point (Holtmann era) vs. Big Ten OSU when down 10+ (Holtmann era) vs. Big Ten 20+ lead any point (Holtmann era) 30+/40+ lead any point (Holtmann era) 20+ Made FTs, Both Teams

10+ Players Score 10+ Offensive Rebounds-Ind.

10 Steals and 10 Blocks 10 Assists and 10 Blocks vs. Big Ten 10 Assists and 10 Steals vs. Big Ten 10 Asts., 10 Steals, 10 Blocks 20 Assists and 10 Blocks

20 Assists and 10 Steals vs. Big Ten

20 Asts., 10 Steals, 10 Blocks vs. Big Ten

25+ Rebound Margin 25+Point Differential 1st to 2nd half 30+ FGs, 10+ 3s, 30 FTs in a game 10 Players with 10+ mins in a game 10 Players with 2+ Rebs in a game OSU more FT pts than 2-pt basket pts.

OSU player more assists than opponent OSU player with assists equal to opponent OSU player made 1st career FGA OSU player 1st made career FGA (3 ptr) OSU player outscores opp. in a half OSU player ties opp in total rebounds

5, Trayce Jackson-Davis, at Indiana (1/6/22)

Villanova (2/18/04) Northwestern (1/29/11) Jamison Battle, at Minnesota (1/27/22)

F. Howard, D. Marek, S. Bourama-Syracuse (11/28/18) Ndour, J. Smith, R. Johnson, Setty, Hall-Ohio (11/12/13) Ndour, J. Smith, R. Johnson, Setty, Hall-Ohio (11/12/13)

86-51 (+35), at Purdue (3/2/19) 112-71 (+41), BYU (12/22/65) 111-64 (+47), Illinois (2/10/56)

48-18, Indiana (1/10/16) 48-20, at Purdue (3/2/19) 48-20, at Purdue (3/2/19) 12 (36-24) at Virginia (11/30/16) W 63-61 13 (20-7), 1st 9:27, vs. Penn State (3/10/22) W 71-68 25 (W 57-32), 5:52 (2) 65-43, vs. Eastern Illinois (11/16/22) 40 (W 91-53), 1:42 (2) 91-51, vs. Robert Morris (11/7/22) 40 (W 91-53), 1:42 (2) 91-51, vs. Robert Morris (11/7/22) 46 (W 83-37), :20 (2) 83-37, vs. IUPUI (1/18/22)

40, vs. Eastern Illinois (11/16/22) 33, vs. No. 6 Purdue (1/30/22) 40, vs. Eastern Illinois (11/16/22) 42, vs. Rutgers (2/13/20) 53 vs. Purdue Fort Wayne (11/11/18) 66 vs. Robert Morris (11/10/17) 50 vs. Charleston Southern (11/10/22) 93-7 53-4 12-42 8-34 46-0 23-0/8-0 OSU (22-30), Illinois (24-32) Illinois (W. 91-88 ot 3/14/21) 10, vs. Charleston Southern (11/10/22) 11 (18 total), Jared Sullinger at NW (2/29/12) 10 (14 total), Terence Dials vs. UNH (12/28/04) 13/10 vs. Bryant (12/11/13) 17/11 vs. North Carolina (12/20/14) 13/13 vs. Michigan (2/6/07) 14/10 vs. Wisconsin (2/15/20) 14/10 vs. Wisconsin (2/15/20) 16/13/10 vs. Bryant (12/11/13) 22/11 vs. St. Francis, Pa. (11/28/09) 22/12 vs. Indiana (3/14/19) 22/12 vs. Indiana (3/14/19) 22/12/11 vs. St. Francis, Pa. (11/28/09) 35 (63-28) 15:31 (2) at Wisconsin (12/2/17) 26, (48-22) at Minnesota (1/27/22) +28, vs. Minnesota (2/22/14) 18 pts 1st, 46 pts 2nd 31/14/30 vs. Penn State (12/7/19) 10, vs. IUPUI (1/18/22) 11 vs. Nebraska (12/30/20) 38 FTs (38-51), 13 2-pters (26 pts) vs. Ohio (11/12/13) CJ Walker (6) vs. SEMO (5) (12/17/19) Isaac Likekele (6) vs. Robert Morris (6) (11/7/22) Roddy Gayle Jr. (3 pt) vs. Robert Morris (11/7/22) Zed Key vs. Robert Morris (11/7/22) D. Thomas (18 pts) vs. Nebraska (17) (1/2/13) (1st) Jared Sulligner (18 rebs.), NW 18 rebs. at NW (2/29/12)


OSU 0 bench points at Maryland (2/11/17) OSU More TOs than FGs vs. Michigan State (2/11/12), 15 TOs, 14 FGs OSU Win when trailing at 5:00 (2nd half) at Nebraska (1/2/22), -3 (65-62), W 87-79 OSU Loss when leading at 5:00 (2nd half) at Rutgers (2/9/22), +4 (60-56), L 66-64 vs. La.-Monroe (12/27/13), 1st 12-0, 2nd 15-0 OSU started each half with a 12-0 run 2 OSU players outscore opponent vs. La.-Monroe (12/27/13), 32 (Smith Jr.-17, Ross-15), ULM 31 (OSU W 71-31) at No. 10 Wisconsin (W, 74-62) Jan. 23, 2021 Back-to-Back Road Wins vs. AP Top 15 at No. 8 Iowa (W, 88-85), Feb. 4, 2021 at No. 10 Wisconsin (W. 74-62) Jan. 23, 2021 Back-to-Back Road Wins vs. AP Top 25 at No. 8 Iowa (W, 88-85), Feb. 4, 2021 Back-to-Back Home Wins vs. AP Top 25 vs. No. 1 Duke (W, 71, 66, 11/30/21), vs. No. 22 Wisconsin (W, 73-55, 12/11/21) 4-Consecutive Road Wins vs. AP Top 15 at No. 15 Rutgers (W, 79-68) Jan. 9, 2021 at No. 14 Illinois (W, 87-81) Jan. 16, 2021 at No. 10 Wisconsin (W, 74-62) Jan. 23, 2021 at No. 8 Iowa (W, 88-85), Feb. 4, 2021 5-Consecutive Road Wins in the Big Ten at No. 15 Rutgers (W, 79-68) Jan. 9, 2021 at No. 14 Illinois (W, 87-81) Jan. 16, 2021 at No. 10 Wisconsin (W, 74-62) Jan. 23, 2021 at No. 8 Iowa (W, 88-85), Feb. 4, 2021 at Maryland (W, 73-65), Feb. 8, 2021 Two 25-pt wins vs. Top 10 in a season vs. No. 10 Villanova (W, 76-51, 11/13/19); at No. 7 North Carolina (W, 74-49, 12/4/19) OSU went on 20-0 run vs. Illinois State (11/25/20) (22-0 in 1st half over 13:36) 10:41 vs. Stetson (11/18/19) 16:37-5:57 of Held Opponent Scoreless for 10+ Mins 1st half vs. Big Ten 11:31 vs. Illinois (2/4/18), last 10:11 (1st), 1st 1:20 (2nd) OSU with 0 Fast Break Points at No. 15 Illinois (2/24/22) OSU with 0 pts. off opp. Turnovers vs. Providence (11/17/16) 40/25 vs. Eastern Illinois (11/16/22) OSU Bench outscores Starters OSU Player was B1G POW E.J. Liddell (12/13/21) Malaki Branham (2/28/22)

OSU Player was B1G FOW Malaki Branham (2/28/22) OSU Player was both B1G POW and FOW D'Angelo Russell (1/26/15)

MISCELLANEOUS-Opponent

La.-Monroe (12/27/13) 0 Pts off Turnovers Big Ten Michigan State (3/16/13) More TOs than FGs IUPUI (1/18/22), 21 TOs, 13 FGs Minnesota (2/20/13), 24 TOs, 14 FGs Big Ten Nebraska (1/21/12) 27 TOs, 13 FGs 2X more TOs than EGs Both Teams 0 bench points Ohio State at Illinois (1/10/12) Both Teams 0 blocks Ohio State vs. Illinois (2/4/18) 0 Fast Break Pts. Charleston Southern (11/10/22) Both Teams 0 Fast Break Pts. Ohio State vs. Rutgers (3/8/17) 0 Bench Points Purdue (2/7/18) More Bench Points than Starters IUPUI (1/18/22), 20 bench/17 starters) No player with more than 2 FGs La.-Monroe (12/27/13) Both an OSU an OPP player with 10+ assists 12, Shannon Scott (OSU); 10, Austin Williams, NC A&T (12/17/14)

GAME 1



41 74 12 23 7 10

2nd Fast

FG%

27.6

55.4

T/O Chance Break Bench

7 18

1st 2nd Total 23 34 57

46 55 101

Officials: Michael Griffith, Bill Ek, Larry Scirotto Off In

> 13 15 15 10

Paint

22 54

Totals....

Chaminade

Ohio State

Points

Chaminade Ohio State

Gayle Jr. Hardman Etzler Okpara Baumann Spencer TEAM

9 40 49 12

3pFG% 18.2

52.2

13 57

		JA	_	_						_	_						č	44							
e	R 1 , na (7 , Ohi	,884				7)1		COLO	NI	A	.9		 R(<u>O</u>	DE	BE	R S /alu	T T Ie (M A City	О ГЕ / Аге	R 7 RR ena (: , Ohi	IS 9,14		2	5	3 91
F	TP 2 9 12 9 12 2 3 7 0 1 0 0 0	0 2 1 1 0 0 0 0 0 0 0 0	0 1 3 1 1 2 3 0 3 0 0 0	1 1 0 0 0 0 0 0 0 0 0 0 0 0 0 0 0 0 0 0	2 1 0 2 0 1 0 0 0 0 0 0 0 0	MP 22 18 26 27 29 15 19 13 11 10 2 5 3	02 11 05 12 32 01 13 20 21 22 23 24 31	J (0-1) Spear Walker Cheeks Last Corbin Wainwrig Jeffries Frascone Mayers Mayers Martina Ford O'Grady Arvanitis TEAM		f g g	F 3 4 7 1 1 1 0 0 1 0 1 0 20	G 8 8 15 5 12 5 0 0 2 2 3 2 1 63	3FG 0 2 0 3 3 7 0 1 0 6 1 3 0 0 0 0 0 0 0 0 0 0 0 0 1 0 0 0 0 1 4 24	1 2 0 1 0 2 0 0 3 0 0 0 0 0 0 0	4 0 1 0 2 0 0 4 0 0 0 0	0 3 4 0 2 0 0 0 0 1 0 0 0 3 1 3 1 3 1 3 1 1 1 1 1 1 1 1 1 1 1 1 1	D 2 2 2 4 0 1 1 0 1 0 1 0 0 1	T 5 6 2 6 0 1 1 0 2 0 1 0 0 3 27	PF 2 3 2 4 1 1 0 0 2 1 0 0 0 0 16	TP 7 10 17 3 2 5 0 0 5 0 2 2 0 5 0 2 2 0	A 0 0 0 0 0 0 0 0 0 0 0 0 0 0 0 0 0 0 0	T 1 1 2 3 0 1 0 0 1 0 1 0 1 11	0 1 0 0 0 0 0 0 0 0 0 0 0	100100110100	MP 28 22 32 19 35 15 2 2 19 5 17 2 2 200
)	57	5	15	3	62	200								19	17	13	14	21			6			5 z	200
-	TP 8 15 2 9 10 25 14 12 0 4 2 0	3 0 11 2 3 1 3 0 0 0	2 2 1 0 1 0 1 0 1 0 1	1 1 0 0 0 1 1 0 0 3 0 0	$1 \\ 0 \\ 1 \\ 0 \\ 3 \\ 1 \\ 2 \\ 0 \\ 0 \\ 0 \\ 0 \\ 0 \\ 0 \\ 0 \\ 0 \\ 0$	MP 24 16 26 23 20 24 20 10 7 21 3 6 200	14 23 02 04 13 00 01 10 15 24 34 42 44	J (1-0) Sueing Key Thornton McNeil Likekele Holden Gayle Jr. Sensabau Hardman Etzler Okpara Baumann Spencer TEAM	ıgh	f g g	F 8 4 1 2 4 5 3 5 0 2 0 2 0 2 0 3 4	G 14 5 4 5 9 5 5 8 1 1 3 0 1 61	3FG 2 3 2 3 1 2 2 3 1 2 2 3 0 1 1 1 2 1 4 0 1 0 1 0 0 0 0 0 0 0 0 10 21	2 3 0 1 1 0 6 0 0 0 0 0 0 0	6 0 2 1 0 8 0 0 0 0	0 1 4 0 2 1 1 2 0 0 0 1 1 1 1 1 1 1 1	D 1 6 2 0 7 2 2 7 0 2 2 0 0 3 34	T 2 10 2 0 9 3 3 9 0 2 2 1 1 4 48	PF 0 2 1 2 1 1 2 2 0 1 2 0 0 1 2 0 0 1	TP 20 13 3 6 9 12 7 17 0 0 4 0 0 91	A 2 0 4 2 6 0 3 1 0 0 0 0 0 18	$ \begin{array}{c} 2 \\ 1 \\ 2 \\ 0 \\ 1 \\ 1 \\ 1 \\ 3 \\ 0 \\ 1 \\ 0 \\ 1 \\ 0 \\ 1 \\ 1 \end{array} $	0 0 1 2 0 0 0 0 0 0 0 0 0	3000200100000	MP 24 21 24 24 24 30 18 15 18 4 4 13 3 2 200
	FT% 69.2								1st	21	nd	To		1	G %		3pF	-G%	 /	FT%					
	70.0							ert Morris State	28 42	2 4		5: 9			31.7 5.7			6.7 7.6		52.9 61.9					
	Tir	ne	1a	ra	۵ct			cials: Steve								ourt			een	01.0					
	In L 1:! 36	ead 53		.ea 3 47	d			its ert Morris State	Pa 2	n 11111 22 14	Ţ)ff / O 1	2nd Chanc 7 16	e	Fa: Bre 0 11	ak	1	nch 4		In L 2	me .eac :01 :04		arge Lea 2 40	d	

				IOV	GA						
Car a				IOV	EMR						
			Ο.	IAR	LEST		<u>10.</u> N S	, <u>2</u> 0.	02	22 5	
	_	X	OF		STA			100		8	2
	5			V	alue City Colum						
CSU (1-1) 14 Kelly 34 Faye 04 Bryan 13 Chavez 22 Johnson 12 Harris Jr. 21 Dodd 24 Duhart Jr. 55 Berry TEAM	f g g	FG 4 7 1 5 1 6 5 10 1 11 6 16 0 0 2 5 2 5	3FG 0 0 1 3 0 2 3 7 0 2 0 4 0 0 0 1 1 3	FT 3 6 0 0 0 0 2 2 0 0 0 0 0 0 2 2 2 2	O D T 2 3 5 1 2 3 3 2 5 0 1 1 0 3 3 0 1 1 1 0 1 3 1 4 1 3 4 1 1	PF 1 4 0 1 3 2 0 0 2	11 3 2 13 4 12 0 4	A T 1 2 0 1 0 2 0 1 2 1 3 1 0 0 0 0 0 1	0 0 0 1 0	S 0 1 1 0 0 0 1 0	MP 27 33 25 28 23 29 4 16 15
Totals		22 65	5 22	7 10	11 17 28	13	56	69	2	3	200
OSU (2-0) 14 Sueing 23 Key 20 Thornton 04 McNeil 13 Likekele 00 Holden 01 Gayle Jr. 10 Sensabaugh 15 Hardman 24 Etzler 34 Okpara 34 Okpara 34 Spencer TEAM	f g g	FG 3 7 8 10 2 3 5 10 2 4 0 2 3 5 6 12 0 0 0 1 1 4 1 2 31 60	3FG 0 3 0 0 0 1 2 5 0 0 0 1 1 1 1 3 0 0 0 1 0 0 0 1 1 4 15	FT 5 5 1 1 4 4 1 1 2 2 2 2 2 2 1 2 0 0 0 0 0 0 0 0 0 0 16 18	O D T 1 2 3 6 7 13 0 0 0 3 3 6 1 4 5 0 5 5 0 1 1 1 3 4 0 0 0 1 3 4 1 1 2 1 1 4 4 3 4	PF 0 1 0 1 3 3 0 0 1 2 0	11 17 8 13 4 2 9 14 0 2 2	A T 1 1 1 2 1 0 1 4 1 2 4 1 2 0 2 0 0 0 1 0 0 0 0 0 0	0 0 0 0 0 0 0 0 0 0 0 0 0 0 0 0 0 0 0	0 0 1 0 0 0 0 0 0 0 0 1 0	MP 21 23 24 21 19 20 18 4 6 19 4
Totals 1st	2.	nd Tot		16 18 FG%	14 33 47 3pFG%		82 FT%	11 14	2	Ζ.	200
Charleston So. 22 Ohio State 46 Officials: Brian Dor	3 3	4 50 6 83	5 2	33.8 51.7	22.7 26.7		70.0 88.9				
Points Pa Charleston So. 2	In aint 20	Off T/O 10 12	2nd Chance 6 18	Fas e Brea 0 7	st ak Bench 23 29		Tim In Le :42 38:0	ad 2	arg Lea 2 32	ad	

		EASTE OHIO	GAMI EMBER ERN ILL STATE alue City Are Columbus	16, 202 INOIS	2 <u>2</u> 43 65
EIU (0-4) 05 Malone f 11 Eliington f 04 Rose g 20 Donaldson g 20 Donaldson g 20 Bizimana 23 Rufino Bolis 24 Thomas 25 Luers 34 Hamlin TEAM Totals	$\begin{array}{cccc} 0 & 6 \\ 3 & 5 \\ 6 & 16 \\ 4 & 12 \\ 0 & 5 \\ 1 & 2 \\ 0 & 1 \\ 0 & 3 \\ 1 & 1 \\ 1 & 4 \\ 0 & 1 \\ 0 & 5 \end{array}$	3FG FT 0 3 4 6 0 0 1 2 3 0 0 0 1 2 3 0 2 3 0 2 3 0 2 0 0 0 1 2 3 0 2 0 0 0 1 2 3 0 2 0	O D T PF 1 2 3 4 0 6 6 1 0 7 7 2 0 3 3 0 0 7 7 0 0 1 1 3 0 0 0 0 0 1 1 0 1 0 1 1 0 0 0 3 0 1 1 0 2 0 2 1 0 0 1 1 3 3 6 9 28 37 19		S MP 3 25 0 17 3 29 2 36 0 20 0 7 0 9 0 10 0 14 0 3 0 10 0 11 0 9 8 200
OSU (3-0) 14 Sueing f 23 Key f 02 Thornton g 04 McNeii g 03 Likekele g 00 Holden 11 Gayle Jr. 10 Sensabaugh 24 Etzler 34 Okpara TEAM Totals	2 10 4 6 2 6 0 2 2 5 2 4 3 7 6 14 0 1 2 2	3FG FT 0 5 2 2 1 3 1 5 1 4 0 0 0 2 0 0 1 4 0 0 0 1 0 0 1 2 3 5 2 3 0 0 3 7 5 6 0 0 0 0 8 28 11 18	$ \begin{array}{c c c c c c c c c c c c c c c c c c c $	$\begin{array}{cccc} \textbf{TP} & \textbf{A} & \textbf{T} & \textbf{BS} \\ 6 & 1 & 5 & 1 \\ 10 & 1 & 1 & 1 \\ 5 & 3 & 3 & 0 \\ 0 & 1 & 1 & 0 \\ 4 & 3 & 3 & 1 \\ 8 & 1 & 0 & 0 \\ 8 & 3 & 1 & 1 \\ 20 & 0 & 1 & 0 \\ 0 & 0 & 0 & 0 \\ 4 & 1 & 2 & 2 \\ 65 & 14 & 17 & 6 \\ \end{array}$	S MP 0 24 0 25 0 23 0 29 1 29 1 15 2 19 0 17 0 4 0 15 4 200
Eastern III. 20	2nd Tota 23 43 39 65 s, Earl Walt	25.0 40.4	3pFG% 20.0 28.6 y Green	FT% 46.7 61.1	
PointsPainEastern III.20Ohio State24		2nd Fas thance Brea 5 3 13 2		Time Larg In Lead Lea 39:05 25	d



TANNER HOLDEN **SENIOR**

GUARD • 6-6 • 220 WHEELERSBURG, OHIO WHEELERSBURG / WRIGHT ST.



- · Joined the program in the summer of 2022 after three seasons at Wright State
- · Is an "everyday guy" who is leader with his consistent approach
- Did not miss a game, playing in 92 games over three seasons at Wright State
- Two-time first team All-Horizon League

HOLDEN IN 2022-23

Opponent

Eastern III.

Totals

Games

Plaved

Robert Morris

Charleston So.

Player Averages Minutes/

game

17.5

- Had 12 points on a perfect 5-of-5 from the floor in his Buckeye debut vs. Robert Morris (11/7)
- Went over 1,500 career points with an eight-point effort in the win over Eastern Illinois (11/16)

Total

5-5

0-2

2-4

7-11

3FG

Pct

50.0

GS MIN

17:57

19:21

15:10

FG Pct

63.6

0 52:28

Points/

game

7.3

Date

11/07/2022

11/10/2022

11/16/2022

FG-FGA PCT 3FG-3FGA

1.000

.000

.500

.636

FT Pct

75.0

XXXV POINTS

Season 12, vs. Robert Morris (11/7/22) Career 38, at UIC (1/22/22)

REBOUNDS

Season 5, vs. Charleston So. (11/10/22) Career 17, at Toledo (12/21/19)

ASSISTS

Season 2, vs. Charleston So. (11/10/22) 7, at IUPUI (1/10/20) Career

STEALS

Season 1, vs. Eastern Illinois (11/16/22) Career 5, at Cleveland St. (2/22/20)

BLOCKS

Season Career 2, 2x (last: at YSU, 1/18/20)

FIELD GOALS

Season 5, vs. Robert Morris (11/7/22) Career 14, at UIC (1/22/22)

FG ATTEMPTS

Season 5, vs. Robert Morris (11/7/22) Career 24, at UIC (1/22/22)

3-PT FGS

Season 1, 2x (last: E. Illinois, 11/16/22) Career 2, 5x (last: vs. Purdue-FW, 1/30/22)

3-PT FG ATTS

Season 2, vs. Eastern Illinois (11/16/22) Career 6, vs. Youngstown St. (1/8/21)

FREE THROWS

Season 3, vs. Eastern Illinois (11/16/22) Career 14, vs. Bryant (3/16/22)

FT ATTEMPTS

Season 5, vs. Eastern Illinois (11/16/22) Career 17, vs. Oakland (3/3/22)

MINUTES

Season 19:21, vs. Charleston So. (11/10/22) Career 40:00, at Youngstown St. (1/15/22)

DOUBLE-DOUBLES (12)

Date	Team	Pts / Reb
11/12/19	at Tenn. Tech	18 / 14
12/21/19	at Toledo	27 / 17
1/24/20	N. Kentucky	20 13
12/26/20	Green Bay	18 / 10
1/9/21	Youngstown St.	24 / 10
3/2/21	Milwaukee	17 / 10
1/1/22	Green Bay	22 / 10
1/15/22	at Youngstown St.	27 / 11
2/24/22	Youngstown St.	27 / 10
3/3/22	Oakland	27 / 10
3/7/22	vs. Cleveland St.	12 / 10
3/16/22	vs. Bryant	37 / 11

						CA	REER	STATI	STIC	S										
				Field G	oals	3-Poir	nt	F-Thro	ws		Rebo	unds							Scor	ring
SEASON	TEAM	GP-GS	MIN/AVG	FG-FGA	FG%	3FG-3FGA	3FG%	FT-FTA	FT%	OFF	DEF	тот	AVG	PF-FO	Α	то	BLK	STL	PTS	AVG
2019-20	WSU	32-31	919/28.7	140-229	.611	14-33	.424	84-138	.609	73	134	207	6.5	64-2	51	49	12	41	378	11.8
2020-21	WSU	24-24	824/34.3	129-248	.520	13-43	.302	109-137	.796	62	113	175	7.3	39-1	64	38	3	22	380	15.8
2021-22	WSU	36-36	1270/35.3	244-491	.497	14-41	.341	221-280	.789	80	177	257	7.1	90-3	92	90	7	50	723	20.1
2022-23	OSU	3-0	52/17.5	7-11	.636	2-4	.500	6-8	.750	2	9	11	3.7	5-0	3	5	0	1	22	7.3
TOTAL FO	R OSU	3-0	52/17.5	7-11	.636	2-4	.500	6-8	.750	2	9	11	3.7	5-0	3	5	0	1	22	7.3
тоти	۱L	95-91	3065/32.3	520-979	.531	43-121	.355	420-563	.746	217	433	650	6.8	198-6	210	182	22	114	1503	15.8

2022-23 GAME-BY-GAME STATISTICS

1.000

.000

.500

.500

Free throws

1.000

1.000

.600 1

.750

Turnovers/

game

1 2

0 5 2 3 3.7

2

1.7

PCT FT-FTA

1-1

2-2

3-5

6-8

Assists/

game

1.0

Rebounds

PCT OFF DEF TOT AVG PF A TO BLK STL PTS AVG

3 3.0 1 0 1

9 11 3.7 5 3 5

Assist/Turnover

ratio

1 1 0

0.6

0

0 1 8 7.3

0

Steals/

game

0.3

5 4.0 3 2 4 0 0 2 7.0

0 12 12.0

1 22 7.3

Blocks/

game

0.0

3-Pointers

1-1

0-1

1-2

2-4

Rebounds/

game

3.7



RODDY GAYLE JR. FRESHMAN GUARD • 6-4 • 205 NIAGARA FALLS, N.Y. WASATCH ACADEMY



- Smooth combo guard
- Can guard multiple positions
- Was the No. 41 ranked player in the 2022 class

GAYLE JR. IN 2022-23

• Notched 7 points, 3 assists and 3 rebounds in his Buckeye debut vs. Robert Morris (11/7)

POINTS

Season 9, vs. Charleston So. (11/10/22)

REBOUNDS Season 3, vs. Robert Morris (11/7/22)

ASSISTS Season 3, 2x (last: vs. E. Illinois, 11/16/22)

STEALS Season 2, vs. Eastern Illinois (11/16/22)

BLOCKS Season 1, 2x (last: vs. E. Illinois, 11/16/22)

FIELD GOALS Season 3, 3x (last: vs. E. Illinois, 11/16/22)

FG ATTEMPTS Season 7, vs. Eastern Illinois (11/16/22)

3-PT FGS Season 2, vs. Eastern Illinois (11/16/22)

3-PT FG ATTS Season 3, vs. Eastern Illinois (11/16/22)

FREE THROWS Season 2, vs. Charleston So. (11/10/22)

FT ATTEMPTS Season 2, vs. Charleston So. (11/10/22)

MINUTES

Season 19:44, vs. Charleston So. (11/10/22)

						Tota	al	3-Point	ers	Free t	hrows	R	ebou	inds	;							
Opponent	:	Dat	e	SS	MIN	FG-FGA	РСТ	3FG-3FGA	PC	FT-FTA	РСТ	OFF D	EFT	тот	AVG	PF	A	то	BLK	STL	PTS	AVG
Robert Mo	rris	11/07/2	2022		14:26	3-5	.600	1-2	.500	0-0	.000	1	2	3	3.0	2	3	1	0	0	7	7.0
Charlestor	n So.	11/10/2	2022		19:44	3-5	.600	1-1	1.000	2-2	1.000	0	1	1	2.0	3	1	2	1	0	9	8.0
Eastern III.		11/16/2	2022		19:21	3-7	.429	2-3	.667	0-0	.000	1	1	2	2.0	3	3	1	1	2	8	8.0
Totals				0	53:31	9-17	.529	4-6	.667	2-2	1.000	2	4	6	2.0	8	7	4	2	2	24	8.0
Games Played		utes/	Poin		FG Pc	t 3FG	FT Pc	t Rebound	ls/	Assists/		overs/	A		t/Tu		/er	·	Stea			cks/
Player A	vera	ades																				
	~ ~ ~	mo l	apm	^				anno l		asmo		mo			ratio	•			aam			
3	ga	17.8	gam	e 8.0		PCT	100.0	game	2.0	game 2.3	ga	me 1.3			ratio)	1.	8	gam	i e 0.7	ya	
-	ga		-	_		PCT		game	_		ga				ratio)	1.	8		_	ya	me 0.7
	ga		-	_		PCT		game	_		ga				ratio)	1.	8		_	ya	
	ga		-	_		PCT		game	_		ga				ratio)	1.	8		_	ya	
	ga		-	_		PCT		game	_		ga)	1.	8		_	ya	
	ga		-	_		PCT		game	_		ga				ratio)	1.	8		_	ya	<u>me</u> 0.7
	ga		-	_		PCT		game	_		ga				ratio)	1.	8		_	ya	

						CAR	EER S	STATIS	TICS											
				Field G	ioals	3-Poir	nt	F-Th	ows		Rebo	unds	5						Sco	ring
SEASON	TEAM	GP-GS	MIN/AVG	FG-FGA	FG%	3FG-3FGA	3FG%	FT-FTA	FT%	OFF	DEF	тот	AVG	PF-FO	A	то	BLK	STL	PTS	AVG
2022-23	OSU	3-0	54/17.8	9-17	.529	4-6	.667	2-2	1.000	2	4	6	2.0	8-0	7	4	2	2	24	8.0
TOTA	۱L	3-0	54/17.8	9-17	.529	4-6	.667	2-2	1.000	2	4	6	2.0	8-0	7	4	2	2	24	8.0





- Georgia's Gatorade Player of the Year in 2022
- Was the No. 42 ranked player in the 2022 class
- HS All-American as a junior, leading Milton to a Class 7A state title
- Physical and strong point guard

THORNTON IN 2022-23

- Had 3 points and 4 assists in his Buckeye debut vs. Robert Morris (11/7)
- Pulled down seven rebounds to go along with five points vs. Eastern Illinois (11/16)

POINTS

Season 8, vs. Charleston So. (11/10/22)

REBOUNDS Season 7, vs. Eastern Illinois (11/16/22)

ASSISTS Season 4, vs. Robert Morris (11/7/22)

STEALS Season

BLOCKS Season

FIELD GOALS Season 2, 2x (last: vs. E. Illinois, 11/16/22)

FG ATTEMPTS Season 6, vs. Eastern Illinois (11/16/22)

3-PT FGS Season 1, 2x (last: vs. E. Illinois, 11/16/22)

3-PT FG ATTS Season 4, vs. Eastern Illinois (11/16/22)

FREE THROWS Season 4, vs. Charleston So. (11/10/22)


FT ATTEMPTS Season 4, vs. Charleston So. (11/10/22)

MINUTES

Season 23:58, vs. Robert Morris (11/7/22)

Robert Morris 11/07/2022 * 23:58 1-4 .250 1-2 .500 0-0 .000 0 2 2 2.0 1 4 2 0 0 3 Charleston So. 11/10/2022 * 22:60 2.3 .667 0-1 .000 4-4 1.000 0 0 0 2 1 4 2 0 0 8 Eastern III. 11/16/2022 * 22:43 2-6 .333 1-4 .250 0-0 .000 0 7 7 3.0 3 3 0 0 5 Totals 3 69:41 5-13 .385 2-7 .286 4-4 1.000 0 9 9 3.0 4 9 6 0 0 16 Player Averages Sec.ex Sec.ex <th>22-23 GAME-BY-GAME STATISTICS</th> <th>AME SI</th> <th>GAME-BI-GA</th> <th>2-23</th> <th>202</th> <th></th> <th></th> <th></th> <th></th>	22-23 GAME-BY-GAME STATISTICS	AME SI	GAME-BI-GA	2-23	202				
Robert Morris 11/07/2022 * 23:58 1-4 .250 1-2 .500 0-0 .000 0 2 2 2.0 1 4 2 0 0 3 Charleston So. 11/10/2022 * 22:60 2-3 .667 0-1 .000 4-4 1.000 0 0 0 2 1 4 2 0 0 8 Eastern III. 11/16/2022 * 22:43 2-6 .333 1-4 .250 0-0 .000 0 7 7 3.0 3 3 0 0 5 Totals J 3 69:41 5-13 .385 2-7 .286 4-4 1.000 0 9 9 3.0 4 9 6 0 0 16 Player Averages Games Minutes/ Points/ FG Pct 3FG FT Pct Rebounds/ Assists/ Turnovers/ Assist/Turnovers/ Steals/ Blo game game game game game game		Free th	3-Pointers	al	Tota				
Charleston So. 11/10/2022 * 22:60 2-3 .667 0-1 .000 4-4 1.000 0 0 0 2 1 0 0 8 Eastern III. 11/16/2022 * 22:43 2-6 .333 1-4 .250 0-0 .000 0 7 7 3.0 3 3 0 0 5 Totals J 3 69:41 5-13 .385 2-7 .286 4-4 1.000 0 9 9 3.0 4 9 6 0 0 16 Player Averages Games Minutes/ Points/ gG FG Pct FG Pct Rebounds/ Assists/ Turnovers/ Assist/Turnover Steals/ Blogame Played game	A PCT 3FG-3FGA PCT FT-FTA PCT OFF DEF TOT AVG PF A TO BLK STL PTS AV	FT-FTA	BFG-3FGA PCT	РСТ	FG-FGA	MIN	te GS	nt Da	Opponen
Eastern III. 11/16/2022 * 22:43 2-6 .333 1-4 .250 0-0 .000 0 7 7 3.0 3 3 0 0 5 Totals 3 69:41 5-13 .385 2-7 .286 4-4 1.000 0 9 9 3.0 4 9 6 0 0 16 Player Averages Games Minutes/ game Points/ game FG Pct 3FG Pct FT Pct Rebounds/ game Assists/ game Turnovers/ game Assist/Turnover Steals/ game Blo game	.250 1-2 .500 0-0 .000 0 2 2 2 2.0 1 4 2 0 0 3 3.	0-0	1-2 .500	.250	1-4	23:58	2022 *	lorris 11/07	Robert Mo
Totals369:415-13.3852-7.2864-41.0000993.04960016Player AveragesGames Played gameMinutes/ gamePoints/ gameFG Pct3FG PctFT PctRebounds/ gameAssists/ gameTurnovers/ gameAssist/Turnover ratioSteals/ gameBlo game	667 0-1 .000 4-4 1.000 0 0 1.0 0 2 1 0 0 8 5.	4-4	0-1 .000	.667	2-3	22:60	2022 *	on So. 11/10	Charlesto
Player Averages Games Minutes/ Points/ FG Pct 3FG FT Pct Rebounds/ Assists/ Turnovers/ Assist/Turnover Steals/ Blo Played game game ratio game game	.333 1-4 .250 0-0 .000 0 7 7 3.0 3 3 0 0 5 5.	0-0	1-4 .250	.333	2-6	22:43	2022 *	II. 11/16	Eastern III
Games Minutes/ Points/ FG Pct 3FG FT Pct Rebounds/ Assists/ Turnovers/ Assist/Turnover Steals/ Blogame Played game game game game ratio game game game game ratio steals/ Blogame game game	.385 2-7 .286 4-4 1.000 0 9 9 3.0 4 9 6 0 0 16 5.	4-4	2-7 .286	.385	5-13	69:41	3		Totals
3 23.2 5.3 38.5 28.6 100.0 3.0 2.0 1.5 0.0				FT Pct		FG Pc	-	Minutes/	Games
	100.0 3.0 3.0 2.0 1.5 0.0 0.	3.0	3.0	100.0	20.0	20.5		-	
				100.0	28.6	3 38.5	5.3	23.2	3

						CAR	EER S	STATIS	TICS											
				Field G	ioals	3-Poir	nt	F-Th	rows		Rebo	unds	5						Sco	ring
SEASON	TEAM	GP-GS	MIN/AVG	FG-FGA	FG%	3FG-3FGA	3FG%	FT-FTA	FT%	OFF	DEF	тот	AVG	PF-FO	A	то	BLK	STL	PTS	AVG
2022-23	OSU	3-3	70/23.2	5-13	.385	2-7	.286	4-4	1.000	0	9	9	3.0	4-0	9	6	0	0	16	5.3
ΤΟΤΑ	L.	3-3	70/23.2	5-13	.385	2-7	.286	4-4	1.000	0	9	9	3.0	4-0	9	6	0	0	16	5.3







- One of four returning players on the roster -- played in 55 games his first two years
- Is a "three and D" guy who shows up on the defensive end of the floor
- Spaces the well and will knock down the open three
- Plays with a high motor

BROWN III IN 2022-23

2022-23 GAME-BY-GAME STATISTICS

POINTS Season Career 14, vs. IUPUI (1/18/22)

REBOUNDS Season Career 8, 2x (last: at Michigan, 2/12/22)

ASSISTS Season Career 3, vs. Nebraska (3/1/22)

STEALS Season Career 3, vs. Indiana (2/21/22)

BLOCKS Season Career 2, 2x (last: vs. Indiana, 2/21/22)

FIELD GOALS Season Career 5, vs. BGSU (11/15/21)

FG ATTEMPTS Season Career 9, vs. BGSU (11/15/21)

3-PT FGS Season Career 3, vs. UCLA (12/19/20)

3-PT FG ATTS Season **Career 5, vs. BGSU (11/15/21)**

FREE THROWS Season Career 5, vs. IUPUI (1/18/22)

FT ATTEMPTS Season Career 6, vs. IUPUI (1/18/22)

MINUTES Season Career 29:15, vs. Indiana (2/21/22)

						CAR	EER S	STATIS	STICS	5										
				Field G	ioals	3-Poir	nt	F-Thr	ows		Rebo	ounds	6						Sco	ring
SEASON	I TEAM	GP-GS	MIN/AVG	FG-FGA	FG%	3FG-3FGA	3FG%	FT-FTA	FT%	OFF	DEF	тот	AVG	PF-FO	Α	то	BLK	STL	PTS	AVG
2020-21	OSU	29-0	178/6.1	13-37	.351	7-25	.280	2-4	.500	9	28	37	1.3	10-0	6	4	4	3	35	1.2
2021-22	OSU	26-10	442/17.0	34-77	.442	8-35	.229	14-23	.609	19	44	63	2.4	42-0	14	14	7	5	90	3.5
тот	AL	55-10	620/11.3	47-114	.412	15-60	.250	16-27	.593	28	72	100	1.8	52-0	20	18	11	8	125	2.3



Season 13, vs. Charleston So. (11/10/22) Career 26, 2x (last: vs. Kansas St., 1/8/22)

REBOUNDS

Season 6, vs. Charleston So. (11/10/22) Career 6, 2x (last: vs. Charleston So., 11/10/22)

ASSISTS

Season 2, vs. Robert Morris (11/7/22) Career 4, 3x (at Arkansas, 1/29/22)

STEALS

 Season
 1, vs. Charleston So. (11/10/22)

 Career
 2, 6x (last: vs. Kansas St., 3/9/22)

BLOCKS

Season 1, vs. Robert Morris (11/7/22) Career 2, 2x (last: at UAB, 12/18/21)

FIELD GOALS

Season 5, vs. Charleston So. (11/10/22) Career 9, vs. Kansas State (1/8/22)

FG ATTEMPTS

Season 10, vs. Charleston So. (11/10/22) Career 18, vs. Kansas (2/19/22)

3-PT FGS

 Season
 2, 2x (last: vs. Charleston So., 11/10/22)

 Career
 7, vs. Syracuse (3/21/21)

3-PT FG ATTS

 Season
 5, vs. Charleston So. (11/10/22)

 Career
 13, vs. Syracuse (3/21/21)

FREE THROWS

Season 1, vs. Charleston So. (11/10/22) Career 7, vs. TCU (3/4/21)

FT ATTEMPTS

Season 1, vs. Charleston So. (11/10/22) Career 8, vs. TCU (3/4/21)

MINUTES

 Season
 28:37, vs. Eastern Illinois (11/16/22)

 Career
 46:02, vs. Oklahoma (2/13/21)



Transfer from West Virginia who played in 89 games and averaged 12.2 points per game in each of the last two seasons

SEAN

Knock-down shooter. Will space the floor as he's a true three-point threat
Made 155 three-pointers in three seasons at West Virginia

MCNEIL IN 2022-23

• Had 13 points and tied a career-high with six rebounds in the win over Charleston Southern (11/10)

				202	2-23	GAME-E	BY-GA	AME ST	TATIS	FICS	5									
				Tota	al	3-Point	ers	Free t	nrows	I	Rebo	unds	5							
Opponent	Date	GS	MIN	FG-FGA	РСТ	3FG-3FGA	РСТ	FT-FTA	РСТ	OFF	DEF	тот	AVG	PF	A 1	וס	BLK	STL	PTS	AV
Robert Morris	11/07/2022	*	24:16	2-5	.400	2-3	.667	0-0	.000	0	0	0	0.0	2	2	0	1	0	6	6.
Charleston So.	11/10/2022	*	24:05	5-10	.500	2-5	.400	1-1	1.000	3	3	6	3.0	0	0	1	0	1	13	9.
Eastern III.	11/16/2022	*	28:37	0-2	.000	0-2	.000	0-0	.000	0	2	2	2.7	1	1	1	0	0	0	6.
Totals		3	76:58	7-17	.412	4-10	.400	1-1	1.000	3	5	8	2.7	3	3	2	1	1	19	6.

Player Averages

Games Played	Minutes/ game	Points/ game	FG Pct	3FG Pct	FT Pct	Rebounds/ game	Assists/ game	Turnovers/ game	Assist/Turnover ratio	Steals/ game	Blocks/ game
3	25.7	6.3	41.2	40.0	100.0	2.7	1.0	0.7	1.5	0.3	0.3

						CAR	EER S	STATIS	rics											
				Field G	oals	3-Poir	nt	F-Thre	ows		Rebo	ounds	;						Sco	ring
SEASON	TEAM	GP-GS	MIN/AVG	FG-FGA	FG%	3FG-3FGA	3FG%	FT-FTA	FT%	OFF	DEF	тот	AVG	PF-FO	Α	то	BLK	STL	PTS	AVG
2019 20	₩VU	28 0	417/14.9	48 130	.369	29 88	.330	30 37	.811	6	27	33	1.2	29 0	14	11	3	9	155	5.5
2020-21	WVU	29-23	854/29.4	119-291	.409	69-178	.388	48-54	.889	8	55	63	2.2	35-0	24	26	0	15	355	12.2
2021-22	wvu	32-32	1078/33.7	134-324	.414	57-155	.368	65-75	.867	12	69	81	2.5	31-0	44	34	3	23	390	12.2
2022-23	OSU	3-3	77/25.7	7-17	.412	4-10	.400	1-1	1.000	3	5	8	2.7	3-0	3	2	1	1	19	6.3
TOTAL FO	R OSU	3-3	77/25.7	7-17	.412	4-10	.400	1-1	1.000	3	5	8	2.7	3-0	3	2	1	1	19	6.3
тоти	AL	92-58	2426/26.4	308-762	.404	159-431	.369	144-167	.862	29	156	185	2.0	98-0	85	73	7	48	919	10.0



BRICE SENSABAUGH FRESHMAN FORWARD • 6-6 • 235 ORLANDO, FLA. LAKE HIGHLAND PREP



- Florida's Gatorade Player of the Year in 2022
- Averaged over 25 points and seven rebounds per game last year as a senior
- Can score at all three levels as he made 89 threes during his senior year
 One of the best leapers on the team
- · one of the best ledgers on the t

SENSABAUGH IN 2022-23

- Had a great Buckeye debut, scoring 17 points and grabbing 9 rebounds vs. Robert Morris (11/7)
- Posted his first 20-point game with 20 points on 3-of-7 from long range vs. Eastern Illinois (11/16)

POINTS

Season 20, vs. Eastern Illinois (11/16/22)

REBOUNDS Season 9, vs. Robert Morris (11/7/22)

ASSISTS Season 1, vs. Robert Morris (11/7/22)

STEALS Season 1, vs. Robert Morris (11/7/22)

BLOCKS Season

FIELD GOALS Season 6, 2x (last: vs. E. Illinois, 11/16/22)

FG ATTEMPTS Season 14, vs. Eastern Illinois (11/16/22)

3-PT FGS Season 3, vs. Eastern Illinois (11/16/22)

3-PT FG ATTS Season 7, vs. Eastern Illinois (11/16/22)

FREE THROWS Season 6, vs. Robert Morris (11/7/22)

FT ATTEMPTS Season 8, vs. Robert Morris (11/7/22)

MINUTES

Season 18:24, vs. Charleston So. (11/10/22)

				Tota	al	3-Point	ers	Free th	rows	I	Rebo	unds	5							
Opponent	Date	GS	MIN	FG-FGA	РСТ	3FG-3FGA	PCT	FT-FTA	РСТ	OFF	DEF	тот	AVG	PF	A	то	BLK	STL	PTS	AVG
Robert Morris	11/07/202	2	17:31	5-8	.625	1-4	.250	6-8	.750	2	7	9	9.0	2	1	3	0	1	17	17.0
Charleston So.	11/10/202	2	18:24	6-12	.500	1-3	.333	1-2	.500	1	3	4	6.5	0	0	2	0	0	14	15.5
Eastern III.	11/16/202	2	16:47	6-14	.429	3-7	.429	5-6	.833	1	3	4	5.7	0	0	1	0	0	20	17.0
Fotals		0	52:42	17-34	.500	5-14	.357	12-16	.750	4	13	17	5.7	2	1	6	0	1	51	17.0
l ayer Aver Games Min Played ga	3FG Pct	FT Pct	Rebound game	ls/	Assists/ game		novei ame	s/	Ass	ist/Tu rat		ove	r	Stea gai			ocks/ ame			
3	ame ga 17.6	17.0) 50.0		75.0	5	5.7	game 0.3	y y		2.0		Tat	10).2	yaı	0.3	y y	0.0

						CAR	EER S	TATIS	TICS											
				Field G	ioals	3-Poir	nt	F-Thr	ows	1	Rebo	unds	5						Sco	ring
SEASON	TEAM	GP-GS	MIN/AVG	FG-FGA	FG%	3FG-3FGA	3FG%	FT-FTA	FT%	OFF	DEF	тот	AVG	PF-FO	Α	то	BLK	STL	PTS	AVG
2022-23	OSU	3-0	53/17.6	17-34	.500	5-14	.357	12-16	.750	4	13	17	5.7	2-0	1	6	0	1	51	17.0
ΤΟΤΑ	۱L	3-0	53/17.6	17-34	.500	5-14	.357	12-16	.750	4	13	17	5.7	2-0	1	6	0	1	51	17.0

POINTS

 Season
 9, vs. Robert Morris (11/7/22)

 Career
 26, vs. Syracuse (11/27/19)

REBOUNDS

 Season
 10, vs. Eastern Illinois (11/16/22)

 Career
 13, at UT Arlington (11/25/20)

ASSISTS

Season 6, vs. Robert Morris (11/7/22) Career 11, vs. TCU (2/5/20)

STEALS

 Season
 2, vs. Robert Morris (11/7/22)

 Career
 8, vs. Syracuse (11/27/19)

BLOCKS

 Season
 2, vs. Robert Morris (11/7/22)

 Career
 2, 6x (last: vs. R. Morris, 11/7/22)

FIELD GOALS

Season 4, vs. Robert Morris (11/7/22) Career 10, at Baylor (3/6/19)

FG ATTEMPTS

Season 9, vs. Robert Morris (11/7/22) Career 15, 2x (last: vs. Kansas, 1/4/22)

3-PT FGS

Season Career 1, 19x (last: vs. Texas Tech, 3/5/22)

3-PT FG ATTS Season 1 2x (last: vs. E. Illinois, 11/16/22)

Career 3, 2x (last: at UT Arlington, 11/25/20)

FREE THROWS

Season 1, vs. Robert Morris (11/7/22) Career 11, 2x (last: vs. Syracuse, 11/27/19)

FT ATTEMPTS

Season 2, vs. Robert Morris (11/7/22) Career 12, vs. Baylor (1/23/21)

MINUTES

Season 30:21, vs. Robert Morris (11/7/22) Career 45:00, vs. Texas (2/6/21)

DOUBL	E-DOUBLES (4)	
Date	Team	Pts / Reb
2/5/20	TCU	15 / 11 asst.
2/8/20	at Baylor	11 / 10
3/7/20	at Texas	15 / 10
1/4/22	Kansas	16 / 12
	Date 2/5/20 2/8/20 3/7/20	2/5/20 TCU 2/8/20 at Baylor 3/7/20 at Texas

٠	Voted	a team	captain	in	his first	season	with	the program

- A veteran who played in 114 games over four seasons at Oklahoma State
 Is versatile and can play anywhere from 1-4 because of his strength
- Only player in Okla. St. history with more than 1,000 pts, 600 rebs and 400 assists

ISAAC

GRADUATE

GUARD • 6-5 • 215

ARLINGTON, TEXAS

KEKELE

LIKEKELE IN 2022-23

• Was solid in his Buckeye debut with 9 points, 9 rebounds and a team-high 6 assists vs. Robert Morris (11/7)

TIMBERVIEW / OKLAHOMA ST.

				202	2-23	GAME-B	Y-G	AME ST	TATIS	STIC	S									
				Tota	al	3-Pointe	ers	Free th	rows	F	Rebo	unds	5							
Opponent	Date	GS	MIN	FG-FGA	РСТ	3FG-3FGA	РСТ	FT-FTA	РСТ	OFF	DEF	тот	AVG	PF	Α	τoι	BLK	STL	PTS	AV
Robert Morris	11/07/2022	*	30:21	4-9	.444	0-1	.000	1-2	.500	2	7	9	9.0	1	6	1	2	2	9	9.0
Charleston So.	11/10/2022	*	21:46	2-4	.500	0-0	.000	0-1	.000	1	4	5	7.0	1	4	1	0	0	4	6.
Eastern III.	11/16/2022	*	29:25	2-5	.400	0-1	.000	0-0	.000	2	8	10	8.0	1	3	3	1	1	4	5.
Totals		3	81:32	8-18	.444	0-2	.000	1-3	.333	5	19	24	8.0	3	13	5	3	3	17	5.

Player Averages

Games Played	Minutes/ game	Points/ game	FG Pct	3FG Pct	FT Pct	Rebounds/ game	Assists/ game	Turnovers/ game	Assist/Turnover ratio	Steals/ game	Blocks/ game
3	27.2	5.7	44.4	0.0	33.3	8.0	4.3	1.7	2.6	1.0	1.0

					CAR	EER	STATIS	TICS	5										
			Field G	oals	3-Poir	nt	F-Thro	ws		Rebo	unds							Scor	ing
TEAM	GP-GS	MIN/AVG	FG-FGA	FG%	3FG-3FGA	3FG%	FT-FTA	FT%	OFF	DEF	тот	AVG	PF-FO	Α	то	BLK	STL	PTS	AVG
OSU	32-32	925/28.9	103-221	.466	6-25	.240	67-102	.657	17	135	152	4.8	69-2	126	75	10	42	279	8.7
OSU	28-28	907/32.4	109-237	.460	3-14	.214	84-127	.661	32	125	157	5.6	55-0	127	79	10	54	305	10.9
OSU	24-20	811/33.8	81-168	.482	8-18	.444	49-86	.570	45	113	158	6.6	52-1	86	55	4	27	219	9.1
OSU	30-30	925/30.8	90-206	.437	2-11	.182	30-56	.536	46	119	165	5.5	50-1	102	59	6	37	212	7.1
OSU	3-3	82/27.2	8-18	.444	0-2	.000	1-3	.333	5	19	24	8.0	3-0	13	5	3	3	17	5.7
R OSU	3-3	82/27.2	8-18	.444	0-2	.000	1-3	.333	5	19	24	8.0	3-0	13	5	3	3	17	5.7
L	117-113	3649/31.2	391-850	.460	19-70	.271	231-374	.618	145	511	656	5.6	229-4	454	273	33	163	1032	8.8
	0SU 0SU 0SU 0SU 0SU R OSU	OSU 32-32 OSU 28-28 OSU 24-20 OSU 30-30 OSU 3-3 R OSU 3-3	OSU 32-32 925/28.9 OSU 28-28 907/32.4 OSU 24-20 811/33.8 OSU 30-30 925/30.8 OSU 3-3 82/27.2 R OSU 3-3 82/27.2	TEAM GP-GS MIN/AVG FG-FGA OSU 32-32 925/28.9 103-221 OSU 28-28 907/32.4 109-237 OSU 24-20 811/33.8 81-168 OSU 30-30 925/30.8 90-206 OSU 3-3 82/27.2 8-18 R OSU 3-3 82/27.2 8-18	OSU 32-32 925/28.9 103-221 .466 OSU 28-28 907/32.4 109-237 .460 OSU 24-20 811/33.8 81-168 .482 OSU 30-30 925/30.8 90-206 .437 OSU 3-3 82/27.2 8-18 .444 R OSU 3-3 82/27.2 8-18 .444	Field State Signature TEAM GP-GS MIN/AVG FG-FGA FG% SFG-3FGA OSU 32-32 925/28.9 103-221 .466 6-25 OSU 28-28 907/32.4 109-237 .460 .3-14 OSU 24-20 811/33.8 81-168 .482 .8-18 OSU 30-30 925/30.8 90-206 .437 .2-11 OSU 3-3 .82/27.2 .8-18 .444 .0-2 ROSU 3-3 .82/27.2 .8-18 .444 .0-2	Field Junc Field Junc Field Junc Field Junc Field Junc Field Junc Junc <thjunc< th=""> Junc Junc<td>Field → 1 S1-P→1 Field → 1 S1-P→1 Field → 1 S1-P→1 TEAM GP-GS MIN/ACG FG-FGA FG S7 S1-S3-S FT-FTA OSU 32-32 925/28.9 103-221 .466 6-25.5 .240 67.102 OSU 28-28 907/32.4 109-237 .460 3.14.4 .214 84.127 OSU 24-20 81.13.8 8.16.8 .482 8.41.8 .444 49.86 OSU 30-30 925/38.8 90-206 .437 2.11.4 .182 30-56 OSU 30-33 82/27.2 8.18 .444 0.02 .000 1.33 ROSU 3-3 82/27.2 8.18 .444 0.22 .000 1.33</td><td>Field Sec. S4B-3 Ferthers TEAM GP-GS MIN/AVG FG-FGA FG% SFG-3FGA FG% FT-FTA FT/FTA OSU 32-32 925/28.0 103-221 4/60 6-25 5/20 6/7.102 5/57 OSU 28-28 907/32.4 109-237 4/60 5-14 2/40 6/51.02 5/61 OSU 28-28 907/32.4 109-237 4/60 3-14 2/14 8/4.127 6/61 OSU 24-20 811/33.8 81-168 4/82 8-818 4/44 49-86 5/70 OSU 30-30 925/30.8 90-206 4/37 2-111 1.82 30-56 5/36 OSU 3-33 82/27.2 8-18 4/44 0-22 .000 1.33 3/33 ROSU 3-33 82/27.2 8-18 4/44 0-22 .000 1.33 3/33</td><td>TEAM GP-GS MIN/AVG FG-FGA FG8 3FG-3FGA 3FG9 FT-FTA FT% OFF OSU 32-32 925/28.9 103-221 .466 6-25 .240 67-102 .657 17 OSU 28-28 907/32.4 109-237 .460 3-14 .214 84-127 .661 32 OSU 24-20 811/33.8 81-168 .482 8-18 .444 49-86 .570 45 OSU 30-30 925/30.8 90-206 .437 2-11 .182 30-56 .536 46 OSU 3-3 82/27.2 8-18 .444 0-2 .000 1-3 .33 5 ROSU 3-3 82/27.2 8-18 .444 0-2 .000 1-3 .33 5</td><td>Field S-Point F-Thrue R-Thrue R-Thrue</td><td>Field Field Field</td><td>Field Field <th< td=""><td>Image: Problem state stat</td><td>Field Field SP-Field FT-Field F</td><td>Field Field <th< td=""><td>Image: Problem state stat</td><td>FieldFieldGA-DirF-ThruF-ThruFFF</td><td>Field Sabe Fribab Fribab</td></th<></td></th<></td></thjunc<>	Field → 1 S1-P→1 Field → 1 S1-P→1 Field → 1 S1-P→1 TEAM GP-GS MIN/ACG FG-FGA FG S7 S1-S3-S FT-FTA OSU 32-32 925/28.9 103-221 .466 6-25.5 .240 67.102 OSU 28-28 907/32.4 109-237 .460 3.14.4 .214 84.127 OSU 24-20 81.13.8 8.16.8 .482 8.41.8 .444 49.86 OSU 30-30 925/38.8 90-206 .437 2.11.4 .182 30-56 OSU 30-33 82/27.2 8.18 .444 0.02 .000 1.33 ROSU 3-3 82/27.2 8.18 .444 0.22 .000 1.33	Field Sec. S4B-3 Ferthers TEAM GP-GS MIN/AVG FG-FGA FG% SFG-3FGA FG% FT-FTA FT/FTA OSU 32-32 925/28.0 103-221 4/60 6-25 5/20 6/7.102 5/57 OSU 28-28 907/32.4 109-237 4/60 5-14 2/40 6/51.02 5/61 OSU 28-28 907/32.4 109-237 4/60 3-14 2/14 8/4.127 6/61 OSU 24-20 811/33.8 81-168 4/82 8-818 4/44 49-86 5/70 OSU 30-30 925/30.8 90-206 4/37 2-111 1.82 30-56 5/36 OSU 3-33 82/27.2 8-18 4/44 0-22 .000 1.33 3/33 ROSU 3-33 82/27.2 8-18 4/44 0-22 .000 1.33 3/33	TEAM GP-GS MIN/AVG FG-FGA FG8 3FG-3FGA 3FG9 FT-FTA FT% OFF OSU 32-32 925/28.9 103-221 .466 6-25 .240 67-102 .657 17 OSU 28-28 907/32.4 109-237 .460 3-14 .214 84-127 .661 32 OSU 24-20 811/33.8 81-168 .482 8-18 .444 49-86 .570 45 OSU 30-30 925/30.8 90-206 .437 2-11 .182 30-56 .536 46 OSU 3-3 82/27.2 8-18 .444 0-2 .000 1-3 .33 5 ROSU 3-3 82/27.2 8-18 .444 0-2 .000 1-3 .33 5	Field S-Point F-Thrue R-Thrue R-Thrue	Field Field	Field Field <th< td=""><td>Image: Problem state stat</td><td>Field Field SP-Field FT-Field F</td><td>Field Field <th< td=""><td>Image: Problem state stat</td><td>FieldFieldGA-DirF-ThruF-ThruFFF</td><td>Field Sabe Fribab Fribab</td></th<></td></th<>	Image: Problem state stat	Field Field SP-Field FT-Field F	Field Field <th< td=""><td>Image: Problem state stat</td><td>FieldFieldGA-DirF-ThruF-ThruFFF</td><td>Field Sabe Fribab Fribab</td></th<>	Image: Problem state stat	FieldFieldGA-DirF-ThruF-ThruFFF	Field Sabe Fribab Fribab





SUEING **REDSHIRT-SENIOR** FORWARD • 6-6 • 210 HONOLULU, HAWAII **MATER DEI / CAL**



- Has been voted a team captain for the second consecutive season
- In his fourth year in Columbus after transferring from Cal
- Is a unique player in that he is a 6-6 wing that can play any position from 1-4
 Described by the coaches as the team's "Swiss Army knife"

SUEING IN 2022-23

Opponent

Eastern III.

Totals

Games

Played

3

Robert Morris

Charleston So

Player Averages

Minutes/

game

23.0

Date

11/07/2022

11/10/2022

11/16/2022

• Had a great return to the floor, scoring a game-high 20 points and notching 3 steals vs. Robert Morris (11/7)

Total

.571

.429

.200

.419

FT Pct

81.8

FG-FGA

8-14

3-7

2-10

13-31

3FG

Pct

18.2

GS MIN

23:57

21:07

3 69:04

FG Pct

41.9

*

*

* 24:00

Points/

game

12.3

POINTS

Season 20, vs. Robert Morris (11/7/22) Career 27, 2x (last: vs. Arizona, 1/12/19)

REBOUNDS

Season 4, vs. Eastern Illinois (11/16/22) Career 11, 2x (last: at Iowa, 2/4/21)

ASSISTS

Season 2, vs. Robert Morris (11/7/22) 6, vs. Washington (2/28/19) Career

STEALS

Season 3, vs. Robert Morris (11/7/22) 5, 2x (last: vs. Penn State, 1/27/21) Career

BLOCKS

Season 1, 2x (last: vs. E. Illinois, 11/16/22) Career 2, 5x (last: vs. Penn State, 1/27/21)

FIELD GOALS

Season 8, vs. Robert Morris (11/7/22) Career 11, at Washington (1/11/18)

FG ATTEMPTS

Season 14, vs. Robert Morris (11/7/22) Career 19, vs. Stanford (2/18/18)

3-PT FGS

Season 2, vs. Robert Morris (11/7/22) Career 4, 6x (last: vs. San Diego St., 12/28/18)

3-PT FG ATTS

Season 5, vs. Eastern Illinois (11/16/22) 9, 2x (last: at UCLA, 1/25/18) Career

FREE THROWS

Season 5, vs. Charleston So. (11/10/22) 9, 5x (last: vs. Illinois, 3/14/21) Career

FT ATTEMPTS

Season 5, vs. Charleston So. (11/10/22) Career 14, vs. Arizona (1/17/18)

MINUTES

3 20 20.0

0 11 15.5

3 37 12.3

6 12.3

Blocks/

game

0.7

1

0

2

Steals/

game

1.0

Season 24:00, vs. Eastern Illinois (11/16/22) Career 41:41, vs. Illinois (3/14/21)

DOUBL	E-DOUBLES (5)	
Date	Team	Pts / Reb
1/3/19	at USC	16 / 11
1/9/21	at Rutgers	12 / 10
1/27/21	Penn State	13 / 10
2/4/21	at Iowa	12 / 11
2/13/21	Indiana	16 / 10

						CA	REEF	STATI	STIC	s										
				Field G	oals	3-Poir	nt	F-Thro	ows		Rebo	unds							Scor	ring
SEASON	TEAM	GP-GS	MIN/AVG	FG-FGA	FG%	3FG-3FGA	3FG%	FT-FTA	FT%	OFF	DEF	тот	AVG	PF-FO	Α	то	BLK	STL	PTS	AVG
2017-18	Cal	32-31	1023/32.0	157-362	.434	42-135	.311	86-128	.672	48	124	172	5.4	75-1	44	68	15	48	442	13.8
2018-19	Cal	31-30	1068/34.5	140-324	.432	35-116	.302	129-165	.782	46	140	186	6.0	78-0	61	53	15	52	444	14.3
2020-21	OSU	31-31	876/28.3	109-222	.491	22-61	.361	93-124	.750	48	122	170	5.5	75-3	46	56	6	29	333	10.7
2021-22	OSU	2-0	30/15.2	5-13	.385	0-4	.000	2-2	1.000	1	6	7	3.5	3-0	0	2	0	1	12	6.0
2022-23	OSU	3-3	69/23.0	13-31	.419	2-11	.182	9-11	.818	3	6	9	3.0	1-0	4	8	- 2	3	37	12.3
TOTAL FO	R OSU	36-34	976/27.1	127-266	.477	24-76	.316	104-137	.759	52	134	186	5.2	79-3	50	66	8	33	382	10.6
тоти	۱L	99-95	3067/31.0	424-952	.445	101-327	.309	319-430	.742	146	398	544	5.5	232-4	155	187	38	133	1268	12.8

2022-23 GAME-BY-GAME STATISTICS

.667

.000

.000

.182

3.0

Free throws

.500

1.000

1.000

.818

1 1

1 2 3

1 3 4 3.0 1 1 5 1 0

3

Turnovers/

game

2.7

6

2-4

5-5

2-2

9-11

Assists/

game

1.3

Rebounds

2

2.5

PCT OFF DEF TOT AVG PF A TO BLK STL PTS AVG

2.0 0 2 2

9 3.0 1 4 8

Assist/Turnover

ratio

0 1 1

0.5

3-Pointers

2-3

0-3

0-5

2-11

Rebounds/

game

PCT 3FG-3FGA PCT FT-FTA



Knock-down shooter who rarely misses when open on the perimeter
Senior season at Princeton HS was slowed by an ankle injury but he still averaged

 Senior season at Princeton HS was slowed by an ankle injury but he still averaged over 10 points and shot 32 percent from long range

• Will work on getting bigger and stronger this season

HARDMAN IN 2022-23



POINTS

Season

REBOUNDS Season

ASSISTS Season

STEALS Season

BLOCKS Season

FIELD GOALS Season

FG ATTEMPTS Season 1, vs. Robert Morris (11/7/22)

3-PT FGS Season

3-PT FG ATTS Season 1, vs. Robert Morris (11/7/22)

FREE THROWS Season

FT ATTEMPTS Season

MINUTES Season 3:39, vs. Robert Morris (11/7/22)

				202	2-23	GAME-B	Y-GA	ME ST	ATIS	TIC	S									
				Tota	al	3-Point	ers	Free th	rows		Rebo	unds	5							
Opponent	Date	GS	MIN	FG-FGA	РСТ	3FG-3FGA	РСТ	FT-FTA	РСТ	OFF	DEF	тот	AVG	PF	۱T	0	BLKS	STL P	TS A	١VG
Robert Morris	11/07/2022		03:39	0-1	.000	0-1	.000	0-0	.000	0	0	0	0.0	0)	0	0	0	0	0.0
Charleston So.	11/10/2022		03:32	0-0	.000	0-0	.000	0-0	.000	0	0	0	0.0	0	0	0	0	0	0	0.0
Totals		0	07:11	0-1	.000	0-1	.000	0-0	.000	0	0	0	0.0	0)	0	0	0	0	0.0
E																				

Player Averages

Games	Minutes/	Points/	FG	3FG	FT	Rebounds/	Assists/	Turnovers/	Assist/Turnover	Steals/	Blocks/
Played	game	game	Pct	Pct	Pct	game	game	game	ratio	game	game
2	3.6	0.0	0.0	0.0	0.0	0.0	0.0	0.0	0.0	0.0	0.0

						CARI	EER S	TATIS	TICS											
				Field G	ioals	3-Poir	nt	F-Thr	ows		Rebo	unds	5						Sco	ring
SEASON	TEAM	GP-GS	MIN/AVG	FG-FGA	FG%	3FG-3FGA	3FG%	FT-FTA	FT%	OFF	DEF	тот	AVG	PF-FO	Α	то	BLK	STL	PTS	AVG
2022-23	OSU	2-0	7/3.6	0-1	.000	0-1	.000	0-0	.000	0	0	0	0.0	0-0	0	0	0	0	0	0.0
ΤΟΤΑ	۱L	2-0	7/3.6	0-1	.000	0-1	.000	0-0	.000	0	0	0	0.0	0-0	0	0	0	0	0	0.0





- Voted one of the team's captains
- Team's leading returning scorer and rebounder
- Led the team each of the last two seasons in shooting, connecting on 61.6% as a freshman and shot over 56% last year
- One of the most NIL savvy members of the team

KEY IN 2022-23

- Had a double-double in the season-opener vs. Robert Morris (11/7) with 13 points and 10 rebounds, making the first two threepointers that he attempted in his career
- Recorded a double-double in the first half vs. Charleston Southern (11/10), finishing the game with 17 points and 13 rebounds
- Joins Evan Turner, Jared Sullinger and Keita Bates Diop as the only Buckeyes since 2004 to have a double-double in each of the first two games of a season
- Tied a career-high with 14 rebounds in another double-double effort against Eastern Illinois (11/16)

2022-23 GAME-BY-GAME STATISTICS

				Tota	al	3-Point	ers	Free t	hrows		Rebo	ound	s						
Opponent	Date	GS	MIN	FG-FGA	РСТ	3FG-3FGA	РСТ	FT-FTA	РСТ	OFF	DEF	тот	AVG	PF	A T() BLK	STL	PTS	AVG
Robert Morris	11/07/2022	*	21:02	4-5	.800	2-3	.667	3-6	.500	4	6	10	10.0	2	0 1	. 0	0	13	13.0
Charleston So.	11/10/2022	*	20:49	8-10	.800	0-0	.000	1-1	1.000	6	7	13	11.5	1	1 1	0	0	17	15.0
Eastern III.	11/16/2022	*	25:24	4-6	.667	1-3	.333	1-5	.200	4	10	14	12.3	2	1 1	. 1	0	10	13.3
Totals		3	67:15	16-21	.762	3-6	.500	5-12	.417	14	23	37	12.3	5	2 3	1	0	40	13.3

Player Averages

2022-23 OSU

TOTAL

3-3

67/22.4

63-27 1004/15.9 172-289 .595

16-21

762

3-6

3-6

500

Games Played	Minutes/ game	Points/ game	FG Pct	3FG Pct	FT Pct	Rebounds/ game	Assists/ game	Turnovers/ game	Assist/Turnover ratio	Steals/ game	Blocks/ game
3	22.4	13.3	76.2	50.0	41.7	12.3	0.7	1.0	0.7	0.0	0.3

						CAR	EER	STATIS	STICS	5										
				Field G	oals	3-Poir	nt	F-Thre	ows		Rebo	unds							Sco	ring
SEASON	TEAM	GP-GS	MIN/AVG	FG-FGA	FG%	3FG-3FGA	3FG%	FT-FTA	FT%	OFF	DEF	тот	AVG	PF-FO	Α	то	BLK	STL	PTS	AVG
2020-21	OSU	31-1	364/11.7	61-99	.616	0-0	.000	38-69	.551	47	58	105	3.4	60-0	9	24	22	3	160	5.2
2021-22	OSU	29-23	573/19.8	95-169	.562	0-0	.000	36-62	.581	58	105	163	5.6	69-0	15	33	24	6	226	7.8

5-12

417 14

POINTS

Season 17, vs. Charleston So. (11/10/22) Career 20, vs. Duke (11/30/21)

REBOUNDS

Season 14, vs. Eastern Illinois (11/16/22) Career 14, 2x (last: vs. E. Illinois, 11/16/22)

ASSISTS

Season 1, 2x (last: vs. E. Illinois, 11/16/22) Career 2, 4x (last: at Nebraska, 1/2/22)

STEALS

Season Career 2, 2x (last: vs. Minnesota, 2/15/22)

BLOCKS

Season 1, vs. Eastern Illinois (11/16/22) Career 3, 3x (last: vs. IUPUI, 1/18/22)

FIELD GOALS

Season 8, vs. Charleston So. (11/10/22) Career 8, 2x (last: vs. Charleston So., 11/10/22)

FG ATTEMPTS

Season 10, vs. Charleston So. (11/10/22) Career 15, vs. Duke (11/30/21)

3-PT FGS

Season 2, vs. Robert Morris (11/7/22) Career 2, vs. Robert Morris (11/7/22)

3-PT FG ATTS

Season 3, 2x (last: vs. E. Illinois, 11/16/22) Career 3, vs. Robert Morris (11/7/22)

FREE THROWS

Season 3, vs. Robert Morris (11/7/22) Career 6, 2x (last: at Rutgers, 1/9/21)

FT ATTEMPTS

Season 6, vs. Robert Morris (11/7/22) Career 9, 2x (last: at Rutgers, 1/9/21)

MINUTES

Season 25:24, vs. Eastern Illinois (11/16/22) Career 34:24, at Nebraska (1/2/22)

DOUBLE-DOUBLES (4)

Date	Team	Pts / Reb
12/13/20	Cleveland State	12 / 10
2/9/22	at Rutgers	10 / 12
11/7/22	Robert Morris	13 / 10
11/10/22	Charleston Southern	17 / 13

37 12.3

.500 79-143 .552 119 186 305 4.8 134-0 26 60 47 9 426 6.8

5-0 2 3 1

0 40 13.3

23



- Joined the program in the summer of 2021 and redshirted last season
- Has come a long way from last year, putting on 15 pounds of muscle
 Worked extremely hard on his jump shot and has become a reliable shooter from the perimeter

ETZLER IN 2022-23



POINTS Season

REBOUNDS Season 3, vs. Charleston So. (11/10/22)

ASSISTS Season

STEALS Season

BLOCKS Season

FIELD GOALS Season

FG ATTEMPTS Season 1, 3x (last: vs. E. Illinois, 11/16/22)

3-PT FGS Season

3-PT FG ATTS Season 1, 3x (last: vs. E. Illinois, 11/16/22)

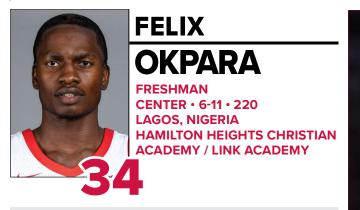
FREE THROWS Season

FT ATTEMPTS Season

MINUTES Season 5:30, vs. Charleston So. (11/10/22)

				202	2-23	GAME-B	Y-GA	AME ST	TATIS	TICS										
				Tota	al	3-Pointe	ers	Free th	nrows	Re	ebo	unds	5							
Opponent	Date	GS	MIN	FG-FGA	РСТ	3FG-3FGA	РСТ	FT-FTA	РСТ	OFF D	EF	тот	AVG	PF	A	то	BLK	STL	PTS	AVG
Robert Morris	11/07/20)22	04:22	0-1	.000	0-1	.000	0-0	.000	0	2	2	2.0	1	0	1	0	0	0	0.0
Charleston So.	11/10/20)22	05:30	0-1	.000	0-1	.000	0-0	.000	0	3	3	2.5	1	0	1	0	0	0	0.0
Eastern III.	11/16/20)22	03:57	0-1	.000	0-1	.000	0-0	.000	0	1	1	2.0	1	0	0	0	0	0	0.0
Totals		0	13:49	0-3	.000	0-3	.000	0-0	.000	0	6	6	2.0	3	0	2	0	0	0	0.0
	utes/ I	Points game			FT Pct	Rebounds/ game		sists/ ame	Turno gai		4	ssis	t/Tur ratio		er		Steal gam			ocks/ Ime
, ,			-		-				gui		-		Tutio	·		_	-	-		0.0
3	4.6	0.	0.0	0.0	0.0	2.0)	0.0		0.7	1				0.	0	(0.0		0.0

						CAR	ER S	TATIS	FICS											
				Field G	ioals	3-Poir	nt	F-Thr	ows	1	Rebo	und	5						Sco	ring
SEASON	ГЕАМ	GP-GS	MIN/AVG	FG-FGA	FG%	3FG-3FGA	3FG%	FT-FTA	FT%	OFF	DEF	тот	AVG	PF-FO	Α	то	BLK	STL	PTS	AVG
2022-23	osu	3-0	14/4.6	0-3	.000	0-3	.000	0-0	.000	0	6	6	2.0	3-0	0	2	0	0	0	0.0
ΤΟΤΑ	L	3-0	14/4.6	0-3	.000	0-3	.000	0-0	.000	0	6	6	2.0	3-0	0	2	0	0	0	0.0





- A consensus four-star recruit and a Top-60 ranked player in the 2022 class
 A hungry player, who's worked extremely hard on his game since getting to campus
 Elite shot-blocker that will bring a defensive presence around the rim
 Is quicker and more agile than tradition 6-11 post players

OKPARA IN 2022-23

• Scored 4 points, grabbed 2 rebounds and had a block in his Buckeye debut vs. Robert Morris (11/7)

POINTS

Season 4, 2x (last: vs. E. Illinois, 11/16/22)

REBOUNDS Season 4, vs. Charleston So. (11/10/22)

ASSISTS Season 1, vs. Eastern Illinois (11/16/22)

STEALS Season 1, vs. Charleston So. (11/10/22)

BLOCKS Season 2, vs. Eastern Illinois (11/16/22)

FIELD GOALS Season 2, 2x (last: vs. E. Illinois, 11/16/22)

FG ATTEMPTS Season 4, vs. Charleston So. (11/10/22)

3-PT FGS Season

3-PT FG ATTS Season

FREE THROWS Season

FT ATTEMPTS Season

MINUTES Season 13:25, vs. Robert Morris (11/7/22)

obert Morris 11/07/2022 13:25 2-3 .667 0-0 .000 0-0 .000 0 2 2 2 0 0 1 0 4 4. harleston So. 11/10/2022 19:11 1-4 .250 0-0 .000 0-0 .000 1 3 4 3.0 2 0 0 1 1 2 3. astern III. 11/16/2022 14:36 2-2 1.000 0-0 .000 0-0 .000 0 3 3 3.0 2 1 2 0 4 4. iotals 0 47:12 5-9 .556 0-0 .000 0-0 100 1 8 9 3.0 6 1 2 4 1 10 3. iotals 0 47:12 5-9 .556 0-0 .000 0-0 100 1 8 9 3.0 6 1 2 4 1 10 3. ayer Averages game game game </th <th>Opponent Date GS MIN FG-FGA PCT 3FG-3FGA PCT FT-FTA PCT OFF DEF TOT AVG PF A TO BLK STL PTS AVG Robert Morris 11/07/2022 13:25 2-3 .667 0-0 .000 0-0 .000 0 2 2 2.0 2 0 0 1 0 4 4. Charleston So. 11/10/2022 19:11 1-4 .250 0-0 .000 0-0 .000 0 3 3 3.0 2 1 2 2 0 4 3. Eastern III. 11/16/2022 14:36 2-2 1.000 0-0 .000 0.00 3 3 3.0 2 1 2 2 0 4 3. Eastern III. 11/16/2022 0 47:12 5-9 .556 0-0 .000 0-0 .000 1 8 <</th> <th></th> <th>ME ST</th> <th></th>	Opponent Date GS MIN FG-FGA PCT 3FG-3FGA PCT FT-FTA PCT OFF DEF TOT AVG PF A TO BLK STL PTS AVG Robert Morris 11/07/2022 13:25 2-3 .667 0-0 .000 0-0 .000 0 2 2 2.0 2 0 0 1 0 4 4. Charleston So. 11/10/2022 19:11 1-4 .250 0-0 .000 0-0 .000 0 3 3 3.0 2 1 2 2 0 4 3. Eastern III. 11/16/2022 14:36 2-2 1.000 0-0 .000 0.00 3 3 3.0 2 1 2 2 0 4 3. Eastern III. 11/16/2022 0 47:12 5-9 .556 0-0 .000 0-0 .000 1 8 <											ME ST											
obert Morris 11/07/2022 13:25 2-3 .667 0-0 .000 0-0 .000 0 2 2 2 0 0 1 0 4 4. harleston So. 11/10/2022 19:11 1-4 .250 0-0 .000 0-0 .000 1 3 4 3.0 2 0 0 1 1 2 3. astern III. 11/16/2022 14:36 2-2 1.000 0-0 .000 0-0 .000 0 3 3 3.0 2 1 2 0 4 4. iotals 0 47:12 5-9 .556 0-0 .000 0-0 100 1 8 9 3.0 6 1 2 4 1 10 3. iotals 0 47:12 5-9 .556 0-0 .000 0-0 100 1 8 9 3.0 6 1 2 4 1 10 3. ayer Averages game game game </th <th>Robert Morris 11/07/2022 13:25 2-3 .667 0-0 .000 0-0 .000 0 2 2 2 0 0 1 0 4 4. Charleston So. 11/10/2022 19:11 1-4 .250 0-0 .000 0-0 .000 1 3 4 3.0 2 0 0 1 1 2 3. Gastern III. 11/10/2022 14:36 2-2 1.000 0-0 .000 0-0 .000 0 3 3 3.0 2 1 2 2 0 4 3. Gastern III. 11/16/2022 14:36 2-2 1.000 0-0 .000 0-0 .000 0 3 3 3.0 2 1 2 2 0 4 3. Fotals 0 47:12 5-9 .556 0-0 .000 0-0 .000 1 8 9 3.0 6 1 2 4 1 10 3. Idages Minutes/</th> <th></th> <th></th> <th></th> <th></th> <th></th> <th></th> <th>Tot</th> <th></th> <th></th> <th></th> <th></th> <th></th> <th></th> <th></th> <th>-</th> <th></th> <th></th> <th></th> <th></th> <th></th> <th></th> <th></th>	Robert Morris 11/07/2022 13:25 2-3 .667 0-0 .000 0-0 .000 0 2 2 2 0 0 1 0 4 4. Charleston So. 11/10/2022 19:11 1-4 .250 0-0 .000 0-0 .000 1 3 4 3.0 2 0 0 1 1 2 3. Gastern III. 11/10/2022 14:36 2-2 1.000 0-0 .000 0-0 .000 0 3 3 3.0 2 1 2 2 0 4 3. Gastern III. 11/16/2022 14:36 2-2 1.000 0-0 .000 0-0 .000 0 3 3 3.0 2 1 2 2 0 4 3. Fotals 0 47:12 5-9 .556 0-0 .000 0-0 .000 1 8 9 3.0 6 1 2 4 1 10 3. Idages Minutes/							Tot								-							
harleston So. 11/10/2022 19:11 1-4 .250 0-0 .000 0-0 .000 1 3 4 3.0 2 0 0 1 1 2 3. astern III. 11/16/2022 14:36 2-2 1.000 0-0 .000 0-0 .000 0 3 3 3.0 2 1 2 0 4 3. totals 0 47:12 5-9 .556 0-0 .000 0-0 .000 1 8 9 3.0 6 1 2 4 1 10 3. Jayer Averages Games Minutes/ Points/ FG Pct FT Rebounds/ Assists/ Turnovers/ Assist/Turnovers/ Steals/ Blocks, Played game Points/ FG Pct Pct Pct Rebounds/ Assists/ Turnovers/ Assist/Turnovers/ Steals/ Blocks, game	Charleston So. 11/10/2022 19:11 1-4 .250 0-0 .000 0-0 .000 1 3 4 3.0 2 0 0 1 1 2 3. castern III. 11/16/2022 14:36 2-2 1.000 0-0 .000 0-0 .000 0 3 3 3.0 2 1 2 2 0 4 3. Totals 0 47:12 5-9 .556 0-0 .000 0-0 .000 1 8 9 3.0 6 1 2 4 1 10 3. Totals 0 47:12 5-9 .556 0-0 .000 0-0 1000 1 8 9 3.0 6 1 2 4 1 10 3. Iayer Averages Games Minutes/ Points/ FG Pct Pct Rebounds/ Assists/ Turnovers/ Assist/Turnover Steals/ Blocks/ Played game game Pct Pct Pct	pponent	:	Dat	e	GS	MIN	FG-FGA	РСТ	3FG-3FGA	РСТ	FT-FTA	РСТ	OFF DE	F ТОТ	AVG	PF	Α	то	BLK	STL	PTS	AV
astern III. 11/16/2022 14:36 2-2 1.000 0-0 .000 0-0 .000 0 3 3 3.0 2 1 2 2 0 4 3. iotals 0 47:12 5-9 .556 0-0 .000 0-0 .000 1 8 9 3.0 6 1 2 4 1 10 3. Iayer Averages Games Minutes/ Points/ Game FG Pct Pct Pct Pct Rebounds/ Assists/ Turnovers/ Assist/Turnover Steals/ Blocks, game game game game game game game Rebounds/ Assists/ Turnovers/ Assist/Turnover Steals/ Blocks,	Stastern III. 11/16/2022 14:36 2-2 1.000 0-0 .000 0-0 .000 0 3 3 3.0 2 1 2 2 0 4 3. rotals 0 47:12 5-9 .556 0-0 .000 0-0 .000 1 8 9 3.0 2 1 2 4 1 10 3. layer Averages Minutes/ game Points/ game FG Pct FT Pct Rebounds/ game Assists/ game Turnovers/ game Assist/Turnover/ ratio Steals/ game Blocks/ game	obert Mo	rris	11/07/2	022		13:25	2-3	.667	0-0	.000	0-0	.000	0	2 2	2.0	2	0	0	1	0	4	4.(
otals 0 47:12 5-9 .556 0-0 .000 0-0 .000 1 8 9 3.0 6 1 2 4 1 10 3. layer Averages Games Minutes/ game FG Pct BC FT Rebounds/ Assists/ Turnovers/ Assist/Turnover Steals/ Blocks, game game Pct Pct Pct Rebounds/ game game game game game game game game	Totals047:125-9.5560-0.0000-0.0001893.061241103.0layer AveragesGamesMinutes/ gamePoints/ gameFG Pct3FG PctFT PctRebounds/ gameAssists/ gameTurnovers/ gameAssist/Turnover ratioSteals/ gameBlocks/ game	harlestor	n So.	11/10/2	022		19:11	1-4	.250	0-0	.000	0-0	.000	1	3 4	3.0	2	0	0	1	1	2	3.0
layer Averages Games Minutes/ Points/ FG Pct 3FG FT Rebounds/ Assists/ Turnovers/ Assist/Turnover Steals/ Blocks, Played game game Pct Pct game game game game ratio game game	layer Averages Games Minutes/ Points/ FG Pct 3FG FT Rebounds/ Assists/ Turnovers/ Assist/Turnover Steals/ Blocks/ Played game game Pct Pct game game game game ratio game game	astern III.		11/16/2	022		14:36	2-2	1.000	0-0	.000	0-0	.000	0	3 3	3.0	2	1	2	2	0	4	3.
Games Minutes/ Points/ FG Pct 3FG FT Rebounds/ Assists/ Turnovers/ Assist/Turnover Steals/ Blocks, played game game FC Pct Pct game game game ratio Steals/ game	Games Minutes/ game Points/ game FG Pct 3FG Pct FT Pct Rebounds/ Pct Assists/ game Turnovers/ game Assist/Turnover game Steals/ ratio Blocks/ game	otals				0	47:12	5-9	.556	0-0	.000	0-0	.000	1	39	3.0	6	1	2	4	1	10	3.3
inter sente	infer game see the game	Games		-	Poin	ts/	EC De	3FG	FT	Rebounds/	As	sists/	Turno	vers/	Assis	t/Tu	'nov	er		Steal	s/	Blo	cks/
3 15.7 3.3 55.6 0.0 0.0 3.0 0.3 0.7 0.5 0.3 1.	3 15.7 3.3 55.6 0.0 0.0 3.0 0.3 0.7 0.5 0.3 1.	DI															1101	U I					
			ga	me	gan	ne	FG PC	^L Pct	Pct	game	g	ame	gaı							gam	e	ga	
			ga		gan			Ρα					gaı							-	-	ga	
			ga		gan			Ρα					gaı							-	-	ga	me 1.3

	CAREER STATISTICS																			
			Field G	ioals	3-Poir	۱t	F-Thr	ows	I	Rebo	unds	5						Sco	ring	
SEASON	TEAM	GP-GS	MIN/AVG	FG-FGA	FG%	3FG-3FGA	3FG%	FT-FTA	FT%	OFF	DEF	тот	AVG	PF-FO	Α	то	BLK	STL	PTS	AVG
2022-23	OSU	3-0	47/15.7	5-9	.556	0-0	.000	0-0	.000	1	8	9	3.0	6-0	1	2	4	1	10	3.3
TOTAL		3-0	47/15.7	5-9	.556	0-0	.000	0-0	.000	1	8	9	3.0	6-0	1	2	4	1	10	3.3





- One of two walk-ons on the roster
 Did a post-graduate year at IMG Academy in 2021-22 before joining the program
- Is a hard worker who models his game after Kobe Bryant
 Brings a defensive presence on the perimeter

BAUMANN IN 2022-23

POINTS Season

REBOUNDS Season 1, vs. Robert Morris (11/7/22)

ASSISTS Season

STEALS

Season

BLOCKS Season

FIELD GOALS Season

FG ATTEMPTS Season

3-PT FGS Season

3-PT FG ATTS Season

FREE THROWS Season

FT ATTEMPTS Season

MINUTES Season 2:33, vs. Robert Morris (11/7/22)

				То	tal	3-Pointe	rs Fre	e throws	R	ebo	unds	5							
Opponent	t Dat	e GS	MIN	FG-FG	A PCT	3FG-3FGA	PCT FT-F	ТА РСТ	OFF	DEF	тот	AVG	PF	A	то	BLK	STL	PTS	AVG
Robert Mo	rris 11/07/2	022	02:33	0-0	.000	0-0	.000 0-	000. C	1	0	1	1.0	0	0	0	0	0	0	0.0
Totals		0	02:33	0-0	.000	0-0	.000 0-	0 .000	1	0	1	1.0	0	0	0	0	0	0	0.0
Player Averages																			
Games Minutes/ Point Played game gam			/ FG Pct	3FG Pct	FT Pct	Rebounds/ game	Assists game					t/Tu ratio		er		Steals/ game		Blocks/ game	
1						5		-				Turi	<u> </u>			guin	<u> ۲</u>	9-	-
1	2.6	0.	0 0.0	0.0	0.0	1.0) 0.	0	0.0)				0.0	_	<u> </u>	0.0	<u> </u>	0.(
1	2.6	0.	0 0.0	0.0	0.0	1.0	0.	0	0.0					0.0	_	<u> </u>	_		

	CAREER STATISTICS																			
				Field G	Field Goals 3-Point F-Throws Rebounds							Sco	ring							
SEASON	TEAM	GP-GS	MIN/AVG	FG-FGA	FG%	3FG-3FGA	3FG%	FT-FTA	FT%	OFF	DEF	тот	AVG	PF-FO	Α	то	BLK	STL	PTS	AVG
2022-23	OSU	1-0	3/2.6	0-0	.000	0-0	.000	0-0	.000	1	0	1	1.0	0-0	0	0	0	0	0	0.0
TOTA	۱L	1-0	3/2.6	0-0	.000	0-0	.000	0-0	.000	1	0	1	1.0	0-0	0	0	0	0	0	0.0





- One of two walk-ons on the roster
- Appeared in 23 games over the last two seasons at The Citadel
 Ohio native who returned to his home state to pursue a medical degree and someday would like to be a heart surgeon

SPENCER IN 2022-23

• Had a rebound and put-back for his first points as a Buckeye vs. Charleston Southern (11/10)

2022-23 GAME-BY-GAME STATISTICS

						3-Pointe	Free th	Rebounds										
Opponent	Date	GS	MIN	FG-FGA	РСТ	3FG-3FGA	РСТ	FT-FTA	РСТ	OFF	DEF	TOT A	VG	PF /	١то	BLK	STL F	PTS AVG
Robert Morris	11/07/2022		02:33	0-1	.000	0-0	.000	0-0	.000	1	0	1 1	L.0	0 () 1	0	0	0 0.0
Charleston So.	11/10/2022		03:32	1-2	.500	0-0	.000	0-0	.000	1	1	2 1	L.5	0 0	0 0	0	0	2 1.0
Totals		0	06:05	1-3	.333	0-0	.000	0-0	.000	2	1	3 1	5	0 () 1	0	0	2 1.0

Player Averages

Games Played	Minutes/ game	Points/ game	IFG Pct		FT Pct	Rebounds/ game	Assists/ game	Turnovers/ game	Assist/Turnover ratio	Steals/ game	Blocks/ game
2	3.0	1.0	33.3	0.0	0.0	1.5	0.0	0.5	0.0	0.0	0.0

	CAREER STATISTICS																			
			Field G	ioals	3-Poi	nt	F-Throws			Rebo	s									
SEASON	TEAM	GP-GS	MIN/AVG	FG-FGA	FG%	3FG-3FGA	3FG%	FT-FTA	FT%	OFF	DEF	тот	AVG	PF-FO	Α	то	BLK	STL	PTS	AVG
2020-21	Cit	11-0	88/8.0	5-17	.294	0-0	.000	1-4	.250	6	14	20	1.8	8-0	2	3	3	0	11	1.0
2021-22	Cit	12-0	88/7.3	2-8	.250	0-4	.000	5-9	.556	5	16	21	1.8	13-0	4	3	2	1	9	0.8
2022-23	OSU	2-0	6/3.0	1-3	.333	0-0	.000	0-0	.000	2	1	3	1.5	0-0	0	1	0	0	2	1.0
TOTAL FO	R OSU	2-0	6/3.0	1-3	.333	0-0	.000	0-0	.000	2	1	3	1.5	0-0	0	1	0	0	2	1.0
тот/	AL	25-0	182/7.3	8-28	.286	0-4	.000	6-13	.462	13	31	44	1.8	21-0	6	7	5	1	22	0.9

POINTS Season 2, vs. Charleston So. (11/10/22)

Career 7, vs. Toccoa Falls (12/5/20)

REBOUNDS

Season 2, vs. Charleston So. (11/10/22) Career 5, 3x (last: vs. Chattanooga, 1/29/22)

ASSISTS

Season Career 1, 6x (last: at Duke, 11/22/21)

STEALS Season Career 1, at Duke (11/22/21)

BLOCKS Season Career 2, 2x (at Duke, 11/22/21)

FIELD GOALS Season 1, vs. Charleston So. (11/10/22) Career 3, vs. Toccoa Falls (12/5/20)

FG ATTEMPTS

Season 2, vs. Charleston So. (11/10/22) Career 7, vs. Toccoa Falls (12/5/20)

3-PT FGS Season Career -

3-PT FG ATTS Season Career 1, 2x (last: at UNC Asheville, 12/1/20)

FREE THROWS Season

Career 3, vs. Chattanooga (1/29/22)

FT ATTEMPTS

Season Career 4, vs. Chattanooga (1/29/22)

MINUTES

Season 3:32, vs. Charleston So. (11/10/22) Career 21:48, vs. Carver (12/9/20)