SAN DIEGO STATE BASKETBALL

14 NCAA Tournament Appearances (9 times in last 13 years) • Record 14-Time Mountain West Conference Champion

Contacts: Richard Stern, Assistant Athletic Director - Media Relations (e-mail: rstern@sdsu.edu) • Jenna Meyer, Media Relations Coordinator (e-mail: jameyer@sdsu.edu)

LIVE COVERAGE

TV/Stream: CBS Sports Network

Chris Lewis (play-by-play) Avery Johnson (commentary) Kimani Morales (producer)



Aztec Radio Network: San Diego Sports 760

(pregame starts at 7 p.m. PT) Ted Leitner (play-by-play) Jon Schaeffer (pre-half-post)



Live Stats: GoAztecs.com

SiriusXM: Channel 138 or 202 SiriusXM App: Channel 965

SCHEDULE / RESULTS

Record: 21-5 | Home: 13-1, Away: 7-1, Neutral: 1-3 MW Record: 12-2 | Home: 6-1, Away: 6-1

			• •	
Date	SDSU	Орр.	Opponent (TV/Stream)	Time/Results
<u>N.7</u>	19/20		CAL STATE FULLERTON (YurView)	W, 80-57
<u>N.11</u>	19/20		BRIGHAM YOUNG (YurView)	W, 82-75
<u>N.15</u>	17/19		at Stanford (Pac-12 Network)	W, 74-62
N.21	17/19		^vs. Ohio State (ESPN2)	W, 88-77
N.22	17/19	14/12	^vs. Arizona (ESPN)	L, 70-87
N.23	17/19	9/9	vs. Arkansas (ESPN2)	
N.29	24/24		UC IRVINE (YurView)	
D.2	24/24		OCCIDENTAL (YurView)	
D.5	22/22		TROY (YurView)	
D.10	22/22		#vs. Saint Mary's (ESPN+)	
D.12	rv/rv		KENNESAW STATE (YurView)	W, 88-54
D.20	rv/rv		UC SAN DIEGO (FS1)	W, 62-46
D.28	rv/rv		*AIR FORCE (FS1)	W, 71-55
D.31	rv/rv		*at UNLV (CBS)	W, 76-67
J.7	rv/rv		*at Wyoming (CBS)	W, 80-75
J.10	23/25	rv/rv		W, 74-65
J.14	23/25	rv/rv		•
J.18	rv/rv		*at Colorado State (FS1)	
J.21	rv/rv		*at Air Force (CBSSN)	W, 70-60
J.25	rv/rv		*UTAH STATE (CBSSN)	W, 85-75
J.28	rv/rv		*SAN JOSE STATE (FS1)	
J.31		rv/	*at Nevada (CBSSN)	L, 66-75
F.3	22/rv			W, 72-62
F.8	25/23			W, 63-61
E11	25/23	,	*UNLV (FOX)	W, 82-71
F.15	21/20		*at Fresno State (CBSSN)	W, 45-43
F.21	22/20		*COLORADO STATE (CBSSN)	8 p.m. PT
F.25			*at New Mexico (CBSSN)	
F.28			*at Boise State (CBSSN)	•
M.4			*WYOMING (CBSSN)	7 p.m. PT
M.9			+MWT Quarterfinal (CBSSN)	TBA
M.10			+MWT Semifinal (CBSSN)	TBA
M.11			+MWT Championship (CBS)	TBA
	lim Maui Ins	itational	(Lahaina Maui)	100

- ^ Maui Jim Maui Invitational (Lahaina, Maui) # - Jerry Colangelo Classic (Phoenix, Ariz.)
- * Mountain West Game. + MW Tournament (Thomas & Mack Center, Las Vegas Nev.)

GAME 27

No. 22/20 SAN DIEGO STATE AZTECS (21-5, 12-2 MW) vs. COLORADO STATE RAMS (12-15, 4-10 MW)

Tuesday, Febuary 21 • 8 p.m. PT/8:05 p.m. PT (tip) • Steve Fisher Court at Viejas Arena • San Diego, Calif.



SAN DIEGO STATE

Head Coach: Brian Dutcher Career Record: 140-45 (6th Season) Record at San Diego State: Same Record vs. Colorado State: 9-2



COLORADO STATE

SERIES INFORMATION

Home (Viejas Arena).....

Neutral (Thomas & Mack) ...

MOUNTAIN WEST STANDINGS

Rk. Team W L Pct. Remaining

10 4 .769

2 .857

4. USU 10 5 .667 @WY. @LV. BS

10 4 .769 SJ, @FS, @WY, LV

standings the games of February 19.

Here is a look at the Mountain West Conference

Away (Moby Arena).

MWC Era

Dutcher vs. CSU ...

Head Coach: Niko Medved Career Record: 167-148 (10th season) Record at CSU: 87-55 (5th season) Record vs. San Diego State: 2-7

Series: San Diego State leads, 49-43 / SDSU won 2 strt.

SDSU as Top 25 Team.....8-1 (H: 5-0, A: 1-1, N: 1-0)

vs. Top 25 CSU Team......2-1 (H: 1-0, A: 0-1, N: 1-0)

15-27 (15-27)

..... San Diego State leads, 37-16

CS. @NM. @BS. WY

NM @SI SD @IIS

......9-2 (H: 4-1, A: 4-1, N: 1-0)

OFF THE BOUNCE (through games of Sunday, February 19)

- The No. 22-ranked San Diego State men's basketball team, in sole possession of first place in the Mountain West, faces Colorado State on Tuesday at Steve Fisher Court at Viejas Arena, a venue where the Aztecs have defeated the Rams in nine of its last 11 meetings, including four of the last five.
- San Diego State has won 31 of its last 35 conference contests (31-4), since the start of the 20219-20 campaign, and overall has emerged the victor in 13 of its last 14 (13-1) and 23 of its last 25 (23-2) Mountain West home games.
- The Aztecs are battle tested having played the 10th toughest schedule in the nation based on its average opponent's NET rank, through the games of February 19. The only schools in the AP Top 25 to have played a tougher schedule than the Aztecs is No. 2 Alabama with the sixth most difficult slate, No. 3 Kansas with the toughest schedule in the nation, No. 9 Baylor which has played the fifth hardest schedule and No. 19 Creighton has played the ninth most difficult slate. Colorado State has played the 57th most difficult schedule.
- San Diego State owns the seventh-best home record in the nation, since the start
 of the 2009-10 campaign, 197-25 (.887) and its 353-114 (.756) overall record in
 that time frame is the sixth best in the nation (see boxes on page 8).
- The last time out, San Diego State defeated Fresno State, 45-43, in its lone meeting
 with the Bulldogs in the regular season. It was the 15th time since the start of the 1999-00 season (780 games), SDSU has totaled 45 or
 fewer points, but the first time it has won a game when doing so. The Aztecs improved to 16-8 against Fresno State in the Mountain West
 era and have won the last eight straight against the Bulldogs, regardless of location.
- SDSU is 13-1 in its last 14 Mountain West home games and 78-11 since January 8, 2013, as a host in Mountain West games.
- SDSU is 52-1 in its last 53 games and has won 40 straight games in which it has shot at least 50.0 percent from the field, which it last did
 against UNLV (51.7 percent) on February 11 in its 82-71 win.
- San Diego State committed only three turnovers in its game against San Jose State. That is the fewest for an Aztec team, in a Division 1
 game, since the start of the 1999-00 season, a span of 779 games.
- On Tuesday evening, San Diego State and Colorado State will meet for the 93rd time overall and for the second time during the 2022-23
 campaign. The Aztecs own a 49-43 series advantage. At home SDSU is 29-14 overall including a 19-4 mark at Viejas Arena. Since the
 start of the 2009-10, SDSU is 11-2 against the Rams on its home floor.
- The last time San Diego State played Colorado State was just over a month ago, on January 18, 2023, in Fort Collins, Colo., at Moby Arena. The Aztecs defeated the Rams in overtime 82-76. It was the third slimmest margin of victory for SDSU in 13 wins at Moby since the inception of the Mountain West.
- San Diego State's calling card is defense, and it is again playing it at a high level according to Kenpom, which has the Aztecs ranked No.
 19 nationally in adjusted defense. In addition, the SDSU offense, which ended the 2021-22 campaign ranked No.
 167 in adjusted offense,

INSIDE THE MATCHUP

Below is a look at the averages in the last 11 games in the series between San Diego State and Colorado State.

SDSU	CSU
9	2
6	0
74.2	63.5
45.9	41.8
40.6	32.0
35.8	29.7
13.0	13.9
15.5	13.3
6.9	8.0
	9 6 74.2 45.9 40.6 35.8 13.0

AZTEC METRICS

Below is a look at the Aztecs rankings in major metrics, through the games of February 19.

Metric	Rank
NET	17
NET SOS	10
KenPom	17
BPI	27
RPI SOS	5
Sagarin	32
KPI	9
T-Rank	9

DEFENDING VIEJAS

Below is a look at the best home records since the start of the 2009-10 campaign.

Rk.	Team	W	L	Pct.
1.	Kansas	220	13	.944
2.	Gonzaga	204	14	.936
3.	Kentucky	219	20	.916
4.	Belmont	171	17	.910
5.	Duke	206	21	.907
6.	South Dakota State	169	18	.904
7.	San Diego State	197	25	.887
8.	Arizona	207	28	.881
9.	Stephen F. Austin	185	26	.877
10.	Murray State	181	26	.874

San Diego State Aztecs:

14-Time MW Champions, 13 Postseason Berths in Last 15 Years

SDSU has won at least 19 games in 17 straight season SDSU has advanced to the postseason in 14 of the last 16 seasons in which a champion was crowned (2006 NCAA, 2007-09 NIT, 2010-15 NCAA, 2016 NIT, 2018, 2021 & 2022 NCAA). SDSU has won 52 of last 56 gms. when leading at the half.

SDSU has won its last 90-of-96 when having a higher FG pct.

SDSU is 6th nationally in winning percentage (.756) since the

beginning of the 2009-10 season.

Since its founding in 1999, no men's basketball program has won more Mountain West championships (regular-season and tournament) than San Diego State's 14.

Since 2006, SDSU's 13 appearances in its conference champi onship game are tied for second most in Division I.

SDSU's 17 MW wins in 2019-20 are the most in MW history.

	Keshad John	son
U	Forward, 6-7, 225, Sr3L	(KEY-sh

Adam Seiko

Boston, Mass. (Sierra Canyon HS (Calif.))

Oakland, Calif. (San Leandro HS)

PPG 3FG RPG APG FG FT 2022-23 5.0 0.7 .563 250 .618 8.1 5.6 8.8 0.6 .566 5/17

Career Highs: Pts: 16, vs. San Jose State (1-28-23) | Rebs: 13,

RPG

7.0 1.5 0.7 .486

7.8 1.2 0.8 .484

2022-23

MW

(SAY-coe)

.615 vs. San Jose State (2-8-21) | <u>Asts:</u> 4, vs. UC San Diego (12-22-21)

Scored in double figures in 20 of his last 48 games, incl. 7 of the last 11 (did it 4 time in his first 52)... Last 8 gms: 10.1 ppg, 6.8 rpg, 61.2 FG pct)... Shot .500+ FG pct. in 57 career games (49-8 record)... SDSU is 20-3 when he scores 10+... Last 11 gms: 41-of-67 FG (61.2 percent)... Has produced double doubles in 2 of the last 8 games... Has played in 75 straight Aztec games (2nd most among active players).

CH 7 3s vs. Utah State (1/25) matches prgm record for a bench player... 36 career gms. w/multiple treys (30-6)... Last 9 gms.: 8.6 ppg, 23-of-45 3FGs (51.1 pct.), 24of-51 FG (47.1 pct.)... 10 straight 3s from CSF (12-8-21) to UCSD (12-22-21)... 79.6 pct. of career FGs are threes (144-of-181)... 62 conf. wins an SDSU & MW record... Competed for the Ugandan NT in AfroBasket 2021... Know for "3 & D"... 6th yr. Aztec

Guard, 6-3, 210 Sr.-4L

(MIKE-uh) Forward, 6-6, 200, Jr.-TR Detroit, Mich. (River Rouge HS/Oakland Univ.)

Career Highs: Pts: 25, vs. Utah State (1-25-23) | Rebs: 7, at UNLV (1-1-22) | Asts: 5, 2x, last: vs. San Jose State (2-8-21) RPG FT PPG APG FG 3FG 2022-23 0.5 75 32 416 376 766

MW 6.9 3.7 0.6 .403 .351 .815 Career Highs: Pts: 20, 3x, last: at Wright St. (3-3-22) Rebs: 12, 3x, last: at W. Virginia (11-9-21) | Asts: 4, 5x, last: vs. N. Kentucky (3-8-21)

<mark>2021-22 Horizon League All-Def. Team</mark>... Hit game-winning 3 w/ 2.4 secs. to play vs. UC Irivne... Last 3 gms.: 9.0 ppg (42.3 FG%), 4.3 rpg... Multiple steals in 36 games (95 total - 2.6/g)... 5+ rebs 44 times, incl. 5 games in double digits... 9-1 at SDSU w/ 2+ 3PFGM... One t/o or less in 49-of-85 career games... Shot .400+ from field in 51-of-84 games... Went 5-of-5 FG (3-of-3 3PFG) at CSU, 7-of-7 FT at AFA.

Lamont Butler

Guard, 6-2, 195, Jr.-2L Moreno Valley, Calif. (Riverside Poly HS)

PPG RPG APG FG 2022-23 89 23 32 413 329 696 MW 9.4 2.4 3.3 .400 .333 18/23 Career Highs: Pts: 23, at Wyoming (1-7-23) | Rebs: 6, 3x, last: vs. Creighton (3-17-22) | Asts: 7, vs. UNLV (2-11-23)

2021-22 MW All-Def. Team...23 pts (CH), 8-15 FG, 5-11 3FG at Wyoming (1-7-23)... Last 12 gms.: 9.7 ppg, 2.6 rebs, 3.7 assists... SDSU is 16-4 when he scores 10+ pts.. 1st Aztec in last 26 yrs w/ a perfect shooting night (6-of-6 FG & 3-of-3 3FG vs. Georgetown, 11-25-21) w/ those minimums... 2nd Aztec w/ 6:1 a-to-t/o ratio & 4 stls in a game vs. CS Fullerton (11-7-22) since 1999-00.

Demarshay Johnson Jr.

Forward, 6-9, 225, R-Fr.-HS Richmond, Calif. (Salesian College Prep)

RPG APG FG 2022-23 2.0 1.3 0.3 3/5 0.0 1.0 0.0

Career Highs: Pts: 8, vs. Occidental (12-2-22) | Rebs: 3, vs. Occidental (12-2-22) | Asts: 1, vs. Occidental (12-2-22)

Set CHs in points (8), rebounds (3) assists & blocks (1) vs Occidental... 3-star recruit out of HS & ranked the No. 27 center in the nation by 247Sports.com... Was 101-12 in his HS career, including a 37-0 record in Tri-County Athletic League contests... Was back-to-back (Fr. & So. yr) CIF North Coast Section Division III champion... In first three

FT

.500 19/24

.536 9/12

HS yrs, Salesian HS finished ranked No. 16, No. 14 & No. 31 nationally, respectively.

(DAIRY-on TRAH-mel) Guard. 5-10. 175. Sr.-TR Marin City, Calif. (Saint Ignatius HS/CCSF/Seattle U)

2022-23 .358 .307 .776 9.8 2.2 3.6 .265 7.2 1.8 3.6 .330 Career Highs: Pts: 39, vs. Abilene Christian (3-11-22) | Rebs:

RPG

2021-22 1st team NABC District 6, 1st team All-WAC, WAC All-Def. Team... Ranked 5th most productive pick & roll scorer in the nation (6.9 ppg) according to Synergy Sports .688 in 20221-22... In 79 career games: 10+ point gms: 60; 20+ point gms: 25... 3+ assists in 63 of 79 games... SDSU assist leader in 17-of-25 appearances. 8, vs. Utah Valley (1-12-22) | Asts: 13, vs. Portland (12-30-20)

Jaedon LeDee Forward, 6-9, 240, Sr.-TR

(JAY-din) Houston, Texas (The Kinkaid School/Ohio State/TCU)

2022-23 7.3 5.2 1.0 .478 0/7 .756 0/3 .737 MW 6.7 5.4 8.0 .524 Career Highs: Pts: 23, vs. BYU (11-11-21) | Rebs: 12, vs. UC San Diego (12-20-22) | Asts: 3, 3x, last: vs. UC San Diego (12-20-22)

ive 10+pts games at SDSU (26 total gms)/8 in 79 games at OSU & TCU... Hit .500+ FG in 45 career games... 23 pts (career high), 8-16 FG, 7-11 FT, 6 rebs vs. BYU (11/11)... One turnover or less in 88-of-105 career games... In his first start as an Aztec, vs. UC San Diego, grabbed a career-high 12 rebounds... First double double as an Aztec; at Utah State (14 points, 10 rebounds) on Feb. 8.

2022-23 MW Preseason Newcomer of the Year... MW Player of the Week (11/14)...

Matt Bradley

Miles Byrd

Guard, 6-7, 175, Fr.-HS

Stockton, Calif. (Lincoln HS)

Guard, 6-4, 220, Sr.-1L San Bernardino, Calif. (Wasatch Academy/Cal)

.375 2022-23 13.0 3.9 2.2 .412 .787 .448 .723 MW 14.9 2.4 .431 3.6 Career Highs: Pts: 30, at Wyoming (2-28-22) | Rebs: 10, 5x,

last: vs. Nevada (1-10-23) | Asts: 8, vs. Occidental (12-2-22) PPG RPG APG FG 3FG 2022-23 1.5 7/13 2/7 0.5

MW Career Highs: Pts: 8, vs. Occidental (12-2-22) | Rebs: 1, 2x, last vs. UC San Diego (12-20-22) | Asts: 6, vs. Occidental (12-2-22)

Preseason All-MW... Jerry West Award Watch List... In 16 MW road gms.: 17.0 ppg, 4.4 rpg, 2.6 apg, 96-of-203 FG (47.3 pct.), 38-of-80 3FG (47.5 pct.)... A trey in 38 of last 48 gms (91 total)... Multiple treys in 21 of last 42 gms (66 total)... 4+ rebs in 96 career games (5.7/gm)... Multiple assists in 81 career gms (256 total)... 143 career gms: 10+ points: 114 times; 20+ points: 38 times... No. 11 NCAA active scorer w/2,170 pts.

Set CHs in pts (8) & assts (6) vs Occidental.. 6 assts equals 2nd most for Frosh in

the Dutcher/Fisher era (Chase Tapley 9 on 12/31/09)... 53.8 FG% this year... 4-star

prospect rated No. 89 nationally, No. 20 shooting guard & No. 10 overall in Calif.... Sr.

yr. avg 17.2 pts, 5.2 rebs, 3.3 assists, 2.8 steals and 1.2 blocks... 1st tm All-Nor Cal,

first-team all-state CalHiSports, SacHiSports PoY & Tri-City AL MVP & PoY.

Elijah Saunders

Forward, 6-8, 240, Fr.-HS (ee-LIE-zha SAWN-ders) Phoenix, Ariz. (Sunnyslope HS)

PPG 3FG FT RPG ΔPG FG 2022-23 1.2 1.3 0.7 5/18 2/11 2/6 0.7 0.2 1/3 0/2

Career Highs: Pts: 6, vs. Kennesaw St. (12-12-22) | Rebs: 8, vs. Occidental (12-2-22) | Asts: 3, 2x, last: vs. Kennesaw St. (12-12-22)

Set career highs in rebs (8) assts (3) vs Occidental & pts (6) vs. Kennesaw St.... 4-sta prospect, 1,000-pt scorer & McDonald's All-American nominee... As a Jr. & Sr., earned back-to-back Conference 6A Player of the Year, 6A Southwest Section Player of the Year, and Arizona Republic All-Arizona Team honors. . . In his final 2 seasons, was 46-4 and 14-0 in Conference 6A play & won a state championship.

Nathan Mensah

Forward, 6-10, 230, Sr.-4L Labadi, Accra, Ghana (Findlay Prep (Nev.))

PPG RPG APG FG 3FG FT 2022-23 6.9 6.1 0.5 .545 1/1 .682 6.9 6.2 0.6 .515 .683

Career Highs: Pts: 19, vs. UC San Diego (12-22-21) | Rebs: 15, at Arizona State (12-10-20) | Asts: 4, vs. San Jose State (3-12-19)

2021-22 MW Def. PoY/2nd team All-MW... No. 3 on SDSU career blocks list (212)... Had a 4-block, 5-steal gm. vs. UNM (1-31-22), the 1st Aztec to do that in the Dutcher/ Fisher era... 17 pts, 4-of-4 FG, 9-12 FT, 6 rebs, 2 blocks vs. Boise State (2/3)... When he shoots at least 40.0 pct., SDSU is 74-22... A block in 58 of last 68 games & multiple blocks in 37 (102 total - 2.7/g) of those 58 games... Dbl. Dbl vs. UNLV (11pts/11rebs)

Aguek Arop

Forward, 6-7, 225, Sr.-4L (ah-GW-ook ah-ROPE) Omaha, Neb. (Omaha South HS)

FT PPG RPG APG FG 3FG 2022-23 1/4 12/19 43 26 09 692 4.0 2.7 0.7 1/2 9/11 .656 Career Highs: Pts: 14, at Air Force (11-22-21) | Rebs: 8, 4x,

last: at Air Force (1-21-23) | Asts: 4, vs. Saint Mary's (12-10-22)

Avg. 11.0 pts. and 6.6 rebs. per 40 minutes played this year... 6-of-7 FGs at UNLV & season-best 12 pts... 118-of-239 rebs since 2019-20 are on off. glass... Multiple offensive rebounds in 21 of the last 58 games he has played... Avg. 4.2 off. rebounds per 40 mins. last season... When he grabs at least 2 off. boards, SDSU is 32-9... Has a 7-foot wingspan... Good mid-range game... Does all the little things to win games.

6th year Head Coach / 140-45 • 24th season at SDSU / 34th seasons overall

The only first year coach in the country to guide his team to the NCAA tournament in 2017-18 season.

At least 21 victories in each of his first 5 seasons as HC. A member of all of SDSU's record 14 MW championships. Helped Michigan to 3 NCAA national championship game

appearances, incl. the program's first national title in 1989 His teams are 118-9 when owning a higher FG pct.

His teams are 89-10 when the opponent shoots 40 pct. or less from the floor.

His teams are 81-10 at home & 54-5 in its last 59 hm gms.

SCHI	EDULE/RESULTS		
Date	Opponent (Television/Strea	ım)	Note
N.1	SAN DIEGO CHRISTIAN (exhibition)	W, 102-52	» The Aztecs are 10-0 vs. San Diego Christian; SDSU has outscored SDCC 864-to-500 in the series, an average of 86.4-to-50.0 points per game.
N.7	CAL STATE FULLERTON (YurView)	W, 80-57	» San Diego State is 23-10 all-time against the Titans including wins in each of the last four; On its home floor SDSU is 14-4 against the Titans.
N.11	BRIGHAM YOUNG (YurView)	W, 82-75	» The Aztecs improve to 8-9 against the Cougars in Viejas Arena & have wins in five of the last seven games against Brigham Young.
N.15	at Stanford (Pac-12 Network)	W, 74-62	» In its first game agaisnt Stanford since the 1997-98 season, SDSU (1-4) wins its first game in the series.
N.21	^vs. Ohio State (ESPN2)	W, 88-77	» San Diego State is 3-1 vs. the Buckeyes, including back-to-back wins in the quarterfinal round of the Maui Jim Maui Invitational.
N.22	^vs. Arizona (ESPN)	L, 70-87	» Arizona has won 25-of-32 all-time, including the last two matchups, both in the Maui Invitational.
N.23	^vs. Arkansas (ESPN)	ot-L, 74-78	» The Aztecs are 0-3 vs. Arkansas and the last matchup prior to this year's Maui Invitational coming on 12/3/85.
N.29	UC IRVINE (YurView)	W, 72-69	» SDSU has won 12 of the 19 games in the series, including the last four straight, the longest win streak in the series.
D.2	OCCIDENTAL (YurView)	W, 95-57	» Overall SDSU is 26-8 in a series which began in 1927, incl. wins in the last 11 straight.
D.5	TROY (YurView)	W, 60-55	» SDSU ties series w/victory (1-1); 6 FGs allowed in the 2nd half are the 3rd fewest in a half since the start of 1999-00 (5 FG - 11 times, 3 FG - 2 times).
D.10	#vs. Saint Mary's (ESPN+)	L, 61-68	» The Aztecs & Gaels are 7-7 all-time & SDSU is 2-3 on a neutral court
D.12	KENNESAW STATE (YurView)	W, 88-54	» SDSU is 1-0 in the all-times series and its 34-point margin of victory is the worst the Owls have suffered since a 35-point loss to No. 9 Creighton (12/4/20).
D.20	UC SAN DIEGO (FS1)	W, 62-46	» Aztecs are 13-0 vs. UC San Diego. SDSU has handed the Tritons to its two lowest scoring games (40 & 46 pts) since 11/21/04.
D.28	*AIR FORCE (FS1)	W, 71-55	» SDSU is 35-6 vs. Air Force in games played in San Diego; Aztecs are 16-0 in Viejas against the Falcons since the 2005 season.
D.31	*at UNLV (CBS)	W, 76-67	» Aztecs 20-2 in last 22 vs. UNLV (any location); SDSU 13-1 in its last 14 games vs. UNLV at Thomas & Mack Center.
<u>J.7</u>	*at Wyoming (CBS)	W, 80-75	» SDSU is 11-1 in last 12 games vs. Cowboys regardless of location; The Aztecs were the only visitor to win in the Arena-Auditorium last year.
<u>J.10</u>	*NEVADA (CBSSN)	W, 75-64	» SDSU is 11-0 vs. Nevada at home in the MW era and is 13-1 all-time at home vs. the Wolf Pack.
<u>J.14</u>	*NEW MEXICO (CBSSN)	L, 67-76	» The Aztecs 16-game home win streak snapped on Jan. 1, SDSU is 7-2 in last nine vs. UNM at home.
<u>J.18</u>	*at Colorado State (FS1)	ot-W, 82-76	» SDSU is 12-5 in its last 17 at CSU. Two of the last four times CSU lost by double digits in Moby Arena, it has been at the hands of the Aztecs.
<u>J.21</u>	*at Air Force (CBSSN)	W, 70-60	» The Aztecs are 24-17 all-time in games played at USAFA; Aztecs are 7-2 in last nine visits to the Academy, including wins in its last four in a row.
<u>J.25</u>	*UTAH STATE (CBSSN)	W, 85-75	» SDSU is 9-0 vs. Utah State at home since Aggies joined the league in '13-14 & eight of those nine wins are by double digits.
J.28	*SAN JOSE STATE (FS1)	W, 72-51	» The Aztecs are 32-8 all-time vs. SJSU at home and 14-1 in their last 15, including 10 in a row.
<u>J.31</u>	*at Nevada (CBSSN)	L, 66-75	» SDSU 9-game win streak, regardless of location, snapped; The Aztecs are 6-5 in games played at Lawlor Events Center.
<u>F.3</u>	*BOISE STATE (FS1)	W, 72-52	» San Diego State is 10-3 all-time at home against the Broncos; 20-point loss is the second worst MW loss for BSU since joined the league in 2011-12.
<u>F.8</u>	*at Utah State (CBSSN)	W, 63-61	» SDSU is 5-4 at USU in the MW era & snapped a three goame losing steak in Logan, its longest losing streak on the Aggies home floor.
<u>F.11</u>	*UNLV (FOX)	W, 82-71	» SDSU had gone 342 days without a loss & had a 26-game win streak snapped the last time UNLV was in Viejas (2-22-20). SDSU is 8-1 in the last 9 in VA.
<u>F.15</u>	*at Fresno State (CBSSN)	W, 45-43	» Dating back to 1941, SDSU is 26-33 in Fresno, but in the 14 games since the Save Mart Center opened the Aztecs are 10-4.
F.21	*COLORADO STATE (CBSSM)	8 p.m. PT	» SDSU has won nine of the last 11 meetings regardless of location; 19-4 vs. Colorado State all-time in Viejas Arena.
F.25	*at New Mexico (CBSSN)	8 p.m. MT	» The 28-point win (85-57 on 1-29-20) in its last game at New Mexico is SDSU's largest in The Pit in 42 all-time games.
<u>F.28</u>	*at Boise State (CBSSN)	7 p.m. MT	» SDSU is 4-6 all-time in Boise; the Aztecs were swept in the season series last year for just the second time since the series started in 1976-77.
M.4	*WYOMING (CBSSN)	7 p.m. PT	» San Diego State closes the regular season against Wyoming for the first time in the MW era & is 30-11 vs. the Cowboys in SD.
Mounta	iin West Championship (Thoma	s & Mack Cente	r; Las Vegas, Nev.)
M.8	First Round (MWN)	TBA	» The Aztecs will be in search of their seventh Mountain West tournament championship.
M.9	Quarterfinal (CBSSN)	TBA	» San Diego State has won tourney titles in 2002, 2006, 2010, 2011, 2018, and 2021.
M.10	Semifinal (CBSSN)	TBA	» SDSU is 37-16 all-time at the MW Championship, representing the best overall record in the event in league history.
<u>M.11</u>	Championship (CBS)	TBA	» San Diego State has won a Mountain West-high 14 conference crowns (regular season, tournament).

^- Maui Jim Maui Invitational, Lahaina Gvic Center, Lahaina, Maui; #- Jerry Colangelo Classic, Footprint Center, Phoenix, Ariz.; *- Mountain West game. All times local to the site. Games and times are subject to change.

slots in at No. 49 through 25 games this year and SDSU is No. 17 in adjusted efficiency margin.

- San Diego State has appeared in the Associated Press' Top 25 Poll for 98 weeks since the start of 2010-11 season. SDSU's 98 weeks in the top
 25 are the 18th most nationally and are the most for any California school in that time frame (see graphic on page 9).
- SDSU enters tonight's game battle tested, including having played the fewest Quad 4 games, one (1), among the 363 Division I schools who
 compete in men's basketball. The only team with fewer than three Quad 4 games, and ranked ahead of the Aztecs is No. 2 Alabama which
 has played two (2) games against Quad 4 competition.
- San Diego State, which in 2021-22 reached the Mountain West championship game for the fifth time in head coach Brian Dutcher's five
 seasons, looks for its unprecedented 15th Mountain West men's basketball title. Entering the 2022-23 season, San Diego State, the most
 successful program in conference history, has won eight regular season and six Mountain West tournament titles.
- San Diego State has a 29-8 record (78.4 percent) in true road games since the start of the 2019-20 season. That is the second best record in
 the nation trailing only Gonzaga's 29-4 record (87.9 percent).
- San Diego State owns a 97-21 record (82.2 percent) since the start of the 2019-20 campaign. That's the fourth best record in the nation, trailing Gonzaga's 113-12, Houston (107-20) and Baylor (101-20), and better than Kansas' 105-23.
- Senior Matt Bradley finished the Fresno State win with 10 points. It was his 17th 10-plus point game of the season and the 114th double-digit scoring effort of his career. In addition he led the team with three assists.
- Senior Keshad Johnson led the Aztecs with 10 rebounds at Fresno State. It marked the third time this season he has grabbed double digit
 boards and the seventh time in his career. Every time he has had 10-plus rebounds, the Aztecs have won (7-0).
- Brian Dutcher is now in his sixth season as SDSU's head coach and his 24th on the Aztec sidelines. In his five-plus seasons as head coach,
 he has led the Aztecs to four conference titles, five MW championship game appearances, a 140-45 (.757) overall record eighth best in the
 nation, has been named the national coach of the year and twice the Mountain West Conference Coach of the Year.

MEDIA RELATIONS

MEDIA RELATIONS OFFICE

Fowler Athletics Center 5302 55th Street, Suite 3014 San Diego, CA 92182 Office: 619.594.5547 Fax: 619.582.6541

RICHARD STERN

Assistant Athletic Director - Media Relations Coaching Staff & Student-Athlete Interviews

E-Mail: rstern@sdsu.edu Office: 619.594.5548 Cell: 408.318.8111

JENNA MEYER

Media Relations Coordinator

E-Mail: jameyer@sdsu.edu Office: 619.594.5547

SERIES VS. COLORADO STATE

	S. CULUKADU STA Diego State leads, 48-43		
	as Arena)		-14 (19-4)
Away (Mo	by Arena)	15-:	27 (15.27)
Neutral (T	homas & Mack Center)		5-2 (4-2)
SDSU as To	p 25 Team	B.1 (H: 5-0, A: 2	-1, N: 1.0)
vs. Top 25 (CSU Team 2	2-1 (H: 1-0, A: 0	-1, N: 1-0)
	Sa		
	Colorado State	9-2 (H: 4-1, A: 4	
	CS Location	· ·	Score
D.30.61 J.13.79	San Diego (PG) (KI *Fort Collins) <u>L</u>	57-72 76-82
F.9.79	*San Diego (SA)	W	90-83
J.3.80	*San Diego (SA)	W	86-71
F.2.80	*Fort Collins	L	66-68
J.5.81	*San Diego (SA)	W	78-66
F.5.81 J.23.82	*Fort Collins *Fort Collins	W W	53-51 57-50
M.4.82	*San Diego (SA)	W	68-62
J.27.83	*San Diego (PG)	W	59-45
F.28.83	*Fort Collins	L	55-70
F.4.84	*Fort Collins	L	63-68
<u>F.29.84</u> F.7.85	*San Diego (PG) *San Diego (SA)	L W	59-61 75-72
F.23.85	*Fort Collins	VV L	72-78
J.4.86	*San Diego (SA)	W	72-56
J.30.86	*Fort Collins	L	72-75
J.10.87	*Fort Collins	L	79-84
<u>F.5.87</u> J.22.88	*San Diego (SA) *Fort Collins	<u>L</u>	<u>62-64</u> 54-78
J.22.00 M.3.88	*San Diego (SA)	ı İ	59-76
J.5.89	*San Diego (SA)	W	62-57
F.2.89	*Fort Collins	L	47-67
E18.90	*San Diego (SA)	L	57-64
M.3.90	*Fort Collins *Fort Collins	L	45-62
J.12.91 F.14.91	*San Diego (SA)	L I	51-61 50-67
J.30.92	*Fort Collins	i	63-76
F.22.92	*San Diego (SA) (d) L	66-74
J.9.93	*Fort Collins (d)	L	67-82
F.27.93 J.8.94	*San Diego (PG) (c *San Diego (PG)	l) <u>L</u> L	<u>78-79</u> 60-74
J.0.74 F.24.94	*Fort Collins	_	83-98
J.4.95	*Fort Collins	Ĺ	64-80
M.4.95	*San Diego (PG)		75-58
J.2.96	*San Diego (SA)	W	87-67
<u>F.29.96</u> J.18.97	*Fort Collins *San Diego (PG)	L ot-L	74-87 90-93
F.13.97	*Fort Collins	UI-L L	74-87
J.27.00	*Fort Collins	Ĺ	67-75
F.12.00	*San Diego (CA)	L	46-74
F.5.01	*Fort Collins	L	56-77
<u>M.3.01</u> J.19.02	*San Diego (CA)	W W	<u>78-73</u> 81-69
F.16.02	*San Diego (CA) *Fort Collins	W	75-63
F.1.03	*San Diego (CA)	<u>"</u>	69-72
W.3.03	*Fort Collins	L	89-102
J.24.04	*Fort Collins	2ot-L	82-92
E23.04	*San Diego (CA)	W	72-64
J.24.05 F.19.05	*San Diego (CA) *Fort Collins	W ot-L	84-77 88-93
1.4.06	*San Diego (CA)	W	83-75
F.4.06	*Fort Collins	W	85-81
W.9.06	^N-Denver (QF)	W	64-52
1.13.07	*San Diego (CA) (d		81-76
F.10.07 M	*Fort Collins (d) ^N-Las Vegas (QF	W) L	81-66
<u>M.8.07</u> J.29.08	*Fort Collins (:20.9		64-69 83-82
M.1.08	*San Diego (CA)	, w W	86-62
J.31.09	*Fort Collins	W	78-59
M.4.09	*San Diego (CA)	W	68-59
J.30.10	*Fort Collins	W	64-52
M.3.10	*San Diego (VA)	W	68-55

QUICK HITS FROM THE FRESNO STATE GAME

- The Aztecs move to 5-0 this season, 42-2 in the Brian Dutcher era when it limits its opponent to less than 35 percent shooting.
- San Diego State's 45 points are the fewest it has scored in a road win since at least the 1996-97 season.
- SDSU moves to 96-94 in Mountain West road contests since the inception of the league in 1999-00, which is the best record in league history, and San Diego State is the only program with a winning percentage above .500 in conference road games.
- San Diego State records its 17th 21-win season in the last 18 campaigns.
- Head Coach Brian Dutcher records his sixth consecutive 21-win season. No other head coach in San Diego State history has put together that many 20-win seasons to start his career.
- SDSU wins the 21st of its last 24 Mountain West games overall (21-3).
- San Diego State improves to 7-1 on the road this season and its 100-58 record in road games since the start of the 2009-10 season is
 the fifth best in the nation.
- Since the start of the Brian Dutcher era, the start of the 2017-18 season, San Diego State improves to 31-18 (63.3 percent) in Mountain West road games.
 - SDSU improves to 140-45 (.757) under Brian Dutcher.
- San Diego State, as a top-25 team, moves to 8-0 when it has played Fresno State and 6-0 when playing in the Bulldogs' Save Mart Center.

OUR RESUME

Below is a look at some highlights from San Diego State's NCAA tournament resume (through the games of February 19).

- The Aztecs have impressive metrics, including 17th in the NET (tops in the MWC), 17th in KenPom (tops in the MWC), 9th in T-Rank (tops
 in the MWC) and 32nd in Sagarin Rating (tops in the MWC).
- San Diego State has played the 10th toughest schedule in the nation based on its opponent's NET ranking.
- San Diego State has quality wins, including a 20-point win over No. 23 Boise State (72-52), a 9-point win over No. 34 Nevada (74-65), a
 10-point home win over No. 33 Utah State (85-75) and a 63-61 win at Utah State, an 11-point neutral court win over No. 68 Ohio State
 (88-77), a pair of wins over No. 85 UNLV 9-points (76-67 in Las Vegas and an 11-point (82-71) in San Diego, and a 7-point win over
 No. 94 Brigham Young (82-75).
- San Diego State has played the fewest number of Quad 4 games, one, in the nation. Only one program, other than San Diego State, has
 played less than three Quad 4 games No. 2 Alabama.
- The Aztecs are 2-4 in Q1 games, but it is worth noting that only one of those six games were played at home.
- San Diego State has suffered only one true road loss (at NET No. 34 Nevada).
- San Diego State has suffered three losses on a neutral floor (vs. NET No. 7 Saint Mary's, NET No.11 Arizona & NET No. 19 Arkansas).

HOME COURT ADVANTAGE

San Diego State has advanced to the NCAA tournament 10 of the last 12 seasons in which a national championship has been crowned, and has an NIT national semifinalist appearance during that span as well. One reason for the success is that Viejas Arena is a very tough place for opponents. Since the start of the 2009-10 campaign, and after 15 home games this season, San Diego State has the seven-highest winning percentage in the country, amassing a 197-25 home record, winning 88.7 percent of its home games during that span. In the midst of the 2022-23 season, here are a few of the categories to keep an eye on.

- In its last 233 home games, San Diego State has compiled a 207-26 mark (88.8 percent), including a 108-12 record (90.0 percent)
 against non-conference competition at Viejas Arena.
- Since the start of the 2002-03 season, San Diego State has a 143-30 (82.7 percent) home record against conference opponents.
- Since the start of the 2012-13 campaign, the Aztecs are 152-21 (87.9 percent) at home, including a 67-9 (88.2 percent) record in non-conference home contests during that stretch and 64-7, 90.1 percent, against non-top 25 non-conference foes.
- The Aztecs are 75-11 (87.2 percent) in their last 86 conference home games and 71-9 (88.8 percent) in their last 80 non-conference home games.

MORE HOME COOKING

- In the last 57 home games, San Diego State is 52-5, with an average scoring margin of +14.3 points in those victories. In 44 of those 57 home wins, the game was decided in the Aztecs' favor by at least nine points.
- The Aztecs current 13-game non-conference home court win streak, started on November 11, 2021, against UC Riverside, equals the sixth-longest in school history; a win streak that began on December 16, 2000 and ran to November 23, 2002.
- San Diego State is 63-6 in its last 68 home games dating back to January 1, 2019.
- The Aztecs are 45-5 in their 50 Mountain West Conference home games since January 24, 2018.
- San Diego State has never had an undefeated home season as a Division I program. The last time the Aztecs made it through the home
 portion of the schedule unscathed was 1966-67. That season, San Diego State went 16-0 at home en route to a 24-5 record. In the Division
 I era, SDSU has ended the home portion of its schedule with a single loss on seven occasions (1977-78, 2009-10, 2010-11, 2012-13,
 2013-14, 2014-15 and 2019-20).

SWEET HOME CALIFORNIA

In the first 26 games of the campaign, from Cal State Fullerton (11/7) to at Fresno State (2/15), the Aztecs have won 15-of-16 contests in the state of California. Here is how important that is:

- Since the start of the 2010-11 season, San Diego State is 215-36 (.861) in games played in the state of California.
- Since the start of the 2010-11 season, San Diego State is 183-24 (.884) in games played in Viejas Arena.
- Since the inception of the Mountain West, San Diego State is 150-44 (.773) in league games played in Viejas Arena, which includes a
 4-14 record in its first 18 league home games.

CALIFORNIA DREAMIN' FOR SDSU...CALIFORNIA NIGHTMARE FOR IN-STATE OPPONENTS

- Since the start of the Coach Dutcher/Fisher era (1999-2000), the Aztecs are 132-35 (.790) against 24 of the other 25 current Division I schools in California (SDSU has not played Cal Baptist), and have a winning record against all but four of those 24 opponents.
- In the last 96 home games against those same 24 opponents, and starting in 1999-2000, San Diego State is 87-11 (.888).
- In program history against the 24 schools, the Aztecs are 466-325 (.589) overall.

San Diego State opened the 2022-23 season hosting an in-state foe in Cal State Fullerton and improved to 23-10 against the Titans in the all-time series. The Aztecs won at Stanford, 74-62, to capture its first win against the Cardinal in five tries and downed UC Irvine 72-69. SDSU fell 61-68 to Saint Mary's in the Jerry Colangelo Classic at Phoenix, won 62-46 over UC San Diego, and 72-51 against San Jose State. SDSU

won (45-43) at in-state Division I opponents Fresno State on February 15 at the Save Mart Center.

97 WINS IN LESS THAN FOUR YEARS...AND MORE

Since the start of the 2019-20 season, San Diego State, through the games of February 15, has a 97-21 record.

- The 97 victories are tied for the ninth most in four seasons in program history and its 82.2 percent winning percentage is the best for any
 Aztec team over a four-year period since the start of its Division I era (1970-71).
- In the five-plus seasons Brian Dutcher has been at the helm of the program, his Aztecs' 140 triumphs are the fourth most in program
 history and his 75.7-win percentage (140-45), is the best of any head coach in the 101 years of San Diego State basketball and the eighth
 best in the nation in that time frame.

KEYS TO VICTORY

- San Diego State is 17-2 this season when leading at the half. (SDSU is 184-23 (.889) in the last 207)
- San Diego State is 17-1 this season when leading with five minutes to play. (SDSU is 380-14 (.964) in the last 394)
- San Diego State 15-2 this season when scoring first. (SDSU is 215-56 (.793) in the last 271)
- San Diego State is 17-2 this season when it outrebounds its opponent. (SDSU is 243-38 (.865) in the last 281)
- San Diego State is 16-1 this season when it attempts more free throws than its opponent. (SDSU is 229-33 (.874) in the last 262)
- San Diego State is 17-1 this season when it shoots a higher field goal percentage. (SDSU is 280-18 (.940) in the last 298)
- San Diego State is 10-1 this season when its opponent shoots 40% or lower. (SDSU is 299-39 (.885) in the last 338)
- San Diego State is 9-0 this season when it holds its opponent to under 60 points. (SDSU is 84-7 (.923) in the last 91)
- San Diego State is 15-2 this season when it commits fewer turnovers than its opponent. (SDSU is 142-25 (.850) in the last 167)

AZTECS AT NO. 22/20 IN THE POLLS

After a hard-fought victory at Fresno State last week, and in sole possession of first place in the Mountain West, the San Diego State men's basketball team slots into this week's Associated Press Top 25 Poll at No. 22 and the USA Today Coaches Poll at No. 20. The Aztecs totaled 336 points in the AP poll, garnered 180 in the Coaches poll, and remains the only program in the conference to be ranked in either.

With its appearance in this week's AP poll, San Diego State is ranked for the 98th week since the start of the 2010-11 season, more than any other program in the state of California and the 18th most in the nation in that time frame.

San Diego State is ranked No. 22 for the seventh time in school history. SDSU has appeared in every position in the AP poll between No. 4 and No. 25, except for No. 12.

The latest ranking, released on February 20, marks the sixth time SDSU has appeared in the AP Top 25 on this date., and for the year the Aztecs have been included in the poll for 10 weeks.

TOP-25 FACTS

- San Diego State opened the 2022-23 season ranked No. 19 in the Associated Press Top 25 Poll. It is the fourth time that SDSU has been
 included in the AP's preseason poll; all coming during the Dutcher/Fisher era and is the second highest ranking for the program in the
 initial poll of a year.
- The previous three occasions when San Diego State was ranked in the preseason poll by the AP voters was prior to the 2010-11 season
 when the Aztecs were initially No. 25; prior to the 2012-13 campaign, when SDSU was No. 20; and the most recent appearance before this
 year, was 2014-15 when the Scarlet and Black was No. 16, the program's highest ranking in the preseason poll.
- How important is the preseason ranking or what does it portend? The three previous Azlec teams which were ranked in the preseason AP
 poll, finished a combined 84-23, including a 44-3 mark in Viejas Arena. Each squad made at least the round of 32 in the NCAA tournament
 with the 2010-11 team reaching the Sweet 16 and finishing the season with a 34-3 record.
- San Diego State's longest consecutive streak of weeks ranked in the AP Top-25 is 22 straight (Dec. 2, 2013-to-Dec. 15, 2014).
- Entering this season, the Aztecs had appeared in the AP Poll for 88 weeks, and all have come since the start of the 2010-11 campaign.
- As of the Monday, February 20 poll, San Diego State's 98 appearances since the start of the 2010-11 campaign, are the most of any school
 in California. (See box in the left column of page 9)
- Prior to this season's ranking, the last time the Aztecs appeared in the AP poll was March 15, 2021, the final poll of the 2020-21 season, and the Aztecs were ranked No. 16.
- Since the start of the 2019-20 season San Diego State has appeared in the USA Today Coaches Poll 29 times, including this year's preseason ranking of No. 20.

OFF THE BENCH

San Diego State's bench scored 45 of the team's 85 points (52.9 percent) vs. Utah State (1/25), and this group of reserves may be the program's best since the start of the Dutcher/Fisher era (1999-00 season).

- San Diego State's bench scoring ranks No. 1 in the Mountain West and No. 25 in the nation.
- The Aztecs bench is averaging 26.7 points per game, 3.8 more than the 22.9 of the 2020-21 team's bench, the highest since the start of the 1999-00 season.
- SDSU's 12.9 rebounds from the bench are 1.3 more than the average of the 2015-16 reserves, the best in the Dutcher/Fisher era.
- In addition, the 2022-23 bench's, 9.0 defensive rebounds, 9.2 field goals, 3.2 three-pointers, 3.9 offensive rebounds, and 5.2 free throws
 are all currently single-season bests for the program, since the inception of the Mountain West (1999-00).
- The 2.3 steals and 73.8 free throw percentage rank second for the bench since the start of the Dutcher/Fisher era.
- The Aztec bench has outscored its opponents bench 695-to-423 (26.7-to-16.3 points per game).
- San Diego State's bench has matched or outscored its opponents bench in 22 of the team's 26 games and in those 22 games, SDSU has
 come away with 18 wins (17-4).

SEIKO...EN FUEGO VS. UTAH STATE

Senior Adam Seiko missed the team's game at Air Force on January 21, but came to Viejas ready to go from the moment he stepped on the floor for the Aztecs game against Utah State on January 25.

- He checked into the game with 15:01 on the clock, took 1:06 to get acclimated and then exploded on the Aggies.
- He hit his first shot, a 3-pointer, at 13:55; his second, a 3-pointer, at 12:47; his third, a 3-pointer, at 11:53; his fourth, a 3-pointer, at 9:50 and, a heat check 3-pointer, his fifth, at 9:30.
- In the span of 4:25 on the floor, the Boston native was 5-of-5 from the bonus distance to propel San Diego State from a 9-7 lead to a

SERI	Fς ۱	ון נו	DLORADO STATE (rontinuad)	
M.11.10	LJ	٥. در		W	70 71
M.11.10 F.2.11	7		^N-Las Vegas (QF) (d) *Fort Colling (101.9)	W	<u>72-71</u> 56-54
	9		*Fort Collins (:01.8)		
M.5.11			*San Diego (VA)	W	66-48
J.28.12	13		*Fort Collins (d)	-	60-77
F.25.12	24		*San Diego (VA)	W	74-66
M.9.12	18		^N-Las Vegas (SF)	W	79-69
J.12.13	16		*San Diego (VA)	ot-W	79-72
<u>F.13.13</u>		24	*Fort Collins	L	60-66
J.1.14	21		*Fort Collins	W	71-61
<u>F.1.14</u>	5		*San Diego (VA) (d)	W	65-56
J.24.15			*Fort Collins	L	73-79
F.14.15			*San Diego (VA)	W	72-63
M.13.15			^N-Las Vegas (SF)	W	<u>56-43</u>
J.13.16			*Fort Collins	W	69-62
F.2.16			*San Diego (VA)	W	69-67
J.28.17			*San Diego (:03.8) (VA)	(d) L	77-78
F.25.17			*Fort Collins (:04.1)	L	55-56
M.10.17			^N-Las Vegas (SF)	L	63-71
J.2.18			*Fort Collins	W	77-68
J.24.18			*San Diego (VA)	W	97-78
F.12.19			*Fort Collins	W	71-60
D.4.19			*Fort Collins	W	79-57
F.25.20	5		*San Diego (VA)	W	66-60
J.2.21			*San Diego (VA)	L	67-70
J.4.21			*San Diego (VA)	W	78-65
J.8.22		20	*San Diego (VA) (d)	W	79-49
F.4.22			*Fort Collins	ï	57-58
M.11.22		23	N-Las Vegas (SF)	W	63-58
J.18.23			*Fort Collins	ot-W	82-76
3.13.20			Tota Commis	V	32 70

d - day; N - neutral site; PG - Peterson Gym; SA - Sports Arena; CA - Cox Arena; VA - Viejas Arena; QF - Quarterfinal; SF - Semifinal; K1 - San Diego Kiwanis Christmas Tournament; * - conference game; ^ - conference tournament; 0:00 — Time remaining when winning shot was made in the final 10 seconds; The number under the team's initials is its AP ranking at game time.; ^ - conference tournament

30-WIN SEASONS IN CALIFORNIA (since 2010-11)

California schools that have compiled 30 win seasons since the start of the 2010-11 campaign.

```
San Diego State (3)
```

34-3 (2010-11)

31-5 (2013-14)

30-2 (2019-20)

Saint Marv's (1)

30-6 (2017-18)

UCLA(1)

31-5 (2016-17)

2022-23 MW STANDINGS (through the games of February 19)

	Conference			Overall		
	W	L	Pct.	W L	Pct	
San Diego St. (22/20)	12	2	.857	21 5	.808	
Boise State (rv/rv)	11	3	.786	21 6	.778	
Nevada (rv/)	10	4	.714	20 7	.741	
Utah State	10	5	.667	21 7	.750	
New Mexico	7	7	.500	20 7	.741	
San Jose State	7	7	.500	16 11	.593	
UNLV	5	10	.333	16 11	.503	
Air Force	5	10	.333	14 14	.500	
Fresno State	5	10	.333	9 17	.346	
Colorado State	4	10	.286	12 15	.444	
Wyoming	3	11	.214	8 18	.308	

2022-23 MW PLAYERS OF THE WEEK

Date	Player
Nov. 14	Darrion Trammell, Sr., G, San Diego State
	(Freshman) Darrion Williams, F, Nevada
Nov. 21	Ed Harkless, Sr., G, UNLV
	(Freshman) Darrion Williams, F, Nevada
Nov. 28	Maurice Udeze, Sr., F, New Mexico
	(Freshman) Corbin Green, F, Air Force
Dec. 5	Max Rice, Sr., G, Boise State
	(Freshman) Donavan Dent, G, New Mexico
Dec. 12	Noah Reynolds, So., G, Wyoming
	(Freshman) Rytis Petraitis, F, Air Force
Dec. 19	Isiah Stevens, Sr., G, Colorado State
-	(Freshman) Rytis Petraitis, F, Air Force
Dec. 26	Will Baker, Jr., C, Nevada
	(Freshman) Rytis Petraitis, F, Air Force
Jan. 2	Matt Bradley, Sr., G, San Diego State
	(Freshman) Rytis Petraitis, F, Air Force
Jan. 9	Ed Harkless, Sr., G, UNLV
	(Freshman) Nick Davidson, F, Nevada
Jan. 16	Jaelen House, Sr., G, New Mexico
	(Freshman) Marcell McCreary, F, Air Force
Jan. 23	Jamal Mashburn Jr., Jr., G, New Mexico
	(Freshman) Rytis Petraitis, F, Air Force
Jan. 30	Ed Harkless, Sr., G, UNLV
	(Freshman) Darrion Williams, F, Nevada
Feb. 6	Jarod Lucas, Sr., G, Nevada
	(Freshman) Nate Barnhart, F, Wyoming
Feb. 13	Matt Bradley, Sr., G, San Diego State
	(Freshman) Darrion Williams, F, Nevada
Feb. 20	Max Shulga, Jr., G, Utah State
	(Freshman) Rytis Petraitis, F, Air Force

AZTECS VS. MOUNTAIN WEST

vs. CURRENT MEMBERSHIP

Record: 423-311 (H: 246-91, A: 141-199, N: 36-21)

Streak: W4 (last: F.15.23 at Fresno State)

	Overall W-L	Home W-L	Away W-L	Neu. W-L	Strk
Air Force	64-24	35-6	24-17	5-1	W8
Boise State	18-10	10-3	4-6	4-1	W1
Colorado State	49-43	29-14	15-27	5-2	W2
Fresno State	70-56	41-20	26-33	3-3	W8
Nevada	25-7	13-1	7-6	5-0	L1
New Mexico	43-49	28-14	12-30	3-5	Ll
San Jose State	46-35	32-8	13-26	1-1	W10
UNLV	42-37	19-13	22-22	1-2	W5
Utah State	17-9	9-1	5-5	3-3	W3
Wyoming	49-41	30-11	13-27	6-3	W9
TOTAL	423-311	246-91	141-199	36-21	

- 26-11 advantage.
- To let the nets cool off, he subbed out for three minutes, and when he returned, made it an even six threes in the first half; nailing his last of the first period with 1:23 to play, making the score 42-27 at intermission.
- He sank his first triple of the second half, making him 7-of-7, all from the bonus distance.
- His seven threes equals the program record for a player coming off the bench (also: David Abramowitz, Feb. 10, 2000 vs. Utah) and was one off the program record for a game which has been achieved four times, most recently by Jordan Schakel dropped eight on Colorado State on January 4, 2021.

THE GOOD HANDS PEOPLE

In its game against San Jose State on January 28, the Aztecs committed only three turnovers. It is the fewest it has had in a game since at least the 1999-00 season, a total of 777 games. It bettered the previous best, four turnovers, which SDSU has achieved nine times, the last of which came on March 14, 2015 in the championship game of that season's Mountain West tournament against Wyoming.

 The team that holds the record for the fewest turnovers by a Mountain West program, since the inception of the league, is Wyoming which committed just one turnover in a February 28, 2012 game against TCU.

ONCE IS GOOD, BUT TWICE IS NICE

Senior Keshad Johnson has played 98 games in his Aztec career and in the first 92 he compiled two double doubles: 11 points, 10 rebounds at UNLV on Jan. 1, 2022 and 14 points, 10 rebounds vs. New Mexico on Jan. 31, 2022.

- Against Utah State (1/25) Johnson recorded his fourth with 11 points and 10 boards...right on the heels of his third which came the game before that, at Air Force (1/21) with 13 points and 10 rebounds.
- Double doubles are better than good for the Aztecs. When the Aztecs, currently on the roster, reach a double double, the team is a perfect

STREAKS ON THE LINE FOR THE AZTECS ON TUESDAY

When the Aztecs play Colorado State on Tuesday here are some of the streaks that are on the line for SDSU:

- 40-game win streak when shooting 50 percent or better.
- 26-game win streak in games in which it scores between 80-89 points.
- 14-game win streak when leading with five minutes to play.
- 14-game win streak when it shoots a higher percentage than its opponent.
- 11-game win streak when it commits fewer turnovers than its opponent.
- 8-game win streak when holding its opponent less than 60 points.
- 6-aame win streak in aames played in February.
- 4-game win streak in games played in Viejas Arena.
- 2-game win streak against Colorado State, regardless of location.

ALL SCHEDULES AND RECORDS ARE NOT THE SAME

Through the games of February 13, San Diego State, 20-5 on the season, has played the eighth most difficult schedule in the nation, based on its opponent's NET rank.

- Of the 363 schools that are competing at the Division I level, the Aztecs have played just one game (1-0) against Quad 4 opponents. That is the fewest of any team in the nation. SDSU has played 4.0 percent of its schedule against Quad 4 teams.
- Boise State, a game behind San Diego State at the top in the Mountain West, has played six Quad 4 teams (6-0). Nevada has played four Quad 4 games and has a 4-0 record in those games, and Utah State has played four Quad 4 games and has gone 3-1 in them.
- . Of the 16 teams ahead of the Aztecs in the NET, through the games of February 19, there is one close to the Aztecs' one (1) Quad 4 game: No. 2 Alabama which has played two (2-0).
- Houston, which is No. 1 in the NET, has feasted on Quad teams with a gaudy 8-0 record. Those eight wins equal nearly 30 percent of the team's Division I win total this season (25).
- No. 11 in the NET, Arizona, having tested themselves eight times against Quad 4 teams, is 8-0, and those eight wins account for 33.3 percent of its 24 Division 1 wins. In the latest AP poll, published on February 13, Arizona was ranked No. 7.

So all schedules and records are not the same.

SIX IS ENOUGH

When San Diego State defeated Air Force 70-60 on January 21, it marked the third time since the start of the 2017-18 season the SDSU recorded six or fewer assists in a Mountain West game. SDSU is 2-1 in those three games.

- Since the start of the 2009-10 campaian, the Aztecs are 10-6 in league games when they tally no more than six assists in a game.
- Since the start of the Mountain West era (1999-00), the Aztecs have totaled six or fewer assists in a league game 24 times and earned 11 victories in those games.
- The fewest assists San Diego State has recorded and earned a win in a league game was four against Fresno State (58-47) on January 27, 2015.
- Overall, since at least the start of the 1996-97 season, the fewest assists San Diego State has recorded in a win are four. The Aztecs have done it three times; the aforementioned Fresno State game, vs. No. 25 Utah (53-49) on November 18, 2014, and vs. Wyoming (69-64 in overtime) on March 11, 2006.

SEIKO ALL-TIME WINNER IN MOUNTAIN WEST HISTORY

Playing in the Aztecs 82-76 win at Colorado State on January 18, senior guard Adam Seiko racked up his 56th career win in a Mountain West game. Those 56 wins are the most for any player in Mountain West & Aztec history (The league's initial year of existence was 1999-2000).

- Entering the game against Fresno State, Seiko has been a part of 62 wins in Mountain West games.
- With four Mountain West games remaining on the schedule for the Aztecs and if SDSU goes 3-1 in those contests (equal to the program's conference winning percentage since 2009-10 - 74.6 percent) and the Boston native stays healthy, Seiko could complete his career with 65 conference wins.
- San Diego State has eight of the top-10 players on the all-time league games won list.
- The only non-Aztecs among the top-10 of the most Mountain West wins are Justin Bean (Utah State). Max Rice and Chandler Hutchinson (Boise State) who are tied for eighth place with 50 victories.

Current SDSU players Nathan Mensah (52 wins), Aquek Arop (51 wins) and Keshad Johnson (45 wins) are ranked No. 4, No. 5 and No. 18 on

MENSAH SWATS HIS WAY TO HISTORY

Senior forward Nathan Mensah, the reigning Mountain West Defensive Player of the Year, cemented his place in Aztec history in SDSU's 82-76 overtime victory on Jan. 18, 2023, at Colorado State.

- With his second blocked shot of the game, with 16 seconds remaining in the extra period, the Accra, Ghana native reached 200 blocked
 shots for his career achieving the final milestone of a three-part record. He became the second Aztec in the 102 years of the program to
 score at least 800 points, grab at least 700 rebounds and block at least 200 shots. He joined Leonard Allen, who accomplished the triumvirate during his career from 1982-1985, as the only two SDSU players to reach all three milestones.
- Mensah enters the Colorado State game with 912 career points, 825 rebounds (No. 3 on the program's career list) and 212 blocked shots (No. 3 on the program's career list).
- With 3 more blocks he will pass Allen's 214 career rejections to become the No. 2 shot blocker in SDSU basketball history.

WELCOME BACK MATT

Senior Matt Bradley is one of the nation's elite scoring guards. In 2021-22 he was one of six players in the nation to average 16.9 points and 5.4 rebounds, while shooting 43.8 percent from the floor, 40.1 percent from the bonus distance, 77.9 percent from the line. In addition, he was one of two players, who in a minimum of 15 home games, averaged 18.2 points while shooting at least 48.2 percent from the floor (with a minimum of 195 shot attempts) and 46.4 percent (on a minimum of 69 3-point attempts)...and is the only Division I player who has returned in 2022-23 with those stats.

- In the team's first eight games, he averaged 8.8 points on 15-of-52 FG (28.8 percent), with 3.4 rebounds and 1.0 assist.
- Since then, in the last 18 games, he is averaging 13.8 points on 87-of-201 FG (43.3 percent), including 32-of-80 3PFG (40.0 percent), with 3.8 rebounds and 2.2 assists and tallied his first double double of the season (17 points and 10 rebounds vs. Nevada 1/10/23) and second as an Aztec.
- For his career, Bradley is a 15.2 points per game scorer on 43.2 percent shooting with 4.5 rebounds and 2.0 assists per game.

MORE ON BRADLEY

Senior Matt Bradley finished the team's game against Air Force (12/28) with a season-high 27 points on 9-of-12 shooting, including 6-of-7 from beyond the arc, 3-of-5 from the charity stripe and added three rebounds, an assist, a steal and did not turn the ball over in 31 minutes of action. He is the eighth Aztec, since at least the start of the 1996-97 season, to enjoy a game of at least 25 points without a turnover and is the first to do is since Jeremey Hemsley (2016-19) scored 30 points in 33 minutes at Nevada without a turnover on January 4, 2017. The other Aztecs to accomplish those minimums are:

- Xavier Thames (January 25, 2014, at Utah State) 31 points, zero turnovers in 39 minutes.
- Xavier Thames (January 15, 2014, vs. Fresno State) 28 points, zero turnovers in 34 minutes.
- Chase Tapley (December 22, 2012, vs. San Francisco) 33 points, zero turnovers in 35 minutes.
- Brandon Heath (January 24, 2004, vs. Colorado State) 26 points, zero turnovers in 43 minutes.
- Aerick Sanders (December 31, 2003, vs. Portland) 34 points, zero turnovers in 40 minutes.
- Evan Burns (February 24, 2003, vs. New Mexico) 31 points, zero turnovers in 34 minutes.
- Jason Richey (December 2, 1997, vs. Oregon) 25 points, zero turnovers in 38 minutes.

TO 2,000 POINTS...AND BEYOND

Senior Matt Bradley emerged from the UNLV game (12/31) the eighth active player in Division I to score 2,000 career points.

- The product of San Bernardino, Calif., enters the Colorado State game with 2,170 points, No. 9 among active players, and is one of 22 active
 players who have reached the 2,000-point milestone.
- Among the group, there are 13 players who stand 6-4 or shorter, Bradley among them. Within that group he reached the milestone in the second fewest field goal attempts (1.509) and overall has grabbed the most rebounds (648).
- San Diego State will play a minimum of five more games this season, if he scores at his career average (15.2 points per game), he will add 76 more points and would complete his college career with 2,246 points.

HEAT CHECK FROM THE BONUS DISTANCE

San Diego State has hit 10 or more 3-pointers in eight contests this season, including six of the team's last 15 games, and has won each of the eight contests when it knocks down double digit treys. How effective has the 3-point shooting been in the last 15 games?

- In the last 15 contests, the Aztecs have totaled 119 treys and have shot 38.6 percent from the bonus distance (119-of-308).
- In its four previous games against Division I opponents, before this surge, SDSU made 13 threes and shot 25.6 percent (21-of-82).

DUTCHER KEEPS THE BALL ROLLING...AND ROLLING

Brian Dutcher is on The Mesa in now his 24th season, 18 of them as the top man on San Diego State Hall of Fame Head Coach Steve Fisher's bench. In that time, he's experienced 525 victories, 14 Mountain West titles and helped the Aztecs to 15 postseason tournaments, including 10 NCAA appearances and a pair of Sweet 16 berths (2011, 2014).

- Since his ascension to the top job, prior to the 2017-18 season, he has captured four Mountain West crowns and guided his team to the championship game in the league tournament each of his five years.
- In his inaugural campaign, in 2017-18, he was the only first-year Division I head coach to guide his team to the NCAA Tournament.
- He is the only head coach in program history to win at least 20 games in each of his first six seasons.
- His 119 wins in his first five seasons are a program record for victories in a coach's first five campaigns.
- His 139 wins to date are the most of any head coach who started at his current institution at the start of the 2017-18 season.

SERIES HISTORY VS. COLORADO STATE

This is the 93rd meeting between Colorado State and San Diego State with the Aztecs owning a 49-43 advantage in the series, including a 36-16 lead in the Mountain West era.

- The Aztecs once trailed the series, 12-29, (SDSU is 37-14 since that time) and the last time the series was last tied was in 2017-18
 (41-41).
- The Aztecs are 29-14 at home against the Rams, including 19-4 in Viejas Arena, and have a 16-2 home record against CSU since the start of the 2002-03 season.

SDSU CAREER RECORD BOOK

BLOCKED SHOTS (since 1978-79 season)							
Rk	Name	Years	GP	Blk.			
1.	Skylar Spencer	13-14-15-16	144	303			
2.	Leonard Allen	82-83-84-85	116	214			

19-20-21-22-23

REBOUNDS

	Rk	Name	Years	GP	REB
	1.	Michael Cage	81-82-83-84	112	1,317
	2.	Al Skalecky	66-67-68	82	1,090
	3.	Nathan Mensah	19-20-21-22-23	133	825

VICTORIES (since 1975-76 season)

Nathan Mensah

	OILLES (SINCE 1775 70	Journal			
Rk	Name	Years	GP	VIC.	
1.	Skylar Spencer	13-14-15-16	144	109	
2.	Adam Seiko	19-20-21-22-23	141	109	
3.	D.J. Gav	08-09-10-11	140	105	

CONFERENCE VICTORIES

Rk	Name	Years	GP	VIC.		
1.	Adam Seiko	19-20-21-22-23	79	**62		
2.	Winston Shepard	13-14-15-16	70	55		
	Skylar Spencer	13-14-15-16	70	55		
4.	Nathan Mensah	19-20-21-22-23	68	52		
5.	Aguek Arop	19-20-21-22-23	66	51		
** - als	** - also the Mountain West record					

GAMES PLAYED

Rk	Name	Years	GP
_1.	Skylar Spencer	13-14-15-16	144
2.	Adam Seiko	19-20-21-22-23	141
5.	4 players tied		134
9.	Nathan Mensah	19-20-21-22-23	133
14.	2 players tied		124
16.	Aguek Arop	19-20-21-22-23	122

THREE-POINT PERCENTAGE (min. 100 career 3-point field goal)

Rk	Name	Years	3FG/A	3FG%
1.	Tony Ross	87-88-89	270/589	45.84
2.	Jordan Schakel	18-19-20-21	225/527	42.69
3.	Al Faux	01-02	106/256	41.41
4.	Adam Seiko	19-20-21-22-23	144/353	40.79

FREE THROW PERCENTAGE (min. 100 career free throws)

Rk.	Player	Years	FT/A	FT%
1.	Jordan Schakel	18-19-20-21	147/169	86.98
13.	Brandon Heath	04-05-06-07	410/524	78.24
14	Matt Bradley	22-23	172/220	78 18

FIELD GOAL PERCENTAGE (min. 500 career attempts)

(tare and				
Rk	Name	Years	FG/A	FG%
1.	Billy White	08-09-10-11	529/881	60.04
7.	Michael Cage	81-82-83-84	679/1,238	53.95
8.	Nathan Mensah	19-20-21-22-23	356/659	54.02

GAMES STARTED (since 1978-79)

Rk	Name	Years	GP	GS
1.	Billy White	08-09-10-11	134	124
2.	D.J. Gay	08-09-10-11	140	120
	Brandon Heath	04-05-06-07	125	120
4.	Nathan Mensah	19-20-21-22-23	133	117

BEST OF THE BEST...OF THE BEST

Below is a look at the best records since the start of the 2009-10 campaign. (through the games of Feb. 19)

Rk.	Team	W	L	Pct.
_1.	Gonzaga	417	68	.860
2.	Kansas	409	89	.821
3.	Duke	388	102	.792
4.	Kentucky	383	110	.777
_5.	Saint Mary's	352	110	.762
6.	San Diego State	353	114	.756
_7	Arizona	359	117	.754
8.	Wichita State	348	115	.752
9.	vell	255	100	7.17
	Villanova	355	120	.747
10.	Villanova Belmont	355 340	115	.747

BEST HOME RECORDS

Below is a look at the best home records in the nation since the start of the 2009-10 campaign. (through the games of Feb. 19)

Rk.	Team	W	L	Pct.
1.	Kansas	220	13	.944
2.	Gonzaga	204	14	.936
3.	Kentucky	219	20	.916
4.	Belmont	171	17	.910
5.	Duke	206	21	.907
6.	South Dakota State	169	18	.904
7.	San Diego State	197	25	.887
8.	Arizona	207	28	.881
9.	Stephen F. Austin	185	26	.877
10.	Murray State	181	26	.874

BEST ROAD RECORDS

Below is a look at the best road records in the nation since the start of the 2009-10 campaign. (through the games of Feb. 19)

Rk.	Team	W	L	Pct.
_1.	Gonzaga	112	25	.818
2.	Wichita State	107	45	.704
3.	Saint Mary's	97	43	.693
4.	Kansas	97	49	.664
5.	San Diego State	100	58	.633
6.	Vermont	135	80	.628
_7.	Belmont	134	80	.626
8.	Villanova	104	63	.623
9.	VCU	98	61	.616
10.	Arizona	90	58	.608

BEST ROAD & NEUTRAL RECORDS

Below is a look at the best road and neutral records in the nation since the start of the 2009-10 campaign. (through the games of Feb. 19)

Rk.	Team	W	L	Pct.
1.	Gonzaga	213	54	.798
2.	Kansas	189	76	.713
3.	Duke	182	81	.692
_4	Villanova	181	91	.665
5.	Wichita State	156	81	.658
_ 6.	Kentucky	164	90	.646
_7.	Saint Mary's	140	79	.639
8.	Virginia	146	83	.638
9.	San Diego State	156	89	.637
10.	Belmont	169	98	.633

- SDSU has won 27 of the last 34 regular-season matchups, 19of the last 23 in Viejas Arena, since the inception of the Mountain West.
- San Diego State's two longest winning streaks against Colorado State are a nine-game run from Jan. 29, 2008 to March 5, 2011 & a
 five-game streak which started on Jan. 2, 2018 and was snapped on Jan. 2, 2021.
- Nineteen of the last 24 meetings between the teams have been decided by 11 points or less (the outliers came in 2015 in Las Vegas
 when the game was decided by 13 points, SDSU's 19-point win at home in 2017-18, the Aztecs 22-point victory on Dec. 4, 2019, a
 13-point triumph on Jan. 4, 2021, and 30-point dismantling on Jan. 8, 2022).
- SDSU has held Colorado State below 50 percent from the field in each of the last 35 encounters (CSU shot 50.9 percent on March 8, 2007).
- When SDSU shot 55.6 percent from the field on Jan. 24, 2018, 51.9 percent on Feb. 12, 2019 and 55.8 percent on Jan. 4, 2021, it
 marked the only times either team shot 50 percent or better from the field in any of the last 27 meetings.
- In 30 of the last 35 meetings (27 of which have been won by SDSU), Colorado State has shot 40.9 percent from the field (795-of-1 943).
- San Diego State has 10 turnovers or less in 13 of the last 26 meetings (287 total; 11.0 tpg).
- The Aztecs have hosted Colorado State four times in its Mountain West home opener and are 4-1 in those games. (81-69 on Jan. 19, 2002, 83-75 on Jan. 4, 2006, 79-72 in overtime on Jan. 12, 2013, 67-70 on Jan. 2, 2021 & 79-49 on Jan. 8, 2022).
- All-time series meetings against Colorado State can be found in the columns on page four and five.
- Career stats of current San Diego State student-athletes against the Rams are located below.

Player	Record	GP	GS	MinAvg.	FG-A	Pct.	3FG-A	Pct.	FT-A	Pct.	OR	DR	TR	RPG	Ast.	TO	Blk.	Stl.	Pts.	PPG
Matt Bradley	3-1	4	4	119-29.8	23-56	.411	10-19	.526	16-18	.889	5	16	21	5.3	10	9	1	4	72	18.0
Micah Parrish	1-0	- 1	0	30-30.0	5-5	1.000	3-3	1.000	2-3	.667	3	2	5	5.0	0	2	0	3	15	15.0
Darrion Tramm	iell 1-0	1	1	32-32.0	4-11	.364	0-5	.000	3-7	.750	0	3	3	3.0	6	5	0	3	11	11.0
Lamont Butler	4-2	6	4	125-20.8	18-44	.409	5-14	.357	9-10	.900	4	11	15	2.5	9	8	1	10	50	8.3
Nathan Mensal	n 6-2	8	8	189-23.6	18-32	.563	0-0	.000	8-16	.500	18	28	46	5.8	6	4	12	4	44	5.5
Adam Seiko	5-2	7	2	142-20.3	10-30	.333	9-26	.346	8-12	.667	1	13	14	2.0	13	9	0	2	37	5.3
Aguek Arop	7-1	8	0	129-16.1	17-33	.515	1-4	.250	5-9	.556	10	13	23	2.9	6	11	4	7	40	5.0
Keshad Johnso	n 3-2	5	4	89-17.8	7-17	.412	0-4	.000	9-16	.563	12	10	22	4.4	3	6	3	5	23	4.6
Jaedon LeDee	1-0	- 1	0	13-13.0	2-3	.667	0-0	.000	0-3	.000	2	4	6	6.0	2	0	0	1	4	4.0
Jared Barnett	1-0	- 1	0	2-2.0	0-0	.000	0-0	.000	0-0	.000	0	1	1	1.0	0	0	0	0	0	0.0
Cade Alger	1-0	1	0	2-2.0	0-0	.000	0-0	.000	0-0	.000	0	1	1	1.0	0	0	0	0	0	0.0

LAST TIME VS. COLORADO STATE

San Diego State 82, Colorado State 76

January 18, 2022 | Moby Arena | Fort Collins, Colo.. | Attn: 6,008

FORT COLLINS, Colo. — Lamont Butler scored a team-high 19 points and Micah Parrish was perfect from the field as the Aztecs earned an 82-76 overtime win at Colorado State on Wednesday evening. Colorado State tied the game with five seconds left in regulation before the Aztecs took control in overtime to earn the win.

SDSU (14-4, 5-1 MW) would set the tone early in overtime when Matt Bradley sank two foul shots and then the Aztecs made back-to-back threes. Parrish nailed his third of the game and Butler sank his second of the game to give San Diego State a 75-70 lead with two minutes to play. Then with 39 seconds to play Bradley iced the game with another from bonus distance to give the Aztecs an 80-73 lead and eventually their fifth conference win of the year.

Earlier on it was Colorado State (10-10, 2-5 MW) who jumped out to a 9-2 lead early on, before the Aztecs settled into the game courtesy of a Butler triple. Later in the half Jaedon Ledee threw down a monster dunk courtesy of a pass from Darrion Trammell, before Parrish picked off a pass and went the other way with it for another dunk, making it a 19-17 Colorado State lead with 11:23 left in the first half.

The Aztecs would take the lead with just over four minutes remaining in the half when Ledee scooped up a loose ball in the paint and dunked it home to give San Diego State a 26-25 lead with 4:22 left in the half. However, it was the Rams who would close the half strong and took a 34-28 lead into the halftime break.

Both teams opened the second half with multiple defensive stops, with the score 37-30 Colorado State with 15 minutes to play. Then the Aztecs defense continued to make plays. On back-to-back possessions the Aztecs picked off passes leading to an Adam Seiko triple and another Parish dunk to cut the deficit to three, 40-37 with 13:59 left in the game.

A few minutes later Parrish drilled a three to give the Aztecs their second lead of the game, 44-43. The teams would trade buckets for the next few minutes as the Rams took a 54-53 lead with six minutes to go.

Parrish would make his basket of the game a few minutes later, this one a triple and the foul to tie the game at 56-56. He then made the following free-throw to give the Aztecs a 57-56 advantage with 4:59 remaining. Matt Bradley scored on a tough drive to the hoop with 2:59 to go to make it a 59-56 lead for SDSU.

The squads would trade baskets down the stretch and the Rams tied the game with five seconds left to force the game to overtime with the score tied at 65-65. The Aztecs then ran out 82-76 winners in overtime.

LAST TIME OUT

No. 21 San Diego State 45, Fresno State 43

February 15, 2023 | Save Mart Center | Fresno, Calif. | Attn: 7,012

FRESNO, Calif. -- Matt Bradley scored 10 points and No. 21 San Diego State slipped past Fresno State 45-43 on Wednesday night.

San Diego State (21-5, 12-2 Mountain West Conference) has won four in a row and eight of nine overall, extending its win streak against the Bulldogs to eight games.

"I told the guys I don't care what anybody says, it was a beautiful win," San Diego State coach Brian Dutcher said. "We find a way to win. That's it."

Nathan Mensah had eight points, eight rebounds and four blocks for SDSU, and Keshad Johnson added seven points and eight boards. Isaiah Hill converted a three-point play and Anthony Holland made a 3-pointer before Jemarl Baker Jr. hit a turnaround jumper to cap an 8-0 run that gave Fresno State a 41-40 lead with 4:51 to play.

Darrion Trammell answered with a layup about a minute later and Jaedon LeDee hit one of two free throws to put SDSU ahead by two. Hill made a layup that tied it 43-all with 2:42 remaining, but Fresno State went 0 for 6 from the field the rest of the way. LeDee sank one of two free throws with 2:07 left to give the Aztecs a 44-43 lead, and Mensah added a foul shot with six seconds to go. Hill missed a shot for the Bulldoas as time expired.

"I couldn't be more proud of our effort, how we hung together," Dutcher said.

"Sometimes when things aren't going well, teams will crumble. They'll separate. They'll get frustrated. And we just stay singularly focused on trying to win the game."

Hill led Fresno State (9-16, 5-9) with 16 points and Eduardo Andre had 10 points, nine rebounds, two blocks and two steals.

The Bulldogs shot 31% (17 of 55) from the field and went just 2 of 25 from 3-point range.

Hill scored 11 points and Andre added eight points with five rebounds in the first half as Fresno State took a 25-23 lead into the break despite shooting 1 of 10 from 3-point distance and committing 10 turnovers.

Fresno State shot 6 of 28 (21.4%) from the field and scored just 18 points in the second half on its way to its lowest-scoring output of the season.

"Eighteen points we gave them in the second half," Dutcher said, "and it was just enough to get a victory."

San Diego State is 9-0 this season when holding its opponent under 60 points.

WHAT HAPPENS IN LAS VEGAS...IS USUALLY GOOD FOR SAN DIEGO STATE

- Overall, San Diego State has a 42-37 lead in the all-time series with UNLV. At one time, the Aztecs trailed 26-6 in the series, but is 36-11
 in the last 47 meetings between the teams.
- Since the start of the 2008-09 campaign, San Diego State has 42 victories at Thomas & Mack Center. That is the most victories by any
 school in the nation in any venue in which they have not played a home game during that span. In second place is Villanova in Madison
 Square Garden with 34 victories.
- San Diego State is 13-1 in its last 14 games at UNLV (games played at Thomas & Mack Center).
- San Diego State is 20-2 in the last 22 games played between the Aztecs and Rebels.
- Brian Dutcher has been on the sidelines for 37 of San Diego State's 41 victories in the series. While Dutcher has been on the Aztec sidelines
 for the 36 series wins, the victories have come against nine different UNLV head coaches (Bill Bayno, Max Good, Charlie Spoonhour, Jay
 Spoonhour, Lon Kruger, Dave Rice, Todd Simon, Marvin Menzies, T.J. Otzelberger and Kevin Kruger).

PLAYER TIDBITS

Senior Guard Matt Bradley

2022-23: 13.0 points, 3.9 rebounds, 2.2 assists, 41.2 FG%, 37.5 3FG%, 78.7 FT%

Career: 15.2 points, 4.5 rebounds, 2.0 assists, 43.2 FG%, 39.7 3FG%, 81.4 FT%

2022-23 - Preseason All-Mountain West, Mountain West Player of the Week (Jan. 2) & (Feb. 13)

2021-22 - 2nd-team NABC All District 17, MW Newcomer of the Year, 1st-team All-Mountain West

- At UNLV (12/31), became the eighth active player in Division I to surpass 2,000-career points.
- No. 11 active scorer in Division I (2,170 career points)
- In 31 career MW games averages 17.5 points on 45.5 percent shooting (185-of-407), including 46.8 percent from distance (72-of-154), w/ 4.8 rebs, & 2.6 assists.
- Is one of two active players, who began their career in 2018-19, with 2,170 career points, 645 rebounds and 290 assists (also: Taevion
 Kinsev of Marshall).
- Is utilizing the extra year of eligibility offered by the NCAA due to the COVID-19 pandemic.
- The only active player in Division I, whose first collegiate season was in 2018-19, who has at least 2,170 points, 645 rebounds and has shot at least .430 from both the field and at least .395 from 3-point range.
- As an Aztec, when he shoots at least .400 from the floor, overall SDSU is 27-4 and when he does it at home, SDSU is 18-0.
- Is shooting 43.3 percent (87-of-201) overall and 40.0 percent from long range (32-of-80) in the last 18 games vs. 36.4 percent (32-of-88), including 31.3 percent from distance (10-of-32) in the season's first eight contests.
- With 27 points & zero turnovers against Air Force, he is the eighth Aztec since at least the start of the 1996-97 season to total at least 25
 points without suffering a turnover in a game.
- In 2021-22, was one of nine players in the nation and the second Aztec since the start of the 1996-97 season, to shoot at least 43.8 percent from the field (minimum 425 shots attempts), 40.1 percent from the bonus distance (minimum 142 shot attempts).
- One of three Aztecs to start all 32 games and played at least 30 minutes in 23 contests last year.
- One of six players in the nation to average 16.9 points and 5.4 rebounds, while shooting 43.8 percent from the floor, 40.1 percent from the bonus distance, 77.9 percent from the line in 2021-22.
- Last season was one of two players in the nation, who in a minimum of 15 home games, averaged 18.2 points while shooting at least 48.2
 percent from the floor (with a minimum of 195 shot attempts) and 46.4 percent (on a minimum of 69 3-point attempts)... and is the only
 Division I player returning in 2022-23 with those stats.
- In 2020-21 at Cal, was one of just five players in Division I to average 18.0 points per game, while shooting at least .455 from the field,
 .364 from the bonus distance, a minimum of .821 from the line, and grabbing 4.6 rebounds per game.

Senior Guard Darrion Trammell

2022-23: 9.8 points, 2.2 rebs, 3.6 assists, 1.5 steals, 35.8 FG%, 30.7 3FG%, 77.6 FT%

Career: 15.9 points, 3.3 rebounds, 4.7 assists, 2.1 steals, 39.6 FG%, 33.5 3FG%, 82.9 FT%

2022-23 - Preseason Mountain West Newcomer of the Year, MW Player of the Week (Nov. 14)

2021-22 - 1st-team NABC All District 6, 1st-team All-WAC, WAC All-Defensive Team, WAC All-Tournament Team

- Can play both point and shooting guard, score from all three levels & in 79 career games, has 60 in which he has scored at least 10 points and his team is 40-20 in those contests.
- Versus Cal State Fullerton (11/7) became the first Aztec to shoot at least .857 (6-of-7 FG), with a minimum six made field goals, in an SDSU debut since the start of the 1996-97 season.
- Seven (7) assists vs. Boise State (2/3) is a season-high.
- The only player in the MW with at least 91 assists, no more than 44 turnovers and at least 38 steals this year.
- One of three active players in Division I, since the start of the 2020-21 campaign, who has shot at least 82.9 percent from the line with a
 minimum of 420 attempts. (also: Kendric Davis of Memphis & Souley Boum of Xavier).
- Is the fourth active player in the nation to score at least 1,100 points, while shooting at least 40.0 percent from the floor, and dish out 330
 assists since the start of the 2020-21 season.
- In 13 home games (12-1) is averaging 9.7 points, 3.8 assists, 2.3 rebounds & 1.2 steals.
- Tallied 44 points (14.7 ppg.) over three games at the Maui Jim Maui Invitational.
- In two games in week one, averaged 19.5 pts, 2.5 rebs, 2.5 assists, 2.0 steals vs. Cal State Fullerton & Brigham Young & earned MW Player of the Week.

AZTEC COACHING STAFF

HEAD COACH

BRIAN DUTCHER

- Sixth season as head coach (140-45 record, 78-24 MW)
- 24th year at San Diego State
- 1989 NCAA Champion
- 3 NCAA title game appearances
- 19 NCAA tournament appearances
- 14-time Mountain West champion
- 2020 USA Today National Coach of the Year
- 2020 &2021 MW Coach of the Year (coaches & media)
- 2020 & 2021 NABC District 17 Coach of the Year
- 2020 USBWA District IX Coach of the Year

ASSISTANT COACH

DAVE VELASQUEZ

- 10th season as assistant coach (245-83 record, 133-41 MW)
- 21st season at San Diego State / 10th as AC
- Started as a student manager in 2002-03, then head manager, walk-on, scholarship athlete, director of player development and now AC

ASSISTANT COACH

CHRIS ACKER

- 4th season with San Diego State (97-21 record, 56-10 MW)
- 8th year as a Division I AC
- Was 92-9 in six years as HC at Citrus College in Los Angeles
- Won a state title w/Citrus College in 2008
- Played professionally both internationally and domestically

ASSISTANT COACH

JAYDEE LUSTER

- 2nd season with San Diego State (44-14 record, 25-6 MW)
- 7th as a Division I AC

ELITE LEADERS

Through his first five-plus seasons, head coach Brian Dutcher has led the Aztecs to 140 wins, the most by any SDSU coach, in that time frame, in the 101 seasons of basketball on The Mesa.

Since the start of the 2017-18, the first time head coaches who were hired that year that have the most victories are:

1. Brian Dutcher, San Diego State (140)

2. Bob Richey, Furman (132)

AP APPEARANCES (since 2010-11)

California schools ranked by total number of appearances.

Rk.	Team	No.
1.	San Diego State	98
2.	UCLA	82
3.	Saint Mary's	49
4.	USC	35
<u>5.</u>	California	11

STAY CONNECTED

- Athletics Website: goaztecs.com
- Twitter:@GoAztecs / @Aztec MBB
- Facebook: facebook.com/goaztecs / AztecMBB
- Instagram: @goaztecs / aztec_mbb
- YouTube: youtube.com/goaztecscom

AZTECS IN THE TOP-100 NATIONALLY (through February 19)

<u>TEAM RANKINGS</u>	
Winning Percentage (No. 17)	808
Three-Point Percentage Defense (No. 10)	289
Bench Points per Game (No. 25)	26.73
Rebound Margin (No. 35)	+4.8/g
Scoring Defense (No. 48)	64.9/g
Scoring Margin (No. 49)	+8.6/g
Three-Point Percentage (No. 78)	361
Free Throw Attempts per Game (No. 82)	
Free Throws Made per Game (No. 84)	
Field Goal Percentage Defense (No. 88)	
Steals per Game (No. 89)	
Turnover Margin (No. 89)	

PLAYER RANKINGS

Nathan Mensah (Forward)	
Blocks (No. 57)	41
Blocks per Game (No. 62)	
Darrion Trammell (Guard)	
Assist-to-Turnover Ratio (No. 87)	2.07:1

AZTECS IN THE MOUNTAIN WEST (through February 19)

TEAM RANKINGS
Scoring Offense (No. 4)
Scoring Defense (No. 3)
Scoring Margin (No. 3)+8.62/g
Field Goal Percentage (No. 6)
Field Goal Percentage Defense (No. 3)
Three-Point Field Goals Made (No. 8)
Three-Point Field Goal Percentage (No. 4)
Three-Point Field Goal Percentage Defense (No. 1)
Free Throw Percentage (No. 7)
Rebounding Offense (No. 4)
Rebounding Defense (No. 2)
Rebounding Margin (No. 2)+4.77/g
Offensive Rebounds per Game (No. 2)10.42
Defensive Rebounds per Game (No. 6)
Assists (No. 6)
Assist-to-Turnover Ratio (No. 6)
Turnover Marain (No. 4)+1.42/a
Steals (No. 2)
Blocked Shots (No. 7)
DI AVED DANIVINGS

Steals (No. 2)							
Blocked Shots (No. 7) 3.23/g							
PLAYER RANKINGS							
Matt Bradley (Guard)							
3-Point Field Goals (No. 15)							
Scoring (No. 17)							
Lamont Butler (Guard)							
Steals (No. 5)							
Assist-to-Turnover Ratio (No. 9)							
Assists (No. 13)							
Keshad Johnson (Forward)							
Offensive Rebounds (No. 15) 1.65/g							
Rebounding (No. 20)							
Jaedon LeDee (Forward)							
Offensive Rebounds (No. 8)							
Rebounding (No. 18)							
Nathan Mensah (Forward)							
Blocked Shots (No. 2)							
Offensive Rebounds (No. 6)							
Rebounding (No. 8)							
Adam Seiko (Guard)							
3-Point Field Goals (No. 6)							

Darrion Trammell (Guard)

Assist-to-Turnover Ratio (No. 2).....

Assists (No. 8)

- One of four players in Division I who totaled at least 539 points, dished out at least 157 assists and had a 1.73:1 assist-to-turnover ratio
 and if you add his 5-10 height to the mix, he is the only player to accomplish those statistics in 2021-22.
- Left Seattle U ranked No. 2 in free throw percentage (.840), No. 2 in steals average (2.3/g), No. 3 in assists average (5.1), No. 9 in steals (123) and No. 10 in scoring average (18.7 ppg) on its career lists.
- Ranked as the 5th most productive pick and roll scorer in the nation (6.9 ppg) according to Synergy Sports.
- In the 21 games in 2021-22 in which he made a minimum of four field goals, his team was 15-6, and in the 16 games in which he shot at least 40.0 percent from the floor, the Redhawks were 11-5.
- Reached double figure scoring in 28-of-31 games averaging 17.3 ppg (No. 5 in the WAC) in his final season at Seattle U.
- Led the WAC in steals (78), assists (155) and assists per game.

Senior Forward Nathan Mensah

2022-23: 6.9 points, 6.1 rebounds, 1.6 blocks, 54.5 FG%, 100.0 3FG%, 68.2 FT%

Career: 6.8 points, 6.2 rebounds, 1.6 blocks, 54.0 FG%, 25.0 3FG%, 62.7 FT%

2021-22 - Mountain West Defensive Player of the Year, Mountain West All-Defensive Team, Third-Team All-MW

- Is utilizing the extra year of eligibility offered by the NCAA due to the COVID-19 pandemic.
- Is the second player in program history to achieve 800 points, 700 rebounds and 200 blocked shots (also: Leonard Allen 1982-85).
- No. 10 active shot blocker in Division I (212 career blocks)
- Only Aztec, since the start of the 1996-97 season, to shoot 100 percent with a minimum 3 FGA and grab 7 rebounds in a game. Has
 done it three times, including vs. Arizona (11/21).
- One of three active Division I players who are 6-10 or taller who have amassed at least 910 points, 825 rebounds, 210 blocks and hit two 3-pointers & the only one playing for the school where he started his college career.
- Ranks No. 3 on the program's list for career blocked shots (212) and has averaged 1.6 blocks per game in his 132 career games. He can
 pass Leonard Allen (1982-85), who is No. 2 with 214 blocks with three more blocks. The program leader in career blocked shots is Skylar
 Spencer who swatted 303 shots in his Aztec career (2013-16).
- Last season, he was one of five players nationally who are 6-10 or taller to block at least 71 shots and make at least one 3-pointer.
- In his last 38 games has totaled 68 blocked shots (1.8 per game).
- Has shot at least 50.0 percent in 16-of-26 games this season & for his career, when he shoots at least 40.0 percent, SDSU is 74-22.
- Has at least one block in 58 of his last 68 games, including two or more in 37 of those 58 outings...
- In the 62 career games in which he has at least two blocks, SDSU is 49-13 and when he rejects three or more, the Aztecs are 24-4.
- Among seven double-digit scoring games in 2021-22, he established a career-high vs. UC San Diego (12/22) with 19 points.
- In eight career double doubles, averages 13.6 points on 64.6 percent shooting (42-of-65) and 11.7 boards, and the Aztecs are 7-1 in those contests.
- Equaled a career-high with seven offensive boards vs. Boise State (3/12/22) in the championship game of the Mountain West tournament.
- He became the first Aztec player in at least 25 seasons to produce a game with at least 18 points, 13 rebounds and six blocked shots (vs. Saint Mary's on 12/22/20). He was one of just two players to do it in Division I basketball that season (also: Charles Bassey, Western Kentucky).

Junior Guard Lamont Butler

2022-23: 8.9 points, 2.3 rebounds, 3.2 assists, 1.6 steals, 41.3 FG%, 32.9 FG%, 69.6 FT%

<u>Career:</u> 6.8 points, 2.0 rebounds, 2.3 assists, 1.4 steals, 40.2 FG%, 32.2 3FG%, 71.0 FT%

2021-22 - Mountain West All-Defensive Team, Paycom Wooden Legacy All-Tournament Team

- A physical guard who can score from all three levels and is an elite defender.
- Recorded career-highs in rebounds (7) and assists (7) vs. UNLV (Feb. 11, 2023)
- In the last 12 games averaging 9.7 pts., with 3.7 assists, and 2.6 rebounds.
- The team is 63-18 in games in which he has played, and is 41-12 in his starts.
- His 10 assists in the first two games of 2022-23, and again in games two & three equals the best two game total in his collegiate career.
- In MW games this year, is averaging 9.4 pts. on 48-of-120 (40.0 percent) from the field, 17-of-51 (33.3 percent) from beyond the arc and 18-of-23 (78.3 percent) from the line.
- With 23 points without a turnover at Wyoming (1/7), became the sixth Aztec, since the inception of the Mountain West, to score at least 23 points without turning the ball over.
- Since the start of the Dutcher/Fisher era (1999-00) he is just the second Aztec to have four steals and a 6:1 assist-to-turnover ratio in a
 game (also Deandre Moore vs. Wyoming on March 1, 2001). He did it in the season opener vs. Cal State Fullerton (11/7).
- Dished out six assists without a turnover at Stanford (11/15).
- In games in which he has one or fewer turnovers San Diego State has a 36-7 record & in games in which he has started and recorded one
 or fewer turnovers, SDSU is 18-5.
- In MW road games in 2022-23, is averaging 10.1 points and is shooting 37.7 percent (26-of-69).
- In MW home games in 2022-23, is averaging 8.6 points and is shooting 43.1 percent (22-of-51), and 30.4 percent from long range (7-of-23).
- Has totaled 12 games of three or more steals and in those contests San Diego State has an 11-1 record.
- SDSU is undefeated in the 11 games this season (11-0) in which he has shot at least 50.0 percent and for his career the Aztecs are 27-4
 when he makes at least half of his field goal attempts.
- In Viejas in 2022-23, he is averaging 8.6 points and is shooting 43.1 percent (22-of-51), and 30.4 percent from long range (7-of-23).
- A starter in his last 50 appearances.
- Was the only Aztec true freshman (2020-21) to start back-to-back games since Nathan Mensah on March 15 & 16, 2019 and is just the
 third freshman in the last five seasons to start a game for SDSU (Matt Mitchell & Nathan Mensah).
- Led the team and was second in the Mountain West in steals (46) in his sophomore campaign.
- Scored a then-best 16 points (6-of-6 FG & 3-of-3 3FG) vs. Georgetown in the semifinal of the Paycom Wooden Legacy (the first SDSU
 player in 26 seasons to post a perfect night shooting from the field with at least six field goal attempts and at least three 3-point field
 agail attempts).
- In 2021-22, shot 50.0 percent or better in nine games (6-3) and 40.0 percent or better in 13 games (9-4).

Junior Guard Micah Parrish

2.07:1

2022-23: 7.5 points, 3.2 rebounds, 0.5 assists, 0.9 steals, 41.6 FG%, 37.6 3FG%, 76.6 FT%

Career: 9.6 points, 5.1 rebounds, 1.1 assists, 1.4 steals, 46.6 FG%, 36.0 3FG%, 76.3 FT%

2021-22 - Horizon League All-Defensive Team

- A wing who can score from all three levels, plays Aztec-level defense and is an accomplished rebounder.
- Hit the game-winner against UC Irvine (11/29) when he drained a 3-pointer from the corner with 2.4 seconds left, putting the Aztecs up 71-69 to seal a 72-69 victory.
- In his last three games, is averaging 9.0 pts on .423 shooting (11-of-26), .455 from distance (5-of-11) with 4.3 rebounds.
- In 10 games as an Aztec, in which he's hit multiple 3-pointers, the team is 9-1 and he is averaging 11.8 points & shooting 52.4 percent from the floor (43-of-82) and .521 (25-of-48) from beyond the arc.
- In 14 home games this season, is averaging 7.2 points, 3.1 rebounds and 0.6 assists & 45.5 percent of his buckets are from the bonus distance (15-of-33).
- Streak of 57 consecutive starts halted vs. Cal State Fullerton (11/7) and failed to grab at least one rebound for just the second time in his collegiate career (70 games).
- Versus Troy (12/5) failed to score a point for just the third time in his college career (70 games) and the first time as an Aztec.
- In 11 games this season in which he has grabbed at least four rebounds, the Aztecs are 10-2.
- In eight true road games this year, is averaging 8.0 pts on 42.6 percent shooting (20-of-47), including 45.8 percent from the bonus distance (11-of-74).
- A starter in his last 57 appearances at Oakland, including all 30 last season.
- In 2021-22, reached double figure scoring in 19 games, including three times reaching a career high 20 points at Northern Kentucky (2/4), Cleveland State (2/26) and at Wright State (3/3).
- Recorded two double doubles 10 points and 12 rebounds at West Virginia (11/9) and 15 points and 11 rebounds at Bowling Green (12/7) last season.
- Shot at least 40.0 percent in 17 contests and 50.0 percent or better in 12 games as a sophomore.
- Would have been the fourth player in the MW in 2021-22 to have scored 363 points, dished out 43 assists, and totaled 51 steals. Add in
 his 179 rebounds and he is one of two and the only one who will compete in the Mountain West in 2022-23.

Senior Forward Jaedon LeDee

2022-23: 7.3 points, 5.2 rebounds, 1.0 assists, 0.5 steals, 47.8 FG%, 75.6 FT%

Career: 4.6 points, 3.4 rebounds, 0.4 assists, 48.7 FG%, 73.1 FT%

- Sat out the 2021-22 season due to NCAA transfer rules.
- In the last 11 games is shooting 52.7 percent from the floor (29-of-55) and is grabbing 5.1 rebounds and dishing out 1.0 assists.
- Reached double figure scoring in three consecutive games (Cal State Fullerton to Stanford) for the first time in his career.
- A career 3.2 rebound per game player, in his last 14 contests is averaging 5.4 boards and set a career-high with 12 vs. UC San Diego (12/20).
- Set a career-best with 12 rebounds vs. UC San Diego (12/20) and is the second Aztec two grab at least 12 boards and score two or fewer
 points in a game since the start of the 1996-97 season (also: Josh Davis vs. Fresno State January 15, 2014, 13 rebounds, 0 points).
- In 14 home games this year is averaging 7.8 points (49.3 FG%), 4.9 rebs, 1.4 assists and SDSU is 13-1, compared to 3.0 points (45.5 FG%), 2.5 rebs & 0.3 assists & his team was 28-17 in home games at both Ohio State and TCU.
- One of 11 Aztecs, since the start of the Dutcher/Fisher era (1999-00), to have a game with at least 11 free throw attempts in which he shot at least .900 from the line.
- At Stanford, shot 75.0 percent (6-of-8 FG) and scored 14 points. It was the first time in his career he shot at least 75 percent on a
 minimum of 8 FGAs
- In 31 career games in which he grabs at least 5 rebounds, his team has a 22-9 record and he is 11-2 as an Aztec when he does it.
- For the season, averages 16.3 points (49.2 FG percentage), 11.5 rebounds, 1.2 steals, 2.4 assists and 0.4 blocks per 40 minutes played.
- Five of his 13 career double digit scoring games have come in his first 25 games as an Aztec, incl. a career-high 23 vs. Brigham Young.
- Set career-highs in points, points per game, assists, rebounds, minutes, field goals, field goal attempts and field goal percentage in 2020-21, his last season at TCU.
- Totaled five double figure scoring contests in 53 games at TCU & three in 26 games at Ohio State. Has five in his 26 SDSU contests.
- As a junior, ranked No. 5 on the Horned Frogs in points per game (5.8) despite playing fewer minutes than any of the top-9 regular players.
- Twice, at Iowa (2/9/21) & at Vest Virginia (3/4/21) equaled a career-best with 8 rebounds, among 10 games of 5+ rebounds.
- His 3.9 rebounds per game ranked No. 3 on the team & his 40 offensive boards were the second most among the Horned Frogs in 2020-21.

Senior Forward Keshad Johnson

2022-23: 8.1 points, 5.0 rebounds, 0.7 assists, 56.3 FG%, 25.0 FG%, 61.8 FT%

Career: 5.7 points, 3.9 rebounds, 0.7 assists, 52.2 FG%, 24.0 3FG%, 59.4 FT%

2021-22 - Mountain West Player of the Week (Jan. 3)

- The prototypical Aztec wing with strength, speed and the ability to play above and finish at the rim.
- His 75 consecutive games played for SDSU rank No. 2 on the team among active players (No. 1 Nathan Mensah, 86 games).
- In his career, when he grabs at least 4 rebounds in a game the Aztecs are 41-10.
- Shot 50.0 percent or better from the floor in 13 of the final 14 regular season games of the 2021-22 season and in 34 of his last 45
 overall and SDSU is 34-11 in that time frame.
- Finished with double figure points in seven of the last 11 games (9.7 ppg., 41-of-67 FGs 61.2 percent).
- Has one or fewer turnovers in 82 career games and in those games San Diego State has a 66-16 record.
- In the 34 career games in which he has grabbed multiple offensive boards, SDSU is 27-7.
- As starter in the last 58 games (44-14).
- Averaged 7.2 points, 4.5 rebounds & 1.0 assists in 23.8 minutes per game last year.
- Shot a career-best 88-of-159 (55.3 percent) from the field, including 6-of-33 (18.2 percent) from beyond the arc, but was 5-of-11 (54.6 percent) in the final 10 games of the 2021-22 season.
- In his junior campaign, established career-best in nearly every statistical category, including field goal percentage.
- Reached double figure scoring 10 times last season after achieving the mark twice in his first two seasons.
- Recorded his first double double (10 points & 11 rebounds) vs. UNLV (1/1/22) and collected his first MW Player of the Week honor.
- Second double double (14 points, 10 rebounds) came against New Mexico (1/31/22).

Senior Guard Adam Seiko

2022-23: 7.0 points, 1.5 rebounds, 0.7 assists, 48.6 FG%, 50.0 3FG%, 79.2 FT%

Career: 4.2 points, 1.5 rebounds, 0.8 assists, 42.0 FG%, 40.8 3FG%, 75.5 FT%

 $\bullet \quad \hbox{Utilizing the extra year of eligibility offered by the NCAA due to the COVID-19 pandemic.}\\$

SDSU AS A	NATION	IALLY-R	ANKED	TEAM		
Date*	AP	Pts.	CO	Rcrd.	W	/ks.
2010-11 season -						
Oct. 28, 2010	25	158		0-0	PS	1
Nov. 15, 2010	25	162		1-0		2
Nov. 22, 2010	18	567	22	4-0		3
Nov. 29, 2010	17	594	19	6-0		4
Dec. 6, 2010	14	759	15	8-0		5
Dec. 13, 2010	11	914	10	10-0		6
Dec. 20, 2010	7	1,134	7	12-0		7
Dec. 27, 2010	7	1,157	7	14-0		8
Jan. 3, 2011	6	1,198	6	15-0		9
Jan. 10, 2011	6	1,249	6	17-0		10
Jan. 17, 2011	6 4	1,294	6 4	19-0		11 12
Jan. 24, 2011 Jan. 31, 2011	7	1,386 1,218	7	20-0 21-1		13
Feb. 7, 2011	6	1,210	6	23-1		14
Feb. 14, 2011	6	1,256	6	25-1		15
Feb. 21, 2011	6	1,327	4	27-1		16
Feb. 28, 2011	9	1,151	9	27-2		17
Mar. 7, 2011	7	1,197	6	29-2		18
Mar. 14, 2011	6	1,322	5	32-2	F	19
		-,				
2011-12 season -	12 weeks	Highest Ro	ınk: 13 Fin	al Rank: 1	22	
Dec. 26, 2011	25	119		11-2		1
Jan. 2, 2012	24	196	25	12-2		2
Jan. 9, 2012	22	313	22	13-2		3
Jan. 16, 2012	16	621	16	15-2		4
Jan. 23, 2012	13	832	12	17-2		5
Jan. 30, 2012	17	566	17	18-3		6
Feb. 6, 2012	13	728	14	20-3		7
Feb. 13, 2012	13	688	15	20-4		8
Feb. 20, 2012	24	176	25	20-6		9
Feb. 27, 2012	21	304	23	22-6		10
Mar. 5, 2012	18	441	21	24-6		11
Mar. 12, 2012	22	223	23	26-7	F	12
0010.10	10	ue L. e B.	1.15			
2012-13 season -		•		0.0	DC.	10
Oct. 26, 2012	20	463	20	0-0	PS	13
Nov. 12, 2012	25	128	23	0-1		14
Nov. 19, 2012 Nov. 26, 2012	25 23	98	25	2-1		15
,	23 17	182 410	21 15	4-1 5-1		16 17
Dec. 3, 2012 Dec. 10, 2012	18	491	15	7-1		18
Dec. 10, 2012 Dec. 17, 2012	18	493	15	8-1		19
Dec. 24, 2012	17	557	16	11-1		20
Dec. 24, 2012 Dec. 31, 2012	19	437	17	11-2		21
Jan. 7, 2013	16	591	15	12-2		22
Jan. 14, 2013	15	704	14	14-2		23
Jan. 28, 2013	22	302	20	16-4		1
5a 20, 2010						·
2013-14 season -	16 weeks	Highest Ro	ınk: 5 Fina	l Rank: 13	3	
Dec. 2, 2013	24	150	·	5-1		1
Dec. 9, 2013	25	159	24	7-1		2
Dec. 16, 2013	24	176	23	7-1		3
Dec. 23, 2013	20	378	20	9-1		4
Dec. 30, 2013	21	371	19	10-1		5
Jan. 6, 2014	13	823	15	12-1		6
Jan. 13, 2014	10	1,020	11	14-1		7
Jan, 20, 2014	7	1,211	7	16-1		8
Jan. 27, 2014	5	1,337	5	18-1		9
Feb. 3, 2014	5	1,370	5	19-1		10
Feb. 10, 2014	5	1,373	5	21-1		11
Feb. 17, 2014	6	1,232	7	22-2		12
Feb. 24, 2014	13	886	13	23-3		13
Mar. 3, 2014	10	995	10	25-3		14
Mar. 10, 2014	8	1,143	7	27-3	r	15
Mar. 17, 2014	13	890	11	29-4	F	16

* - indicates date of poll. PS - preseason ranking. F - final ranking. Continued in the column on the next page.

SDSU AS A	NATION	IALLY RA	ANKED	TEAM	(continu	ued)
Date*	AP	Pts.	CO	Rcrd.	٧	/ks.
2014-15 season -	7 weeks H		:: 13			
Oct. 31, 2014	16	560	17	0-0	PS	17
Nov. 17, 2014	16	564	16	1-0		18
Nov. 24, 2014	15	736	15	3-0		19
Dec. 1, 2014	13	784	14	5-1		20
Dec. 8, 2014	18	390	16	6-2		21
Dec. 15, 2014	19	424	17	7-2		22
Feb. 23, 2015	24	117	22	22-6		1
2019-20 season -	15 weeks	Highest Ran	ık: 4 Fin	al Rank: 6		
Dec. 9, 2019	25	197	24	10-0		1
Dec. 16, 2019	20	431	20	10-0		2
Dec. 23, 2019	15	763	14	12-0		3
Dec. 30, 2019	13	780	12	13-0		4
Jan. 6, 2020	7	1,130	7	15-0		5
Jan. 13, 2020	7	1,266	6	17-0		6
Jan. 20, 2020	4	1,422	4	19-0		7
Jan. 27, 2020	4	1,408	4	21-0		8
Feb. 3, 2020	4	1,447	4	23-0		9
Feb. 10, 2020	4	1,422	4	24-0		10
Feb. 17, 2020	4	1,404	4	26-0		11
Feb. 24, 2020	5	1,287	5	26-1		12
March 2, 2020	5	1,375	5	28-1		13
March 9, 2020	6	1,261	6	30-2		14
March 18, 2020	6	1,279	6	30-2	F	15
2020-21 season -		•	:: 16			
Dec. 7, 2020	24	123		4-0		1
Dec. 14, 2020	18	455	20	5-0		2
Dec. 28, 2020			23	6-1		1
Feb. 15, 2021	25	75		15-4		1
Feb. 22, 2021	22	222	25	17-4		2
March 1, 2021	19	406	21	19-4		3
March 8, 2021	19	462	19	20-4		4
March 15, 2021	16	521	18	23-4	F	5
0000 00	10	11:ba. D	J., 17			
2022-23 season -		•		0.0	nc	,
Oct. 17, 2022	19	394	20	0-0	PS	1
Nov. 14, 2022	17	524	19	2-0		2
Nov. 21, 2022	17	601	19	4-0		3
Nov. 28, 2022	24	189	24	4-2		4
Dec. 5, 2022	22	265	22	6-2		5
Jan. 9, 2023	23	222	25	12-3		1
Jan. 30, 2023	22	170		17-4		1
Feb. 6, 2023	25	96	23	18-5		2
Feb. 13, 2023	21	271	20	20-5		3
Feb. 20, 2023	22	336	20	21-5		4

^{* -} indicates date of poll. PS - preseason ranking. F - final ranking.

- 62 career conference wins are the most in Mountain West history.
- One of six players in program history to earn 100-career victories (109) and enters the Colorado State game tied for the program record
 with his 109 wins and can set the Mountain West record with four more wins.
- His calling card is "3 and D"... 3-pointers and defense.
- Seven 3-ptrs vs. Utah State (1/25) matches the program record for makes for a player coming off the bench.
- 144-of-181 career buckets (79.6 percent) have been from distance and 352-of-431 shots (81.9 percent) have come from beyond the
 three-point line & is one of 10 active players in Division 1 to have made at least 79.0 percent of his buckets from the bonus distance
 (minimum 144 3-pointers).
- Competed for the Ugandan National Team in AfroBasket 2021 & in 5 games, averaged 13.0 points (.488 FG%, .469 3FG% & 1.000 FT%), 3.4 rebounds, 2.5 assists & 1.2 steals.
- Made 10 consecutive 3-pointers over the course of three games (from Cal State Fullerton (12/22/21) to UC San Diego (12/28/21). In
 available information, was the only player to reach double-digit consecutive made 3-pointers in 2021-22 and the first to do it since Kyle
 Guy (Virginia) made 11 in a row in the 2018-19 season.
- Has 36 career games with multiple 3-pointers & the Aztecs are 30-6 in those games and have won 23 of the last 26.
- His 4-of-4 shooting from beyond the arc vs. Saint Mary's (12/17/22) marked the ninth time in the Dutcher/Fisher era that an SDSU player
 has been perfect from three-point range, minimum four attempts, in a game.
- San Diego State is 63-15 (.808) in games in which Seiko has at least one 3-pointer and is 58-13 (.817) when he shoots at least 40.0
 percent from the field.
- One of four Aztecs, since 1999-00, to record multiple seasons of shooting at least 41.0 percent from both the field and beyond the 3-point line with a minimum of 25 3-point attempts (also: Al Faux, John Sharper & Jordan Schakel).
- Has at least one 3-pointer in 18-of-23 appearances this season and multiple threes in 11 of those 18 games, including a career-high 7 vs.
 Utah State (1/25).

Senior Forward Aguek Arop

2022-23: 4.3 points, 2.6 rebounds, 0.9 assists, 0.5 steals, 69.2 FG%, 25.0 3FG%, 63.2 FT%

Career: 3.6 points, 2.6 rebounds, 0.7 assists, 0.6 steals, 51.0 FG%, 19.1 3FG%, 54.4 FT%

- Is utilizing the extra year of eligibility offered by the NCAA due to the COVID-19 pandemic.
- Generally does not practice, to limit wear and tear on his body.
- When he grabs at least one offensive rebound, the Aztecs are 61-22, and when he has two or more offensive boards, SDSU has a 32-9 record.
- Has shot .500 or better in 19-of-24 appearances this season and in 63 career games is 51-12 when he shoots at least .500 from the field.
- For his career, per 40 minutes played, averages 10.3 points, 7.6 rebounds, 2.0 assists, 1.8 steals and 1.0 blocks.
- In 68-of-122 career games, his defensive boards are fewer than or equal to his offensive rebounds.
- When he totals more offensive than defensive boards in a game (37 times), SDSU is 30-7 and in games where his offensive rebounds are
 greater than or equal his defensive numbers (66 times) SDSU is 53-13.
- Grabbed 95 offensive rebounds in 869 minutes in the last three seasons, an average of 4.4 offensive boards per 40 minutes played.
- 153 of his 323 career rebounds (47.4 percent) have come on the offensive glass.
- Does all the little things that don't end up in the box score but are needed to win games.
- Pound-for-pound the strongest player on the team who can play from the three to the five and can guard any position.
- 6-7 tall with a 7-1 wingspan.

AZTECS PREDICTED TO FINISH FIRST IN MOUNTAIN WEST PRESEASON MEDIA POLL

- San Diego State has won an unprecedented 14 Mountain West titles in men's basketball (eight regular season & six tournament), six
 more than any other Mountain West program, and despite not winning either the regular season and tournament crowns in 2021-22, but
 returning four starters, has been predicted to finish in first by a poll of the media that regularly cover the conference.
- SDSU has been predicted to finish either first or second in the Mountain West media's preseason poll in each of the last nine years.
- It is also the 14th time in the last 18 years that San Diego State has been picked first or second in the Mountain West's preseason poll.
- San Diego State received 16 of a possible 20 first place votes.
- The Aztecs have garnered at least one first-place vote in the preseason poll in eight of the last nine years.
- Complete Mountain West media preseason predicted order of finish is located in the column on page 6.

BRADLEY EARNS SECOND MOUNTAIN WEST PLAYER OF THE WEEK HONOR IN 2022-23

Senior guard Matt Bradley has been named the Mountain West men's basketball Player of the Week for the seven-day stretch which ended on Sunday, February 12. The announcement was made Monday morning from the conference office in Colorado Springs, Colo.

Bradley averaged 17.5 points and 5.0 rebounds as the Aztecs won at Utah State and against UNLV in Viejas Arena last week to maintain its hold on first place in the league standings, with five games remaining in the regular season.

For the week, the native of San Bernardino, Calif., shot an astounding 72.2 percent (13-of-18) from the floor, 71.4 from beyond the arc (5-of-7) and knocked down 66.7 percent of his free throws (4-of-6). In a total of 50 minutes of floor time in the two games, he also averaged 2.0 steals, 1.5 assists and 0.5 blocks.

In snapping a three-game slide against the Utah State in Logan, Utah, he scored a game-high 18 points on 7-of-10 shooting from the floor (70.0 percent), was 2-of-2 from long range, made 2-of-4 from the line, grabbed six rebounds and a had a game-high three steals in 26 minutes of action.

He drained his first seven shots and did not have a miss through the first 36 minutes of play. Four of his five defensive rebounds limited Utah State to single-shot possessions and two led directly to San Diego State scores the other way.

Against UNLY, he had 17 points on an efficient 6-of-8 from the field (75.0 percent), made 3-of-5 from the bonus distance (60.0 percent), and hit both his free throw attempts. He grabbed four rebounds and added two assists, a steal and a block playing 24 minutes.

He sank three of his first four shots, including a steal and dunk going the other way which capped a 14-0 run and left UNLV trailing 30-11 with 9:01 to play in the half. Bradley finished 3-of-5 from the field in the first 20 minutes, including 2-of-4 from long range, with a pair of assists, a steal and block as the Aztecs built an insurmountable 20-point halftime advantage.

One minute and 40 seconds into the second half, his 3-pointer put SDSU up 21 and the team cruised from there to its 20th win of the season. Among Bradley's four rebounds, two limited UNLV to single shot possessions.

This is the third Mountain West weekly honor an SDSU player has received this year, the second for Bradley in the 2022-23 season and the fourth in his two-year Aztec career.

2022	2-23 SAN DIEGO	STATE A	ALPHAB	ETICAL R	OSTER					
Most R	ecent Division I Sec	ison				•		•	•	
No.	Name	Pos.	Ht.	Wt.	Yr.	Exp.	PPG	RPG	APG	Hometown (High School/Previous School)
14	Cade Alger	F	6-9	195	Jr.	SQ	0.6	0.3	0.0	Oakdale, Calif. (Ripon Christian High/Seattle U)
33	Aguek Arop	F	6-7	225	*Sr.	4L	3.5	3.3	0.5	Omaha, Neb. (Omaha South High)
4	Jared Barnett	G	6-1	155	Sr.	1L	0.5	0.3	0.1	Los Angeles, Calif. (Westchester High)
20	Matt Bradley	G	6-4	220	*Sr.	1L	16.9	5.4	2.6	San Bernardino, Calif. (Wasatch Academy (Utah)/California)
42	Triston Broughton	G	6-4	190	Jr.	SQ	0.0	0.3	0.3	Ladera Ranch, Calif. (Tesoro High)
24	Tyler Broughton	G	6-4	190	Jr.	SQ	0.0	0.8	0.2	Ladera Ranch, Calif. (Tesoro High)
5	Lamont Butler	G	6-2	195	Jr.	2L	7.3	2.1	2.1	Moreno Valley, Calif. (Riverside Poly High)
21	Miles Byrd	G	6-7	175	Fr.	HS				Stockton, Calif. (Lincoln High)
11_	Demarshay Johnson	Jr. F	6-10	235	R-Fr.	HS				Oakland, Calif. (Salesian College Prep)
0	Keshad Johnson	F	6-7	225	Sr.	3L	7.2	4.5	1.0	Oakland, Calif. (San Leandro High)
10	Cam Lawin	G	6-3	175	Fr.	HS				Chicago, Ill. (Orr Academy)
13	Jaedon LeDee^	F	6-9	240	Sr.	TR	5.8	3.9	0.3	Houston, Texas (The Kincaid School/Ohio State/TCU)
31	Nathan Mensah	F	6-10	230	*Sr.	4L	7.0	6.9	0.6	Labadi, Accra, Ghana (Findlay Prep (Nev.))
3	Micah Parrish^	G/F	6-6	200	Jr.	TR	12.1	6.0	1.4	Detroit, Mich. (River Rouge High/Oakland University)
25	Elijah Saunders	F	6-8	240	Fr.	HS				Phoenix, Ariz. (Sunnyslope High)
2	Adam Seiko	G	6-3	210	*Sr.	4L	5.3	2.0	0.9	Boston, Mass. (Sierra Canyon High (Calif.))
12	Darrion Trammell	^ G	5-10	175	Sr.	TR	17.4	3.8	5.1	Marin City, Calif. (St. Ignatius High/City College of San Francisco/Seattle U

^{^ -} Stats from the final full season at his previous Division I institution. * - utilizing the extra year of eligibility offered by the NCAA due to COVID-19. + - Will sit out the 2021-22 season due to NCAA transfer rules

2021	-22 SAN DIEGO	STATE	NUMERI	CAL ROS	TER					
Most R	ecent Division I Se	ason								
No.	Name	Pos.	Ht.	Wt.	Yr.	Exp.	PPG	RPG	APG	Hometown (High School/Previous School)
0	Keshad Johnson	F	6-7	225	Sr.	3L	7.2	4.5	1.0	Oakland, Calif. (San Leandro High)
2	Adam Seiko	G	6-3	210	*Sr.	4L	5.3	2.0	0.9	Boston, Mass. (Sierra Canyon High (Calif.))
3	Micah Parrish	G/F	6-6	200	Jr.	TR	12.1	6.0	1.4	Detroit, Mich. (River Rouge High/Oakland University)
4	Jared Barnett	G	6-1	155	Sr.	1L	0.5	0.3	0.1	Los Angeles, Calif. (Westchester High)
5	Lamont Butler	G	6-2	195	Jr.	2L	7.3	2.1	2.1	Moreno Valley, Calif. (Riverside Poly High)
10	Cam Lawin	G	6-3	175	Fr.	HS				Chicago, Ill. (Orr Academy)
11	Demarshay Johnson	Jr. F	6-10	235	R-Fr.	HS				Oakland, Calif. (Salesian College Prep)
12	Darrion Trammell	G	5-10	175	Sr.	TR	17.4	3.8	5.1	Marin City, Calif. (St. Ignatius High/City College of San Francisco/Seattle U)
13	Jaedon LeDee	F	6-9	240	Sr.	TR	5.8	3.9	0.3	Houston, Texas (The Kincaid School/Ohio State/TCU)
14	Cade Alger	F	6-9	195	Jr.	SQ	0.6	0.3	0.0	Oakdale, Calif. (Ripon Christian High/Seattle U)
20	Matt Bradley	G	6-4	220	Sr.	1L	16.9	5.4	2.6	San Bernardino, Calif. (Wasatch Academy (Utah)/California)
21	Miles Byrd	G	6-7	175	Fr.	HS				Stockton, Calif. (Lincoln High)
24	Tyler Broughton	G	6-4	190	Jr.	SQ	0.0	0.8	0.2	Ladera Ranch, Calif. (Tesoro High)
25	Elijah Saunders	F	6-8	240	Fr.	HS				Phoenix, Ariz. (Sunnyslope High)
31	Nathan Mensah	F	6-10	230	*Sr.	4L	7.0	6.9	0.6	Labadi, Accra, Ghana (Findlay Prep (Nev.))
33	Aguek Arop	F	6-7	225	*Sr.	4L	3.5	3.3	0.5	Omaha, Neb. (Omaha South High)
42	Triston Broughton	G	6-4	190	Jr.	SQ	0.0	0.3	0.3	Ladera Ranch, Calif. (Tesoro High)

^{^ -} Stats from the final full season of competition at previous Division I institution

Head Coach:
Assistant Coaches:

Brian Dutcher (Minnesota, 1982), Sixth Season (24th Season Overall at SDSU)

David Velasquez (San Diego State, 2007), 10th Season (21st Season Overall at SDSU) Chris Acker (Chaminade, 2004), Fourth Season (Fourth Season Overall at SDSU) JayDee Luster (Wyoming, 2011) Second Season (Second Season Overall at SDSU) Mark Fisher (Michigan, 2001), 10th Season (21st Season Overall at SDSU) Matt Soria (San Diego State, 2002), 16th Season (23rd Season Overall at SDSU) JD Pollock (Kennesaw State, 2009), Sixth Season (Sixth Season Overall at SDSU)

Assistant A.D. - Director of Operations: Director of Player Development: Graduate Assistant:

Assistant to the Head Coach:

PRONUNCIATIONS

Cade AlgerTriston & Tyler BroughtonJaedon LeDeeJaedon LeDeeMicah ParrishAdam SeikoAL-jer (like Alger Hiss)BROUGHT-inJAY-denJAY-denMIKE-uhSAY-ko


Ali Tavakol (San Diego State, 2022) First Season (First Season Overall at SDSU)

Aguek AroyKeshad JohnsonNathan MensahNathan MensahElijah SaundersDarrion Trammelluh-GWUKuh-ROPEKEY-shawdMEN-suhMEN-suhee-LIE-zhahSAWN-dersDAIRY-on truh-MEL

^{* -} Utilizing extra year of eligibility offered by the NCAA due to COVID-19

SDSU BROADCAST ROSTER

San Diego State vs. Colorado State | Steve Fisher Court at Viejas Arena | San Diego, Calif. | February 21, 2023



0 <u>Keshad Johnson</u>

Forward 6-7, 225, Senior - 3L Oakland, Calif. San Leandro High

PPG: **8.1** RPG: **5.0** APG: **0.7** FG%: **56.3** 3FG: **25.0** FT%: **61.8**



Z Adam Seiko

Guard 6-3, 210, Senior - 4L Boston, Mass. Sierra Canyon High (Calif.)

PPG: **7.0** RPG: **1.5** APG: **0.7** FG%: **48.6** 3FG%: **50.0** FT%: **79.2**



3 Micah Parrish

Guard 6-6, 200, Junior - TR Detroit, Mich. River Rogue High/Oakland

PPG: **7.5** RPG: **3.2** APG: **0.5** FG%: **41.6** 3FG%: **37.6** FT%: **76.6**



4 Jared Barnett

Guard 6-1, 155, Senior - SQ Los Angeles, Calif. Westchester High

PPG: **0.6** RPG: **0.6** APG: **0.6** FG%: **20.0** 3FG%: **50.0** FT%: -



5 Lamont Butler

Guard 6-2, 195, Junior - 2L Moreno Valley, Calif. Riverside Poly High

PPG: **8.9** RPG: **2.3** APG: **3.2** FG%: **41.3** 3FG%: **32.9** FT%: **69.6**



11 Demarshay Johnson Jr.

Forward 6-10, 235, Redshirt Freshman - HS

Oakland, Calif. Salesian College Prep

PPG: **2.0** RPG: **1.3** APG: **0.3** FG%: **60.0** 3FG%: - FT%:**100.0**



12 Darrion Trammell

Guard 5-10, 175, Senior - TR Marin City, Calif. Saint Ignatius High/Seattle U

PPG: **9.8** RPG: **2.2** APG: **3.6** FG%: **35.8** 3FG%: **30.7** FT%: **77.6**



13 Jaedon LeDee

Forward 6-9, 240, Senior - TR Houston, Texas The Kinkaid School/Ohio State/TCU

PPG: **7.3** RPG: **5.2** APG: **1.0** FG%: **47.8** 3FG%: **0.0** FT%: **75.6**



14 Cade Alaer

Forward 6-9, 195, Junior - SQ Ripon, Calif. Ripon Christian High/Seattle U

PPG: **1.2** RPG: **0.4** APG: **0.0** FG%: **50.0** 3FG%: **50.0** FT%: -



20 Matt Bradley

Guard 6-4, 220, Senior - 1L San Bernardino, Calif. Wasatch Academy/California

PPG: **13.0** RPG: **3.9** APG: **2.2** FG%: **41.2** 3FG%: **37.5** FT%: **78.7**



21 Miles Byrd

Guard 6-7,175, Freshman - HS Stockton, Calif. Lincoln High

PPG: **4.3** RPG: **0.5** APG: **1.5** FG%: **53.8** 3FG%: **28.6** FT%: **50.0**



25 Eliiah Saunders

Forward 6-8, 240, Freshman - HS

Phoenix, Ariz. Sunnyslope High

PPG: 1.2 RPG: 1.3 APG: 0.7 FG%: 27.8 3FG%: 18.2 FT%: 33.3



31 Nathan Mensah

Forward 6-10, 230, Senior - 4L Labadi, Accra, Ghana Findley Prep (Nev.)


PPG: **6.9** RPG: **6.1** BPG: **1.6** FG%: **54.5** 3FG%:**100.0** FT%: **68.2**



33 Aquek Arop

Forward 6-6, 220, Senior - 4L Omaha, Neb. Omaha South High

PPG: **4.3** RPG: **2.6** APG: **0.9** FG%: **69.2** 3FG%: **25.0** FT%: **63.2**



Head Coach

Brian Dutcher

6th season (140-45, 78-24 MW) Honors

USA Today National Coach of the Year 2x NABC Division I District 17 Coach of the Year USBWA District IX Coach of the Year 2x MW Coach of the Year Naismith Coach of the Year Finalist



Assistant Coach

Dave Velasquez

10th season (245-83, 133-41 MW) Defensive emphasis

21st season overall at SDSU In 2002-03 was a student manager, then head manager, walk-on, scholarship athlete, director of player development and



Assistant Coach

Chris Acker

4th season (97-21, 56-10 MW)
Offensive emphasis

8th season as a Division 1 AC In 6 seasons as HC at Citrus College (92-9), and led Citrus to a California state title



Assistant Coach

JayDee Luster 2nd season (44-14, 25-6 MW)

Recruiting emphasis
7th season as a Division I AC



BRIAN DUTCHER

Head Coach Sixth Season ● 24th Season Overall at SDSU ● Minnesota, 1982

Brian Dutcher enters his sixth season as San Diego State head men's basketball coach, building on the previous five years in which he led the Aztecs to five title games in Mountain West tournament, its conference-record 11th, 12th, 13th & 14th Mountain West crowns, and to a bid to the NCAA tournament three times. He is the only coach in the 101-year history of San Diego State men's basketball to win at least 20 games in each of his first five seasons. His 119 victories in five seasons (119-40) are the most for any Division I head coach whose first year guiding his current program was 2017-18 and the accompanying win percentage, 74.8 percent, is the highest for any head basketball coach in San Diego State history.

Dutcher has been recognized twice, following the 2019-20 and 2020-21 seasons, with Mountain West Coach of the Year honors and was the National Association of Basketball Coaches (NABC) Division I District 17 Coach of the Year in both those years as well. In addition, Dutcher earned USA Today National Coach of the Year and United States Basketball Writers Association (USBWA) District IX Coach of the Year distinction following the 2019-20 campaign and was one of five finalists for the 2020 Werner Ladder Naismith Men's College Coach of the Year Award.

His teams have faced top-25 ranked opponents on 15 occasions and posted a 9-6 record (60.0 percent) and includes wins over Gonzaga, UCLA and Arizona State as well as Nevada (four times) and Colorado State (twice). Since the start of the 2018-19 season, his Aztecs are 4-2 against Pac-12 opponents and 8-4 in multi-team events in season. Since the start of the 2017-18 season, SDSU has the 14th best home win percentage in the nation (88.3 percent), and in the last three years, San Diego State has posted a 91.1-win percentage (41-4) in Viejas Arena, the ninth best in the nation.

The team's success on the court is reflected in the honors his players have earned under his tutelage. In 2020 Malachi Flynn was a consensus All-American, the third Aztecs to earn that honor and the following season Matt Mitchell was recognized by the Associated Press with the All-American moniker.

San Diego State put a player on the USBWA's All-District IX first team in 2020 (Flynn) and 2021 (Mitchell). The NABC has bestowed its All-District 17 honors seven times to an Aztec in the last five years. In 2019, Jalen McDaniels earned first team designation. Flynn, Yanni Wetzell were first team and Mitchell was second team in 2020. In 2021, Mitchell and Jordan Schakel earned first team and second team honors, respectively and in 2022 Matt Bradley was a second team performer.

Within the Mountain West, Flynn was named the 2020 Mountain West Male Athlete of the Year, Player of the Year, Defensive Player of the Year, Newcomer of the Year and a member of the All-Defensive Team. In the same season, KJ Feagin was named to the all-defensive team and one year prior, Jeremy Hemsley was included on the league's all-defensive team. In 2021, Mitchell earned Mountain West Player of the Year, first team All-Mountain West and inclusion on the all-defensive team along with Nathan Mensah. In 2022, Mensah was the Mountain West Defensive Player of the Year and a member of the all-defensive team. Bradley was the Newcomer of the Year. Chad Baker-Mazara was named the Sixth Man of the Year and Lamont Butler garnered all-defensive team honors.

His players have earned 14 all-Mountain West designations and 15 player of the week honors. Two Aztecs, Trey Kell in 2018 and Mitchell in 2021, were named Mountain West tournament MVP among 10 SDSU players who have been included on the league's all-tournament team. In his five seasons, his charges have garnered 14 league all-academic team distinctions with Flynn being named to the 2020 NABC Honors Court.

The 2021-22 campaign featured a 23-9 record and SDSU's second straight appearance in the NCAA tournament and its second consecutive single-digit seed, No. 8. Six of its nine losses were by 6 points or less and after Dec. 8, 2021, five of the team's six defeats were by six points or less. Twice during that stretch, the Aztecs defeated nationally ranked Colorado State.

The team's No. 2 ranking in KenPom's adjusted defensive efficiency was the best for a Dutcher coached team and matched the program's best rating since the start of the 2006-07 season (the team was No. 2 following the 2010-11 campaign). Among its national rankings, SDSU was No. 2 in scoring defense, No. 4 in field goal percentage defense, No. 25 in 3-point field goal percentage defense and No. 32 in blocks per game.

The defensive success was in part due to Mountain West Defensive Player of the Year Nathan Mensah. The Acrra, Ghana native averaged 2.2 blocks per game to lead the Mountain West, totaled a career-high 71 blocks for the season, and was No. 5 in offensive rebounds, No. 7 in total rebounds and No. 13 in defensive boards.

Offensively, the team was led by first year player Matt Bradley, who transfered into the program in the summer of 2021. The Mountain West Newcomer of the Year and first-team all-league designee, led the team in virtually every offensive statistical category, including points (542), field goals (186), 3-pointers (57) and free throws (113).

In 2020-21, he guided San Diego State to the Mountain West regular-season and tournament crowns and earned a No. 6-seed in the NCAA tournament. The Aztecs went 23-5 and finished the regular season ranked No. 7 in field goal percentage defense (.387), No. 8 in scoring defense (60.6), No. 12 in scoring margin (+13.5), No. 14 in total steals (233), and No. 16 in turnover margin (+3.9) nationally. Among the Mountain West teams, San Diego State led the league in turnovers forced (15.15), steals per game (8.19), assist-to-turnover ratio (1.25:1), three-point field goal percentage (.381), field goal percentage defense, scoring defense, scoring margin, turnover margin and total steals. The team posted a 14-game win streak, which is the fourth longest in school history and is the third of at least nine games under Dutcher.

The 2019-20 squad ripped off a program-record 26-straight wins to open the season and peaked, for eight weeks, at a No. 4 ranking in both national polls, before finishing the regular season at No. 6. The Aztecs went 30-2, including 17-1 in Mountain West play.

In program history, his team's 30 wins in 2019-20 are the third most in a season and its two defeats are the fewest. SDSU's 17 wins in conference play are the most in program history, and its one loss is the fewest in the Aztecs' Division I era and equals the fewest since 1926-27, when it moved from junior college competition to the National Association of Intercollegiate Athletics (NAIA). San Diego State opened the 2019-20 league slate with a 15-game

winning streak, which set a new Mountain West record.

Led by junior guard and consensus second-team All-American Malachi Flynn, the team won the Continental Tires Las Vegas Invitational with a blowout victory over Creighton and a 16-point comeback win against lowa in the championship game. A month later, three days after Utah defeated then No. 6 Kentucky, the Aztecs handed the Utes a 28-point drubbing in the Basketball Hall of Fame Classic.

With the expected return for the postseason of forward Nathan Mensah, who had been sidelined for the final 19 games of the year, San Diego State was poised for a deep run in the NCAA Tournament. The Aztecs were projected to be either a No. 1 or No. 2 seed and some felt were a Final Four team, but the corona virus pandemic put an end to the postseason and fans were left to wonder what could have been.

In 2017-18, his first season as head coach, he was the only Division I coach to guide his team to the NCAA Tournament after going 22-10 in the regular season, including winning the 2018 Mountain West Tournament championship.

Over the course of his 23 years at San Diego State, Dutcher has helped the Aztecs reach the postseason 16 times, including 11 trips to the NCAA tournament, win a conference-best 14 Mountain West titles and record 17 seasons of at least 20 victories.

Since 2008-09, SDSU has twice advanced to the NCAA Sweet 16 (2011, 2014) and NIT semifinal (2009, 2016), won at least 25 games eight times and captured 11 MW championships (seven regular season, four tournament).

In his first year on The Mesa (1999-00) the Aztecs won only five games, but improved upon their win total from the season before. After that, San Diego State posted a 14-14 record in 2000-01, before winning the 2002 MW Championship, earning an NCAA tournament bid, and finishing with a 21-12 record. The 2002-03 campaign saw SDSU receive an NIT invitation, which culminated in the program's first Division I postseason victory.

After helping attract the program's first McDonald's All-American to the 2002-03 squad, Dutcher assisted in securing the signatures of future starters and all-league performers Brandon Heath and Marcus Slaughter. The duo started their first two seasons on The Mesa, leading to the 2005-06 campaign that produced the school's first MW regular-season and tournament title sweep. The Aztecs advanced to the NCAA tournament and ultimately won a then-school-record 24 games. That appearance led to a string of 10 consecutive postseason berths.

Brian Dutcher Year-By-Year (Division I Only)

		Ove	rall	Conference					
Year	School (Position)	W-L	Pct.	W-L	Pct.	Postseason/Championships			
10 Seasons	at Michigan (AC)	233-98	.704	111-67	.624	8 NCAAs, 10 Postseason Appearances, NCAA Champion (1989), NCAA Runner Up (1992, 93)			

						Up (1772, 73)
		Ove	rall	Confe		
Year	School (Position)	W-L	Pct.	W-L	Pct.	Postseason/Championships
1999-00	SDSU (Asst. HC)	5-23	.179	0-14	.000	
2000-01	SDSU (Asst. HC)	14-14	.500	4-10	.286	
2001-02	SDSU (Asst. HC)	21-12	.636	7-7	.500	NCAA 1st round; MW Tournament
2002-03	SDSU (Asst. HC)	16-14	.533	6-8	.429	NIT second round
2003-04	SDSU (Asst. HC)	14-16	.467	5-9	.357	
2004-05	SDSU (Asst. HC)	11-18	.379	4-10	.286	
2005-06	SDSU (Asst. HC)	24-9	.727	13-3	.813	NCAA 1st Round; MW RS, Tournament
2006-07	SDSU (Asst. HC)	22-11	.667	10-6	.625	NIT 2nd Round
2007-08	SDSU (Asst. HC)	20-13	.606	9-7	.563	NIT 1st Round
2008-09	SDSU (Asst. HC)	26-10	.722	11-5	.688	NIT Semifinals
2009-10	SDSU (Asst. HC)	25-9	.735	11-5	.688	NCAA 1st Round; MW Tournament
2010-11	SDSU (Asst. HC)	34-3	.919	14-2	.875	NCAA Sweet 16; MW RS, Tournament
2011-12	SDSU (HCIW)	26-8	.765	10-4	.714	NCAA 2nd Round; MW RS
2012-13	SDSU (HCIW)	23-11	.676	9-7	.563	NCAA 3rd Round
2013-14	SDSU (HCIW)	31-5	.861	16-2	.889	NCAA Sweet 16; MW RS
2014-15	SDSU (HCIW)	27-9	.750	14-4	.778	NCAA 3rd Round; MW Co-RS
2015-16	SDSU (HCIW)	28-10	.737	16-2	.889	NIT Semifinals; MW RS
2016-17	SDSU (HCIW)	19-14	.576	9-9	.500	
18 Seasons	as Asst. Coach	386-209	.648	168-114	.596	8 NCAAs, 13 Postseason Appearances
2017-18	SDSU (HC)	22-11	.667	11-7	.611	NCAA 1st Round; MW Tournament
2018-19	SDSU (HC)	21-13	.617	11-7	.611	
2019-20	SDSU (HC)	30-2	.966	17-1	.944	MW Regular Season (postseason canceled)
2020-21	SDSU (HC)	23-5	.821	14-3	.824	NCAA 1st Round, MW RS & Tournament
2021-22	SDSU (HC)	23-9	.719	13-4	.765	NCAA 1st Round
2022-23	SDSU (HC)	21-5	.808	12-2	.857	
5+ Season (as SDSU HC	140-45	.757	78-24	.765	3 NCAA, 4 MW Titles
23+ Seasons at SDSU		526-254	.674	246-138	.641	11 NCAAs, 16 Postseason Appearances
		Overall Conference				
		W-L	Pct.	W-L	Pct.	Postseason
33+-Season	Career Totals	759-352	.683	357-205	.635	19 NCAAs, 26 Postseason Appearances

16 vs. San Jose State (1/28/23) Career 16 vs. San Jose State (1/28/23)

Rebounds

10 at Fresno State (2/15/23) Season 10 vs. Utah State (1/25/23) 10 at Air Force (1/21/23) Career 13 vs. San Jose State (2/8/21)

Assists

2 vs. UNLV (2/11/23) Season 2 vs. Nevada (1/10/23) 2 vs. Kennesaw State (12/12/22) 2 vs. UC Irvine (11/29/22) 2 vs. Ohio State (11/21/22)

2 vs. Cal State Fullerton (11/7/22) Career 4 vs. UC San Diego (12/22/21)

Field Goals

7 vs. San Jose State (1/28/23) Season Career 7 vs. San Jose State (1/28/23)

Field Goals Attempted

10 vs. San Jose State (1/28/23) Season 12 vs. Texas Southern (11/5/19) Career

1 at Fresno State (2/15/23)

3 vs. UC Irvine (11/27/20)

Three-Point Field Goals

1 vs. UNLV (2/11/23) 1 at Air Force (1/21/23) 1 vs. Nevada (1/10/23) 1 at Wyoming (1/7/23) 1 vs. Saint Mary's (12/10/22) 1 vs. UC Irvine (11/29/22) 1 at Stanford (11/15/22)

Three-Point FG Attempted

3 at Utah State (2/8/23) 3 vs. Nevada (1/10/23) 3 vs. UC Irvine (11/29/22) 3 at Stanford (11/15/22) Career 7 vs. Texas Southern (11/5/19)

Free Throws

6 at Air Force (1/21/23) Season Career 6 at Air Force (1/21/23) 6 vs. San Jose State (2/25/22)

Free Throws Attempted

7 at Air Force (1/21/23) 7 at Air Force (1/21/23) Career

Steals

3 vs. Nevada (1/10/23) Season Career 3 vs. Nevada (1/10/23) 3 at Colorado State (2/4/22) 3 vs. Texas Southern (11/5/19)

Blocked Shots

1, 11x; last: vs. UNLV (2/11/23) Season Career 3 at Nevada (3/5/22) 3 vs. UC San Diego (12/22/21)

Minutes Played

35:16 vs. Arkansas (11/23/22) Season 42:06 vs. Fresno State (3/3/22) Career



KESHAD JOHNSON (KEY-shawd)

FORWARD • 6-7 • 225 • SENIOR - 3L OAKLAND, CALIF. (SAN LEANDRO HIGH)

SDSU Record: 81-19 (.810) MW Record: 45-9 (.833)

2021-22 Mountain West Player of the Week (Jan. 3)

- The prototypical Aztec wing with strength, speed and the ability to play above and finish at the
- In the 34 career games in which he has grabbed multiple offensive boards, SDSU is 27-7.

As a Senior (2022-23 Season)

MW Rankings: No. 15 in offensive rebounds, No. 20 in rebounds

- Recorded his first double-digit scoring game of the season and 13th of his career, 11 points, at
- Totaled 10 points vs. Arkansas in a season-high 35 minutes and has shot .500+ FG% in the last five games.
- Tallied 10 points vs. UC Irvine, his second consecutive game with 10 points.
- Season-high 12 points vs. SMC (12/10), where he knocked down a season-best 5 FGs.
- Scored in double figures in back-to-back games (vs. Nevada and New Mexico) for the seventh time in his career.
- Back-to-back double (at AFA & vs. USU) for the first time in his career.
- Double figure scoring in 7 of the last 10 games.

As a Junior (2021-22 Season)

- A starter in all 32 games after coming off the bench in the first 42 of his career.
- Averaged 7.2 points, 4.5 rebounds & 1.0 assists in 23.8 minutes per game.
- Reached double figure scoring 10 times after achieving the mark twice in his first two seasons.
- Recorded his first double double (10 points & 11 rebounds) vs. UNLV (1/1) and in doing so collected his first MW Player of the Week honor.
- Second double double (14 points, 10 rebounds) came against New Mexico (1/31).
- Scored a career-high 16 points vs. San Jose State (1/28).

As a Sophomore (2020-21 Season)

- Appeared in 24 games, all off the bench, averaging 4.0 points and 3.6 rebounds.
- Shot 33-of-73 (45.2 percent) from the floor, including 7-of-21 (33.3 percent) from three-point range, and 22-of-40 (55.0 percent) from the line.
- Played double digit minutes in 18-of-24 contests, with a career-high 22 vs. Wyoming (1/30).
- Appeared in the last 17 games of the season, the longest streak of consecutive games played in his career to that point.
- In his first 22 career games, went 22-0, at the time the third longest streak in the nation, snapped in a loss to BYU (12/18).

As a Freshman (2019-20 Season)

- Appeared in 18 games, all off the bench, averaging 1.9 points and 1.7 rebounds.
- Made his collegiate debut against Texas Southern on Nov. 5, 2019, recording season-highs of seven points and 10 rebounds.
- Played at least 12 minutes in a contest three times, with a season-high 21 vs. San Diego Christian (12/18).
- Appeared in the first five games of the season, the longest streak of the year for him.
- Launched a season-high 12 shots, including seven three pointers against Texas Southern.
- Committed more than one turnover in only 1-of-18 games in which he played.
- Twice, against Texas Southern and at New Mexico, hit a season-best three field goals.

			·		W 1.1.							
Opponent	GS	MP	FG	3FG	FT	O-D-R	PF	TP	Α	TO	S	В
CAL STATE FULLERTON	*	17	1-4	0-1	2-4	0-3-3	_1_	4	2	1	0	0
BRIGHAM YOUNG	*	7	2-3	0-0	0-0	1-1-2	2	4	0	0	0	0
at Stanford	*	24	5-8	1-3	0-1	0-2-2	0	11	0	1	1	0
vs. Ohio State	*	22	2-4	0-1	2-3	1-4-5	1	6	2	0	0	0
vs. Arizona	*	16	3-6	0-0	2-3	4-1-5	2	8	0	1	0	0
vs. Arkansas	*	35	4-6	0-1	2-3	1-6-7	5	10	1	1	0	_1
UC IRVINE	*	26	3-5	1-3	3-6	1-3-4	3	10	1	2	1	_1
OCCIDENTAL	*	15	3-3	0-0	0-0	4-1-5	1	6	1	1	0	_1
TROY	*	14	0-3	0-2	0-0	0-2-2	0	0	0	2	0	0
vs. Saint Mary's	*	20	5-6	1-2	1-1	1-3-4	0	12	0	0	1	0
KENNESAW STATE	*	20	2-2	0-0	3-4	3-3-6	1	7	2	0	0	0
UC SAN DIEGO	*	20	3-9	0-2	3-4	3-2-5	2	9	0	1	1	_1
AIR FORCE	*	24	3-6	0-1	3-5	2-3-5	2	9	1	1	1	_1
at UNLV	*	12	0-2	0-1	0-0	0-1-1	3	0	0	4	0	0
at Wyoming	*	17	3-8	1-2	0-0	0-2-2	2	7	0	0	0	0
NEVADA	*	26	4-8	1-3	2-2	0-3-3	_1_	-11	2	0	3	_1
NEW MEXICO	*	28	5-6	0-0	0-4	1-6-7	2	10	1	0	2	0
at Colorado State	*	16	2-4	0-0	1-1	4-3-7	0	5	0	0	0	_1
at Air Force	*	28	3-5	1-2	6-7	4-6-10	2	13	0	0	0	_1
UTAH STATE	*	29	4-9	0-1	3-3	6-4-10	0	-11	1	1	0	_1
SAN JOSE STATE	*	26	7-10	0-1	2-5	2-6-8	0	16	0	1	0	_1
at Nevada	*	20	1-1	0-0	2-2	0-4-4	2	4	0	0	0	0
BOISE STATE	*	23	5-5	0-0	0-1	2-3-5	1	10	0	1	0	0
at Utah State	*	25	2-6	0-3	2-4	1-3-4	1	6	1	1	0	0
UNLV	*	22	6-9	1-2	1-2	1-3-4	3	14	2	0	1	_1
at Fresno State	*	29	2-4	1-1	2-3	1-9-10	2	7	0	2	1	0
COLORADO STATE												
at New Mexico												
at Boise State												
WYOMING												

2022-23 GAME-BY-GAME STATISTICS

MISCELLANEOUS STATS/SAN DIEGO STATE RECORD												
2022-2	23 Season		Career									
Category	Games	SDSU W/L	Games	SDSU W/L								
Double-Figure Scoring	11	10-3	23	20-3								
15-Point Games	1	1-0	2	2-0								
Double-Figure Rebounding	3	3-0	7	7-0								
Dobuble Doubles	2	2-0	4	4-0								
Led SDSU in Scoring	2	2-0	3	3-0								
Led SDSU in Rebounding	8	6-2	18	14-4								
Led SDSU in Assists	0	0-0	2	2-0								
Multiple Steals	2	1-1	10	8-2								
One Turnover or Less	22	17.5	82	66-16								

Consecutive Games	Current	Long
Consecutive Games Played	75	75*
Scoring A Point	12	21
Scoring in Double Digits	-	3
One Turnover or Less	-	27

- Recorded back-to-back double doubles (at Air Force & vs. Utah State), the only Aztec on the roster to have accomplished it in consecutive games.
- Shot 50.0 percent or better from the floor in 13 of the final 14 regular season games of the 2021-22 season and in 34 of his last 45 overall and SDSU is 34-11 in that time frame.
- Finished with double figure points in seven of the last 11 games (9.7 ppg., 41-of-67 FGs 61.2 percent).
- Has one or fewer turnovers in 82 career games and in those games San Diego State has a 66-16 record.
- In his career, when he grabs at least 4 rebounds in a game the Aztecs are 41-10.
- His 75 consecutive games played for SDSU rank No. 2 on the team among active players (No. 1 Nathan Mensah, 86 games).
- As starter in the last 58 games (44-14) after coming off the bench in his first 42 as an Aztec.
- In Mountain West road contests in the last two seasons is averaging 7.1 points on 50.0 percent shooting (39-of-78) from the floor, is grabbing 5.3 boards and SDSU is 11-4.
- In MW home games this year, is shooting 64.2 percent (34-of-53 FG) and averaging 11.6 points, 6.0 rebounds and 1.0 assists.

JOHNSON CAREER STATISTICS

Year	G-GS	MinAvg.	FG-FGA	Pct.	3P-3PA	Pct.	FT-FTA	Pct.	OR	DR	Reb	Avg.	PF-D	AT	TO	BS	ST	Pts	Avg.
19-20	18-0	107-5.9	12-34	.353	4-18	.222	6-16	.375	12	18	30	1.7	12-0	4	8	1	5	34	1.9
20-21	24-0	321-13.4	33-73	.452	7-21	.333	22-40	.550	25	61	86	3.6	26-1	16	12	13	6	95	4.0
21-22	32-32	762-23.8	88-159	.553	6-33	.182	47-73	.644	43	101	144	4.5	39-0	32	37	20	21	229	7.2
22-23	26-26	566-21.8	80-142	.563	8-32	.250	42-68	.618	43	87	130	5.0	39-1	17	21	10	12	210	8.1
TOTAL	100-58	1.756-17.6	213-408	.522	25-104	.240	117-197	.594	123	267	390	3.9	116-2	69	78	44	44	568	5.7

25 vs. Utah State (1/25/23) Season Career 25 vs. Utah State (1/25/23)

Rebounds

5 vs. Ohio State (11/21/22) Season 7 at UNLV (1/1/22)

Assists

3 at Wyoming (1/7/23) Season Career 5 vs. San Jose State (2/8/21) 5 at Air Force (1/22/21)

Field Goals

7 vs. Utah State (1/25/23) Season 7 vs. Occidental (12/2/22) 7 vs. Utah State (1/25/23) Career 7 vs. Occidental (12/2/22)

Field Goals Attempted

11 vs. UNLV (2/11/23) 11 vs. Occidental (12/2/22) Career 11 vs. UNLV (2/11/23) 11 vs. Occidental (12/2/22)

Three-Point Field Goals

7 vs. Utah State (1/25/23) Season 7 vs. Utah State (1/25/23) Career

Three-Point FG Attempted

Season 10 vs. UNLV (2/11/23)) 10 vs. UNLV (2/11/23)

Free Throws

4 vs. Utah State (1/25/23) Season 6 vs. Pepperdine (12/6/20) Career

Free Throws Attempted

4 vs. Utah State (1/25/23) 4 at UNLV (12/31/22) 8 - 2x; last: vs. Colorado St. (3/11/22) Career

Steals

Season 2 vs. Troy (12/5/22) 3 vs. Jackson State (11/27/18) Career

Blocked Shots

Season Career

1 at New Mexico (2/5/19)

Minutes Played

28:52 at Wyoming (1/7/23) Season 38:06 at UNLV (1/1/22)

IN THE SDSU RECORD BOOK

CAREER

Conference Victories No. 1 - 62 (also the MW record)

Victories

No. 1 - 109 (MW record is 112)

3-Point Field Goal Percentage

No. 4 - .4079 Games

No. 2 - 141 (SDSU record is 144)

3-Point Field Goals

No. 10 - 144

3-Point Field Goal Attempts

No. 14 - 353

SINGLE SEASON

3-Point Field Goal Percentage No. 19 - .4042 (2021-22)

2 • ADAM SEIKO

GUARD • 6-3 • 210 • SENIOR - 4L BOSTON. MASS. (SIERRA CANYON HIGH (CALIF.))

SDSU Record: 109-32 (.773) MW Record: 62-17 (.785)

Quick Hits

- Utilizing the extra year of eligibility offered by the NCAA due to the COVID-19 pandemic.
- His calling card is "3 and D"... 3-pointers and defense.
- Made 10 consecutive 3-pointers over the course of three games (from Cal State Fullerton (12/22/21) to UC San Diego (12/28/21). Was the only player to reach double-digit consecutive made 3-pointers in 2021-22 and the first to do it since Kyle Guy (Virginia) made 11 in a row in the 2018-19 season.
- 144-of-181 career buckets (79.6 percent) have been from distance and 352-of-431 shots (81.9 percent) have come from beyond the three-point line & is one of 10 active players in Division I to have made at least 79.0 percent of his buckets from the bonus distance (minimum 144 3-pointers).
- Competed for the Ugandan National Team in AfroBasket 2021 & in 5 games, averaged 13.0 points (.488 FG%, .469 3FG% & 1.000 FT%), 3.4 rebounds, 2.5 assists & 1.2 steals.
- Equal with Skylar Spencer (2013-16) for most wins (109) in program history.
- Has been part of more wins (62) in MW games than any player in conference history.

As a Senior in 2022-23

MW Rankings: No. 6 in 3-point field goals

- Totaled a then season-best 8 points, including his first game of the year with multiple triples, at
- Equaled a then career-high with 14 points vs. Ohio State (11/21).
- Shot 66.7 percent (6-of-9) from the floor, 40.0 percent (2-of-5) from distance, w/8 rebs at 2022 Maui Invitational.
- Scored a career-high 20 points and shot 66.7 percent (6-of-9) from bonus distance in just 18 minutes of action vs. Occidental (12/2).
- Reached double figures for the third time in the season w/13 vs. New Mexico (1/14).
- Started the Utah State game (1/25) 7-of-7 from the bonus distance and finished w/ a career-high 25 points.

As a Senior in 2021-22

- Made seven starts in 29 total appearances, playing a career-high 23.5 minutes per game.
- Reached double-digit scoring six times and the Aztecs were 6-0 in those games, tripling his career total of double digit games (from 3 to 9).
- One of two players in the Mountain West to have at least 76 percent of his total field goals coming from beyond the arc (minimum: 50 field goals).

As a Junior in 2020-21

- Appeared in 27 games and earned the first start of his career vs. Colorado State (1/2).
- Set career-highs with 14 pts and five assists at Air Force (1/22).

As a Sophomore in 2019-20

- Appeared in 29 games off the bench, including a career-high 23 straight from Nov. 22-to-Feb. 22.
- A team high 71.4 percent of his field goals were from the bonus distance (20-of-28).

As a Redshirt Freshman in 2018-19

- Made his collegiate debut vs. Arkansas-Pine Bluff on Nov. 6, 2018, scoring two points in 11 minutes.
- Scored 13 points off the bench in the 3 games (most points off the bench for SDSU) at the Maui Jim Maui Invitational (MJMI), including going 3-for-5 (.600) from three-point range.

Opponent	GS	MP	FG	3FG	FT	O-D-R	PF	TP	Α	TO	s	В
CAL STATE FULLERTON		16	1-1	1-1	3-3	0-1-1	2	6	1	0	0	0
BRIGHAM YOUNG		16	0-1	0-1	0-0	1-1-2	3	0	1	0	0	0
at Stanford		22	2-3	2-3	2-2	1-2-3	1	8	1	1	0	0
vs. Ohio State		22	5-6	2-3	2-2	0-5-5	1	14	0	1	0	0
vs. Arizona		21	1-2	0-1	0-0	0-1-1	0	2	0	0	1	0
vs. Arkansas		16	0-1	0-1	2-2	0-2-2	1	2	1	3	1	0
UC IRVINE		17	2-4	1-3	1-2	0-0-0	0	6	1	0	1	0
OCCIDENTAL		18	7-11	6-9	0-0	1-0-1	0	20	1	0	0	0
TROY		19	1-6	1-5	0-0	1-1-2	0	3	0	0	2	0
vs. Saint Mary's		16	0-2	0-2	0-1	0-1-1	2	0	0	1	0	0
KENNESAW STATE		INJ										_
UC SAN DIEGO		17	2-6	2-5	0-0	0-2-2	1	6	0	0	0	0
AIR FORCE		25	3-7	3-5	0-0	1-3-4	1	9	0	1	1	0
at UNLV		20	1-2	1-2	1-4	0-0-0	0	4	0	0	0	0
at Wyoming		29	2-3	2-3	0-0	0-2-2	3	6	3	2	1	0
NEVADA		20	1-1	1-1	2-2	0-1-1	0	5	1	2	0	0
NEW MEXICO		21	4-6	3-5	2-2	1-2-3	-1	13	-1	- 1	1	0
at Colorado State		23	1-4	1-3	0-0	0-0-0	3	3	0	0	0	0
at Air Force		DNT										
UTAH STATE		27	7-10	7-9	4-4	1-2-3	1	25	1	2	0	0
SAN JOSE STATE		25	1-5	1-4	0-0	0-0-0	0	3	0	0	0	0
at Nevada		25	2-4	2-4	0-0	0-1-1	2	6	-1	- 1	1	0
BOISE STATE		19	3-7	3-7	0-0	0-0-0	0	9	1	1	0	0
at Utah State		17	0-3	0-2	0-0	0-0-0	4	0	1	0	0	0
UNLV		25	6-11	6-10	0-0	0-2-2	2	18	1	1	0	0
at Fresno State		19	0-1	0-1	0-0	0-0-0	0	0	1	0	0	0
COLORADO STATE												
at New Mexico												
at Boise State												
WYOMING												

2022-23 GAME-BY-GAME STATISTICS

Consecutive Games Current Long Consecutive Games Played Scoring A Point 26 One Turnover or Less 22 At Least One Three-Pointer

MISCELLANEOUS STATS/SAN DIEGO STATE RECORD

11

SDSU W/I

3-0

1-0

1-0

1-0

9-2

Caree

10

SDSU W/L

3-0

2-0

3-1

9-1

30-6

2022-23 Season

Double-Figure Scoring

Led SDSU in Scoring Led SDSU in Rebounding

Led SDSU in Assists

Multiple 3-Pointers

Multiple Steals

1<u>5-Point Games</u>

- Has 36 career games with multiple 3-pointers & the Aztecs are 30-6 in those games and have won 23 of the last 26.
- For his career, he averages 0.6 turnovers per game & has a 1.31:1 assist-to-turnover ratio.
- San Diego State is 63-15 (.808) in games in which Seiko has at least one 3-pointer and is 58-13 (.817) when he shoots at least 40.0 percent from the field.
- One of four Aztecs, since 1999-00, to record multiple seasons of shooting at least 41.0 percent from both the field and beyond the 3-point line with a minimum of 25 3-point attempts.
- One of six players in program history to earn 100-career victories (109) and can set the program record if SDSU wins one more games by the end of the season.
- Has at least one 3-pointer in 18-of-23 appearances this season and multiple threes in 11 of those 18 games, including a career-high 7 vs. Utah State (1/25). Seven 3-ptrs vs. Utah State (1/25) matches the program record for makes for a player coming off the bench.

SFIKO CARFFR STATISTICS

SEIIV	O CUILL	LEIX DIMIIS	71145																
Year	G-GS	MinAvg.	FG-FGA	Pct.	3P-3PA	Pct.	FT-FTA	Pct.	OR	DR	Reb	Avg.	PF-D	ΑT	TO	BS	ST	Pts	Avg.
18-19	32-0	389-12.2	17-40	.425	14-33	.424	21-28	.750	3	28	31	1.0	27-0	20	19	1	9	69	2.2
19-20	29-0	359-12.4	28-65	.431	20-54	.370	7-9	.778	4	26	30	1.0	27-0	16	10	0	10	83	2.9
20-21	27-7	542-20.1	34-98	.347	27-82	.329	18-23	.783	6	48	54	2.0	39-0	37	19	0	15	113	4.2
21-22	29-7	681-23.5	50-121	.413	38-94	.404	15-22	.682	7	50	57	2.0	29-0	27	24	0	15	153	5.3
22-23	24-0	495-20.6	52-107	.486	45-90	.500	19-24	.792	7	29	36	1.5	27-0	17	17	0	9	168	7.0
TOTAL	141-14	2.466-17.5	181-431	.420	144-353	.408	80-106	.755	27	181	208	1.5	149-0	117	89	1	58	586	4.2

Points

| Season | 19 vs. Kennesaw State (12/12/22) | Career | 20 at Wright State (3/3/22)* | 20 vs. Cleveland State (2/26/22)* | 20 at Northern Kentucky (2/4/22)*

Rebounds

Season 6 at Utah State (2/8/23) 6 vs. UC San Diego (12/20/22)

Career 12 at West Virginia (11/9/21)*
12 at Milwaukee (2/20/21)*
12 vs. Cleveland State (2/5/21)*

Assists

Season 2 at Air Force (1/21/23) 2 vs. Brigham Young (11/11/22) 2 vs. Cal State Fullerton (11/7/22)

Career 4 at Robert Morris (2/11/22)* 4 vs. Michigan Dearborn (1/24/22)*

4 vs. Ohio Christian (1/7/22)*
4 vs. Cleveland State (3/9/21)*

4 vs. Northern Kentucky (3/8/21)*

Field Goals

Season 8 vs. Kennesaw State (12/12/22)
Career 8 vs. Kennesaw State (12/12/22)

Field Goals Attempted

Season 13 vs. Kennesaw State (12/12/22)
Career 14 vs. Purdue Fort Wayne (2/24/22)*
14 at Northern Kentucky (2/4/22)*

Three-Point Field Goals

Season 4 vs. Occidental (12/2/22) Career 5 vs. Wright State (2/18/22)*

Three-Point FG Attempted

Season 9 vs. Occidental (12/2/22) Career 10 vs. IUPUI (3/1/22)*

Free Throws

Season 7 at Air Force (1/21/23) 7 vs. Brigham Young (11/11/22) Career 11 at Robert Morris (2/13/21)*

Free Throws Attempted

Season 8 vs. Brigham Young (11/11/22) Career 15 at Robert Morris (2/13/21)*

Steals

Career

Season 3 at Colorado State (1/18/23) 3 vs. Brigham Young (11/11/22)

4 vs. IUPUI (3/1/22)*

4 vs. Purdue Fort Wayne (2/24/22)*

4 vs. Northern Kentucky (2/20/22)*

4 vs. Michigan Dearborn (1/24/22)*

4 vs. Youngstown State (3/2/21)*

4 at Robert Morris (2/13/21)*

4 vs. Detroit (2/23/21)*

Blocked Shots

Season 2 vs. UC San Diego (12/20/22) Career 2 vs. UC San Diego (12/20/22)

2 vs. Cleveland State (3/9/21)*

2 at Milwaukee (2/20/21)*

2 vs. Youngstown State (1/16/21)*

2 vs. Wright State (1/2/21)*

Minutes Played

Season 29:45 at Colorado State (1/18/23)
Career 48 at Milwaukee (2/20/21)*

* - at Oakland



3 • MICAH PARRISH (MIKE-uh)

GUARD/FORWARD ● 6-6 ● 200 ● JUNIOR - TR ROCHESTER, MICH. (RIVER ROUGE HIGH/OAKLAND UNIVERSITY)

SDSU Record: 21-5 (.808) MW Record: 12-2 (.857) 2021-22 Horizon League All-Defensive Team 2020-21

Horizon League All-Freshman Team, Three-Time Horizon League Freshman of the Week

2022-23 GAME-BY-GAME STATISTICS

Quick Hits

- First name pronounced MIKE-uh.
- A wing who can score from all three levels, plays Aztec-level defense and is an accomplished rehounder
- A starter in his last 57 appearances at Oakland.

As a Junior (2022-23 Season)

- Debuted as an Aztec vs. Cal State Fullerton (11/7) and finished with 5 points, two assists and a steal in just shy of 21 minutes.
- Scored 9 points at Stanford (11/15), where he knocked down multiple threes for the first time as an Aztec, and for the 19th time in his collegiate career.
- Hit the game-winner against UC Irvine (11/29) when he drained a 3-pointer from the corner with 2 seconds left, putting the Aztecs up 71-69 to seal the win.
- In his first start as an Aztec, reached double figure scoring, 14 pts vs. Occidental (12/2), for the third time in the last five games.
- Set season-best in points (19), field goals (8) and matched a season-high with 13 field goal attempts (13) vs. Kennesaw State (12/12).
- Is the second Aztec (also: Winston Shepard) since at least 1999-00 to go scorless from the floor, but be successful on at least 7 free throws with out a miss (at Air Force, 1/21).
- Matched season-best w/ 6 rebs & added 12 points at Utah State (2/8).

As a Sophomore at Oakland (2021-22 Season)

<u>Horizon League Rankings:</u> No. 6 in steals per game, No. 7 in free-throw percentage, No. 8 in steals, No. 8 in minutes per game, No. 9 in free throws, No. 15 in minutes

NCAA Rankings: No. 105 in steals per game, No. 115 in steals, No. 122 in minutes per game, No. 154 in free-throw percentage, No. 285 in free throws, No. 314 in minutes

- A starter in each of his 30 appearances.
- Reached double figure scoring in 19 games, including three times reaching a career high 20
 points at Northern Kentucky (2/4). Cleveland State (2/26) and at Wright State (3/3).
- Recorded two double doubles 10 points and 12 rebounds at West Virginia (11/9) and 15 points and 11 rebounds at Bowling Green (12/7).
- Shot at least 40.0 percent in 17 contests and 50.0 percent or better in 12 games.
- His 179 rebounds were the second most on the squad.
- Totaled double digit rebounds in three contests: matching his career-high with 12 at West Virginia (11/9) and 11 each at Bowling Green (12/7) and at Wright State (2/5).
- Grabbed at least five boards in 20 games and the Golden Grizzlies were 14-6 in those contests.
- No. 3 among Golden Grizzlies in steals (51) and assists (43).
- Among 13 games with multiple assists, Oakland was 11-2 in those contests.
- His 1.15:1 steal to turnover ratio, would have ranked No. 2 on the 2021-22 Aztecs.
- Would have been the fourth player in the MW in 2021-22 to have scored 363 points, dished out 43 assists, and totaled 51 steals. Add in his 179 rebounds and he is one of two and the only one who will compete in the Mountain West in 2022-23.
- In games in which he had multiple steals, Oakland was 12-5, and he averaged 2.6 thefts per outing.

Opponent	GS	MP	FG	3FG	FT	O-D-R	PF	TP	Α	TO	S	В
CAL STATE FULLERTON		21	1-3	1-1	2-2	0-0-0	0	5	2	1	1	0
BRIGHAM YOUNG		19	0-3	0-2	7-8	0-2-2	0	7	2	_1_	3	_0
at Stanford		18	3-7	2-5	1-1	0-2-2	4	9	0	0	0	0
vs. Ohio State		23	6-8	3-5	0-1	0-5-5	1	15	1	0	0	0
vs. Arizona		25	4-7	2-5	0-0	0-4-4	2	10	0	2	1	0
vs. Arkansas		28	0-4	0-4	2-2	0-1-1	2	2	1	2	1	0
UC IRVINE		21	3-7	2-3	1-2	2-3-5	_1_	9	0	2	1	_0
OCCIDENTAL	*	25	5-11	4-9	0-1	0-2-2	0	14	0	2	1	0
TROY		14	0-4	0-2	0-0	0-2-2	1	0	0	2	1	0
vs. Saint Mary's		18	1-4	1-2	1-2	0-1-1	1	4	0	1	0	0
KENNESAW STATE		26	8-13	3-7	0-1	0-2-2	4	19	0	0	2	0
UC SAN DIEGO		21	2-6	1-3	0-0	2-4-6	2	5	0	_1_	1	_2
AIR FORCE		12	1-3	1-3	3-3	0-1-1	2	6	0	2	0	0
at UNLV		18	2-5	0-2	0-0	2-3-5	1	4	1	2	2	_1
at Wyoming		24	2-4	1-3	0-0	0-4-4	4	5	1	2	1	_1
NEVADA		15	1-6	0-2	1-2	1-3-4	2	3	1	2	0	_1
NEW MEXICO		20	3-8	0-4	3-4	2-2-4	_1_	9	0	_1_	0	_0
at Colorado State		30	5-5	3-3	2-3	3-2-5	2	15	0	2	3	0
at Air Force		24	0-4	0-1	7-7	0-2-2	3	7	2	0	0	0
UTAH STATE		21	2-6	2-4	3-4	1-1-2	0	9	1	0	1	0
SAN JOSE STATE		20	1-2	0-0	0-0	1-2-4	2	2	1	1	1	0
at Nevada		24	1-4	1-3	3-4	1-2-3	4	6	0	0	0	0
BOISE STATE		23	2-4	0-1	0-0	1-4-5	3	4	0	1	0	0
at Utah State		21	5-10	2-4	0-0	3-3-6	5	12	0	1	1_	0
UNLV		24	4-8	1-4	0-0	1-3-4	3	9	1	1	1	0
at Fresno State		19	2-8	2-3	0-0	0-3-3	1	6	0	1	0	0
COLORADO STATE												_
at New Mexico												_
at Boise State												_
WYOMING												

MISCELLANEOUS STATS/SAN DIEGO STATE & OAKLAND RECORD

2022-	23 Season		Career	
Category	Games	W/L	Games	SDSU/OAK W/L
Double-Figure Scoring	6	5-1	39	22-17
15-Point Games	3	3-0	19	10-9
10-Rebound Games	0	0-0	5	0-5
Double Doubles	0	0-0	4	0-4
Led TEAM in Scoring	1	1-0	5	4-1
Led TEAM in Rebounding	1	1-0	13	3-10
Led TEAM in Assists	1	1-0	4	3-1
Multiple Three-Pointers	10	9-1	28	18-10
One Turnover or Less	15	12-3	48	27-21
	_	_		

Consecutive Games	Current	Lond
Consecutive Games Played	45	45
Scoring A Point	17	58
One Turnover or Less	10	10°

^{* -} Denotes an active streat

As a Freshman at Oakland (2020-21 Season)

Horizon League Rankings: No. 1 in steals, No. 3 in steals per game, No. 9 in minutes, No. 10 in offensive rebounds, No. 11 in rebounds, No. 14 in double doubles NCAA Rankings: No. 34 in steals, No. 82 in steals per game, No. 137 in offensive rebounds, No. 186 in rebounds, No. 212 in minutes, No. 333 in double doubles

- Made his college debut at Xavier (11/25) grabbing eight rebounds, dishing out an assist and having three steals with two points.
- Among 29 appearances, earned a starting assignment in each of the last 27 games.
- Shot over 40.0 percent in 21 games, over 50.0 percent in 19, over 60.0 percent in 15 and 70.0 percent or higher in nine.

Trendina

- In his last three games, is averaging 9.0 pts on .423 shooting (11-of-26), .455 from distance (5-of-11) with 4.3 rebounds.
- In 10 games as an Aztec, in which he's hit multiple 3-pointers, the team is 9-1 and he is averaging 11.8 points & shooting 52.4 percent from the floor (43-of-82) and .521 (25-of-48) from beyond the arc.
- In eight true road games this year, is averaging 8.0 pts on 42.6 percent shooting (20-of-47), including 45.8 percent from the bonus distance (11-of-24).
- In 11 games this season in which he has grabbed at least four rebounds, the Aztecs are 10-2.
- In 14 home games this season, is averaging 7.2 points, 3.1 rebounds and 0.6 assists & 45.5 percent of his buckets are from the bonus distance (15-of-33).

<u>PARI</u>	<u>rish C</u>	<u>AREER STA</u>	<u>ATISTICS</u>														* - at	0akland	
Year	G-GS	MinAvg.	FG-FGA	Pct.	3P-3PA	Pct.	FT-FTA	Pct.	OR	DR	Reb	Avg.	PF-D	AT	TO	BS	ST	Pts	Avg.
20-21*	29-27	842-29.0	93-169	.550	15-43	.349	53-75	.707	69	98	167	5.8	79-3	33	32	15	50	254	8.8
21-22*	30-30	1030-34.3	114-259	.440	47-133	.353	88-110	.800	50	129	179	6.0	74-3	43	56	7	51	363	12.1
22-23	26-1	558-21.5	64-154	.416	32-85	.376	36-47	.766	20	64	84	3.2	51-1	14	30	5	22	196	7.5
TOTAL	85-58	2,422-28.5	271-582	.466	94-261	.360	177-232	.763	139	291	430	5.1	204-7	90	118	27	123	813	9.6

Points

Season 3 vs. Occidental (12/2/22) Career 3 vs. Occidental (12/2/22)

Rebounds

Season 2 vs. Occidental (12/2/22) Career 2 vs. Occidental (12/2/22)

Assists

Season 2 vs. Kennesaw State (12/12/22)
Career 2 vs. Kennesaw State (12/12/22)

Field Goals

| Season | 1 vs. Occidental (12/2/22) | Career | 1 vs. Occidental (12/2/22) |

1 vs. New Mexico (1/31/22) 1 vs. UNLV (1/24/22)

1 vs. San Jose State (2/8/21) 1 vs. Wyoming (1/28/21)

1 vs. Texas Southern (11/5/19)

Field Goals Attempted

Season 4 vs. Occidental (12/2/22) Career 4 vs. Occidental (12/2/22)

Three-Point Field Goals

Season 1 vs. Occidental (12/2/22) Career 1 vs. Occidental (12/2/22)

Three-Point FG Attempted

Season 2 vs. Occidental (12/2/22) Career 2 vs. Occidental (12/2/22)

Free Throws

Season

Career 1 vs. Cal Poly (12/28/19)

Free Throws Attempted

Season

areer 2 vs. Cal Poly (12/28/19)

Steals

Season 1 Career 1

1 vs. Occidental (12/2/22) 1 vs. Occidental (12/2/22)

1 vs. UNLV (1/24/22) 1 vs. San Jose State (2/8/21)

1 vs. San Jose State (2/8/21) 1 vs. Wyoming (1/30/21) 1 at Air Force (1/22/21)

1 vs. Texas Southern (11/5/19)

Blocked Shots

Season Career

curcor

Minutes Played

Season 11:13 vs. Occidental (12/2/22) Career 11:13 vs. Occidental (12/2/22)



4 • JARED BARNETT

GUARD ● 6-1 ● 155 ● SENIOR - SQ PLAYA VISTA, CALIF. (WESTCHESTER HIGH)

SDSU Record: 30-1 (.968) MW Record: 16-0 (1.000)

2020-21
Mountain West Scholar-Athlete, Academic All-Mountain West

Quick Hits

A non-scholarship player who has appeared in 31 games in his three seasons as an Aztec.

As A Senior (2022-23 Season)

- Had a rebound and an assist, both matching a career-high, vs. Cal State Fullerton (11/7).
- Sank a 3-pointer and grabbed two rebounds in a career-high 11 minutes vs. Occidental (12/2).
- Dished out a career-high two assists vs. Kennesaw State (12/12).

As A Junior (2021-22 Season)

- Made eight appearances all off the bench, with his season debut coming vs. Georgetown (11/25).
- Saw a career-high 18 minutes of action, including a season-high 3:13 vs. New Mexico (1/31).
- Scored buckets against UNLV (1/24) and New Mexico (1/31) matching a career high.
- Snatched his first offensive board vs. UNLV (1/24) and had a defensive rebound vs. Colorado State (1/8).
- Lone assists came vs. New Mexico (1/31) and had a steal vs. UNLV (1/34).

As A Sophomore (2020-21 Season)

- Made his season debut vs. UC Irvine (11/27) and grabbed his first collegiate rebound.
- In a season-high 3:44 of action vs. St. Katherine (12/2) picked up his first assist and attempted his first shot of the season.
- Grabbed his first steal of the year at Air Force (1/22).
- Sank his first bucket of the season vs. Wyoming (1/28).
- Had an assist & a steal vs. Wyoming (1/30).
- Scored his second bucket of the year vs. San Jose State (2/8) and added a steal and rebound in the game.
- Totaled one assist vs. Syracuse in the NCAA Tournament (3/19).

As A Freshman (2019-20 Season)

- Made his collegiate debut vs. Texas Southern (11/5).
- Averaged 0.3 points, 0.2 assists, 0.1 steals in 1.6 minutes per game.
- Went 1-of-6 from the floor (16.7 percent) and 1-of-2 from the free throw line (50.0 percent).
- Bucket came vs. Texas Southern where he also picked up his steal.
- Free throw was hit against Cal Poly (12/28), where he also recorded his first collegiate assist.
- Second assist came versus New Mexico (2/11).
- Saw a season-high four minutes of floor time against San Diego Christian (12/18).
- Appeared in a season-high three consecutive games, from 12/18 (vs. San Diego Christian) to 12/28 (vs. Cal Poly).

High School

- A 2019 graduate of Westchester High School in Los Angeles, Calif.
- Earned second-team All-Western League honors as a senior after averaging 13.0 points, 6.0 assists and 3.0 rebounds per game.
- Helped guide the Comets to a 24-5 record and a berth in the Los Angeles City Section finals in 2018-19.
- Was named to the academic honor roll in each of his four years.
- Also competed in track and field

	2022-23										
Opponent	GS MP	FG	3FG	FT	O-D-R	PF	TP	Α	TO	S	В
CAL STATE FULLERTON	4	0-0	0-0	0-0	0-1-1	0	0	1	2	0	0
BRIGHAM YOUNG	DNP										
at Stanford	DNP										
vs. Ohio State	DNP										
vs. Arizona	DNP										
vs. Arkansas	DNP										
UC IRVINE	DNP										
OCCIDENTAL	11_	1-4	1-2	0-0	1-1-2	1	3	0	1	1	0
TROY	DNP										
vs. Saint Mary's	DNP										
KENNESAW STATE	5	0-1	0-0	0-0	0-0-0	1	0	2	1	0	0
UC SAN DIEGO	DNP										_
AIR FORCE	DNP										
at UNLV	INJ										
at Wyoming	INJ										
NEVADA	INJ										
NEW MEXICO	INJ										
at Colorado State	DNP										_
at Air Force	DNP										
UTAH STATE	DNP										
SAN JOSE STATE	1	0-0	0-0	0-0	0-0-0	0	0	0	0	0	0
at Nevada	DNP										
BOISE STATE	1	0-0	0-0	0-0	0-0-0	0	0	0	0	0	0
at Utah State	DNP										
UNLV	DNP										
at Fresno State	DNP										
COLORADO STATE											_
at New Mexico											
at Boise State											
WYOMING											_

MISCELLANEOUS S	TATS/SAN	DIEGO STATE R	ECORD	
2022-2	23 Season		Career	
Category	Games	SDSU W/L	Games	SDSU W/L
Double-Figure Scoring	0	0-0	0	0-0
15-Point Games	0	0-0	0	0-0
Led SDSU in Scoring	0	0-0	0	0-0
Led SDSU in Rebounding	0	0-0	0	0-0
Led SDSU in Assists	0	0-0	0	0-0
Multiple Three-Pointers	0	0-0	0	0-0
One Turnover or Less	4	4-0	30	29-1

Long
i
31
7
1
27

^{* -} Denotes an active streak

BARN	IETT	CARFER	STATISTICS	
יוווחש			JIMIIJIIKJ	

Year	G-GS	MinAvg.	FG-FGA	Pct.	3P-3PA	Pct.	FT-FTA	Pct.	OR	DR	Reb	Avg.	PF-D	AT	TO	BS	ST	Pts	Avg.
19-20	10-0	16-1.6	1-6	.167	0-1	.000	1-2	.500	0	0	0	0.0	5-0	2	2	0	1	3	0.3
20-21	8-0	17-2.1	2-3	.667	0-0	.000	0-0	.000	0	2	2	0.3	1-0	4	3	0	3	4	0.5
21-22	8-0	18-2.3	2-4	.500	0-0	.000	0-0	.000	1	1	2	0.3	0-0	1	1	0	1	4	0.5
22-23	5-0	22-4.4	1-5	.200	1-2	.500	0-0	.000	1	2	3	0.6	2-0	3	4	0	1	3	0.6
TOTAL	31-0	73-2.4	6-18	.333	1-3	.333	1-2	.500	2	5	7	0.2	8-0	10	10	0	6	14	0.5

Points

Season 23 at Wyoming (1/7/23) Career 23 at Wyoming (1/7/23)

Rebounds

Season 7 vs. UNLV (2/11/23) Career 7 vs. UNLV (2/11/23)

<u>Assists</u>

Season 7 vs. UNLV (2/11/23) Career 7 vs. UNLV (2/11/23)

Field Goals

Season 8 at Wyoming (1/7/23) Career 8 at Wyoming (1/7/23)

Field Goals Attempted

Season 15 at Wyoming (1/7/23) Career 15 at Wyoming (1/7/23)

Three-Point Field Goals

Season 5 at Wyoming (1/7/23) Career 5 at Wyoming (1/7/23)

Three-Point FG Attempted

Season 11 at Wyoming (1/7/23) Career 11 at Wyoming (1/7/23)

Free Throws

Season 5 vs. Saint Mary's (12/10/22) Career 5 vs. Saint Mary's (12/10/22) 5 vs. UC Riverside (11/9/21)

5 vs. Nevada (3/12/21)

Free Throws Attempted

Season 8 vs. Saint Mary's (12/10/22) Career 8 vs. Saint Mary's (12/10/22)

Steals

Season 6 vs. Brigham Young (11/11/22) Career 6 vs. Brigham Young (11/11/22)

Blocked Shots

Season 1 vs. UC Irvine (11/29/22) 1 at Stanford (11/15/22) Career 1 vs. UC Irvine (11/29/22) 1 at Stanford (11/15/22) 1 at Utah State (1/26/22) 1 vs. Boise State (1/22/22)

1 vs. Colorado State (1/8/22) 1 vs. Long Beach State (11/30/21)

1 vs. Pepperdine (12/6/20)

Minutes Played

Season 36:12 at Utah State (2/8/23) Career 35:12 at Utah State (2/8/23)



5 • LAMONT BUTLER

GUARD ● 6-2 ● 195 ● JUNIOR - 2L MORENO VALLEY, CALIF. (RIVERSIDE POLY HIGH)

SDSU Record: 63-18 (.778) MW Record: 38-9 (.809) 2021-22 Mountain West All-Defensive Team Paycom Wooden Legacy All-Tournament Team 2020-21

Mountain West Scholar-Athlete, Academic All-Mountain West

2022-23 GAME-BY-GAME STATISTICS

Quick Hits

- A physical guard who can score from all three levels and is an elite defender.
- Was the only Aztec true freshman (2020-21) to start back-to-back games since Nathan Mensah on March 15 & 16, 2019 and is just the third freshman in the last five seasons to start a game for SDSU (Matt Mitchell & Nathan Mensah).
- Is the 25th Aztec since the start of the 1999-00 season to finish a game with a 6:1 assists-to-turnover ratio (vs. Cal State Fullerton - 11/7/22) and if you include his 4 steals, he is one of two SDSU players, and the first since Deandre Moore vs. Wyoming on 3/1/01.
- Since the start of the Dutcher/Fisher era (1999-00) is just the second Aztec to have four steals &
 a 6:1 assist-to-turnover ratio in a game (also Deandre Moore vs. Wyoming on March 1, 2001). He
 did it in the season opener vs. Cal State Fullerton (11/7).

As a Junior (2022-23 Season)

MW Rankings: No. 5 in steals, No. 9 in assists-to-turnover ratio, No. 13 in assists

- Scored 11 pts vs. Cal State Fullerton (11/7) with three boards and a game-high 6 assists & 1
 turnover and four steals. Since the start of the Dutcher/Fisher era (1999-00) he is just the second
 Aztec to have four steals and a 6:1 assist-to-turnover ratio in a game (also Deandre Moore vs.
 Wyoming on March 1, 2001).
- Back-to-back double digit scoring games for the first time this season, at Stanford (11/15) & vs.
 Ohio State (11/21), incl. a season-best 15 pts. vs. Ohio State, where he matched a career-high
 is EC.
- Set a career-high with 23 points at Wyoming (1/7) with a career-best five 3-pointers and overall
 eight made field goals.

As a Sophomore (2021-22 Season)

MW Rankings: No. 2 in steals

NCAA Rankings: No. 104 in steals per game, No. 191 in steals

- In the first seven games, averaged 9.7 points on 45.8 percent shooting (22-of-48), 47.1 percent from distance (8-of-17) and 72.7 percent from the line (16-of-22), 2.1 rebounds and 2.0 assists, before a wrist injury sidelined him for 40 days.
- Led the team and was second in the Mountain West in steals (46).
- Scored a career-best 16 points (6-of-6 FG & 3-of-3 3FG) vs. Georgetown in the semifinal of the Paycom Wooden Legacy (the first SDSU player in 26 seasons to post a perfect night shooting from the field with at least six field goal attempts and at least three 3-point field goal attempts).

As A Freshman (2020-21 Season)

- Is the only player, regardless of class, to compile at least 13 points & five steals off the bench (at Utah State on 1/16/21) for SDSU in the last 26 years.
- Combine his 13 pts & 5 steals at Utah State & he is just the third San Diego State true freshman
 to have at least that many points and steals in a game since the start of the 1996-97 season
 (Kyle Spain & Richie Williams in 2005-06).
- His 13 pts at Utah State (1/16) are the most by a San Diego State true freshman since Matt Mitchell scored 17 points at Air Force on Feb. 21, 2018.

	LVLL		UAIII	ועם	UAII	IL JINI	i Jili					
Opponent	GS	MP	FG	3FG	FT	O-D-R	PF	TP	Α	TO	S	В
CAL STATE FULLERTON	*	23	5-10	1-4	0-0	0-3-3	3	-11	6	1	4	0
BRIGHAM YOUNG	*	23	2-4	1-2	0-0	0-2-2	4	5	4	4	6	0
at Stanford	*	28	3-5	2-3	3-4	0-0-0	_1_	-11	6	0	1	_1
vs. Ohio State	*	31	6-12	1-3	2-2	0-2-2	2	15	3	0	1	0
vs. Arizona	*	25	2-8	0-2	0-0	0-0-0	4	4	1	5	1	0
vs. Arkansas	*	22	3-9	0-1	3-5	0-2-2	2	9	0	3	1	0
UC IRVINE	*	30	3-7	0-3	0-0	0-4-4	4	6	4	_1_	3	_1
OCCIDENTAL	*	17	3-5	2-3	1-2	1-3-4	0	9	3	_1_	0	0
TROY	*	22	0-6	1-4	0-0	0-2-2	3	5	3	2	2	0
vs. Saint Mary's	*	30	3-7	0-1	5-8	0-3-3	2	11	2	0	1	0
KENNESAW STATE	*	23	4-7	1-2	0-2	0-1-1	4	9	3	2	4	0
UC SAN DIEGO	*	24	2-8	1-3	0-0	0-3-3	3	5	3	2	1	0
AIR FORCE	*	21	3-6	0-2	0-0	0-2-2	2	6	2	4	2	0
at UNLV	*	15	4-5	1-1	0-0	0-0-0	4	9	0	2	0	0
at Wyoming	*	28	5-15	5-11	2-2	1-1-2	2	23	2	0	1	0
NEVADA	*	31	5-9	2-5	3-4	0-2-2	4	15	4	4	2	0
NEW MEXICO	*	26	3-9	1-5	2-2	0-1-1	3	9	4	3	2	0
at Colorado State	*	34	7-14	2-4	3-4	0-2-2	2	19	2	1	2	0
at Air Force	*	32	3-11	1-4	4-4	1-2-3	3	-11	0	2	0	0
UTAH STATE	*	24	2-5	2-2	2-2	0-2-2	3	8	4	3	2	0
SAN JOSE STATE	*	27	3-7	1-3	1-3	0-3-3	4	8	5	0	1	0
at Nevada	*	21	1-6	1-3	0-0	0-2-2	5	3	5	2	0	0
BOISE STATE	*	24	3-7	0-1	1-2	0-3-3	4	7	5	1	1	0
at Utah State	*	36	2-12	0-3	0-0	0-2-2	2	4	5	3	1	0
UNLV	*	26	3-8	1-5	0-0	3-4-7	4	7	7	5	1	0
at Fresno State	*	29	1-6	0-2	0-0	0-2-2	1	2	1	1	2	0
COLORADO STATE												_
at New Mexico												
at Boise State												_
WYOMING												
												_

MISCELLANEOUS STATS/SAN DIEGO STATE RECORD

2022-	23 Season		Career	
Category	Games	SDSU W/L	Games	SDSU W/L
Double-Figure Scoring	8	7-1	20	16-4
15-Point Games	4	4-0	6	<u>5-1</u>
Led SDSU in Scoring	2	2-0	4	3-1
Led SDSU in Rebounding	0	0-0	0	0-0
Led SDSU in Assists	8	7-1	16	14-2
Multiple Three-Pointers	6	6-0	13	10-3
Multiple Steals	10	9-1	30	26-4
One Turnover or Less	11	10-1	43	36-7

Consecutive Games	Current	Long
Consecutive Games Played	46	46*
Scoring A Point	31	32
One Turnover or Less	1	5

* - Denotes an active streak

Trending

- In the last 12 games averaging 9.7 pts., with 3.7 assists, and 2.6 rebounds.
- The team is 63-18 in games in which he has played, and is 41-12 in his starts.
- His 10 assists in the first two games of 2022-23 equal the best two game total in his collegiate career and he then equaled it in the second and third games of the campaign.
- In MW games this year, is averaging 9.4 pts. on 48-of-120 (40.0 percent) from the field, 17-of-51 (33.3 percent) from beyond the arc and 18-of-23 (78.3 percent) from the line.
- In games in which he has one or fewer turnovers San Diego State has a 36-7 record & in games in which he has started and recorded one or fewer turnovers, SDSU is 18-5.
- Has totaled 12 games of three or more steals and in those contests San Diego State has an 11-1 record.
- In his first two seasons, 55 games had 12 double figure scoring games, versus this season he has eight in 26 games.
- In MW road games in 2022-23, is averaging 10.1 points and is shooting 37.7 percent (26-of-69).
- In MW home games in 2022-23, is averaging 8.6 points and is shooting 43.1 percent (22-of-51), and 30.4 percent from long range (7-of-23).

BUTLER CAREER STATISTICS

POIL	FIV AV	KELK JIAI																	
Year	G-GS	MinAvg.	FG-FGA	Pct.	3P-3PA	Pct.	FT-FTA	Pct.	OR	DR	Reb	Avg.	PF-D	AT	TO	BS	ST	Pts	Avg.
20-21	28-2	349-12.4	40-101	.396	9-31	.290	32-48	.667	5	43	48	1.7	49-1	43	35	1	24	121	4.3
21-22	27-25	685-25.4	70-179	.391	23-70	.329	34-44	.773	11	46	57	2.1	67-1	57	53	4	46	197	7.3
22-23	26-26	670-25.8	86-208	.413	27-82	.329	32-46	.696	6	53	59	2.3	75-1	84	52	2	42	231	8.9
TOTAL	81-53	1.703-21.0	196-488	.402	59-183	.322	98-138	.710	22	142	164	2.0	191-3	184	140	7	112	549	6.8

SEASON HIGHS Season Rebounds Season **Assists** Season Field Goals **Field Goals Attempted Three-Point Field Goals** Season **Three-Point FG Attempted** Free Throws Free Throws Attempted Steals Season **Blocked Shots** Season **Minutes Played**



10 • CAM LAWIN (lah-WEEN)

GUARD ● 6-3 ● 175 ● FRESHMAN - HS CHICAGO, ILL. (ORR ACADEMY)

Quick Hits

• A non-scholarship player who is in his first seasons as an Aztec.

Hiah School

- A 2022 graduate of Orr High School in Chicago, Ill.
- As a senior was a fourth-team *Chicago Sun-Times* All-City Team performer.
- Chose to attend San Diego State after offers from De Paul and Detroit Mercy.

2022-23 GAME-BY-GAME STATISTICS													
Opponent	GS	MP	FG	3FG	FT	O-D-R	PF	TP	Α	TO	S	В	
CAL STATE FULLERTON		DNP											
BRIGHAM YOUNG		DNP											
at Stanford		DNT											
vs. Ohio State		DNT											
vs. Arizona		DNT											
vs. Arkansas		DNT											
UC IRVINE		DNP											
OCCIDENTAL		DNP											
TROY		DNP											
vs. Saint Mary's		DNT											
KENNESAW STATE		DNP											
UC SAN DIEGO		DNP											
AIR FORCE		DNP											
at UNLV		DNT											
at Wyoming		DNT											
NEVADA		DNP											
NEW MEXICO		DNP											
at Colorado State		DNT											
at Air Force		DNT											
UTAH STATE		DNP											
SAN JOSE STATE		DNP											
at Nevada		DNT											
BOISE STATE		DNP											
at Utah State		DNT											
UNLV		DNP											
at Fresno State		DNT											
COLORADO STATE													
at New Mexico													
at Boise State													
WYOMING													

2022 22 CAME DV CAME STATISTICS

MISCELLANEOUS S	TATS/SAN	DIEGO STATE R	ECORD	
2022-2	23 Season Games	SDSU W/L	Career Games	SDSU W/L
Double-Figure Scoring	0	0-0	0	0-0
15-Point Games	0	0-0	0	0-0
Led SDSU in Scoring	0	0-0	0	0-0
Led SDSU in Rebounding	0	0-0	0	0-0
Led SDSU in Assists	0	0-0	0	0-0
Multiple Three-Pointers	0	0-0	0	0-0
One Turnover or Less	0	0-0	9	9-0
Consecutive Games	Current	Long		
Consecutive Games Played				
Without Fouling Out				
Scoring A Point	-			
At Least One Three-Pointer				
One Turnover or Less	-			
* - Denotes an active streak				

8 vs. Occidental (12/2/22)

Rebounds

3 vs. Occidental (12/2/22) Season

Assists

1 vs. Occidental (12/2/22)

Field Goals

3 vs. Occidental (12/2/22)

Field Goals Attempted 5 vs. Occidental (12/2/22)

Three-Point Field Goals

Three-Point FG Attempted

Free Throws 2 vs. Occidental (12/2/22)

Free Throws Attempted 2 vs. Occidental (12/2/22)

Steals Season

Blocked Shots

Season 1 vs. Occidental (12/2/22)

Minutes Played

Season 13:54 vs. Occidental (12/2/22)



DEMARSHAY JOHNSON JR.

FORWARD ● 6-10 ● 235 ● REDSHIRT FRESHMAN - HS OAKLAND, CALIF. (SALESIAN COLLEGE PREP)

SDSU Record: 4-0 (1.000) MW Record: 1-0 (1.000)

Quick Hits

In four high school seasons, led his team to a 101-12 record, including a 37-0 mark in Tri-County Athletic League (TCAL) play.

As A Sophomore (2022-23 Season)

- Appeared in his first game as an Aztec playing 4 minutes vs. Cal State Fullerton (11/7).
- Scored a season-high eight points in the win over Occidental (12/2), also added 3 rebs, a block

As A Freshman (2021-22 Season)

Utilized his redshirt season.

High School

- A 2021 graduate of Salesian College Prep in Richmond, California.
- A three-star recruit according to Rivals and 247Sports, who also had him rated as the No. 27 center in the nation.
- The program won three TCAL championships and back-to-back (2017-18 & 2018-19) CIF North Coast Section Division III titles.
- As a sophomore earned honorable mention All-TCAL distinction as Salesian went 31-1, including 10-0 in league play.
- As a junior (2019-20) Salesian posted a 25-7 record, were TCAL champions with a 10-0 mark, and reached the semifinals of the CIF North Coast Section Open Division playoffs.
- In each of his first three years, Salesian finished the season nationally ranked No. 16 (2017-18), No. 14 (2018-19) and No. 31 (2019-20) according to maxpreps.com.
- Selected San Diego State among offers from UNLV, Pepperdine, and Cal Poly among others.

	2022	2-23	GAM	E-BY-	GAN	ie stat	ISTI	CS				
Opponent	GS	MP	FG	3FG	FT	O-D-R	PF	TP	Α	TO	S	В
CAL STATE FULLERTON		4	0-0	0-0	0-0	0-0-0	1	0	0	0	0	0
BRIGHAM YOUNG		DNP										
at Stanford		DNP										_
vs. Ohio State		DNP										_
vs. Arizona		DNP										_
vs. Arkansas		DNP										_
UC IRVINE		DNP										_
OCCIDENTAL		14	3-5	0-0	2-2	1-2-3	0	8	1	_1_	0	_1
TROY		DNP										_
vs. Saint Mary's		DNP										_
KENNESAW STATE		6	0-0	0-0	0-0	0-1-1	0	0	0	2	0	0
UC SAN DIEGO		DNP										_
AIR FORCE		DNP										_
at UNLV		DNP										_
at Wyoming		DND										_
NEVADA		DNP										_
NEW MEXICO		DNP										_
at Colorado State		DNP										_
at Air Force		DNP										_
UTAH STATE		DNP										
SAN JOSE STATE		DNP										_
at Nevada		DNP										_
BOISE STATE		1_	0-0	0-0	0-0	0-1-1	0	0	0	0	0	0
at Utah State		DNP										_
UNLV		DNP										_
at Fresno State		DNP										_
COLORADO STATE												_
at New Mexico												_
at Boise State												_
WYOMING												_

MISCELLANEOUS S	TATS/SAN	DIEGO STATE R	ECORD	
2022-2	23 Season Games	SDSU W/L	Career Games	SDSU W/L
Double-Figure Scoring	0	0-0	0	0-0
15-Point Games	0	0-0	0	0-0
Double Figure Rebounds	0	0-0	0	0-0
-				
Led SDSU in Scoring	0	0-0	0	0-0
Led SDSU in Rebounding	0	0-0	0	0-0
Led SDSU in Assists	0	0-0	0	0-0
Multiple Blocked Shots	0	0-0	0	0-0
One Turnover or Less	3	3-0	3	3-0
Consecutive Games	Current	Long		
Consecutive Games Played		<u>1</u>		
Without Fouling Out	4	4*		
Scoring A Point	-	1		
At Least One Three-Pointer				
One Turnover or Less	1	2		
* - Denotes an active streak				

JOHNSON JR. CAREER STATISTICS

		,,,,,,,,,,,,,,,,,,,,,,,,,,,,,,,,,,,,,,,																	
Year	G-GS	MinAvg.	FG-FGA	Pct.	3P-3PA	Pct.	FT-FTA	Pct.	OR	DR	Reb	Avg.	PF-D	AT	TO	BS	ST	Pts	Avg.
22-23	4-0	25-6.3	3-5	.600	0-0	.000	2-2	1.000	1	4	5	1.3	1-0	1	3	1	0	8	2.0

21 at UNLV (12/31/22) Season 21 vs. Arizona (11/22/22) 21 vs. Brigham Young (11/11/22) Career 39 vs. Abilene Christian (3/11/22)*

Rebounds

6 at UNLV (12/31/22) Season Career 8 vs. Utah Valley (1/12/22)*

Assists

7 vs. Boise State (2/3/23) Season 13 vs. Portland (12/30/20)* Career

Field Goals

6 vs. UC San Diego (12/20/22) 6 vs. Arizona (11/22/22) 6 vs. Brigham Young (11/11/22) 6 vs. Cal State Fullerton (11/7/22) Career 12 vs. UC San Diego (12/12/21)*

Field Goals Attempted

16 vs. Arizona (11/22/22) 24 at Long Beach State (12/6/20)*

Three-Point Field Goals

4 at UNLV (12/31/22) 4 vs. UC San Diego (12/20/22) 4 vs. Cal State Fullerton (11/7/22) Career 5 at California Baptist (3/5/21)* 5 at Dixie State (2/6/21)* 5 at Long Beach State (12/6/20)*

Three-Point FG Attempted

7 vs. Kennesaw State (12/12/22) 7 vs. Arizona (11/22/22) 12 at California Baptist (3/5/21) * Career

Free Throws

9 at UNLV (12/31/22) Career 17 vs. Abilene Christian (3/11/22)*

Free Throws Attempted

11 at UNLV (12/31/22) Season 20 vs. Abilene Christian (3/11/22)* Career

Steals

4 at Stanford (11/15/22) Season 6 vs. UC San Diego (12/12/21)* 6 vs. McNeese (12/1/21)*

Blocked Shots

2 vs. UNLV (2/11/23) Season 2 vs. UNLV (2/11/23) Career 2 vs. CSUN (11/30/20)*

Minutes Played

35:46 vs. Troy (12/5/22) Career 42 at California Baptist (1/17/22) *

* - at Seattle U



12 • DARRION TRAMMELL (DAIRY-on trah-MEL)

GUARD • 5-10 • 175 • SENIOR - TR

MARIN CITY, CALIF. (ST. IGNATIUS HIGH/CITY COLLEGE OF SAN FRANCISCO/SEATTLE U)

SDSU Record: 20-5 (.800) MW Record: 12-2 (.857)

2021-22 NABC First Team All-District 6, First Team All-WAC, All-Defensive Team & All-Tournament Team **2020-21**

2022-23 GAME-BY-GAME STATISTICS

NABC First Team All-District 6, First-Team All-WAC, All-Newcomer Team & All-Tournament Team

Quick Hits

- Can play both point and shooting guard & score from all three levels.
- One of four players in Division I who totaled at least 539 points, dished out at least 157 assists and had a 1.73:1 assist-to-turnover ratio and if you add his 5-10 height to the mix, he is the only player to accomplish those statistics in 2021-22.
- Left Seattle U ranked on its career lists, No. 2 in free throw percentage (.840), No. 2 in steals average (2.3/g), No. 3 in assists average (5.1), No. 9 in steals (123) and No. 10 in scoring average (18.7 ppg).
- Mountain West Player of the Week (Nov. 14)

As a Senior (2022-23 Season)

MW Rankings: No. 2 in assist-to-turnover ratio, No. 7 in steals, No. 8 in assists NCAA Rankings: No. 87 in assist-to-turnover ratio

- Made his Aztec debut vs. Cal State Fullerton (11/7) & totaled a team-high 18 pts on 6-of-7 shooting, incl. 4-of-5 from behind the arc.
- Is the first Aztec to shoot at least .857 (6-of-7 FG) with a minimum 6 made field goals in his SDSU debut since at least the start of the 1996-97 season.
- Led the team with six assists and four steals at Stanford (11/15).
- Matched a season-best w/ 21 pts. vs. Arizona (11/22).
- Tallied 44 points (14.7 ppg.) over three games at the Maui Jim Maui Invitational.
- Set a season-best w/ 5 rebs. & 4 3FGs vs. UC San Diego (12/20)

As a Junior at Seattle U (2021-22 Season)

WAC Rankings: No. 1 in assists, No. 1 in assists per game, No. 1 in steals, No. 1 in steals per game, No. 2 in free throws, No. 3 in free throw attempts, No. 5 in points, No. 5 in free-throw percentage, No. 5 in points per game, No. 6 in field goal attempts, No. 6 in minutes per game, No. 7 in field goals, No. 7 in field-goal percentage, No. 8 in assist-to-turnover ratio, No. 8 in minutes, No. 9 in 3-point field goal attempts

NCAA Rankings: No. 5 in steals, No. 5 in steals per game, No. 19 in free throws, No. 33 in free throw attempts, No. 39 in assists per game, No. 45 in assists, No. 96 in points per game, No. 110 in points, No. 116 in free-throw percentage, No. 143 in field goal attempts, No. 177 in assist-to-turnover ratio

- Ranked as the 5th most productive pick and roll scorer in the nation (6.9 ppg) according to Synergy Sports.
- In the 21 games in which he made a minimum of four field goals, the team was 15-6, and in the 16 games in which he shot at least 40.0 percent from the floor, the Redhawks were 11-5.
- Reached double figure scoring in 28-of-31 games averaging 17.3 ppg (No. 5 in the WAC).
- Led the WAC in steals (78), assists (155) and assists per game.

As a Sophomore at Seattle U (2020-21 Season)

WAC Rankings: No. 1 in points, No. 1 in points per game, No. 1 in field goal attempts, No. 1 in field goals, No. 1 in steals, No. 1 in steals per game, No. 1 in 3-point field goals, No. 1 in 3-point field goal attempts, No. 1 in free throw attempts, No. 1 in free throws, No. 1 in free-throw percentage, No. 1 in minutes, No. 2 in assists, No. 2 in assists per game, No. 2 in 3-point field goals per game, No. 2 in minutes per game, No. 3 in assist-to-turnover ratio, No. 6 in field goal percentage

NCAA Rankings: No. 17 in free throws, No. 19 in points per game, No. 33 in assists per game, No. 34 in free throw attempts, No. 36 in free-throw percentage, No. 38 in steals per game, No. 43 in points, No. 47 in assists, No. 47 in minutes per game, No. 51 in steals, No. 56 in field goal attempts, No. 115

Opponent	GS	MP	FG	3FG	FT	O-D-R	PF	TP	Α	то	s	В
CAL STATE FULLERTON	*	24	6-7	4-5	2-2	0-2-2	1	18	1	2	3	0
BRIGHAM YOUNG	*	35	6-13	3-5	6-8	1-2-3	1	21	4	1	1	0
at Stanford	*	29	0-5	0-2	6-7	0-3-3	3	6	6	1	4	0
vs. Ohio State	*	23	1-8	0-3	4-6	0-2-2	-1	6	4	-1	1	0
vs. Arizona	*	30	6-16	1-7	8-9	0-2-2	4	21	2	1	3	0
vs. Arkansas	*	34	5-13	1-4	2-2	0-2-2	0	13	2	2	2	0
UC IRVINE	*	31	3-8	1-3	0-0	0-1-1	3	7_	5	3	1	0
OCCIDENTAL		INJ										_
TROY	*	36	4-13	1-6	5-5	0-4-4	4	14	4	2	2	0
vs. Saint Mary's	*	27	3-11	1-4	0-1	0-2-2	3	7	4	2	0	0
KENNESAW STATE	*	24	5-13	2-7	2-2	2-2-4	2	14	4	0	2	0
UC SAN DIEGO	*	28	6-11	4-6	2-2	0-5-5	0	18	4	1	3	0
AIR FORCE	*	31	2-8	1-5	1-2	0-0-0	_1_	6	5	2	1	_1
at UNLV	*	34	4-8	4-5	9-11	2-4-6	0	21	5	3	1	0
at Wyoming	*	26	1-5	1-2	1-2	0-0-0	2	4	3	2	2	0
NEVADA	*	28	2-3	2-3	0-0	0-1-1	3	6	4	2	0	0
NEW MEXICO	*	26	1-8	0-5	2-6	0-1-1	_1_	4	0	0	0	0
at Colorado State	*	32	4-11	0-5	3-4	0-3-3	0	-11	6	5	3	0
at Air Force	*	30	5-11	1-4	1-1	0-2-2	1	12	2	2	1	0
UTAH STATE	*	29	2-7	1-3	2-2	0-3-3	0	7	4	1	1	0
SAN JOSE STATE	*	23	2-7	2-5	1-1	1-2-3	3	7	2	0	1	0
at Nevada	*	22	4-10	0-5	2-2	0-1-1	2	10	4	2	2	0
BOISE STATE	*	26	2-7	0-2	0-0	0-2-2	2	4	7	3	1	0
at Utah State	*	10	2-5	1-2	0-1	0-1-1	2	5	1	0	0	0
UNLV	*	23	0-4	0-2	0-0	1-0-1	1	0	6	6	0	2
at Fresno State	*	26	2-6	0-1	0-0	0-1-1	0	4	2	0	3	0
COLORADO STATE												
at New Mexico												_
at Boise State												
WYOMING												_

MISCELLANEOUS STATS/SAN DIEGO STATE & SEATTLE U RECORD

8-3

4-1

0-0

0-0

2-1

14-3

77

Caree

42

65

SDSU/SU W/L

40-20

27-15

1-0

17-12

44-21

27-17

One Turnover or Less Consecutive Games Current Consecutive Games Played

17

2022-23 Season

One Turnover or Less

Double-Figure Scoring

Double-Figure Assists

Led TEAM in Scoring

Led TFAM in Assists

Multiple Steals

Scoring A Point

Led TEAM in Rebounding

15-Point Games

Double Doubles

- Led the WAC (No. 19 nationally) in scoring at 20.5 ppg, reaching double figure scoring 21 times, including 11 games of 20 or more and three games of 30 or more points.
- Made at least three buckets in every contest, led by a single-game best 11 field goals at Dixie State (2/6) and also knocked down 10 baskets at Long Beach State (12/6) and at Dixie State (2/5). The two Dixie State games marked the sixth time since the start of the 2008-09 season that a Redhawk made 10 or more buckets in back-to-back games
- Ranked No. 33 nationally and No. 3 in the WAC in assists (5.3/g).
- Led the conference and was No. 36 nationally with a 86.6 percent shooting mark from the line.

- In 79 career games, has 60 in which he has scored at least 10 points and his team is 40-20 in those contests.
- Is the fourth active player in the nation to score at least 1,100 points, while shooting at least 40.0 percent from the floor, and dish out 330 assists since the start of the 2020-21 season.
- One of three active players in Division I, since the start of the 2020-21 campaign, who has shot at least 82.9 percent from the line with a minimum of 420 attempts. (also: Kendric Davis of Memphis & Souley Boum of Xavier).
- The only player in the MW with at least 91 assists, no more than 44 turnovers and at least 38 steals this year.
- For his career, he has a 1.73:1 assist-to-turnover ratio on 371 dimes in 79 career games (4.7 per game).
- Only active player under 5' 11" in the nation, who since the start of the 2020-21 season has at least 370 assists, 160 steals and 13 blocked shots.

TRAMMELL CAREER STATISTICS *- at Seattle															- at Seattle L	U			
Year	G-GS	MinAvg.	FG-FGA	Pct.	3P-3PA	Pct.	FT-FTA	Pct.	OR	DR	Reb	Avg.	PF-D	AT	TO	BS	ST	Pts	Avg.
20-21*	23-18	820-35.7	148-359	.412	46-132	.348	129-149	.866	14	73	87	3.8	57-2	123	79	6	45	471	20.5
21-22*	31-31	1036-33.5	162-403	.402	54-158	.342	161-196	.821	15	102	117	3.8	70-1	157	91	4	80	539	17.4
22-23	25-25	684-27.4	78-218	.358	31-101	.307	59-76	.776	7	48	55	2.2	40-0	91	44	3	38	246	9.8
TOTAL	79-74	2,542-32.2	388-980	.396	131-391	.335	349-421	.829	36	223	259	3.3	167-3	371	214	13	163	1,256	15.9

Points

23 vs. Brigham Young (11/11/22) Season 23 vs. Brigham Young (11/11/22)

Rebounds

12 vs. UC San Diego (12/20/22) Season 12 vs. UC San Diego (12/20/22) Career

Assists

3 vs. UC San Diego (12/20/22)

3 vs. UC Irvine (11/29/22) 3 vs. Cal State Fullerton (11/7/22)

Career 3 vs. UC San Diego (12/20/22) 3 vs. UC Irvine (11/29/22)

3 vs. Cal State Fullerton (11/7/22)

Field Goals

8 vs. Brigham Young (11/11/22) nozna? 8 vs. Brigham Young (11/11/22) Career

Field Goals Attempted

16 vs. Brigham Young (11/11/22) 16 vs. Brigham Young (11/11/22) Career

Three-Point Field Goals

Career

Three-Point FG Attempted

2 vs. Brigham Young (11/11/22) Career 2 vs. Brigham Young (11/11/22) 2 vs. Northwestern State (12/2/20)*

Free Throws

10 vs. Kennesaw State (12/12/22) 12 vs. Purdue Ft. Wayne (11/11/18)+ Career

Free Throws Attempted

11 vs. Kennesaw State (12/12/22) Season 11 vs. Brigham Young (11/11/22) Career 14 vs. Purdue Ft. Wayne (11/11/18)+

Steals

3 vs. Arizona (11/22/22) Season 3 vs. Arizong (11/22/22) Career 3 vs. UC Irvine (11/21/19)*

Blocked Shots

1 vs. UNLV (2/11/23) 1 vs. New Mexico (1/14/23) 1 vs Air Force (12/28/22) 1 vs. Ohio State (11/21/22) 1 vs. Brigham Young (11/11/22)

Career 4 vs. Purdue Ft. Wayne (11/11/18)+

Minutes Played

28:35 vs. Brigham Young (11/11/22) 28:35 vs. Brigham Young (11/11/22) Career

* - at TCU

+ - at Ohio State

13 • JAEDON LEDEE (JAY-den)

FORWARD • 6-9 • 240 • SENIOR - TR HOUSTON, TEXAS (THE KINKAID SCHOOL/OHIO STATE/TCU)

SDSU Record: 21-5 (.808) MW Record: 12-2 (.857)

Quick Hits

- First name is pronounced JAY-den.
- Sat out the 2021-22 season due to NCAA transfer rules.

As a Senior (2022-23 Season)

MW Rankings: No. 8 in offensive rebounds, No. 18 in rebounding

- Scored 11 points and dished out a career-best 3 assists vs. Cal State Fullerton (11/7), in his first career game as an Aztec.
- Totaled 23 points vs. Brigham Young, a career-high, on 8-of-16 FGs, both also career-bests.
- Was an efficient 6-of-8 (.750) from the floor in a 14-point effort at Stanford (11/15), his third straight double digit scoring effort to start his Aztec career.
- Grabbed a then career-high matching and season-best 8 rebounds vs. Saint Mary's (12/10).
- In his first start as an Aztec, pulled down a career-high 12 rebounds, equaling a career-best w/ 5 offensive boards and three assists.
- Led the team in rebounds with 5 at Nevada (1/31).
- Recorded his first double double as an Aztec (14 pts, 10 rebs) at Utah State (2/8) and the second of his college career.

As a Senior (2021-22 Season)

Utilized his redshirt season

As a Junior at TCU (2020-21 Season)

- Played in 23 of the team's 26 games, including his first start for the Horned Frogs vs. Providence (12/9).
- Set career-highs in points, points per game, assists, rebounds, minutes, field goals, field goal attempts and field goal percentage.
- Totaled three double figure scoring games including a career-high 20 points at West Virginia (3/4). MISCELLANEOUS STATS/OHIO STATE-TCU RECORD
- Ranked No. 5 on the team in points per game (5.8) despite playing fewer minutes than any of the top-9 regular players.
- Twice, at Iowa (2/9) & at Vest Virginia (3/4) equaled a career-best with 8 rebounds, among nine games of 5+ rebounds.
- 3.9 rebounds per game ranked No. 3 on the team & his 40 offensive boards were the second most among the Horned Frogs.

As a Sophomore at TCU (2019-20 Season)

- Played in all 30 games for the Horned Frogs.
- Made his TCU debut vs. Air Force (11/18) after transferring from Ohio State.
- His .523 field goal percentage (23-of-44) ranked No. 2 on the squad.
- Twice scored a season-high 11 points vs. Winthrop (12/11) & at Oklahoma (1/18).

As a Freshman at Ohio State (2018-19 Season)

- Made his collegiate debut vs. Purdue Fort Wayne (11/11) and played in 26 games.
- Reached double-figure scoring three times, including season-highs of 16 points vs. Purdue Fort Wayne (11/11) and at Purdue (3/2).

	2022	2-23	GAM	F-RJ	-GAN	IF 2191	1211	r?				
Opponent	GS	MP	FG	3FG	FT	O-D-R	PF	TP	Α	TO	S	В
CAL STATE FULLERTON		18	4-9	0-1	3-6	1-3-4	-1	11	3	-1	1	0
BRIGHAM YOUNG		29	8-16	0-2	7-11	3-3-6	3	23	0	3	1	1
at Stanford		22	6-8	0-0	2-2	0-4-4	2	14	0	1	0	0
vs. Ohio State		21	2-6	0-0	2-2	1-4-5	2	6	1	_1_	0	_1
vs. Arizona		15	1-7	0-0	3-4	1-2-3	2	5	1	1	3	0
vs. Arkansas		15	2-4	0-0	2-2	0-1-1	3	6	0	0	0	0
UC IRVINE		13	0-2	0-1	0-0	1-2-3	0	0	3	0	0	0
OCCIDENTAL		17	2-4	0-0	3-4	3-2-5	1	7	2	0	0	0
TROY		- 11	1-1	0-0	2-2	1-1-2	2	4	0	2	0	0
vs. Saint Mary's		18	2-4	0-0	0-0	3-5-8	2	4	1	2	0	0
KENNESAW STATE		17	2-3	0-0	10-11	2-5-7	3	14	2	_1_	2	0
UC SAN DIEGO	*	23	1-7	0-0	0-0	5-7-12	3	2	3	2	1	0
AIR FORCE		22	2-3	0-0	2-3	3-3-6	2	6	0	2	1	_1
at UNLV		13	0-3	0-0	0-0	2-2-4	2	0	0	0	1	0
at Wyoming		18	2-2	0-0	4-4	4-5-9	2	8	0	1	1	0
NEVADA		16	4-5	0-1	1-1	1-5-6	1	9	1	0	0	0
NEW MEXICO		23	0-2	0-0	0-0	1-2-3	3	0	2	2	0	1
at Colorado State		13	2-3	0-0	0-3	2-4-6	3	4	2	0	1	0
at Air Force		19	2-5	0-0	2-2	3-4-7	2	6	1	1	0	0
UTAH STATE		17	4-4	0-0	1-1	1-2-3	2	9	2	0	0	0
SAN JOSE STATE		17	4-7	0-0	1-3	4-0-4	2	9	0	0	0	0
at Nevada		20	3-4	0-0	2-2	0-5-5	3	8	1	1	0	0
BOISE STATE		16	2-5	0-1	5-6	0-4-4	2	9	0	0	0	0
at Utah State		21	5-9	0-1	4-4	4-6-10	1	14	1	0	0	0
UNLV		20	2-5	0-0	2-3	1-2-3	3	6	1	2	1	_1
at Fresno State		12	1-6	0-0	4-6	3-2-5	2	6	0	1	0	0
COLORADO STATE												
at New Mexico												
at Boise State												_
WYOMING												

2022-	23 Season		Career	SDSU/TCU/OSU
Category	Games	SDSU W/L	Games	W/L
Double-Figure Scoring	5	5-0	13	9-4
15-Point Games	1	1-0	4	2-2
Led TEAM in Scoring	2	2-0	4	2-2
Led TEAM in Rebounding	6	4-2	12	6-6
Led TEAM in Assists	0	0-0	0	0-0
Multiple Blocked Shots	0	0-0	4	4-0
Multiple Steals	2	1-1	6	5-1
One Turnover or Less	19	16-3	88	50-38

Current	Long
49	49*
57	57*
9	22
1	23
	49

^{* -} Denotes an active streat

- Reached double figure scoring in three consecutive games (Cal State Fullerton to Stanford) for the first time in his career.
- In 31 career games in which he grabs at least 5 rebounds, his team has a 23-9 record and he is 12-2 as an Aztec when he does it.
- In the last seven games is averaging 8.7 points on 21-of-40 FG (52.5 percent) with 4.9 rebounds.
- For the season, averages 16.4 points (47.8 FG percentage), 11.7 rebounds, 1.1 steals, 2.3 assists and 0.4 blocks per 40 minutes played.
- A career 3.2 rebound per game player, in his last 14 contests is averaging 5.4 boards and set a career-high with 12 vs. UC San Diego (12/20).
- One of 11 Aztecs, since the start of the Dutcher/Fisher era (1999-00), to have a game with at least 11 free throw attempts in which he shot at least .900 from the line (vs. Kennesaw State - 12/12).
- In the last 11 games is shooting 52.7 percent from the floor (29-of-55) and is grabbing 5.1 rebounds and dishing out 1.0 assists.
- In 14 home games this year is averaging 7.8 points (49.3 FG%), 4.9 rebs, 1.4 assists and SDSU is 13-1, compared to 3.0 points (45.5 FG%), 2.5 rebs & 0.3 assists & his team was 28-17 in home games at both Ohio State and TCU.
- In eight road games this year is averaging 7.5 points on 21-of-40 field goals (52.5 percent) and 18-of-13 from the line (78.3 percent) with 6.3 rebounds and SDSU is 7-1.

LEDEE CAREER STATISTICS +-0															+ - at 0	hio State	*- at TCU		
Year	G-GS	MinAvg.	FG-FGA	Pct.	3P-3PA	Pct.	FT-FTA	Pct.	OR	DR	Reb	Avg.	PF-D	ΑT	TO	BS	ST	Pts	Avg.
18-19+	26-2	171-6.6	18-47	.383	0-3	.000	41-55	.745	18	27	45	1.7	27-0	6	12	6	3	77	3.0
19-20*	30-0	348-11.6	23-44	.523	0-0	.000	36-51	.706	45	41	86	2.9	75-2	3	14	12	13	82	2.7
20-21*	23-1	350-15.2	49-91	.538	0-4	.000	35-50	.700	40	50	90	3.9	48-0	6	12	3	7	133	5.8
22-23	26-1	466-17.9	64-134	.478	0-7	.000	62-82	.756	50	85	135	5.2	54-0	27	24	5	13	190	7.3
TOTAL	105-4	1,333-12.7	154-316	.487	0-14	.000	174-238	.731	153	203	356	3.4	204-2	42	62	26	36	482	4.6

Points

3 vs. Occidental (12/2/22) 3 vs. Cal State Fullerton (11/7/22) Career 6 vs. Wyoming (1/30/21)

Rebounds

2 vs. Occidental (12/2/22) Season 2 vs. Occidental (12/2/22) Career 2 at Air Force (1/24/21)

Assists

Season Career

Field Goals

1 vs. Occidental (12/2/22) 1 vs. Cal State Fullerton (11/7/22) Career 2 vs. Wyoming (1/30/21) 2 at Air Force (1/24/21)

Field Goals Attempted

2 vs. Occidental (12/2/22) Career 3 vs. Long Beach State (11/30/21) 3 at Air Force (1/24/21)

Three-Point Field Goals

1 vs. Occidental (12/2/22) 1 vs. Cal State Fullerton (11/7/22)

Career 1 vs. Occidental (12/2/22) 1 vs. Cal State Fullerton (11/7/22)

Three-Point FG Attempted

2 vs. Occidental (12/2/22) Career 2 vs. Occidental (12/2/22) 2 vs. Long Beach State (11/30/21)

Free Throws Season

Career 2 vs. Wyoming (1/30/21)

Free Throws Attempted

Career 2 vs. Wvoming (1/30/21) 2 at Air Force (1/24/21)

Steals

Career 1 vs. Long Beach State (11/30/21) 1 vs. Georgetown (11/25/21)

Blocked Shots

1 vs. UNLV (1/24/22) Career

Minutes Played

5:08 vs. Occidental (12/2/22) Season 5:08 vs. Occidental (12/2/22) Career



14 • CADE ALGER (Al-jer)

FORWARD • 6-9 • 195 • JUNIOR - SQ OAKDALE, CALIF. (RIPON CHRISTIAN HIGH/SEATTLE U)

SDSU Record: 19-1 (.950) MW Record: 11-0 (1.000)

2020-21

Academic All-Mountain West

Quick Hits

- A non-scholarship player who has appeared in 20 games in his three seasons as an Aztec.
- His .833 field goal percentage (5-of-6), without minimums applied, was the highest on the squad in 2020-21.

As a Junior (2022-23 Season)

- Knocked down his first career 3-pointer vs. Cal State Fullerton (11/7).
- Scored his second career 3-pointer vs. Occidental, and hauled in 2 rebounds vs. Occidental (12/2).

As a Sophomore (2021-22 Season)

- Appeared in seven games and played a total of 15 minutes, all of the bench.
- Sank 2-of-8 field goal attempts.
- Set single-season bests with a block vs. UNLV (1/24) and two steals, one each vs. Georgetown (11/25) and Long Beach State (11/30).
- Attempted the first three 3-pointers of his career, including a single-game high two vs. Long Beach

As a Redshirt Freshman (2020-21 Season)

- Made his collegiate debut vs. UC Irvine (11/27).
- Saw a season-high 3:44 of action vs. St. Katherine (12/2).
- Recorded his first collegiate points at Air Force (1/22).
- Scored four points and grabbed the first two rebounds of his career at Air Force (1/24).
- Went 2-of-2 from the floor & the line against Wyoming (1/30) to set a career-high w/ 6 pts.
- Scored in back-to-back games (at Air Force 1/22 & 1/24) for the first time in his college career.
- Five consecutive appearances (Jan. 22 at Air Force-to-Feb. 8 vs. San Jose State) are a career-high.

2022-23 GAME-BY-GAME STATISTICS FG 3FG FT O-D-R PF TP A TO S Opponent CAL STATE FULLERTON 1-1 1-1 0-0 0-0-0 0 3 0 0 0 BRIGHAM YOUNG DNP at Stanford vs. Ohio State INI vs. Arizona INJ vs. Arkansas INJ **UC IRVINE** OCCIDENTAL 1-2 1-2 0-0 0-2-2 1 TROY vs. Saint Mary's KENNESAW STATE 4 0-1 0-1 0-0 0-0-0 0 0 0 0 0 UC SAN DIEGO AIR FORCE DNT at Wyoming NEVADA DNP NEW MEXICO at Colorado State DNP at Air Force UTAH STATE DNP DNF SAN JOSE STATE 0-0 0-0 0-0 0-0-0 0 0 0 at Nevada BOISE STATE DNP 1 0-0 0-0 0-0 0-0-0 0 0 0 0 0 at Utah State DNP at Fresno State DNP COLORADO STATE at New Mexico at Boise State

As a Freshman at Seattle U (2019-20 Season)

Utilized his redshirt season.

High School

- A graduate of Ripon (Calif.) Christian High School.
- As a senior averaged 18.0 points, 13.2 rebounds and 3.0 assists (according to MaxPreps.com) and finished his career with more than 1,000 points.
- Led his team to a 20-11 record, 10-2 in Trans Valley League (TVL) play, and a berth in the CIF state tournament in 2018-19 and a two-time first-team All-TVL selection.
- In his senior year (2018-19) was named a first-team Front Row Preps All-Region and CalHiSports. com All-State performer as well as D5 Scholar Athlete of the Year.
- As a junior, led team to the CIF Sac-Joaquin Division 6 Section championship, was named Modesto Bee All-District Team and earned the CIF Sac-Joaquin Sportsmanship Award.
- Named team MVP as a sophomore and senior.

MISCELLANEOUS STATS/SAN DIEGO STATE RECORD										
	23 Season		Career							
Category	Games	SDSU W/L	Games	SDSU W/L						
Double-Figure Scoring	0	0-0	0	0-0						
15-Point Games	0	0-0	0	0-0						
Led SDSU in Scoring Led SDSU in Rebounding Led SDSU in Assists	0 0 0	0-0 0-0 0-0	0 0 0	0-0 0-0 0-0						
Multiple Three-Pointers One Turnover or Less	<u>0</u> 5	0-0 5-0	0 20	0-0 19-1						
Consecutive Games	Current	Long								
Consecutive Games Played	-	5								

Consecutive Games	Current	Long
Consecutive Games Played	-	5
Without Fouling Out	20	20*
Scoring A Point	-	3
At Least One Three-Pointer	-	7
One Turnover or Less	20	20°

* - Denotes an active streak

ΛI	CED	CAL	DEED	CTAT	ISTICS
AL	.UER	VAI	\CEK	JIAI	131173

ALVL	<u>n van</u>	LLIN JIAII	<u> </u>																
Year	G-GS	MinAvg.	FG-FGA	Pct.	3P-3PA	Pct.	FT-FTA	Pct.	OR	DR	Reb	Avg.	PF-D	ΑT	TO	BS	ST	Pts	Avg.
20-21	8-0	17-2.1	5-6	.833	0-0	.000	3-5	.600	2	0	2	0.3	1-0	0	1	0	0	13	1.6
21-22	7-0	15-2.1	2-8	.250	0-3	.000	0-0	.000	0	2	2	0.3	1-0	0	1	1	2	4	0.6
22-23	5-0	13-2.6	2-4	.500	2-4	.500	0-0	.000	0	2	2	0.4	1-0	0	0	0	0	6	1.2
TOTAL	20-0	45-2.3	9-18	.500	2-7	.286	3-5	.600	2	4	6	0.3	3-0	0	2	1	2	23	1.2

27 vs. Air Force (12/28/22) Season Career 30 at Wyoming (2/28/22)

Rebounds

10 vs. Nevada (1/10/23) Season 10 - 5x; last: vs. Nevada (1/10/23) Career

Assists

8 vs. Occidental (12/2/22) Season 8 vs. Occidental (12/2/22) Career

Field Goals

9 vs. Air Force (12/28/22) 9 vs. Arkansas (11/23/22)

Caree 10 - 4x; last: at Wyoming (2/28/22)

Field Goals Attempted

20 vs. Arkansas (11/23/22) Season 21 vs. Arizona State (12/3/20)*

Three-Point Field Goals

6 vs. Air Force (12/28/22) Career 6 vs. Air Force (12/28/22)

Three-Point FG Attempted

10 at UNIV (12/31/22) Season Career 10 at UNLV (12/31/22)

Free Throws

6 at UNLV (12/31/22 2) Season Career 11 - 2x; last: at Nevada (3/5/22)

Free Throws Attempted

8 at UNLV (12/31/22 Season Career 12 at Nevada (3/5/22)

Steals

3 - 4x: last at Fresno State Career 4 vs. Colorado (3/13/19)*

Blocked Shots

2 vs. UC San Diego (12/20/22) Season Career 2 - 3x; last: vs. UC San Diego (12/20/22)

Minutes Played

35:29 - 2x; last: at UNLV (12/31/22) 42 vs. Washington (2/27/20)*

*-at California

IN THE SDSU RECORD BOOK

CAREER

Points

Free Throw Percentage

No. 14 - .7818

SINGLE SEASON

Field Goal Attempts

No. 14 - 425 (2021-22)

No. 15 - 542 (2021-22)

Points, Rebounds & Assists

No. 18 - 801 (2021-22) Field Goals

No. 21 - 186 (2021-22)

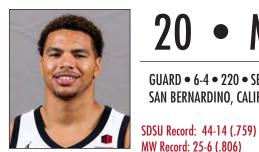
3-Point Field Goals

No. 21 - 57 (2021-22)

3-Point Field Goal Percentage

DDADLEV CADEED CTATICTICS

No. 21 - .401 (2021-22)



MATT BRADLEY

GUARD • 6-4 • 220 • SENIOR - 1L SAN BERNARDINO, CALIF. (WASATCH ACADEMY (UTAH)/CALIFORNIA)

Second-Team NABC All-District 17

2021-22

Mountain West Newcomer of the Year (coaches & media), First-Team All-MW (coaches) Second-Team All-MW (media), MW All-Tournament Team, Two-Time MW Player of the Week ESPN National Player of the Week (March 7), NCAA March Madness Player of the Week (Match 7)

Quick Hits

- Is utilizing the extra year of eligibility offered by the NCAA due to the COVID-19 pandemic.
- No. 11 active scorer in nation (2,170 career points).
- In 2021-22, was one of nine in the nation and the second Aztec, since the start of the 1996-97 season, to shoot at least 43.8 percent from the field (minimum 425 shots attempts), 40.1 percent from the bonus distance (minimum 142 shot attempts).
- In 2020-21, was one of just five players in Division I to average 18.0 points per game, while shooting at least .455 from the field, .364 from the bonus distance, a minimum of .821 from the line, and grab 4.6 rebounds per game.
- Two-time Mountain West Player of the Week (Jan. 2 & Feb. 13) this season.

As a Senior (2022-23 Season)

MW Rankings: No. 15 in 3-point field goals, No. 17 in scoring

- Was 4-of-4 FTs vs. Cal State Fullerton (11/7), the 23rd time in his career he was perfect from the line with a minimum of four attempts.
- Totaled a season-beset 27 points vs. Air Force (12/28) & became 1-of-8 Aztecs to have a game w/ at least 25 points without a turnover since at least 1996-97.
- Has reached double digit points in 11 of the last 13 games.

As a Senior (2021-22 Season)

MW Rankings: No. 6 in free throw percentage, No. 8 in 3-point field goals, No. 9 in scoring, No. 11 in field goal percentage, No. 12 in defensive rebounding, No. 14 in rebounding

NCAA Rankings (top-150): No. 104 in points per game, No. 105 in field goal attempts, No. 107 in points, No. 124 in free throws, No. 129 in field goals, No. 132 in free throw attempts

- One of three Aztecs to start all 32 games and played at least 30 minutes in 23 contests.
- Became the 37th Aztec to score at least 30 points in a game when he totaled 30 at Wyoming (2/28).
- Led the team in scoring 18 times (14-4), in assists 13 times (8-5) & rebounds nine times (7-2).
- One of six players in the nation to average 16.9 points and 5.4 rebounds, while shooting 43.8 percent from the floor, 40.1 percent from the bonus distance, 77.9 percent from the line.
- One of two players in the nation, who in a minimum of 15 home games, averaged 18.2 points while shooting at least 48.2 percent from the floor (with a minimum of 195 shot attempts) and 46.4 percent (on a minimum of 69 3-point attempts)... and is the only Division I player returning in 2022-23 with those stats.

As a Junior at California (2020-21 Season)

Pac-12 Rankings: No. 3 in scoring, No. 8 in free throw percentage, No. 9 in 3-point field goals, No. 24 in 3-point field goal percentage

NCAA Rankings (top-100): No. 66 in points per game, No. 78 in free throws

As a Sophomore at California (2019-20 Season)

Pac-12 Rankings: No. 2 in free throw percentage, No. 5 in scoring, No. 7 in 3-point field goals, No. 8 in minutes, No. 10 in 3-point field goal percentage

NCAA Rankings (top-100): No. 81 in points, No. 84 in free throws, No. 98 in points per game

As a Freshman at California (2018-19 Season)

Pac-12 Rankings: No. 1 in 3-point field goal percentage, No. 10 in free throw percentage

Trending

- The only active player in Division I, whose first collegiate season was in 2018-19, who has at least 2,170 points, 645 rebounds and has shot at least .430 from both the field and at least .395 from 3-point range.
 - As an Aztec, when he shoots at least .400 from the floor, overall SDSU is 27-4 and when he does it at home. SDSU is 18-0.
- His 81 points in three games from Feb. 4-9, 2022 are the most in a three-game stretch for an Aztec since Jamaal Franklin scored 84 from Feb. 25-to-March 3, 2012.
- Is one of two active players, who began their career in 2018-19, with 2,170 career points, 645 rebounds and 290 assists (also: Taevion Kinsey of Marshall).
- In 31 career MW games averages 17.5 points on 45.5 percent shooting (185-of-407), including 46.8 percent from distance (72-of-154), w/ 4.8 rebs, & 2.6 assists.
- In MW road games this season is averaging 16.0 points on 44.3 percent shooting, incl. 45.7 from distance and 72.0 percent from the charity stripe.
- In 38 games as an Aztec in which he has dished out multiple assists, SDSU is 30-10.

		2022	2-23	GAM	E-BY-	GAN	ie stat	ISTI	CS				
	Opponent	GS	MP	FG	3FG	FT	O-D-R	PF	TP	Α	то	s	В
	CAL STATE FULLERTON	*	23	2-7	0-2	4-4	2-2-4	2	8	2	1	1	0
	BRIGHAM YOUNG	*	29	3-16	0-1	0-0	1-3-4	2	6	2	0	0	0
t	at Stanford	*	22	3-10	1-5	0-0	0-5-5	4	7	0	2	0	_1
	vs. Ohio State	*	18	6-11	4-6	2-2	1-0-1	5	18	1	2	0	0
	vs. Arizona	*	22	1-8	0-2	3-4	0-3-3	2	5	0	2	0	0
)	vs. Arkansas	*	35	9-20	1-7	4-5	0-7-7	1	23	1	1	3	0
,	UC IRVINE	*	24	5-12	1-3	3-4	2-4-6	_1_	14	2	4	1	0
	OCCIDENTAL	*	24	3-4	3-4	0-0	0-4-4	0	9	8	_1_	1	0
	TROY	*	30	7-10	1-3	4-4	1-3-4	1	19	2	2	0	0
	vs. Saint Mary's	*	30	4-13	0-4	5-5	1-4-5	2	13	0	3	0	0
	KENNESAW STATE	*	22	2-7	0-3	0-0	0-2-2	1	4	4	3	1	0
	UC SAN DIEGO	*	23	2-4	1-3	0-0	0-6-6	0	5	1	2	1	2
	AIR FORCE	*	31	9-12	6-7	3-5	1-2-3	-1	27	1	0	1	0
	at UNLV	*	35	6-14	5-10	6-8	0-4-4	2	23	1	4	3	0
,	at Wyoming	*	31	7-13	2-4	2-3	1-1-2	0	18	3	1	0	0
	NEVADA	*	27	5-14	2-6	5-7	2-8-10	2	17	2	1	0	_1
/	NEW MEXICO	*	31	5-16	2-5	2-3	1-3-4	4	14	5	3	0	0
′	at Colorado State	*	30	4-14	1-4	5-6	2-2-4	2	14	7	1	0	0
	at Air Force	*	30	5-11	1-4	2-2	1-6-7	0	13	1	1	0	0
	UTAH STATE	*	21	2-10	0-3	0-0	0-1-1	2	4	3	0	1	0
	SAN JOSE STATE	*	22	5-13	1-2	3-3	0-0-0	1	14	2	0	0	0
	at Nevada	*	27	6-14	3-8	1-1	1-2-3	1	16	2	0	0	0
	BOISE STATE	*	25	1-6	0-4	1-2	0-0-0	2	3	0	1	0	0
1	at Utah State	*	26	7-10	2-2	2-4	1-5-6	2	18	1	2	3	0
•	UNLV	*	25	6-8	3-5	2-2	0-4-4	3	17	2	1	1	_1
	at Fresno State	*	29	4-12	2-3	0-1	1-2-3	1	10	3	2	3	_1
1	COLORADO STATE												_
	at New Mexico												_
	at Boise State												_
	WYOMING												_

MISCELLANEOUS STATS/CAL & SAN DIEGO STATE RECORD

2022-	23 Season		Career	
Category	Games	SDSU W/L	Games	SDSU/Cal W/L
Double-Figure Scoring	17	13-4	114	58-56
15-Point Games	10	8-2	72	40-32
Double-Figure Rebounds	1	1-0	5	3-2
Double Doubles	1	1-0	5	3-2
				-
Led TEAM in Scoring	12	8-4	74	37-37
Led TEAM in Rebounding	3	2-1	23	13-10
Led TEAM in Assists	6	5-1	36	22-14
Multiple Three-Pointers	- 11	9-2	76	40-36
Multiple Assists	14	12-2	80	46-34
Multiple Steals	4	3-1	21	12-9
One Turnover or Less	14	12-2	52	27-25

Consecutive Games	Current	Long
Consecutive Games Played	70	70*
Without Fouling Out	22	35
Scoring A Point	124	124*
At Least One Three-Pointer	3	20

* - Denotes an active streak

<u>LEY (/</u>	<u>akeek sia</u>	AII2IIC2													*-	at Califor	nia	
G-GS	MinAvg.	FG-FGA	Pct.	3P-3PA	Pct.	FT-FTA	Pct.	OR	DR	Reb	Avg.	PF-D	ΑT	TO	BS	ST	Pts	Avg.
31-19	879-28.0	109-264	.412	50-106	.472	69-87	.763	28	84	112	3.4	84-3	63	58	11	27	337	10.4
32-30	1062-33.2	181-414	.437	66-172	.384	131-151	.868	22	136	158	4.9	89-3	49	75	7	15	559	17.5
22-19	665-30.2	130-286	.455	40-110	.364	96-117	.821	23	79	102	4.6	59-2	37	61	4	8	396	18.0
32-32	1007-31.5	186-425	.438	57-142	.401	113-145	.779	28	146	174	5.4	74-0	84	85	7	33	542	16.9
26-26	693-26.7	119-289	.412	42-112	.375	59-75	.787	19	83	102	3.9	44-1	56	40	6	20	339	13.0
43-126	4,310-30.1	724-1,677	.432	255-642	.397	467-574	.814	120	528	648	4.5	350-9	290	319	35	103	2,170	15.2
	G-GS 31-19 32-30 22-19 32-32 26-26	G-GS MinAvg. 31-19 879-28.0 32-30 1062-33.2 22-19 665-30.2 32-32 1007-31.5	31-19 879-28.0 109-264 32-30 1062-33.2 181-414 22-19 665-30.2 130-286 32-32 1007-31.5 186-425 26-26 693-26.7 119-289	G-G-S MinAvg. FG-FGA Pct. 31-19 879-28.0 109-264 .412 32-30 1062-33.2 181-414 .437 22-19 665-30.2 130-286 .455 32-32 1007-31.5 186-425 .438 26-26 693-26.7 119-289 .412	G-GS MinAvg. FG-FGA Pct. 3P-3PA 31-19 879-28.0 109-264 .412 50-106 32-30 1062-33.2 181-414 .437 66-172 22-19 665-30.2 130-286 .455 40-110 32-32 1007-31.5 186-425 .438 57-142 26-26 693-26.7 119-289 .412 42-112	G-G-S MinAvg. FG-FGA Pct. 3P-3PA Pct. 31-19 879-28.0 109-264 .412 50-106 .472 32-30 1062-33.2 181-414 .437 66-172 .384 22-19 665-30.2 130-286 .455 40-110 .364 32-32 1007-31.5 186-425 .438 57-142 .401 26-26 693-26.7 119-289 .412 42-112 .375	G-GS MinAvg. FG-FGA Pct. 3P-3PA Pct. FT-FTA 31-19 879-28.0 109-264 .412 50-106 .472 69-87 32-30 1062-33.2 181-414 .437 66-172 .384 131-151 22-19 665-30.2 130-286 .455 40-110 .364 96-117 32-32 1007-31.5 186-425 .438 57-142 .401 113-145 26-26 693-26.7 119-289 .412 42-112 .375 59-75	G-G-S MinAvg. FG-FGA Pct. 3P-3PA Pct. FT-FTA Pct. 31-19 879-28.0 109-264 .412 50-106 .472 69-87 .763 32-30 1062-33.2 181-414 .437 66-172 .384 131-151 .868 22-19 665-30.2 130-286 .455 40-110 .364 96-117 .821 32-32 1007-31.5 186-425 .438 57-142 .401 113-145 .779 26-26 693-26.7 119-289 .412 42-112 .375 59-75 .787	G-GS MinAvg. FG-FGA Pct. 3P-3PA Pct. FT-FTA Pct. OR 31-19 879-28.0 109-264 .412 50-106 .472 69-87 .763 28 32-30 1062-33.2 181-414 .437 66-172 .384 131-151 .868 22 22-19 665-30.2 130-286 .455 40-110 .364 96-117 .821 23 32-32 1007-31.5 186-425 .438 57-142 .401 113-145 .779 28 26-26 693-26.7 119-289 .412 42-112 .375 59-75 .787 19	G-GS MinAvg. FG-FGA Pct. 3P-3PA Pct. FT-FTA Pct. OR DR 31-19 879-28.0 109-264 .412 50-106 .472 69-87 .763 28 84 32-30 1062-33.2 181-414 .437 66-172 .384 131-151 .868 22 136 22-19 665-30.2 130-286 .455 40-110 .364 96-117 .821 23 79 32-32 1007-31.5 186-425 .438 57-142 .401 113-145 .779 28 146 26-26 693-26.7 119-289 .412 42-112 .375 59-75 .787 19 83	G-GS MinAvg. FG-FGA Pct. 3P-3PA Pct. FT-FTA Pct. OR DR Reb 31-19 879-28.0 109-264 .412 50-106 .472 69-87 .763 28 84 112 32-30 1062-33.2 181-414 .437 66-172 .384 131-151 .868 22 136 158 22-19 665-30.2 130-286 .455 40-110 .364 96-117 .821 23 79 102 32-32 1007-31.5 186-425 .438 57-142 .401 113-145 .779 28 146 174 26-26 693-26.7 119-289 .412 42-112 .375 59-75 .787 19 83 102	G-GS MinAvg. FG-FGA Pct. 3P-3PA Pct. FT-FTA Pct. OR DR Reb Avg. 31-19 879-28.0 109-264 .412 50-106 .472 69-87 .763 28 84 112 3.4 32-30 1062-33.2 181-414 .437 66-172 .384 131-151 .868 22 136 158 4.9 22-19 665-30.2 130-286 .455 40-110 .364 96-117 .821 23 79 102 4.6 32-32 1007-31.5 186-425 .438 57-142 .401 113-145 .779 28 146 174 5.4 26-26 693-26.7 119-289 .412 42-112 .375 59-75 .787 19 83 102 3.9	G-GS MinAvg. FG-FGA Pct. 3P-3PA Pct. FT-FTA Pct. OR DR Reb Avg. PF-D 31-19 879-28.0 109-264 .412 50-106 .472 69-87 .763 28 84 112 3.4 84-3 32-30 1062-33.2 181-414 .437 66-172 .384 131-151 .868 22 136 158 4.9 89-3 22-19 665-30.2 130-286 .455 40-110 .364 96-117 .821 23 79 102 4.6 59-2 32-32 1007-31.5 186-425 .438 57-142 .401 113-145 .779 28 146 174 5.4 74-0 26-26 693-26.7 119-289 .412 42-112 .375 59-75 .787 19 83 102 3.9 44-1	G-GS MinAvg. FG-FGA Pct. 3P-3PA Pct. FT-FTA Pct. OR DR Reb Avg. PF-D AT 31-19 879-28.0 109-264 .412 50-106 .472 69-87 .763 28 84 112 3.4 84-3 63 32-30 1062-33.2 181-414 .437 66-172 .384 131-151 .868 22 136 158 4.9 89-3 49 22-19 665-30.2 130-286 .455 40-110 .364 96-117 .821 23 79 102 4.6 59-2 37 32-32 1007-31.5 186-425 .438 57-142 .401 113-145 .779 28 146 174 5.4 74-0 84 26-26 693-26.7 119-289 .412 42-112 .375 59-75 .787 19 83 102 3.9 44-1 56	G-GS MinAvg. FG-FGA Pct. 3P-3PA Pct. FT-FTA Pct. OR DR Reb Avg. PF-D AT TO 31-19 879-28.0 109-264 .412 50-106 .472 69-87 .763 28 84 112 3.4 84-3 63 58 32-30 1062-33.2 181-414 .437 66-172 .384 131-151 .868 22 136 158 4.9 89-3 49 75 22-19 665-30.2 130-286 .455 40-110 .364 96-117 .821 23 79 102 4.6 59-2 37 61 32-32 1007-31.5 186-425 .438 57-142 .401 113-145 .779 28 146 174 5.4 74-0 84 85 26-26 693-26.7 119-289 .412 42-112 .375 59-75 .787 19 83 102 3.9	G-GS MinAvg. FG-FGA Pct. 3P-3PA Pct. FT-FTA Pct. OR DR Reb Avg. PF-D AT TO BS 31-19 879-28.0 109-264 .412 50-106 .472 69-87 .763 28 84 112 3.4 84-3 63 58 11 32-30 1062-33.2 181-414 .437 66-172 .384 131-151 .868 22 136 158 4.9 89-3 49 75 7 22-19 665-30.2 130-286 .455 40-110 .364 96-117 .821 23 79 102 4.6 59-2 37 61 4 32-32 1007-31.5 186-425 .438 57-142 .401 113-145 .779 28 146 174 5.4 74-0 84 85 7 26-26 693-26.7 119-289 .412 42-112 .375 59-75 .787 19 83 102 3.9 44-1 56 40 6	G-GS MinAvg. FG-FGA Pct. 3P-3PA Pct. FT-FTA Pct. OR DR Reb Avg. PF-D AT TO BS ST 31-19 879-28.0 109-264 .412 50-106 .472 69-87 .763 28 84 112 3.4 84-3 63 58 11 27 32-30 1062-33.2 181-414 .437 66-172 .384 131-151 .868 22 136 158 4.9 89-3 49 75 7 15 22-19 665-30.2 130-286 .455 40-110 .364 96-117 .821 23 79 102 4.6 59-2 37 61 4 8 32-32 1007-31.5 186-425 .438 57-142 .401 113-145 .779 28 146 174 5.4 74-0 84 85 7 33 26-26 693-26.7 119-289 .412 42-112 .375 59-75 .787 19 83 102 3.9 44-1 56 40 6 20	G-GS MinAvg. FG-FGA Pct. 3P-3PA Pct. FT-FTA Pct. OR DR Reb Avg. PF-D AT TO BS ST Pts 31-19 879-28.0 109-264 .412 50-106 .472 69-87 .763 28 84 112 3.4 84-3 63 58 11 27 337 32-30 1062-33.2 181-414 .437 66-172 .384 131-151 .868 22 136 158 4.9 89-3 49 75 7 15 559 22-19 665-30.2 130-286 .455 40-110 .364 96-117 .821 23 79 102 4.6 59-2 37 61 4 8 396 32-32 1007-31.5 186-425 .438 57-142 .401 113-145 .779 28 146 174 5.4 74-0 84 85 7 33 542 26-26 693-26.7 119-289 .412 42-112 .375 59-75 .787 19 83 102 3.9 44-1 56 40 6 20 339

SEASON HIGHS

Points

Season 8 vs. Occidental (12/2/22)

Rebounds

Season 1 vs. UC San Diego (12/20/22) 1 vs. Occidental (12/2/22)

Assists

Season 6 vs. Occidental (12/2/22)

Field Goals

Season 3 vs. Kennesaw State (12/12/22) 3 vs. Occidental (12/2/22)

Field Goals Attempted

Season 9 vs. Occidental (12/2/22)

Three-Point Field Goals

on 2 vs. Occidental (12/2/22)

Three-Point FG Attempted

eason 7 vs. Occidental (12/2/22)

Free Throws

Season 1 vs. Kennesaw State (12/12/22)

Free Throws Attempted

Season 2 vs. Kennesaw State (12/12/22)

Steals

Season 1 vs. Kennesaw State (12/12/22) 1 vs. Occidental (12/2/22)

Blocked Shots

Season

Minutes Played

Season 19:35 vs. Occidental (12/2/22)



21 • MILES BYRD

GUARD • 6-7 • 175 • FRESHMAN - HS STOCKTON, CALIF. (LINCOLN HIGH)

SDSU Record: 4-0 (1.000) MW Record: 0-0

Quick Hits

 A four-star prospect according to 247 Sports.com who was rated, at the time of his signing, the No. 89 recruit nationally, the No. 20 shooting guard and No. 10 overall in California.

As a Freshman (2022-23)

- Collegiate debut came vs Cal State Fullerton (11/7) where he knocked down his first FG attempt.
- Scored a season-high eight points, incl. a season-best two 3-pointers, and dished out a season-high six assists vs. Occidental (12/2).
- Was 3-of-3 vs. Kennesaw State (12/12), the second game, out of three appearances, where he is
 perfect from the floor (also: vs. Cal State Fullerton).
- Appeared in back-to-back games (vs. Kennesaw State & UC San Diego) for the first time in his
 college career.

High School

- A 2022 graduate of Lincoln High School in Stockton, California.
- A four-star prospect according to 247Sports.com who was rated, at the time of his signing, the No. 89 recruit nationally, the No. 20 shooting guard and No. 10 overall in California.
- In his senior campaign he averaged 17.2 points, 5.2 rebounds, 3.3 assists, 2.8 steals and 1.2 blocks according to MaxPreas.
- As a senior was a McDonald's All-American nominee, named first team All-Northern California by MaxPreps, first-team all-state by CalHiSports and the SacHiSports Winter Player of the Year, TCAL co-Most Valuable Player of the Year.
- In three varsity seasons, according to MaxPreps, his teams went 58-11, including 26-4 in Tri-City
 Athletic League (TCAL) action and, as a senior, won the TCAL title for the first time since 2018 and
 its first playoff game since 2013.
- He led the program to the state playoffs for the first time since 1982.
- In the classroom, earned inclusion on the West team of the All-Academic All-America Game as a senior and was an honor roll designee in six of his eight high school semesters
- In a shortened junior campaign, due to COVID, he averaged 16.8 points, 6.8 rebounds 3.5 assists, 3.5 steals and 2.2 blocks
- Chose San Diego State over the likes of Villanova, Washington, Minnesota, Saint Mary's, and Colorado State amona others.

Trendina

In his last three appearances, is averaging 12.3 minutes, 5.0 points on 6-of-12 shooting (50.0 percent) and is dishing out 2.0 assists.

	LULL	-20	UAIN	- וע	UAII	IL JIAI	ווכו	C.				
Opponent	GS	MP	FG	3FG	FT	O-D-R	PF	TP	Α	TO	S	В
CAL STATE FULLERTON		3	1-1	0-0	0-0	0-0-0	0	2	0	0	0	0
BRIGHAM YOUNG		DNP										
at Stanford		DNP										
vs. Ohio State		INJ										
vs. Arizona		INJ										
vs. Arkansas		INJ										
UC IRVINE		INJ										
OCCIDENTAL		20	3-9	2-7	0-0	0-1-1	0	8	6	3	1	0
TROY		DNP										
vs. Saint Mary's		DNP										
KENNESAW STATE		-11	3-3	0-0	1-2	0-0-0	2	7	0	0	1	0
UC SAN DIEGO		6	0-0	0-0	0-0	0-1-1	_1_	0	0	_1_	0	0
AIR FORCE		INJ										
at UNLV		DNP										
at Wyoming		DNP										
NEVADA		DNP										
NEW MEXICO		DNP										
at Colorado State		DNP										
at Air Force		INJ										
UTAH STATE		DNP										
SAN JOSE STATE		DNP										
at Nevada		DNP										
BOISE STATE		DNP										
at Utah State		DNP										
UNLV		DNP										
at Fresno State		DNP										
COLORADO STATE												
at New Mexico												
at Boise State												
WYOMING												

2022-23 GAMF-BY-GAMF STATISTICS

MISCELLANEOUS STATS/ SAN DIEGO STATE KECOKD												
SDSU W/I												
0-0												
0-0												
0-0												
0-0												
0-0												
1-(
3-0												

Consecutive Games	Current	Long
Consecutive Games Played	-	2*
Without Fouling Out	4	4*
Scoring A Point	-	3
At Least One Three-Pointer	-	1
One Turnover or Less	2	2*

MICCELLANGOUS STATE /CAN DISCO STATE DESC

RYRD CARFFR STATISTICS

שווע	CAIL	LIN JIMIIJ	1103																
Year	G-GS	MinAvg.	FG-FGA	Pct.	3P-3PA	Pct.	FT-FTA	Pct.	OR	DR	Reb	Avg.	PF-D	ΑT	TO	BS	ST	Pts	Avg.
22-23	4-0	40-10.0	7-13	.538	2-7	.286	1-2	.500	0	2	2	0.5	3-0	6	4	0	2	17	4.3

One Turnover or Less
* - Denotes an active streak

SEASON/CAREER HIGHS Season Career Rebounds 1 vs. Kennesaw State (12/12/22) Career 1 vs. Kennesaw State (12/12/22) 1 vs. San Jose State (2/25/22) 1 vs. UNLV (1/24/22) 1 vs. UC San Diego (12/22/21)

1 vs. Long Beach State (11/30/21)

1 vs. San Jose State (2/25/22)

1 vs. San Jose State (2/8/21)

1 vs. Wyoming (1/28/21)

Assists

Field Goals

Field Goals Attempted

Three-Point Field Goals

Three-Point FG Attempted

Free Throws Attempted

1 vs. Kennesaw State (12/12/22)

1 vs. Kennesaw State (12/12/22)

2:37 vs. Kennesaw State (12/12/22)

2:37 vs. Kennesaw State (12/12/22)

1 vs. San Jose State (2/25/22)

Season

Career

Season

Career

Career

Career

Season

Career

Career

Season

Career **Steals**

Season Career

Season

Career

Blocked Shots

Minutes Played

Free Throws

24 • TYLER BROUGHTON

GUARD • 6-4 • 190 • JUNIOR - SQ LADERA RANCH, CALIF. (TESORO HIGH)

SDSU Record: 13-0 (1.000) MW Record: 8-0 (1.000)

2020-21

Mountain West Scholar-Athlete. Academic All-Mountain West

Quick Hits

- A non-scholarship player who has appeared in 13 games in his three seasons as an Aztec.
- Twin brother Triston is a member of the San Diego State men's basketball team.
- Son of former NBA player Chris Mills.

As a Junior (2021-22 Season)

- Played just under two minutes off the bench vs. Cal State Fullerton (11/7).
- Saw a career-high 2:37 vs. Kennesaw State (12/12), where he grabbed his first rebound and had his first steal of the season.

As a Sophomore (2021-22 Season)

- Appeared in a career-high five games and played for a career-high eight minutes.
- Grabbed his first four career rebounds, three on the offensive glass vs. Long Beach State (11/30), UC San Diego (12/22) and San Jose State (2/25).
- Defensive rebounds came against UNLV (1/24).
- Had an assist and steal vs. San Jose State (2/25).

As a Freshman (2020-21 Season)

- Made his collegiate debut vs. St. Katherine (12/2) playing one minute.
- Made his second appearance and attempted his first shot of the season vs. Wyoming (1/28).
- Appeared in back-to-back games for the first time in his career vs. Wyoming on 1/28 & 1/30.
- Dished out the first assists of his college career vs. San Jose State (2/8).

2019-20 Season

• A member of the team's practice squad, which helped the Aztecs to a 30-2 record, its 12th MW crown and a ranking as high at No. 4.

High School

- A graduate of Tesoro High School in Ladera Ranch, Calif.
- As a high school senior (2018-19) led the team to the Sea View League (SVL) title averaging 12.0 points and 5.0 assists (according to MaxPreps.com) and named the SVL's Most Valuable Player.
- Competed in CIF Southern Section playoffs in each of his two varsity seasons (2017-18 & 2018-19).
- Competed in the North-South Orange County All-Star basketball game in 2019.

	2022-23	GAM	E-BY-	GAN	ie stat	ISTI	CS				
Opponent	GS MP	FG	3FG	FT	O-D-R	PF	TP	Α	TO	s	В
CAL STATE FULLERTON	2	0-0	0-0	0-0	0-0-0	0	0	0	1	0	0
BRIGHAM YOUNG	DNP										
at Stanford	DNT										
vs. Ohio State	DNT										
vs. Arizona	DNT										
vs. Arkansas	DNT										
UC IRVINE	INJ										
OCCIDENTAL	INJ										
TROY	DNP										
vs. Saint Mary's	DNT										
KENNESAW STATE	3	0-0	0-0	0-0	0-1-1	0	0	0	1	1	0
UC SAN DIEGO	DNP										
AIR FORCE	DNP										
at UNLV	DNT										
at Wyoming	DNT										
NEVADA	INJ										
NEW MEXICO	DNP										
at Colorado State	DNT										
at Air Force	DNT										
UTAH STATE	DNP										
SAN JOSE STATE	1	0-0	0-0	0-0	0-0-0	0	0	0	0	0	0
at Nevada	DNT										
BOISE STATE	1	0-0	0-0	0-0	0-0-0	0	0	0	0	0	0
at Utah State	DNT										
UNLV	DNP										
at Fresno State	DNT										
COLORADO STATE											
at New Mexico											
at Boise State											
WYOMING											

MISCELLANEOUS STATS/SAN DIEGO STATE RECORD													
2022- Category	23 Season Games	SDSU W/L	Career Games	SDSU W/L									
Oouble-Figure Scoring	0	0-0	0	0-0									
5-Point Games	0	0-0	0	0-0									
ed SDSU in Scoring	0	0-0	0	0-0									
ed SDSU in Rebounding	0	0-0	0	0-0									
ed SDSU in Assists	0	0-0	0	0-0									
Aultinle Three-Pointers	0	0-0	0	0-0									

Consecutive Games	Current	Long
Consecutive Games Played	-	3
Without Fouling Out	13	13*
Scoring A Point	-	-
At Least One Three-Pointer	-	-
One Turnover or Less	13	13*

^{* -} Denotes an active streak

One Turnover or Less

Le

TVIED DDOUGUTON CADEED CTATICTICS

IILE	N DNU	<u>UUUIUUU</u>	CAREER S	CHAIC	11(2														
Year	G-GS	MinAvg.	FG-FGA	Pct.	3P-3PA	Pct.	FT-FTA	Pct.	OR	DR	Reb	Avg.	PF-D	AT	TO	BS	ST	Pts	Avg.
20-21	4-0	3-0.8	0-1	.000	0-0	.000	0-0	.000	0	0	0	0.0	0-0	1	0	0	0	0	0.0
21-22	5-0	8-1.6	0-0	.000	0-0	.000	0-0	.000	3	1	4	0.8	0-0	1	1	0	1	0	0.0
22-23	4-0	6-1.5	0-0	.000	0-0	.000	0-0	.000	0	1	1	0.3	0-0	0	2	0	1	0	0.0
TOTAL	13-0	17-1.3	0-1	.000	0-0	.000	0-0	.000	3	2	5	0.4	0-0	2	3	0	2	0	0.0

SEASON HIGHS

Points

6 vs. Kennesaw State (12/12/22)

Rebounds

8 vs. Occidental (12/2/22) Season

<u>Assists</u>

Season

3 vs. Kennesaw State (12/12/22) 3 vs. Occidental (12/2/22)

Field Goals

2 vs. Kennesaw State (12/12/22) Season

2 vs. Occidental (12/2/22)

Field Goals Attempted

5 vs. Kennesaw State (12/12/22)

5 vs. Occidental (12/2/22)

Three-Point Field Goals

2 vs. Kennesaw State (12/12/22)

Three-Point FG Attempted

4 vs. Kennesaw State (12/12/22) Season

Free Throws

2 vs. UC San Diego (12/20/22)

Free Throws Attempted

2 vs. UC San Diego (12/20/22) 2 vs. Occidental (12/2/22)

Steals

Season

Blocked Shots

1 vs. Occidental (12/2/22) Season

Minutes Played

24:58 vs. Occidental (12/2/22)



25 • ELIJAH SAUNDERS

FORWARD • 6-8 • 240 • FRESHMAN - HS PHOENIX, ARIZ. (SUNNYSLOPE HIGH)

SDSU Record: 10-2 (.833) MW Record: 5-1 (.833)

Quick Hits

 A four-star prospect by 247Sports.com who was ranked No. 115 at his position nationally and No. 23 at power forward and No. 8 in Arizona.

As a Freshman (2022-23)

- Made his collegiate debut vs. Cal State Fullerton (11/7) playing nine minutes.
- Scored his first collegiate points vs. Occidental (12/2), also hauled in a game-best eight rebounds and recorded three assists.
- In hitting his first two 3-ptrs of the year, set a season-best w/ 6 points vs. Kennesaw State (12/12).

High School

- A 2022 graduate of Sunnyslope High School in Phoenix, Arizona.
- As a senior, averaged 22.3 points, 8.4 rebounds, and 2.4 assists per game according to MaxPreps and had 11 double doubles.
- Physically is ready to play immediately and can score from all three levels.
- In three seasons at Sunnyslope, according to MaxPreps, his teams went 69-10, including 23-3 in league play & never finished worse than second place and won the 2021 6A state championship and 2021-22 6A Southwest title finishing ranked No. 6 in the state.
- The Arizona Republic honored him with inclusion on its All-Arizona team following both his junior and senior campaigns.
- Chose San Diego State over the likes of Miami, Notre Dame, South Carolina, St. John's and Virginia, and multiple teams in the Mountain West.

Trending

- Appeared four consecutive games, from Kennesaw State to at UNLY, the longest such streak of
- In the games against Kennesaw State & UC San Diego, averaged 4.0 points on 33.3 percent shooting (2-of-6) from the floor, 40.0 percent (2-of-5) from the bonus distance, with 1.5 rebounds and 2.0 assists.

2022-23 GAME-BY-GAME STATISTICS											
Opponent	GS MP	FG	3FG	FT	O-D-R	PF	TP	Α	TO	S	В
CAL STATE FULLERTON	9	0-2	0-2	0-0	0-0-0	1	0	0	1	0	0
BRIGHAM YOUNG	DNP										_
at Stanford	DNP										_
vs. Ohio State	DNP										_
vs. Arizona	4	0-2	0-1	0-0	0-0-0	1	0	0	0	0	0
vs. Arkansas	DNP										
UC IRVINE	DNP										
OCCIDENTAL	25	2-5	0-1	0-2	3-5-8	0	4	3	2	0	_1
TROY	3	0-0	0-0	0-0	0-1-1	0	0	0	_1_	0	0
vs. Saint Mary's	DNP										
KENNESAW STATE	15	2-5	2-4	0-1	1-2-3	0	6	3	1	0	0
UC SAN DIEGO	10	0-1	0-1	2-2	0-0-0	0	2	_1	_1_	0	0
AIR FORCE	6	0-0	0-0	0-0	0-1-1	0	0	0	0	0	0
at UNLV	3	0-0	0-0	0-0	0-0-0	0	0	0	_1_	0	_0
at Wyoming	DNP										
NEVADA	DNP										_
NEW MEXICO	4	0-0	0-0	0-0	0-2-2	0	0	1	0	0	0
at Colorado State	DNP										_
at Air Force	DNP										_
UTAH STATE	DNP										_
SAN JOSE STATE	2	0-1	0-1	0-1	0-0-0	0	0	0	0	0	0
at Nevada	DNP					_	_	_	_	_	_
BOISE STATE	2	1-2	0-1	0-0	0-1-1	1	2	0	0	0	0
at Utah State	DNP							_		_	_
UNLV	3	0-0	0-0	0-0	0-0-0	0	0	0	0	0	0
at Fresno State	DNP										_
COLORADO STATE											_
at New Mexico											_
at Boise State											_
WYOMING											

MISCELLANEOUS STATS/SAN DIEGO STATE RECORD

2022-	23 Season		Career			
Category	Games	SDSU W/L	Games	SDSU W/L		
Double-Figure Scoring	0	0-0	0	0-0		
15-Point Games	0	0-0	0	0-0		
Led SDSU in Scoring	0	0-0	0	0-0		
Led SDSU in Rebounding	1	1-0	1	1-0		
Led SDSU in Assists	0	0-0	0	0-0		
Multiple Three-Pointers	1	1-0	1	1-0		
One Turnover or Less	11	9-2	11	9-2		

Consecutive Games	Current	Lond
Consecutive Games Played	1	7
Without Fouling Out	12	12°
Scoring A Point	-	2
At Least One Three-Pointer	-	1
One Turnover or Less	9	9°

SAUNDERS CAREER STATISTICS

JAUI	AND THE STATISTICS																		
Year	G-GS	MinAvg.	FG-FGA	Pct.	3P-3PA	Pct.	FT-FTA	Pct.	OR	DR	Reb	Avg.	PF-D	ΑT	TO	BS	ST	Pts	Avg.
22-23	12-0	86-7.2	5-18	.278	2-11	.182	2-6	.333	4	12	16	1.3	3-0	8	7	1	0	14	1.2

18 vs. UC Irvine (11/29/22) Season 19 vs. UC San Diego (12/22/21) Career

Rebounds

11 vs. UNLV (2/11/23) Season 11 at UNLV (12/31/22 15 at Arizona State (12/10/20) Caree

<u>Assists</u>

2 - 4x: last: at Fresno State (2/15/23) Season Career 4 vs. San José State (3/2/19)

Field Goals

7 vs. UC Irvine (11/29/22) Season 9 vs. UC San Diego (12/22/21) Career

Field Goals Attempted

11 vs. UC Irvine (11/29/22) Season 14 at UNLV (1/1/22) Career

<u>Three-Point Field Goals</u>

1 vs. UC San Diego (12/20/22) Career 1 - 2x, last: vs. UC San Diego (12/20/22)

Three-Point FG Attempted

1 vs. UC San Diego (12/20/22) Season Career 2 at Arizona State (12/10/20)

Free Throws

9 vs. Boise State (2/3/23) Season 9 vs. Boise State (2/3/23) Career

Free Throws Attempted

12 vs. Boise State (2/3/23) Season Career 12 vs. Boise State (2/3/23) 12 at Brigham Young (11/12/21)

Steals

4 vs. Brigham Young (11/11/22) Season 5 vs. New Mexico (1/31/22)

Blocked Shots

Season 4 at Fresno State (2/15/23) 4 vs. Ohio State (11/21/22) Career 6 vs. Saint Marv's (12/22/20)

Minutes Played

30:38 vs. Troy (12/5/22) Season 34:12 vs. Utah State (2/15/22)

IN THE SDSU RECORD BOOK

CAREER

Blocked Shots

No. 3 - 212

Field Goal Percentage No. 8 - .5402

Rebounds

No. 3 - 825

Victories No. 6 - 101

Conference Victories

No. 4 - 52

Starts

No. 4 - 117

Games No. 5 - 134

Minutes

No. 20 - 2.850

SINGLE SEASON

Blocked Shots

No. 6 - 71 (2021-22)

MENCAL CADEED CTATICTICS



NATHAN MENSAH

FORWARD • 6-10 • 230 • SENIOR - 4L LABADI. ACCRA. GHANA (FINDLEY PREP (NEV.))

2021-22 Mountain West Defensive Player of the Year, Mountain West All-Defensive Team, Third-Team All-Mountain West 2020-21

SDSU Record: 101-32 (.759) MW Record: 52-16 (.765)

HM All-Mountain West, MW All-Defensive Team, Dr. Jim Malik Academic Achievement Award Aztec Scholar-Athlete

2022-23 GAME-BY-GAME STATISTICS

Quick Hits

- Utilizing the extra year of eligibility offered by the NCAA due to the COVID-19 pandemic.
- At Colorado State (1/18/23) became the second player in program history to achieve 800 points, 700 rebounds and 200 blocked shots (also: Leonard Allen - 1982-85) in his career.
- One of three active Division I players who are 6-10 or taller who have amassed at least 910 points, 825 rebounds, 210 blocks and hit two 3-pointers & the only one playing for the school where he started his college career.
- No. 10 active shot blocker in Division I (212 career blocks).

As a Senior (2022-23 Season)

MW Rankings: No. 2 in blocks, No. 6 in offensive rebounds, No. 8 in rebounds NCAA Rankings: No. 57 in blocks, No. 62 in blocks per game

- Totaled 10 points, on 5-of-6 from the floor, and grabbed 6 rebounds vs. Cal State Fullerton (11/7).
- 14-point, 10 rebound double double vs. Brigham Young (11/11) is his first of the campaign and seventh of his career.
- Posted a season-high 18 points off of 7-11 (63.6%) shooting from the floor in the win over UC Irvine (11/29).
- Knocked down his first 3-point attempts on the year, vs. UC San Diego (12/20).
- Recorded his second double double of the year w/ 11 pts. & 11 rebs. vs. UNLV (2/11)

As a Senior (2021-22 Season)

MW Rankinas: No. 1 in blocks. No. 5 in offensive rebs. No. 7 in rebounds. No. 11 in defensive rebounds. No. 15 in steals.

NCAA Rankings: No. 26 in blocks, No. 30 in blocks per game, No. 146 in offensive rebounds per game, No. 166 in rebounds, No. 168 in rebounds per game, No. 304 in defensive rebounds per game

- Was one of five players nationally who are 6-10 or taller to block at least 71 shots and make at
- Against Long Beach State (11/30) grabbed 11 rebounds without scoring a point and became the only Aztec to grab double digit boards without appearing in the scoring column, since the start of the 1996-97 season.
- Recorded a block in 30-of-32 appearances & had at least two blocks in 22 contests.

As a Junior (2020-21 Season)

MW Rankings: 3rd in blocks, 9th in offensive rebounds, 9th in rebounds, 14th in defensive rebounds NCAA Rankings: 64th in blocks, 97th in blocks per game, 170th in rebounds, 251st in offensive rebounds per game, 314th in rebounds per game, 333rd in double doubles

- Led the team in field goal percentage, offensive, defensive and overall rebounds, and blocks.
- Recorded his fifth and sixth career double doubles.
- Was one of three players in Div. I, to record at least 18 points, 13 rebounds and 6 blocks in a game and had the best shooting .889 (8-of-9 FGs) & free throw percentage 1.000 (2-of-2).
- Had nine games with multiple blocks including a career-high six vs. Saint Mary's (12/22).

As A Sophomore (2019-20 Season)

Despite the limited number of games his 22 blocks would have still ranked ninth in the MW and extrapolated out to 32 games, he would have led the league with 54.

As a Freshman (2018-19 Season)

MW Rankings: 5th in blocks, 10th in offensive rebounds, 16th in rebounds.

- 187 rebounds and a team-leading 39 blocks rank eighth and fourth, respectively, in SDSU's Division I freshman record book.
- Shot a team-high .541 (72-of-133) from the floor; the only player to shoot over .500 with a
- minimum of 100 shot attempts.
- Scored a season-high 16 points on 7-of-7 shooting against New Mexico, equaling a Mountain West & Viejas Arena single-game field goal percentage record.

- Denotes an active streak

- Only Aztec, since 1996-97, to shoot 100 percent with a minimum 3 FGA and 7 rebounds in a game. Has done it three times including vs. Arizona (11/21).
- Has at least one block in 58 of his last 68 games, including two or more in 37 of those 58 outings.
- Has shot at least 50.0 percent in 18-of-26 games this season & for his career, when he shoots at least 40.0 percent, SDSU is 74-22.
- In eight career double doubles, averages 13.6 points on 64.6 percent shooting (42-of-65) and 11.7 boards, and the Aztecs are 7-1 in those contests.
- After a medical issue in 2019-20 that cost him 19 games of the season, has played in 86 straight, the most among active Aztecs who have only played for SDSU in their career.
- His 1.594 blocks per game rank fourth in program history, ahead of the likes of SDSU HoF player Michael Cage (1.053/game).

Opponent CAL STATE FULLERTON FG 3FG FT O-D-R 5-6 0-0 0-0 1-5-6 4-6 0-0 6-8 4-6-10 **BRIGHAM YOUNG** 14 0-0 0-1 vs. Ohio State 1-3 0-0 0-0 2-3-5 vs. Arizona 3-3 0-0 3-4 3-4-7 0 1-2 0-0 0-0 1-3-4 vs. Arkansas **UC IRVINE** 26 7-11 0-0 4-6 OCCIDENTAL 9 2-4 0-0 0-0 1-1-2 TROY 3-5 0-0 1-2 4-5-9 vs. Saint Mary's 18 2-4 0-0 0-0 2-2-4 KENNESAW STATE 2-4 0-0 2-2 1-8-9 UC SAN DIEGO 2-7 1-1 1-2 0-3-3 18 1-4 0-0 0-0 2-5-7 0-5 0-0 3-4 4-7-11 3-6 0-0 1-1 2-1-3 at Wyoming NEVADA 29 3-4 0-0 2-2 2-3-5 0 NEW MEXICO 21 4-4 0-0 0-0 at Colorado State 2-6 0-0 2-3 2-4-6 at Air Force 14 2-6 0-0 0-0 4-2-6 **UTAH STATE** 4-6 0-0 2-4 2-2-4 20 0 SAN JOSE STAT 3-5 0-0 2-2 at Nevada BOISE STATE 1-3 0-0 2-2 3-1-4 4-4 0-0 9-12 1-5-6 17 0 20 0-1 0-0 0-0 1-2-3 at Utah State 0 1 0 0 7-4-11 at Fresno State 3-5 0-0 2-6 2-6-8 8 COLORADO STATE at New Mexico

MISCELLANEOUS S	TATS/SAN	DIEGO STATE F	ECORD	
2022-23 Season Category	Games	Career SDSU W/L	Games	SDSU W/L
Double-Figure Scoring	6	6-0	33	28-5
15-Point Games	2	2-0	9	8-1
10-Rebound Games	3	3-0	18	16-2
Double-Doubles	2	2-0	8	7-1
Led SDSU in Scoring	2	2-0	10	6-4
Led SDSU in Rebounding	13	12-1	54	43-11
Led SDSU in Assists	0	0-0	1	1-0
One Turnover or Less	19	18-1	99	75-24
Consecutive Games	Current	Long		
Double-Figure Scoring	-	4		
Double-Figure Rebounding	-	2		
Consecutive Games Played	86	86*		
Without Fouling Out	9	24		
Scoring A Point	2	33		
With A Block	1	24		
One Turnover or Less	4	15		

	<u>NEN</u>	<u> ЭАП СА</u>	KEEK DI <i>P</i>	<u> </u>																
)	'ear	G-GS	MinAvg.	FG-FGA	Pct.	3P-3PA	Pct.	FT-FTA	Pct.	OR	DR	Reb	Avg.	PF-D	ΑT	TO	BS	ST	Pts	Avg.
1	8-19	34-20	642-18.9	72-133	.541	0-0	.000	46-65	.708	80	107	187	5.5	94-4	20	22	39	9	190	5.6
- 1	9-20	13-13	263-20.2	37-60	.617	0-0	.000	16-25	.640	27	62	89	6.8	30-0	4	14	22	10	90	6.9
2	0-21	28-27	600-21.4	88-152	.579	0-3	.000	51-85	.600	56	114	170	6.1	75-2	16	32	39	16	227	8.1
2	1-22	32-32	791-24.7	92-191	.482	1-4	.250	40-75	.533	76	145	221	6.9	89-4	20	40	71	27	225	7.0
2	2-23	26-25	553-21.3	67-123	.545	1-1	1.000	45-66	.682	56	102	158	6.1	52-3	13	28	41	18	180	6.9
T	OTAL	133-117	2850-21.4	356-659	.540	2-8	.250	198-316	.627	295	530	825	6.2	340-13	73	136	212	80	912	6.9

Season 12 at UNLV (12/31/22) Career 14 at Air Force (1/22/21)

Rebounds

8 at Air Force (1/21/23) Career 8 at Air Force (1/21/23) 8 at Colorado State (2/4/22)

8 vs. Colorado State (1/8/22) 8 at UNLV (1/1/22)

Assists

Season 4 vs. Saint Mary's (12/10/22) 4 vs. Saint Mary's (12/10/22) Career

Field Goals

6 at UNLV (12/31/22) Season 6 at UNLV (12/31/22)

7 at UNLV (12/31/22) 9 vs. UCLA (11/25/20) Career

1 vs. Boise State (2/3/23) 1 - 9x; last: vs. vs. Boise State (2/3/23)

Three-Point FG Attempted

1 vs. Boise State (2/3/23) 1 at Wyoming (1/7/23) 1 vs. Arizona (11/22/22) 1 vs. Brigham Young (11/11/22)

Career 3 vs. Pepperdine (12/6/20)

Free Throws 5 at Nevada (1/31/23) Season 5 at Nevada (1/31/23)

Free Throws Attempted

6 at Nevada (1/31/23) Season Career 8 vs. UC Irvine (11/27/20)

Steals

3 at Stanford (11/15/22) Season 4 at IINIV (1/1/22) Career 4 at Colorado State (2/12/19)

Blocked Shots

2 vs. Boise State (2/3/23) 2 vs. San Jose State (1/28/23)

2 - 10x; last: vs. Boise State (2/3/23) Career

Minutes Played

CAREER

Victories

No. 10 - 91

No. 4 - 51

Conference Victories

28:09 vs. Arkansas (11/23/22) Season Career 30:34 vs. Creighton (3/17/22)

IN THE SDSU RECORD BOOK



As a Senior (2022-23 Season)

Quick Hits

- In 10 minutes vs. Cal State Fullerton (11/7) scored 2 pts, grabbed a rebound & had a steal.
- Against Brigham Young, became the third Aztec on the roster to play in at least 100 career games

SDSU Record: 91-31 (.746)

MW Record: 51-15 (.773)

Is utilizing the extra year of eligibility offered by the NCAA due to the COVID-19 pandemic.

In 68-of-122 career games, his defensive boards are fewer than or equal to his offensive rebounds.

When he totals more offensive than defensive boards in a game (37 times), SDSU is 30-7 and in

games where his offensive rebounds are greater than or equal his defensive numbers (68 times)

Generally does not practice, to limit wear and tear on his body.

- Picked up a then season-best six points on 3-of-3 shooting from the floor vs. Stanford (11/15). Against Arkansas (11/23) scored 7 pts, the 5th time (4-1) in his career where he shot 100 percent
- Dished out a caree7r-high 4 assists vs. Saint Mary's (12/10).

As a Senior (2021-22 Season)

MW Rankings: No. 10 in offensive rebounds

in a game w/ a minimum of 3 FGA.

- Appeared in 24 games, the most since he played in 31 as a freshman.
- Matched single-season bests for field goals (37) and 3-pointers (3) and set a new career-high with
- Snatched 39 offensive boards, a single-season high, and his 82 total rebounds was one off his
- Set a career-high at UNLV (1/1) with 8 rebounds and then matched it vs. Colorado State (1/8), & at Colorado State (2/4).
- Was 6-of-7 at UNLV w/ a season-best 12 points, and matched a season best with five rebounds.

As a Junior (2020-21 Season)

- Limited to 20 games, including earning his first seven career starts.
- In 9-of-20 games, totaled more offensive than defensive boards, including a season and career-high five offensive boards vs. San Jose State (2/8).
- For the second consecutive season grabbed more offensive (30) than defensive rebounds (16).
- Scored a career-high 14 points at Air Force (1/22) where he went 5-of-5 from the floor and 4-of-6 from the line.

As a Sophomore (2019-20 Season

- Due to injury was limited to 22 games, all off the bench.
- The only Aztec to record more offensive rebounds (26) than defensive boards (24).
- In 11-of-22 games he had either more offensive than defensive rebounds or the two stats were

- As a Freshman (2018-19 Season) Had at least one offensive rebound in 10-of-11 games to finish the season.
- Enjoyed two games in double figure scoring; vs. Brown (11 pts.) and vs. New Mexico (10 pts.)
- Had 83 rebounds in just 453 minutes this season (7.3 rebounds per 40 minutes).

- When he grabs at least one offensive rebound, the Aztecs are 61-22, and when he has two or more offensive boards, SDSU has a 32-9 record.
- Has shot .500 or better in 19-of-24 appearances this season and in 63 career games is 51-12 when he shoots at least .500 from the field.
- Is playing a career-high 15.6 minutes per game in 2022-23.
- For his career, per 40 minutes played, averages 10.3 points, 7.6 rebounds, 2.0 assists, 1.8 steals and 1.0 blocks.
- 153 of his 323 career rebounds (47.4 percent) have come on the offensive glass.

AROP CAREER STATISTICS

Year	G-GS	MinAvg.	FG-FGA	Pct.	3P-3PA	Pct.	FT-FTA	Pct.	OR	DR	Reb	Avg.	PF-D	AT	TO	BS	ST	Pts	Avg.
18-19	31-0	453-14.6	37-83	.446	3-15	.200	19-31	.613	34	49	83	2.7	48-1	30	26	18	17	96	3.1
19-20	22-0	218-9.9	32-64	.500	0-6	.000	5-8	.625	26	24	50	2.3	23-0	8	13	5	8	69	3.1
20-21	20-7	278-13.9	33-68	.485	2-13	.154	15-31	.484	30	16	46	2.3	45-0	13	18	3	14	83	4.2
21-22	25-0	375-15.0	37-81	.457	3-9	.333	11-25	.440	39	43	82	3.3	36-0	13	21	7	25	88	3.5
22-23	24-0	370-15.4	45-65	.692	1-4	.250	12-19	.632	23	38	61	2.5	47-0	21	20	10	13	103	4.3
TOTAL	122-7	1,694-13.9	184-361	.510	9-47	.191	62-114	.544	152	170	322	2.6	199-1	85	98	43	77	439	3.6

33 • AGUEK AROP (ah-GW-ook ah-ROPE) FORWARD • 6-6 • 220 • SENIOR - 4L OMAHA, NEB. (OMAHA SOUTH HIGH)

	2022	2-23	GAM	E-BY-	GAN	NE STAT	ISTI	CS				
Opponent	GS	MP	FG	3FG	FT	O-D-R	PF	TP	Α	TO	s	В
CAL STATE FULLERTON		10	1-1	0-0	0-2	0-1-1	2	2	0	1	1	0
BRIGHAM YOUNG		16	1-3	0-1	0-2	1-3-4	2	2	1	0	1	0
at Stanford		12	3-3	0-0	0-0	0-0-0	4	6	2	1	3	0
vs. Ohio State		17	2-3	0-0	2-2	1-3-4	1	6	2	1	1	0
vs. Arizona		18	3-4	0-1	0-0	1-2-3	1	6	0	_1_	0	0
vs. Arkansas		28	3-3	0-0	1-2	1-2-3	4	7	1	0	0	_1
UC IRVINE		12	1-2	0-0	0-0	1-2-3	1	2	0	0	0	0
OCCIDENTAL		DNP										
TROY		20	4-5	0-0	0-0	3-2-5	2	8	1	1	1	0
vs. Saint Mary's		21	3-5	0-0	0-0	3-0-3	2	6	4	_1_	1	_1
KENNESAW STATE		5	1-2	0-0	0-0	0-0-0	2	2	1	_1_	0	0
UC SAN DIEGO		10	2-2	0-0	0-0	1-0-1	0	4	0	0	0	0
AIR FORCE		- 11	0-0	0-0	0-0	0-1-1	1	0	1	0	1	0
at UNLV		23	6-7	0-0	0-0	4-1-5	3	12	0	3	0	0
at Wyoming		9	1-2	0-1	0-0	1-0-1	3	2	0	_1_	1	0
NEVADA		8	0-0	0-0	0-0	0-0-0	2	0	1	0	0	0
NEW MEXICO		INJ										
at Colorado State		23	2-3	0-0	1-1	0-3-3	2	5	0	1	0	0
at Air Force		23	2-4	0-0	0-0	2-6-8	3	4	0	1	0	_1
UTAH STATE		12	1-1	0-0	0-0	1-1-2	1	2	2	0	0	0
SAN JOSE STATE		17	1-1	0-0	3-4	0-1-1	_1_	5	2	0	0	0
at Nevada		22	2-2	0-0	5-6	0-2-2	0	9	0	1	0	_1
BOISE STATE		13	3-4	1-1	0-0	0-4-4	1	7	0	1	1	2
at Utah State		23	2-7	0-0	0-0	2-3-5	3	4	0	2	1	_1
UNLV		9	0-0	0-0	0-0	0-1-1	2	0	3	_1_	0	0
at Fresno State		13	1-1	0-0	0-0	1-0-1	4	2	0	2	1	_1
COLORADO STATE												
at New Mexico												
at Boise State												_
WYOMING												_

MISCELLANEOUS STATS/SAN DIEGO STATE RECORD									
2022- Category	23 Season Games	SDSU W/L	Career Games	SDSU W/L					
Double-Figure Scoring	1	1-0	6	5-1					
15-Point Games	0	0-0	0	0-0					
Led SDSU in Scoring	0	0-0	0	0-0					
Led SDSU in Rebounding	1	1-0	5	3-2					
Led SDSU in Assists	1	0-1	4	2-2					
Multiple Steals	1	1-0	14	8-6					
One Turnover or Less	20	16-4	97	71-26					

Consecutive Games	Current	Lon
Consecutive Games Played	9	1
Without Fouling Out	119	119
Scoring A Point	1	1
One Turnover or Less	-	1

SEASON/CAREER HIGHS Season Career

Rebounds

Career

1 vs. San Jose State (2/25/22)

Assists

Season 1 vs. UNLV (1/24/22) Career

Field Goals

Season Career

Field Goals Attempted

Career

2 vs. UNLV (1/24/22)

Three-Point Field Goals

Three-Point FG Attempted

Season

1 vs. San Jose State (2/25/22) Career

Free Throws

Career

Free Throws Attempted

Career

Steals

Season Career

Blocked Shots

Career

Minutes Played

1:49 vs. Cal State Fullerton (11/7/22) Season 2:26 vs. UNLV (1/24/22)



42 • TRISTON BROUGHTON

GUARD • 6-4 • 190 • JUNIOR - SQ LADERA RANCH, CALIF. (TESORO HIGH)

SDSU Record: 10-0 (1.000) MW Record: 7-0 (1.000)

2020-21

Mountain West Scholar-Athlete, Academic All-Mountain West

Quick Hits

- A non-scholarship player who has appeared in 10 games (10-0) in his three seasons as an Aztec.
- Twin brother Tyler is a member of the San Diego State men's basketball team.
- Son of former NBA player Chris Mills.

As a Junior (2022-23 Season)

• Played just under two minutes vs. Cal State Fullerton (11/7).

As a Sophomore (2021-22 Season)

- Attempted the first four shots of his career, including a single-game high two against UNLV
- His first 3-point shot attempt came against San Jose State (2/25/22), where he also grabbed his first career rebound.
- Had an assist vs. UNLV (1/24/22).
- Played a career single-season high total of seven minutes in his four appearances.

As a Freshman (2020-21 Season)

- Made his career debut vs. St. Katherine (12/2/20).
- Appeared in back-to-back games for the first time in his career vs. Wyoming on 1/28/21 &

2019-20 Season

 A member of the team's practice squad, which helped the Aztecs to a 30-2 record, its 12th MW crown and a ranking as high at No. 4.

High School

- A graduate of Tesoro High School in Ladera Ranch, Calif.
- Named an All-Sea View League performer as a sophomore, junior and senior.
- Helped lead the team to the Sea View League championship as a senior (2018-19) averaging 17.0 points, 6.0 rebounds and 4.0 assists per game.
- Competed in the CIF Southern Section playoffs in each of his three varsity seasons.
- Member of the championship team at the 2018 So Cal Elite Gary Raya Classic where he earned all-tournament honors.
- · A three-year team captain.

	2022-23	GAI	ME-BY	-GAN	ne stat	ISTI	CS				
Opponent	GS MI) F(3 FG	FT	O-D-R	PF	TP	Α	TO	s	В
CAL STATE FULLERTON		2 0-	0-0	0-0	0-0-0	0	0	0	0	0	0
BRIGHAM YOUNG	DNI)									
at Stanford	DN										
vs. Ohio State	DN										
vs. Arizona	DN										
vs. Arkansas	DN	<u> </u>									
UC IRVINE	IN.	J									
OCCIDENTAL	IN.	J									
TROY	DNI)									
vs. Saint Mary's	DN										
KENNESAW STATE	IN.	J									
UC SAN DIEGO	DNI)									
AIR FORCE	DNI)									
at UNLV	DN	Γ									
at Wyoming	DN										
NEVADA	DNI	•									
NEW MEXICO	DNI)									
at Colorado State	DN	Γ									
at Air Force	DN	Γ									
UTAH STATE	DNI)									
SAN JOSE STATE		0-	0-0	0-0	0-0-0	1	0	0	0	0	0
at Nevada	DN	Γ									
BOISE STATE	DNI)									
at Utah State	DN	Γ									
UNLV	DNI)									
at Fresno State	DN	<u> </u>									
COLORADO STATE											
at New Mexico											
at Boise State											
WYOMING											

MISCELLANEOUS STATS/SAN DIEGO STATE RECORD

3 Season		Career	
Games	SDSU W/L	Games	SDSU W/L
0	0-0	0	0-0
0	0-0	0	0-0
0	0-0	0	0-0
0	0-0	0	0-0
0	0-0	0	0-0
0	0-0	0	0-0
2	2-0	10	10-0
	3 Season Games 0 0 0 0 0 0 2	Games SDSU W/L 0 0-0 0 0-0 0 0-0 0 0-0 0 0-0 0 0-0	Games SDSU W/L Games 0 0-0 0 0 0-0 0 0 0-0 0 0 0-0 0 0 0-0 0 0 0-0 0 0 0-0 0

Consecutive Games	Current	Lon
Consecutive Games Played	-	
Without Fouling Out	10	10
Scoring A Point	-	
At Least One Three-Pointer	-	
One Turnover or Less	10	10

^{* -} Denotes an active streak

TRISTON BRO	UGHTON CARI	EER STATISTICS
-------------	-------------	----------------

<u>IKI3</u>	<u>ION DI</u>	<u>KUUUHIU</u>	<u>n Caree</u>	K DIA	1121162														
Year	G-GS	MinAvg.	FG-FGA	Pct.	3P-3PA	Pct.	FT-FTA	Pct.	OR	DR	Reb	Avg.	PF-D	ΑT	TO	BS	ST	Pts	Avg.
20-21	4-0	3-0.8	0-0	.000	0-0	.000	0-0	.000	0	0	0	0.0	0-0	0	0	0	0	0	0.0
21-22	4-0	7-1.8	0-4	.000	0-1	.000	0-0	.000	0	1	1	0.3	2-0	1	0	0	0	0	0.0
22-23	2-0	3-1.5	0-0	.000	0-0	.000	0-0	.000	0	0	0	0.0	1-0	0	0	0	0	0	0.0
TOTAL	10-0	13-1.3	0-4	.000	0-1	.000	0-0	.000	0	- 1	- 1	0.1	3-0	1	0	0	0	0	0.0



GAME 1

No. 19 San Diego State 80 Cal State Fullerton 57

Nov. 7, 2022 | San Diego, Calif. Steve Fisher Court at Viejas Arena | Att: 11,923

SAN DIEGO - Darrion Trammell hit three 3-pointers during a 29-10 run to open the second half and finished with 18 points for No. 19 San Diego State, which beat Cal State Fullerton 80-57 Monday night to begin one of the most eagerly anticipated seasons in school history.

Fellow newcomer Jaedon LeDee and Lamont Butler scored 11 points apiece and Nathan Mensah had 10 for the Aztecs, who won their 10th straight opener and their 17th in 18 seasons.

Vincent Lee scored 11 and Jalen Harris 10 for the Titans, the defending Big West Conference champions.

SDSU was the preseason pick to win the Mountain West Conference and Trammell was selected preseason newcomer of the year.

"I just play basketball," Trammell said. "All the accolades are nice but I came here to win. I have bigger things on my mind, tournament dreams. I'm all about the team."

Trammell made a 3-pointer to open the game. The Titans stayed close throughout the first half and the Aztecs made only two shots in the last five minutes to lead 32-25 at halftime.

But SDSU came to life in the opening minutes of the second half. Trammell hit a 3 and Keshad Johnson and Matt Bradley had slam dunks for a 44-29 lead that prompted the Titans to call a timeout. SDSU continued to pour it on with two more 3-pointers from Trammell and 3s from Butler and Micah Parrish. The Aztecs pushed the lead to 61-35 with 11:25 to go.

"We can wear teams down," Trammell said. "We've got a very deep team. Everyone has their own thing that they do. That's definitely going to carry us deep all year."

San Diego State coach Brian Dutcher said the Aztecs had too many turnovers in the first half so he called more set plays in the second half to get them into a pattern.

"I don't want to do that. I want to run, I want to play free and I want them to make better decisions on the break," Dutcher said. "I think that will come as the season goes on.

Cal State Ful		3FG	FT	R	F	TP	Α	TO.	S	В	MP
Lee *	3-5	0-0	5-6	5	3	11	2	1_	0	_1_	27
Harris *	5-11	0-2	0-1	0	3	10	1	4	1	0	26
Jones *	2-8	2-5	3-3	2	3	9	0	4	0	0	31
Wrightsell Jr. *	3-10	0-6	2-2	3	2	8	1	5	0	0	28
San Antonio *	1-2	0-0	0-0	3	5	2	1	1	0	0	27
Eaton	2-4	0-1	0-0	3	_1_	4	1	1_	1	0	14
Wade	1-4	0-2	1-1	7	_1_	3	0	1_	0	2	22
Bastian	1-1	0-0	1-2	1	1	3	0	0	2	0	9
<u>Doumbia</u>	0-0	0-0	1-2	1	1	1	0	_1_	1	0	4
Carper	2-6	2-6	0-0	_1_	0	6	0	0	1	0	9
Blackmore	0-0	0-0	0-0	0	0	0	0	0	0	0	3
TEAM				5				0			
Totals	20-51	4-22	13-17	31	20	57	6	18	6	3	200
San Diego St	ate FG	3FG	FT	R	F	TP	Α	TO	s	В	MP
Johnson *	1-4	0-1	2-4	3	-i	4	2	1	0	0	17
Mensah *	5-6	0-0	0-0	6	3	10	0	0	1	1	23
Butler *	5-10	1-4	0-0	3	3	11	6	1	4	0	23
Trammell *	6-7	4-5	2-2	2	1	18	1	2	3	0	24
Bradlev *	2-7	0-2	4-4	4	2	8	2	1	1	0	23
LeDee	4-9	0-1	3-6	4	1	11	3	1	1	0	18
Seiko	1-1	1-1	3-3	1	1	6	1	0	0	0	16
Parrish	1-3	1-1	2-2	0	0	5	2	- 1	1	0	21
Arop	1-1	0-0	0-2	1	2	2	0	1	1	0	10
Saunders	0-2	0-2	0-0	0	- 1	0	0	- 1	0	0	9
Byrd	1-1	0-0	0-0	0	0	2	0	0	0	0	3
Barnett	0-0	0-0	0-0	_1_	0	0	1	2	0	0	4
Johnson Jr.	0-0	0-0	0-0	0	1	0	0	0	0	0	4
Alger	1-1	1-1	0-0	0	0	3	0	0	0	0	2
Ty. Broughton	0-0	0-0	0-0	0	0	0	0	1_	0	0	2
Tr. Broughton	0-0	0-0	0-0	0	0	0	0	0	0	0	2
TEAM				5				0			
Totals	28-52	8-18	16-23	30	16	80	18	12	12	1	200

Halftime: San Diego State 32, Cal State Fullerton 25. FG%: San Diego State 42.3, Cal State Fullerton 40.7. 3FG%: San Diego State 25.0, Cal State Fullerton 0.0. FT%: Cal State Fullerton 100, San Diego State 66.7. Officials: John Higgins, Mike Reed, Tommy Johnson. Technicals: none.



GAME 2

No. 19 San Diego State 82 Brigham Young 75

Nov. 11, 2022 | San Diego, Calif. Steve Fisher Court at Viejas Arena | Att.: 12,414

SAN DIEGO - Jaedon LaDee scored 26 points and Darrion Trammell added 21 to help No. 19 San Diego State beat rival BYU 82-75 on Friday night.

San Diego State led by two with 2 minutes left when Trammell hit a 3-pointer with the shot clock winding down to almost zero. BYU then respond to get back within two with 83 seconds left.

LaDee sealed the game with a layup that gave the Aztecs a fivepoint lead.

Spencer Johnson scored 17 points and Rudi Williams added 15 for BYU.

After a lackluster opening half, the Aztecs turned up their offense in the back-and-forth second half, but were unable to solve BYU's aggressive defense until the final minutes.

"I don't know if it was poetry, but it was hard-fought basketball," said Aztecs coach Brian Dutcher. "We've worn teams down in the first couple of games. We continue to play hard, even though we don't play great all the time. We just made enough plays to get a win today."

For BYU, San Diego State proved to be "a different animal" than Idaho State, the Cougars' season-opening opponent last Monday, reflecting Pope's post-game warning to his team after that tight five-point win.

Last Monday, when San Diego State opened its season with a convincing 80-57 win at home over Cal State Fullerton, 14 of its roster players saw action. That wasn't the case against BYU, as Dutcher went with his core starting lineup, with only four subs coming off the heach

The Aztecs more than lived up to their preseason billing as a Top 20 team, which gave their raucous 2,500-strong student cheering section known as "The Show" plenty to cheer and jeer about.

Despite the loss, the Cougars retain a 50-26 overall advantage against SDSU. A year from now, the two teams are scheduled to meet in a non-conference game after BYU's move to the Big 12, ending 11 seasons in the WCC.

Friday night's first half ended with BYU holding a 4-point lead, 40-36 lead.

BIG PICTURE

San Diego State: The Aztecs are widely favored to win the league title again under sixth-year coach Brian Dutcher.

Brigham Y	oung/	FG	3FG	FT	R	F	TP	Α	TO	S	В	MP
George	*	4-7	2-3	1-1	6	4	- 11	2	2	1	0	30
Traore	*	5-6	0-0	4-4	4	4	14	_1_	2	0	_1_	24
Robinson	*	2-10	1-7	0-0	3	5	5	0	1	0	1	20
Williams	*	6-12	1-5	2-4	4	1	15	3	8	3	0	29
<u>Johnson</u>	*	7-11	3-5	0-0	7	2	17	_1_	2	0	0	33
<u>Waterman</u>		0-1	0-0	1-2	1	3	1	0	0	0	0	10
Ally Atiki		1-5	0-0	1-3	4	2	3	0	0	0	2	16
Stewart		1-6	1-5	1-2	1	3	4	1	1	1	0	12
<u>Hall</u>		1-2	0-0	0-0	1	2	2	2	4	0	0	15
Saunders		1-1	1-1	0-0	3	0	3	0	0	0	0	
TEAM					3				0			
Totals	2	8-61	9-26	10-16	37	26	75	10	20	5	4	200
San Diego	State	FG FG	3FG	FT	R	F	TP	Α	TO	s	В	MP
Johnson	*	2-3	0-0	0-0	2	2	4	0	0	0	0	7
Mensah	*	4-6	0-0	6-8	10	2	14	_1_	1_	4	3	28
Butler	*	2-4	1-2	0-0	2	4	5	4	4	6	0	23
Trammell											•	35
n II	*	6-13	3-5	6-8	3	1	21	4	1_	1	0	<u> </u>
Bradley	*	6-13 3-16	3-5 0-1	6-8 0-0	3 4	<u>1</u>	21 6	2	1 0	1 0	0	29
<u>Seiko</u>						2		2	0			29 16
		3-16	0-1	0-0	4	2	6	2	0	0	0	29
Seiko		3-16 0-1	0-1 0-1	0-0 0-0 7-11 7-8	4	2 3 3 0	6 0 23 7	2	0	0	0	29 16
Seiko LeDee		3-16 0-1 8-16	0-1 0-1 0-2	0-0 0-0 7-11	4 2 6	3	6 0 23	2 1 0	0 0 3	0 0	0 0 1	29 16 29
Seiko LeDee Parrish		3-16 0-1 8-16 0-3	0-1 0-1 0-2 0-2	0-0 0-0 7-11 7-8	4 2 6 2	2 3 3 0	6 0 23 7	2 1 0 2	0 0 3	0 0 1 3	0 0 1	29 16 29 19

Halftime: Brigham Young 40, San Diego State 36. FG%: Brigham Young 45.9, San Diego State 40.0. 3FG%: Brigham Young 34.6, San Diego State 28.6. FT%: San Diego State 70.3, Brigham Young 62.5. Officials: David Hall, Randy McCall, Verne Harris. Technicals: none.



GAME 3 No. 17 San Diego State 74

Nov. 15, 2022 | Stanford, Calif. Maples Pavilion | Att.: 3.945

Stanford 62

STANFORD, Calif. — Jaedon LeDee scored 10 of his 14 points in the first half and No. 17 San Diego State beat Stanford for the first time. 74-62 on Tuesday night.

The Aztecs (3-0) never trailed to improve to 1-4 in the series. "We play pretty hard against anybody we play," San Diego State coach Brian Dutcher said. "I told them that we're on a really hard five-game stretch — BYU at home, Stanford at home and then three in Maui. Let's see how we do, if we're ready for that kind of challenge."

Lamont Butler had 11 points and six assists and Keshad Johnson added 11 points for the Aztecs.

Spencer Jones led Stanford (1-2) with 15 points, six rebounds and three blocks. Harrison Ingram had 11 points.

"We knew coming in it would be a battle and we'd have to play our A game to be able to get there," Stanford coach Jerod Haase said. "I don't think we played our A game but I also think that they certainly deserve a lot of credit for playing really well."

San Diego State had a 10-0 run early to open a 17-5 advantage and led by 17 in the first half.

Stanford closed the half on a 6-0 spurt to cut it to 41-30. The Cardinal later had a 10-2 run to get within six with 10:10 remaining, but the Aztecs answered with a 16-6 surge to put it out of reach.

"We kind of jumped on them in that first half a little bit and then they kind of fought back, as I thought," LeDee said. "We knew that they were going to fight back. They're at home. They're talented. It's just a little adversity for us. But we just kept wearing them down."

San Diego State scored 21 points off 17 Stanford turnovers. The Aztecs shot 51% from the field, making 8 of 21 3-point attempts. "I was most pleased that our point guards had 12 assists and one turnover," Dutcher said. "That kind of play from the point guard position will get you wins."

BIG PICTURE

The Aztecs were victorious in their first road game of the season, fighting off every Stanford run in the second half. San Diego State displayed its depth and balance offensively, along with its usual tenacious defense. The Aztecs showed why they were picked first in the preseason Mountain West poll.

San Diego	510	ite FG	316	- H	K	t_	I۲	A	10	٥.	R	MP
Johnson	*	5-8	1-3	0-1	2	1	-11	0	1	1	0	24
Mensah	*	1-2	0-0	0-1	6	2	2	0	3	0	0	22
Butler	*	3-5	2-3	3-4	0	3	-11	6	0	1	1	28
Trammell	*	0-5	0-2	6-7	3	6	6	6	1_	4	0	29
Bradley	*	3-10	1-5	0-0	5	4	7	0	2	0	_1_	22
<u>Seiko</u>		2-3	2-3	2-2	3	1	8	1	1	0	0	22
<u>Parrish</u>		3-7	2-5	1-1	2	4	9	0	0	0	0	18
LeDee		6-8	0-0	2-2	4	2	14	0	1	0	0	22
Arop		3-3	0-0	0-0	0	4	6	2	1	3	0	12
TEAM					2				1			
Totals		26-51	8-21	14-18	27	21	74	15	11	9	2	200
Stanford		FG	3FG	FT	R	F	TP	Α	TO	S	В	MP
Stanford Keefe	*	FG 3-5	3FG 0-0	FT 3-5	R 4	F 2	TP 9	A	TO 2	S	B	MP 24
	*											
Keefe		3-5	0-0	3-5	4	2	9	0	2	0	0	24
Keefe Angel	*	3-5 3-5	0-0 0-2	3-5 3-4	4	2	9 9	0	2	0	0	24 28
Keefe Angel Ingram	*	3-5 3-5 4-9	0-0 0-2 1-3	3-5 3-4 2-2	4 4	2 2 5 4 3	9 9 11 1 0	0 1 2	3 3	0 0	0 0 1	24 28 32
Keefe Angel Ingram O'Connell	*	3-5 3-5 4-9 0-2	0-0 0-2 1-3 0-2	3-5 3-4 2-2 1-2	4 4 4 2	2 2 5 4	9 9 11 1	0 1 2 1	2 3 3 2	0 0 0	0 0 1 0	24 28 32 22
Keefe Angel Ingram O'Connell Jones	*	3-5 3-5 4-9 0-2 0-4	0-0 0-2 1-3 0-2 0-1	3-5 3-4 2-2 1-2 0-1	4 4 4 2 3	2 2 5 4 3	9 9 11 1 0	0 1 2 1 3	2 3 3 2 2	0 0 0 1	0 0 1 0	24 28 32 22 27
Keefe Angel Ingram O'Connell Jones Silva	*	3-5 3-5 4-9 0-2 0-4 2-5	0-0 0-2 1-3 0-2 0-1 0-1	3-5 3-4 2-2 1-2 0-1 1-1	4 4 4 2 3 0	2 2 5 4 3	9 9 11 1 0 5	0 1 2 1 3 2	2 3 3 2 2 2	0 0 0 1 1	0 0 1 0 0	24 28 32 22 27 16
Keefe Angel Ingram O'Connell Jones Silva Jones	*	3-5 3-5 4-9 0-2 0-4 2-5 4-15	0-0 0-2 1-3 0-2 0-1 0-1 2-7	3-5 3-4 2-2 1-2 0-1 1-1 5-7	4 4 4 2 3 0 6	2 2 5 4 3 3	9 9 11 1 0 5 15	0 1 2 1 3 2	2 3 3 2 2 2 2	0 0 0 1 1 0	0 0 1 0 0 0	24 28 32 22 27 16 26
Keefe Angel Ingram O'Connell Jones Silva Jones Raynaud	*	3-5 3-5 4-9 0-2 0-4 2-5 4-15 3-5	0-0 0-2 1-3 0-2 0-1 0-1 2-7	3-5 3-4 2-2 1-2 0-1 1-1 5-7 1-2	4 4 4 2 3 0 6 3	2 2 5 4 3 3	9 9 11 1 0 5 15 7	0 1 2 1 3 2 1 0	2 3 3 2 2 2 2 0	0 0 0 1 1 0	0 0 1 0 0 0 3	24 28 32 22 27 16 26
Keefe Angel Ingram O'Connell Jones Silva Jones Raynaud Murrell	*	3-5 3-5 4-9 0-2 0-4 2-5 4-15 3-5	0-0 0-2 1-3 0-2 0-1 0-1 2-7 0-1 1-1	3-5 3-4 2-2 1-2 0-1 1-1 5-7 1-2	4 4 2 3 0 6 3	2 2 5 4 3 3	9 9 11 1 0 5 15 7	0 1 2 1 3 2 1 0	2 3 3 2 2 2 2 0	0 0 0 1 1 0	0 0 1 0 0 0 3	24 28 32 22 27 16 26

Halftime: San Diego State 41, Stanford 30. FG%: San Diego State 59.3, Stanford 40.7. 3FG%: San Diego State 59.3, Stanford 40.7. 3FG%: San Diego State 100.0, Stanford 85.7. Officials: Tony Padilla. Mike Reed. Greaory Nixon. Technicals: none.



GAME 4

No. 17 San Diego State 88 Ohio State 77

Nov. 21, 2022 | Lahaina, Maui Lahaina Civic Center| Att.: 2,400

LAHAINA, Maui — Matt Bradley scored 18 points before fouling out in the final minutes and helped No. 17 San Diego State rally from a slow start to beat Ohio State 88-77 Monday night in the first round of the Maui Invitational.

Lamont Butler and Micah Parrish had 15 points apiece and Adam Seiko added 14 for the Aztecs (4-0).

Sean McNeil scored 20 of his 22 points in the second half for Ohio State (3-1), which was playing away from Columbus for the first time this season. Brice Sensabuagh scored 17 and Bruce Thornton 13.

Ohio State threatened to turn the momentum three times in the final minutes but the Aztecs answered each time.

Tanner Holden made a dunk and was fouled by Bradley, which was determined to be flagrant. He made both free throws to pull the Buckeyes to 80-72. Sensabaugh made one of two free throws for the Buckeyes before Parrish drained a 3 to give the Aztecs a double-digit lead.

Bradley fouled out with 2:53 left and Thornton made both free throws to pull the Buckeyes to 83-75.

Darrion Trammell of SDSU then made two free throws with 1:49 left.

In a crazy sequence with more than 13 minutes left, the Buckeyes closed within four points but then saw SDSU extend the lead back to double digits. Sensabaugh made a 3-pointer and there was a foul away from the play allowing the Buckeyes to keep the ball, and McNeil made a jumper to pull OSU to 51-47.

But the Aztecs came back to score eight points in less than a minute to jump ahead 59-47. Parrish had consecutive 3s and Butler had a steal and fed Aguek Arop for a layup. The Aztecs extended the run to 17-5 on a 3-pointer by Seiko.

Bradley made 4 of 6 3-pointers, including one to start the second half for a 40-26 lead. He scored 10 points in the first half, when the Aztecs missed their first eight shots and fell behind 5-0 before Seiko made a jumper about five minutes in to get SDSU on the board. Bradley began to heat up, including hitting two 3-pointers.

Seiko and Lamont Butler also hit big 3s to help the Aztecs to a 37-26 halftime lead.

GAME 5



No. 14 Arizona 87 No. 17 San Diego State 70

Nov. 22, 2022 | Lahaina, Maui Lahaina Civic Center| Att.: 2,400

LAHAINA, Maui — Courtney Ramey and Kerr Kriisa scored 21 points apiece and No. 14 Arizona pulled away in the second half to beat 17th-ranked San Diego State 87-70 on Tuesday night in the semifinals of the Maui Invitational.

Arizona (5-0) will play No. 10 Creighton in Wednesday's championship game. San Diego State will take on No. 9 Arkansas in the consolution finals

Azuola Tubelis had all 14 of his points in the first half and Ramey scored 12 for Arizona. A twisting layup by Tubelis on an alley-oop pass gave the Wildccats a 31-15 lead at 5:06 before intermission. Darrion Trammell hit a 3-pointer for San Diego State and turned two steals into layups to help the Aztecs close out the half on an 18-6 run to get within 37-33.

Keshad Johnson had two rebound baskets and a three-point play dunk and San Diego State used a 9-3 spurt to grab a 42-40 lead just 2:40 into the second half. It was the Aztecs first and only lead of the game.

Pelle Larsson sank a 3-pointer, Trammell missed a 3 and Oumar Ballo followed with a three-point play to put Arizona up 46-42. The Wildcats upped their lead to 10 on a Ballo free throw with 11:43 remaining and pushed it to 71-56 on a Cedric Henderson jumper with 6:58 left to play.

Ramey, a graduate transfer from the University of Texas, hit all five of his 3-point shots in his second game with Arizona. Kerr added five assists. Ballo finished with 12 points and nine rebounds before fouling out. Henderson scored 10.

Trammell topped San Diego State with 21 points. Micah Parrish scored 10.

Arizona, which came in leading the nation shooting 62.9% from the floor, shot 58.6% against the Aztecs and made 9 of 20 from beyond the arc. SDSU shot 38% overall and made only 3 of 19 from distance



GAME 6

No. 9 Arkansas 78 No. 17 San Diego State 74

Nov. 23, 2022 | Lahaina, Maui Lahaina Civic Center| Att.: 2,400

LAHAINA, Maui - Trevon Brazile had 20 points and nine rebounds off the bench, Ricky Council scored 19 points, and No. 9 Arkansas defeated No. 17 San Diego State 78-74 in overtime on Wednesday night to take third place at the Maui Invitational.

Kamani Johnson's two-handed follow of a missed layup tied the game as time ran out in regulation. In overtime, a 3-pointer by Darrion Trammell gave the Aztecs a 70-69 lead with 3:56 left but Council countered with a jumper that gave the Razorbacks a lead they would not surrender. In the final seconds, the Aztecs' Matt Bradley missed a potential tying layup with 3 seconds left and Johnson made a pair of free throws to seal the win.

San Diego State had a couple of chances to wrap up a win in the final minute or so of regulation. Bradley's reverse layup gave the Aztecs a 65-63 lead with 1:02 remaining and Adam Seiko added two free throws for a 67-63 lead with 17 seconds left. But the Aztecs' Lamont Butler fouled Anthony Black, who made both free throws, then the Razorbacks trapped the inbounds pass and Brazile came up with a steal. A few seconds later, Johnson followed a miss by Black and the game went to overtime.

Bradley scored 23 points, making 9 of 20 shots and grabbing seven rebounds for the Aztecs (4-2). Trammell scored 13 points and Keshad Johnson added 10 points with seven rebounds.

Black finished with 15 points for Arkansas (5-1).

The teams combined to miss their first 17 3-point attempts before Brazile hit one for Arkansas with 19:41 left in the game. Arkansas finished 3 for 17 from distance and San Diego State made 2 of 18.

Despite the rough 3-point shooting, Arkansas managed to shoot 40% from the field and San Diego State finished at 43.5%.

Ohio State		FG	3FG	FT	R	F	TP	Α	TO	S	В	MP
Sueing	*	3-11	0-1	0-0	6	2	6	1	1	1	1	23
Key	*	3-8	0-0	1-1	3	4	7	1	0	0	1	21
Thorton	*	4-8	2-5	3-3	3	5	13	3	1	2	0	25
McNeil	*	9-14	3-7	1-1	2	3	22	_1_	_1_	0	0	31
Likekele	*	0-5	0-1	2-2	5	_1_	2	_1_	3	0	0	29
<u>Sensabaugh</u>		5-10	2-4	5-6	5	_1_	17	0	1	0	1	24
Holden		1-3	0-1	2-2	3	1	4	1	0	0	0	23
Gayle Jr.		1-5	0-3	0-0	0	_1_	1_	2	1	_1_	0	11
Okpara		2-2	0-0	0-0	2	0	4	0	1	0	1	12
TEAM					5				0			
Totals		28-66	7-22	14-15	34	20	77	9	8	4	4	200
San Diego	Sto	ite FG	3FG	FT	R	F	TP	Α	TO	s	В	MP
San Diego Johnson	Sto	ite FG 2-4	3FG 0-1	FT 2-3	R 5	<u>F</u>	TP 6	A 2	TO	S	B	MP 21
	Sto *											
Johnson	*	2-4	0-1	2-3	5	1	6	2	0	0	0	21
Johnson Mensah	*	2-4 1-3	0-1 0-0	2-3 0-0	5 5	1 2	6 2	2	0	0	0	21 23
Johnson Mensah Butler	*	2-4 1-3 6-12	0-1 0-0 1-3	2-3 0-0 2-2	5 5 2	1 2	6 2 15	2 0 3	0 1 0	0 0 1	0 4 0	21 23 31
Johnson Mensah Butler Trammell	* * *	2-4 1-3 6-12 1-8	0-1 0-0 1-3 0-3	2-3 0-0 2-2 4-6	5 5 2 2	1 2 2	6 2 15 6	2 0 3 4	0 1 0	0 0 1	0 4 0 0	21 23 31 23
Johnson Mensah Butler Trammell Bradley	* * *	2-4 1-3 6-12 1-8 6-11	0-1 0-0 1-3 0-3 4-6	2-3 0-0 2-2 4-6 2-2	5 5 2 2 1	1 2 2 1 5	6 2 15 6 18	2 0 3 4	0 1 0 1 2	0 0 1 1 0	0 4 0 0	21 23 31 23 18
Johnson Mensah Butler Trammell Bradley Seiko	* * *	2-4 1-3 6-12 1-8 6-11 5-6	0-1 0-0 1-3 0-3 4-6 2-3	2-3 0-0 2-2 4-6 2-2 2-2	5 5 2 2 1 5	1 2 2 1 5	6 2 15 6 18 14	2 0 3 4 1 0	0 1 0 1 2	0 0 1 1 0 0	0 4 0 0 0	21 23 31 23 18 21
Johnson Mensah Butler Trammell Bradley Seiko Parrish	* * *	2-4 1-3 6-12 1-8 6-11 5-6 6-8	0-1 0-0 1-3 0-3 4-6 2-3 3-5	2-3 0-0 2-2 4-6 2-2 2-2 0-1	5 5 2 2 1 5 5 5	1 2 2 1 5	6 2 15 6 18 14 15	2 0 3 4 1 0	0 1 0 1 2 1 0	0 0 1 1 0 0	0 4 0 0 0 0	21 23 31 23 18 21 22
Johnson Mensah Butler Trammell Bradley Seiko Parrish LeDee	* * *	2-4 1-3 6-12 1-8 6-11 5-6 6-8 2-6	0-1 0-0 1-3 0-3 4-6 2-3 3-5 0-0	2-3 0-0 2-2 4-6 2-2 2-2 0-1 2-2	5 5 2 2 1 5 5	1 2 2 1 5	6 2 15 6 18 14 15 6	2 0 3 4 1 0	0 1 0 1 2 1 0	0 0 1 1 0 0 0	0 4 0 0 0 0 0	21 23 31 23 18 21 22 20

Halftime: San Diego State 37, Ohio State 26. FG%: San Diego State 50.8, Ohio State 42.4. 3FG%: San Diego State 47.6, Ohio State 42.4. FT%: Ohio State 93.3, San Diego State 80.0. Officials: Jeff Clark, Lee Cassell, Tommy Morissey. Technicals: none.

San Diego	Stat	e FG	3FG	FT	R	F	TP	Α	TO	S	В	MP
Johnson	*	3-6	0-0	2-3	5	2	8	0	1	0	0	16
Mensah	*	3-3	0-0	3-4	7	2	9	0	0	2	1	24
Butler	*	2-8	0-2	0-0	0	4	4	1	5	1	0	25
Trammell	*	6-16	1-7	8-9	2	4	21	2	1	3	0	30
Bradley	*	1-8	0-2	3-4	3	2	5	0	2	0	0	22
Seiko		1-2	0-1	0-0	1	0	2	0	0	1	0	21
Parrish		4-7	2-5	0-0	4	2	10	0	2	- 1	0	24
LeDee		1-7	0-0	3-4	3	2	5	1	1	3	0	14
Arop		3-4	0-1	0-0	3	1	6	0	1	0	0	18
Saunders		0-2	0-1	0-0	0	1	0	0	0	0	0	4
TEAM					3				0			
Totals		24-63	3-19	19-24	30	20	22	70	4	11	1	200

Arizona		FG	3FG	FT	R	F	TP	Α	TO	S	В	MP
Tuebelus	*	6-8	0-0	2-2	7	4	14	1	4	0	2	27
Ballo	*	5-6	0-0	2-5	9	5	12	2	2	2	1	29
Ramey	*	8-12	5-5	0-0	6	4	21	- 1	- 1	1	0	27
Larrson	*	3-6	1-3	0-0	5	3	7	3	3	0	0	31
Krissa	*	6-14	3-10	6-6	4	0	21	5	5	1	0	32
Henderson		5-9	0-2	0-1	2	2	10	2	1	0	0	27
Bal		0-1	0-0	0-0	3	2	0	2	2	1	1	14
Veesaar		1-2	0-0	0-0	- 1	- 1	2	0	0	1	0	10
Boswell		0-0	0-0	0-0	0	1	0	1	0	0	0	3
TEAM					4				0			
Totals		34-58	9-20	10-14	41	22	87	16	19	6	4	200

Halftime: Arizona 37, San Diego State 33. FG%: Arizona 58.6, San Diego State 38.1. 3FG%: Arizona 45.0, San Diego State 15.8. FT%: San Diego State 79.2, Arizona 71.4. Officials: Jeff Clark. Rob Rilev. Jeb Hartness. Technicals: none.

San Diego	Sta	ite FG	3FG	FT	R	F	TP	Α	TO.	S	В	MP
Johnson	*	4-6	0-1	2-3	7	5	10	- 1	1	0	- 1	35
Mensah	*	1-2	0-0	0-0	4	5	2	- 1	2	- 1	0	11
Butler	*	3-9	0-1	3-5	2	2	9	0	3	1	0	21
Trammell	*	5-13	1-4	2-2	2	0	13	2	2	2	0	33
Bradley	*	9-20	1-7	4-5	7	1	23	1	1	3	0	35
LeDee		2-4	0-0	2-2	- 1	3	6	0	0	0	0	15
Seiko		0-1	0-1	2-2	2	- 1	2	1	3	- 1	0	16
Parrish		0-4	0-4	2-2	_1_	2	2	1_	2	1	0	28
Arop		3-3	0-0	1-2	3	4	7	1	0	0	1	28
TEAM					4				1			
Totals		27-62	2-18	18-23	34	23	74	8	15	9	2	225

Arkansas		FG	3FG	FT	R	F	TP	Α	TO	S	В	MP
Walsh	*	3-7	0-2	1-2	5	4	7	2	1	0	1	33
Mitchell	*	0-0	0-0	2-2	3	- 1	2	0	0	1	0	- 11
Black	*	3-11	0-2	9-10	5	2	15	1	4	1	0	39
Council IV	*	6-19	0-3	7-11	3	3	19	4	3	2	0	41
Davis	*	1-4	0-2	0-0	2	0	2	1	1	0	0	17
Brazile		6-14	3-8	5-8	9	3	20	0	1	2	0	40
Mitchell		3-3	0-0	0-0	3	3	6	0	1	0	2	14
Graham		0-0	0-0	0-0	0	0	0	0	0	0	0	2
Dunning Jr.		0-0	0-0	0-0	0	- 1	0	0	- 1	1	0	8
Johnson		2-2	0-0	3-5	7	3	7	0	1	2	0	19
TEAM					3				3			
Totals		24-60	3-17	27-38	40	20	78	8	16	9	3	225

Halftime: San Diego State 35, Arkansas 26. FG%: San Diego State 43.5, Arkansas 40.0.
3FG%: Arkansas 17.6, San Diego State 11.1. FT%: San Diego State 78.3, Arkansas 71.1.
Officials: Terry Oglesby, Byron Jarrett, Jeb Hartness. Technicals: Matt Bradley (San Diego State)



GAME 7

No. 24 San Diego State 72 UC Irvine 69

Nov. 29, 2022 | San Diego, Calif. Steve Fisher Court at Viejas Arena | Att.: 12,414

SAN DIEGO — Micah Parrish hit a 3-pointer from the left corner with 2.4 seconds left to give host No. 24 San Diego State a come-from-behind 72-69 win over UC Irvine on Tuesday night.

"I knew it was good," Parrish said of his winning shot. "As soon as it left my hand, I looked away. I looked back and I saw it was in."

Nathan Mensah scored 18 points to lead the Aztecs (5-2), who came into the game looking to rebound after consecutive defeats to Arizona and Arkansas at the Maui Invitational last week.

"Players are just tired from the flight. It is a long trip," Mensah said of the journey back from Hawaii and having to face a tough Anteaters squad. "It was not just a hangover from Maui but also we played good competition in UC Irvine."

DJ Davis scored 28 points to lead the Anteaters (6-2), who had a three-game winning streak snapped.

"UC Irvine's guards are dynamic," San Diego State coach Brian Dutcher said. "You go out there to take away the three away, you can't give him (Davis) the three."

Davis was 4-for-6 on threes despite the attempt by the Aztecs defense to limit his perimeter shots.

"He shot so far away I couldn't believe it," Dutcher said of Davis.
"So you are going to give him angles. You are guarding him 30 feet from the hoop and he is going to get by you."

It was a tight game throughout, especially in the second half when the lead see-sawed between the teams. San Diego State maintained a small advantage throughout the first half and lead 32-30 at the break.

"The first game after Hawaii is always tough. I have been around long enough to know that. It's super tough when you schedule a team that is 6-1 and playing really good basketball," Dutcher said. "We made a lot of mistakes in the first half. Offensively too careless with the ball."

Matt Bradley had 14 points for the Aztecs and had the crucial assist to Parrish for the game-winner.

"Matt is one of the best passers on the team. I know last year he led the team in assists and he doesn't get enough credit for that," Parrish said. "He is a brilliant passer when he doesn't have a shot." San Diego State shot 6-for-21 for three-point shooting but hit several huge threes in the final minutes, which clinched the win.

UC Irvine		_FG	3FG	FT	R	F	TP	Α	TO	S	В	MP
Tillis	*	3-6	1-2	0-0	8	1	7	1	2	3	0	21
Leuchten	*	0-2	0-1	0-0	5	3	0	0	- 1	0	0	20
Baker	*	6-11	2-4	0-0	1	4	14	0	2	1	0	23
Crockrell II	*	2-5	0-0	0-0	1	1	4	2	1	0	0	23
Davis	*	9-17	4-6	6-7	2	2	28	2	4	2	0	31
Keeler		3-4	0-0	2-2	2	2	8	0	0	0	1	16
McBirney-Gri	ffin	0-0	0-0	0-0	0	0	0	_1_	0	0	0	5
Butler		0-2	0-1	0-0	- 1	0	0	1	0	0	0	12
Hohn		0-4	0-1	4-5	5	1	4	4	3	1	0	17
Hutchison		1-1	0-0	0-0	2	2	0	0	0	0	0	7
Henry		1-3	0-1	0-0	_1_	1	2	2	1	0	0	14
Ujadughele		0-1	0-1	0-0	0	2	0	0	0	0	0	12
TEAM					3				2			
Totals	2	5-56	7-17	12-14	31	19	69	13	16	7	1	200
San Diego S			3FG	FT	R	F	TP	Α_	TO.	S	В	MP
Johnson	*	3-5	1-3	3-6	4	3	10	1	2	1_	1	26
Mensah	*	7-11	0-0	4-6	6	2	18	0	2	1_	_1_	26
Butler	*	3-7	0-3	0-0	4	4	6	4	1	3	1	30
Trammell	*	3-8	1-3	0-0	_1_	3	7	5	3	_1_	0	31
Bradley	*	5-12	1-5	3-4	6	_1_	14	2	4	1_	0	24
Parrish		3-7	2-3	1-2	5	_1_	9	0	2	_1_	0	21
LeDee		0-2	0-1	0-0	3	0	0	3	0	0	0	13
Arop		1-2	0-0	0-0	3	1	2	0	0	0	0	12
Seiko		2-4	1-3	1-2	0	0	6	1	0	1	0	17
TEAM					2				0			
Totals												

Halftime: San Diego State 32, UC Irvine 30. FG%: UC Irvine 43.5, San Diego State 38.7. 3FG%: UC Irvine 50.0, San Diego State 21.4. FT%: UC Irvine 75.0, San Diego State 55.6. Officials: Gerry Pollard, Keith Kimble, Larry Spaulding. Technicals: DJ Davis, Pierre Cockrell II (UC Irvine)



GAME 8

No. 24 San Diego State 95 Occidental 57

Dec. 2, 2022 | San Diego, Calif. Steve Fisher Court at Viejas Arena | Att.: 12,115

SAN DIEGO - Adam Seiko scored 20 points, including six 3s, to lead No. 24 San Diego State over Division III Occidental 95-57 on Friday night.

The Aztecs (6-2) hit 19 of 37 shots from 3-point range. They won their second in a row after consecutive defeats to Arizona and Arkansas at the Maui Invitational.

"We found our mission, we were moving the ball around. It was good to see it go in for everybody," Seiko said. "We put that (Maui Invitational losses) behind us. ...We want to just get better from here on out."

San Diego State did not use regulars Aguek Arup (knee) and Darrion Trammell (hamstring).

"We sat them intentionally, they could have both played if we needed them," coach Brian Dutcher said. "We tried to get them extra rest leading into Monday because Monday will be a difficult game (hosting Troy)."

Occidental (2-3) trailed 30-18 with 7:40 left in the first half. The Aztecs then broke loose and led 59-29 at the break.

"It was the first zone we have seen all year," Dutcher said.
"So that is good because Troy plays some zone and they will zone
us on Monday."

Seven players for the Aztecs hit 3s, including four for Micah Parrish. Dutcher said his team needs to hit seven 3s a game in the Mountain West Conference on average.

Against Occidental, the Aztecs were hitting 3s in bunches, including 13 for 22 in the first half.

"It's fun to see the basketball go in and to make 19 3s, I think it was an arena record ... 26 assists, everybody that played scored a basket," Dutcher said. "I thought Matt Bradley was absolutely sensational."

Bradley had nine points and dished out eight assists.

"Matt moved it freely, he got everybody sharing the ball," Dutcher said. "He is by far our best playmaker so when he is playing like that everybody gets involved."

Aiden Williams scored 14 points for the overmatched Tigers.

Occidental		FG	3FG	FI	R	<u>F</u>	<u>IP</u>	A	10	_ S	B	<u> MP</u>
Hollerich	*	6-10	0-2	0-0	5	1	12	3	4	0	1	27
Hakl	*	2-4	0-0	0-0	2	2	4	1	3	3	0	22
Cassidy	*	1-2	0-0	0-0	1	0	2	2	_1_	1	1	16
Shipp	*	5-11	1-3	0-0	2	2	- 11	6	2	1	0	34
Waldman	*	3-9	1-3	0-0	5	1	7	1	1_	0	0	28
Williams		5-11	4-8	0-0	5	2	14	1	3	1	0	26
Nolet		0-2	0-1	0-0	1	1	0	0	1	0	0	9
Koretz		0-2	0-1	0-0	0	2	0	1	1	1	0	15
Clotfelter		2-3	1-2	2-2	0	2	7	0	0	0	0	9
Ellis		0-0	0-0	0-0	1	0	0	0	0	0	0	3
Wilson		0-1	0-0	0-0	1	1	0	0	0	0	0	3
Miller		0-2	0-0	0-0	2	0	0	0	0	0	0	3
Cheung		0-0	0-0	0-0	0	0	0	0	0	0	0	3
Preston		0-0	0-0	0-0	0	0	0	0	0	0	0	1
Amsler		0-0	0-0	0-0	0	0	0	0	0	0	0	1
TEAM					1				1			
Totals		24-57	7-21	2-2	26	14	57	15	17	7	2	200
c D:	٠.		050		_						_	
San Diego	<u> </u>		3FG	FT_	R	<u>F_</u>	<u>TP</u>	A_	TO.	<u> </u>	<u>B</u>	MP
<u>Johnson</u>	*	3-3	0-0	0-0	5	1	6	1	1	0	1	15
<u>Parrish</u>	*	5-11	4-9	0-1	2	0	14	0	2		0	25
Mensah	*	2-4	0-0	0-0	2	0	4	1	0		1	9
Butler	*	3-5	2-3	1-2	4	0	9	3_		0	0	17
Bradley	_	3-4	3-4	0-0	4	0	9	8	1	_1_	0	24
Seiko		7-11	6-9	0-0	1	0	20	1	0	0	0	18
<u>LeDee</u>		2-4	0-0	3-4	5	1		2	0	0	0	17
Saunders		2-5	0-1	0-2	8	0	4	3	2	0	1	25
Byrd	_	3-9	2-4	0-0	1	0	8	6_	3	1	0	20
Johnson Jr.	_	3-5	0-0	2-2	3	0	8	_1_	_1_	0	_1_	14
Barnett		1-4	1-2	0-0	2	1	3	0	1	1_	0	11_
Alger		1-2	1-2	0-0	2	1	3	0	0	0	0	5
TEAM					2				0			
Totals		35-67		6-11	41	4	95	26	12	5	4	200

Halftime: San Diego State 59, Occidental 29. FG%: San Diego State 52.2, Occidental 42.1.
3FG%: San Diego State 51.4, Occidental 33.3. FT%: Occidental 100.0, San Diego State 54.5.
Officials: John Higgins, Paul Szelc, Ryan Holmes. Technicals: none.



GAME 9

No. 22 San Diego State 60 Troy 55

Dec. 5, 2022 | San Diego, Calif. Steve Fisher Court at Viejas Arena | Att.: 12,038

SAN DIEGO - Matt Bradley scored 19 points and No. 22 San Diego State beat Troy 60-55 on Monday night.

Darrion Trammell made a layup in traffic, converted two free throws and forced a key steal in the final three minutes to seal the win for the Aztecs (7-2).

"Another hard-fought game," San Diego State coach Brian Dutcher said. "The schedule has been tough on us, there is no question about that. We knew Troy was good, they had our full attention."

Aamer Muhammad scored 21 points for the Trojans (6-4).

"Muhammad was dynamic," Dutcher said. "He created space and shoots it. Whether we had a guard or a big on him, you weren't doing anything about that."

Both teams had been averaging about 80 points per game. Troy relied on a pesky defense to limit the Aztecs to 4-for-22 shooting on 3-pointers.

"Troy took away all of our entries, they do a great job denying," Dutcher said. "We were 12 of 13 from the line, that is really good free throw shooting in a close game so that was part of the win."

San Diego State's defense limited the Trojans to 32.8% shooting for the game. The Aztecs shot 41.5% from the floor.

"The key to the game is Troy hit seven 3s in the first half and if they would have made seven in the second half they would have won, but they only made two," Dutcher said. "We guarded like crazy tonight. . . . Our defense won the game."

Troy played without guard Duke Miles and forward Nate Tshimanga, who were both in concussion protocol. Additionally, forward Lydell Geffrard left the game with an apparent right knee injury after playing only two minutes in the first half.

"We are grinding games out -- we have had a hard schedule.
We have played a lot of great teams," Trammell said. "But we are
a tough group of guys, so it is going to pay off."

The Aztecs won points in the paint versus Troy, 30-16, allowing them to get just enough offense to win.

"We our pulling out a lot of tough games," Bradley said. "It's been tough but I'm happy with our record and where we sit right now."

Troy		FG	3FG	FT	R	F	TP	Α	TO	S	В	MP
Williams	*	3-9	0-1	2-2	6	4	8	1	3	1	1	30
Turner	*	1-4	0-0	1-3	4	2	3	- 1	2	2	0	31
Punter	*	1-7	1-5	0-0	7	1	3	0	1	1	0	27
McNeill	*	0-1	0-0	0-0	1	1	0	1	2	0	1	17
Phillips	*	3-9	1-6	0-0	5	2	7	2	2	0	0	26
<u>Muhammad</u>		6-17	4-10	5-6	1	3	21	2	0	2	0	26
Eugene		4-8	2-4	0-0	_1_	2	10	3	4	1	0	29
Fields		1-3	1-2	0-0	1	1	3	0	1	0	0	12
Geffrard		0-0	0-0	0-0	0	0	0	0	1	0	0	2
TEAM					6				1			
Totals		19-58	9-28	8-11	32	16	55	10	17	1	2	200
San Diego	Sta	te FG	3FG	FT	R	F	TP	Α	TO.	S	В	MP
Johnson _	*	0-3	0-2	0-0	2	0	0	0	2	0	0	14
Mensah	*	3-5	0-0	1-2	9	0	7	2	1	1_	1	31
Butler	*	2-6	1-4	0-0	2	3	5	3	2	2	0	22
Trammell	*	4-13	1-6	5-5	4	4	14	4	2	2	0	36
Bradley	*	7-10	1-3	4-4	4	1	19	2	2	0	0	30
Arop		4-5	0-0	0-0	5	2	8	1	1	1	0	20
Parrish		0-4	0-2	0-0	2	- 1	0	0	2	1	0	14
Seiko		1-6	1-5	0-0	2	0	3	0	0	2	0	19
LeDee		1-1	0-0	2-2	2	2	4	0	2	0	0	11
Saunders		0-0	0-0	0-0	1	0	0	0	1	0	0	3
TEAM					4				2			
Totals		22-53	4-22	12-13	37	13	60	12	17	9	1	200

Halftime: Troy 33, San Diego State 29. FG%: San Diego State 41.5, Troy 32.8. 3FG%: Troy, 32.1, San Diego State 18.2. FT%: San Diego State 92.3, Troy 72.7. Officials: Verne Harris, May Bonner, Marcus Hicks. Technicals: Parrish (San Diego State), Williams (Troy).



GAME 10 Saint Mary's 68 No. 22 San Diego State 61

Dec. 10, 2022 | Phoenix, Ariz. Footprint Center | Att.: 4,781

PHOENIX — Aidan Mahaney scored 20 points, Alex Ducas added 17 and Saint Mary's knocked off No. 22 San Diego State 68-61 in the Jerry Colangelo Classic on Saturday.

Two of the nation's best defensive teams got offensive early at the home of the NBA's Phoenix Suns before the Gaels (8-3) tightened up to take a nine-point second-half lead.

The Aztecs (7-3) took their turn clamping down to pull within 59-56, but Saint Mary's quickly pushed the lead back to seven. Saint Mary's hit 7 of 8 free throws down the stretch to knock off the Aztecs a week after playing a close game again top-ranked Houston.

Matt Bradley had 13 points and Keshad Johnson added 12 to lead San Diego State, which shot 3 of 15 from the 3-point arc.

Saint Mary's arrived in the desert No. 8 in defensive efficiency according to KenPom.com, and San Diego State was No. 18.

So, of course, the game turned into an offensive showdown.

Ducas scored in a variety of ways, putting up 10 points in the first 7 1/2 minutes and 14 by halftime. Johnson took his turn next, scoring eight quick points, and the Gaels shot 13 of 24 in the first half.

San Diego State made 13 of 26 shots in the first half, the last Micah Parrish's 3-point half-court heave at the buzzer to tie the game at 35-all.

Saint Mary's started clamping down defensively in the second half, holding San Diego State scoreless for more than five minutes to build a five-point lead. The Aztecs finally hit a shot, but went on another scoreless drought of nearly four minutes, falling behind 59-50 on a 3-pointer by Ducas.

San Diego State tried to fight back, but the Gaels pushed them away to pull out a key nonconference win.

Saint Mar	y's	FG	3FG	FT	R	F	TP	Α	TO	S	В	MP
Bowen	*	1-4	1-3	0-0	5	5	3	0	0	0	0	33
Saxen	*	3-6	0-0	0-0	9	4	6	3	0	2	3	31
<u>Johnson</u>	*	6-12	0-3	3-5	6	4	15	2	2	4	0	34
Mahaney	*	6-9	2-3	6-6	1	4	20	_1_	4	0	0	33
Ducas	*	6-13	2-5	3-3	4	4	17	0	_1_	2	0	38
Wessels		1-1	0-0	1-2	3	_1_	3	1	0	0	0	9
<u>Marciulionis</u>		1-3	1-3	0-1	0	2	3	1	0	0	0	12
Jefferson		0-1	0-1	0-0	0	0	0	0	0	0	0	5
Howell		0-0	0-0	1-2	_1_	0	1_	0	1_	_1_	0	6
TEAM					3				3			
Totals		24-49	6-18	14-20	32	24	68	8	-11	9	3	200
San Diego	Sta	te FG	3FG	FT	R	F	TP	Α	TO	S	В	MP
Johnson	*	5-6	1-2	1-1	4	0	12	0	0	1	0	20
Mensah	*	2-4	0-0	0-0	4	5	4	0	2	0	1_	18
Butler	*	3-7	0-1	5-8	3	2	- 11	2	0	1_	0	30
Trammell	*	3-11	1-4	0-1	2	3	7	4	2	0	0	27
Bradley	*	4-13	0-4	5-5	5	2	13	0	3	0	0	30
Seiko		0-2	0-2	0-1	_1_	2	0	0	1_	0	0	16
LeDee		2-4	0-0	0-0	8	2	4	_1_	2	0	0	18
				1.0	- 1	1	4	0	1	0	0	18
Parrish		1-4	1-2	1-2								
<u>Parrish</u> <u>Arop</u>		1-4 3-5	1-2 0-0	0-0	3	2	6	4	i	1	1	21

Halftime: San Diego State 25, Saint Mary's 35. FG%: Saint Mary's 49.0, San Diego State 41.1.
3FG%: Saint Mary's 33.3, San Diego State 20.0. FT%: Saint Mary's 70.0, San Diego State 66.7.
Officials: Nate Harris, Justin Sharrian Tom Nunez Technicals: none



GAME 11

San Diego State 88 Kennesaw State 54

Dec. 12, 2022 | San Diego, Calif. Steve Fisher Court at Viejas Arena | Att.: 11,532

SAN DIEGO — San Diego State's men's basketball team, led by a game-high 19 points off the bench from Micah Parrish, defeated Kennesaw State 88-54 on Monday night at Steve Fisher Court at Viejas Arena.

"Well, it felt great to be back in Viejas, we had a great crowd," Aztec head coach Brian Dutcher said. "They brought the energy and that's what I put on the board: we have to bring energy. It feels like we're playing every other night, but we've had a pretty good schedule. It's balanced out. Sometimes it just feels like you're playing every other night and so I was concerned about this game. I knew Kennesaw had a week off before us. We played a tough game against Saint Mary's in Phoenix, [had a] one day prep, but we did a really good job on that one day."

The 34-point loss was the Owls worst since a 35-point loss to No. 9-ranked Creighton in the 2020-21 season.

Parrish's 19 points are a season-high and one off his career-high, 20 points, which he achieved three times at Oakland.

Leading 39-25 at the intermission, SDSU shot 65.2 percent in the second half (15-of-23), finished the game at 50.8 percent (31-of-61) and had 21 assists on their 31 made buckets.

Joining Parrish in double-digits were Darrion Trammell and Jaedon LeDee, who each finished with 14 points. LeDee was 10-for-11 from the free throw line and pulled down seven rebounds.

Up 18-14 with 11:03 to play in the first half, SDSU went on an 11-0 run over the succeeding 3:30 to take its first double digit lead, 29-14 and had at 14-point advantage going into the half.

The Aztecs put together another double-digit scoring run in the second half, 10-0, led by eight points from LeDee. San Diego State pushed its lead to 40 points with 5:11 to play before earning the 34-point win.

SDSU used a size advantage to outscore the Owls 40-to-16 in the paint and 14-2 in second chance points

SDSU outrebounded the Owls 39-28 with Nathan Mensah pulling down a game-high nine boards and added three blocked shots.

Kennesaw State was led by Kasen Jennings' 17 points.

Kennesaw St	ate FG	3FG	FT	R	F	TP	Α	TO	S	В	MP
Robinson *	1-5	0-0	1-2	2	1	3	2	1	1	0	18
Burden *	2-8	0-2	2-2	2	2	6	3	2	1	0	24
Youngblood *	2-3	2-2	0-0	1	3	6	1	5	0	0	20
Stroud *	0-7	0-4	0-0	5	1	0	0	1_	1	0	22
Jennings *	4-9	4-8	5-6	2	2	17	2	1_	3	0	28
Peterson	2-2	0-0	1-2	1	4	5	1	1_	0	0	7
Rodgers	2-4	1-2	0-0	4	_1_	5	_1_	2	2	0	25
Ademokoya	1-2	1-2	1-3	2	3	4	_1_	1_	0	0	18
Cottle	3-6	0-2	2-3	_1_	4	8	0	4	_1_	_1_	19
<u>LaRue</u>	0-2	0-1	0-0	2	4	0	1	2	0	1	2
Nkomba	0-1	0-0	0-2	1	0	0	0	0	0	0	4
Harris	0-0	0-0	0-0	0	0	0	0	0	0	0	4
TEAM				5				1_			
Totals	17-49	8-23	12-20	28	25	54	12	21	9	2	200
San Diego St		3FG	FT	R	F	TP	_ A	TO	S	В	MP
Johnson *	2-2	0-0	3-4	6	_1_		2	0	0	0	20
Mensah *	2-4	0-0	2-2	9	_1_	6	0	0	0	3	19
Butler *	4-7	1-2	0-2	_1_	4	9	3	2	4	0	23
<u>Trammell</u> *	5-13	2-7	2-2	4	2	14	4	0	2	0	24
Bradley *	2-7	0-3	0-0	2	_1_	4	4	3	_1_	0	22
<u>Parrish</u>	8-13	3-7	0-1	2	4	19	0	0	2	0	26
LeDee	2-3	0-0	10-11	7	3	14	2	1_	2	0	17
Arop	1-2	0-0	0-0	0	2	2	_1_	_1_	0	0	5
Saunders	2-5	2-4	0-1	3	0	6	3	1	0	0	15
Byrd	3-3	0-0	1-2	0	2	7	0	0	_1_	0	
Johnson Jr.	0-0	0-0	0-0	_1_	0	0	0	2	0	0	6
Barnett	0-1	0-0	0-0	0	_1_	0	2	1_	0	0	5
Alger	0-1	0-1	0-0	0	0	0	0	0	0	0	4
Broughton, Ty.	0-0	0-0	0-0	1	0	0	0	1	1	0	3
TEAM				3				0			
Totals	31-61	8-24	18-25	39	21	88	21	12	13	3	200

Halftime: San Diego State 39, Kennesaw State 25. FG%: San Diego State 50.8, Kennesaw State 34.7. 3FG%: Kennesaw State 34.8, San Diego State 33.3. FT%: San Diego State 72.0, Kennesaw State 60.0. Officials: David Hall. Kelly Pfeifer. Chad Shepherd. Technicals: none.



GAME 12

San Diego State 62 UC San Diego 46

Dec. 20, 2022 | San Diego, Calif. Steve Fisher Court at Viejas Arena | Att.: 12,414

SAN DIEGO — San Diego State wrapped up non-conference play Tuesday with a 62-46 triumph over UC San Diego at Viejas Arena.

With the victory, the Aztecs remain unbeaten in 13 all-time meetings against the Tritons.

Darrion Trammell was the lone player to reach double figures for SDSU (9-3), finishing with 18 points on 6-of-11 from the floor, including a 4-of-6 from beyond the arc, while Jaedon LeDee grabbed a career-high 12 rebounds.

However, both teams witnessed their share of offensive struggles, with the Aztecs shooting 36.1 percent from the floor (22-61) compared to the Tritons' 31.6 percent pace (18-57).

SDSU connected on 10-of-24 tries from three-point range (41.7 percent), while UCSD (5-7) was just 5-for-28 (17.9 percent) on its long-range attempts.

In addition, the Scarlet and Black maintained a sizeable 47-31 advantage in rebounds and a 17-10 edge in points off turnovers to help fuel their win.

The Aztecs never trailed, opening a 11-0 lead through the first five-plus minutes, capped by a Keshad Johnson dunk.

SDSU limited the Tritons to 22.2 percent shooting (6-27) in the first half, including draining just 2-of-15 from three-point range (13.3 percent).

Conversely, Trammell shouldered much of the Aztecs' offensive burden, nailing triples on three consecutive possessions late in the half to give the hosts a commanding 35-16 lead by intermission.

SDSU missed its first nine shots of the second period; however, UCSD could draw no closer than 13 points after Justin DeGraaf's layup cut the margin to 35-22 with 15 minutes remaining.

Unfazed, the Aztecs responded with a 16-3 blitz to quash any Triton comeback hopes. Nathan Mensah scored all six of his points during the run, including his first trey of the season at the 10:05 mark to give SDSU its largest lead of the night at 51-26.

In addition to Trammell's production, which included four assists, the Aztecs received nine points from Johnson, while Matt Bradley and Micah Parrish pulled down six rebounds apiece, with the latter notching a collegiate best.

After a slow start, UCSD's Bryce Pope scored 16 of his game-high 20 points on 7-of-11 shooting in the second half, while Francis Nwaokorie totaled nine points and seven boards for the Tritons in the loss.

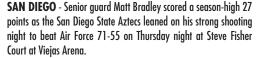
UC San Diego	FG	3FG	FT	R	F	TP	Α	TO	S	В	MP
Nwaokorie *	3-11	0-3	3-5	7	3	9	1	2	0	1	36
Tshimanga *	1-4	0-0	2-2	6	4	4	0	3	0	0	20
Anderson III *	1-6	0-3	0-0	2	3	2	0	4	1	1	20
Pope *	9-17	2-8	0-1	4	0	20	0	1	5	0	34
Roquemore *	1-5	1-2	0-0	5	0	3	0	2	5	0	34
Kosakowski	1-7	1-6	0-0	1	0	3	1	0	0	0	17
DeGraff	1-1	0-0	0-0	_1_	2	2	0	2	0	0	11
Patterson	0-3	0-3	0-0	0	1	0	_1_	0	0	0	14
Vulikic	1-3	1-3	0-0	1	1	3	1	1	1	0	14
TEAM				4				1			
Totals	18-57	5-28	5-8	31	14	46	4	16	12	2	200
San Diego Sto	ite FG	3FG	FT	R	F	TP	Α	TO	S	В	MP
Johnson *	3-9	0-2	3-4	5	2	9	0	1	1	1	20
LeDee *	1-7	0-0	0-0	12	3	2	3	2	1	0	23
Butler *	2-8	1-3	0-0	3	3	5	3	2	1	0	24
<u>Trammell</u> *	6-11	4-6	2-2	5	0	18	4	1	3	0	28
Bradley *	2-4	1-3	0-0	6	0	5	1	2	1	2	23
Seiko	2-6	2-5	0-0	2	1	6	0	0	0	0	17
Parrish	2-6	1-3	0-0	6	4	5	0	1	1	2	21
Mensah	2-7	1-1	1-2	3	_1_	6	0	4	_1_	2	17
Arop	2-2	0-0	0-0	_1_	0	4	0	0	0	0	10
Saunders	0-1	0-1	2-2	0	0	2	_1_	1	0	0	10
Byrd	0-0	0-0	0-0	1	1	0	0	1	0	0	6
TEAM				3				0			
Totals	00 / 1	10-24	8-10	47	13	62	12	15	9	7	200
ioiuis	ZZ-01	10-24	0-10	4/	13	02	12	13	7	- /	200

Halftime: San Diego State 35, UC San Diego 16. FG%: San Diego State 36.1, UC San Diego 31.6. 3FG%: San Diego State 41.7, UC San Diego 17.9. FT%: San Diego State 80.0, UC San Diego 62.5. Officials: Tony Padilla, Keith Kimble, Rick Batsell. Technicals: none.



GAME 13 San Diego State 71 Air Force 55

Dec. 28, 2022 | San Diego, Calif. Viejas Arena | Att.: 12,414



The win was SDSU's 15th straight at Steve Fisher Court, the eighth longest streak in program history, and improved to 31-1 in its last 31 games played at home. In addition, the Aztecs have defeated Air Force for the 16th consecutive time In Viejas Arena and overall is 20-3 in the venue against the Falcons.

Bradley finished the game 9-of-12 from the field, including 6-of-7 from the bonus distance and 3-of-5 from the line. He added three rebounds and an assist and a steal without turning the ball over. He the eighth Aztec, since at least the 1996-97 season, to score at least 25 points without committing a turnover. Of those eight, he played the fewest minutes (31).

The Aztecs (10-3, 1-0 Mountain West) started the game knocking down five of its first six shots to take a 12-2 lead capped off by a Bradley first of a career-high six 3-pointers. With just over 12 minutes left in the half, Bradley continued his hot start when he drove into the lane, beat the first defender, and then acrobatically put the ball in the basket to extend the Aztecs lead to 21-9.

Air Force (9-5, 0-1 Mountain West) would respond with an 11-4 run of its own to cut its defecit to five points with six minutes to go before the half. Bradley would again respond with another triple, his third of the half, to push the Aztecs' advantage to 28-20. After a Jaedon LeDee bucket on the next possession the lead back to double digits, 30-20. Adam Seiko would hit the Aztecs fifth triple of the half, and SDSU took a 36-23 advantage into the break.

Both teams would find buckets hard to come by to begin the second half, but Bradley put the Aztecs offense into high gear again. He sank a 3-pointer on back-to-back possessions to push the lead to a game-high 19 points, 44-25, with 15:13 left in the game.

The teams would trade buckets over the next few minutes, and each time Air Force would close the gap, SDSU would respond with a triple. First it was Micah Parrish nailing a corner three, before Seiko re-established the 19-point advantage on his second trey of the night to put the Aztecs up 59-40 with 7:58 remaining.

Bradley would sink his sixth and final three with just over four minutes to play, putting SDSU out front 66-47 and from there the Aztecs finished the game with a 71-55 victory.

Air Force		FG	3FG	FT	R	F	TP	Α	TO	S	В	MP
Green	*	1-5	0-0	0-0	3	2	2	1	0	0	0	22
Heidbreder	*	2-9	2-7	0-0	4	0	6	0	3	0	0	26
Taylor	*	3-6	3-5	0-0	2	3	9	_1_	2	1	0	24
Mills	*	4-6	2-3	0-0	0	2	10	2	2	2	0	27
Vander Zwac	ıg*	1-4	0-2	0-0	0	0	2	1	0	0	0	15
Murphy	_	2-5	1-3	2-2	1	2	7	2	- 1	1	0	19
Petraitis		2-7	0-1	2-2	4	2	6	5	3	2	_1_	25
McCreary		3-4	0-1	0-0	3	_1_	6	3	3	1	0	22
Becker		3-3	0-0	1-1	0	4	7	0	0	0	1	18
Murphy		0-0	0-0	0-0	0	0	0	0	0	0	0	2
TEAM					3				- 1			
Totals		21-49	8-22	5-5	20	16	55	15	15	7	2	200
San Diego		te FG	3FG	FT	R	F	TP	Α	TO	S	В	MP
Johnson	*	3-6	0-1	3-5	5	2	9	_1_	_1_	1	_1_	24
Mensah	*	1-4	0-0	0-0	7	1	2	0	1	0	2	18
Butler	*	3-6	0-2	0-0	2	2	6	2	4	2	0	21
<u>Trammell</u>	*	2-8	1-5	1-2	0	_1_	6	5	2	1	1	31
Bradley	*	9-12	6-7	3-5	3	1	27	1	0	1	0	31
LeDee		2-3	0-0	2-3	6	2	6	0	2	1	1	22
Parrish		1-3	1-3	3-3	- 1	2	6	0	2	0	0	12
Seiko		3-7	3-5	0-0	4	_1_	9	0	_1_	_1_	0	25
Saunders		0-0	0-0	0-0	_1_	0	0	0	0	0	0	6
Arop		0.0	0.0	0-0	- 1	- 1	0	- 1	0	1	0	- 11
ALUD		0-0	0-0	U-U			U				U	
TEAM		0-0	0-0	0-0	0		U		1		U	

Halftime: San Diego State 36, Air Force 23. FG%: San Diego State 49.0, Air Force 42.9. 3FG%: San Diego State 47.8, Air Force 36.4. FT%: Air Force 100.0, San Diego State 66.7. Officials: Greeory Nixon. Randy Richardson. Deron White. Technicals: none.



GAME 14

San Diego State 76 UNLV 67

Dec. 31, 2022 | Las Vegas, Nev. Thomas & Mack Center | Att.: 7.249

LAS VEGAS — Matt Bradley surpassed 2,000 career points and the Aztecs had another strong offensive performance on Saturday afternoon, en-route to a 76-67 win over UNLV at the Thomas and Mack Center.

The Aztecs (11-3, 2-0 MW) and Rebels (11-3, 0-2 MW) traded buckets early on, with Bradley and Lamont Butler scoring five early points each, before UNLV used an 8-0 run to take a 17-10 lead with just over 12 minutes to play in the first half.

Aguek Arop ended the Rebels run with a dunk off a nice feed from Darrion Trammell to make it a 17-12 game. Trammell would get on the scoresheet himself a few minutes later, connecting on a tough three pointer, making it a two point UNLV lead, 19-17, with 10 minutes to go in the half.

Arop would tie the game at 21-21 and then give the Aztecs the lead 23-21 when he scored on two straight possessions before Trammell made another three to give the Aztecs a 26-23 lead with 7:02 left in the first half. Bradley then sank his second triple of the game to give the Aztecs a 31-23 lead, which capped a 14-2 San Diego State run to retake control of the game. That three gave Bradley 2,000 career points for his career, making him the eighth active player to reach that milestone.

San Diego State would end the half on a 34-16 run over the final 12 minutes to take a 44-33 lead at the halftime break. Bradley finished the half with 14 points, while Arop was a perfect 5-5 from the field for 10 points.

Both teams would find scoring hard to come by to begin the second half, with only the Rebels able to sink a basket in the opening four minutes of the half. Arop then came through again, for his sixth bucket of the game, this one a monster slam to get the Aztecs on the board in the half. and still lead 48-36.

UNLV would then go on a 7-0 run to make it a 48-43 game with 12:30 left, before Bradley and Trammell would answer with a run of their own, sinking back-to-back threes, extending the Aztecs lead to 57-43.

The Rebels would go on another run to make it a five point game, 59-54, with 4:08 left before Bradley made two free throws to bring the SDSU lead back to seven, 61-54. Trammell would then ice the game with another three with 1:40 to go to make it a 66-57 game. UNLV would result to fouling for the remainder of the game, but the Aztecs made their free throws to secure the 76-67 win.

San Diego	Sto	ate FG	3FG	FT	R	F	TP	Α	TO	S	В	MP
Johnson	*	0-2	0-1	0-0	1	3	0	0	4	0	0	12
Mensah	*	0-5	0-0	3-4	11	3	3	1	1	1	3	26
Butler	*	4-5	1-1	0-0	0	4	9	0	2	0	0	15
Trammell	*	4-8	4-5	9-11	6	0	21	5	3	_1_	0	34
Bradley	*	6-14	5-10	6-8	4	2	23	1	4	3	0	35
<u>Seiko</u>		1-2	1-2	1-4	0	0	4	0	0	0	0	20
<u>Le Dee</u>		0-3	0-0	0-0	4	2	0	0	0	1_	0	13
Arop		6-7	0-0	0-0	5	3	12	0	3	0	0	23
Parrish		2-5	0-2	0-0	5	_1_	4	_1_	2	2	_1_	18
Saunders		0-0	0-0	0-0	0	0	0	0	1	0	0	3
TEAM					3				2			
Totals		23-51	11-21	19-27	39	16	76	8	22	8	4	200
UNLV												
		FG	3FG	FT	R	F	TP	Α	TO	S	В	MP
Muoka	*	FG 3-5	3FG 0-0	FT 0-0	R 5	F 3	TP 6	A 0	TO	S	B	MP 18
	*											
Muoka		3-5	0-0	0-0	5	3	6	0	1	0	1	18
Muoka Webster	*	3-5 3-9	0-0 3-9	0-0 1-1	5 0	3	6	0	1	0	1 0	18 36
Muoka Webster Gilbert	*	3-5 3-9 0-4	0-0 3-9 0-3	0-0 1-1 1-3	5 0 2	3 2 3	6 10 1	0 0 3	1 1 6	0 1 2	1 0	18 36 28
Muoka Webster Gilbert Rodriguez	*	3-5 3-9 0-4 8-14	0-0 3-9 0-3 4-8	0-0 1-1 1-3 4-4	5 0 2 6	3 2 3 5	10 1 24	0 0 3 1	1 1 6 0	0 1 2 2	1 0 0	18 36 28 36
Muoka Webster Gilbert Rodriguez Harkless	*	3-5 3-9 0-4 8-14 6-19	0-0 3-9 0-3 4-8 2-10	0-0 1-1 1-3 4-4 4-4	5 0 2 6 3	3 2 3 5 4	6 10 1 24 18	0 0 3 1 8	1 1 6 0 4	0 1 2 2 2	1 0 0 1	18 36 28 36 37
Muoka Webster Gilbert Rodriguez Harkless Iwuakor	*	3-5 3-9 0-4 8-14 6-19 1-2	0-0 3-9 0-3 4-8 2-10 0-0	0-0 1-1 1-3 4-4 4-4 2-2	5 0 2 6 3 6	3 2 3 5 4 3	6 10 1 24 18 4	0 0 3 1 8 0	1 1 6 0 4 2	0 1 2 2 2 2	1 0 0 1 0	18 36 28 36 37 22
Muoka Webster Gilbert Rodriguez Harkless Iwuakor McCabe	*	3-5 3-9 0-4 8-14 6-19 1-2 1-6	0-0 3-9 0-3 4-8 2-10 0-0	0-0 1-1 1-3 4-4 4-4 2-2 1-1	5 0 2 6 3 6 3	3 2 3 5 4 3 5	6 10 1 24 18 4 4	0 0 3 1 8 0 3	1 6 0 4 2	0 1 2 2 2 2 0	1 0 0 1 0	18 36 28 36 37 22 20

Halftime: San Diego State 44, UNILY 33. FG%: San Diego State 45.1, UNILY 36.7. 3FG%: San Diego State 52.4, UNILY 27.8. FT%: UNILY 86.7, San Diego State 70.4. Officials: Tony Padilla, Larry Scirotto, Rick O'Neil. Technicals: Bradley, Parrish (San Diego State).



GAME 15

San Diego State 80 Wyoming 75

Jan. 7, 2023 | Laramie, Wyo. Arena-Auditorium | Att.: 4,346

LARAMIE, Wyo. – Lamont Butler scored a career-high 23 points, and the Aztecs played tough at altitude to earn an 80-75 win at Wyoming on Saturday afternoon.

The Aztecs (12-3, 3-0 MW) and Cowboys (5-10, 0-3 MW) traded buckets early on, with Butler scoring nine early points and was 3-3 from the three-point line as SDSU took a 14-11 lead early.

Wyoming would respond with a 7-2 run to take a 18-16 lead before Darrion Trammell hit another three for the Aztecs, who took a 19-18 lead with 12:36 left in the first half. San Diego State started the game 5-6 from beyond the arc.

SDSU would stretch the lead to seven, 31-24 with 9:40 remaining in the half when Adam Seiko sank another three. The teams would continue their hot shooting for the rest of the first half, and the Aztecs took a 43-42 lead into the halftime break. In total the Aztecs finished the half 17-29 (58.6%) from the field and 8-14 (57%) from behind the arc.

Wyoming would take an early second half lead, 48-47, with 17 minutes to go before Nathan Mensah made a contested basket at the rim to give SDSU a 49-48 lead. A few possessions later, Seiko picked off a pass and fed Micah Parrish who drilled the triple, giving the Aztecs a 54-50 lead with 15 minutes left in the game.

The Cowboys would respond with a 7-0 run of their own to take a 57-54 lead before Butler sank back-to-back triples, making it a 60-59 Aztecs advantage. Wyoming then took a 69-68 lead with 5:31 remaining before the Aztecs forced their 13th turnover of the game and followed that up with a Jaedon LeDee bucket down low to edge in front, 70-69. On the next possession, Matt Bradley drove to the basket and scored, giving SDSU a 72-69 lead with 3:54 remaining

Bradley would come up clutch on the next possession to put the game out of reach for the Aztecs when he drained a three to give SDSU a 75-70 lead, and the Aztecs left Laramie with a 80-75 win.

Bradley and Butler finished with a combined 41 points in the win, and the Aztecs made 12 threes on Saturday afternoon.

San Diego	Sta	te FG	3FG	FT	R	F	TP	Α	TO	S	В	MP
Johnson	*	3-8	1-2	0-0	2	2	7	0	0	0	0	17
Mensah	*	3-6	0-0	1-1	3	2	7	2	0	1	1	18
Butler	*	8-15	5-11	2-2	2	2	23	2	0	1	0	28
Trammell	*	1-5	1-2	1-2	0	2	4	3	2	2	0	26
Bradley	*	7-13	2-4	2-3	2	0	18	3	_1_	0	0	31
<u>LeDee</u>		2-2	0-0	4-4	9	2	8	0	1	1	0	18
Arop		1-2	0-1	0-0	1	3	2	0	1	1	0	9
Seiko		2-3	2-3	0-0	2	3	6	3	2	1	0	29
Parrish		2-4	1-3	0-0	4	4	5	1	2	1	1	24
TEAM					4				1			
Totals		29-58	12-26	10-12	29	20	80	14	10	8	2	200
Wyoming		FG	3FG	FT	R	F	TP	Α	TO	s	В	MP
Wyoming Agbonkpolo	*	FG 0-4	3FG 0-3	FT 0-0	R 3	F 2	TP 0	A 2	TO 2	<u>S</u>	B 2	<u>MP</u> 28
	*											
Agbonkpolo	_	0-4	0-3	0-0	3	2	0	2	2	2	2	28
Agbonkpolo Oden	*	0-4 6-9	0-3 1-4	0-0 2-2	3	2	0 15	2	2	2	2	28 39
Agbonkpolo Oden Wenzel	*	0-4 6-9 5-5	0-3 1-4 4-4	0-0 2-2 0-0	3 7 1	2 3 1	0 15 14	2 2 0	2 2 0	2 1 0	2 0 0	28 39 23
Agbonkpolo Oden Wenzel Anderson	*	0-4 6-9 5-5 3-6	0-3 1-4 4-4 0-1	0-0 2-2 0-0 3-3	3 7 1 5	2 3 1 0	0 15 14 9	2 2 0 3	2 2 0 3	2 1 0	2 0 0	28 39 23 36
Agbonkpolo Oden Wenzel Anderson Maldonado	*	0-4 6-9 5-5 3-6 7-12	0-3 1-4 4-4 0-1 1-2	0-0 2-2 0-0 3-3 5-8	3 7 1 5 4	2 3 1 0 2	0 15 14 9 20	2 2 0 3 3	2 2 0 3 4	2 1 0 0 2	2 0 0 0	28 39 23 36 40
Agbonkpolo Oden Wenzel Anderson Maldonado DuSell	*	0-4 6-9 5-5 3-6 7-12 4-5	0-3 1-4 4-4 0-1 1-2 4-5	0-0 2-2 0-0 3-3 5-8 3-3	3 7 1 5 4	2 3 1 0 2 3	0 15 14 9 20 15	2 2 0 3 3	2 2 0 3 4 0	2 1 0 0 2	2 0 0 0 0	28 39 23 36 40
Agbonkpolo Oden Wenzel Anderson Maldonado DuSell Powell	*	0-4 6-9 5-5 3-6 7-12 4-5 0-0	0-3 1-4 4-4 0-1 1-2 4-5 0-0	0-0 2-2 0-0 3-3 5-8 3-3 0-0	3 7 1 5 4	2 3 1 0 2 3	0 15 14 9 20 15	2 2 0 3 3 1	2 0 3 4 0	2 1 0 0 2 1	2 0 0 0 0	28 39 23 36 40 23

Halftime: San Diego State 43, Wyoming 42. FG%: Wyoming 57.8, San Diego State 50.0. 3FG%: San Diego State 46.2, Wyoming 45.5. FT%: San Diego State 83.3, Wyoming 81.3. Officials: Randy McCall, Mike Reed, Mike 0'Neill. Technicals: none.



GAME 16 No. 23 San Diego State 74

Nevada 65

Jan. 10, 2023 | San Diego, Calif. Steve Fisher Court at Viejas Arena | Att.: 12,183

SAN DIEGO — Matt Bradley had 17 points and 10 rebounds and Lamont Butler added 15 points for No. 23 San Diego State, which beat Nevada 74-65 Tuesday night to take sole possession of first place in the Mountain West Conference.

"We've got to hold onto it," Bradley said. "We have a big target on our back now."

The Aztecs (13-3, 4-0 MWC) dominated on both ends of Steve Fisher Court in a showdown between the last two undefeated teams in the conference to extend their winning streak to six games. Keshad Johnson added 11 points for SDSU, which has beaten Nevada nine straight times.

Nick Davidson had 17, Kenan Blackshear 12 and Jarod Lucas 11 or Nevada (14-4, 4-1), whose six-game winning streak was snapped.

SDSU led 65-43 with 9:10 left before Nevada began pressing in the closing minutes, forcing the Aztecs into turnovers and bad shots and allowing the close to single digits. SDSU didn't make a field goal in the final 5:09.

"That was a great performance," coach Brian Dutcher said. "I thanked them after the game for the last three minutes. I said if they'd have played 40 minutes like they did the whole game, then they wouldn't need any coaching. I thanked them because now I get to coach them a little bit again. We'll work on the press offense.

The Aztecs marked their return to The AP Top 25 by dominating from the opening minute. Keshad Johnson had a steal and scored on an alley-oop slam dunk on a pass from Lamont Butler. Johnson and Butler hit consecutive 3-pointers to give the Aztecs a 10-0 lead and force Wolf Pack coach Steve Alford to take a timeout.

Johnson had a steal and slam dunk for a 42-23 lead late in the first half. It was 44-27 at halftime.

SDSU shot 50% while holding Nevada to 39.7%. The Aztecs outrebounded Nevada 33-29 and made 8 of 21 3-pointers.

BIG PICTURE

<u>Nevada:</u> The Wolf Pack committed three early turnovers in falling behind 10-0 and never recovered. They had six turnovers total in the first half and, although they enjoyed a height advantage, were outrebounded 19-13.

San Diego State: The Aztecs improved to 11-0 at home against Nevada in the MWC era and to 13-1 all-time at home against the Wolf Pack.

Nevada		FG	3FG	FT	R	F	TP	Α	TO	S	В	MP
Williams	*	4-8	2-5	0-0	6	3	10	- 1	2	4	0	32
Coleman	*	0-2	0-2	1-2	1	1	1	2	0	1	0	29
Baker	*	2-7	1-3	2-2	3	2	7	0	1	0	0	20
Lucas	*	3-10	1-4	4-6	1	2	11	0	1	0	0	33
Blackshear	*	6-18	0-6	0-0	5	2	12	5	4	1	1	36
Davidson		5-10	1-5	6-6	7	4	17	0	0	_1_	0	20
Foster		0-0	0-0	0-0	0	1	0	0	0	1	0	10
Powell		0-0	0-0	0-0	2	1	0	0	0	0	0	7
Pettigrew		3-3	0-0	1-2	3	2	7	1	0	1	0	13
TEAM					_1_				0			
Totals		23-58	5-25	14-18	29	18	65	9	8	9	- 1	200
San Diego		te FG	3FG	FT	R	F	TP	A	TO	s	В	MP
San Diego Johnson	*	te FG 4-8	3FG	FT 2-2	3		TP	2	TO	S	<u>В</u>	MP 26
Johnson Mensah	*				3	F 1 0	TP 11 8	2	0	3	1 0	MP 26 29
Johnson Mensah Butler	*	4-8	1-3	2-2	3	F	TP	2	0	3	1	MP 26
Johnson Mensah	*	4-8 3-4	1-3 0-0	2-2 2-2	3	F 1 0	TP 11 8	2 2 4 4	0	3	1 0	MP 26 29
Johnson Mensah Butler Trammell Bradley	*	4-8 3-4 5-9	1-3 0-0 2-5	2-2 2-2 3-4	3 5 2	F 1 0 4	TP 11 8 15	2 2 4	0 0 4	3 1 2	0	MP 26 29 31
Johnson Mensah Butler Trammell	* * *	4-8 3-4 5-9 2-3	1-3 0-0 2-5 2-3	2-2 2-2 3-4 0-0	3 5 2	F 1 0 4 3	TP 11 8 15	2 2 4 4	0 0 4 2	3 1 2 0	1 0 0	MP 26 29 31 28
Johnson Mensah Butler Trammell Bradley	* * *	4-8 3-4 5-9 2-3 5-14	1-3 0-0 2-5 2-3 2-6	2-2 2-2 3-4 0-0 5-7	3 5 2 1	F 1 0 4 3 2	TP 11 8 15 6	2 2 4 4 2	0 0 4 2	3 1 2 0	0 0 0	MP 26 29 31 28 27
Johnson Mensah Butler Trammell Bradley Seiko	* * *	4-8 3-4 5-9 2-3 5-14 1-1	1-3 0-0 2-5 2-3 2-6 1-1	2-2 2-2 3-4 0-0 5-7 2-2	3 5 2 1 10	F 1 0 4 3 2	TP 11 8 15 6 17 5	2 2 4 4 2 1	0 0 4 2 1 2	3 1 2 0 0	1 0 0 0 1	MP 26 29 31 28 27 20
Johnson Mensah Butler Trammell Bradley Seiko Parrish	* * *	4-8 3-4 5-9 2-3 5-14 1-1 1-6	1-3 0-0 2-5 2-3 2-6 1-1 0-2	2-2 2-2 3-4 0-0 5-7 2-2 1-2	3 5 2 1 10 1 4	F 1 0 4 3 2 0 2	TP 11 8 15 6 17 5	2 2 4 4 2 1	0 0 4 2 1 2	3 1 2 0 0 0	1 0 0 0 1	MP 26 29 31 28 27 20 15
Johnson Mensah Butler Trammell Bradley Seiko Parrish LeDee	* * *	4-8 3-4 5-9 2-3 5-14 1-1 1-6 4-5	1-3 0-0 2-5 2-3 2-6 1-1 0-2 0-1	2-2 2-2 3-4 0-0 5-7 2-2 1-2	3 5 2 1 10 1 4 6	F 1 0 4 3 2 0 2	TP 11 8 15 6 17 5 3	2 2 4 4 2 1 1	0 0 4 2 1 2 2 0	3 1 2 0 0 0 0	0 0 0 1 0	26 29 31 28 27 20 15

Halftime: San Diego State 47, Nevada, 27. FG%: San Diego State 50.0, Nevada 39.7. 3FG%: San Diego State 38.1, Nevada 20.0. FT%: San Diego State 80.0, Nevada 77.8. Officials: Tony Padilla, John Higgins, Eric Curry. Technicals: Trammell (San Diego State).



GAME 17

New Mexico 76 No. 23 San Diego State 67

Jan. 14, 2023 | San Diego, Calif Viejas Arena | Att.: 12,414

SAN DIEGO — Jaelen House scored 29 points, including three clutch 3-pointers down the stretch, and Jamal Mashburn Jr. had 22 for New Mexico, which used a 12-0 run to take control in beating No. 23 San Diego State 76-67 on Saturday night.

House had 10 points during the 12-0 run that gave the Lobos a 60-49 lead, and 13 points in a span of about three minutes. He scored 21 in the second half.

Morris Udeze had 10 points and 15 rebounds, and Javonte Johnson had 10 points for the Lobos (16-2, 3-2 Mountain West). The Lobos fell out of The Associated Press Top 25 after two losses last week while the Aztecs jumped back into the poll.

The Lobos "were ready to go," coach Richard Pitino said. "They were juiced up for this game."

Matt Bradley scored 14, Adam Seiko 13 and Keshad Johnson 10 for the Aztecs (13-4, 4-1), who had their six-game winning streak snapped.

Mashburn made a jumper and House made a 3-pointer and another jumper for a 60-49 lead with 6:01 to go. SDSU's Micah Parrish made one of two free throws to end New Mexico's run before House made another 3-pointer for a 63-50 lead.

Mensah fouling out changed the tone of the second half.

"I'd say that was a big part because he's a big body down there and he's affecting shots," House said. "They don't really have a backup that's doing the same things he's doing."

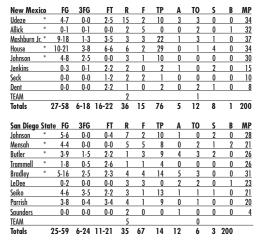
The Aztecs scored five straight points after House was called for a technical but it wasn't nearly enough.

"We've both got learning experiences in our locker room. Celebrate after the game," Pitino said. "House was terrific, but sometimes you've just got to like stun gun him a little bit and slow him down. But he was so good. Those refs, when you celebrate like that, they're going to get you."

The Aztecs pulled within four points before Udeze scored inside. Mashburn hit a jumper and two free throws in the final 1:20.

Mashburn and Udeze led the Lobos to a 38-28 halftime lead before the Aztecs tightened their defense and caught up seven minutes into the second half. Keshad Johnson scored six points for the Aztecs early in the second half and Parrish's putback tied it at 45.

The Lobos twice led by 11 points in the first half.



Halftime: New Mexico 38, San Diego State 28. FG%: New Mexico 46.6, San Diego State 42.4.
3FG%: New Mexico 33.3, San Diego State 25.0. FT%: New Mexico 72.7, San Diego State 52.4.
Officials: Gerry Pollard, Tommy Nunez, Olandis Poole. Technicals: Mashburn Jr., House (New Mexico), Mensah (San Diego State).



GAME 18

San Diego State 82 Colorado State 76

Jan. 18, 2023 | Fort Collins, Colo. Moby Arena | Att.: 6,008

FORT COLLINS, Colo. — Lamont Butler scored a team-high 19 points and Micah Parrish was perfect from the field as the Aztecs earned an 82-76 overtime win at Colorado State.

SDSU (14-4, 5-1 MW) would set the tone early in overtime when Matt Bradley sank two foul shots and then the Aztecs made back-to-back threes. Parrish nailed his third of the game and Butler sank his second to give San Diego State a 75-70 lead with two minutes to play. Then with 39 seconds left Bradley iced the game with another from the bonus distance to give the Aztecs an 80-73 lead and eventually their fifth conference win of the year.

Earlier on it was Colorado State (10-10, 2-5 MW) who jumped out to a 9-2 lead, before the Aztecs settled into the game courtesy of a Butler triple. Later in the half Jaedon Ledee threw down a monster dunk courtesy of a pass from Darrion Trammell, before Parrish picked off a pass and went the other way with it for another dunk, making it 19-17 Colorado State with 11:23 left in the first.

The Aztecs would take the lead with just over four minutes to go in the half when LeDee scooped up a loose ball in the paint and dunked to give SDSU a 26-25 lead with 4:22 left. However, it was the Rams who would close strong and take a 34-28 lead into the halftime break.

Both teams opened the second half with multiple defensive stops, and then the Aztecs ratched up its defense. On back-to-back possessions the Aztecs picked off passes leading to an Adam Seiko triple and another Parish dunk to cut the deficit to three, 40-37 with 13:59 left in the game.

A few minutes later Parrish drilled a three to give the Aztecs their second lead of the game, 44-43. The teams would trade buckets for the next few minutes as the Rams took a 54-53 lead with six minutes to go.

Parrish would make his basket of the game a few minutes later, this one a triple and the foul to tie the game at 56-56. He then made the following free-throw to give the Aztecs a 57-56 advantage with 4:59 remaining. Matt Bradley scored on a tough drive to the hoop with 2:59 to go to make it a 59-56 lead for SDSU.

The squads would trade baskets down the stretch and the Rams tied the game with five seconds left to force the game to overtime with the score tied at 65-65. The Aztecs then ran out 82-76 winners in overtime.

<u>Johnson</u>	*	2-4	0-0	1-1	7	0	5	0	0	0	_1_	16
Mensah	*	2-6	0-0	2-3	6	3	6	0	0	1	3	25
Butler	*	7-14	2-4	3-4	2	2	19	2	1	2	0	34
Trammell	*	4-11	0-5	3-4	3	0	-11	6	5	3	0	32
Bradley	*	4-14	1-4	5-6	4	2	14	7	1_	0	0	30
Seiko		1-4	1-3	0-0	0	3	3	0	0	0	0	23
<u>Parrish</u>		5-5	3-3	2-3	5	2	15	0	2	3	0	30
Arop		2-3	0-0	1-1	3	2	5	0	1	0	0	23
LeDee		2-3	0-0	0-3	6	3	4	2	0	1	0	13
TEAM					2				0			
Totals		29-64	7-19	17-25	38	17	82	17	10	10	4	200
Colorado	Stat	e FG	3FG	FT	R	F	TP	Α	TO	S	В	MP
Colorado Moors	Stat *	te FG 0-1	3FG 0-0	FT 1-2	R 8	F 4	TP	A 0	TO 2	S	B	MP 24
Moors	*	0-1	0-0	1-2	8	4	1	0	2	0	4	24
Moors Tonje	*	0-1 4-8	0-0 3-7	1-2 2-2	8	4	1 13	0	2	0	4 2	24 22
Moors Tonje Stevens	*	0-1 4-8 6-17	0-0 3-7 1-7	1-2 2-2 3-3	8 3 5	4 4 2	1 13 16	0 0 11	2 1 1	0 0 2	4 2 1	24 22 44
Moors Tonje Stevens Lake	* * *	0-1 4-8 6-17 6-8	0-0 3-7 1-7 5-7	1-2 2-2 3-3 0-0	8 3 5	4 4 2 4	1 13 16 17	0 0 11 3	2 1 1	0 0 2 1	4 2 1 0	24 22 44 35
Moors Tonje Stevens Lake Rivera	* * *	0-1 4-8 6-17 6-8 5-12	0-0 3-7 1-7 5-7 1-6	1-2 2-2 3-3 0-0 3-4	8 3 5	4 4 2 4 1	1 13 16 17 14	0 0 11 3	2 1 1 1 3	0 0 2 1 2	4 2 1 0	24 22 44 35 40
Moors Tonje Stevens Lake Rivera Cartier	* * *	0-1 4-8 6-17 6-8 5-12 4-6	0-0 3-7 1-7 5-7 1-6 0-0	1-2 2-2 3-3 0-0 3-4 4-4	8 3 5 1 5	4 4 2 4 1 2	1 13 16 17 14 12	0 0 11 3 2 2	2 1 1 1 3 0	0 0 2 1 2 0	4 2 1 0 1 0	24 22 44 35 40 21
Moors Tonje Stevens Lake Rivera Cartier Jackson	* * *	0-1 4-8 6-17 6-8 5-12 4-6 0-2	0-0 3-7 1-7 5-7 1-6 0-0	1-2 2-2 3-3 0-0 3-4 4-4 0-0	8 3 5 1 5	4 4 2 4 1 2	1 13 16 17 14 12 0	0 0 11 3 2 2	2 1 1 1 3 0 4	0 0 2 1 2 0	4 2 1 0 1 0	24 22 44 35 40 21
Moors Tonje Stevens Lake Rivera Cartier Jackson Palmer	* * *	0-1 4-8 6-17 6-8 5-12 4-6 0-2 1-3	0-0 3-7 1-7 5-7 1-6 0-0 0-0	1-2 2-2 3-3 0-0 3-4 4-4 0-0 0-0	8 3 5 1 5 1 0 6	4 4 2 4 1 2 1 4	1 13 16 17 14 12 0 3	0 0 11 3 2 2 2	2 1 1 1 3 0 4	0 0 2 1 2 0 1	4 2 1 0 1 0 0	24 22 44 35 40 21 11 23
Moors Tonje Stevens Lake Rivera Cartier Jackson Palmer Hebb	* * *	0-1 4-8 6-17 6-8 5-12 4-6 0-2 1-3	0-0 3-7 1-7 5-7 1-6 0-0 0-0 1-2	1-2 2-2 3-3 0-0 3-4 4-4 0-0 0-0	8 3 5 1 5 1 0 6	4 4 2 4 1 2 1 4	1 13 16 17 14 12 0 3	0 0 11 3 2 2 2	2 1 1 1 3 0 4 1	0 0 2 1 2 0 1	4 2 1 0 1 0 0	24 22 44 35 40 21 11 23

Halftime: Colorado State 34, San Diego State 28. FG%: Colorado State 45.6, San Diego State 45.3. 3FG%: Colorado State 37.9, San Diego State 36.8. FT%: Colorado State 86.7, San Diego State 68.0. Officials: David McCall, Gergory Nixon, DG Nelson. Technicals: none.



GAME 19 San Diego State 70 Air Force 60

Jan. 21, 2023 | USAF Academy, Colo. Clune Arena | Att.: 1.489

COLORADO SPRINGS, Colo. — Keshad Johnson and Matt Bradley scored 13 points each and four Aztecs scored in double figures, as San Diego State beat Air Force 70-60 on Saturday night. The Aztecs used a 24-7 run late in the first half to take control of the game and earn the win.

"We found a way to do it (win the game)," said head men's basketball coach Brian Dutcher said. "And these games are so different from one another. In the first game at our place, we made 11 threes. I mean, that's a huge number for us. But today we made four and so we had a win at a different way. We had to win it on the glass and win it at the foul line. We were 22-for-23 from the foul line, and we outrebounded them by 20. That's a difference in the game. You got to find ways to win games. They're not always easy and sometimes you've got to figure it out as the games going on. As a team we did a great job at the line, and we did a great job on the glass and that was a difference in the game."

The Aztecs (15-4, 6-1 MW) and the Falcons (12-8, 3-4 MW) traded buckets for the majority of the first half before San Diego State came to life with just over five minutes remaining in the half.

With the Falcons leading 17-15 and 7:16 left in the half, SDSU responded in a big way and went on a 24-7 run to end the half. Over the course of those seven minutes the Aztecs sank two from bonus distance and Jaedon LeDee had two and-one opportunities which he converted into 3-point plays, to help SDSU take a 39-24 lead at the half.

San Diego State shot 12-12 from the free throw line in the first half, while Butler lead the Aztecs with nine points on 3-7 shooting from the field in the opening period.

Air Force put together a run to begin the second period. The Falcons used a 10-0 run to make it a single digit lead for the Aztecs, 48-40 with 11:00 to go. Butler then sank two free throws to stem the tide and re-establish the double-digit lead for the Aztecs, 50-40. The teams would trade blows for the next few minutes as the Falcons continued to push SDSU. Johnson sank a triple to make it 53-43 with 9:26 left in the game.

The teams would trade baskets the rest of the way, and the Aztecs made 9-10 free throws in the second half as SDSU ran out 70-60 winners on Saturday evening. The Aztecs shot 22-23 (95.7%) from the free throw line in the win.

San Diego	Sto	ite FG	3FG	FT	R	F	TP	Α	TO	S	В	MP
Johnson	*	3-5	1-2	6-7	10	2	13	0	0	0	1	28
Mensah	*	2-6	0-0	0-0	6	3	4	0	1	0	2	14
Butler	*	3-11	1-4	4-4	3	3	11	0	2	0	0	32
Trammell	*	5-11	1-4	1-1	2	1	12	2	2	1	0	30
Bradley	*	5-11	1-4	2-2	7	0	13	_1_	_1_	0	0	30
<u>Parrish</u>		0-4	0-1	7-7	2	3	7	2	0	0	0	24
LeDee		2-5	0-0	2-2	7	2	6	1	1	0	0	19
Arop		2-4	0-0	0-0	8	3	4	0	1	0	1	23
TEAM					0				0			
Totals		22-57	4-15	22-23	45	17	70	6	8	1	4	200
Air Force		FG	3FG	FT	R	F	TP	Α	TO	s	В	MP
Air Force Becker	*	FG 2-4	3FG	FT 1-1	R	F	TP 6	A 2	TO	S	B	MP 15
	*											
Becker	_	2-4	1-1	1-1	1	4	6	2	0	0	0	15
Becker Heidbreder	*	2-4 7-15	1-1 3-8	1-1 0-0	1 6	4	6 17	2	0	0	0	15 37
Becker Heidbreder Taylor	*	2-4 7-15 5-10	1-1 3-8 2-6	1-1 0-0 0-0	1 6 1	4 3 1	6 17 12	2 0 3	0 1 2	0 1 4	0 0	15 37 38
Becker Heidbreder Taylor Petraitis	* * *	2-4 7-15 5-10 4-7	1-1 3-8 2-6 1-4	1-1 0-0 0-0 2-6	1 6 1 5	4 3 1 4	6 17 12 11	2 0 3 5	0 1 2 0	0 1 4 0	0 0 0	15 37 38 40
Becker Heidbreder Taylor Petraitis McCreary	* * *	2-4 7-15 5-10 4-7 0-2	1-1 3-8 2-6 1-4 0-1	1-1 0-0 0-0 2-6 0-0	1 6 1 5	4 3 1 4	6 17 12 11 0	2 0 3 5 0	0 1 2 0	0 1 4 0	0 0 0 1	15 37 38 40 14
Becker Heidbreder Taylor Petraitis McCreary Vander Zwa	* * *	2-4 7-15 5-10 4-7 0-2 1-1	1-1 3-8 2-6 1-4 0-1 1-1	1-1 0-0 0-0 2-6 0-0 0-0	1 6 1 5 1	4 3 1 4 1	6 17 12 11 0 3	2 0 3 5 0	0 1 2 0 1 2	0 1 4 0 0	0 0 0 1 0	15 37 38 40 14 18
Becker Heidbreder Taylor Petraitis McCreary Vander Zwa Green	* * *	2-4 7-15 5-10 4-7 0-2 1-1 4-7	1-1 3-8 2-6 1-4 0-1 1-1 0-1	1-1 0-0 0-0 2-6 0-0 0-0 1-3	1 6 1 5 1 2 3	4 3 1 4 1 1 3	6 17 12 11 0 3	2 0 3 5 0 1 2	0 1 2 0 1 2	0 1 4 0 0 1	0 0 0 1 0 0	15 37 38 40 14 18 25
Becker Heidbreder Taylor Petraitis McCreary Vander Zwa Green Murphy	* * *	2-4 7-15 5-10 4-7 0-2 1-1 4-7	1-1 3-8 2-6 1-4 0-1 1-1 0-1	1-1 0-0 0-0 2-6 0-0 0-0 1-3 0-0	1 6 1 5 1 2 3	4 3 1 4 1 1 3	6 17 12 11 0 3 9	2 0 3 5 0 1 2	0 1 2 0 1 2 0	0 1 4 0 0 1 0	0 0 0 1 0 0 3	15 37 38 40 14 18 25

Halftime: San Diego State 39, Air Force 24. FG%: Air Force 46.2, San Diego State 38.6. 3FG%: Air Force 30.8, San Diego State 26.7. FT%: San Diego State 95.7, Air Force 40.0. Officials: David Hall, Jim Schipper, Eric Anderson. Technicals: none.



GAME 20 San Diego State 85

Utah State 75

Jan. 25, 2023 | San Diego, Calif. Viejas Arena | Att.: 12,239

SAN DIEGO — Adam Seiko drained seven three pointers, including six in the first half, and the Aztecs beat Utah State on Wednesday night, 85-75. Seiko finished seven of nine from bonus distance and totaling a career-high 25 points.

Seiko's seven 3-pointers tie David Abramowitz (Feb. 10, 2000 vs. Utah) for the most in a game by an Aztec coming off the bench since at least the 1996-97 season.

In addition to Seiko, it was the Keshad Johnson show early in the game. The junior forward set the tone with a monster block in the opening minute, had five points and three rebounds in the first four minutes, helping the Aztecs (16-4, 7-1 MW) to an early 7-3 lead. He would finish with his second double double in as many games, (11 points & 10 rebounds) and cracked double figure scoring for the fourth time in the last five games.

Up next it was Seiko who took over for the Aztecs. The senior made three straight from bonus distance to give the Aztecs an 18-11 lead with 11:40 remaining in the first half. He then hit his next two to give him five made threes over seven minutes played as the Aztecs lead ballooned to 17, 28-11 with 7:30 left in the opening stanza.

Utah State (16-5, 5-3 MW) would go on a run of their own to close the gap to 12, 39-27 with 1:30 left in the half, before Seiko hit his sixth triple in the first 20 minutes, tying his career-high. He finished the half a perfect 6-6 from deep and the Aztecs took a 42-27 lead into the break.

The Aggies would begin a comeback in the second half, and cut the Aztecs advantage to nine, 64-55 with just under 10 minutes left in the game. Micah Parrish then hit a deep three to give San Diego State a double-digit advantage again, this time 69-55 with 7:28 left in the game.

Utah State would make another run to cut it to six, 72-66, but Darrion Trammell made a basket to put the SDSU back up eight with 3:20 left. A few possessions later, Lamont Butler drilled another three, San Diego State's 12th of the night, putting SDSU up by double digits again, 79-68 with 2:05 remaining.

Down eight with 1:05 left, the Aggies were forced to foul, but the Aztecs knocked down their last six free throw attempts and emerged 85-75 winners.

The victory is the 16th for San Diego State in the last 22 games against the Aggies and in Viejas Arena, SDSU has defeated Utah State in each of its last nine meetings.

Utah State	9	FG	3FG	FT	R	F	TP	Α	TO	S	В	MP
Funk	*	8-13	4-9	2-3	4	0	22	1	0	3	0	33
Dorius	*	1-2	0-0	0-0	3	3	2	0	3	0	2	15
Bairstow	*	7-16	3-6	1-2	5	3	18	4	3	0	0	34
Ashworth	*	3-10	2-7	0-0	2	2	8	7	2	0	0	37
Shugla	*	3-9	2-8	0-0	- 1	3	8	2	0	0	0	22
Akin		6-7	0-0	3-5	10	4	15	1	1	2	1	31
Eytle-Rock		0-1	0-1	0-0	0	0	0	1	1	0	0	9
Hamoda		0-2	0-2	0-0	2	1	0	0	0	0	0	15
Zapala		1-1	0-0	0-0	1	1	2	0	0	0	0	5
TEAM					2				0			
Totals		29-61	11-33	6-10	30	17	75	16	10	5	3	200
San Diego	Sto	ite FG	3FG	FT	R	F	TP	Α	TO	s	В	MP
Johnson	*	4-9	0-1	3-3	10	0	11	1	1	0	1	29
Mensah	*	4-6	0-0	2-4	4	1	10	0	0	1	0	20
Butler	*	2-5	2-2	2-2	2	3	8	4	3	2	0	24
Trammell	*	2-7	1-3	0.0	_	_	-	-	-	- 1	0	29
Bradlev			1-0	2-2	3	0	7	4	- 1		U	
braaley	*	2-10	0-3	0-0	1	2	4	3	0	1	0	21
Le Dee	*						_		_	1 0	_	
	*	2-10	0-3	0-0	1	2	4	3	0		0	21
LeDee	*	2-10 4-4	0-3 0-0	0-0 1-1	1	2	4	3	0	Ö	0	21 17
<u>LeDee</u> Seiko	*	2-10 4-4 7-10	0-3 0-0 7-9	0-0 1-1 4-4	3	2 2	4 9 25	3 2 1	0 0 2	0	0 0	21 17 27
LeDee Seiko Parrish	*	2-10 4-4 7-10 2-6	0-3 0-0 7-9 2-4	0-0 1-1 4-4 3-4	1 3 3	2 2 1 0	4 9 25 9	3 2 1	0 0 2 0	0 0	0 0 0	21 17 27 21

Halftime: San Diego State 42, Utah State 27. FG%: San Diego State 48.3, Utah State 47.5.
3FG%: San Diego State 54.5, Utah State 33.3. FT%: San Diego State 85.0, Utah State 60.0.
Officials: John Higgins, Doug Shows, Deron White. Technicals: none.



GAME 21

San Diego State 72 San Jose State 51

Jan. 28, 2023 | San Diego, Calif. Vieigs Arena | Att.: 12.414

SAN DIEGO — Keshad Johnson scored 16 points and had eight rebounds, while Matt Bradley added 14 points, as the Aztecs beat San Jose State 72-51 on Saturday evening.

In the opening 12 minutes the Aztecs (17-1, 8-1 MW) limited the Spartans (13-9, 4-5 MW) to 5-17 from the field and 1-8 from deep.

Aguek Arop got the crowd into it with a nice pass to Jaedon LeDee who slammed it home to spark an Aztec run, and SDSU took a 22-13 lead with 6:20 left in the first half. Johnson then had another slam, putting the Aztecs up double digits, 24-13.

On the defensive end both Johnson and Arop had blocks in the first half. Arop's came with just under 3 minutes to go in the half, keeping the Aztec advantage in the double digits, 27-14. Then with 1:48 left in the first half, Darrion Trammell picked up a loose ball on the defensive end, threw it ahead to Micah Parrish, who threw a perfect lob to Johnson for his second slam of the night.

SDSU held the Spartans to 0-14 from the field in the final 10 minutes of the first half, taking a 33-14 lead into the halftime break. The Aztecs held San Jose State to 5-20 (25%) from the field in the first half and finished the first half on a 25-3 run.

San Diego State would open the second half on another run, outscoring the Spartans 13-5 over the opening 4:14 in the half, taking a 46-19 lead. During that span Matt Bradley scored six points, while Nathan Mensah added another dunk for the Aztecs.

San Jose State would then punch back, and go on a 18-4 run of their own, cutting the deficit to 51-37 with 10:40 left in the game. The Spartans would continue to chip away at the lead, and made it a 13 point game with 5:31 to play, 59-48.

A few minutes later, Adam Seiko, fresh off of his career-high 25 points on Thursday, drilled a three to give the Aztecs a 66-48 lead and they never looked back from there. Lamont Butler followed that up with a three on the next possession and put SDSU up 69-48 with 3:00 to play. Between the 6:45 mark and the 3:00 mark the Aztecs did not give up a point, and went on a 13-0 run to reestablish control of the game.

Juli Juse Jiuli	: 10	310					м_	10		ע	1411
Anderson *	2-6	2-2	2-2	2	2	8	1	0	0	0	18
Tolbert *	0-3	0-2	2-2	7	4	2	0	1	0	1	28
Diallo *	0-1	0-0	2-3	6	3	2	1	1	0	1	18
Moore *	3-10	2-5	3-4	7	0	11	3	2	0	1	36
Cardenas *	3-12	0-5	3-4	3	4	9	3	3	0	0	31
Gorener	2-6	0-4	0-0	1	3	4	-1	2	0	0	20
Vaihola	6-7	0-0	0-0	3	2	12	0	2	0	0	23
Anderson	0-2	0-0	0-1	0	0	0	0	0	1	0	8
Elder	1-1	0-0	0-0	1	0	2	0	1	0	0	7
Torbor	0-0	0-0	1-2	0	1	1	0	0	0	0	5
Simeth	0-0	0-0	0-0	1	0	0	0	0	0	0	2
Perry	0-1	0-1	0-0	1	0	0	0	1	0	0	2
King	0-0	0-0	0-0	0	0	0	0	0	0	0	1
TEAM				4				0			
Totals	17-49	4-19	13-18	36	19	51	9	13	1	3	200
San Diego Sta	te FG	3FG	FT	R	F	TP	A	TO	s	В	MP
Iohnson *	7-10	0-1	2-5	8	0	16	0	1	0	1	26

Juli Diego Ji	ule IO	310						10_			1411
Johnson *	7-10	0-1	2-5	8	0	16	0	1	0	1	26
Mensah *	3-5	0-0	2-2	8	3	8	0	1	0	0	17
Butler *	3-7	1-3	1-3	3	4	8	5	0	1	0	27
Trammell *	2-7	2-5	1-1	3	3	7	2	0	1	0	23
Bradley *	5-13	1-2	3-3	0	- 1	14	2	0	0	0	22
Seiko	1-5	1-4	0-0	0	0	3	0	0	0	0	25
Parrish	1-2	0-0	0-0	4	2	2	1	1	1	0	20
LeDee	4-7	0-0	1-3	4	2	9	0	0	0	0	17
Arop	1-1	0-0	3-4	1	1	5	2	0	0	2	17
Saunders	0-1	0-1	0-1	0	0	0	0	0	0	0	2
Barnett	0-0	0-0	0-0	0	0	0	0	0	0	0	1
Alger	0-0	0-0	0-0	0	0	0	0	0	0	0	1
Broughton, Ty.	0-0	0-0	0-0	0	0	0	0	0	0	0	1
Brougton, Tr.	0-0	0-0	0-0	0	- 1	0	0	0	0	0	1
TEAM				3				0			
Totals	27-58	5-16	13-22	34	17	72	12	3	3	3	200

Halftime: San Diego State 33, San Jose State 14. FG%: San Diego State 46.6, San Jose State 34.7. 3FG%: San Diego State 31.3, San Jose State 21.1. FT%: San Jose State 72.2, San Diego State 59.1. Officials: Shawn Lehigh, Randy Richardson, James Ford. Technicals: Perry (San Jose State 59.1)



GAME 22

Nevada 75 No. 22 San Diego State 66

Jan. 31, 2023 | Reno, Nev. Lawlor Events Center | Att.: 9,357

RENO, Nev. — Jarod Lucas scored 26 points and Will Baker had 19 points and eight rebounds as Nevada beat No. 22 San Diego State 75-66 on Tuesday night.

Kenan Blackshear added 18 points and seven assists for the Wolf Pack (17-6, 7-3 MW), who won their second consecutive home game against a ranked opponent for the first time in program history. Nevada defeated then-No. 25 New Mexico 97-94 in double overtime last week

Matt Bradley scored 16 points to lead the Aztecs (17-5, 8-2 MW).

Neither team had more than a three-point lead from the 9:27 mark of the second half until Blackshear made a layup to give Nevada a 67-62 advantage with 1:57 to play.

The Wolf Pack went 6 for 6 from the free throw line in the final 69 seconds to seal it.

Nevada's victory snapped SDSU's nine-game winning streak in the series.

Baker scored five points as Nevada opened the second half with a 14-5 spurt to take a 42-35 lead. But then Lamont Butler drained a 3-pointer and Aguek Arop made a layup as SDSU quickly answered and tied it at 42 with 12:52 to play.

SDSU's Darrion Trammell was assessed a technical foul in the opening minutes when Lucas was knocked down after a whistle in front of the Nevada bench. Some jawing ensued and San Diego State coaches had to restrain some Aztecs players from leaving their bench.

Lucas and Bradley each had 11 points at the 7:23 mark of the first half, more than half their team's total in a 20-20 game.

Lucas, a senior who transferred from Oregon State following the 2021-22 season, scored seven points during a 10-1 Nevada run that erased the Aztecs' 11-4 lead. But neither team had more than a four-point edge the rest of the half and SDSU took a 30-28 advantage into the break.

San Diego	Sto	ate FG	3FG	FT	R	F	TP	A	TO	s	В	MP
Johnson	*	1-1	0-0	2-2	4	2	4	0	0	0	0	20
Mensah	*	1-3	0-0	2-2	4	3	4	0	3	0	0	20
Butler	*	1-6	1-3	0-0	2	5	3	5	2	0	0	21
Trammell	*	4-10	0-5	0-0	_1_	2	10	4	2	2	0	22
Bradley	*	6-14	3-8	1-1	3	_1_	16	2	0	0	0	27
<u>Seiko</u>		2-4	2-4	0-0	_1_	2	6	1_	_1_	_1_	0	25
<u>Parrish</u>		1-4	1-3	3-4	3	4	6	0	0	0	0	24
LeDee		3-4	0-0	2-2	5	3	8	1	1	0	0	20
Arop		2-2	0-0	5-6	2	0	9	0	1	0	1	22
TEAM					3				1			
Totals		21-48	7-23	17-19	28	22	66	13	11	3	1	200
Nevada		FG	3FG	FT	R	F	TP	Α	TO	s	В	MP
Nevada Williams	*	FG 0-3	3FG 0-2	FT 0-0	R	F	TP 0	A 2	TO	S	B	<u>MP</u> 24
	*											
Williams		0-3	0-2	0-0	4	4	0	2	1	1	0	24
Williams Coleman	*	0-3 3-6	0-2 3-6	0-0 2-2	4	4 2	0 11	2	1	1	0	24 39
Williams Coleman Baker	*	0-3 3-6 6-10	0-2 3-6 0-2	0-0 2-2 7-7	4 3 9	4 2 1	0 11 19	2 2 0	1 1 2	1 0	0 3 0	24 39 32
Williams Coleman Baker Lucas	*	0-3 3-6 6-10 9-14	0-2 3-6 0-2 1-4	0-0 2-2 7-7 7-8	4 3 9 4	4 2 1	0 11 19 26	2 2 0 0	1 1 2 1	1 0 1	0 3 0	24 39 32 38
Williams Coleman Baker Lucas Blackshear	*	0-3 3-6 6-10 9-14 7-14	0-2 3-6 0-2 1-4 1-3	0-0 2-2 7-7 7-8 3-4	4 3 9 4	4 2 1 1 2	0 11 19 26 18	2 2 0 0 7	1 1 2 1	1 1 0 1 2	0 3 0 0	24 39 32 38 36
Williams Coleman Baker Lucas Blackshear Davidson	*	0-3 3-6 6-10 9-14 7-14 0-1	0-2 3-6 0-2 1-4 1-3 0-0	0-0 2-2 7-7 7-8 3-4 0-0	4 3 9 4 1	4 2 1 1 2 5	0 11 19 26 18 0	2 2 0 0 7	1 1 2 1 1 0	1 0 1 2 0	0 3 0 0 1	24 39 32 38 36 13
Williams Coleman Baker Lucas Blackshear Davidson Foster	*	0-3 3-6 6-10 9-14 7-14 0-1 0-1	0-2 3-6 0-2 1-4 1-3 0-0 0-0	0-0 2-2 7-7 7-8 3-4 0-0 1-2	4 3 9 4 1 2	4 2 1 1 2 5	0 11 19 26 18 0	2 2 0 0 7 1	1 2 1 1 0 0	1 1 0 1 2 0	0 3 0 0 1	24 39 32 38 36 13
Williams Coleman Baker Lucas Blackshear Davidson Foster Powell	*	0-3 3-6 6-10 9-14 7-14 0-1 0-1	0-2 3-6 0-2 1-4 1-3 0-0 0-0	0-0 2-2 7-7 7-8 3-4 0-0 1-2 0-0	4 3 9 4 1 2 0	4 2 1 1 2 5	0 11 19 26 18 0 1	2 2 0 0 7 1 0	1 2 1 1 0 0	1 0 1 2 0 0	0 3 0 0 1 0 0	24 39 32 38 36 13 11

Halftime: San Diego State 30, Nevada 28. FG%: Nevada 50.0, San Diego State 43.8. 3FG%: San Diego State 30.4, Nevada 29.4. FT%: San Diego State 89.5, Utah State 87.0. Officials: Randy McCall, Eric Curry, DG Nelson. Technicals: Trammell (San Diego State).



GAME 23

No. 22 San Diego State 72 Boise State 52

Feb. 3, 2023 | San Diego, Calif. Viejas Arena | Att.: 12,414

SAN DIEGO — Nathan Mensah scored 17 points as No. 22 San Diego State raced past Boise State 72-52 Friday night in a showdown of the Mountain West Conference's top two teams.

Keshad Johnson added 10 for SDSU (18-5, 9-2), which regained sole possession of first place. Bradley came in leading the Aztecs at 13.2 points per game but didn't score until making a jumper with 9:16 to play, finishing with three points. Trammell came in averaging 11.1 and didn't score until making a shot earlier in the second half, finishing with four.

Max Rice scored 16 for Boise State (18-6, 8-3), which was without its point guard Marcus Shaver Jr., who was out with a high ankle sprain.

The Aztecs raced to a 43-21 halftime lead despite getting zero points from Bradley and Trammell. Mensah led the way with 12 points and Adam Seiko had nine.

Mensah had six points during a 14-0 run that carried the Aztecs to a 29-10 lead with 5:47 left before halftime. Seiko made two 3-pointers, including a 27-footer to cap the run just before a time-out.

The combination of SDSU's defense and the absence of Shaver was too much for the Broncos. BSU shot only 33.3% in the first half and was called for a 10-second violation late in the first half. The Aztecs blocked three shots in the first 20 minutes, two by Aguek Arop and one by Mensah.

Mensah blocked a shot with three minutes left that set up a slam dunk by Johnson on an alley-oop pass from Seiko for a 70-50 lead.

Mensah drew 10 fouls and made 9 of 12 free throws.

BIG PICTURE

FG

Alger Brougton, Ty.

TFΔM

San Diego State: It'll be touch-and-go whether the Aztecs remain in the AP Top 25. After popping back into the poll on Monday, the Aztecs lost 75-66 at Nevada on Tuesday night.

Degennari		4-10	1-4	U-U	- 4	- 4	7				U	
Smith	*	1-4	0-0	0-2	5	4	2	2	1	0	1	30
Agbo	*	2-7	0-3	5-5	5	3	9	0	2	0	0	30
Rice	*	7-15	0-5	2-2	- 1	3	16	2	0	3	0	35
Whiting	*	0-2	0-2	0-0	4	0	0	2	4	0	0	16
Kuzmonovic		2-7	1-3	3-6	0	2	8	0	2	0	0	26
Young		0-1	0-1	1-2	4	0	- 1	1	0	0	1	12
Sylla		1-3	0-0	1-2	_1_	2	3	0	0	0	0	11
Minler		2-3	0-0	0-0	2	3	4	0	0	0	0	9
Smith		0-0	0-0	0-0	0	0	0	0	0	0	0	1
<u>NgaNga</u>		0-0	0-0	0-0	1	0	0	0	0	0	0	3
TEAM					_1_				2			
Totals		19-52	2-18	12-19	28	21	52	8	12	4	2	200
San Diego	Sto	ite FG	3FG	FT	R	F	TP	Α	TO	S	В	MP
San Diego Johnson	Sto *	te FG 5-5	3FG 0-0	FT 0-1	R	F	TP	A	TO	S	B	<u>MP</u> 23
Johnson	*	5-5	0-0	0-1	5	1	10	0	1	0	0	23
Johnson Mensah	*	5-5 4-4	0-0 0-0	0-1 9-12	5	1	10 17	0	1	0	0	23 25
Johnson Mensah Butler	*	5-5 4-4 3-7 2-7 1-6	0-0 0-0 0-1 0-2 0-4	0-1 9-12 1-2	5 6 3 2	1 1 4	10 17 7 4 3	0 0 5 7 0	1 1 1 3	0 0 1 1	0 2 0 0	23 25 24 26 25
Johnson Mensah Butler Trammell Bradley Arop	* * *	5-5 4-4 3-7 2-7 1-6 3-4	0-0 0-0 0-1 0-2 0-4 1-1	0-1 9-12 1-2 0-0	5 6 3 2 0 4	1 1 4 2 2	10 17 7 4 3 7	0 0 5 7 0	1 1 3 1	0 0 1 1 0	0 2 0 0 0	23 25 24 26 25 13
Johnson Mensah Butler Trammell Bradley Arop Seiko	* * *	5-5 4-4 3-7 2-7 1-6 3-4 3-7	0-0 0-0 0-1 0-2 0-4 1-1 3-7	0-1 9-12 1-2 0-0 1-2 0-0 0-0	5 6 3 2 0 4	1 1 4 2 2 1 0	10 17 7 4 3	0 0 5 7 0 0	1 1 1 3	0 0 1 1 0 1	0 2 0 0 0 2 0	23 25 24 26 25 13
Johnson Mensah Butler Trammell Bradley Arop	* * *	5-5 4-4 3-7 2-7 1-6 3-4	0-0 0-0 0-1 0-2 0-4 1-1	0-1 9-12 1-2 0-0 1-2 0-0	5 6 3 2 0 4	1 1 4 2 2	10 17 7 4 3 7	0 0 5 7 0	1 1 3 1	0 0 1 1 0	0 2 0 0 0	23 25 24 26 25 13
Johnson Mensah Butler Trammell Bradley Arop Seiko Parrish LeDee	* * *	5-5 4-4 3-7 2-7 1-6 3-4 3-7	0-0 0-0 0-1 0-2 0-4 1-1 3-7	0-1 9-12 1-2 0-0 1-2 0-0 0-0	5 6 3 2 0 4 0 5	1 1 4 2 2 1 0	10 17 7 4 3 7 9 4	0 0 5 7 0 0	1 1 3 1 1 1 1	0 0 1 1 0 1 0 0	0 2 0 0 0 2 0	23 25 24 26 25 13 19 23
Johnson Mensah Butler Trammell Bradley Arop Seiko Parrish LeDee Saunders	* * *	5-5 4-4 3-7 2-7 1-6 3-4 3-7 2-4	0-0 0-0 0-1 0-2 0-4 1-1 3-7 0-1	0-1 9-12 1-2 0-0 1-2 0-0 0-0	5 6 3 2 0 4 0 5	1 1 4 2 2 2 1 0 3	10 17 7 4 3 7 9	0 0 5 7 0 0 1	1 1 3 1 1 1 1 0	0 0 1 1 0 1 0	0 2 0 0 0 0 2 0	23 25 24 26 25 13 19 23
Johnson Mensah Butler Trammell Bradley Arop Seiko Parrish LeDee	* * *	5-5 4-4 3-7 2-7 1-6 3-4 3-7 2-4 2-5 0-2	0-0 0-0 0-1 0-2 0-4 1-1 3-7 0-1 0-1 0-1	0-1 9-12 1-2 0-0 1-2 0-0 0-0 0-0 5-6 0-0	5 6 3 2 0 4 0 5 4	1 1 4 2 2 1 0 3 2 1	10 17 7 4 3 7 9 4 9	0 0 5 7 0 0 1 0 0	1 1 3 1 1 1 1 0 0	0 0 1 1 0 1 0 0 0	0 2 0 0 0 2 0 0 0 0	23 25 24 26 25 13 19 23 16 2
Johnson Mensah Butler Trammell Bradley Arop Seiko Parrish LeDee Saunders	* * *	5-5 4-4 3-7 2-7 1-6 3-4 3-7 2-4 2-5 0-2	0-0 0-0 0-1 0-2 0-4 1-1 3-7 0-1 0-1	0-1 9-12 1-2 0-0 1-2 0-0 0-0 0-0 5-6	5 6 3 2 0 4 0 5 4	1 1 4 2 2 2 1 0 3	10 17 7 4 3 7 9 4 9	0 0 5 7 0 0 1 0	1 1 3 1 1 1 1 0	0 0 1 1 0 1 0 0	0 2 0 0 0 2 0 0 0	23 25 24 26 25 13 19 23 16 2

Halftime: San Diego State 43, Boise State 21. FG%: San Diego State 51.0, Boise State 36.5.
3FG%: San Diego State 22.2, Boise State 11.1. FT%: San Diego State 69.6, Boise State 63.2.
Officials: Tony Padilla, Verne Harris, Mike Scyphers. Technicals: bench (San Diego State).

0-0

26-51 4-18 16-23 36 18



GAME 24

No. 25 San Diego State 63 Utah State 61

Feb. 8, 2023 | Logan, Utah Dee Glen Smith Spectrum | 8,756

LOGAN, Utah - Matt Bradley scored 18 points and No. 25 San Diego State held on to beat Utah State 63-61 on Wednesday night.

Bradley made his first seven shots and went 7 of 10 from the field overall to help keep the Aztecs (19-5, 10-2 Mountain West) atop the conference standings.

Jaedon LeDee had 14 points and 10 rebounds, while Micah Parrish added 12 points for San Diego State. The Aztecs' top three scorers grabbed a combined 22 rebounds.

Utah State trailed by double digits much of the game until Dan Akin made a pair of free throws to cap a 9-0 run that cut San Diego State's lead to 62-61 with a minute left.

Max Shulga missed a potential winning jumper in the final seconds, and Keshad Johnson went 1 of 2 from the line with 1.8 seconds left to seal the victory for San Diego State. The Aztecs didn't score a basket over the final 5 1/2 minutes.

Steven Ashworth had 18 points, six assists and five rebounds for Utah State (19-6, 8-4). Taylor Funk added 11 points and eight rebounds for the Aggies, who lost at home for just the second time this season.

Darrion Trammell and Parrish made back-to-back 3-pointers to spark a 20-4 run that gave San Diego State a 28-17 lead late in the first half. Seven players scored for the Aztecs during that stretch.

Utah State struggled to find a spark on offense before halftime.

After Ashworth hit a 3-pointer to put the Aggies up 13-8, the Aztecs limited Utah State to only three baskets over the final 13 minutes of the first half.

San Diego State increased its lead to 40-25 after Parrish and Johnson combined to score baskets over three straight possessions. Johnson capped the 7-0 sport with a layup off a steal.

Utah State hit nine of its first 12 shots after halftime and cut a double-digit deficit to 56-51 midway through the second half. Sean Bairstow capped an 8-0 run to make it a two-possession game. Bradley and Parrish halted the run with back-to-back jumpers.

The Aggies put together another rally in the final five minutes before falling short. Still, Utah State drew several positives from how they fought their way back into the game.

BIG PICTURE

<u>San Diego State:</u> Stifling defense and efficient offense helped the Aztecs carve out an early double-digit lead and escape with their ninth win in their last 11 road games against Mountain West opponents.

San Diego	Sta	te FG	3FG	FT	R	F	TP	Α	TO	S	В	MP
Johnson	*	2-6	0-3	2-4	4	-1	6	- 1	1	0	0	25
Mensah	*	0-1	0-0	0-0	3	- 1	0	- 1	0	0	3	20
Butler	*	2-12	0-3	0-0	2	2	4	5	3	1	0	36
Trammell	*	2-5	1-2	0-1	1	2	5	1	0	0	0	10
Bradley	*	7-10	2-2	2-4	6	2	18	1	2	3	0	26
Seiko		0-3	0-2	0-0	0	4	0	1	0	0	0	17
Parish		5-10	2-4	0-0	6	5	12	0	1	1	0	21
LeDee		5-9	0-1	4-4	10	1	14	1	0	0	0	21
Arop		2-7	0-0	0-0	5	3	4	0	2	1	1	23
TEAM					5				4			
Totals		25-63	5-17	8-13	42	21	63	11	13	6	4	200
Utah Stat	е	FG	3FG	FT	R	F	TP	Α	TO	S	В	MP
Funk	*	4-9	2-4	1-2	9	2	11	0	1	2	3	33
Dorius	*	3-4	0-0	1-2	3	1	7	0	1	1	2	19
Bairstow	*	4-13	1-5	0-0	6	2	9	4	0	1	-1	35
Ashworth	*	5-11	2-5	6-6	5	2	18	6	2	0	0	38
Shulga	*	2-11	0-3	3-6	3	2	7	- 1	3	2	0	35
41 +												
Akin		1-1	0-0	5-6	3	5	7	0	2	1	0	26
Akın Hamoda						5 0	7	0	2	0	0	26 8
		1-1	0-0	5-6	3							
Hamoda		1-1 1-3	0-0 0-2	5-6 0-0	3 1	0	2	1	1	0	0	8

Halftime: San Diego State 44, Utah State 28. FG%: San Diego State 39.7, Utah State 38.5. 3FG%: San Diego State 29.4, Utah State 26.3. FT%: Utah State 72.7, San Diego State 61.5. Officials: Mike Reed, John Higgins, Nate Harris. Technicals: Seiko, coach (San Diego State); Ashworth, Funk, coach (Utah State).



GAME 25 No. 25 San Diego State 82 UNIV 71

Feb. 11, 2023 | San Diego, Calif. Viejas Arena | Att.: 12,414

SAN DIEGO — Adam Seiko scored all 18 points on 3-pointers and Matt Bradley added 17 points for No. 25 San Diego, the Mountain West Conference front-runner that beat UNLV 82-71 Saturday for its third straight win and seventh in eight games.

The Aztecs (20-5, 11-2 MWC) buried the Runnin' Rebels in a blizzard of 3-pointers and slam dunks, including during a 14-0 run midway through the first half, to sweep the season series and top UNLV the fifth straight time. Keshad Johnson scored 11 of his 14 points in the game's first 6 1/2 minutes and Nathan Mensah had 11 points and 11 rebounds.

SDSU has won 20 games in all six seasons under coach Brian Dutcher and for the 18th time since his predecessor and former boss, Steve Fisher, took over what had been a floundering program in 1999-2000.

Elijah Harkless scored 24 for UNLV (16-9, 5-8) before fouling out with 2:05 to go. Keshon Gilbert added 19 for the Runnin' Rebels, who didn't get their first assist until two minutes into the second half.

SDSU led by 23 points with 7:45 to play before the Rebels cut the gap. The Aztecs made 12 of 28 3-pointers overall and 7 of 19 in the first 20 minutes, when they dominated from the opening tip and led 43-23 at halftime.

SDSU opened the game with alley-oop slam dunks by Mensah and Johnson, with Lamont Butler assisting on both, and then began raining 3s on the Runnin' Rebels.

Seiko and Micah Parrish opened the 14-0 run with 3-pointers before the Aztecs showed a strong inside game with three straight slam dunks by Butler, Mensah - who converted a 3-point play - and Bradley to take a 30-11 lead. Butler grabbed a loose ball and swooped in for his dunk and Bradley had a steal to set up his dunk.

Johnson's early points included a 3-pointer and a steal, after which he went coast-to-coast for a layup. Seiko had three 3-pointers in each half.

The Aztecs had 21 turnovers, including 13 in the second half.

BIG PICTURE

<u>San Diego State:</u> The Aztecs should solidify their spot in The Associated Press Top 25 after winning 63-61 at Utah State on Wednesday night and then easily handling UNLY. SDSU held on against Utah State after blowing most of a 16-point halftime lead.

UNLV		FG	3FG	FT	R	F	TP	Α	TO	S	В	MP
lwuakor	*	0-0	0-0	0-0	1	2	0	0	1	0	0	20
Parquet	*	1-4	0-1	0-0	1	- 1	2	- 1	0	2	- 1	21
Gilbert	*	7-12	0-1	5-5	2	4	19	3	4	0	0	27
Rodriguez	*	0-8	0-6	3-4	4	2	3	0	1	0	0	27
Harkless	*	5-12	3-6	11-13	23	5	24	2	3	2	0	29
McCabe		1-5	0-2	0-0	0	0	2	- 1	0	0	0	16
Muoka		5-6	0-0	2-4	3	1	12	0	0	2	0	20
Webster		1-3	1-3	0-0	2	0	3	0	0	0	0	17
Nowell		2-4	2-3	0-0	0	2	6	3	0	4	0	23
TEAM					7				- 1			
Totals	- 5	22-54	6-22	21-26	23	17	71	10	10	10	- 1	200
San Diego	Stat	e FG	3FG	FT	R	F	TP	Α	TO	S	В	MP
San Diego Johnson	Stat *	e FG 6-9	3FG 1-2	FT 1-2	R	F 3	TP	A 2	TO	S	<u>В</u>	MP 22
											1 0	
Johnson	*	6-9	1-2	1-2	4	3	14	2	0	1	1	22
Johnson Mensah	*	6-9 4-7	1-2 0-0	1-2 3-5	4	3	14 11	2	0 1	1	1 0	22 24
Johnson Mensah Butler	*	6-9 4-7 3-8	1-2 0-0 1-5	1-2 3-5 0-0	4 11 7	3 2 4	14 11 7	2 0 7	0 1 5	1 0 1	1 0 0	22 24 26
Johnson Mensah Butler Trammell	* * *	6-9 4-7 3-8 0-4	1-2 0-0 1-5 0-2	1-2 3-5 0-0 0-0	4 11 7	3 2 4	14 11 7 0	2 0 7 6	0 1 5	1 0 1	1 0 0	22 24 26 23
Johnson Mensah Butler Trammell Bradley	* * *	6-9 4-7 3-8 0-4 6-8	1-2 0-0 1-5 0-2 3-5	1-2 3-5 0-0 0-0 2-2	4 11 7 1 4	3 2 4 1 3	14 11 7 0 17	2 0 7 6 2	0 1 5 6	1 0 1 0	1 0 0 2	22 24 26 23 25
Johnson Mensah Butler Trammell Bradley LeDee	* * *	6-9 4-7 3-8 0-4 6-8 2-5	1-2 0-0 1-5 0-2 3-5 0-0	1-2 3-5 0-0 0-0 2-2 2-3	4 11 7 1 4 3	3 2 4 1 3	14 11 7 0 17 6	2 0 7 6 2	0 1 5 6 1 2	1 0 1 0	1 0 0 2 1	22 24 26 23 25 20
Johnson Mensah Butler Trammell Bradley LeDee Seiko	* * *	6-9 4-7 3-8 0-4 6-8 2-5 6-11	1-2 0-0 1-5 0-2 3-5 0-0 6-10	1-2 3-5 0-0 0-0 2-2 2-3 0-0	4 11 7 1 4 3	3 2 4 1 3 3 2	14 11 7 0 17 6 18	2 0 7 6 2 1	0 1 5 6 1 2	1 0 1 0 1 1	1 0 0 2 1 1	22 24 26 23 25 20 25 24 9
Johnson Mensah Butler Trammell Bradley LeDee Seiko Parrish	* * *	6-9 4-7 3-8 0-4 6-8 2-5 6-11 4-8	1-2 0-0 1-5 0-2 3-5 0-0 6-10	1-2 3-5 0-0 0-0 2-2 2-3 0-0	4 11 7 1 4 3 2 4	3 2 4 1 3 3 2 3	14 11 7 0 17 6 18 9	2 0 7 6 2 1 1	0 1 5 6 1 2 1	1 0 1 0 1 1 0	1 0 0 2 1 1 0	22 24 26 23 25 20 25 24
Johnson Mensah Butler Trammell Bradley LeDee Seiko Parrish Arop	* * *	6-9 4-7 3-8 0-4 6-8 2-5 6-11 4-8 0-0	1-2 0-0 1-5 0-2 3-5 0-0 6-10 1-4	1-2 3-5 0-0 0-0 2-2 2-3 0-0 0-0	4 11 7 1 4 3 2 4	3 2 4 1 3 3 2 3 2	14 11 7 0 17 6 18 9	2 0 7 6 2 1 1 1 3	0 1 5 6 1 2 1 1	1 0 1 0 1 1 0 1	1 0 0 2 1 1 0 0	22 24 26 23 25 20 25 24 9

Halftime: San Diego State 43, UNLV 23. FG%: San Diego State 51.7, UNLV 40.7. 3FG%: San Diego State 42.9, UNLV 27.3. FT%: UNLV 80.8, San Diego State 66.7. Officials: Verne Harris, Kelly Pfeifer, Glen Mayberry. Technicals: LeDee (San Diego State).

GAME 26



No. 21 San Diego State 45 Fresno State 43

Feb. 15, 2023 | Fresno, Calif. Save Mart Center | Att.: 7.012

FRESNO, Calif. - Matt Bradley scored 10 points and No. 21 San Diego State slipped past Fresno State 45-43 on Wednesday night.

"I told the guys I don't care what anybody says, it was a beautiful win," San Diego State coach Brian Dutcher said. "We find a way to win. That's it."

San Diego State (21-5, 12-2 Mountain West Conference) has won four in a row and eight of nine overall, extending its win streak against the Bulldogs to eight games.

Nathan Mensah had eight points, eight rebounds and four blocks for SDSU, and Keshad Johnson added seven points and eight bourds

Isaiah Hill converted a three-point play and Anthony Holland made a 3-pointer before Jemarl Baker Jr. hit a turnaround jumper to cap an 8-0 run that gave Fresno State a 41-40 lead with 4:51 to play

Darrion Trammell answered with a layup about a minute later and Jaedon LeDee hit one of two free throws to put SDSU ahead by two.

Hill made a layup that tied it 43-all with 2:42 remaining, but Fresno State went 0 for 6 from the field the rest of the way. LeDee sank one of two free throws with 2:07 left to give the Aztecs a 44-43 lead, and Mensah added a foul shot with six seconds to go. Hill missed a shot for the Bulldogs as time expired.

"I couldn't be more proud of our effort, how we hung together,"
Dutcher said. "Sometimes when things aren't going well, teams will
crumble. They'll separate. They'll get frustrated. And we just stay
singularly focused on trying to win the game."

Hill led Fresno State (9-16, 5-9) with 16 points and Eduardo Andre had 10 points, nine rebounds, two blocks and two steals.

The Bulldogs shot 31% (17 of 55) from the field and went just 2 of 25 from 3-point range.

Hill scored 11 points and Andre added eight points with five rebounds in the first half as Fresno State took a 25-23 lead into the break despite shooting 1 of 10 from 3-point distance and committing 10 turnovers.

Fresno State shot 6 of 28 (21.4%) from the field and scored just 18 points in the second half.

San Diego State is 9-0 this season when holding its opponent under 60 points.

IIP NFXT

San Diego State hosts Colorado State on Tuesday.

San Diego	Sta	te FG	3FG	FT	R	F	TP	Α	TO	S	В	MP
Johnson	*	2-4	1-1	2-3	10	2	7	0	2	1	0	29
Mensah	*	3-5	0-0	2-6	8	1	8	2	1	0	4	24
Butler	*	1-6	0-2	0-0	2	1	2	1	- 1	2	0	29
Trammell	*	2-6	0-1	0-0	1	0	4	2	0	3	0	26
Bradley	*	4-12	2-3	0-1	3	1	10	3	2	3	1	29
<u>Seiko</u>		0-1	0-1	0-0	0	0	0	1	0	0	0	19
Parrish		2-8	2-3	0-0	3	1	6	0	1	0	0	19
LeDee		1-6	0-0	4-6	5	2	6	0	- 1	0	0	12
Arop		1-1	0-0	0-0	1	4	2	0	2	1	1	13
TEAM					- 1				2			
Totals		16-49	5-11	8-16	34	12	45	9	12	10	6	200
Fresno Sta	ıte	FG	3FG	FT	R	F	TP	A	TO	s	В	MP
	ite *							A 3	TO	S 2	B	
Fresno Sta		FG	3FG	FT	R	F	TP					MP
Fresno Sta	*	FG 5-10	3FG 0-0	FT 0-0	R	F	TP	3	2	2	2	MP 34
Fresno Sta Andre Baker Jr.	*	FG 5-10 2-14	3FG 0-0 0-10	FT 0-0 0-0	R 9	F 5	TP 10	3 1	2	2	2 0	MP 34 34
Fresno Sta Andre Baker Jr. Hill	*	FG 5-10 2-14 6-16	3FG 0-0 0-10 1-9	FT 0-0 0-0 3-3	R 9 5	5 1 3	TP 10 4 16	3 1 3	2 0 5	0 0	2 0 0	MP 34 34 35
Fresno Sta Andre Baker Jr. Hill Colimerio	* * *	FG 5-10 2-14 6-16 0-2	3FG 0-0 0-10 1-9 0-0	0-0 0-0 3-3 0-0	R 9 5 6 4	5 1 3	TP 10 4 16 0	3 1 3 0	2 0 5 2	2 0 0	2 0 0	MP 34 34 35 31
Fresno Sta Andre Baker Jr. Hill Colimerio Holland	* * *	FG 5-10 2-14 6-16 0-2 1-3	3FG 0-0 0-10 1-9 0-0 1-2	FT 0-0 0-0 3-3 0-0 0-0	R 9 5 6 4 9	5 1 3 1	TP 10 4 16 0	3 1 3 0	2 0 5 2 1	2 0 0 1 2	2 0 0 0	MP 34 34 35 31 34
Andre Baker Jr. Hill Colimerio Holland Yap	* * *	FG 5-10 2-14 6-16 0-2 1-3 1-5	3FG 0-0 0-10 1-9 0-0 1-2 0-2	FT 0-0 0-0 3-3 0-0 0-0 4-4	R 9 5 6 4 9 1	5 1 3 1 3 0	TP 10 4 16 0 3 6	3 1 3 0 1	2 0 5 2 1	2 0 0 1 2	2 0 0 0	MP 34 34 35 31 34 15
Fresno Sta Andre Baker Jr. Hill Colimerio Holland Yap Campbell	* * *	FG 5-10 2-14 6-16 0-2 1-3 1-5 2-5	3FG 0-0 0-10 1-9 0-0 1-2 0-2 0-3	FT 0-0 0-0 3-3 0-0 0-0 4-4 0-0	R 9 5 6 4 9 1 2	5 1 3 1 3 0	TP 10 4 16 0 3 6 4	3 1 3 0 1 0	2 0 5 2 1	2 0 0 1 2 0	2 0 0 0 0 0	MP 34 34 35 31 34 15

Halftime: Fresno State 25, San Diego State 23. FG%: San Diego State 32.7, Fresno State 30.9.
3FG%: San Diego State 45.5, Fresno State 7.7. FT%: Fresno State 100.0, San Diego State 50.0,
Officials: Gregory Nixon, Larry Spaulding, Tommy Nunez. Technicals: none.

SAN DIEGO STATE SCHEDULE/RESULTS

Record: 21-5 (Home: 13-1, Away: 7-1, Neutral: 1-3) **Mountain West: 12-2** (Home: 6-1, Away: 6-1)

Date	SDSU NR	Opponent	cucii	Result	W-L	Record	MW	San Scorer	Diego State High Rebounder	Assists	Attendance
Nov. 7	1 9 /20	CAL STATE FULLERTON	W	80-57	W1	1-0	MILVY	Trammell - 18	Mensah - 6	Butler - 6	11,934
Nov. 11	19/20	BRIGHAM YOUNG	w	82-75	W2	2-0		LeDee - 23	Mensah - 10	Butler, Trammell - 4	12,414
Nov. 15	17/19	at Stanford	w	74-62	W3	3-0		LeDee - 14	Mensah - 6	Butler, Trammell - 6	3,954
Nov. 21	17/19	#vs. Ohio State (D)	w	88-77	W4	4-0		Bradley - 18	four players - 5	Trammell - 4	2,400
Nov. 22	17/19	#vs. 14/12 Arizona	ï	70-87	ii	4-1		Trammell - 21	Mensah - 7	Trammell - 2	2,400
Nov. 23	17/19	#vs. 9/9 Arkansas	ot-L	74-78	L2	4-2		Bradley - 23	Bradley, Johnson - 7	Trammell - 2	2,400
Nov. 29	24/24	UC IRVINE	W	72-69	W1	5-2		Mensah - 18	Bradley, Mensah - 6	Trammell - 5	12,414
Dec. 2	24/24	OCCIDENTAL	W	95-57	W2	6-2		Seiko - 20	Saunders - 8	Bradley - 8	12,115
Dec. 5	22/22	TROY	W	60-55	W3	7-2		Bradley - 19	Mensah - 9	Trammell - 4	12,038
Dec. 10	22/22	^vs. Saint Mary's (D)	Ü	61-68	ii	7-3		Bradley - 13	LeDee - 8	Arop, Trammell - 4	4,781
Dec. 12	rv/rv	KENNESAW STATE	W	88-54	W1	8-3		Parrish - 19	Mensah - 9	Bradley, Trammell - 4	11,532
Dec. 20	rv/rv	UC SAN DIEGO	W	62-46	W2	9-3		Trammell - 18	LeDee - 12	Trammell - 4	12,414
Dec. 28	rv/rv	*AIR FORCE	W	71-55	W3	10-3	1-0	Bradley - 27	Mensah - 7	Trammell - 5	12,414
Dec. 31	rv/rv	*at UNLY (D)	W	76-67	W4	11-3	2-0	Bradley - 23	Mensah - 11	Trammell - 5	7,249
Jan. 7	rv/rv	*at Wyoming (D)	W	80-75	W5	12-3	3-0	Butler - 23	LeDee - 9	Bradley, Seiko, Trammell - 3	4,346
Jan. 10	23/25	*NEVADA	W	74-65	W6	13-3	4-0	Bradley - 17	Bradley - 10	Butler, Trammell - 4	12,183
Jan. 14	23/25	*NEW MEXICO	L	67-76	LI	13-4	4-1	Bradley - 14	Johnson - 7	Bradley - 5	12,414
Jan. 18	rv/rv	*at Colorado State	ot-W	82-76	W1	14-4	5-1	Butler - 19	Johnson - 7	Bradley - 7	6,008
Jan. 21	rv/rv	*at Air Force	W	70-60	W2	15-4	6-1	Bradley, Johnson - 13	Johnson - 10	Parrish, Trammell - 2	1,489
Jan. 25	rv/rv	*UTAH STATE	W	85-75	W3	16-4	7-1	Seiko - 25	Johnson - 10	Butler, Trammell - 4	12,239
Jan. 28	rv/rv	*SAN JOSE STATE	W	72-51	W4	17-4	8-1	Johnson - 16	Johnson, Mensah - 8	Butler - 5	12,414
Jan. 31	22/rv	*at Nevada	L	66-75	LI	17-5	8-2	Bradley - 16	LeDee - 5	Butler - 5	9,357
Feb. 3	22/rv	*BOISE STATE	W	72-52	W1	18-5	9-2	Mensah - 17	Mensah - 6	Trammell - 7	12,414
Feb. 8	25/23	*at Utah State	W	63-61	W2	19-5	10-2	Bradley - 18	LeDee - 10	Butler - 5	8,765
Feb. 11	25/23	*UNLY	W	82-71	W3	20-5	11-2	Seiko - 18	Mensah - 11	Butler - 7	12,414
Feb. 15	21/20	*at Fresno State	W	45-43	W4	21-5	12-2	Bradley - 10	Johnson - 10	Bradley - 3	7,012
Feb. 21		*COLORADO STATE									
Feb. 25		*at New Mexico									
Feb. 28		*at Boise State									
March 4		*WYOMING									
March 9		+MW Quarterfinal									
March 10		+MW Semifinal									
March 11		+MW Championship									

Caps denotes home game. # - Maui Jim Maui Invitational (Lahaina, Maui). ^ - Jerry Colangelo Classic (Phoenix, Ariz.). * — Mountain West Game. + - Mountain West Men's Basketball Championship (Thomas & Mack Center; Las Vegas, Nevada). SDSU NR - San Diego State national ranking (Associated Press and USA Today coaches polls at game time). Time to the right of opponent name indicates time remaining on a game-winning shot. D - Indicates game played during the afternoon.

Record/Attendance Summary

	G	W-L	Total	Average	High
Home	14	13-1	171,353	12,239	12,414 vs. Brigham Young (Nov. 11), UC Irvine (Nov. 29), UC San Diego (Dec. 20), Air Force (Dec. 28), New Mexico (Jan. 14), San
					Jose State (Jan. 28), Boise State (Feb. 3), UNLV (Feb. 11)
Mountain West	7	6-1	86,492	12,356	12,414 vs. Air Force (Dec. 28), New Mexico (Jan. 14), San Jose State (Jan. 28), Boise State (Feb. 3), UNLY (Feb. 11)
Away	8	7-1	48,171	6,021	9,357 at Nevada (Jan. 31)
Mountain West	7	6-1	44,226	6,318	9,357 at Nevada (Jan. 31)
Neutral	4	1-3	11,981	2,995	4,781 vs. Saint Mary's (Dec. 10)
Total	26	21-5	231,505	8,904	12,414 vs. Brigham Young (Nov. 11), UC Irvine (Nov. 29), UC San Diego (Dec. 20), Air Force (Dec. 28), New Mexico (Jan. 14), San
					Jose State (Jan. 28), Boise State (Feb. 3), UNLV (Feb. 11)
Mountain West	14	12-2	130,718	9,337	12,414 vs. Air Force (Dec. 28), New Mexico (Jan. 14), San Jose State (Jan. 28), Boise State (Feb. 3), UNLY (Feb. 11)

Win/	Loss	Ma	rgin																										
	1	2	3	4	5	6	7	8	9	10	-11	12	13	14	15	16	17	18	19	20	21	22	23	25	34	38	=<3	=<5	=<10
Win		2	1		2	1	1		2	2	2	1				2				1	1		1		1	1	3	5	11
Loss				1			1		2								1											1	4

OPPONENTS

SEASON STATISTICS

Record: 21-5 (Home: 13-1, Away: 7-1, Neutral: 1-3)

							TOTAL			3-PTS						REBO	UNDS									
No.	Player	GP	GS	Min	Avg	FG	FGA	Pct	3FG	FGA	Pct	FT	FTA	Pct	Off	Def	Tot	Avg	PF	FO	Α	TO	Blk	Stl	Pts	Avg
20	BRADLEY, Matt	26	26	693	26.7	119	289	.412	42	112	.375	59	75	.787	19	83	102	3.9	44	1	56	40	6	20	339	13.0
12	TRAMMELL, Darrion	25	25	684	27.4	78	218	.358	31	101	.307	59	76	.776	7	48	55	2.2	40	0	91	44	3	38	246	9.8
05	BUTLER, Lamont	26	26	670	25.8	86	208	.413	27	82	.329	32	46	.696	6	53	59	2.3	75	1	84	52	2	42	231	8.9
00	JOHNSON, Keshad	26	26	566	21.8	80	142	.563	8	32	.250	42	68	.618	43	87	130	5.0	39	1	17	21	10	12	210	8.1
03	PARRISH, Micah	26	1	558	21.5	64	154	.416	32	85	.376	36	47	.766	20	64	84	3.2	51	1	14	30	5	22	196	7.5
13	LEDEE, Jaedon	26	1	466	17.9	64	134	.478	0	7	.000	62	82	.756	50	85	135	5.2	54	0	27	24	5	13	190	7.3
02	SEIKO, Adam	24	0	495	20.6	52	107	.486	45	90	.500	19	24	.792	7	29	36	1.5	27	0	17	17	0	9	168	7.0
31	MENSAH, Nathan	26	25	553	21.3	67	123	.545	1	1	1.000	45	66	.682	56	102	158	6.1	52	3	13	28	41	18	180	6.9
33	AROP, Aguek	24	0	370	15.4	45	65	.692	1	4	.250	12	19	.632	23	38	61	2.5	47	0	21	20	10	13	103	4.3
21	BYRD, Miles	4	0	40	10.0	7	13	.538	2	7	.286	1	2	.500	0	2	2	0.5	3	0	6	4	0	2	17	4.3
11	JOHNSON JR, Demarsha	4	0	25	6.3	3	5	.600	0	0	.000	2	2	1.000	1	4	5	1.3	1	0	1	3	1	0	8	2.0
14	ALGER, Cade	5	0	13	2.6	2	4	.500	2	4	.500	0	0	.000	0	2	2	0.4	1	0	0	0	0	0	6	1.2
25	SAUNDERS, Elijah	12	0	86	7.2	5	18	.278	2	11	.182	2	6	.333	4	12	16	1.3	3	0	8	7	1	0	14	1.2
04	BARNETT, Jared	5	0	22	4.4	1	5	.200	1	2	.500	0	0	.000	1	2	3	0.6	2	0	3	4	0	1	3	0.6
42	BROUGHTON, Triston	2	0	3	1.5	0	0	.000	0	0	.000	0	0	.000	0	0	0	0.0	1	0	0	0	0	0	0	0.0
24	BROUGHTON, Tyler	4	0	6	1.5	0	0	.000	0	0	.000	0	0	.000	0	1	1	0.3	0	0	0	2	0	1	0	0.0
	TEAM														34	45	79	3.2	0			22			0	
	DIEGO STATE	26					1,485	.453	194	538	.361	371	513	.723	271	657		35.7	440		358	318	84	191	1,911	73.5
OPP	ONENTS	26				600	1,426	.421	171	592	.289	316	425	.744	214	590	804	30.9	486	12	284	355	77	172	1,687	64.9
sco	RE BY PERIODS:		1.4		2nd		ОТ	Total																		
	DIEGO STATE		<u>1 st</u> 963		<u>2na</u> 924		<u>OT</u> 24	Total																		
								-1,911																		
UPPC	ONENTS		739		926		22	-1,687																		

Mountain West: 12-2 (Home: 6-1, Away: 6-1)

							TOTAL			3-PTS						RFRO	UNDS									
No.	Player	GP	GS	Min	Avq	FG	FGA	Pct	3FG	FGA	Pct	FT	FTA	Pct	Off	Def	Tot	Avq	PF	FO	Α	TO	Blk	Stl	Pts	Avg
20	BRADLEY, Matt	14	14	389	27.8	72	167	.431	30	67	.448	34	47	.723	11	40	51	3.6	23	0	33	17	3	12	208	14.9
05	BUTLER, Lamont	14	14	374	26.7	48	120	.400	17	51	.333	18	23	.783	5	28	33	2.4	43	1	46	31	0	17	131	9.4
00	JOHNSON, Keshad	14	14	327	23.4	47	83	.566	5	17	.294	24	39	.615	24	56	80	5.7	21	0	8	- 11	7	8	123	8.8
02	SEIKO, Adam	13	0	295	22.7	31	64	.484	30	56	.536	9	12	.750	3	13	16	1.2	17	0	- 11	- 11	0	4	101	7.8
12	TRAMMELL, Darrion	14	14	364	26.0	33	100	.330	13	49	.265	22	32	.688	4	21	25	1.8	18	0	51	28	3	16	101	7.2
03	PARRISH, Micah	14	0	296	21.1	31	77	.403	13	37	.351	22	27	.815	16	36	52	3.7	33	1	8	16	3	10	97	6.9
31	MENSAH, Nathan	14	14	301	21.5	34	66	.515	0	0	.000	28	41	.683	35	52	87	6.2	27	1	8	12	22	6	96	6.9
13	LEDEE, Jaedon	14	0	248	17.7	33	63	.524	0	3	.000	28	38	.737	29	46	75	5.4	30	0	11	10	3	5	94	6.7
33	AROP, Aguek	13	0	203	15.6	21	32	.656	1_	2	.500	9	11_	.818	11	23	34	2.6	26	0	9	13	8	5	52	4.0
25	SAUNDERS, Elijah	6	0	20	3.3	1	3	.333	0	2	.000	0	1	.000	0	4	4	0.7	1	0	1	1	0	0	2	0.3
24	BROUGHTON, Tyler	2	0	2	1.0	0	0	.000	0	0	.000	0	0	.000	0	0	0	0.0	0	0	0	0	0	0	0	0.0
42	BROUGHTON, Triston	1	0	1	1.0	0	0	.000	0	0	.000	0	0	.000	0	0	0	0.0	1	0	0	0	0	0	0	0.0
14	ALGER, Cade	2	0	2	1.0	0	0	.000	0	0	.000	0	0	.000	0	0	0	0.0	0	0	0	0	0	0	0	0.0
11	JOHNSON JR, Demarsha	1	0	1	1.0	0	0	.000	0	0	.000	0	0	.000	0	1	1	1.0	0	0	0	0	0	0	0	0.0
04	BARNETT, Jared	2	0	2	1.0	0	0	.000	0	0	.000	0	0	.000	0	0	0	0.0	0	0	0	0	0	0	0	0.0
	TEAM														16	24	40	3.1	0			17			0	
SAN	DIEGO STATE	14				351	775	.453	109	284	.384	194	271	.716	154	344	498	35.6	240	3	186	167	49	83	1,005	71.8
OPP	ONENTS	14				318	752	.423	93	332	.280	173	226	.765	115	294	409	29.2	247	7	163	159	43	88	902	64.4
SCO	RE BY PERIODS:		<u>1st</u>		2nd		<u>OT</u>	<u>Total</u>																		
SAN	DIEGO STATE		520		468		17	-1,005																		

11

-902

387

504

HOME/AWAY STATISTICS

Home: 13-1

							TOTAL			3-PTS						REBO	UNDS									
No.	Player	GP	GS	Min	Avg	FG	FGA	Pct	3FG	FGA	Pct	FT	FTA	Pct	Off	Def	Tot	Avg	PF	FO	Α	TO	Blk	Stl	Pts	Avg
20	BRADLEY, Matt	14	14	356	25.4	57	139	.410	20	53	.377	27	34	.794	10	42	52	3.7	22	0	36	19	4	8	161	11.5
12	TRAMMELL, Darrion	13	13	362	27.8	41	109	.376	21	57	.368	23	30	.767	5	25	30	2.3	22	0	50	23	3	16	126	9.7
02	SEIKO, Adam	13	0	264	20.3	38	76	.500	35	65	.538	12	13	.923	6	15	21	1.6	10	0	9	8	0	5	123	9.5
31	MENSAH, Nathan	14	13	306	21.9	48	77	.623	1	1	1.000	32	45	.711	29	62	91	6.5	22	1	6	14	19	12	129	9.2
00	JOHNSON, Keshad	14	14	297	21.2	48	82	.585	3	16	.188	22	40	.550	26	43	69	4.9	19	0	13	- 11	7	9	121	8.6
05	BUTLER, Lamont	14	14	340	24.3	43	98	.439	14	44	.318	10	17	.588	4	35	39	2.8	45	0	57	33	1	31	110	7.9
13	LEDEE, Jaedon	14	1	261	18.6	36	73	.493	0	6	.000	37	51	.725	27	41	68	4.9	28	0	19	15	4	7	109	7.8
03	PARRISH, Micah	14	1	286	20.4	33	84	.393	15	45	.333	20	27	.741	- 11	32	43	3.1	21	0	8	17	3	13	101	7.2
21	BYRD, Miles	4	0	40	10.0	7	13	.538	2	7	.286	1	2	.500	0	2	2	0.5	3	0	6	4	0	2	17	4.3
33	AROP, Aguek	12	0	140	11.7	15	21	.714	1	2	.500	3	8	.375	7	16	23	1.9	17	0	12	5	4	5	34	2.8
11	JOHNSON JR, Demarsha	4	0	25	6.3	3	5	.600	0	0	.000	2	2	1.000	1	4	5	1.3	1	0	1	3	1	0	8	2.0
25	SAUNDERS, Elijah	10	0	79	7.9	5	16	.313	2	10	.200	2	6	.333	4	12	16	1.6	2	0	8	6	1	0	14	1.4
14	ALGER, Cade	5	0	13	2.6	2	4	.500	2	4	.500	0	0	.000	0	2	2	0.4	1	0	0	0	0	0	6	1.2
04	BARNETT, Jared	5	0	22	4.4	1	5	.200	1	2	.500	0	0	.000	1	2	3	0.6	2	0	3	4	0	1	3	0.6
42	BROUGHTON, Triston	2	0	3	1.5	0	0	.000	0	0	.000	0	0	.000	0	0	0	0.0	1	0	0	0	0	0	0	0.0
24	BROUGHTON, Tyler	4	0	6	1.5	0	0	.000	0	0	.000	0	0	.000	0	1	1	0.3	0	0	0	2	0	1	0	0.0
	TEAM														17	28	45	3.2	0			9			0	
SAN	DIEGO STATE	14				377	802	.470	117	312	.375	191	275	.695	148	362	510	36.4	216	1	228	173	47	110	1,062	75.9
OPP	ONENTS	14				309	770	.401	91	322	.283	149	206	.723	116	302	418	29.9	257	4	142	205	29	97	858	61.3

 SCORE BY PERIODS:
 1st
 2nd
 Total

 SAN DIEGO STATE
 531
 -1,062

 OPPONENTS
 371
 487
 -858

368

439

22

-829

OPPONENTS

Away/Neutral: 8-4 (Away: 7-1, Neutral: 1-3)

						TOTAL			3-PTS						REBO	UNDS									
No.	Player	GP GS	Min	Avg	FG	FGA	Pct	3FG	FGA	Pct	FT	FTA	Pct	Off	Def	Tot	Avg	PF	FO	Α	TO	Blk	Stl	Pts	Avg
20	BRADLEY, Matt	12 12	337	28.1	62	150	.413	22	59	.373	32	41	.780	9	41	50	4.2	22	1	20	21	2	12	178	14.8
05	BUTLER, Lamont	12 12	330	27.5	43	110	.391	13	38	.342	22	29	.759	2	18	20	1.7	30	- 1	27	19	1	11	121	10.1
12	TRAMMELL, Darrion	12 12	322	26.8	37	109	.339	10	44	.227	36	46	.783	2	23	25	2.1	18	0	41	21	0	22	120	10.0
03	PARRISH, Micah	12 0	272	22.7	31	70	.443	17	40	.425	16	20	.800	9	32	41	3.4	30	1	6	13	2	9	95	7.9
00	JOHNSON, Keshad	12 12	269	22.4	32	60	.533	5	16	.313	20	28	.714	17	44	61	5.1	20	1	4	10	3	3	89	7.4
13	LEDEE, Jaedon	12 0	205	17.1	28	61	.459	0	1	.000	25	31	.806	23	44	67	5.6	26	0	8	9	1	6	81	6.8
33	AROP, Aguek	12 0	230	19.2	30	44	.682	0	2	.000	9	- 11	.818	16	22	38	3.2	30	0	9	15	6	8	69	5.8
31	MENSAH, Nathan	12 12	247	20.6	19	46	.413	0	0	.000	13	21	.619	27	40	67	5.6	30	2	7	14	22	6	51	4.3
02	SEIKO, Adam	11 0	231	21.0	14	31	.452	10	25	.400	7	- 11	.636	1	14	15	1.4	17	0	8	9	0	4	45	4.1
25	SAUNDERS, Elijah	2 0	7	3.5	0	2	.000	0	1	.000	0	0	.000	0	0	0	0.0	1	0	0	1	0	0	0	0.0
	TEAM													17	17	34	3.1	0			13			0	
SAN	DIEGO STATE	12			296	683	.433	77	226	.341	180	238	.756	123	295	418	34.8	224	6	130	145	37	81	849	70.8
OPP	ONENTS	12			291	656	.444	80	270	.296	167	219	.763	98	288	386	32.2	229	8	142	150	48	75	829	69.1
	RE BY PERIODS: DIEGO STATE	<u>1 s</u> 432	-	2nd 393		<u>ОТ</u> 24	<u>Total</u> -849																		

OPPONENTS

164

-384

WIN/LOSS STATISTICS

Wins: 21

							TOTAL			3-PTS						REBO	UNDS									
No.	Player	GP	GS	Min	Avg	FG	FGA	Pct	3FG	FGA	Pct	FT	FTA	Pct	Off	Def	Tot	Avg	PF	FO	Α	TO	Blk	Stl	Pts	Avg
20	BRADLEY, Matt	21	21	548	26.1	94	218	.431	36	86	.419	44	57	.772	16	64	80	3.8	34	1	48	31	6	17	268	12.8
12	TRAMMELL, Darrion	20	20	545	27.3	59	160	.369	28	76	.368	45	56	.804	7	40	47	2.4	30	0	79	37	3	31	191	9.6
05	BUTLER, Lamont	21	21	548	26.1	74	169	.438	25	70	.357	22	31	.710	6	45	51	2.4	59	0	72	39	2	37	195	9.3
13	LEDEE, Jaedon	21	1	376	17.9	56	113	.496	0	7	.000	55	74	.743	45	70	115	5.5	41	0	22	18	4	10	167	8.0
00	JOHNSON, Keshad	21	21	445	21.2	62	117	.530	7	29	.241	35	55	.636	36	67	103	4.9	28	0	15	19	9	9	166	7.9
03	PARRISH, Micah	21	1	442	21.0	55	127	.433	28	67	.418	27	35	.771	17	54	71	3.4	41	1	13	24	5	20	165	7.9
02	SEIKO, Adam	19	0	396	20.8	45	92	.489	40	77	.519	15	19	.789	6	22	28	1.5	21	0	14	- 11	0	5	145	7.6
31	MENSAH, Nathan	21	20	457	21.8	56	107	.523	1	1	1.000	40	60	.667	46	88	134	6.4	32	0	12	19	37	14	153	7.3
21	BYRD, Miles	4	0	40	10.0	7	13	.538	2	7	.286	1	2	.500	0	2	2	0.5	3	0	6	4	0	2	17	4.3
33	AROP, Aguek	20	0	281	14.1	34	51	.667	1	3	.333	6	11	.545	18	32	50	2.5	40	0	16	17	7	12	75	3.8
11	JOHNSON JR, Demarsha	4	0	25	6.3	3	5	.600	0	0	.000	2	2	1.000	1	4	5	1.3	1_	0	1_	3	1	0	8	2.0
25	SAUNDERS, Elijah	10	0	78	7.8	5	16	.313	2	10	.200	2	6	.333	4	10	14	1.4	2	0	7	7	1	0	14	1.4
14	ALGER, Cade	5	0	13	2.6	2	4	.500	2	4	.500	0	0	.000	0	2	2	0.4	1	0	0	0	0	0	6	1.2
04	BARNETT, Jared	5	0	22	4.4	1	5	.200	1	2	.500	0	0	.000	1	2	3	0.6	2	0	3	4	0	1	3	0.6
42	BROUGHTON, Triston	2	0	3	1.5	0	0	.000	0	0	.000	0	0	.000	0	0	0	0.0	1	0	0	0	0	0	0	0.0
24	BROUGHTON, Tyler	4	0	6	1.5	0	0	.000	0	0	.000	0	0	.000	0	1	1	0.3	0	0	0	2	0	1	0	0.0
	TEAM														25	35	60	3.0	0			19			0	
SAN	DIEGO STATE	21				553	1,197	.462	173	439	.394	294	408	.721	228	538	766	36.5	336	2	308	254	75	159	1,573	74.9
OPP	ONENTS	21				466	1,151	.405	142	502	.283	229	308	.744	179	450	629	30.0	389	8	235	291	62	135	1,303	62.0
	DE DV DEDIADO				0 1		AT																			
	RE BY PERIODS:		1st		2nd		<u>OT</u>		<u>tal</u>																	
	DIEGO STATE-		802		754		17	,	573																	
UPPO	NENTS		575		717		11	-I,:	303																	

Losses: 5

							TOTAL			3-PTS						REBO	UNDS									
No.	Player	GP (GS	Min	Avg	FG	FGA	Pct	3FG	FGA	Pct	FT	FTA	Pct	Off	Def	Tot	Avg	PF	FO	Α	TO	Blk	Stl	Pts	Avg
20	BRADLEY, Matt	5	5	145	29.0	25	71	.352	6	26	.231	15	18	.833	3	19	22	4.4	10	0	8	9	0	3	71	14.2
12	TRAMMELL, Darrion	5	5	139	27.8	19	58	.328	3	25	.120	14	20	.700	0	8	8	1.6	10	0	12	7	0	7	55	11.0
00	JOHNSON, Keshad	5	5	121	24.2	18	25	.720	1	3	.333	7	13	.538	7	20	27	5.4	11	1	2	2	1	3	44	8.8
05	BUTLER, Lamont	5	5	122	24.4	12	39	.308	2	12	.167	10	15	.667	0	8	8	1.6	16	1	12	13	0	5	36	7.2
33	AROP, Aguek	4	0	89	22.3	- 11	14	.786	0	1	.000	6	8	.750	5	6	- 11	2.8	7	0	5	3	3	1	28	7.0
03	PARRISH, Micah	5	0	116	23.2	9	27	.333	4	18	.222	9	12	.750	3	10	13	2.6	10	0	1	6	0	2	31	6.2
31	MENSAH, Nathan	5	5	96	19.2	- 11	16	.688	0	0	.000	5	6	.833	10	14	24	4.8	20	3	1	9	4	4	27	5.4
02	SEIKO, Adam	5	0	99	19.8	7	15	.467	5	13	.385	4	5	.800	1	7	8	1.6	6	0	3	6	0	4	23	4.6
13	LEDEE, Jaedon	5	0	90	18.0	8	21	.381	0	0	.000	7	8	.875	5	15	20	4.0	13	0	5	6	1	3	23	4.6
25	SAUNDERS, Elijah	2	0	8	4.0	0	2	.000	0	1	.000	0	0	.000	0	2	2	1.0	1	0	1	0	0	0	0	0.0
	TEAM														9	10	19	3.8	0			3			0	
SAN	DIEGO STATE	5				120	288	.417	21	99	.212	77	105	.733	43	119	162	32.4	104	5	50	64	9	32	338	67.6
OPPO	ONENTS	5				134	275	.487	29	90	.322	87	117	.744	35	140	175	35.0	97	4	49	64	15	37	384	76.8
SCOR	RE BY PERIODS:		<u>1 st</u>		2nd		<u>0T</u>		<u>tal</u>																	
SAN D	IEGO STATE		161		170		7	-:	338																	

2022 MAUI JIM MAUI INVITATIONAL TOURNAMENT

Record: 1-2 (Neutral: 1-2)

							TOTAL			3-PTS						REBO	UNDS									
No.	Player	GP	GS	Min	Avg	FG	FGA	Pct	3FG	FGA	Pct	FT	FTA	Pct	Off	Def	Tot	Avg	PF	FO	Α	TO	Blk	Stl	Pts	Avg
20	BRADLEY, Matt	3	3	76	25.3	16	39	.410	5	15	.333	9	- 11	.818	1	10	- 11	3.7	8	1	2	5	0	3	46	15.3
12	TRAMMELL, Darrion	3	3	87	29.0	12	37	.324	2	14	.143	14	17	.824	0	6	6	2.0	5	0	8	4	0	6	40	13.3
05	BUTLER, Lamont	3	3	77	25.7	- 11	29	.379	1	6	.167	5	7	.714	0	4	4	1.3	8	0	4	8	0	3	28	9.3
03	PARRISH, Micah	3	0	76	25.3	10	19	.526	5	14	.357	2	3	.667	0	10	10	3.3	5	0	2	4	0	2	27	9.0
00	JOHNSON, Keshad	3	3	74	24.7	9	16	.563	0	2	.000	6	9	.667	6	-11	17	5.7	8	1	3	2	1	0	24	8.0
33	AROP, Aguek	3	0	63	21.0	8	10	.800	0	1	.000	3	4	.750	3	7	10	3.3	6	0	3	2	1	1	19	6.3
02	SEIKO, Adam	3	0	59	19.7	6	9	.667	2	5	.400	4	4	1.000	0	8	8	2.7	2	0	1	4	0	2	18	6.0
13	LEDEE, Jaedon	3	0	50	16.7	5	17	.294	0	0	.000	7	8	.875	2	7	9	3.0	7	0	2	2	1	3	17	5.7
31	MENSAH, Nathan	3	3	59	19.7	5	8	.625	0	0	.000	3	4	.750	6	10	16	5.3	9	1	1	3	5	3	13	4.3
25	SAUNDERS, Elijah	1	0	4	4.0	0	2	.000	0	1	.000	0	0	.000	0	0	0	0.0	1	0	0	0	0	0	0	0.0
	TEAM														7	3	10	3.3	0			1			0	
SAN	DIEGO STATE	3				82	186	.441	15	58	.259	53	67	.791	25	76	101	33.7	59	3	26	35	8	23	232	77.3
OPP	ONENTS	3				86	184	.467	19	59	.322	51	67	.761	27	88	115	38.3	62	2	33	43	11	19	242	80.7

 SCORE BY PERIODS:
 1st
 2nd
 OT
 Total

 SAN DIEGO STATE
 105
 120
 7
 -232

 OPPONENTS
 89
 142
 11
 -242

2022 JERRY COLANGELO CLASSIC

Record: 0-1 (Neutral: 0-1)

							TOTAL			3-PTS						REBO	UNDS									
No.	Player	GP	GS	Min	Avg	FG	FGA	Pct	3FG	FGA	Pct	FT	FTA	Pct	Off	Def	Tot	Avg	PF	FO	Α	TO	Blk	Stl	Pts	Avg
20	BRADLEY, Matt	1	1	29	29.0	4	13	.308	0	4	.000	5	5	1.000	1	4	5	5.0	2	0	0	3	0	0	13	13.0
00	JOHNSON, Keshad	1	1	21	21.0	5	6	.833	1	2	.500	1	1	1.000	1	3	4	4.0	0	0	0	0	0	1	12	12.0
05	BUTLER, Lamont	1	1	30	30.0	3	7	.429	0	1	.000	5	8	.625	0	3	3	3.0	2	0	2	0	0	1	11	11.0
12	TRAMMELL, Darrion	1	1	27	27.0	3	11	.273	1	4	.250	0	1	.000	0	2	2	2.0	3	0	4	2	0	0	7	7.0
33	AROP, Aguek	1	0	21	21.0	3	5	.600	0	0	.000	0	0	.000	3	0	3	3.0	2	0	4	1	1	1	6	6.0
31	MENSAH, Nathan	1	1	19	19.0	2	4	.500	0	0	.000	0	0	.000	2	2	4	4.0	5	1	0	2	1	0	4	4.0
03	PARRISH, Micah	1	0	19	19.0	1	4	.250	1	2	.500	1	2	.500	0	1	1	1.0	1	0	0	1	0	0	4	4.0
13	LEDEE, Jaedon	1	0	18	18.0	2	4	.500	0	0	.000	0	0	.000	3	5	8	8.0	2	0	1	2	0	0	4	4.0
02	SEIKO, Adam	1	0	16	16.0	0	2	.000	0	2	.000	0	1	.000	0	1	1	1.0	2	0	0	1	0	0	0	0.0
	TEAM														2	2	4	4.0	0			1			0	
SAN	DIEGO STATE	1				23	56	.411	3	15	.200	12	18	.667	12	23	35	35.0	19	1	11	13	2	3	61	61.0
OPP	ONENTS	1				24	49	.490	6	18	.333	14	20	.700	5	27	32	32.0	24	1	8	11	3	9	68	68.0

 SCORE BY PERIODS:
 1st
 2nd
 Total

 SAN DIEGO STATE
 35
 26
 -61

 OPPONENTS
 35
 33
 -68

QUADRANT 1 & 2 GAMES

Record: 8-5 (Home: 3-1, Away: 4-1, Neutral: 1-3)

						TOTAL			3-PTS						REBO	UNDS									
No.	Player	GP G	S Min	Avg	FG	FGA	Pct	3FG	FGA	Pct	FT	FTA	Pct	Off	Def	Tot	Avg	PF	FO	Α	TO	Blk	Stl	Pts	Avg
20	BRADLEY, Matt	13 1	3 350	26.9	59	160	.369	21	66	.318	36	47	.766	9	44	53	4.1	31	1	23	22	2	10	175	13.5
05	BUTLER, Lamont	13 1	3 344	26.5	44	108	.407	12	34	.353	24	33	.727	0	21	21	1.6	38	1	41	27	1	15	124	9.5
12	TRAMMELL, Darrion	13 1	3 349	26.8	36	112	.321	- 11	50	.220	38	51	.745	2	27	29	2.2	21	0	49	23	0	18	121	9.3
00	JOHNSON, Keshad	13 1	3 300	23.1	42	71	.592	3	15	.200	17	28	.607	21	43	64	4.9	18	1	8	10	4	7	104	8.0
03	PARRISH, Micah	13	0 287	22.1	35	78	.449	16	44	.364	16	23	.696	14	33	47	3.6	28	1	5	14	2	9	102	7.8
02	SEIKO, Adam	13	0 270	20.8	27	51	.529	22	43	.512	15	19	.789	3	17	20	1.5	16	0	8	13	0	4	91	7.0
13	LEDEE, Jaedon	13	0 229	17.6	33	64	.516	0	3	.000	22	27	.815	16	46	62	4.8	28	0	12	8	2	5	88	6.8
33	AROP, Aguek	12	0 217	18.1	30	42	.714	1	2	.500	9	- 11	.818	13	21	34	2.8	24	0	12	12	6	7	70	5.8
31	MENSAH, Nathan	13 1	3 287	22.1	26	47	.553	0	0	.000	23	32	.719	25	45	70	5.4	31	3	5	15	19	8	75	5.8
25	SAUNDERS, Elijah	4	0 13	3.3	1	4	.250	0	2	.000	0	0	.000	0	3	3	0.8	2	0	1	1	0	0	2	0.5
04	BARNETT, Jared	1	0 1	1.0	0	0	.000	0	0	.000	0	0	.000	0	0	0	0.0	0	0	0	0	0	0	0	0.0
11	JOHNSON JR, Demarsha	1	0 1	1.0	0	0	.000	0	0	.000	0	0	.000	0	1	1	1.0	0	0	0	0	0	0	0	0.0
14	ALGER, Cade	1	0 1	1.0	0	0	.000	0	0	.000	0	0	.000	0	0	0	0.0	0	0	0	0	0	0	0	0.0
24	BROUGHTON, Tyler	1	0 1	1.0	0	0	.000	0	0	.000	0	0	.000	0	0	0	0.0	0	0	0	0	0	0	0	0.0
	TEAM													18	25	43	3.3	0			13			0	
SAN	DIEGO STATE	13			333	737	.452	86	259	.332	200	271	.738	121	326	447	34.4	237	7	164	158	36	83	952	73.2
<u>OPP</u>	ONENTS	13			322	733	.439	84	290	.290	191	255	.749	112	310	422	32.5	255	8	147	158	46	84	919	70.7

SCORE BY PERIODS:	1 st	2nd	OT	Total
SAN DIEGO STATE	484	444	24	-952
OPPONENTS	390	507	22	-919

TEAM GAME-BY-GAME

Opponent	Site/Date	FG-FGA	Pct	3P-3PA	Pct	FT-FTA	Pct	Off-Def	Tot	PF	AT	TO	ST	BS	1st-2nd	Pts
at (19/20) SDSU	H	28-52	.538	8-18	.444	16-23	.696	5-25	30	16	18	12	12	1	32-48	80
Cal State Fullerton	11/7	20-51	.392	4-22	.182	13-17	.765	8-23	31	20	6	18	6		25-32	57
at (19/20) SDSU	H	26-65	.400	4-14	.286	26-37	.703	14-25	39	19	15	10	16	4	36-46	82
Brigham Young	11/11	28-61	.459	9-26	.346	10-16	.625	10-27	37	26	10	20	5		40-35	75
(17/19) SDSU	A	26-51	.510	8-21	.381	14-18	.778	3-24	27	21	15	11	9	2	41-33	74
at Stanford	11/15	21-52	.404	4-18	.222	16-24	.667	12-20	32	19	10	17		4	30-32	62
(17/19) SDSU	N	31-61	.508	10-21	.476	16-20	.800	7-30	37	16	14	7	3	5	37-51	88
vs. Ohio State	11/21	28-66	.424	7-22	.318	14-15	.933	8-26	34	20	9	8	4	4	26-51	77
(17/19) SDSU	N	24-63	.381	3-19	.158	19-24	.792	11-19	30	20	4	13	11	1	33-37	70
vs. (14/12) Arizona	11/22	34-58	.586	9-20	.450	10-14	.714	9-32	41	22	16	19	6		37-50	87
(17/19) SDSU	N	27-63	.435	2-18	.111	18-23	.783	7-27	34	23	8	15	9	2	35-32-7	74
vs. (9/9) Arkansas	11/23	24-60	.400	3-17	.176	27-38	.711	10-30	40	20	8	16	9	3	26-41-11	78
at (24/24) SDSU	H	27-58	.466	6-21	.286	12-20	.600	10-24	34	15	16	14	9	3	32-40	72
UC Irvine	11/29	25-56	.446	7-17	.412	12-14	.857	7-24	31	19	13	16	7	1	30-39	69
at (24/24) SDSU	H	35-67	.522	19-37	.514	6-11	.545	15-26	41	4	26	12	5	4	59-36	95
Occidental	12/2	24-57	.421	7-21	.333	2-2	1.000	5-21	26	14	15	17	7	2	29-28	57
at (22/22) SDSU	H	22-53	.415	4-22	.182	12-13	.923	11-26	37	13	12	17	9	1	29-31	60
Troy	12/5	19-58	.328	9-28	.321	8-11	.727	13-19	32	16	10	17	7	2	33-22	55
(22/22) SDSU vs. Saint Mary's	N 12/10	23-56 24-49	.411 .490	3-15 6-18	.200 .333	12-18 14-20	.667 .700	12-23 5-27	35 32	19 24	11 8	13 11	3	2	35-26 35-33	61 68
at (rv/rv) SDSU	H	31-61	.508	8-24	.333	18-25	.720	9-30	39	21	21	22	13	3	39-49	88
Kennesaw State	12/12	17-49	.347	8-23	.348	12-20	.600	6-22	28	25	12	21	9	2	25-29	54
at (rv/rv) SDSU	H	22-61	.361	10-24	.417	8-10	.800	13-34	47	13	12	15	9	7	35-27	62
UC San Diego	12/20	18-57	.316	5-28	.179	5-8	.625	6-25	31	14	4	16	12	2	16-30	46
at (rv/rv) SDSU	H	24-49	.490	11-23	.478	12-18	.667	9-21	30	13	10	14	8	5	36-35	71
Air Force	12/28	21-49	.429	8-22	.364	5-5	1.000	6-14	20	16	15	15	7	2	23-32	55
(rv/rv) SDSU	A	23-51	.451	11-21	.524	19-27	.704	14-25	39	16	8	22	8	4	44-32	76
at UNLV	12/31	22-60	.367	10-36	.278	13-15	.867	13-15	28	26	15	15		3	33-34	67
(rv/rv) SDSU at Wyoming	A 1/7	29-58 26-45	.500 .578	12-26 10-22	.462 .455	10-12 13-16	.833 .813	11-18 4-20	29 24	20 12	14 11	10 14	8	2 2	43-37 42-33	80 75
at (23/25) SDSU	H	25-50	.500	8-21	.381	16-20	.800	7-26	33	15	18	12	6	3	44-30	74
(rv/rv) Nevada	1/10	23-58	.397	5-25	.200	14-18	.778	8-21	29	18	9	8	9	1	27-38	65
at (23/25) SDSU	H	25-59	.424	6-24	.250	11-21	.524	8-27	35	20	14	12	6	3	28-39	67
(rv/rv) New Mexico	1/14	27-58	.466	6-18	.333	16-22	.727	7-29	36	15	5	12	8	1	38-38	76
(rv/rv) SDSU	A	29-64	.453	7-19	.368	17-25	.680	14-24	38	17	17	10	10	4	28-37-17	82
at Colorado State	1/18	26-57	.456	11-29	.379	13-15	.867	7-25	32	23	19	14	7	8	34-31-11	76
(rv/rv) SDSU at Air Force	A 1/21	22-57 24-52	.386 .462	4-15 8-26	.267 .308	22-23 4-10	.957 .400	15-30 4-21	45 25	17 19	6 14	8	1	4	39-31 24-36	70 60
at (rv/rv) SDSU	H	28-58	.483	12-22	.545	17-20	.850	13-20	33	10	18	9	6	1	42-43	85
Utah State	1/25	29-61	.475	11-33	.333	6-10	.600	12-18	30	17	16	10	5	3	27-48	75
at (rv/rv) SDSU	H	27-58	.466	5-16	.313	13-22	.591	11-23	34	17	12	3	3	3	33-39	72
San Jose State	1/28	17-49	.347	4-19	.211	13-18	.722	11-25	36	19	9	13	1		14-37	51

2022-23 STATISTICS

TEAM GAME-BY-GAME

Opponent	Site/Date	FG-FGA	Pct	3P-3PA	Pct	FT-FTA	Pct	Off-Def	Tot	PF	AT	TO	ST	BS	1st-2nd	Pts
(No. 22/rv) SDSU	A	21-48	.438	7-23	.304	17-19	.895	5-23	28	22	13	11	3	1	30-36	66
at (rv/) Nevada	1/31	25-50	.500	5-17	.294	20-23	.870	4-22	26	16	12	6	5	4	28-47	75
at (No. 22/rv) SDSU	H	26-51	.510	4-18	.222	16-23	.696	5-31	36	18	13	10	3	4 2	43-29	72
(rv/) Boise State	2/3	19-52	.365	2-18	.111	12-19	.632	7-21	28	21	8	12	4		21-31	52
(No. 25/23) SDSU	A	25-63	.397	5-17	.294	8-13	.615	15-27	42	21	11	13	6	4	44-19	63
at (rv/rv) Utah State	2/8	20-52	.385	5-19	.263	16-22	.727	10-24	34	15	12	10	7	6	28-33	61
at (No. 25/23) SDSU	H	31-60	.517	12-28	.429	8-12	.667	18-24	42	23	23	21	5	5	43-39	82
UNLV	2/11	22-54	.407	6-22	.273	21-26	.808	10-13	23	17	10	10	10	1	23-48	71
(No. 21/20) SDSU	A	16-49	.327	5-11	.455	8-16	.500	9-25	34	12	9	12	10	6	23-22	45
at Fresno State	2/15	17-55	.309	2-25	.080	7-7	1.000	12-26	38	14	8	14	5		25-18	43

INDIVIDUAL GAME-BY-GAME (POINTS/REBOUNDS/ASSISTS)

	0 Keshad	2 Adam	3 Micah	4 Jared	5 Lamont	11 Demarshav	12 Darrion	13 Jaedon	14 Cade	20 Matt	21 Miles	24 Tvler	25 Elijah	31 Nathan	33 Aguek	42 Triston
Opponent	Johnson	Seiko	Parrish	Barnett	Butler	Johnson Jr.		LeDee	Alger	Bradley	Byrd	Broughton		Mensah	Arop	Broughton
CAL STATE FULLERTON	4/3/2	6/1/1	5/0/2	0/1/1	11/3/6	0/0/0	18/2/1	11/4/3	3/0/0	8/4/2	2/0/0	0/0/0	0/0/0	10/6/0	2/1/0	0/0/0
BRIGHAM YOUNG	4/2/0	0/2/1	7/2/2	CD	5/2/4	CD	21/3/4	23/6/0	CD	6/4/2	CD	CD	CD	14/10/1	2/4/1	CD
at Stanford	11/2/0	8/3/1	9/2/0	CD	11/0/6	CD	6/3/6	14/4/0	CD	7/5/0	CD	DNT	CD	2/6/0	6/0/2	DNT
#vs. Ohio State	6/5/2	14/5/0	15/5/1	CD	15/2/3	CD	6/2/4	6/5/1	INJ	18/1/1	INJ	DNT	CD	2/5/0	5/4/2	DNT
#vs. Arizona	8/5/0	2/1/0	10/4/0	CD	4/0/1	CD	21/2/2	5/3/1	INJ	5/3/0	INJ	DNT	0/0/0	9/7/0	6/3/0	DNT
#vs. Arkansas	10/7/1	2/2/1	2/1/1	CD	9/2/0	CD	13/2/2	6/1/0	INJ	23/7/1	INJ	DNT	CD	2/4/1	7/3/1	DNT
UC IRVINE	10/4/1	6/0/1	9/5/0	CD	6/4/4	CD	7/1/5	0/3/0	INJ	14/6/2	INJ	INJ	CD	18/6/0	2/3/0	INJ
OCCIDENTAL	6/5/1	20/1/1	14/2/0	3/2/0	9/4/3	8/3/1	INJ	7/5/2	3/2/0	9/4/8	8/1/6	INJ	4/8/3	4/2/1	INJ	INJ
TROY	0/2/0	3/2/0	0/2/0	CD	5/2/3	CD	14/4/4	4/2/0	CD	19/4/2	CD	CD	0/1/0	7/9/2	8/5/1	CD
^vs. Saint Mary's	12/4/0	0/1/0	4/1/0	CD	11/3/2	CD	7/2/4	4/8/1	CD	13/5/0	CD	DNT	CD	4/4/0	6/3/4	DNT
KENNESAW STATE	7/6/2	INJ	19/2/0	0/0/2	9/1/3	0/1/0	14/4/4	14/7/2	0/0/0	4/2/4	7/0/0	0/1/0	6/3/3	6/9/0	2/0/1	INJ
UC SAN DIEGO	9/5/0	6/2/0	5/6/0	CD	5/3/3	CD	18/5/4	2/12/3	CD	5/6/1	0/1/0	CD	2/0/1	6/3/0	4/1/0	CD
*AIR FORCE	9/5/1	9/4/0	6/1/0	CD	6/2/2	CD	6/0/5	6/6/0	CD	27/3/1	INJ	CD	0/1/0	2/7/0	0/1/1	CD
*at UNLV	0/1/0	4/0/0	4/5/1	CD	9/0/0	CD	21/6/5	0/4/0	CD	23/4/1	CD	DNT	0/0/0	3/11/1	12/5/0	DNT
*at Wyoming	7/2/0	6/2/3	5/4/1	CD	23/2/2	CD	4/0/3	8/9/0	DNT	18/2/3	CD	DNT	Œ	7/3/2	2/1/0	DNT
*NEVADA	11/3/2	5/1/1	3/4/1	INJ	15/2/4	DND	6/1/4	9/6/1	CD	17/10/2	CD	INJ	Œ	8/5/2	0/0/1	CD
*NEW MEXICO	10/7/1	13/3/1	9/4/0	INJ	9/1/4	CD	4/1/0	0/3/2	CD	14/4/5	CD	CD	0/2/1	8/5/0	INJ	CD CD
*at Colorado State	5/7/0	3/0/0	15/5/0	CD	19/2/2	CD	11/3/6	4/6/2	CD	14/4/7	CD	DNT	Œ	6/6/0	5/3/0	DNT
*at Air Force	13/10/0	DNT	7/2/2	CD	11/3/0	CD	12/2/2	6/7/1	CD	13/7/1	INJ	DNT	CD	4/6/0	4/8/0	DNT
*UTAH STATE	11/10/0	21/3/1	9/2/1	CD	8/2/4	CD	7/3/4	9/3/2	CD	4/1/3	CD	CD	Œ	10/4/0	2/2/2	CD CD
*SAN JOSE STATE	16/8/0	3/0/0	2/4/1	0/0/0	8/3/5	CD	7/3/2	9/4/0	0/0/0	14/0/2	CD	0/0/0	0/0/0	8/8/0	5/1/2	0/0/0
*at Nevada	4/4/0	6/1/1	6/3/0	CD	3/2/5	CD	10/1/4	8/5/1	CD	16/3/2	CD	DNT	CD	4/4/0	9/2/0	DNT
*BOISE STATE	10/5/0	9/0/1	4/5/0	0/0/0	7/3/5	0/1/0	4/2/7	9/4/0	0/0/0	3/0/0	CD	0/0/0	2/1/0	17/6/0	7/4/0	CD
*at Utah State	6/4/1	0/0/1	12/6/0	CD	4/2/5	CD	5/1/1	14/10/1	CD	18/6/1	CD	DNT	Œ	0/3/1	4/5/0	DNT
*UNLV	14/4/2	18/2/1	9/4/1	CD	7/7/7	CD	0/1/6	6/3/1	CD	17/4/2	CD	CD CD	0/0/0	11/11/0	0/1/3	CD
*at Fresno State	7/10/0	0/0/1	6/3/0	CD	2/2/1	CD	4/1/2	6/5/0	CD	10/3/3	CD	DNT	0/0/0	8/8/2	2/2/0	DNT

*COLORADO STATE

*at New Mexico

*at Boise State

*WYOMING +vs. (MWC-QF)

+vs. MWC-SF)

+vs. (MWC-CH)

Red indicates players started. CD — Did Not Play-Coach's Decision. DND - Did Not Dress. DNT - Did Not Travel. INJ — Did Not Play-Injured. SUSP - Suspension. Caps denotes home game. # - Lahaina Civic Center (Lahaina, Maui). ^ - Footprint Center, (Phoenix, Ariz.).
* - Mountain West Game. + - Mountain West Men's Basketball Championship (Thomas & Mack Center; Las Vegas, Nevada).

STARTING LINEUPS

F	F	G	G	G	W-L	Record As SDSU Starter	Season	Career*
Johnson	Mensah	Bradley	Butler	Trammell	19-5	Matt Bradley	21-5	44-14
Johnson	Mensah	Bradley	Butler	Parrish	1-0	Lamont Butler	21-5	41-12
Johnson	LeDee	Bradley	Butler	Trammell	1-0	Keshad Johnson	21-5	44-14
						Jaedon LeDee	1-0	1-0
						Nathan Mensah	20-5	91-26
			Micah Parrish	Micah Parrish	1-0	1-0		
						Darrion Trammell	20-5	20-5

^{* -} Aztec career

INDIVIDUAL SUPERLATIVES

Category	San Diego State	Opponent
Points Scored	27, Matt Bradley vs. Air Force* (12-28-22)	29, Jaelen House, New Mexico* (1-14-23)
Field Goals	9 - two times, last: Matt Bradley vs. Air Force* (12-28-22)	10, Jaelen House, New Mexico* (1-14-23)
Field Goals Attempted	20, Matt Bradley vs. Arkansas (11-23-22)	21, Jaelen House, New Mexico* (1-14-23)
Highest FG Percentage (min. 5 made)	1.000, two times, last: 5-5, Keshad Johnson vs. Boise State* (2-3-23)	.857 (6-7), Dan Akin, Utah State* (1-25-23)
Highest FG Percentage (min. 10 made)		.476 (10-21), Jaelen House, New Mexico* (1-14-23)
3-Point Field Goals Made	7, Adam Seiko vs. Utah State* (1-25-23)	5 - two times, last: Jalen Lake at Colorado State* (1-18-23)
3-Point Field Goals Attempted	11, Lamont Butler at Wyoming* (1-7-23)	10 - three times, last: Elijah Harkless, UNLV*, (12-31-22)
3-Point Field Goal Percentage (min. 4 made)	.857 (6-7), two times, last: Matt Bradley vs. Air Force* (12-28-22)	1.000 (5-5), Courtney Ramey, Arizona (11-22-22)
3-Point Field Goal Percentage (min. 5 made)	.857 (6-7), two times, last: Matt Bradley vs. Air Force* (12-28-22)	1.000 (5-5), Courtney Ramey, Arizona (11-22-22)
Free Throws	10, Jaedon LeDee vs. Kennesaw State (12-12-22)	11, Elijah Harkless, UNLV* (2-11-23)
Free Throws Attempted	12, Nathan Mensah vs. Boise State* (2-3-23)	13, Elijah Harkless, UNLV* (2-11-23)
Free Throw Percentage (min. 7 made)	1.000 (7-7), Micah Parrish at Air Force* (1-21-23)	1.000 (7-7), Will Baker, Nevada* (1-31-23)
Free Throw Percentage (min. 10 made)	.909 (10-11), Jaedon LeDee vs. Kennesaw State (12-12-22)	
Offensive Rebounds	7, Keshad Johnson vs. UNLV* (2-11-23)	4 - four times, last: Dan Akin, Utah State* (1-25-23)
Defensive Rebounds	9, Keshad Johnson at Fresno State* (2-15-23)	12, Morris Udeze, New Mexico* (1-14-23)
Total Rebounds	12, Jaedon LeDee, vs. UC San Diego (12-20-22)	15, Morris Udeze, New Mexico* (1-14-23)
Assists	8, Matt Bradley vs. Occidental (12-2-22)	11, Isaiah Stevens, Colorado State* (1-18-23)
Blocked Shots	4, two times, last: Nathan Mensah at Fresno State* (2-15-23)	4, James Moors, Colorado State* (1-18-23)
Steals	6, Lamont Butler vs. Brigham Young (11-11-22)	5 - two times, last: Bryce Pope & Jace Roquemore, UC San Diego (12-20-22)
Minutes Played	36:12, Lamont Butler at Utah State* (2-8-23)	44:12, Isaiah Stevens, Colorado State* (1-18-23)

^{* -} Mountain West game

TEAM SUPERLATIVES

CDCII H:F	CDCILLour	Cutomonii	Onnount Hink	Onnonent Levi
SDSU High	SDSU Low	Category	Opponent High	Opponent Low
95, vs. Occidental (12-2-22)	45, at Fresno State* (2-15-23)	Points Scored	87, Arizona (11-22-22)	43, at Fresno State* (2-15-23)
35, vs. Occidental (12-2-22)	16, at Fresno State* (2-15-23)	Field Goals	34, Arizona (11-22-22)	17, two times, last: at Fresno State* (2-15-23)
67, vs. Occidental (12-2-22)	48, at Nevada* (1-31-23)	Field Goals Attempted	66, Ohio State (11-21-22)	45, Wyoming* (1-7-23)
.538, vs. Cal State Fullerton (11-7-22)	.327, at Fresno State* (2-15-23)	FG Percentage	.586, Arizona (11-22-22)	.309, at Fresno State* (2-15-23)
19, vs. Occidental (12-2-22)	2, vs. Arkansas (11-23-22)	3-Point Field Goals Made	11 - two times, last: vs. Utah State* (1-25-23)	2, at Fresno State* (2-15-23)
37, vs. Occidental (12-2-22)	14, vs. Brigham Young (11-11-22)	3-Point Field Goals Attempted	36, UNLV* (12-31-22)	17 - three times, last: Nevada* (1-31-23)
.545, vs. Utah State* (1-25-23)	.111, vs. Arkansas (11-23-22)	3-Point Field Goal Percentage	.455, Wyoming* (1-7-23)	.080, at Fresno State* (2-15-23)
26, vs. Brigham Young (11-11-22)	6, vs. Occidental (12-2-22)	Free Throws Made	27, Arkansas (11-23-22)	2, Occidental (12-2-22)
37, vs. Brigham Young (11-11-22)	10, vs. UC San Diego (12-20-22)	Free Throws Attempted	38, Arkansas (11-23-22)	2, Occidental (12-2-22)
.957, at Air Force* (1-21-23)	.500, at Fresno State* (2-15-23)	Free Throw Percentage	1.000 - three times, last: at Fresno State* (2-15-	23) .600 - two times, last: Utah State* (1-25-23)
18, vs. UNLV* (2-11-23)	3, at Stanford (11-15-22)	Offensive Rebounds	13 - two times, last: UNLV* (12-31-22)	4 - two times, last: at Air Force* (1-21-23)
34, vs. UC San Diego (12-20-22)	18, at Wyoming* (1-7-23)	Defensive Rebounds	32, Arizona (11-22-22)	13, vs. UNLV* (2-11-23)
47, vs. UC San Diego (12-20-22)	27, at Stanford (11-15-22)	Total Rebounds	41, Arizona (11-22-22)	20 - two times, last: Wyoming* (1-7-23)
23 - two times, last vs. UNLV* (2-11-23)	4, vs. Occidental (12-2-22)	Fouls	26 - two times, last: UNLV* (12-31-22)	12, Wyoming* (1-7-23)
2, vs. Arkansas (11-23-22)	0 - 17 times, last: vs. Boise State* (2-3-2	3) Fouled Out	2, UNLV* (12-31-22)	0 - 13 times, last: vs. Boise State* (2-3-23)
26, vs. Occidental (12-2-22)	4, vs. Arizona (11-22-22)	Assists	19, Colorado State* (1-18-23)	4, UC San Diego (12-20-22)
22, at UNLV* (12-31-22)	3, vs. San Jose State* (1-28-23)	Turnovers	21, Kennesaw State (12-12-22)	6 - two times, last at Nevada* (1-31-23)
7, vs. UC San Diego (12-20-22)	1 - five times, last: at Nevada* (1-31-23)	Blocked Shots	8, Colorado State* (1-18-23)	1 - three times, last vs. New Mexico* (1-14-23)
16, vs. Brigham Young (11-11-22)	1 at Air Force* (1-21-23)	Steals	12, UC San Diego (12-20-22)	1, vs. San Jose State* (1-28-23)
			· · · · · · · · · · · · · · · · · · ·	
59 (1st), vs. Occidental (12-2-22)	22 (2nd), at Fresno State* (2-15-23)	Points/Half	51 (2nd), Ohio State (11-21-22)	14 (1st), San Jose State* (1-28-23)
.654 (2nd), vs. Cal State Fullerton (11-7-22)	.286 (2nd), at UNLV* (12-31-22)	FG Percentage/Half	.677 (2nd), Arizona (11-22-22)	.207 (2nd), Troy (12-5-22)
4 - five times, last vs. UNLV* (2-11-23)	1 - three times, last: at Fresno State* (2-	5-23) Double-Figure Scorers	5 - two times, last: Colorado State (1-19-23)	1 - four times, last: Boise State* (2-3-23)
+20, at Air Force* (1-21-23)	-11, vs. Arizona (11-22-22)	Rebound Margin	-20, at Air Force* (1-21-23)	-16, UC San Diego (12-20-22)
+30, vs. Occidental (12-2-22)	-10, vs. New Mexico* (1-14-23)	Halftime Scoring Margin	+10, vs. New Mexico* (1-14-23)	-30, Occidental (12-2-22)

^{* -} Mountain West game

BIGGEST LEADS/TIME IN LEAD/SPECIALTY STATISTICS

				SDSU Big	Opp Big			SDSU in	Opp in		Po	int	Off	TO _s	2nd	l Ch.	Be	nch
Date	Opponent	SDSU	l Result	Lead	Lead	Ties	LC	Lead	Lead	Tied	SD	Орр	SD	Орр	SD	Орр	SD	Орр
Nov. 7	CAL STATE FULLERTON	W	80-57	28	0	0	0	! 39:47	0:00	0:13	32	24	22	12	7	9	29	17
Nov. 11	BRIGHAM YOUNG	W	82-75	9	10	5	8	5:46	30:54	3:20	36	34	17	9	19	14	32	13
Nov. 15	at Stanford	W	74-62	17	0	0	0	! 39:35	0:00	0:25	26	34	21	7	0	11	37	32
Nov. 21	#vs. Ohio State	W	88-77	16	5	0	1	32:37	5:07	2:16	28	26	9	8	9	9	41	27
Nov. 22	#vs. Arizona	L	70-87	2	21	1	2	0:15	38:59	0:46	28	36	23	14	13	10	23	12
Nov. 23	#vs. Arkansas	ot-L	74-78	13	4	5	10	33:47	8:52	2:21	34	32	16	16	4	11	17	33
Nov. 29	UC IRVINE	W	72-69	9	4	3	8	29:08	8:27	2:25	32	30	9	16	5	8	17	16
Dec. 2	OCCIDENTAL	W	95-57	43	2	1	3	! 36:05	2:22	1:33	30	24	15	10	19	2	53	21
Dec. 5	TROY	W	60-55	8	8	6	4	15:50	18:47	5:23	30	16	14	7	15	5	15	34
Dec. 10	^vs. Saint Mary's	L	61-68	4	9	11	9	7:37	25:04	7:19	36	28	11	14	13	2	14	7
Dec. 12	KENNESAW STATE	W	88-54	40	3	2	6	! 35:03	4:14	0:43	40	16	19	17	14	2	48	22
Dec. 20	UC SAN DIEGO	W	62-46	26	0	0	0	! 38:18	0:00	1:42	18	16	17	10	8	10	23	8
Dec. 28	*AIR FORCE	W	71-55	19	0	1	0	! 38:57	0:00	1:03	20	22	26	8	17	7	21	26
Dec. 31	*at UNLV	W	76-67	14	7	2	5	! 31:10	7:03	1:47	18	20	16	18	12	17	20	8
Jan. 7	*at Wyoming	W	80-75	8	3	17	9	27:35	7:20	5:05	28	28	20	16	6	8	21	17
Jan. 10	*NEVADA	W	74-65	22	0	0	0	! 39:35	0:00	0:25	26	24	14	14	13	17	17	24
Jan. 14	*NEW MEXICO	L	67-76	2	13	5	3	1:26	35:17	3:17	28	34	8	14	8	2	22	5
Jan. 18	*at Colorado State	ot-W	82-76	7	9	6	7	13:27	29:03	2:30	28	28	20	10	6	9	27	15
Jan. 21	*at Air Force	W	70-60	18	5	1	2	! 29:06	9:44	1:10	32	30	10	4	18	0	17	14
Jan. 25	*UTAH STATE	W	85-75	20	1	0	2	! 38:48	1:00	0:12	28	34	14	17	17	12	45	17
Jan. 28	*SAN JOSE STATE	W	72-51	27	2	2	2	! 36:50	1:25	1:45	32	24	16	2	14	8	19	19
Jan. 31	*at Nevada	L	66-75	7	9	12	16	10:04	23:31	6:25	20	26	8	13	6	7	29	1
Feb. 3	*BOISE STATE	W	72-52	25	4	2	2	! 34:32	2:15	3:13	32	32	15	11	11	2	31	16
Feb. 8	*at Utah State	W	63-61	16	5	0	1	! 32:17	6:29	1:14	30	26	13	17	12	11	30	9
Feb. 11	*UNLV	W	82-71	23	0	0	0	! 39:42	0:00	0:18	30	30	10	21	22	11	33	23
Feb. 15	*at Fresno State	W	45-43	7	5	5	12	28:13	7:24	4:23	22	24	8	11	5	8	14	10

Caps denotes home game. ! - Game in which San Diego State never trailed in the second half. Red - Game in which San Diego State never trailed. D - Game what was played during the day (tip prior to 5 p.m. local time). # - Maui Jim Maui Invitational (Lahaina Civic Center; Lahaina, Maui). ^ - Jerry Colangelo Classic (Footprint Center; Phoenix, Ariz.). * — Mountain West Game. + - Mountain West Men's Basketball Championship (Thomas & Mack Center; Las Vegas, Nevada).

LARGEST LEADS/DEFICITS

LEADS AND DEFICITS	SEASON	MOUNTAIN WEST GAME
SDSU Biggest Halftime Lead	30, vs. Occidental (12-2-22)	22, vs. Boise State* (2-3-23)
SDSU Biggest Halftime Lead Lost	9, vs. Arkansas (11-23-22)	2, at Nevada* (1-31-23)
SDSU Biggest Halftime Lead Lost in a Loss	9, vs. Arkansas (11-23-22)	2, at Nevada* (1-31-23)
SDSU Biggest Halftime Deficit	10, vs. New Mexico* (1-14-23)	10, vs. New Mexico* (1-14-23)
SDSU Biggest Halftime Deficit Overcome	10, vs. New Mexico* (1-14-23)	10, vs. New Mexico* (1-14-23)
SDSU Biggest Halftime Deficit Overcome for Victory	6, at Colorado State* (1-18-23)	6, at Colorado State* (1-18-23)
SDSU Biggest Lead	43, vs. Occidental (12-2-22)	27, vs. San Jose State* (1-28-23)
SDSU Biggest Lead Lost	13, vs. Arkansas (11-23-22)	8, at Wyoming* (1-7-23)
SDSU Biggest Lead Lost in a Loss	13, vs. Arkansas (11-23-22)	7, at Nevada* (1-31-23)
SDSU Biggest Deficit	21 vs. Arizona (11-22-22)	13, vs. New Mexico* (1-14-23)
SDSU Biggest Deficit Overcome	16 vs. Arizona (11-22-22)	11, vs. New Mexico* (1-14-23)
SDSU Biggest Deficit Overcome in a Victory	10 vs. Brigham Young (11-11-22)	9, at Colorado State* (1-18-23)

MISCELLANEOUS STATISTICS

	SDSU Team	Leader		Games With					Double-Doubles-	
SEASON	Points	Rebounds	Assists	10+ Pts	20+Pts	30+Pts	10+Rebs	10+Ast	Point/Reb.	Point/Ast.
Cade Alger										
Aguek Arop			1							
Jared Barnett										
Matt Bradley	12	3	6	16	3		1		1	
Triston Broughton										
Tyler Broughton										
Lamont Butler	2		9	8	1					
Miles Byrd										
Demarshay Johnson Jr.										
Keshad Johnson	2	8		11			2		2	
Cam Lawin										
Jaedon LeDee	2	6		5	1		2		1	
Nathan Mensah	2	13		6			3		2	
Micah Parrish	1	1	1	6						
Elijah Saunders		1								
Adam Seiko	3	1	1	5	2					
Darrion Trammell	3		17	11	3					

440000	SDSU Team	Leader		Games With					Double-Doubles-	
CAREER	Points	Rebounds	Assists	10+ Pts	20+Pts	30+Pts	10+Rebs	10+Ast	Point/Reb.	Point/Ast.
Cade Alger										
Aguek Arop		4	4	4						
Jared Barnett										
Matt Bradley	31	18	19	113	38	1	5		5	
Triston Broughton										
Tyler Broughton										
Lamont Butler	4		13	20	1					
Miles Byrd										
Demarshay Johnson Jr.										
Keshad Johnson	3	14	3	23			6		4	
Cam Lawin										
Jaedon LeDee	2	6		13	2		2		1	
Nathan Mensah	8	49	1	33			18		8	
Micah Parrish	1	1	1	39	3		5		4	
Elijah Saunders		1								
Adam Seiko	4	2	2	14	2					
Darrion Trammell	3		17	60	24	5		1		1

10

Jaedon LeDee at Utah State* (2-8-23)

SEASON BESTS

DUNKS	Season	Gm. High
Keshad Johnson	26	3
Nathan Mensah	20	3
Jaedon LeDee	12	3 2 3
Aguek Arop	8	3
Lamont Butler		1
Elijah Saunders	3	2
Demarshay Johnson Jr.	2	2
Micah Parrish	2	2
Miles Byrd	2	1
Matt Bradley	2	1 7
TOTAL	80	7
TOP SCORING PERFORMANCES Matt Bradley vs. Air Force* (12-28-22)		27 25 23 23 23 21 21 21 20 19
TOP REBOUNDING PERFORMANCES Jaedon LeDee vs. UC San Diego (12-20-22) Nathan Mensah vs. UNLV* (2-11-23) Nathan Mensah at UNLV* (12-31-22) Keshad Johnson at Fresno State* (2-15-23)		11 11

Keshad Johnson vs. Utah State* (1-25-23)
Keshad Johnson at Air Force* (1-21-23)
Matt Bradley vs. Nevada* (1-10-23)
Nathan Mensah vs. Brigham Young (11-11-22)
Jaedon LeDee at Wyoming* (1-7-23)9
Nathan Mensah vs. Kennesaw State (12-12-22)9
Nathan Mensah vs. Troy (12-5-22)
TOP ASSISTS PERFORMANCES
Matt Bradley vs. Occidental (12-2-22)
Lamont Butler vs. UNLV* (2-11-23)
Darrion Trammell vs. Boise State* (2-3-23)
Matt Bradley at Colorado State* (1-18-23)
Darrion Trammell vs. UNLV* (2-11-23)
Darrion Trammell at Colorado State* (1-18-23)
Miles Byrd vs. Occidental (12-2-22)
Lamont Butler vs. Stanford (11-15-22)
Darrion Trammell at Stanford (11-15-22)
Lamont Butler vs. Cal State Fullerton (11-7-22)6
TOP 3-POINT FG PERFORMANCES Adam Seiko vs. Utah State* (1-25-23)
Adam Seiko vs. Utah State* (1-25-23)
Adam Seiko vs. UNLV* (2-11-23)6
Matt Bradley vs. Air Force* (12-28-22)
Adam Seiko vs. Occidental (12-2-22)
Lamont Butler at Wyoming* (1-7-23)
Matt Bradley at UNLV* (12-31-22)
Darrion Trammell at UNLV* (12-31-22)
Darrion Trammell vs. UC San Diego (12-20-22)
Matt Bradley vs. Ohio State (11-21-22)
Darrion Trammell vs. Cal State Fullerton (11-7-22)
Duriton transmitor 75. Car State Constitut (11-7-22)

TOP STEALS PERFORMANCES	
Lamont Butler vs. Brigham Young (11-11-22)	6
Lamont Butler vs. Kennesaw State (12-12-22)	4
Darrion Trammell at Stanford (11-15-22)	4
Nathan Mensah vs. Brigham Young (11-11-22)	4
Lamont Butler vs. Cal State Fullerton (11-7-22)	4
Matt Bradley at Fresno State* (2-15-23)	3
Darrion Trammel at Fresno State* (2-15-23)	3
Matt Bradley at Utah State* (2-8-23)	3
Micah Parrish at Colorado State* (1-18-23)	3
Darrion Trammell at Colorado State* (1-18-23)	3
Keshad Johnson vs. Nevada* (1-10-23)	3
Darrion Trammell at UNLV* (12-31-22)	3
Darrion Trammell vs. UC San Diego (12-20-22)	
Lamont Butler vs. UC Irvine (11-29-22)	
Matt Bradley vs. Arkansas (11-23-22)	
Jaedon LeDee vs. Arizona (11-22-22)	
Darrion Trammell vs. Arizona (11-22-22)	3
Aguek Arop at Stanford (11-15-22)	3
Micah Parrish vs. Brigham Young (11-11-22)	3
Darrion Trammell vs. Cal State Fullerton (11-7-22)	3

GAMES MISSED
Miles Byrd
Cade Alger
Tyler Broughton
Jared Barnett
Triston Broughton
Aquek Arop
Adam Seiko
Demarshay Johnson Jr.
Darrion Trammell
* - conference game. ^ - conference tournament game. red - career high

SEASON/CAREER HIGHS

#0 • KESHAD JOHNSON

	Season	Career
Points	16 vs. San Jose State*, 1-28-23	16 vs. San Jose State*, 1-28-23
Rebounds	10 - 3x; last: vs. Fresno State*, 2-15-23	13 vs. San Jose State*, 2-8-21
Assists	2 - 5x; last: vs. UNLV*, 2-11-23	4 vs. UC San Diego, 12-22-21
Steals	3 vs. Nevada*, 1-10-23	3 - 3x; last: vs. Nevada*, 1-10-23
Blocked Shots	2 - 11x; last: vs. UNLV*, 2-11-23	3 - 2x; last: at Nevada*, 3-5-22
Minutes	35:16 vs. Arkansas, 11-23-22	42:06 vs. Fresno State*, 3-3-22
10+ Scoring Games	11 times (8-3)	23 times (20-3)
10+ Rebounding Games	2 times (2-0)	6 times (6-0)
Double-Doubles	2 times (2-0)	4 times (4-0)

#2 • ADAM SEIKO

	Season	Career
Points	25 vs. Utah State* (1-26-23)	25 vs. Utah State* (1-26-23)
Rebounds	5 vs. Ohio State, 11-21-22	7 at UNLV*, 1-1-22
Assists	3 at Wyoming* (1-7-23)	5 - 2x; last: vs. San Jose State*, 2-8-21
Steals	2 vs. Troy (12-5-22)	3 vs. Jackson State, 11-27-18
Blocked Shots	•	1 at New Mexico*, 2-5-19
Minutes	28:52 at Wyoming* (1-7-23)	38:06 at UNLV*, 1-1-22
20+ Scoring Games	2 times (2-0)	2 times (2-0)
10+ Scoring Games	5 times (4-1)	14 times (12-2)

#3 • MICAH PARRISH

	Season	Career
Points	19 vs. Kennesaw State, 12-12-22	20 - 3x; last Wright State#, 3-3-22
Rebounds	6 - 2x; last: at Utah State*, 2-8-23	12 - 3x; last: at West Virginia#, 11-9-21
Assists	2 - 3x; last: at Air Force*, 1-21-23	4 - 5x; last: at Robert Morris#, 2-11-22
Steals	3 - 2x; last: at Colorado State*, 1-18-23	4 - 7x; last: vs. IUPUI#, 3-1-22
Blocked Shots	2 vs. UC San Diego, 12-20-22	2 - 5x; last: vs. UC San Diego, 12-20-22
Minutes	29:45 at Colorado State*, 1-18-23	48:09 at Milwaukee#, 2-20-21
20+ Scoring Games		3 times (1-2)
10+ Scoring Games	6 times (5-1)	39 times (22-17)
10+ Rebounding Games		5 times (0-5)
Double-Doubles		4 times (0-4)

#4 • JARED BARNETT

	Season	Career
Points	3 vs. Occidental, 12-2-22	3 vs. Occidental, 12-2-22
Rebounds	2 vs. Occidental, 12-2-22	2 vs. Occidental, 12-2-22
Assists	2 vs. Kennesaw State, 12-12-22	vs. Kennesaw State, 12-12-22
Steals	1 vs. Occidental, 12-2-22	1 - 6x; last: vs. Occidental, 12-2-22
Blocked Shots	·	
Minutes	11:13 vs. Occidental, 12-2-22	11:13 vs. Occidental, 12-2-22

#5 • LAMONT BUTLER

	Season	Career
Points	23 at Wyoming* (1-7-23)	23 at Wyoming* (1-7-23)
Rebounds	7 vs. UNLV* (2-11-23)	7 vs. UNLV* (2-11-23)
Assists	7 vs. UNLV* (2-11-23)	7 vs. UNLV* (2-11-23)
Steals	6 vs. Brigham Young, 11-11-22	6 vs. Brigham Young, 11-11-22
Blocked Shots	1 - 2x; last: vs. UC Irvine, 11-29-22	1 - 7x; last: vs. UC Irvine, 11-29-22
Minutes	36:12 at Utah State* (2-8-23)	36:12 at Utah State* (2-8-23)
20+ Scoring Games	1 time (1-0)	1 time (1-0)
10+ Scoring Games	9 times (8-1)	21 times (17-4)

#11 • DEMARSHAY JOHNSON JR.

	Season	Career
Points	8 vs. Occidental, 12-2-22	8 vs. Occidental, 12-2-22
Rebounds	3 vs. Occidental, 12-2-22	3 vs. Occidental, 12-2-22
Assists	1 vs. Occidental, 12-2-22	1 vs. Occidental, 12-2-22
Steals		
Blocked Shots	1 vs. Occidental, 12-2-22	1 vs. Occidental, 12-2-22
Minutes	13:54 vs. Occidental, 12-2-22	13:54 vs. Occidental, 12-2-22
10+ Scoring Games	· ·	· ·

#12 • DARRION TRAMMELL

	Season	Career
Points	21 - 3x; last: at UNLV*, 12-31-22	39 vs. Abilene Christian+, 3-11-22
Rebounds	6 at UNLV*, 12-31-22	8 vs. Utah Valley+, 1-12-22
Assists	7 vs. Boise State*, 2-3-23	13 vs. Portland+, 12-30-20
Steals	4 at Stanford, 11-15-22	6 - 3x; last: at Stanford, 11-15-22
Blocked Shots	2 vs. UNLV* (2-11-23)	2 - 2x; last vs. UNLV* (2-11-23)
Minutes	35:46 vs. Troy (12-5-22)	41 at Cal Baptist+, 1-17-22
20+ Scoring Games	3 times (2-1)	25 times (14-11)
10+ Scoring Games	11 times (8-3)	60 times (40-20)
10+ Assist Games		1 time (1-0)
Double-Doubles		1 time (1-0)

#13 • JAEDON LeDEE

	Season	Career
Points	23 vs. Brigham Young, 11-11-22	23 vs. Brigham Young, 11-11-22
Rebounds	12 vs. UC San Diego, 12-20-22	12 vs. UC San Diego, 12-20-22
Assists	3 - 3x; last: vs. UC San Diego, 12-20-22	3 - 3x; last: vs. UC San Diego, 12-20-22
Steals	3 vs. Arizona, 11-22-22	3 - 2x; last: vs. Arizona, 11-22-22
Blocked Shots	1 - 5x; last: vs. UNLV* (2-11-23)	4 vs. Purdue Fort Wayne@, 11-11-18
Minutes	28:35 vs. Brigham Young, 11-11-22	24 vs. UC Irvine&, 11-21-19
20+ Scoring Games	1 time (1-0)	2 times (1-1)
10+ Scoring Games	5 times (5-0)	13 times (9-4)
10+ Rebounding Games	2 times (2-0)	2 times (2-0)

#14 • CADE ALGER

	Season	Career
Points	3 - 2x; last: vs. Occidental, 12-2-22	6 vs. Wyoming, 1-30-21
Rebounds	2 vs. Occidental, 12-2-22	2 - 2x; last: vs. Occidental, 12-2-22
Assists		
Steals		1 - 2x; last: vs. Long Beach State, 11-30-21
Blocked Shots		1 vs. UNLV, 1-24-22
Minutes	5:08 vs. Occidental, 12-2-22	5:08 vs. Occidental, 12-2-22
10+ Scoring Games		

#20 • MATT BRADLEY

	Season	Career
Points	27 vs. Air Force*, 12-28-22	30 at Wyoming*, (2-28-22)
Rebounds	10 vs. Nevada*, 1-10-23	10 - 5x; last: vs. Nevada*, 1-10-23
Assists	8 vs. Occidental, 12-2-22	8 vs. Occidental, 12-2-22
Steals	3 - 4x; last: at Fresno State*, 2-15-23	4 vs. Colorado~, 3-13-19
Blocked Shots	2 vs. UC San Diego, 12-20-22	2 - 3x; last: vs. UC San Diego, 12-20-22
Minutes	35:29 - 2x; last: at UNLV*, 12-31-22	42 vs. Washington~, 1-11-20
20+ Scoring Games	3 times (2-1)	38 times (21-17)
10+ Scoring Games	17 times (13-4)	114 times (58-56)
10+ Rebounding Games	1 time (1-0)	5 times (3-2)
Double-Doubles	1 times (1-0)	5 times (3-2)

#21 • MILES BYRD

	Season	Career
Points	8 vs. Occidental, 12-2-22	8 vs. Occidental, 12-2-22
Rebounds	1 - 2x; last: vs. UC San Diego, 12-20-22	1 - 2x; last: vs. UC San Diego, 12-20-22
Assists	6 vs. Occidental, 12-2-22	6 vs. Occidental, 12-2-22
Steals	1 - 2x; last: vs. Kennesaw St., 12-12-22	1 - 2x; last: vs. Kennesaw St., 12-12-2
Blocked Shots		
Minutes	19:35 vs. Occidental, 12-2-22	19:35 vs. Occidental, 12-2-22
10+ Scoring Games		

#25 • ELIJAH SAUNDERS

	Season	Career
Points	6 vs. Kennesaw State, 12-12-22	6 vs. Kennesaw State, 12-12-22
Rebounds	8 vs. Occidental, 12-2-22	8 vs. Occidental, 12-2-22
Assists	3 - 2x; last: vs. Kennesaw St., 12-12-22	3 - 2x; last: vs. Kennesaw St., 12-12-22
Steals		
Blocked Shots	1 vs. Occidental, 12-2-22	1 vs. Occidental, 12-2-22
Minutes	24:58 vs. Occidental, 12-2-22	24:58 vs. Occidental, 12-2-22
10+ Scoring Games		

^{* -} Mountain West game; ^ - Mountain West Tournament game; ~ - at California; # - at Oakland; @ - at Ohio State; + - at Seattle U; & - at TCU

SEASON/CAREER HIGHS

#31 • NATHAN MENSAH

	Season	Career
Points	18 vs. UC Irvine, 11-29-22	19 vs. UC San Diego, 12-22-21
Rebounds	11 - 2x; last vs. UNLV* (2-11-23)	15 at Arizona State, 12-10-20
Assists	2 - 4x; last: at Fresno State* (2-15-23)	4 vs. San Jose State*, 3-2-19
Steals	4 vs. Brigham Young, 11-11-22	5 vs. New Mexico*, 1-31-22
Blocked Shots	4 - 2x; last: at Fresno State* (2-15-23)	6 vs. Saint Mary's, 12-22-20
Minutes	30:38 vs. Troy (12-5-22)	34:12 vs. Utah State*, 2-15-22
10+ Scoring Games	6 times (6-0)	34 times (29-5)
10+ Rebounding Games	3 times (3-0)	18 times (16-2)
Double-Doubles	2 time (2-0)	8 times (7-1)

#33 • AGUEK AROP

	Season	Career
Points	12 at UNLV*, 12-31-22	14, at Air Force*, 1-22-21
Rebounds	5 - 3x; last: at Utah State*, 2-8-23	8 - 3x; last: at Colorado State*, 2-4-22
Assists	4 vs. Saint Mary's, 12-10-22 2	4 vs. Saint Mary's, 12-10-22
Steals	3 at Stanford, 11-15-22	4 - 2x; last:: at UNLV*, 1-1-22
Blocked Shots	2 - 2x; last: vs. Boise State*, 2-3-23	3 - 9x; last: vs. San Jose State*, 1-28-23
Minutes	28:09 vs. Arkansas, 11-23-22	30:34 vs. Creighton, 3-17-22
10+ Scoring Games	1 time (1-0)	6 times (5-1)

^{* -} Mountain West game; ^ - Mountain West Tournament game

LARGEST SAN DIEGO STATE RUNS (runs of at least 10-0)

Date	Opponent	Run	и та	me Elapsed	SDSU First Scored	Opponent Scored	SDSU FGM-A	SDSU 3FG-A	SDSU FTM-A	Opp. FGM-A	Opp. 3FG-A	Opp. FTM-A	San Diego State Points By:
Nov. 7	CAL STATE FULLERTON	13-0	2nd	3:43	18:44	15:01	5-8	2-3	1-2	0-3	0-3	0-0	Butler 5, Johnson 3, Trammell 3, Bradley 2
Nov. 7	BRIGHAM YOUNG	12-0	211u 1st	2:46	14:32	11:46	3-6	2-3 1-3	5-5	0-3	0-3	0-0	Parrish 5, LeDee 4, Trammell 3
Nov. 11	at Stanford	10-0	1st	1:56	14:32	12:26	3-3	3-3	1-1	0-2	0-0	0-0	Parrish 4, Johnson 3, Butler 3
Nov. 13	#vs. Arkansas	11-0	lst	5:03	9:47	5:44	3-5 3-5	0-1	1-1 5-7	0-6	0-0	0-0	Bradley 4, LeDee 4, Butler 3
Dec. 2	OCCIDENTAL	13-0	1st/2nd	3:35	0:59/1st	3.44 17:19/2nd	5-8	3-3	0-0	0-5	0-3 0-1	0-0	Bradley 6, Byrd 3, Johnson 2, Mensah 2
			. ,			•							
Dec. 5	TROY	11-0	2nd	6:14	10:24	4:10	4-8	2-3	1-1	0-9	0-1	0-0	Butler 3, Seiko 3, Arop 2, Bradley 2, Trammell 1
Dec. 12	KENNESAW STATE	11-0	1st	3:30	11:03	7:33	4-9	1-7	2-2	0-5	0-2	0-0	Butler 5, Bradley 2, Johnson 2, Mensah 2
		10-0	2nd	2:36	14:16	11:40	2-2	0-0	6-6	0-4	0-2	0-0	LeDee 8, Trammell 2
Dec. 20	UC SAN DIEGO	11-0	1st	4:23	18:18	13:55	5-7	1-2	0-0	0-4	0-2	0-0	Johnson 4, Buter 3, Bradley 2, Trammell 2
Dec. 28	*AIR FORCE	13-0	1st	4:05	18:23	14:18	5-7	2-4	1-1	0-4	0-1	0-0	Johnson 5, Bradley 3, Trammell 2,
													Mensah 2
Jan. 10	*NEVADA	10-0	1st	3:27	19:35	16:08	4-7	2-4	0-0	0-4	0-2	0-0	Johnson 5, Butler 3, Mensah 2
Jan. 25	*UTAH STATE	18-0	1st	6:00	12:47	6:47	6-10	4-5	2-2	0-8	0-8	0-0	Seiko 12, Butler 2, LeDee 2, Mensah 2
Jan. 28	*SAN JOSE STATE	11-0	1st/2nd	6:05	4:15/1st	18:10/2nd	5-7	0-2	1-4	0-7	0-0	0-2	Johnson 6, Bradley 2, Mensah 2, Arop 1
		13-0	2nd	4:21	5:06	0:45	3-4	3-3	4-4	0-5	0-3	0-1	Butler 3, LeDee 3, Seiko 3, Arop 2, Johnson 2
Feb. 3	*BOISE STATE	14-0	1st	3:39	9:26	5:47	5-7	2-4	2-2	0-4	0-0	0-0	Mensah 6, Seiko 6, Johnson 2
Feb. 8	*at Utah State	12-0	lst	3:05	12:47	9:42	4-7	2-3	2-2	0-3	0-2	0-0	Parrish 3, Trammell 3, Arop 2, Bradley 2, LeDee 2
Feb. 11	*UNLV	14-0	lst	3:22	12:07	8:45	5-5	2-2	2-3	0-3	0-2	0-0	Mensah 3, Parrish 3, Seiko 3, Bradley 2, Butler 2, Johnson 1

Caps denotes home game. D - Game what was played during the day. # - Maui Jim Maui Invitational (Lahaina, Maui). @ - Jerry Colangelo Classic (Phoenix, Ariz.). * — Mountain West Game. + - Mountain West Men's Basketball Championship (Thomas & Mack Center; Las Vegas, Nevada).

MISCELLANEOUS STATISTICS

San Diego State's Record When...

Category Sesson Fro Streek Note	5 teams. ading at half ame streak snapped vs. Creighton (3-17-22)
New York 1-1 38-22 Won 2 SSOU Is 30-8 in its lest 38 root games and 93-51 in its lest 34 root games; and 93-51 in its lest 34 root games; and 93-51 in its lest 34 root games; and 93-51 in its lest 14-7 root games; with AP fop 25 teams	5 teams. ading at half ame streak snapped vs. Creighton (3-17-22)
Secring First 15-2 98-22 Won 6 SDSU is 215-56 in its lost 2771 games in which it has scored first. Lost loss: vs. New Maxico (1-14-23)	ading at half ame streak snapped vs. Creighton (3-17-22)
Scring First 15-2 98-22 Won 6 SDSU is 215-56 in its lest 2771 games in which it has scored first. Lost loss: vs. New Mexico (1-14-22)	ame streak snapped vs. Creighton (3-17-22)
Opposed Scores First 6-3 42-23 Won SDSU is 32-1 in its leaf 42 and 113-49 in its leaf 152 games in which the opposent has scored first leading at Half 17-2 121-15 Won 3 SDSU is 52-4 in its leaf 56; 90-7 in its leaf 57; 90-7 in its leaf 52; 90-7 in leaf 52	ame streak snapped vs. Creighton (3-17-22)
Leading with 5:00 Left	ame streak snapped vs. Creighton (3-17-22)
Trailing and Holf 1-1 1-3 Lost 1 SSSU is 28-38 the lost 60 times trailing at the holf and 47-67 since the start of *10-11 Tried at Holf 1-1 1-3 Lost 1 SSSU is 8-6 in lost 14 gomes that hove been tied at holf Leading with 5:00 Left 17-1 17-1 17-7 18-7 18-8 18-9 18-9 18-9 18-9 18-9 18-9 18-9	ame streak snapped vs. Creighton (3-17-22)
Leading with 5:00 Left 17-1 127-9 Won 14 Won 380 of lost 394; 164-game win streak snapped vs. Boise (2-27-16); Lost loss before 164-game win streak: at WYO (1-9-10); 37-g trailing with 5:00 Left 4-3 10-32 Won 1 SOSU is 17-75 in its lost 97; Lost wins: of Colorado State (1-19-23), or Wyoming (17-23), vs. UC Levine (11-29-22), vs. Brigham Young 150 with 5:00 Left 0-1 3-4 Lost 3 SOSU is 6-7 in lost 12 cultings in Overtime 1-1 3-2 Won 1 SOSU is 17-75 in its lost 97; Lost wins: of Colorado State (1-19-23), or Wyoming (17-23), vs. UC Levine (11-29-22), vs. Brigham Young 150 with 5:00 Left 0-1 3-4 Lost 3 SOSU is 6-7 in lost 12 cultings in Overtime 1-1 3-2 Won 1 SOSU is 6-7 in lost 12 cultings SOSU is 5-4 in lost 10 cultings SOSU is	
Leading with 5:00 Left 17-1 127-9 Won 14 Won 380 of last 394; 164-game win streak snapped vs. Boise (2-27-16); Last loss before 164-game win streak: at W10 (1-9-10); 37-g Irailing with 5:00 Left 4-3 10-32 Won 1 SDSU is 17-75 in its lars 197; Last wins: at Colorado State (1-19-23), at Wyoming (1-7-23), vs. UC Irvine (11-29-22), vs. Brighom Young Tied with 5:00 Left 0-1 3-4 Lost 3 SDSU is 6-7 in lost 12 outings In Overtime 1-1 3-2 Won 1 SDSU is 6-7 in lost 12 outings In Overtime 1-1 3-2 Won 1 SDSU is 6-7 in lost 12 outings In Overtime 1-1 3-2 Won 1 SDSU is 6-7 in lost 12 outings In Overtime 1-1 3-2 Won 1 SDSU is 6-7 in lost 12 outings In Overtime 1-1 3-2 Won 1 SDSU is 00-1 in lost 12 outings In Overtime 1-1 3-2 Won 1 SDSU is 00-1 in lost 12 outings In Overtime 1-1 3-2 Won 1 SDSU is 00-1 in lost 12 outings In Overtime 1-1 3-2 Won 1 SDSU is 00-1 in lost 12 outings In Overtime 1-1 In In Indian Ind	
Trailing with 5:00 Left 4:3 10-32 Won 1 SDSU is 17-75 in its leaf 92; Lest wins: at Colorado State (1-19-23), at Wyoming (1-7-23), vs. UC Irvine (11-29-22), vs. Brigham Young Tied with 5:00 Left 0-1 3-4 Lost 3 SDSU is 6-7 in lost 12 outning of the Won 1 SDSU is 24-4 in its leaf 15 in Oi; Last loss: vs. Arkansas (11-23-22); Won last nine Of home games SDSU Outrobounds Opp. 17-2 102-12 Won 3 SDSU is 54-4 in its leaf 57: 71-4 in its leaf 15; 133-19 in its leaf 152 and 243-38 in its leaf 281 games SDSU Commits Fewer TOs 15-2 97-18 Won 1 SDSU is 54-3 in its leaf 40 and 72-63 in its leaf 152 and 243-38 in its leaf 281 games SDSU Commits Fewer TOs 15-2 97-18 Won 1 SDSU is 69-12 in its leaf 81 and 142-25 in its leaf 167 when committing rever turnovers. Loaf lices: vs. Arkansas (11-23-22) SDSU More FT Attempts 16-1 91-8 Won 1 SDSU is 69-25 in its leaf 151 games when currebounded; Last win: at Fresno State (2-15-23) SDSU More FT Attempts 16-1 91-8 Won 14 SDSU is 69-25 in its leaf 151 games when currebounder; Loaf lices: vs. Arkansas (11-23-22) Opp. More FT Attempts 16-1 91-8 Won 14 SDSU is 68-23 in its leaf 50 and 229-33 in its leaf 262 games in the category. Loaf loss: vs. Arkansas (11-22-22) Opp. Shoots Better than Opp. 17-1 118-8 Won 14 SDSU is 68-23 in its leaf 50 and 229-33 in its leaf 262 games in the category. Loaf loss: vs. Arkansas (11-23-22) Opp. Shoots Better than SDSU 4-4 21-37 Losf 1 SDSU is 58-25 in leaf 38; 90-4 in leaf 94; 120-8 in leaf 128; 280-18 in losf 1289 with higher FG pct. Losf loss: vs. Arkansas (11-23-22) Opp. Shoots Better han SDSU 4-4 53-22 Losf 1 SDSU is 58-58 since the start of '10-11 when the opponent has a higher FG pct.; Last win: at Air Force (1-21-23) SDSU Shoots 80 or Better 9-0 52-1 Won 40 70-game win streak snapped of California (12-8-18). Howe won 95 straight of thome when FG pct. > 50-0 pct. (leaf loss: UNIV). 1-26-0 SDSU Shoots 40% or Less 10-1 90-9 Won 4 SDSU is 165-31 when shooting of 11-23-23; Losf when shooting of the 2010-1 season; Aztecs are 185-42 in lost 29 gams.	
Time Contract Co	(11-11-22), vs. Fresno State (3-4-22)
SDSU overtime	
SDSU Direbounds Opp. 17-2 102-12 Won 3 SDSU is 54-3 in its last 57, 71-4 in its last 152 and 243-38 in its last 281 games	
SDSU is Outrebounded	
SDSU is Outrebounded	
Opp. Commits Fewer TOs 5-2 31-23 Won 2 SDSU is 94-57 in its last 151 games when committing more turnovers; Last win: vs. UNILY (2-11-23) SDSU More FT Attempts 16-1 91-8 Won 14 SDSU is 62-3 in its last 55 and 229-33 in its last 262 games in the category. Last loss: vs. Arizona (11-22-22) Opp. More FT Attempts 5-4 45-32 Won 2 SDSU is 88-63 in its last 151 games when committing more turnovers; Last win: vs. UNILY (2-11-23) SDSU Shoots Better than Opp. 17-1 118-8 Won 14 SDSU is 36-2 in last 38; 90-4 in last 94; 120-8 in last 128; 280-18 in last 298 with higher F6 pct. Last loss: vs. Arkansas (11-23-22) Opp. Shoots Better than Opp. 17-1 Lost 1 SDSU is 50-85 since the start of '10-11 when the opponent has a higher F6 pct., Last win: vs. Will (2-11-23) SDSU Shoots 50% or Better 9-0 52-1 Won 40 70-game win streak snaped and Colifornia (12-8-18). Have won 96 straight at home when FG pct. >= 50.0 pct. (last loss: UNIV, 1-26-0 SDSU Shoots 80% or Less 4-1 24-22 Won 4 SDSU is 158-40 overall and 85-11 at home SDSU Shoots 40% or Less 4-1 24-22 Won 4 SDSU is 165-31 when shooting 38.9 pct. or better (since Jan. 31, 2015); SDSU is 124-8 since Feb. 22, 2012, at home, when shooting a lost lost of vince Jan. 31, 2015, SDSU is 124-8 since Feb. 22, 2012, at home, when shooting a lo	
SDSU Knore FT Attempts 16-1 91-8 Won 14 SDSU is 62-3 in its last 65 and 229-33 in its last 262 games in the category. Last loss: vs. Arizona (11-22-22) Dpp. More FT Attempts 5-4 45-32 Won 2 SDSU is 88-63 in its last 151 games in this category. Last win: vs. UNLV (2-11-23) SDSU Shoots Better than Opp. 17-1 118-8 Won 14 SDSU is 36-2 in last 38; 90-4 in last 94; 120-8 in last 128; 280-18 in last 298 with higher FG pct. Last loss: vs. Arkansas (11-23-22) Opp. Shoots Better than SDSU 4-4 21-37 Lost 1 SDSU is 55-85 since the start of '10-11 when the opponent has a higher FG pct.; Last win: at Air Force (1-21-23) SDSU Shoots 50% or Better 9-0 52-1 Won 40 70-game win streak snapped atr California (12-8-18). Have won 96 straight at home when FG pct. >= 50.0 pct. (last loss: UNIV, 1-26-0 SDSU Shoots 40% or Less 4-1 24-22 Won 4 SDSU is 165-31 when shooting 38.9 pct. or better (since Jan. 31, 2015); SDSU is 124-8 since Feb. 22, 2012, at home, when shooting a Opp. Shoots 40% or Less 10-1 90-9. Shoots 40% or Less 10-1 90-9 Won 9 SDSU is 68-1 in last 39 games in this category. Last win: vs. UNIV (2-11-23) Dopp. Shoots 50% or Better 1-2 3-13 Lost 1 Last win: at Wyoming (1-7-23) Opp. Shoots 50% or Better 1-2 3-13 Lost 1 Last win: at Wyoming (1-7-23) Opp. Shoots 40% or Less 10-1 90-9 Won 9 SDSU is 68-1 in last 39 games in this category wing the beginning of the 2010-11 season; Aztecs are 185-42 in last 297 games in this category since the beginning of the 2010-11 season; Aztecs are 185-42 in last 297 games in this category since the beginning of the 2010-11 season; Aztecs are 185-42 in last 297 games in this category since the beginning of the 2010-11 season; Aztecs are 185-42 in last 297 games in this category since the beginning of the 2010-11 season; Aztecs are 185-42 in last 297 games in this category since the beginning of the 2010-11 season; Aztecs are 185-42 in last 297 games in this category since the beginning of the 2010-11 season; Aztecs are 185-42 in last 297 games in	
Opp. More FT Attempts 5-4 45-32 Won 2 SDSU is 88-63 in its last 151 games in this category. Last win: vs. UNLV (2-11-23) SDSU Shoots Better than Opp. 17-1 118-8 Won 14 SDSU is 36-2 in last 38; 90-4 in last 94; 120-8 in last 128; 280-18 in last 298 with higher FG pct., Last win: at Air Force (1-21-23) Opp. Shoots Better than SDSU 4-4 21-37 Lost 1 SDSU is 55-85 since the start of '10-11 when the opponent has a higher FG pct., Last win: at Air Force (1-21-23) SDSU Shoots 50% or Better 9-0 52-1 Won 40 70-game win streak snapped at California (12-8-18). Have won 96 straight at home when FG pct. >= 50.0 pct. (last loss: UNLV, 1-26-0 SDSU Shoots 40% or Less 4-1 24-22 Won 4 SDSU is 165-31 when shooting 38.9 pct. or better (since Jan. 31, 2015); SDSU is 124-8 since Feb. 22, 2012, at home, when shooting at Wyoming (1-7-23) Opp. Shoots 40% or Less 1-2 3-13 Lost 1 Last win: at Wyoming (1-7-23) Lost Wyoming (1-7-23) Lost Wyoming (1-7-23) Lost Wyoming (1-7-23) Lost Win: at Wyoming (1-7-23)<	
SDSU Shoots Better than Opp. 17-1 118-8 Won 14 SDSU is 36-2 in lost 38; 90-4 in lost 94; 120-8 in lost 128; 280-18 in lost 298 with higher F6 pct. Last loss: vs. Arkansos (11-23-22) Opp. Shoots Better than SDSU 4-4 21-37 Lost 1 SDSU is 55-85 since the start of '10-11 when the opponent has a higher F6 pct.; Last win: at Air Force (1-21-23) SDSU Shoots 50% or Better 9-0 52-1 Won 40 70-game win streak snapped at California (12-8-18). Have won 96 straight at home when F6 pct. >= 50.0 pct. (last loss: UNLV, 1-26-0 SDSU Shoots Between 40-50% 8-4 63-22 Lost 1 Since March 3, 2010, SDSU is 158-40 overall and 85-11 at home SDSU Shoots 40% or Less 4-1 24-22 Won 4 SDSU is 165-31 when shooting 38.9 pct. or better (since Jan. 31, 2015); SDSU is 124-8 since Feb. 22, 2012, at home, when shooting a Opp. Shoots 50% or Better 1-2 3-13 Lost 1 Last win: at Wyoming (1-7-23) Opp. Shoots 8etween 40-50% 10-2 47-23 Won 4 Last loss: vs. New Mexico (1-14-23); Last win: vs. UNLV (2-11-23) Opp. Shoots 40% or Less 10-1 90-9 Won 9 SDSU is 68-6 in last 74; 299-39 in last 338 times the opponent has shot 40 pct. or less; Last loss: vs. Arkansas (11-23-22) Opp. Shoots 35% or Less 5-0 42-2 Won 6 Had won 35 straight until vs. Boise State (1-22-22); Prior last loss in the category was at CSU (2-25-17); SDSU 38-1 in last 39 gms. at 10-25 in this category since the beginning of the 2010-11 season; Aztecs are 185-42 in last 227 gam Opp. Bench Outscores Opp. 3-1 46-22 Won 3 SDSU is 102-56 in this category since the beginning of the 2010-11 season; Aztecs are 185-42 in last 227 gam Opp. Bench Outscores SDSU 3-1 46-22 Won 3 SDSU is 102-56 in this category since the beginning of the 2010-11 season (11-22-22); SDSU Scores At Least 60 & Less Than 70 3-3 37-19 Won 1 SDSU is 53-7 in its last 135 games. Last loss: at Nevadod (1-31-23); 70-4 since March 15, 2019 SDSU Scores Between 70-79 8-2 51-7 Won 7 SDSU is 55-5 in its last 60 games when scoring less than 60 points SDSU Scores Between 90-99 1-0 14-0 Won 29 The Aztecs have won 29 straight games and are 39-2 si	
Opp. Shoots Better than SDSU 4-4 21-37 Lost 1 SDSU is 55-85 since the start of '10-11 when the opponent has a higher FG pct.; Lost win: at Air Force (1-21-23) SDSU Shoots 50% or Better 9-0 52-1 Won 40 70-game win streak snapped at California (12-8-18). Have won 96 straight at home when FG pct. >= 50.0 pct. (last loss: UNIV, 1-26-05) SDSU Shoots 86tween 40-50% 8-4 63-22 Lost 1 Since March 3, 2010, SDSU is 158-40 overall and 85-11 at home Opp. Shoots 40% or Less 4-1 24-22 Won 4 SDSU is 165-31 when shooting 38.9 pct. or better (since Jan. 31, 2015); SDSU is 124-8 since Feb. 22, 2012, at home, when shooting a composition of some shoots 38.9 pct. or better (since Jan. 31, 2015); SDSU is 124-8 since Feb. 22, 2012, at home, when shooting a composition of shoots 40% or Less Opp. Shoots 50% or Better 1-2 3-13 Lost 1 Last win: at Wyoming (1-7-23) Opp. Shoots 40% or Less 10-1 90-9 Won 4 Lost loss: vs. New Mexico (1-14-23); Lost win: vs. UNILV (2-11-23) Opp. Shoots 40% or Less 10-1 90-9 Won 9 SDSU is 68-6 in last 74; 299-39 in last 338 times the opponent has shot 40 pct. or less; Last loss: vs. Arkansas (11-23-22) Opp. Shoots 35% or Less 5-0 42-2 Won 6 Had won 35 straight until vs. Boise State (1-22-22); Prior last loss	
Opp. Shoots Better than SDSU 4-4 21-37 Lost 1 SDSU is 55-85 since the start of '10-11 when the opponent has a higher FG pct.; Lost win: at Air Force (1-21-23) SDSU Shoots 50% or Better 9-0 52-1 Won 40 70-game win streak snapped at California (12-8-18). Have won 96 straight at home when FG pct. >= 50.0 pct. (last loss: UNIV, 1-26-05) SDSU Shoots 80% or Better 8-4 63-22 Lost 1 Since March 3, 2010, SDSU is 158-40 overall and 85-11 at home SDSU Shoots 40% or Less 4-1 24-22 Won 4 SDSU is 165-31 when shooting 38.9 pct. or better (since Jan. 31, 2015); SDSU is 124-8 since Feb. 22, 2012, at home, when shooting a composition of some point is 124-8 since Feb. 22, 2012, at home, when shooting a shoots 50% or Better Opp. Shoots 50% or Better 1-2 3-13 Lost 1 Last win: at Wyoming (1-7-23) Opp. Shoots 80% or Less 10-1 90-9 Won 4 Last loss: vs. New Mexico (1-14-23); Last win: vs. UNILV (2-11-23) Opp. Shoots 40% or Less 10-1 90-9 Won 9 SDSU is 68-6 in last 74; 299-39 in last 338 times the opponent has shot 40 pct. or less; Last loss: vs. Arkansas (11-23-22) Opp. Shoots 35% or Less 5-0 42-2 Won 6 Had won 35 straight until vs. Boise State (1-22-22); Prior last loss in the category was at CSU (2-25-17); SDSU 38-1 in last 39 gms	
SDSU Shoots Between 40-50% 8-4 63-22 Lost 1 Since March 3, 2010, SDSU is 158-40 overall and 85-11 at home SDSU Shoots 40% or Less 4-1 24-22 Won 4 SDSU is 165-31 when shooting 38.9 pct. or better (since Jan. 31, 2015); SDSU is 124-8 since Feb. 22, 2012, at home, when shooting a Opp. Shoots 50% or Better 1-2 3-13 Lost 1 Last win: at Wyoming (1-7-23) Opp. Shoots 86 ween 40-50% 10-2 47-23 Won 4 Last loss: vs. New Mexico (1-14-23); Last win: vs. UNLV (2-11-23) Opp. Shoots 40% or Less 10-1 90-9 Won 9 SDSU is 68-6 in last 74; 299-39 in last 338 times the opponent has shot 40 pct. or less; Last loss: vs. Arkansas (11-23-22) Opp. Shoots 35% or Less 5-0 42-2 Won 6 Had won 35 straight until vs. Boise State (1-22-22); Prior last loss in the category was at CSU (2-25-17); SDSU 38-1 in last 39 gms. at 1 SDSU Bench Outscores Opp. 17-4 90-22 Won 4 SDSU is 69-14 in its last 83 and 217-46 in this category since the beginning of the 2010-11 season; Aztecs are 185-42 in last 227 gam SDSU Scores Less Than 60 1-0 3-16 Won 1 SDSU is 64-44 in its last 70 games when scoring less than 60 points; Last wins: at Fresno State (2/15/23), vs. Fresno State (3-10-22) - SDSU Scores Between 70-79 8-2 51-7	
SDSU Shoots 40% or Less 4-1 24-22 Won 4 SDSU is 165-31 when shooting 38.9 pct. or better (since Jan. 31, 2015); SDSU is 124-8 since Feb. 22, 2012, at home, when shooting a Opp. Shoots 50% or Better Opp. Shoots 50% or Better 1-2 3-13 Lost 1 Last win: at Wyoming (1-7-23) Opp. Shoots 40% or Less 10-1 90-9 Won 4 Last loss: vs. New Mexico (1-14-23); Lost win: vs. UNLV (2-11-23) Opp. Shoots 40% or Less 10-1 90-9 Won 9 SDSU is 68-6 in last 74; 299-39 in last 338 times the opponent has shot 40 pct. or less; Last loss: vs. Arkansas (11-23-22) Opp. Shoots 35% or Less 5-0 42-2 Won 6 Had won 35 straight until vs. Boise State (1-22-22); Prior last loss in the category was at CSU (2-25-17); SDSU 38-1 in last 39 gms. at 1 last 38 and 217-46 in this category since the beginning of the 2010-11 season; Aztecs are 185-42 in last 227 gam Opp. Bench Outscores SDSU SDSU Bench Outscores SDSU 3-1 46-22 Won 3 SDSU is 69-14 in its last 83 and 217-46 in this category since the beginning of the 2010-11 season; Aztecs are 185-42 in last 227 gam Opp. Bench Outscores SDSU SDSU Scores Less Than 60 1-0 3-16 Won 1 SDSU is 26-44 in its last 70 games when scoring less than 60 points; Last wins: at Fresno State (2/15/23), vs. Fresno State (3-10-22) - SDSU is 55-2 in its last 135 games. Last loss: at Nevada (1-31-23); 70-4 since March 15, 2019 <td>2)</td>	2)
Opp. Shoots 50% or Better 1-2 3-13 Lost 1 Last win: at Wyoming (1-7-23) Opp. Shoots Between 40-50% 10-2 47-23 Won 4 Last loss: vs. New Mexico (1-14-23); Lost win: vs. UNLV (2-11-23) Opp. Shoots 40% or Less 10-1 90-9 Won 9 SDSU is 68-6 in last 74; 299-39 in last 338 times the opponent has shot 40 pct. or less; Last loss: vs. Arkansas (11-23-22) Opp. Shoots 35% or Less 5-0 42-2 Won 6 Had won 35 straight until vs. Boise State (1-22-22); Prior last loss in the category was at CSU (2-25-17); SDSU 38-1 in last 39 gms. at 1 SDSU Bench Outscores Opp. 17-4 90-22 Won 4 SDSU is 69-14 in its last 83 and 217-46 in this category since the beginning of the 2010-11 season; Aztecs are 185-42 in last 227 gam Opp. Bench Outscores SDSU 3-1 46-22 Won 3 SDSU is 102-56 in this category since the beginning of the 2010-11 season SDSU Scores Less Than 60 1-0 3-16 Won 1 SDSU is 26-44 in its last 70 games when scoring less than 60 points; Last wins: at Fresno State (2/15/23), vs. Fresno State (3-10-22)-5DSU Scores At Least 60 & Less Than 70 3-3 37-19 Won 1 SDSU is 93-42 in its last 135 games. Last loss: at Nevada (1-31-23); 70-4 since March 15, 2019 SDSU Scores Between 70-79 8-2 51-7 W	
Opp. Shoots Between 40-50% 10-2 47-23 Won 4 Last loss: vs. New Mexico (1-14-23); Last win: vs. UNLV (2-11-23) Opp. Shoots 40% or Less 10-1 90-9 Won 9 SDSU is 68-6 in last 74; 299-39 in last 338 times the opponent has shot 40 pct. or less; Last loss: vs. Arkansas (11-23-22) Opp. Shoots 35% or Less 5-0 42-2 Won 6 Had won 35 straight until vs. Boise State (1-22-22); Prior last loss in the category was at CSU (2-25-17); SDSU 38-1 in last 39 gms. at 1 SDSU Bench Outscores Opp. 17-4 90-22 Won 4 SDSU is 69-14 in its last 83 and 217-46 in this category since the beginning of the 2010-11 season; Aztecs are 185-42 in last 227 gam Opp. Bench Outscores DSU 3-1 46-22 Won 3 SDSU is 102-56 in this category since the beginning of the 2010-11 season SDSU Scores Less Than 60 1-0 3-16 Won 1 SDSU is 26-44 in its last 70 games when scoring less than 60 points; Last wins: at Fresno State (2/15/23), vs. Fresno State (3-10-22)-5DSU Scores At Least 60 & Less Than 70 3-3 37-19 Won 1 SDSU is 36-44 in its last 135 games. Last loss: at Nevada (1-31-23); 70-4 since March 15, 2019 SDSU Scores Between 70-79 8-2 51-7 Won 7 SDSU is 3-7 in last 60, 140-15 in its last 155 when scoring 70-79; 31-game win streak snapped vs. Arizona (11-22-22); 52-3 at home SDU Scores Between 80-89	t least 38.9 pct.
Opp. Shoots Between 40-50% 10-2 47-23 Won 4 Last loss: vs. Mew Mexico (1-14-23); Last win: vs. UNLV (2-11-23) Opp. Shoots 40% or Less 10-1 90-9 Won 9 SDSU is 68-6 in last 74; 299-39 in last 338 times the opponent has shot 40 pct. or less; Last loss: vs. Arkansas (11-23-22) Opp. Shoots 35% or Less 5-0 42-2 Won 6 Had won 35 straight until vs. Boise State (1-22-22); Prior last loss in the category was at CSU (2-25-17); SDSU 38-1 in last 39 gms. at 1 SDSU Bench Outscores Opp. 17-4 90-22 Won 4 SDSU is 69-14 in its last 83 and 217-46 in this category since the beginning of the 2010-11 season; Aztecs are 185-42 in last 227 gam Opp. Bench Outscores Opp. 3-1 46-22 Won 3 SDSU is 102-56 in this category since the beginning of the 2010-11 season SDSU Scores Less Than 60 1-0 3-16 Won 1 SDSU is 26-44 in its last 70 games when scoring less than 60 points; Last wins: at Fresno State (2/15/23), vs. Fresno State (3-10-22)-50 SDSU Scores At Least 60 & Less Than 70 3-3 37-19 Won 1 SDSU is 26-44 in its last 135 games. Last loss: at Nevada (1-31-23); 70-4 since March 15, 2019 SDSU Scores Between 70-79 8-2 51-7 Won 7 SDSU is 53-7 in last 60, 140-15 in its last 155 when scoring 70-77; 73-77; 73-73 and same win streak snapped vs. Arizona (11-22-22); 52-3 at home 500 S	
Opp. Shoots 40% or Less 10-1 90-9 Won 9 SDSU is 68-6 in last 74; 299-39 in last 338 times the opponent has shot 40 pct. or less; Last loss: vs. Arkansas (11-23-22) Opp. Shoots 35% or Less 5-0 42-2 Won 6 Had won 35 straight until vs. Boise State (1-22-22); Prior last loss in the category was at CSU (2-25-17); SDSU 38-1 in last 39 gms. at 1 SDSU Bench Outscores Opp. 17-4 90-22 Won 4 SDSU is 69-14 in its last 83 and 217-46 in this category since the beginning of the 2010-11 season; Aztecs are 185-42 in last 227 gam Opp. Bench Outscores SDSU 3-1 46-22 Won 3 SDSU is 102-56 in this category since the beginning of the 2010-11 season SDSU Scores Less Than 60 1-0 3-16 Won 1 SDSU is 26-44 in its last 70 games when scoring less than 60 points; Last wins: at Fresno State (2/15/23), vs. Fresno State (3-10-22)-505U Scores At Least 60 & Less Than 70 3-3 37-19 Won 1 SDSU is 93-42 in its last 135 games. Last loss: at Nevada (1-31-23); 70-4 since March 15, 2019 SDSU Scores Between 70-79 8-2 51-7 Won 7 SDSU is 53-7 in last 60, 140-15 in its last 155 when scoring 70-79; 31-game win streak snapped vs. Arizona (11-22-22); 52-3 at home 505U Scores Between 80-89 8-0 34-3 Won 27 SDSU is 55-5 in its last 60 games when scoring between 80-89 points SDSU Scores Between 90-99 1-0	
Opp. Shoots 35% or Less 5-0 42-2 Won 6 Had won 35 straight until vs. Boise State (1-22-22); Prior last loss in the category was at CSU (2-25-17); SDSU 38-1 in last 39 gms. at SDSU Bench Outscores Opp. 7-4 90-22 Won 4 SDSU is 69-14 in its last 83 and 217-46 in this category since the beginning of the 2010-11 season; Aztecs are 185-42 in last 227 gam SDSU is 102-56 in this category since the beginning of the 2010-11 season SDSU Scores Less Than 60 1-0 3-16 Won 1 SDSU is 26-44 in its last 70 games when scoring less than 60 points; Last wins: at Fresno State (2/15/23), vs. Fresno State (3-10-22)-SDSU Scores At Least 60 & Less Than 70 3-3 37-19 Won 1 SDSU is 93-42 in its last 135 games. Last loss: at Nevada (1-31-23); 70-4 since March 15, 2019 SDSU Scores Between 70-79 8-2 51-7 Won 7 SDSU is 53-7 in last 60, 140-15 in its last 155 when scoring 70-79; 31-game win streak snapped vs. Arizona (11-22-22); 52-3 at home SDSU Scores Between 80-89 8-0 34-3 Won 27 SDSU is 55-5 in its last 60 games when scoring between 80-89 points SDSU Scores Between 90-99 1-0 14-0 Won 29 The Aztecs have won 29 straight games and are 39-2 since 1999-2000 when scoring 90+ points	
Opp. Bench Outscores SDSU 3-1 46-22 Won 3 SDSU is 102-56 in this category since the beginning of the 2010-11 season SDSU Scores Less Than 60 1-0 3-16 Won 1 SDSU is 26-44 in its last 70 games when scoring less than 60 points; Last wins: at Fresno State (2/15/23), vs. Fresno State (3-10-22) - SDSU Scores At Least 60 & Less Than 70 3-3 37-19 Won 1 SDSU is 93-42 in its last 135 games. Last loss: at Nevada (1-31-23); 70-4 since March 15, 2019 SDSU Scores Between 70-79 8-2 51-7 Won 7 SDSU is 53-7 in last 60, 140-15 in its last 155 when scoring 70-79; 31-game win streak snapped vs. Arizona (11-22-22); 52-3 at home SDSU Scores Between 80-89 SDSU Scores Between 90-99 8-0 34-3 Won 27 SDSU is 55-5 in its last 60 games when scoring between 80-89 points SDSU Scores Between 90-99 1-0 14-0 Won 29 The Aztecs have won 29 straight games and are 39-2 since 1999-2000 when scoring 90+ points	/iejas dating back to 12-18-15 (GCU)
Opp. Bench Outscores SDSU 3-1 46-22 Won 3 SDSU is 102-56 in this category since the beginning of the 2010-11 season SDSU Scores Less Than 60 1-0 3-16 Won 1 SDSU is 26-44 in its last 70 games when scoring less than 60 points; Last wins: at Fresno State (2/15/23), vs. Fresno State (3-10-22) - SDSU Scores At Least 60 & Less Than 70 3-3 37-19 Won 1 SDSU is 93-42 in its last 135 games. Last loss: at Nevada (1-31-23); 70-4 since March 15, 2019 SDSU Scores Between 70-79 8-2 51-7 Won 7 SDSU is 53-7 in last 60, 140-15 in its last 155 when scoring 70-79; 31-game win streak snapped vs. Arizona (11-22-22); 52-3 at home SDSU Scores Between 80-89 SDSU Scores Between 90-99 8-0 34-3 Won 27 SDSU is 55-5 in its last 60 games when scoring between 80-89 points SDSU Scores Between 90-99 1-0 14-0 Won 29 The Aztecs have won 29 straight games and are 39-2 since 1999-2000 when scoring 90+ points	
SDSU Scores Less Than 60 1-0 3-16 Won 1 SDSU is 26-44 in its last 70 games when scoring less than 60 points; Last wins: at Fresno State (2/15/23), vs. Fresno State (3-10-22)-SDSU Scores At Least 60 & Less Than 70 3-3 37-19 Won 1 SDSU is 39-42 in its last 135 games. Last loss: at Nevada (1-31-23); 70-4 since March 15, 2019 SDSU Scores Between 70-79 8-2 51-7 Won 7 SDSU is 53-7 in last 60, 140-15 in its last 155 when scoring 70-79; 31-game win streak snapped vs. Arizona (11-22-22); 52-3 at home SDSU Scores Between 80-89 8-0 34-3 Won 27 SDSU is 55-5 in its last 60 games when scoring between 80-89 points SDSU Scores Between 90-99 1-0 14-0 Won 29 The Aztecs have won 29 straight games and are 39-2 since 1999-2000 when scoring 90+ points	es
SDSU Scores At Least 60 & Less Than 70 3-3 37-19 Won 1 SDSU is 93-42 in its last 135 games. Last loss: at Nevada (1-31-23); 70-4 since March 15, 2019 SDSU Scores Between 70-79 8-2 51-7 Won 7 SDSU is 53-7 in last 60, 140-15 in its last 155 when scoring 70-79; 31-game win streak snapped vs. Arizona (11-22-22); 52-3 at home SDSU Scores Between 80-89 8-0 34-3 Won 27 SDSU is 55-5 in its last 60 games when scoring between 80-89 points SDSU Scores Between 90-99 1-0 14-0 Won 29 The Aztecs have won 29 straight games and are 39-2 since 1999-2000 when scoring 90+ points	
SDSU Scores At Least 60 & Less Than 70 3-3 37-19 Won 1 SDSU is 93-42 in its last 135 games. Last loss: at Nevada (1-31-23); 70-4 since March 15, 2019 SDSU Scores Between 70-79 8-2 51-7 Won 7 SDSU is 53-7 in last 60, 140-15 in its last 155 when scoring 70-79; 31-game win streak snapped vs. Arizona (11-22-22); 52-3 at home SDSU Scores Between 80-89 8-0 34-3 Won 27 SDSU is 55-5 in its last 60 games when scoring between 80-89 points SDSU Scores Between 90-99 1-0 14-0 Won 29 The Aztecs have won 29 straight games and are 39-2 since 1999-2000 when scoring 90+ points	snapped 9-game losing streak
SDSU Scores Between 80-89 8-0 34-3 Won 27 SDSU is 55-5 in its last 60 games when scoring between 80-89 points SDSU Scores Between 90-99 1-0 14-0 Won 29 The Aztecs have won 29 straight games and are 39-2 since 1999-2000 when scoring 90+ points	
SDSU Scores Between 90-99 1-0 14-0 Won 29 The Aztecs have won 29 straight games and are 39-2 since 1999-2000 when scoring 90+ points	e in last 55
3D3O Scores 100+ 1-0 Woll 27 The Aziets have won 27 straight games when reaching Inple aights. 3D3O is 4-0 in games where it has scored 100+ points since the 19	00.2000
	79-2000 season.
Opp. Scores Less Than 50 2-0 15-1 Won 4 SDSU is 19-1 in last 20; 68-4 in last 72 in this category (losses: at UW, 12-7-14; vs. Wyo., 3-14-15; Little Rock, 11-21-15; vs. Boise 1-2	2-22)
Opp. Scores Less Than 60 9-0 75-7 Won 9 SDSU is 84-7 in its last 91 games in the category; Last loss: vs. Boise State (3-12-22)	•
SDSU is 138-4 the last 142 home games when holding the opponent to 60 points or less (last loss: vs. Boise State, 1-22-22)	
Opp. Scores Between 50-59 6-0 57-5 Won 6 SDSU is 57-5 in its last 62 games and 97-13 in last 110 games in this category	
Opp. Scores Between 60-69 6-1 42-9 Won 4 SDSU is 25-3 in last 28 games; 97-31 in the category since the start of 2010-11. Opp. Scores Between 70-79 6-3 22-15 Lost 2 SDSU is 38-36 in its last 74 games when allowing between 70-79 points	
Opp. Scores Between 80-89 O-1 1-11 Lost 5 SDSU is 3-16 since the beginning of the 2010-11 season in this category.	
Opp. Scores Between 90-99 Os Lost 3 SDSU snapped a 24-game losing streak in the category by winning at TCU (3-3-12)	
Opp. Scores 100+ Lost 9 The Aztecs are 0-3 in this category since the 1999-2000 season.	
W - DI	
Wearing Black 6-2 46-28 Won 2 SDSU is 32-11 in last 43 and 89-59 in its last 148 in the black uniforms; Last worn at home: vs. Air Force (2-12-22) Wearing Alternate Black (Red Writina) 4-0 18-4 Won 4 Worn for first time of season at Colorado State (1-18-23), and again at Air Force (1-21-23), at Utah State (2-8-23) and at Fresno State	(2.15.22) all urine
Wearing Alternate Black (Red Writing) 4-0 18-4 Won 4 Worn for first time of season at Colorado State (1-18-23), and again at Air Force (1-21-23), at Utah State (2-8-23) and at Fresno State (Wearing Red 2-0 Won 3 Aztecs are 17-5 in their lost 22 when wearing red since the start of 2010-11; Last worn: vs. Nevada (1-18-20)	(2-13-23), all WINS
Wearing White 14-2 86-16 Won 4 56-7 in last 63; Last worm on the road at Stanford (11-15-22); Last neutral: vs. Arkansas (11-23-22); 15-game win streak ended vs. Ut	ah State (3-7-20)
Wearing Retro White 3-1 Won 2 Wore vs. USD and vs. No. 2/3 Kansas in 2015-16; vs. Alabama State, Wyoming, Air Force in 2016-17; vs. Georgia and California, USU,	
Wearing Retro White Shorts 7-0 Won 7 Debuted vs. Colorado State (1-4-21)	
Wearing Camouflage Lost 1 SDSU lost to No. 9/9 Syracuse (11-11-12)	<u> </u>
Wearing Pewter Gray Won 2 Uniforms made its debut vs. USD (12-15-12); Also worn against UNLY (1-16-13), FS (2-9-13), BSU (3-13-13)	1 6, /11 07 101
Wearing Turquoise 1-1 6-1 Lost 1 Made its debut vs. Bakersfield (11-20-14); Also vs. SD Christian (11-18-15), vs. Savannah St. (11-28-16), vs. McNeese (11-17-17), vs. vs. Tennessee State (11-25-19), vs. UC Irvine (11-27-20), vs. UT Arlington (11-20-21), vs. UC Irvine (11-29-22), vs. Saint Mary's (12-20-12), vs. UC Irvine (11-29-21), vs. UC I	
vs. Tennessee Stude [11-23-17], vs. UC ITVINE [11-24-20], vs. UL Arlington [11-20-21], vs. UC ITVINE [11-29-22]. vs. Soint Mory's [12-	10-11
On Monday 4-0 11-1 Won 10 Aztecs are 23-3 on Monday since the beginning of 2010-11. Last loss: vs. (1/1) Duke (11-19-18)	
On Tuesday 4-2 23-8 Lost 1 SDSU is 55-15 in its last 70 games played on Tuesday. Last loss: at Nevada (1-31-23)	
On Wednesday 5-1 26-7 Won 5 SDSU is 41-11 in last 52 and 71-19 in its last 90 games played on Wednesday	
On Thursday 17-3 Lost 1 Aztecs played just 42 Thursday games since the start of the 2010-11 season.	
On Friday 3-0 17-5 Won 5 SDSU is 39-10 in its last 49 games played on the day	
On Saturday 5-2 39-20 Won 3 SDSU is 93-44 in its last 137 games played on Saturday. Seven-game win streak snapped vs. UNLV (2-22-20) On Sunday 7-1 Won 7 The Aztecs have played only 28 Sunday games since the beginning of the 2010-11 campaign (20-8)	
On Johnay 7-1 Holl 7 The Aziets have played only 20 Johnay guines shite the deginning of the 2010-11 Campaign (20-0)	
In November 5-2 30-8 Won 1 SDSU is 64-17 in November since the beginning of the 2010-11 campaign	
In December 6-1 24-8 Won 4 The Aztecs are 68-17 in their last 85 games played in December. Last loss: vs. Saint Mary's (12-10-22)	
In January 6-2 34-14 Lost 1 SDSU is 62-21 in last 83 and 78-25 in last 103 January games	
In February 4-0 35-7 Won 6 SDSU is 62-20 in its last 82 games played during the month	
In March 17-8 Lost 2 The Aztecs are 63-25 in their last 88 March games	