SAN DIEGO STATE BASKETBALL

15 NCAA Tournament Appearances (8 times in last 12 years) • Record 14-Time Mountain West Conference Champion

Contacts: Mike May, Senior Associate AD of Communications and Media Relations (e-mail: mmay@sdsu.edu) • Richard Stern, Assistant Media Relations Director (e-mail: rstern@sdsu.edu)

LIVE COVERAGE

TV/Stream: Stadium
John Schaeffer (play-by-play)
Jason Bott (producer)



Aztec Radio Network: 101.5 KGB / XTRA 1360

(pregame starts at 6:30 p.m. PT on XTRA)
Ted Leitner (play-by-play)
Jon Schaeffer (pre, half, post)



Live Stats: GoAztecs.com



SCHEDULE / RESULTS

Record: 4-2 | Home: 3-0, Away: 0-1, Neutral: 1-1 MW Record: 0-0 | Home: 0-0, Away: 0-0

			Tromos o o, rimajs o o	
<u>Date</u>	SDSU	Орр.	Opponent (TV/Stream)	Time/Results
<u>N.9</u>	rv/		UC RIVERSIDE (YurView)	W, 66-53
N.12	rv/	rv/	at Brigham Young (BYUtv)	
N.18			ARIZONA STATE (CBSSN)	
N.20			UT ARLINGTON (YurView)	W, 68-62
N.25			^vs. Georgetown (ESPN2)	W, 73-56
N.26		24/25	^vs. Southern California (ESPN2)	
N.30			LONG BEACH STATE (Stadium)	•
D.4			at Michigan (CBS)	
D.8			CAL STATE FULLERTON (YurView)	7 p.m. PT
D.17			#vs. Saint Mary's (FloSports)	
D.22			UC SAN DIEGO (Stadium)	
D.28			SAN DIEGO CHRISTIAN (YurView)	
J.1			*at UNLV (CBS)	
J.5			*FRESNO STATE (FS1)	7:30 p.m. PT
J.8			*NEVADA (CBS)	
J.12			*at Wyoming (CBSSN)	
J.15			*at New Mexico (CBSSN)	
J.18			*UNLV (CBSSN)	6 p.m. PT
J.22			*BOISE STATE (CBSSN)	
J.26			*at Utah State (FS1)	
J.31			*NEW MEXICO (FS1)	
F.4			*at Colorado State (FS1)	
F.9			*at San Jose State (CBSSN)	
F.12			*AIR FORCE (CBSSN)	
F.15			*UTAH STATE (CBSSN)	-
F.19			*at Fresno State (CBSSN)	
F.22			*at Boise State (CBSSN)	8 p.m. MT
F.25			*SAN JOSE STATE (FS1)	8 p.m. PT
M.1			*COLORADO STATE (CBSSN)	7:30 p.m. PT
M.5			*at Nevada (CBSSN)	7:30 p.m. PT
M.9			+MWT First Round (MWN)	TBA
M.10			+MWT Quarterfinal (CBSSN)	TBA
M.11			+MWT Semifinal (CBSSN)	TBA
M.12			+MWT Championship (CBS)	TBA

^ - Paycom Wooden Legacy (Anaheim, Calif.). # - Jerry Colangelo Classic (Phoenix, Ariz.).

* - Mountain West Game. + - MW Tournament (Thomas & Mack Center, Las Vegas Nev.)

GAME 7

SAN DIEGO STATE AZTECS (4-2) vs. LONG BEACH STATE BEACH (2-4)

Tue., Nov. 30 • 7:05 p.m. PT (tip) • Steve Fisher Court at Viejas Arena • San Diego, Calif.



SAN DIEGO STATE

Head Coach: Brian Dutcher Career Record: 100-33 (5th Season) Record at San Diego State: Same Record vs. LBSU: 0-0



LONG BEACH STATE

Current Streak: San Diego State, W6

In San Diego: San Diego State, 20-10

In Long Beach: San Diego State, 18-12

Last Meeting: SDSU, 76-72, D.1.15

N/A

SERIES INFORMATION

Overall:

Neutral Sites:

Head Coach: Dan Monson Career Record: 389-356 (21st season) Record at LBSU: 219-233 (15th season) Record vs. SDSU: 0-4

San Diego State leads, 38-22

OFF THE TOP (through games of Sunday, Nov. 28)

- San Diego State, the two-time outright defending Mountain West Conference regular season champions, returns to Viejas Arena for a matchup against Long Beach State on Tuesday, its second of four games against Big West Conference opponents this season.
- Against the Georgetown Hoyas, in the semifinal round of the Paycom Wooden Legacy MTE, fourth-year head coach Brian Dutcher secured his 100th career victory as head coach, in his 132nd game. The national coach of the year is the fastest Aztec coach to 100 victories (by comparison, Steve Fisher owned a 100-105 record at the time of his 100th victory on The Mesa).
- Since the start of the 1977-78 campaign, San Diego State has claimed 15 of these program's 17 meetings, with an average margin of victory of 9.7 points per win, but in the eight games on the Aztecs' home floor, in that time frame, the margin of victory is 12.0 points.
- San Diego State and Long Beach State are meeting for the 61st time in school history. In the last meeting, on Dec. 1, 2015, in Long Beach,
 the Aztecs escaped the Pyramid with a 76-72 win. In the game, Skylar Spencer moved into first place on the Mountain West's career
 blocked shots list with 245.
- Since Dec. 21, 2004, San Diego State has won 22 consecutive games against teams that currently call the Big West home. In all but seven
 of those 22 games, the Aztecs have held its opponent to less than 60 points. Long Beach State's 73 points in a 77-73 loss on Nov. 19,
 2011, are the second highest point total for a Big West team in the time frame trailing only the 74 points UC Davis scored six night earlier.
- San Diego State held Georgetown to 35.1 percent field goal shooting en route to a 73-56 victory in the semifinal game of the Paycom Wooden Legacy. The Aztecs are 44-2 the last 46 times it has held the opposition to 40 percent or less from the field.
- San Diego State scored a season-high 73 points vs. Georgetown (the Aztecs have won 40 straight games when scoring at least 70 points).
- San Diego State made 30 free throws, its highest total since the Aztecs made 31 against Wyoming on March 1, 2006. SDSU is now 35-1
 the last 36 times it has attempted more free throws than its opponent.
- The Aztecs made 30-of-34 free throw attempts (88.2 percent) vs. Georgetown. That is the highest free throw percentage for San Diego State in a game with at least 30 free throw attempts in at least the last 26 seasons.
- The Aztecs enter the Long Beach State game 185-35 (.841) in games played in California since the start of the 2010-11 season.
- Last time out, San Diego State put together another strong defensive effort, limiting Southern California to a season low 58 points (12
 points less than its previous low), while also handing the Trojans season lows in field goals (24), three-point field goals (T-4) and free
 throws made (6).
- San Diego State's six turnovers are a season low.
- Senior guard Trey Pulliam scored a team-high 11 points, reaching double figures for the fourth time this season and 12th time in his
 career (San Diego State is 10-2 in those games), and played 31 or more minutes for the six consecutive games.
- Sophomore guard Lamont Butler was named to the Paycom Wooden Legacy all-tournament team. He scored all nine of his points after
 intermission and had nine of San Diego State's 29 second half points. He has a 3-point field goal in a career-high four consecutive games
 (7-of-14) and has scored nine or more points in four straight games for the first time in his 34-game career.

CAREER BLOCKS

Nathan Mensah enters his senior sesaon as as one of just 10 Aztec players with 100 career blocked shots.

Rk.	Player, Seasons	GP	Blks.
1.	Skyler Spencer, 13-14-15-16	144	303
2.	Leonard Allen, 82-83-84-85	116	214
3.	Malcolm Thomas, 10-11	71	127
4.	Michael Cage, 81-82-83-84	112	118
5.	Nathan Mensah, 19-20-21-22	81	114
	Joe McNaull, 91-92-93	86	114
7.	Malik Pope, 15-16-17-18	125	113
8.	Aerick Sanders, 01-02-03-04	109	105
9.	Billy White, 08-09-10-11	134	102
10.	Marcelo Correa, 97-98-99-00-01	112	100

Below is a look at the best record since the start of the 2019-20 campaign.

Rk.	Team	W	L	Pct.
1.	Gonzaga	68	4	.944
2.	Baylor	61	6	.910
3.	San Diego State	57	9	.864
4.	Stephen F. Austin	49	10	.831
5.	Houston	56	13	.812
	Liberty	56	13	.812
7.	Kansas	54	13	.806
8.	Belmont	57	14	.803
9.	Florida State	49	13	.790
10.	two tied at	50	15	.769

BEST HOME RECORDS

Below is a look at the best home records in the nation since the start of the 2009-10 campaign.

Rk.Te	eam	W	L	Pct.
1.	Kansas	193	11	.946
2.	Gonzaga	180	13	.933
3.	Kentucky	193	17	.919
4.	Belmont	149	14	.914
5.	Duke	183	18	.910
6.	South Dakota State	149	17	.898
7.	Wichita State	177	21	.894
8.	Stephen F. Austin	164	21	.886
9.	San Diego State	173	23	.883
10.	New Mexico State	161	23	.875

San Diego State Aztecs: SDSU has advanced to the postseason in 13 of the last 15 sea-Since its founding in 1999, no men's basketball program has won more Mountain West championships (regular-season and sons in which a champions was crowned (2006 NCAA, 2007-09 NIT, 2010-15 NCAA, 2016 NIT, 2018 NCAA, 2021 NCAA). tournament) than San Diego State's 14. 2021-22 Record: 4-2 (H: 3-0; A: 0-1; N: 1-1) 0-0 MW SDSU has won 55 of last 58 gms. when leading at the half. Since 2006, SDSU's 12 appearances in its conference champi-14-Time MW Champions, 13 Postseason Berths in Last 15 Years SDSU has won its last 56 of 58 when having a higher FG pct. onship game are the second most in Division I. SDSU is 9th nationally in winning percentage (.758) since the SDSU's 17 MW wins in 2019-20 are the most in MW history. Has started the first six games of the season, his first starts after 42 games coming off th PPG 3FG FT Keshad Johnson RPG ΔPG FG bench... In last 14 gms. had CH 15 pts. vs. Wyo. (1-30-21) & CH 13 rebs. vs. SJSU (2-8-21) 2021-22 4.2 1.0 520 0-5 10-17 6.0 & has shot 22-of-45 (.489), 17-of-27 FT (.630) to average 4.4 pts, w/3.2 rebs... Rebs. have 2020-21 4.0 3.6 0.5 .452 .333 .550 Forward, 6-7, 210, Jr.-2L Career Highs: Pts: 15, vs. Wyoming (1-30-21) | Rebs: 13, vs. jumped from 2.8 in the last two yrs. to 4.2 this year... Played in 48 career gms. (41-7)... Oakland, Calif. (San Leandro HS) San Jose State (2-8-21) | Asts: 3, 2x last vs. UT Arlington (11-20-21) Double digit minutes in 21 of last 22 gms... Only scholarship member of the 2019 class. Competed for the Ugandan NT in AfroBasket 2021 this summer & avg 13.0 pts, 3.4 rebs, **RPG APG** Adam Seiko 2.5 assts.... 30 treys in his last 28 RS gms... 187 career gms. w/multiple treys (15-2)... Viejas Arena | San Diego, 2021-22 3.6 2.2 0.4 6-19 4-15 2-2 (SAY-coe) 113 pts in 20-21 are a single season career high... Made a CH six FTs in comeback win vs. 2020-21 329 783 42 20 14 347 Guard, 6-3, 210 Sr.-3L Pepperdine (12-6-20)... Only 49 TOs in 1,389 career mins. (1 TO every 28.3 minutes)... Career Highs: Pts: 14, at Air Force (1-22-21) | Rebs: 5, 3x Boston, Mass. (Sierra Canyon HS (Calif.)) 76.5 pct. of career FGs are threes (65-of-88)... Has a career 1.53:1 A/TO ratio. last vs. Boise State (2-25-21) | Asts: 5, 2x last vs. SJSU (2-8-21) On Wooden, Naismith & Jerry West Award Watch Lists... MW Preseason Newcomer of the PPG RPG ΔPG FG **Matt Bradley** Year... Scored in double figures in 25 of his last 28 games... 1,368 pts. in 91 career gms 2021-22 388 3-20 750 13 2 5.0 2.0 (1-of 12 players nationally to score at least 1,290 pts in the previous 3 yrs)... In 2020-21, 2020-21 18.0 4.6 1.7 .455 .364 .821 Guard, 6-4, 220, Sr.-TR <u>was 1-of-5 plrs in DI to avg 18.0 ppg, while shooting at least .455 overall, .364 from</u> Career Highs: Pts: 29, vs. Colorado (2-13-21) | Rebs: 10 San Bernardino, Calif. (Wasatch Academy/Cal) 3x, last at Ariz. St. (1-28-21) | Asts: 6, 3x, vs. Stanford (3-10-21) distance, a minimum of .821 from the line, and grabbing 4.6 rebounds per game. 2020-21 HM All-MW... Has a major college record of 57-9 in his two+ years as an Aztec. FT PPG RPG APG FG 3FG Trey Pulliam Has 10 double-digit scoring efforts in last 17 games after posting 2 in his first 49 games. 2021-22 10.0 3.0 3.3 .367 6-17 10-17 (pull-EE-um) Last 15 gms.: 10.7 ppg, 2.9 rpg, 3.7 apg, 1.6 spg... Hit GW runner as time expired to lift 2020-21 7.3 30 27 271 667 Guard, 6-3, 180, Sr.-2L SDSU past Nev (1-9-21)... First SDSU GW shot at the buzzer since Jamaal Franklin (3-8-Career Highs: Pts: 18, 3x, vs. Boise State (2-25-21) | Rebs: 6, vs Bryan, Texas (Consolidated HS /Navarro College) 12)... Had B-2-B 10+ pt games to start the season, the 3rd time in his career. Arizona State (11-18-21) | <u>Asts:</u> 8, 2x, last vs. Georgetown (11-25-21) CH 16 points vs. Georgetown (11-25)... No double-digit scoring gms. in first 12 gms; 6 in last Lamont Butler DIEGO STATE PLAYER NOTES 19 (7.1 ppg) last season... 41 assists in last 19 ams... Scored in 21 of last 22 ams... Scored 2021-22 9.5 2.3 1.8 .442 7-15 12-18 13 points, CH five steals and played 25 minutes in game at USU (1-16-21)... Only SDSU 2020-21 4.3 1.7 1.5 .396 .290 .667 Guard. 6-2. 200. So.-1L player in the last 25 seasons to post a 13-5 game off the bench... 1st Aztec in the last 26 yrs Career Highs: Pts: 16, vs. Georgetown (11-25-21) | Rebs: 5 Moreno Valley, Calif. (Riverside Poly HS) w/a perfect shooting night (6-of-6 FG & 3-of-3 3FG vs. Georgetown) w/ those minimums. 2x, last vs. San Jose State (2-10-21) | Asts: 6, vs. Wyoming (1-28-21) Among all DI players, his 30.7 pts./40 min. was 5th (min. 40 mins.) in 2020-21... Has a Keith Dinwiddie Jr. APG 3FG **RPG** three in 7-of-13 appearances & multiple threes in 3 of those 8... A class of 2020's top-50 2021-22 4.17 18 0.3 0.3 3.11 shooting guards nationally (#47) by Rivals.com... As a senior earned co-POY for both the 2020-21 5.1 0.3 0.4 .448 .455 Guard. 6-0. 185. So.-SQ Career Highs: Pts: 13, at Air Force (1-22-21) | Rebs: 1, 2x, All-City Open Division & All-CIF LA City Section... As a junior, led team to LA City Section Los Angeles, Calif. (Fairfax Senior HS) Open Div. title, the #5 state & #22 national ranking. last at Air Force (1-22-21) | Asts: 2, at Air Force (1-22-21) A three-star recruit according to Rivals and 247Sports, who also had him rated as the No. 3FG **RPG** APG Demarshay Johnson Jr. 27 center in the nation... Went 101-12 in high school, including a 37-0 mark in Tri-County 2021-22 Athletic League (TCAL) play... Won three TCAL championships and back-to-back (2017-18 Forward, 6-9, 210, Fr.-HL & 2018-19) CIF North Coast Section Division III titles... As a sophomore earned honorable Career Highs: Pts: - | Rebs: - | Asts: -Richmond, Calif. (Salesian College Prep) mention All-TCAL distinction as Salesian went 31-1, including 10-0 in league play. Had 13 pts. in last 6 gms of 2021-22 ... Scored his first career points on a dunk and sub-Cade Alger RPG APG 3FG FG sequent free throw at Air Force (1-22-21)... Non-scholarship forward who spent 2019-20 2021-22 0.0 0.0 0.0 (AL-jer like Alger Hiss) 2020-21 .833 .000 .600 as a redshirt at Seattle U... As a HS sr. avgd. 18.0 pts, 13.2 rebs & 3.0 assists & finished 0.0 16 0.3 Forward, 6-9, 190, So-SQ with more than 1,000-career points... Named a first-team Front Row Preps All-Region and Career Highs: Pts: 6, vs. Wyoming (1-30-21) | Rebs: 2, at Air Ripon, Calif. (Ripon Christian HS/Seattle U) Force (1-24-21) | Asts: CalHiSports.com All-State performer as well as D5 Scholar AoY following sr. campaign. Matched CH w/6 rebs vs. UCR (11-9-21)... Last season was 1-of-15 players nationally to avg. APG FG 3FG FT **PPG** RPG Chad Baker-Mazara 15.6 pts, 4.7 rebs, 1.9 assists, 1.6 steals and 1.4 blocks per 40 minutes played, 1-of-4 to 2021-22 8-9 2.3 1.7 0.2 3-18 0-6 return this season and the only underclassman... 1-of-2 plrs in the nation last year to go at 2020-21 9.5 2.9 .438 .417 .813 Guard. 6-7. 190. So.-TR least 5-of-5 from distance, dish out at least five assists and nab at least three steals in a game Career Highs: Pts: 23, at Fordham (1-27-21) | Rebs: 6, 2x, last Santo Domingo, D.R. (SPIRE Academy/Duquesne) vs. UC Riverside (11-9-21) | Asts: 2, vs. Rhode Island (2-27-21) (vs. Rhode Island - 1-20-21)... When he scores at least 15 points, his team is 4-0. Has appeared in the scoring column in 91-of-98 career games and 70 of the last 73 games PPG RPG ΔPG FG 3FG FT Tahirou Diabate in which he's played... 1-of-21 active players who in a min. of 98 games has shot 54.9 2021-22 2.0 1.8 0.0 4-11 0-1 2-4 percent and grabbed at least 393 rebs... His 54.9 career FG% is the second highest on the (tuh-HERO dee-ah-BOT-aye) Forward, 6-9, 225, Sr.-TR 9.6 5.1 0.4 .551 .667 team among players who have multiple DI seasons... Did not compete in 2020-21 after Career Highs: Pts: 29, at Pepperdine (1-25-20) | Rebs: 11 Bamako, Mali (Teikyo Nagaoka HS/Portland) opting out of the season. vs. Santa Clara (2-15-18) | Asts: 2, 2x, last vs. Pacific (1-16-20) SH 9 pts., 4 rebs. vs. UTA (11/20)... Last 14 gms. of 2020-21: 5.1 ppg, 26-of-45 FGs (57.7 Joshua Tomaić pct.)... Had more points last season (128) than the three previous combined (83)... Had 2021-22 2.7 1.7 0.3 4-14 2-9 6-8 more rebs. last season (93), than previous three season combined (71)... Had 17 assists last (toe-MY-itch) 2020-21 0.6 505 217 694 4.6 3.3 Forward, 6-9, 230, Sr.-1L season (zero in 71 minutes in 2019-20)... Career 52.5 pct. FG shooter... Has played in 36 Career Highs: Pts: 12, vs. San Jose State (2-8-21) | Rebs: 8 Lanzarote, Spain (Canarias Academy/Maryland) vs. Catholic Univ. (12-12-17) | Asts: 3, vs. UC Irvine (11-27-20) straight gms. (34 for SDSU), after playing in 60 of his first 95 gms. at Maryland. Has a block in CH 13 strt. gms (23 total)... No. T-5 on SDSU career blocks list (114)... Has APG Nathan Mensah 49 points in his last three gms. (9.8 ppg)... 26 FTA in last 5 games (2nd highest 5-gm. 2021-22 9.5 7.3 0.7 600 1-1 500 total of 81-gm. career)... 2020-21 HM All-MW & All-Defensive Team... Recorded 5th dou-2020-21 8.1 6.1 0.6 .579 .000 .600 (MEN-suh) Forward, 6-10, 230, Sr.-3L ble-double with CH 18 pts., 13 rebs. & CH 6 blks. vs. SMC (12-22-20)... Only SDSU player Career Highs: Pts: 18, 2x, last at Brigham Young (11-9-21) Labadi, Accra, Ghana (Findlay Prep (Nev.)) in last 25 seasons to have a game with 18-13-6 in those categories. Rebs: 15, at Arizona St. (12-10-20) | Asts: 4, vs. San Jose St. (3-2-19) Last 15 gms. played: 68 pts. (4.0 ppg), 29-46 (.630) FGs, 3 blocks in 194 mins.... Has APG FG Aguek Arop 100 points in his last 24 gms played... Last season, averaged 12.0 pts. and 6.6 rebs. per 2021-22 4.3 3.5 8.0 8-13 1-2 0-3 Forward, 6-6, 220, Sr.-31 (ah-GWUK ah-ROPE) 40 minutes played... 64-of-110 rebs since 2019-20 are on off. glass... Avg. 4.3 offensive 2020-21 4.2 2.3 0.7 485 154 484 rebounds per 40 minutes last season... Multiple offensive rebounds in 12 of the last 22 Career Highs: Pts: 14, at Air Force (1-22-21) | Rebs: 7, vs. UC Omaha, Neb. (Omaha South HS) games he has played... Has a 7-foot wingspan... Good mid-range game. Irvine (11-27-20) | Asts: 3, 4x, last vs. Pepperdine (12-6-20) appearances including the program's first national title in 1989. ► Only first year coach in the country to guide his team to the ► His teams are 83-6 when owning a higher FG pct. NCAA Tournament in 2017-18 season At least 21 victories in each of his first 4 seasons as HC. A member of all of SDSU's record 14 MW championships. Helped Michigan to 3 NCAA national championship game His teams are 66-5 when the opponent shoots 40 pct. or 5th year Head Coach / 100-33 less from the floor. ► His teams are 57-8 at home & 30-3 in its last 33 hm games. 23rd season at SDSU / 33rd seasons overall

beginning of the 2010-11 season.

SDSU has won at least 19 games in 16 straight seasons

SCHI	EDULE/RESULTS		
Date	Opponent (Television/Stree	am)	Note
<u>N.3</u>	ST. KATHERINE (exhibition)	W, 65-44	» SDSU is 3-0 vs. the Firebirds and have won 28 consecutive exhibition contest
<u>N.9</u>	UC RIVERSIDE (YurView)	W, 66-53	» San Diego State is 12-0 all-time; 8-0 in four matchups in Viejas and have an average margin of victory of 21.3 points in those games
<u>N.12</u>	at Brigham Young (BYUtv)	L, 66-60	» The Aztecs defeated the Cougars 76-71 in its previous game in Provo (11/9/19), but after this loss are just 4-30 all time at BYU
<u>N.18</u>	ARIZONA STATE (CBSSN)	W, 65-63	» ASU leads the series 18-12, incl. 2-1 in the last thre3e in Viejas; the Aztecs won at ASU last season (80-68) when the Sun Devils were ranked No. 23
N.20	UT ARLINGTON (YurView)	W, 68-62	» This was the first meeting between these programs; SDSU is 3-3 at home against Sun Belt Conference teams
<u>N.25</u>	^vs. Georgetown (ESPN2)	W, 73-56	» San Diego State has evened the series, 1-1, and has won six straight vs. Big East opponents
N.26	^vs. Southern California (ESPN2)	L, 43-58	» USC leads the series 11-3, and snapped SDSU's two game winning streak against the Trojans
N.30	LONG BEACH STATE (Stadium)	7 p.m. PT	» The Aztecs have won 14 of the last 15 matchups, including the last six straight; Overall SDSU has a 38-22 advantage in the all-time series
<u>D.4</u>	at Michigan (CBS)	1 p.m. ET	» The Aztecs have won 6 of the 11 all-time meetings, but are 1-2 on a neutral court, including a 74-49 win at Cal Poly in 2020-21 season
D.8	CAL STATE FULLERTON (YurView)	7 p.m. PT	» San Diego State are 21-10 all-time against CS Fullerton; On its home floor SDSU is 12-4 against the Titans
<u>D.17</u>	#vs. Saint Mary's (FloSports)	8 p.m. MT	» The Aztecs have won 6 of the 11 all-time meetings, but are 1-2 on a neutral court, including a 74-49 win at Cal Poly in 2020-21 season
<u>D.22</u>	UC SAN DIEGO (Stadium)	6 p.m. PT	» SDSU leads 11-0 in the all-time series (all games played on the Aztecs home court); This will be the first meeting as Division I opponents
D.28	SAN DIEGO CHRISTIAN (YurView)	6 p.m. PT	» Aztecs are 9-0 vs. San Diego Christian; SDSU has outscored SDCC 762-to-448 in the series, an average of 84.6-to-54.2 points per game.
<u>J.1</u>	*at UNLV (CBS)	1 p.m. PT	» Aztecs are 17-2 in last 19 vs. UNLV (any location); SDSU 11-1 in its last 12 games vs. UNLV at Thomas & Mack Center
<u>J.5</u>	*FRESNO STATE (FS1)	7:30 p.m. PT	» San Diego State snapped a three game slide at home to Fresno State in 2019-20, but is 7-3 in last 10 contests vs. the Bulldogs at Viejas
<u>J.8</u>	*NEVADA (CBS)	1 p.m. PT	» SDSU is 9-0 vs. Nevada at home in the MW era, including last year's series sweep, and is 11-1 all-time at home vs. the Wolf Pack
<u>J.12</u>	*at Wyoming (CBSSN)	8 p.m. MT	» Will be the Aztecs' second game in Laramie since Dec. 27, 2017; 9-1 in last ten games vs. Cowboys regardless of location
<u>J.15</u>	*at New Mexico (CBSSN)	7 p.m. MT	» The 28-point win (85-57 on 1-29-20) in its last game at New Mexico is SDSU's largest in The Pit in 42 all-time games (12-30 record at UNM)
<u>J.18</u>	*UNLV (CBSSN)	6 p.m. PT	» SDSU had gone 342 days without a loss & had a 26-game win streak snapped the last time UNLV was in Viejas (2-22-20). SDSU is 6-1 in the last 7 in VA
<u>J.22</u>	*BOISE STATE (CBSSN)	6:30 p.m. PT	» San Diego State is 7-2 all-time at home against the Broncos & has won the last five in a row at Viejas Arena
<u>J.26</u>	*at Utah State (FS1)	9 p.m. MT	» SDSU is 4-3 at USU in the MW era & last season handed SDSU back-to-back losses for the first time in 48 games (March 6 & 9, 2019)
<u>J.31</u>	*NEW MEXICO (FS1)	7 p.m. PT	» The Aztecs 25.5 average margin of victory in 2019-20 is largest by any UNM opponent in at least 25 years; 6-1 in last seven vs. UNM at home
<u>F.4</u>	*at Colorado State (FS1)	7 p.m. MT	» SDSU is 11-4 in its last 15 at CSU. The last two times CSU lost by double digits in Moby Arena, it has been at the hands of the Aztecs
<u>F.9</u>	*at San Jose State (CBSSN)	8 p.m. PT	» San Diego State's first game in San Jose since 2-2-19; Aztecs are 12-1 in the last 13 vs. SJSU including 5-1 on the Spartans court
<u>F.12</u>	*AIR FORCE (CBSSN)	5 p.m. PT	» SDSU is 33-6 vs. Air Force in games played in San Diego; Aztecs are 14-0 in Viejas against the Falcons since the 2005 season
<u>F.15</u>	*UTAH STATE (CBSSN)	7 p.m. PT	» Aztecs overcame 10-pt. 2nd half deficit on 2-1-20; SDSU is 7-0 vs. Utah State at home since Aggies joined the league in '13-14
<u>F.19</u>	*at Fresno State (CBSSN)	7 p.m. PT	» Dating back to 1941, SDSU is 24-33 in Fresno, but in the 12 games since the Save Mart Center opened the Aztecs are 8-4
<u>F.22</u>	*at Boise State (CBSSM)	8 p.m. MT	» SDSU broke a three-game winless streak in Boise on 2-16-20, its last trip to at ExtraMile Arena, and is 4-5 all-time in Boise
<u>F.25</u>	*SAN JOSE STATE (FS1)	8 p.m. PT	» The Aztecs are 30-8 all-time vs. SJSU at home and 12-1 in their last 13, including nine in a row
<u>M.1</u>	*COLORADO STATE (CBSSN)	7:30 p.m. PT	» SDSU has won six of the last seven meetings; 18-4 vs. Colorado State all-time in Viejas Arena
<u>M.5</u>	*at Nevada (CBSSN)	7:30 p.m. PT	» In its last appearance in Reno (W, 83-76 on 2-29-20), SDSU snapped UNR's 20-game home MW winning streak; Aztecs are 6-5 all-time in Reno
	iin West Championship (Thomo		•
<u>M.9</u>			their seventh Mountain West tournament championship.
M.10	Quarterfinal (CRSSN)» San Diego	State has won tourn	ey titles in 2002, 2006, 2010, 2011, 2018, and 2021.

- M.11 Semifinal (CBSSN) » SDSU is 37-16 all-time at the MW Championship, representing the best overall record in league history.
- M.12 Championship ((85)» San Diego State has won a Mountain West-high 14 conference crowns (regular season, tournament).
- ^ Payom Wooden Legacy, Anaheim Arena, Anaheim, Calif.; # Jerry Colangelo Classic, Footprint Center, Phoenix, Ariz.; * Mountain West game. All times are local to the site. Games and times are subject to change.
- Senior forward Nathan Mensah has 14 blocked shots in six games this season, seven in the two games in the Paycom Wooden Legacy and
 10 in his last three contests (all multiple block games). He is shooting 60.0 percent from the field this season (21-of-35) after going 4-of-6
 against No. 24 Southern California. Mensah established a new career-high by extending his games with at least one blocked shot to 13 and
 in that run has six games of double digit blocks. Mensah has 114 career blocked shots and is tied with Joe McNaull (1991-93) for fifth place
 on the school's all-time list.
- Brian Dutcher is in his fifth season as San Diego State's head coach and his 23rd season on the Aztec sidelines. In his four plus seasons as
 head coach, he has led the Aztecs to four conference titles, a 100-33 overall record and has already been named the national coach of the
 year and twice named Mountain West Conference Coach of the Year.

SWEET HOME CALIFORNIA

Beginning with the Arizona State game, the Aztecs will play eight of its next 10 contests in the state of California. Here is how important that is:

- Since the start of the 2010-11 season, San Diego State is 185-35 in games played in the state of California.
- Since the start of the 2010-11 season, San Diego State is 153-23 in games played in Viejas Arena.

CALIFORNIA DREAMIN' FOR SDSU...CALIFORNIA NIGHTMARE FOR IN-STATE OPPONENTS

- San Diego State opened the 2021-22 season defeating in-state foe in UC Riverside, before falling to Southern California on Friday.
- Since the start of the Coach Dutcher/Fisher era (1999-2000), the Aztecs are 117-34 (.77.5) against 24 of the other 25 current Division I schools in California (SDSU has not played Cal Baptist), and have a winning record against all but four of those 24 opponents.
- In the last 89 home games against those same 24 opponents, and also starting in 1999-2000, San Diego State is 78-11 (.876).
- In program history against the 24 schools, the Aztecs are 451-324 (.582) overall.

MEDIA RELATIONS

MEDIA RELATIONS OFFICE

Fowler Athletics Center 5302 55th Street, Suite 3014 San Diego, CA 92182 Office: 619.594.5547 Fax: 619.582.6541

MIKE MAY

Senior Associate A.D. of Communications and Media Relations Coaching Staff Interviews

E-Mail: mmay@sdsu.edu Office: 619.594.5547 Cell: 619.957.8372

RICHARD STERN

Assistant Media Relations Director

Student-Athlete Interviews E-Mail: rstern@sdsu.edu Office: 619.594.5548 Cell: 408.318.8111

SERIES VS. LONG BEACH STATE

Series: San Diego State leads, 38-22

		,	
Home: 20-10.	Awav:	18-12.	Neutral: 0-0

		way: 18-12, Neutro	al: 0-0	
Date	SD LB			Score
D.19.53		San Diego (AG)	W	95-59
F.3.56		Long Beach	W	74-38
<u>F.25.56</u>		San Diego (AG)	W	91-60
J.11.57		*San Diego (AG)	W	79-69
F.2.57		*Long Beach	W	71-64
<u>J.18.58</u>		*Long Beach	W	73-53
F.28.58		*San Diego (AG)	W	67-59
J.16.59		*Long Beach	W	71-63
F.21.59		*San Diego (AG)	W	84-64
J.9.60		*San Diego (AG)	W	67-61
F.12.60		*Long Beach	L	72-104
J.6.61		*San Diego (AG)	W	72-71
F.10.61		*Long Beach	L	73-79
J.5.62		*Long Beach	L	55-80
F.9.62		*San Diego (PG)	<u>_</u>	78-79
F.1.63		*San Diego (PG)	ot-W L	85-80 63-78
M.1.63		*Long Beach *San Diego (PG)	W W	
J.3.64		*Long Beach	W	74-70 <u>80-69</u>
<u>F.7.64</u> J.8.65		*Long Beach	W W	69-62
F.12.65		*San Diego (PG)	L VV	66-72
J.7.66		*San Diego (PG)	W	102-81
F.11.66		*Long Beach	W	84-65
J.6.67		*Long Beach	W	74-56
F.10.67		*San Diego (PG)	W	84-66
F.2.68		*San Diego (PG)		57-62
M.1.68		*Long Beach	W	84-72
J.9.70		*San Diego (PG)	L L	56-60
F.27.70		*Long Beach	Ī	55-74
J.8.71		*San Diego (PG)	L	73-83
F.26.71	20	*Long Beach	L	61-63
J.6.72	8	*San Diego (SA)	L	75-89
F.12.72	8	*Long Beach	L	68-85
F.7.73	3	*Long Beach	L	76-97
F.10.73	3	*San Diego (SA)	L	66-84
F.7.74	9	*Long Beach	L	48-64
<u>F.9.74</u>	9	*San Diego (SA)	L	<u>72-98</u>
F.1.75		*San Diego (PG)	W	84-77
F.27.75		*Long Beach	L	74-97
J.29.76		*San Diego (PG)	W	79-52
F.28.76		*Long Beach	ot-W	67-62
J.29.77		*Long Beach	L	83-85
F.17.77		*San Diego (PG)	L	73-75
F.2.78		*San Diego (SA) *Long Beach	W	88-82
F.4.78 D.27.80		Long Beach	W	79-89 71-68
D.22.81		San Diego (SA)	W	92-84
D.1.82		Long Beach	W	93-80
F.22.83		San Diego (SA)	W	91-76
D.6.83		San Diego (SA)	W	91-76
D.15.84		Long Beach	W	62-60
F.12.85		San Diego (SA)	W	86-69
D.23.97		Long Beach	W	66-63
N.28.98		San Diego (d)	ï	70-75
D.10.02		Long Beach	W	64-55
N.21.03		San Diego (CA) (so)	W	74-44
N.13.10	25	Long Beach (d)	W	81-65
N.19.11		San Diego (VA) (d)	ot-W	77-73
D.10.14	18	San Diego (VA)	W	60-59
D.1.15		Long Beach	W	76-72
d - day aame	. co = coucon	onener: AG - Aztec Gym: PG - Per	tarcan Gum · SA	- Sports Arong

d - day game; so - season opener; AG - Aztec Gym; PG - Peterson Gym; SA - Sports Arena; CA - Cox Arena; VA - Viejas Arena; The number below the team initial refers to the Associated Press ranking at the time of the game.

HOME COURT ADVANTAGE

San Diego State has advanced to the NCAA tournament eight of the last 11 seasons in which a national championship has been crowned, and has an NIT national semifinalist appearance during that span as well. One reason for the success is that Viejas Arena is a very tough place for opponents. Since the start of the 2009-10 campaign, San Diego State has the ninth-highest winning percentage in the country, amassing a 173-23 home record, winning 88.3 percent of its home games during that span.

With the 2021-22 season underway, here are a few of the categories to keep an eye on.

- In its last 200 home games, San Diego State has compiled a 176-24 mark, including a 83-10 record against non-conference competition
- Since the start of the 2012-13 campaign, the Aztecs are 129-19 at home, including a 58-9 record in non-conference home contests during that stretch (48-7 against non-top 25 non-conference foes).
- The Aztecs are 54-10 in their last 64 non-conference home games.

MORE HOME COOKING

- Following the UT Arlington victory on Nov. 20, San Diego State is 30-3 at home in its last 33 games, with an average scoring margin of +14.6 points. Of the 33 home games, 22 were decided in the Aztecs' favor by at least nine points.
- The Aztecs 11-game non-conference home court win streak, snapped on Dec. 18, 2020 by Brigham Young, is the seventh-longest in school history and longest since a 13-game win streak from Dec. 16, 2000 to Nov. 23, 2002.
- San Diego State is 37-4 in its last 41 home games dating back to Jan. 1, 2019.
- The Aztecs are 31-3 in their 34 Mountain West Conference home games since Jan. 24, 2018.
- San Diego State has never had an undefeated home season as a Division I program. The last time the Aztecs made it through the home portion of the schedule unscathed was 1966-67. That season, San Diego State went 16-0 at home en route to a 24-5 record. In the Division I era, SDSU has ended the home portion of its schedule with a single loss on seven occasions (1977-78, 2009-10, 2010-11, 2012-13, 2013-14, 2014-15 and 2019-20).

IT STARTS WITH DEFENSE

The Aztecs are known for defense. At the conclusion of last year's regular season...

- San Diego State ranked 8th in the nation in scoring defense (60.6 ppg) & held its opponent to 60 or fewer points 11 times.
- San Diego State was one of only eight teams in the nation that were limiting its opponents to 61.0 or fewer points per game.
- San Diego State's .387 field goal percentage defense was 7th in the nation & led the Mountain West.
- San Diego State was +3.9 in turnover margin which ranked No. 16 in the nation & led the Mountain West.
- San Diego State had 223 steals which ranked No. 14 in the nation & led the Mountain West.
- San Diego State ranked 12th in the nation in scoring margin at +13.5.

DUTCHER KEEPS THE BALL ROLLING ON

Brian Dutcher has been on The Mesa for 22 seasons, 18 of them as the top man on San Diego State Hall of Fame Head Coach Steve Fisher's bench. In that time he experienced 485 victories, 14 Mountain West titles and helped the Aztecs to 15 postseason tournaments, including 10 NCAA appearances and a pair of Sweet 16 berths (2011, 2014).

- Since his ascension to the top job prior to the 2017-18 season, he has captured four Mountain West crowns and guided his team to the championship game in the league tournament each year.
- In his inaugural campaign, in 2017-18, he was the only first-year Division I head coach to guide his team to the NCAA Tournament.
- He is the only head coach in program history to win at least 20 games in each of his first four seasons.
- His 96 wins in his first four seasons are a program record for victories in a coach's first four campaigns.
- His 100 wins to date are the most of any head coach who started at his current institution at the start of the 2017-18 season.

STREAKS ON THE LINE FOR THE AZTECS ON TUESDAY

When the Aztecs play Long Beach State on Tuesday here are the streaks that are on the line for SDSU:

- 28-game winning streak against current Big West teams.
- 12-game winning streak in Viejas Arena.
- 7-game winning streak in Tuesday games.
- 6-aame winning streak gaginst Long Beach State.

LAST TIME OUT

Southern California 58, San Diego State 43

Nov. 26, 2021 | Paycom Wooden Legacy | Anaheim Arena | Anaheim, Calif. | Attn: 2,890

ANAHEIM, Calif. - Trey Pulliam scored 11 points, while Lamont Butler and Aguek Arop each had nine, but the No. 24 Southern California Trojans, were able to limit the San Diego State Aztecs to 32.1 percent shooting and defeated SDSU 58-43 in the championship game of the Paycom Wooden Legacy on Friday night.

Isaiah Mobley scored 18 points and had 12 rebounds, Drew Peterson added 16 points and Chevez Goodwin finished with 10 as the Trojans improved to 6-0. They held the Aztecs to just 15 points in the first half.

San Diego State (4-2) was held to its lowest-scoring opening half since 14 points against Air Force on Jan. 12, 2019.

The Aztecs had just one first-half assist on six made baskets, and seven total assists in the game. San Diego State also lost the rebounding battle, with USC pulling down 49 to SDSU's 33.

Both teams struggled to score before halftime, but the Trojans went on an 8-0 run in the final 5:29 to lead 22-15 at the break. San Diego State shot just 23.1% from the field in the first half, while USC was not much better at 33.3%.

USC started the second half on a 10-2 run to take a 32-17 lead with 15:56 remaining in the game. The Aztecs didn't reach the 20-point mark until a 3-pointer by Aguek Arop with 15:03 to play.

Boogie Ellis, who started the game leading USC in scoring at 17.0 points per game, was held to just two points on 1-of-6 shooting.

BIG PICTURE

San Diego State: A three-game winning streak against Top 25 teams came to an end for the Aztecs, who face Long Beach State at home Tuesday before a trip to Ann Arbor to face No. 20 Michigan on Dec. 4. . San Diego State had a 10-2 record in neutral-site games before losing

SAN DIEGO STATE VS. THE BIG WEST

- San Diego State is 230-122 vs. <u>current members</u> of the Big West Conference and has won 28-straight matchups against those conference opponents
- On its home floor, the Aztecs have won its last 22 games against Big West opponents, and have an average margin of victory of 15.6
 points per game.
- The Aztecs are 27-2 at home against members of the Big West since the start of the 1999-00 season. Of those 27 victories, 19 have come
 by 10 or more points, including eight of the last 10.
- This is the second of four matchups against Big West opponents this season. Against those four teams: UC Riverside, Long Beach State, Cal State Fullerton & UC San Diego, the Aztecs are a combined 82-32 (.719) and have won 31 straight.
- Overall San Diego State has won 65.3 percent (230-122) of its games against the current Big West teams (H: 149-48, A: 80-73, N: 1-1).

SERIES HISTORY VS. LONG BEACH STATE

- San Diego State leads in the all-time series with Long Beach State, 38-22, and will be looking for its 15th win in its last 16 games vs. the Beach and its ninth in the last 10 meetings on its home floor.
- The last match-up, on Dec. 1, 2015, resulted in a 76-72 win for the Aztecs in Long Beach, and Skyler Spencer set the Mountain West career shots blocked record with his 245th rejection as an Aztec and remains the leagues blocks king finishing his career with 303.
- The series started in 1953 with the Aztecs winning 11 of the first 12 meetings & seven of those matchups came on San Diego State's home
 court. From Feb. 10, 1961 to March 1, 1968, SDSU won nine of 15 meetings, however from Jan. 9, 1970 until Feb. 4, 2078 the teams
 met 18 times, nine times in San Diego, and the Beach won 14 of those 18 games. In the last 15 meetings, since Dec. 27, 1980, the Aztecs
 have taken 14 of the last 15 meetings.
- In the six meetings in the Dutcher/Fisher era, the Aztecs have won each game and done so by an average margin of victory of 10.6 points, but in the last three, the margin has been four, one and four points.
- SDSU is looking for its seventh straight win in the series on Tuesday and its 15th in the last 16 matchups, dating back to Dec. 27, 1980.
- All-time series meetings against Long Beach State can be found in the column on page four.

LAST TIME VS. LONG BEACH STATE

San Diego State 76, Long Beach State 72

Dec. 2, 2015 | Walter Pyramid | Long Beach, Calif. | Attn: 4,365

LONG BEACH, Calif. (AP) - Trey Kell scored 13 points with a career-high four 3-pointers, Skylar Spencer set a Mountain West Conference record for blocked shots, and San Diego State held off Long Beach State 76-72 on Tuesday night.

Spencer blocked the 245th shot of his career, eclipsing Wyoming's Justin Williams who blocked 244 shots from 2004-06. Spencer's mark ranks fifth nationally among active players.

Dakarai Allen scored 11 points, and Ben Perez and Jeremy Hemsley added 10 each for the Aztecs (5-3), who made 22 of 27 free throws. Trailing 40-32 at halftime, Long Beach led 53-50 after 3s by Justin Bibbins and Nick Faust, but soon trailed. Faust hit a 3 with 7 seconds left to pull the 49ers within 75-72, but Zylan Cheatham iced it with a free throw and time expired.

Faust led the 49ers (3-4) with 20 points, Gabe Levin scored 12 with 10 rebounds, and Travis Hammonds added 12 points.

PLAYER TIDBITS

Senior Guard Matt Bradley

Overall: 13.2 points, 5.0 rebounds, 2.0 assists, 38.8 FG%

Preseason Mountain West Newcomer of the Year

Two-time second-team All-Pac-12 (2019-20 & 2020-21)

- In 2020-21, was 1-of-5 players in Division I to average 18.0 points per game, while shooting at least .455 from the field, .364 from the bonus distance, a minimum of .821 from the line, and grabbing 4.6 rebounds per game.
- 1,292 pts. in 85 career games entering 2021-22 (1-of-12 players nationally to score at least 1,290 points in the last three seasons) & left Cal as the No. 21 career scorer.
- Among active Division I players, ranks No. 81 in points (1,371), No. 48 in points per game (15.1) & No. 49 in free throws made (320).
- Included on the Wooden, Naismith & Jerry West Shooting Guard Award watch lists.
- Led the Aztecs w/23 points vs. UC Riverside (11/9) the most in an Aztec debut since Jerome Habel scored 23 points vs. California on Nov. 18, 2006.
- Hit the first 3-pointers of the season vs. UT Arlington (11/20); that halted a streak of three consecutive games without at least one made shot from the bonus distance, the longest of his career.

Senior Guard Trey Pulliam

Overall: 10.0 points, 3.0 rebounds, 3.3 assists, 36.7 FG%

2020-21 Honorable Mention All-Mountain West (media)

- At the start of this season, among players who began their DI career in 2019-20 and are still competing, his 53 victories and .883 winning
 percentage (53-7) in his first two seasons rank 2nd in the NCAA and his 159 assists are tops among the group.
- Can play both point and shooting guard & scores from all three levels.
- Equaled a major college career-best with 8 assists vs. Georgetown (11/25).
- In games in which he has at least 3 assists, the Aztecs are 27-6 since the start of 2019-20.
- For his career (66 games) has a 2.3:1 assist-to-turnover ratio.
- Has scored in double figures in eight of his last 11 and nine of his last 15 games.
- Scored in double figures in back-to-back games to open the season. It was just the third time in his major college career that he has done it.
- Has played in every game of his major college career and has started in each of the last 34 games.
- In 2019-20 scored a career-high 18 points on 6-of-6 shooting from the floor at UNLV (1/26), becoming the fifth player in the Dutcher/
 Fisher era, and first since Zylan Cheatham (vs. Savannah State, 11-28-16), to score at least 18 points without missed a shot from the field
 (previous four players: Cheatham, Aerick Sanders, Kyle Spain and Billy White).

AZTEC COACHING STAFF

HEAD COACH

BRIAN DUTCHER

- 5th season as head coach (100-33 record)
- 23rd year at SDSU
- 1989 NCAA champion
- 3 NCAA title game appearances
- 18 NCAA tournament appearances
- 14-time Mountain West champion
- 2020 USA Today National Coach of the Year
- 2020 & 2021 MW Coach of the Year (coaches & media)
- 2020 & 2021 NABC District 17 Coach of the Year
- 2020 USBWA District IX Coach of the Year

ASSISTANT COACH

DAVE VELASQUEZ

- 20th season at San Diego State, 9th as AC
- Started as a student manager in 2002-03, then head manager, walk-on, scholarship athlete, director of player development and now AC

ASSISTANT COACH

CHRIS ACKER

- 3nd season with San Diego State
- 7th year as a Division I AC
- Was 92-9 in six years as HC at Citrus College in Los Angeles
- Won a state title w/ Citrus College in 2008
- Played professionally in both internationally and domestically

ASSISTANT COACH

JAYDEE LUSTER

- 1st season at San Diego State
- 6th season as a Division I AC

SERIES HISTORY VS. BIG WEST

vs. CURRENT MEMBERSHIP

Overall: 230-122 (H: 149-48, A: 80-73, N: 1-1) Streak: W28 (last: N.9.21 vs. UC Riverside)

	W	L
Cal Poly	36	16
Cal State Fullerton	21	10
CSUN	20	6
Hawai'i	19	27
Long Beach State	38	22
UC Davis	3	0
UC Irvine	11	7
UC Riverside	12	0
UC San Diego	11	0
UC Santa Barbara	59	34
TOTAL	230	122

FLITE LEVINERS

Now in his fifth seasons, head coach Brian Dutcher has led the Aztecs to 100 wins, the most by any SDSU coach in his first five campaigns in the 101 seasons of basketball on The Mesa.

Since the start of the 2017-18 season only one first time head coach who was hired that year, has amassed at least 100 victories:

1. Brian Dutcher, San Diego State (100)

2. Bob Richey, Furman (93)

2021-22 MW STANDINGS (through Nov. 28, 2021)

	Conference			Overall		
	W	L	Pct.	W L	Pct	
Colorado State (rv/rv)	0	0	.000	7 0	1.000	
Wyoming	0	0	.000	5 0	1.000	
Air Force	0	0	.000	6 1	.857	
Fresno State	0	0	.000	5 1	.833	
Utah State (/rv)	0	0	.000	5 1	.833	
San Diego St.	0	0	.000	4 2	.667	
New Mexico	0	0	.000	4 3	.571	
UNLV	0	0	.000	4 3	.571	
Boise State	0	0	.000	3 3	.500	
<u>Nevada</u>	0	0	.500	3 4	.429	
San Jose State	0	0	.000	2 3	.400	

2021-22 MW PREDICTED ORDER OF FINISH

Place	Team	Points (1st place votes)
1.	Colorado State	207 (11)
2.	San Diego State	201 (7)
3.	Nevada	189 (2)
4.	Boise State	147
5.	Utah State	127
6.	Fresno State	119
7.	UNLV	109
8.	New Mexico	79
	Wyoming	79
10.	San Jose State	40
11	Air Force	23

2020-21 MW PRESEASON AWARDS

Preseason All-Conference Team

David Roddy, Jr., F, Colorado State Isaiah Stevens, Jr., G, Colorado State Orlando Robinson, Jr., F, Fresno State Grant Sherfield, Jr., g, Nevada Bryce Hamilton, Sr., G, UNLV

Preseason Player of the Year

Grant Sherfield, Jr., g, Nevada

Preseason Newcomer of the Year

Matt Bradley, Sr., G, San Diego State

Preseason Freshman of the Year

Keshon Gilbert, G, UNLV

2021-22 MW PLAYERS OF THE WEEK

Player of the Week

Nov. 15	Justin Bean, Sr., F, Utah State
Nov. 22	Justin Bean, Sr., F, Utah State
	A.J. Walker, Sr., G, Air Force

Freshman of the Week

Nov. 15	Alvaro Cardenas, G, San Jose State
Nov. 22	Ethan Taylor, G, Air Force
Nov. 29	Ethan Taylor, G, Air Force

Senior Forward Nathan Mensah

Overall: 9.5 points, 7.3 rebounds, 2.3 blocks, 60.0 FG%

2020-21 Honorable Mention All-Mountain West (coaches & media) 2020-21 Mountain West All-Defensive Team

- Enters the Long Beach State game with 114 career blocks (No. T-5 on the program's career list) and is four blocks from equaling Michael
 Cage (118) for No. 4 on the list.
- Among active Division I players ranks No. 41 in blocked shot average (1.41) and No. 43 in total blocks (114).
- Has blocked 10 shots in the last three games, has at least one blocked shot in 13 straight games & 16 of his last 17 contests.
- With 10 rebounds he will become the seventh player in the Dutcher/Fisher era (since the start of the 1999-00 season) to score 500 points, grab 500 rebounds and block 100 shots as an Aztec and will be the 15th active player to reach those milestones.
- Equaled a career-best w/ 18 points at Brigham Young (11/12).
- In 2020-21, was one of three players in Division I to record at least 18 points, 13 rebounds and 6 blocks in a game and among them had
 the best shooting .889 (8-of-9 FGs) & free throw percentage 1.000 (2-of-2).
- Is the only player in the nation to have blocked at least 14 shots, have a field goal percentage of at least .600 and is shooting 100
 percent from the bonus distance this season.

Sophomore Guard Lamont Butler

Paycom Wooden Legacy all-tournament team

Overall: 9.5 points, 2.3 rebounds, 1.8 assists, 1.8 steals, 44.2 FG%

- Scored a career-best 16 points (6-of-6 FG & 3-of-3 3FG) vs. Georgetown (11/25) in the semifinal of the Paycom Wooden Legacy (the
 first SDSU player in 26 seasons to post a perfect night shooting from the field with at least six field goal attempts and at least three
 three-point field goal attempts).
- Was the only freshman to appear in all 28 games last year & earned his first two starts at Air Force (1/22 & 1/24), and this season has
 played in all six games, including earning a starting assignment in each of the last four contests.
- His 13 points at Utah State (1/16/21) are the most by a San Diego State true freshman since Matt Mitchell scored 17 points at Air Force on Feb. 21, 2018.
- Combine his 13 pts & 5 steals at Utah State (1/16/21) and he is just the third San Diego State true freshman to have at least that many
 points and steals in a game since the start of the 1996-97 season (Kyle Spain & Richie Williams in 2005-06).
- Is the first Aztec true freshman to start back-to-back games (1/22/21 & 1/24/21 vs. Air Force) since Nathan Mensah on Match 15 & 16 in the 2018-19 season and is just the third freshman in the last four seasons to start a game for SDSU (Matt Mitchell & Nathan Mensah).
- Is the only player to compile at least 13 points & 5 five rebounds off the bench (at Utah State on 1/16/21) for SDSU, regardless of
 class, in the last 25 years.
- Passed NBA Hall of Famer Reggie Miller as Riverside Poly High School's all-time leading scorer with more than 1,800-career points, shooting .432 (642-of-1,485) from the floor, with 559 assists and 271 steals.

Junior Forward Keshad Johnson

Overall: 6.0 points, 4.2 rebounds, 1.0 assists, 52.0 FG%

- In his last 14 games he has shot 22-of-45 (.489) FG, 17-of-27 (.630) FT and averaged 3.2 rebs in 16.1 mins. per outing.
- In 18 games as a freshman, played double digit minutes three times. In the last two seasons (30 games), has done it 24 times, including
 in 21 of the last 22 games.
- Has broken into the starting line up this year with a starting nod in each of the team's first six contests.
- Has a block in each of the last two games and 7 in the last 16 games.
- Per 40 minutes played for his career, is averaging 11.8 points, 10.1 rebounds, 1.9 assists & 1.1 blocks.

AZTECS INK TWO 4-STAR PROSPECTS

SAN DIEGO — One of the most exciting days of the year is National Signing Day and fans of San Diego State men's basketball have a lot to be excited about. The Azters have inked a pair of 4-start recruits in Elijah Saunders and Miles Byrd. Head men's basketball coach Brian Dutcher made the announcement on Wednesday afternoon.

Saunders is a 6-8, 220 pound forward who will graduate from Sunnyslope High School in Phoenix, Ariz., this year. He is a 4-star recruit, nationally ranked No. 115 at his position and No. 23 at power forward and No. 8 in Arizona according to 247Sports, who has a big body and is equally comfortable down on the block as well as beyond the 3-point line. Saunders can run the floor, has a quick release, and scores with his back to the basket as well as off the bounce. He has shown the ability to attack closeouts, handle the ball, & finish thru contact.

As a junior, the No. 145 ranked recruit in the nation, according to Rivals, averaged 15.7 points, 6.5 rebounds, and 2.0 assists in 22 games according to Maxpreps. Sunnyslope finished the season on an 11-game winning streak and were 21-1 overall on its way to the 2021 Arizona Interscholastic Association (AIA) Conference 6A Boys Basketball State Championship and were ranked No. 4 in the state. Saunders was named to The Arizona Republic All-Arizona team.

In 2019-20, Saunders sophomore season, Sunnyslope was 23-6, including 9-3 in 5A League action. The team finished the year ranked No.

11 in the state. In his freshman year, Saunders played at Rancho Solano Prep in Scottsdale, Ariz., and averaged 5.8 points and 3.6 rebounds.

Saunders chose San Diego State over 24 other offers, including Miami, Notre Dame, South Carolina, St. John's and Virginia, as well as Mountain West programs UNLV, New Mexico, Nevada, Fresno State and San Jose State.

Byrd is a 6-7, 185-pound shooting guard who will graduate this year from Lincoln High School in Stockton, Calif. A four-star prospect, according to 247 Sports, Byrd is nationally rated as the No. 162 recruit, the No. 20 shooting guard and No. 15 in California. The lefty is the prototypical Aztec shooting guard.

He averaged a team-leading 19.0 points, 3.5 steals and 2.2 blocks in an eight-game COVID-19 shortened 2020-21 season. His 5.7 rebounds and 3.5 assists ranked second on the squad.

In a 28-game sophomore campaign his numbers were 12.3 points, 6.4 rebounds, 2.8 assists, 2.4 steals per game. Per 32 minutes played, he averaged 17.8 points, 9.3 rebounds, 4.0 assists, and 3.2 steals. Lincoln posted a 25-4 overall record, including 10-2 in Tri-City Athletic League play and competed in the CIF-Sac Joaquin Section 2020 Division I Boys Basketball Championship. Combined he shot better than 40 percent from the floor over the last two seasons.

His father, Calvin Byrd, is a former college basketball player and coach, most recently working at The University of the Pacific in Stockton.

Byrd chose the Aztecs over ten other programs, including Washington, California, Stanford, Villanova, Saint Mary's, and Minnesota, as well as Mountain West programs Colorado State, New Mexico, and San Jose State.

2021-22 SAN DIEGO STATE ALPHABETICAL ROSTER

Most Recent Division I Season													
No.	Name	Pos.	Ht.	Wt.	Yr.	Exp.	PPG	RPG	APG	Hometown (High School/Previous School)			
14	Cade Alger	F	6-9	190	So.	SQ	1.6	0.3	0.0	Ripon, Calif. (Ripon Christian High/Seattle University)			
33	Aguek Arop	F	6-6	220	Sr.	3L	4.2	2.3	0.7	Omaha, Neb. (Omaha South High)			
20	Chad Baker-Mazar	a^ G	6-7	190	So.	TR	9.5	2.9	1.1	Santo Domingo, Dominican Republic (SPIRE Academy (Ohio)/Duquesne)			
21	Jared Barnett	G	6-1	145	Jr.	SQ	0.5	0.3	0.5	Los Angeles, Calif. (Westchester High)			
3	Matt Bradley^	G	6-4	220	Sr.	TR	18.0	4.6	1.7	San Bernardino, Calif. (Wasatch (Utah) Academy/California)			
42	Triston Broughton	G	6-4	190	So.	SQ	0.0	0.0	0.0	Ladera Ranch, Calif. (Tesoro High)			
24	Tyler Broughton	G	6-4	190	So.	SQ	0.0	0.0	0.3	Ladera Ranch, Calif. (Tesoro High)			
5	Lamont Butler	G	6-0	200	So.	1L	4.3	1.7	1.5	Moreno Valley, Calif. (Riverside Poly High)			
22	Tahirou Diabate^	F	6-9	225	*Sr.	TR	9.6	5.1	0.4	Bamako, Mali (Teikyo Nagaoka High (Niigate, Japan)/Portland)			
10	Keith Dinwiddie Jr.	G	6-0	185	So.	SQ	5.1	0.3	0.4	Los Angeles, Calif. (Fairfax Senior High)			
11_	Demarshay Johnsor	Jr. G	6-10	210	Fr.	HS				Richmond, Calif. (Salesian College Prep)			
0	Keshad Johnson	F	6-7	210	Jr.	2L	4.0	2.8	0.5	Oakland, Calif. (San Leandro High)			
13	Jaedon LeDee^+	F	6-9	240	Sr.	TR	5.8	3.9	0.3	Houston, Texas (The Kindaid School/TCU)			
31	Nathan Mensah	F	6-10	230	Sr.	3L	8.1	5.9	0.5	Labadi, Accra, Ghana (Findlay Prep (Nev.))			
32	Derek Morhar	G	6-5	165	RFr.	HS				Calabasas, Calif. (Calabasas High)			
4	Trey Pulliam	G	6-3	180	*Sr.	2L	7.3	2.4	2.7	Bryan, Texas (Consolidated High/Navarro College)			
2	Adam Seiko	G	6-3	210	Sr.	3L	4.2	1.3	0.8	Boston, Mass. (Sierra Canyon High (Calif.))			
23	Joshua Tomaic	F	6-9	230	*Sr.	1L	4.6	3.3	0.6	Lanzarote, Spain (Canarias Academy/University of Maryland)			
25	Max Wilson '	G	6-5	190	Fr.	HS				Vienna, Va. (Oakton High)			

^{^ -} Stats from the final full season at his previous Division I institution. * - utilizing the extra year of eligibility offered by the NCAA due to COVID-19. + - Will sit out the 2021-22 season due to NCAA transfer rules

2021-22 SAN DIEGO STATE NUMERICAL ROSTER

Most R	Most Recent Division I Season													
No.	Name	Pos.	Ht.	Wt.	Yr.	Exp.	PPG	RPG	APG	Hometown (High School/Previous School)				
0	Keshad Johnson	F	6-7	210	Jr.	ŽL	4.0	2.8	0.5	Oakland, Calif. (San Leandro High)				
2	Adam Seiko	G	6-3	210	Sr.	3L	4.2	1.3	0.8	Boston, Mass. (Sierra Canyon High (Calif.))				
3	Matt Bradley^	G	6-4	220	Sr.	TR	18.0	4.6	1.7	San Bernardino, Calif. (Wasatch (Utah) Academy/California)				
4	Trey Pulliam	G	6-3	180	*Sr.	2L	7.3	2.4	2.7	Byron, Texas (Consolidated High/Navarro College)				
5	Lamont Butler	G	6-0	200	So.	1L	4.3	1.7	1.5	Moreno Valley, Calif. (Riverside Poly High)				
10	Keith Dinwiddie	G	6-0	185	So.	SQ	5.1	0.3	0.4	Los Angeles, Calif. (Fairfax Senior High)				
11_	Demarshay Johnson	Jr. G	6-10	210	Fr.	HS				Richmond, Calif. (Salesian College Prep)				
13	Jaedon LeDee^+	F	6-9	240	Sr.	TR	5.8	3.9	0.3	Houston, Texas (The Kindaid School/TCU)				
14	Cade Alger	F	6-9	190	So.	SQ	1.6	0.3	0.0	Ripon, Calif. (Ripon Christian High/Seattle University)				
20	Chad Baker-Mazaro	1^ G	6-7	190	So.	TR	9.5	2.9	1.1	Santo Domingo, Dominican Republic (SPIRE Academy (Ohio)/Duquesne)				
21	Jared Barnett	G	6-1	145	Jr.	SQ	0.5	0.3	0.5	Los Angeles, Calif. (Westchester High)				
22	Tahirou Diabate^	F	6-9	225	*Sr.	TR	9.6	5.1	0.4	Bamako, Mali (Teikyo Nagaoka High (Niigate, Japan)/Portland)				
23	Joshua Tomaic	F	6-9	230	*Sr.	1L	4.6	3.3	0.6	Lanzarote, Spain (Canarias Academy/University of Maryland)				
24	Tyler Broughtón	G	6-4	190	So.	SQ	0.0	0.0	0.3	Ladera Ranch, Calif. (Tesoro High)				
25	Max Wilson	G	6-5	190	Fr.	HS				Vienna, Va. (Oakton High)				
31	Nathan Mensah	F	6-10	230	Sr.	3L	8.1	5.9	0.5	Labadi, Accra, Ghana (Findlay Prep (Nev.))				
32	Derek Morhar	G	6-5	165	RFr.	HS				Calabasas, Calif. (Calabasas High)				
33	Aguek Arop	F	6-6	220	Sr.	3L	4.2	2.3	0.7	Omaha, Neb. (Omaha South High)				
42	Triston Broughton	G	6-4	190	So.	SQ	0.0	0.0	0.0	Ladera Ranch, Calif. (Tesoro High)				

^{^ -} Stats from the final full season at his previous Division I institution. * - utilizing the extra year of eligibility offered by the NCAA due to COVID-19. + - Will sit out the 2021-22 season due to NCAA transfer rules

Head Coach:

Brian Dutcher (Minnesota, 1982), Fifth Season (23rd Season Overall at SDSU)

Assistant Coaches:

David Velasauez (San Diego State, 2007), Ninth Season (20th Season Overall at SDSU)

David Velasquez (San Diego State, 2007), Ninth Season (20th Season Overall at SDSU) Chris Acker (Chaminade, 2004), Third Season (Third Season Overall at SDSU)

JayDee Luster (Wyoming, 2011) First Season (First Season Overall at SDSU)
Mark Fisher (Michigan, 2001), Ninth Season (20th Season Overall at SDSU)
Matt Soria (San Diego State, 2002), 15th Season (22nd Season Overall at SDSU)
JD Pollock (Kennesaw State, 2009), Fifth Season (Fifth Season Overall at SDSU)

Director of Player Development:

Graduate Assistant:

JD Pollock (Kennesaw State, 2009), Fifth Season (Fifth Season Overall at SDSU)

Michael Sohikish (San Diego State, 2019) Second Season (Sixth Season Overall at SDSU)

JAY-den

Tah-HERO DEE-uh-bot-aye

PRONOUNCIATIONS

uh-GWUK uh-ROPE

Assistant to the Head Coach:

Assistant A.D. - Director of Operations:


Cade Alger Triston & Tyler Broughton **Keshad** Johnson Nathan Mensah **Trey Pulliam** Joshua **Tomaić** AL-jer (like Alger Hiss) BROUGHT-in **KEY-shawd** MEN-suh tray pull-EE-um toe-MY-itch Aguek Arop Tahirou Diabate Derek Morhar Jaedon LeDee Adam Seiko

MORE-har

SAY-ko

SDSU BROADCAST ROSTER

Long Beach State vs. San Diego State | Steve Fisher Court at Viejas Arena | San Diego, Calif. | Nov. 30, 2021



0 **Keshad Johnson**

Forward 6-7. 210. Junior - 2L Oakland, Calif. San Leandro High

PPG: **6.0** RPG: **4.2** APG: **1.0** FG%: **52.0** 3FG: **0.0** FT%: **58.8**



Adam Seiko

Guard 6-3. 210. Senior - 3L Boston, Mass. Sierra Canyon High (Calif.)


PPG: 3.6 RPG: 2.2 APG: 0.4 FG%: 31.6 3FG%: 26.7 FT%:100.0



#3 Matt Bradley

Guard 6-4, 220, Senior - TR San Bernardino, Calif. Wasatch Academy/California

PPG: 13.2 RPG: 5.0 APG: 2.0 FG%: 38.8 3FG%: 15.0 FT%: 75.0



Trey Pulliam

Guard 6-3, 180, Senior - 2L Bryan, Texas Consolidated High/Navarro College PPG: 10.0 RPG: 3.0 APG: 3.3 FG%: **36.7** 3FG%: **35.3** FT%: **58.8**



5

Lamont Butler Guard 6-2, 200, Sophomore - 1L Moreno Valley, Calif.

Riverside Poly High

PPG: 9.5 RPG: 2.3 APG: 1.8 FG%: 44.2 3FG%: 46.7 FT%: 66.7



10 Keith Dinwiddie Jr.

Guard 6-0, 185, Sophomore - SQ Los Angeles, Calif. Fairfax Senior High

PPG: 1.8 RPG: 0.3 APG: 0.3 FG%: **23.5** 3FG%: **27.3** FT%:



11 Demarshay Johnson Jr.

6-9, 210, Freshman - HS Richmond, Calif. Salesian College Prep

PPG: - RPG: - APG: FG%: - 3FG%: - FT%:



14 Cade Alaer

Forward 6-9, 190, Sophomore - SQ Ripon, Calif. Ripon Christian High/Seattle U

PPG: 0.0 RPG: 0.0 APG: 0.0 FG%: - 3FG%: - FT%:



20 Chad Baker-Mazara

6-7, 190, Sophomore - TR Santo Domingo, Dominican Republic SPIRE Academy/Duquesne

PPG: **2.3** RPG: **1.7** APG: **0.2** FG%: 16.7 3FG%: 0.0 FT%: 88.9



21 Jared Barnett

Guard 6-1, 165, Junior - SQ Los Angeles, Calif. Westchester High

PPG: 0.0 RPG: 0.0 APG: 0.0 FG%: - 3FG%: - FT%:



22 Tahirou Diabate

Forward 6-9, 225, Senior - TR Bamako, Mali Teikyo Nagaoka High/Portland

PPG: 2.0 RPG: 1.8 APG: 0.0 FG%: **36.4** 3FG%: **0.0** FT%: **50.0**



23 Joshua Tomaić

Forward 6-9, 230, Senior - 1L Lanzarote, Canary Islands, Spain Canarias Academy/Maryland

PPG: 2.7 RPG: 1.7 APG: 0.3 FG%: 28.6 3FG%: 22.2 FT%: 75.0



#31 Nathan Mensah

Forward 6-10, 230, Senior - 3L Labadi, Accra, Ghana Findley Prep (Nev.)

PPG: 9.5 RPG: 7.3 APG: 0.7 FG%: **60.0** 3FG%:**100.0** FT%: **50.0**



33 Aguek Arop

Forward 6-6, 220, Senior - 3L Omaha, Neb. Omaha South High

PPG: 4.3 RPG: 3.5 APG: 0.3 FG%: 61.5 3FG%: 50.0 FT%: 0.0



Head Coach

Brian Dutcher

5th season (100-33, 53-18 MW) USA Today National Coach of the Year 2x NABC Divison I District 17 Coach of the Year IISRWA District IX Couch of the Year 2x MW Coach of the Year Naismith Coach of the Year Finalist



Assistant Coach

Dave Velasquez

9th season (205-71, 108-35 MW) Defensive emphasis 20th season overall at SDSU

In 2002-03 was a student manager, then head manager, walk-on, scholarship athlete, director of player development and



Assistant Coach

Chris Acker 3rd season (57-9, 31-4 MW)

Offensive emphasis 7th season as a Division 1 AC

In 6 seasons as HC at Citrus College (92-9), and led Citrus to a California state title



Assistant Coach

JayDee Luster 1st season (4-2, 0-0 MW)





BRIAN DUTCHER

Head Coach Fifth Season ● 23rd Season Overall at SDSU ● Minnesota, 1982

Brian Dutcher enters his fifth season as San Diego State head coach after four years in which he led the Aztecs to four Mountain West title games, its conference-record 11th, 12th, 13th and 14th Mountain West crowns and two NCAA tournament bids. He is the only coach in the 100-year history of San Diego State men's basketball to win at least 20 games in each of his first four seasons at the helm of the program.

In the COVID-affected season of 2020-21, the Aztecs were once again the cream of the Mountain West crop posting a 23-5 record, including a 14-3 mark in league play. San Diego State won the league's regular season and tournament crowns to earn an automatic bid to the NCAA tournament, where it was a 6-seed. For the second straight year, Dutcher was named Coach of the Year of both the Mountain West and NABC Division I District 17.

The Aztecs opened the season with a win over No. 22 UCLA and just over two weeks later won at No. 23 Arizona State. The team reached the Mountain West title game for the fourth straight season and earned a measure of revenge in the championship game, defeating Utah State, 68-57, the team that had knocked them off in the previous two league title games.

In 2019-20 his squad ripped off a program-record 26 straight wins to open the season and peaked, for eight weeks, at a No. 4 ranking in both the Associated Press and USA Today Coaches top-25 polls, before finishing the regular season at No. 6. The Aztecs went 30-2 on the year, including 17-1 in Mountain West play and Dutcher earned USA Today National Coach of the Year, Mountain West Coach of the Year (in both the coaches and media polls), National Association of Basketball Coaches (NABC) Division I District 17 Coach of the Year and United States Basketball Writers Association (USBWA) District IX Coach of the Year. In addition, he was one of five finalists for the 2020 Werner Ladder Naismith Men's College Coach of the Year Award.

In program history, his team's 30 wins in 2019-20 are the third most in a season and its two defeats are the fewest. SDSU's 17 wins in conference play are the most in program history, and its one loss is the fewest in the Aztecs' Division I era and equals the fewest since 1926-27, when it moved from junior college competition to the National Association of Intercollegiate Athletics (NAIA). San Diego State opened the 2019-20 league slate with a 15-game winning streak which set a new Mountain West record.

Led by junior guard and consensus All-American Malachi Flynn, the team won the Continental Tires Las Vegas Invitational with a blow out victory over Creighton and a 16-point comeback win against lowa in the championship game. A month later, the Aztecs handed Utah a 28-point drubbing in the Basketball Hall of Fame Classic three days after the Utes defeated then No. 6 Kentucky.

In addition to Flynn, forwards Matt Mitchell and Yanni Wetzell and guard KJ Feagin, were recognized by the MW in its postseason awards as well as numerous national outlets.

With the expected return for the postseason of forward Nathan Mensah, who had been sidelined for the final 19 games of the year, San Diego State was poised for a deep run in the NCAA Tournament. The Aztecs were projected to be either a No. 1 or No. 2 seed and some felt were a Final Four team, but the coronavirus pandemic put an end to the postseason and fans were left to wonder what could have been.

In 2017-18, his inaugural season as Aztecs head coach, Dutcher was the only Division I head coach to guide his team to the NCAA Tournament after going 22-10 in the regular season, including winning the 2018 Mountain West Tournament championship.

Dutcher, who took the helm of the program following Steve Fisher's retirement announcement on April 11, 2017, was on The Mesa for all 18 of Fisher's seasons. He held the title of associate head coach/head coach in waiting for the six years prior to his ascension to the top job and is the 15th head coach in the program's history.

Over the course of his 21 years at San Diego State, Dutcher has helped the Aztecs reach the postseason 14 times, including nine trips to the NCAA tournament, win a conference-best 12 Mountain West titles and record 15 seasons of at least 20 victories

Since 2008-09, Dutcher and SDSU twice advanced to the NCAA Sweet 16 (2011, 2014) and NIT semifinal round (2009, 2016), won at least 25 games eight times and captured nine MW championships (six regular season, three tournament)

Dutcher arrived at San Diego State shortly after Fisher was hired on March 26, 1999. In his first year in "America's Finest City," the Aztecs won only five games, but improved upon their win total from the season before. After that, San Diego State posted a 14-14 record in 2000-01, before winning the 2002 MW Championship, earning an NCAA tournament bid, and finishing with a 21-12 record. The 2002-03 campaign saw SDSU receive an NIT invitation, which culminated in the program's first Division I postseason victory.

After helping attract the program's first McDonald's All-American to the 2002-03 squad, Dutcher assisted in securing the signatures of future starters and all-league performers Brandon Heath and Marcus Slaughter. The duo started their first two seasons on The Mesa, leading to the 2005-06 campaign that produced the school's first MW regular-season and tournament title sweep.

The Aztecs advanced to the NCAA tournament and ultimately won a then-school-record 24 games. That appearance led to a string of 10 consecutive postseason berths.

From the 2006-07 campaign through 2008-09, San Diego State registered 20 or more wins and went to three straight NITs. In 2009, the Aztecs advanced to the NIT semifinals and broke the previous school record with 26 victories. That run to the 2009 NIT semifinals was a springboard to the most successful run in SDSU basketball history. Led by future NBA first-round draft pick and two-time NBA champion Kawhi Leonard, the 2009-10 Aztecs won the MW Championship, advanced to the NCAA tournament and fell four points shy of moving on to the second round before finishing with a 25-9 record.

The NCAA experience from the 2009-10 squad proved fruitful in 2010-11, when it returned all five starters, including Leonard, and freshman Jamaal Franklin, who would turn out to be a future MW Player of the Year and NBA draft selection. With Dutcher on staff, SDSU won its first 20 games of the year, shared the MW regular-season title,

and captured the MW tournament crown. The Aztecs moved on to the NCAA tournament as a No. 2 seed and won the program's first Division I NCAA tournament game. San Diego State, which was ranked as high as No. 4 and received first-place votes at one point in the season, advanced to the Sweet 16 and fell to the eventual national champion, finishing with a school-record 34 wins, a mark that still stands today. The Aztecs' also found themselves in the final top-25 polls, ranking sixth in the AP and 11th in the USA Today Coaches Poll. Five months after SDSU's record-setting 2010-11 campaian. the University elevated Dutcher to associate head coach/head coach in waiting.

In his first season with his new title, Dutcher and the Aztecs advanced to the 2012 NCAA tournament as an at-large team and recorded 26 wins. The next season, San Diego State was again an at-large selection to the NCAA tournament, moved on to the round of 32 for the second time in three years and finished with 23 victories.

Another NCAA Sweet 16 run was in the cards in Dutcher's third season as the head coach in waiting. The Aztecs opened the campaign by winning 21 of their first 22 games, including 20 in a row at one point, and were led by seniors Xavier Thames, who would become an NBA draft pick, and Josh Davis. SDSU won the program's second outright Mountain West regular-season title and later swept through two games in Spokane, Washington, to secure its second Sweet 16 appearance in four seasons. San Diego State compiled 31 wins and finished the season ranked 13th in the AP and 12th in the Coaches after rising to as high as fifth nationally in both polls.

The 2014-15 campaign saw the Aztecs spend their fifth straight season in the top 25. In the process of winning 27 games, San Diego State grabbed its second straight MW regular-season crown and earned an at-large invitation to the NCAA tournament where they defeated St. John's in the round of 64. One season later, the Aztecs found themselves in the NIT after winning the MW by three games with a 16-2 record. Nevertheless, San Diego State won three games and qualified for the NIT national semifinals, eventually logging 28 victories.

SDSU completed the 2016-17 slate with a 19-14 record despite experiencing a rash of injuries. The 2016 Hawaiian Airlines Diamond Head Classic champions entered 2017-18 as one of 12 teams to have won at least 19 games in 12 consecutive seasons, which was a sign of things to come in Dutcher's first year.

Dutcher's first roster as head coach featured a pair of seniors that had won multiple Mountain West titles and owned NCAA tournament experience in Trey Kell and Malik Pope.

Prior to coming to SDSU, Dutcher spent 10 seasons on Steve Fisher's bench at Michigan, where the program reached the postseason each year and participated in the NCAA Tournament eight times, including three trips to the Final Four and the championship game including a national championship in 1989.

Brian Dutcher Year-By-Year (Division I Only)

32-Season Career Totals

		Ove	rall	Conte	erence	
Year	School (Position)	W-L	Pct.	W-L	Pct.	Postseason/Championships
10 Seasor	ns at Michigan (AC)	233-98	.704	111-67	.624	8 NCAAs, 10 Postseason Appearances, NCAA Champion (1989), NCAA Runner Un (1992-93)

						7
		Ove	rall	Confe	rence	
Year	School (Position)	W-L	Pct.	W-L	Pct.	Postseason/Championships
1999-00	SDSU (Asst. HC)	5-23	.179	0-14	.000	• • •
2000-01	SDSU (Asst. HC)	14-14	.500	4-10	.286	
2001-02	SDSU (Asst. HC)	21-12	.636	7-7	.500	NCAA 1st round; MW Tournament
2002-03	SDSU (Asst. HC)	16-14	.533	6-8	.429	NIT second round
2003-04	SDSU (Asst. HC)	14-16	.467	5-9	.357	
2004-05	SDSU (Asst. HC)	11-18	.379	4-10	.286	
2005-06	SDSU (Asst. HC)	24-9	.727	13-3	.813	NCAA 1st Round; MW RS, Tournament
2006-07	SDSU (Asst. HC)	22-11	.667	10-6	.625	NIT 2nd Round
2007-08 SDSU (Asst. HC)		20-13	.606	9-7	.563	NIT 1st Round
2008-09	SDSU (Asst. HC)	26-10	.722	11-5	.688	NIT Semifinals
2009-10	SDSU (Asst. HC)	25-9	.735	11-5	.688	NCAA 1st Round; MW Tournament
2010-11	SDSU (Asst. HC)	34-3	.919	14-2	.875	NCAA Sweet 16; MW RS, Tournament
2011-12	SDSU (HCIW)	26-8	.765	10-4	.714	NCAA 2nd Round; MW RS
2012-13	SDSU (HCIW)	23-11	.676	9-7	.563	NCAA 3rd Round
2013-14	SDSU (HCIW)	31-5	.861	16-2	.889	NCAA Sweet 16; MW RS
2014-15	SDSU (HCIW)	27-9	.750	14-4	.778	NCAA 3rd Round; MW Co-RS
2015-16	SDSU (HCIW)	28-10	.737	16-2	.889	NIT Semifinals; MW RS
2016-17	SDSU (HCIW)	19-14	.576	9-9	.500	
2017-18	SDSU (HC)	22-11	.667	11-7	.611	NCAA 1st Round; MW Tournament
2018-19	SDSU (HC)	21-13	.617	11-7	.611	
2019-20	SDSU (HC)	30-2	.966	17-1	.944	MW Regular Season (postseason canceled)
2020-21	SDSU (HC)	23-5	.821	14-3	.824	NCAA 1st Round, MW RS & Tournament
2021-22	SDSU (HC)	4-2	.667			
4+ Seasons	as HC	100-33	.752	53-18	.746	
22 Season at SDSU		486-242	.668	221-132	.626	10 NCAAs, 15 Postseason Appearances
		Ove			rence	
		W-L	Pct.	W-L	Pct.	Postseason

332-199 .625

18 NCAAs, 25 Postseason Appearances

719-340 .679

Points

Season 10 vs. Arizona State (11/18/21) Career 15 vs. Wyoming (1/30/21)

Rebounds

 Season
 7 vs. UT Arlington (11/20/21)

 Career
 13 vs. San Jose State (2/8/21)

Assists

Season 3 vs. UT Arlington (11/20/21) Career 3 vs. UT Arlington (11/20/21) 3 at Air Force (1/24/21)

Field Goals

Season 4 vs. Arizona State (11/18/21)
Career 6 vs. Wyoming (1/30/21)

Field Goals Attempted

Season 6 vs. Arizona State (11/18/21) Career 12 vs. Texas Southern (11/5/19)

Three-Point Field Goals

Season

Career 3 vs. UC Irvine (11/27/20)

Three-Point FG Attempted

Season 2 vs. Arizona State (11/18/21) 1) Career 7 vs. Texas Southern (11/5/19)

Free Throws

Season 4 vs. UT Arlington (11/20/21) Career 4 vs. UT Arlington (11/20/21)

Free Throws Attempted

Season 4 vs. UT Arlington (11/20/21)
Career 5 vs. Pepperdine (12/6/20)

Steals

Season 1 vs. Arizona State (11/18/21) 1 vs. UC Riverside (11/9/21)


Career 3 vs. Texas Southern (11/5/19)

Blocked Shots

Season 1 vs. UT Arlington (11/20/21) 1 vs. Arizona State (11/18/21) Career 2 vs. Saint Mary's (12/22/20)

Minutes Played

Season 25:10 vs. UT Arlington (11/20/21) Career 25:10 vs. UT Arlington (11/20/21)



0 • KESHAD JOHNSON

FORWARD ● 6-7 ● 210 ● JUNIOR - 2L OAKLAND, CALIF. (SAN LEANDRO HIGH) (KEY-shawd)

Rankings

MW - No. 14 - Offensive Rebounds (1.33/g)

Ouick Hite

- In 2020-21, averaged 11.8 pts., 10.7 rebs., 2.0 assists, 1.6 blocks per 40 minutes played.
- Has earned a starting role in his junior campaign.
- A tremendous jumper whose game is played above the rim.
- A four-star prospect (ESPN) and one of the top-25 high school players in the state of California in his senior season.

Season Highlights

- Made the first start of his career vs. UC Riverside (11/9), his 43rd game as an Aztec.
- Grabbed a season-best 6 rebounds at Brigham Young (11/12).
- Enjoyed his best college game with 10 pts (4-of-6 FG), 2 asst, 1 steal & 1 block vs. Arizona State (11.718)
- Led the team w/ 7 rebs & recorded career-highs in minutes (25:10), assists (4) and free throws (4) vs. UT Arlington (11/20)
- Against GeorgeTown (11/25) scored 8 pts & combined w/ his 18 points in the previous two
 games, it marked the second highest three game scoring stretch of his career. (He scored 29
 points in the three games between Jan. 28-to-Feb. 8 last season).

Trending

- In home games this season, is averaging 13.3 pts (.571 FG & .667 FT) & 7.3 rebs., 3.0 assists & 1.2 steals and assists per 40 minutes played.
- Has played in 23 consecutive games, the longest streak of his collegiate career.
- Progressively increased his statistics from freshman to sophomore year.

	2021	-22 0	AMI	E-BY-	GAN	NE STA	TIST	ICS				
Opponent	GS	MP	FG	3FG	FT	O-D-R	PF	TP	Α	TO	S	В
<u>UC RIVERSIDE</u>	*	18	2-4	0-1	0-3	2-0-2	2	4	0	2	1	0
at Brigham Young	*	19	1-4	0-1	1-2	2-4-6	1	3	0	3	0	0
ARIZONA STATE	*	23	4-6	0-2	2-2	1-2-3	3	10	2	1	1	_1
UT ARLINGTON	*	25	2-4	0-0	4-4	2-5-7	2	8	3	0	0	_1
vs. Georgetown	*	20	3-4	0-0	2-3	0-4-4	2	8	0	1	0	0
vs. Southern California	*	22	1-3	0-1	1-3	1-2-3	1	3	1	0	0	0
LONG BEACH STATE												_
at Michigan												_
CAL STATE FULLERTON												_
vs. Saint Mary's												
UC SAN DIEGO												
SAN DIEGO CHRISTIAN												_
at UNLV												_
FRESNO STATE												_
NEVADA												
at Wyoming												_
at New Mexico												_
UNLV												_
BOISE STATE												_
at Utah State												
NEW MEXICO												_
at Colorado State												_
at San Jose State												_
AIR FORCE												_
<u>UTAH STATE</u>												_
at Fresno State												_
at Boise State												_
SAN JOSE STATE												_
COLORADO STATE												_
at Nevada												

MISCELLANEOUS STATS/SAN DIEGO STATE RECORD													
2021-	22 Season		Career										
Category	Games	SDSU W/L	Games	SDSU W/L									
Double-Figure Scoring	1	1-0	3	3-0									
15-Point Games	0	0-0	1	1-0									
Double-Figure Rebounding	0	0-0	2	2-0									
Led SDSU in Scoring	0	0-0	0	0-0									
Led SDSU in Rebounding	1	1-0	5	4-1									
Led SDSU in Assists	0	0-0	0	0-0									
Multiple Steals	0	0-0	3	3-0									
One Turnover or Less	4	3-1	43	37-6									

Consecutive Games	Current	Lor
Consecutive Games Played	23	2
Scoring A Point	14	14
One Turnover or Less	4	- 1

* - Denotes an active streak

IUMNICUM	CADEED	STATISTICS
II JITIN SUJIN	LAKFFK	MAIIMIN N

JUNI	UTINOUN CAREER STATISTICS																		
Year	G-GS	MinAvg.	FG-FGA	Pct.	3P-3PA	Pct.	FT-FTA	Pct.	OR	DR	Reb	Avg.	PF-D	AT	TO	BS	ST	Pts	Avg.
19-20	18-0	107-5.9	12-34	.353	4-18	.222	6-16	.375	12	18	30	1.7	12-0	4	8	1	5	34	1.9
20-21	24-0	321-13.4	33-73	.452	7-21	.333	22-40	.550	25	61	86	3.6	26-1	16	12	13	6	95	4.0
21-22	6-6	125-20.8	13-25	.520	0-5	.000	10-17	.588	8	17	25	4.2	11-0	6	7	2	2	36	6.0
TOTAL	48-6	553-11.5	58-132	.439	11-44	.250	38-73	.521	45	96	141	2.9	49-1	26	27	16	13	165	3.4

Points

Season 6 vs. Arizona State (11/18/21) Career 14 at Air Force (1/22/21)

Rebounds

Season 4 vs. UC Riverside (11/9/21) Career 5 vs. Boise State (2/25/21) 5 vs. Saint Mary's (12/22/20)

5 vs. CS Dominguez Hills (12/12/18)

Assists

Season 1 at Brigham Young (11/12/21) 1 vs. UC Riverside (11/9/21) Career 5 vs. San Jose State (2/8/21) 5 at Air Force (1/22/21)

Field Goals

Season 2 vs. Georgetown (11/25/21) 2 vs. Arizona State (11/18/21) 2 at Brigham Young (11/12/21) Career 5 at Air Force (1/22/21)

Field Goals Attempted

Season 7 at Brigham Young (11/12/21)
Career 8 vs. Wyoming (1/28/21)

Three-Point Field Goals

Season 2 vs. Arizona State (11/18/21)
Career 4 at Air Force (1/22/21)
4 vs. Colorado State (1/2/21)

Three-Point FG Attempted

Season 5 at Brigham Young (11/12/21) Career 6 at Air Force (1/22/21) 6 vs. Colorado State (1/2/21)

Free Throws

Season 2 vs. UT Arlington (11/20/21) Career 6 vs. Pepperdine (12/6/20)

Free Throws Attempted

| Season | 2 vs. UT Arlington (11/20/21) | Career | 8 vs. Pepperdine (12/6/20)

<u>Steals</u>

Season 1 vs. Georgetown (11/25/21) 1 vs. Arizona State (11/18/21) 1 at Brigham Young (11/12/21) Career 3 vs. Jackson State (11/27/18)

Blocked Shots

Season

Career 1 at New Mexico (2/5/19) 1 at San Jose State (2/2/19)

Minutes Played

Season 30:14 at Brigham Young (11/12/21) Career 32:26 vs. Nevada (1/9/21)



2 • ADAM SEIKO

GUARD • 6-3 • 210 • SENIOR - 3L BOSTON, MASS. (SIERRA CANYON HIGH (CALIF.)) (SAY-ko)

Quick Hits

- One of the team's top on-ball defenders.
- Can play both point and shooting guard.
- After redshirting in 2017-18, has appeared in 93-of-98 games.
- 65-of-85 career buckets (76.4 percent) have been from distance and 184-of-222 shots (82.9 percent) have come from beyond the three-point line.
- Entering 2021-22 has averaged 1.5:1 assist-to-turnover ratio and 1.48 turnovers per 40 minutes played.
- In 5 games, averaged 13.0 points (.488 FG%, .469 3FG% & 1.000 FT%), 3.4 rebounds, 2.5 assists & 1.2 steals while competing for the Ugandan National Team in AfroBasket 2021.

Season Highlights

- Grabbed four rebounds in the season opener vs. UC Riverside (11/9).
- Scored his first points (5) of the season at Brigham Young (11/12).
- Made a pair of threes and totaled a season-best 6 points vs. Arizona State (11/18).

As a Junior in 2020-21

- Appeared in 27 games and earned the first start of his career vs. Colorado State (1/2).
- Averaged career-bests of 4.2 points and 2.0 rebounds in 20.1 minutes per game.
- Set career-highs with 14 pts and five assists at Air Force (1/22).
- Hit a career-high 26 3-pointers & had seven games in which he hit multiple threes.

As a Sophomore in 2019-20

- Appeared in 29 games off the bench, including a career-high 23 straight from Nov. 22-to-Feb. 22.
- A team high 71.4 percent of his field goals were from the bonus distance (20-of-28).
- Opened the season with 22 straight games with one turnover of less.

As a Redshirt Freshman in 2018-19

- Made his collegiate debut vs. Arkansas-Pine Bluff on Nov. 6, 2018, scoring two points in 11 minutes.
- Played at least 10 minutes in 22-of-32 games in which he appeared.
- Scored 13 points off the bench, a 4.3 point average, in the three games (most points off the bench for SDSU) at the Maui Jim Maui Invitational (MJMI), including going 3-for-5 (.600) from three-point range.

As a Freshman (2017-18)

Utilized his redshirt season.

Trending

- Has committed one or fewer turnovers in 83-of-93 (89.2 percent) career games.
- For his career, he averages 1.4 turnovers per 40 minutes played & has a better than 1.5:1 assist to turnover ratio.

	ZUZI	-22 0	AMI	C-D I-	UAN	IE SIA	IISI	IC)				
Opponent	GS	MP	FG	3FG	FT	O-D-R	PF	TP	Α	TO	s	В
UC RIVERSIDE	*	29	0-2	0-2	0-0	0-4-4	1	0	1	1	0	0
at Brigham Young	*	30	2-7	1-5	0-0	0-3-3	_1_	5	1	0	1	0
ARIZONA STATE		22	2-4	2-4	0-0	0-1-1	1	6	0	0	1	0
UT ARLINGTON		16	0-4	0-3	2-2	0-1-1	0	2	0	0	0	0
vs. Georgetown		10	2-2	1-1	0-0	0-2-2	_1_	5	0	0	1_	0
vs. Southern California		INJ										_
LONG BEACH STATE												_
at Michigan												_
CAL STATE FULLERTON												_
vs. Saint Mary's												_
UC SAN DIEGO												_
SAN DIEGO CHRISTIAN												_
at UNLV												_
FRESNO STATE												_
NEVADA												_
at Wyoming												_
at New Mexico												_
UNLV												_
BOISE STATE at Utah State									_		_	—
NEW MEXICO									_		_	—
at Colorado State									_	_	_	_
at San Jose State									_		_	_
AIR FORCE												_
UTAH STATE												_
at Fresno State												_
at Boise State												_
SAN JOSE STATE												
COLORADO STATE												
at Nevada												_

2021-22 GAME-RY-GAME STATISTICS

 15-Point Games
 0
 0-0
 0
 0-0

 Led SDSU in Scoring
 0
 0-0
 0
 0-0

 Led SDSU in Rebounding
 0
 0-0
 0
 0-0

 Led SDSU in Assists
 0
 0-0
 2
 1-1

 Multiple Steals
 0
 0-0
 7
 6-1

 One Turnover or Less
 5
 4-1
 82
 64-18

Consecutive Games	Current	Long
Consecutive Games Played	36	36*
Scoring A Point	4	9
One Turnover or Less	13	22
* December on author street.		

IN THE SDSU RECORD BOOK

SINGLE SEASON

Victories

No. 29 - 27 (2019-20)

SEIKO CAREER STATISTICS

	THE THEFT																		
Year	G-GS	MinAvg.	FG-FGA	Pct.	3P-3PA	Pct.	FT-FTA	Pct.	OR	DR	Reb	Avg.	PF-D	AT	TO	BS	ST	Pts	Avg.
18-19	32-0	389-12.2	17-40	.425	14-33	.424	21-28	.750	3	28	31	1.0	27-0	20	19	1	9	69	2.2
19-20	29-0	359-12.4	28-65	.431	20-54	.370	7-9	.778	4	26	30	1.0	27-0	16	10	0	10	83	2.9
20-21	27-7	542-20.1	34-98	.347	27-82	.329	18-23	.783	6	48	54	2.0	39-0	37	19	0	15	113	4.2
21-22	5-2	108-21.6	6-19	.316	4-15	.267	2-2	1.000	0	- 11	- 11	2.2	4-0	2	1	0	3	18	3.6
TOTAL	93-9	1,398-15.0	85-222	.383	65-184	.353	48-62	.774	13	113	126	1.4	97-0	75	49	- 1	37	283	3.0

Points

Season 23 vs. UC Riverside (11/9/21) Career 29 vs. Colorado (2/13/21)*

Rebounds

Season 8 vs. Arizona State (11/18/21)
Career 10 at Arizona State (1/28/21)*
10 vs. Washington State (1/9/20)*
10 at Arizona State (2/24/19)*

Assists

| Season | 3 vs. Georgetown (11/25/21) | 3 vs. UT Arlington (11/20/21) | Career | 6 vs. Stanford (3/10/21)* | 6 vs. Washington State (3/2/19)*

6 vs. Stanford (2/3/19)*

Field Goals

Season 8 vs. UC Riverside (11/9/21)
Career 10 vs. Washington State (1/9/20)*

Field Goals Attempted

Season 16 vs. Georgetown (11/25/21) Career 21 vs. Arizona State (12/3/20)*

Three-Point Field Goals Season 2 vs. UT Arlington (11/20/21)

Career 5 vs. Stanford (2/4/21)*
5 at Arizona (1/30/21)*
5 vs. Colorado (2/27/20)*
5 vs. Pepperdine (11/5/19)*
5 at Arizona State (2/24/19)*

Three-Point FG Attempted

Season 5 vs. Georgetown (11/25/21) 5 vs. UT Arlington (11/20/21) Career 9 vs. Arizona State (12/3/20)* 9 at UCLA (1/19/20)*

Free Throws

Season 7 vs. UT Arlington (11/20/21) 7 vs. UC Riverside (11/9/21) Career 11 vs. Texas (11/22/19)*

Free Throws Attempted

Season 10 vs. Arizona State (11/18/21)
Career 11 at Washington (2/20/21)*
11 at Arizona State (11/28/21)*
11 at Oregon State (11/25/20)*
11 vs Harvard (12/29/19)*
11 vs. Texas (11/22/19)*

Steals

Season 2 vs. Arizona State (11/18/21) Career 4 vs. Colorado (3/13/19)*

Blocked Shots

Season 1 vs. Georgetown (11/25/21) 1 vs. UC Riverside (11/9/21) Career 2 vs. San Francisco (12/5/18)*

2 at Saint Mary's (12/1/18)*

Minutes Played

Season 33:16 vs. UT Arlington (11/20/21) Career 42 vs. Washington (2/27/20)*

*-at California

3 • MATT BRADLEY

GUARD ● 6-4 ● 220 ● SENIOR - TR SAN BERNARDINO, CALIF. (WASATCH ACADEMY (UTAH)/CALIFORNIA)

2020-21 - Second-Team All-Pac-12

2019-20 - Second-Team All-Pac-12, two-time Pac-12 Player of the Week

Rankings

- NCAA No. 108 Free Throws Made (24), No. 108 Free Throw Attempts (32), No. 282 Free Throw Percentage (.750)
- MW No. 11 Free throw Percentage (.750), No. 14 Scoring (13.2/g), No. 14 Defensive Rebounds (4.17)

Quick Hits

- In 2020-21, was 1-of-5 players in Division I to average 18.0 points per game, while shooting at least .455 from the field, .364 from the bonus distance, a minimum of .821 from the line, and grabbing 4.6 rebounds per game.
- 1,292 pts. in 85 career games entering 2021-22 (1-of 12 players nationally to score at least 1,290 points in the last three seasons) & left Cal as the No. 21 career scorer.
- Included on the Wooden, Naismith & Jerry West Shooting Guard Award watch lists.
- A physical nightmare to guard...too strong for most guards and fast for most forwards.

Season Highlights

- Led the Aztecs w/23 points vs. UC Riverside (11/9) the most in an Aztec debut since Jerome Habel scored 23 points vs. California on Nov. 18, 2006.
- vs. UC Riverside, did not attempt a 3-pointer in a game for just the 10th time in his college career
 and just the second time since his freshman year (2018-19).
- Grabbed a season high 8 rebounds vs. Arizona State (11/18).
- Matched a season-best with 7 FTs and hit his first two 3-pointers vs. UT Arlington (11/20).
- Matched season bests w/ 3 assists & 1 block vs. Georgetown (11/25).

As a Junior at California (2020-21 Season)

<u>Pac-12 Rankings:</u> No. 3 in scoring, No. 8 in free throw percentage, No. 9 in 3-point field goals, No. 24 in 3-point field goal percentage

NCAA Rankings (top-200): No. 66 in points per game, No. 78 in free throws, No. 114 in free throw percentage, No. 115 in free throw attempts, No. 145 in points, No. 198 in field goal percentage

As a Sophomore at California (2019-20 Season)

Pac-12 Rankings: No. 2 in free throw percentage, No. 5 in scoring, No. 7 in 3-point field goals, No. 8 in minutes, No. 10 in 3-point field goal percentage

NCAA Rankings (top-200): No. 81 in points, No. 84 in free throws, No. 98 in points per game, No. 115 in field goal attempts, No. 144 in field goals, No. 161 in free throw attempts, No. 162 in minutes, No. 169 in 3-point field goals, No. 195 in field goal percentage

As a Freshman at California (2018-19 Season)

Pac-12 Rankings: No. 1 in 3-point field goal percentage, No. 10 in free throw percentage

Trending

- Hit the first 3-pointers of the season vs. UT Arlington (11/20); that halted a streak of three consecutive games without at least one made shot from the bonus distance, the longest of his career.
- Is one of 10 players in the MW who has gone at least 5-of-5 from the line in a game (was 7-of-7 vs. IIT Arlinaton)
- Has scored in double figures in 4-of-6 contests, which leads the team.

2021-22 GAME-BY-GAME STATISTICS													
Opponent	GS	MP	FG	3FG	FT	O-D-R	PF	TP	Α	TO	S	В	
UC RIVERSIDE	*	33	8-13	0-0	7-9	1-1-2	1	23	1	3	1	1	
at Brigham Young	*	23	4-11	0-2	0-0	2-1-3	3	8	2	2	0	0	
ARIZONA STATE	*	30	3-11	0-4	6-10	1-7-8	3	12	1	1	2	0	
UT ARLINGTON	*	33	3-9	2-5	7-7	1-5-6	3	15	3	2	0	0	
vs. Georgetown	*	31	7-16	1-5	3-5	0-7-7	2	18	3	4	0	1	
vs. Southern California	*	24	1-7	0-4	1-1	0-4-4	4	3	2	_1_	0	0	
LONG BEACH STATE													
at Michigan													
CAL STATE FULLERTON													
vs. Saint Mary's													
UC SAN DIEGO													
SAN DIEGO CHRISTIAN													
at UNLV													
FRESNO STATE													
NEVADA													
at Wyoming													
at New Mexico													
UNLV													
BOISE STATE													
at Utah State													
NEW MEXICO													
at Colorado State													
at San Jose State													
AIR FORCE													
UTAH STATE													
at Fresno State													
at Boise State													
SAN JOSE STATE													
COLORADO STATE													
at Nevada													

MISCELLANEOUS STATS/CSUN & SAN DIEGO STATE RECORD

2021-	22 Season		Career	
Category	Games	SDSU W/L	Games	SDSU/Cal W/L
Double-Figure Scoring	4	4-0	82	33-49
15-Point Games	3	3-0	46	21-25
Led SDSU in Scoring	3	3-0	48	18-30
Led SDSU in Rebounding	1	1-0	14	6-8
Led SDSU in Assists	2	1-1	17	8-9
Multiple Three-Pointers	1	1-0	49	19-30
One Turnover or Less	2	1-1	32	9-23

Consecutive Games	Current	Lone
Consecutive Games Played	19	70
Without Fouling Out	6	24
Scoring A Point	72	72°
At Least One Three-Pointer	-	20

BRADLEY CAREER STATISTICS *													- at Califori	nia					
Year	G-GS	MinAvg.	FG-FGA	Pct.	3P-3PA	Pct.	FT-FTA	Pct.	OR	DR	Reb	Avg.	PF-D	ΑT	TO	BS	ST	Pts	Avg.
18-19*	31-17	879-28.0	109-264	.412	50-106	.472	69-87	.763	28	84	112	3.4	84-2	63	58	11	27	337	10.4
19-20*	32-30	1062-33.2	181-414	.437	66-172	.384	131-151	.868	22	136	158	4.9	89-3	49	75	7	15	559	17.5
20-21*	22-19	665-30.2	130-286	.455	40-110	.364	96-117	.821	23	79	102	4.6	59-2	37	61	4	8	396	18.0
21-22	6-6	175-29.2	26-67	.388	3-20	.150	24-32	.750	5	25	30	5.0	16-0	12	13	2	3	79	13.2
TOTAL	91-72	2.781-30.6	446-1,031	.433	159-408	.390	320-387	.827	78	324	402	4.4	248-7	161	207	24	53	1,371	15.1

Points

Season 15 vs. UC Riverside (11/9/21)
Career 18 vs. Boise State (2/25/21)
18 at Fresno State (2/18/21)

18 at UNLV (1/26/20)

Rebounds

Season 6 vs. Arizona State (11/18/21) Career 6 vs. Arizona State (11/18/21)

Assists

Season 8 vs. Georgetown (11/25/21) Career 8 vs. Georgetown (11/25/21) 8 at UNLV (3/3/21)

Field Goals

Season 7 vs. UC Riverside (11/9/21) Career 8 at Fresno State (2/18/21)

Field Goals Attempted

Season 16 vs. UC Riverside (11/9/21) Career 16 vs. UC Riverside (11/9/21)

Three-Point Field Goals

Season 2 vs. UT Arlington (11/20/21)
Career 2 vs. UT Arlington (11/20/21)
2 vs. Boise State (2/25/21)
2 at Fresno State (2/18/21)
2 at UNLV (1/26/20)

Three-Point FG Attempted

Season 6 at Brigham Young (11/12/21) Career 6 at Brigham Young (11/12/21)

Free Throws

Season 5 vs. UT Arlington (11/20/21) Career 5 vs. UT Arlington (11/20/21)

Free Throws Attempted

Season 5 vs. UT Arlington (11/20/21) Career 6 at UNLV (1/26/20)

Steals

Season 1 vs. Southern California (11/26/21) 1 vs. UT Arlington (11/20/21) 1 vs. Arizona State (11/18/21) Career 4 vs. St. Katherine (12/2/20)

Blocked Shots

 Season
 1 vs. Georgetown (11/25/21)

 Career
 1 vs. Georgetown (11/25/21)

 1 vs. Boise State (1/11/20)

1 vs. San Diego Christian (12/18/19)

Minutes Played

Season 35:55 at Brigham Young (11/12/21) Career 35:55 at Brigham Young (11/12/21)



4 ● TREY PULLIAM

GUARD ● 6-3 ● 180 ● SENIOR - 2L BRYAN, TEXAS (CONSOLIDATED HIGH/NAVARRO COLLEGE)

2020-21 - Honorable Mention All-Mountain West

Rankings

- NCÃA No. 82 Assists-to-Turnover Ratio (2.50:1), No. 165 Minutes per Game (32:56), No. 266 - Assists per Game (3.3), No. 294 - Total Assists (20)
- MW No. T-3 Assist-to-Turnover Ratio (2.50:1), No. 10 Assists (3.33/g), No. 10 Minutes (33/g)

Quick Hits

- Can play both point and shooting guard & scores from all three levels.
- Among players who began their DI career in 2019-20 and are still competing at the start of this
 season, his 53 victories and .883 winning percentage (53-7) in his first two seasons rank 2nd in the
 NCAA and his 159 assists are tops among the group.
- Competed at Navarro College (Corsicana, Texas) for two seasons where he averaged 11.6 points, 4.9 assists and 3.6 rebounds in 58 games.
- Reached the NJCAA Division I Region XIV championship game in 2018-19.
- Finished his Navarro career ranked second in assists (283), fifth in steals (101) and 11th in scoring (671).

Season Highlights

- Scored 15 pts in the season opener vs. UC Riverside (11/9).
- In a career-high 35:55, he scored 12 points at Brigham Young (11/2) and it was the first time in his major college career the team lost when he reached double digits (8-1).
- Snatched a career-best six rebs. vs. Arizona State (11/18).
- Against UT Arlington (11/20) was 5-of-5 from the line, the first time in his major college career
 he had been perfect from the line w/ more than two attempts in a game & the 5 makes are a
 career-high.

As a Senior (2020-21)

<u>MW Rankings:</u> 1st in assist-to-turnover ratio, 5th in steals, 6th in assists

NCAA Rankings: 43rd assist-to-turnover ratio, 102nd in steals, 117th in assists, 220th in assists per game, 225th in steals per game

As a Junior (2019-20)

- Made his major college debut vs. Texas Southern (11/5).
- Appeared in all 32 games as a reserve; one of six players who appeared in every contest.
- Scored a season-high 18 points on 6-of-6 shooting from the floor at UNLV (1/26), becoming the
 fifth player in the Dutcher/Fisher era, and first since Zylan Cheatham (vs. Savannah State, 1128-16), to score at least 18 points without missed a shot from the field (previous four players:
 Cheatham, Aerick Sanders, Kyle Spain and Billy White).

Trending

- For his career (66 games) has a 2.3:1 assist-to-turnover ratio.
- Has scored in double figures in eight of his last 11 and nine of his last 15 games.
- Scored in double figures in back-to-back games to open the season. It was just the third time in his
 major college career that he has done it.
- Has played in every game of his major college career and has started in each of the last 34 games.
- Leads the team in minutes played 199 (33.2/g)

	2021-	-22 (SAME	-BY-	GAN	ie stat	TIST	ICS				
Opponent	GS	MP	FG	3FG	FT	O-D-R	PF	TP	Α	TO	s	В
UC RIVERSIDE	*	31	7-16	1-3	0-0	1-3-4	3	15	1	2	0	0
at Brigham Young	*	36	5-14	1-6	1-2	0-3-3	3	12	4	0	0	0
ARIZONA STATE	*	31	1-5	0-1	2-4	0-6-6	3	4	4	1	1	0
UT ARLINGTON	*	31	2-6	2-2	5-5	0-1-1	4	-11	2	1	1	0
vs. Georgetown	*	35	3-9	1-3	0-2	0-1-1	2	7_	8	_1_	3	_1
vs. Southern California	*	34	4-10	1-2	2-4	0-3-3	4	-11	1	3	1	0
LONG BEACH STATE												
at Michigan												
CAL STATE FULLERTON												_
vs. Saint Mary's												_
UC SAN DIEGO												_
SAN DIEGO CHRISTIAN												
at UNLV												
FRESNO STATE												
NEVADA												
at Wyoming												
at New Mexico												
UNLV												
BOISE STATE												
at Utah State												
NEW MEXICO												_
at Colorado State												
at San Jose State												
AIR FORCE												
UTAH STATE												
at Fresno State												_
at Boise State												
SAN JOSE STATE												
COLORADO STATE												
at Nevada												

(tray PULL-ee-um)

MISCELLANEOUS	STATS/SA	AN DIEGO STA	TE RECORD	
2021- Category	22 Season Games	SDSU W/L	Career Games	SDSU W/L
Double-Figure Scoring	4	2-2	12	10-2
15-Point Games	1	1-0	5	5-0
Led SDSU in Scoring	1	0-1	1	0-1
Led SDSU in Rebounding	0	0-1	1	0-1
Led SDSU in Assists	3	2-1	23	17-6
Multiple Steals	1	1-0	15	13-2
One Turnover or Less	4	3-1	47	40-7

Current	Long
66	66*
20	20*
-	8
	66

* - Denotes an active stre

IN THE SDSU RECORD BOOK

SINGLE SEASON

Victories

No. 11 - 30 (2019-20)

PULLIAM CAREER STATISTICS

IOLL	IAIII C	ANLLN JIF	11131163																
Year	G-GS	MinAvg.	FG-FGA	Pct.	3P-3PA	Pct.	FT-FTA	Pct.	OR	DR	Reb	Avg.	PF-D	AT	TO	BS	ST	Pts	Avg.
19-20	32-0	561-17.5	43-98	.439	7-21	.333	14-22	.636	12	48	60	1.9	42-1	60	28	2	19	107	3.3
20-21	28-28	730-26.1	85-207	.411	13-48	.271	20-30	.667	15	70	85	3.0	55-0	99	42	0	39	203	7.3
21-22	6-6	199-33.2	22-60	.367	6-17	.353	10-17	.588	1	17	18	3.0	19-0	20	8	1	6	60	10.0
TOTAL	66-34	1,490-22.6	150-365	.411	26-86	.302	44-69	.638	28	135	163	2.5	116-1	179	78	3	64	370	5.6

Points

Season 16 vs. Georgetown (11/25/21) Career 16 vs. Georgetown (11/25/21)

Rebounds

Season 4 vs. UT Arlington (11/20/21)
Career 5 vs. San Jose State (2/10/21)
5 vs. San Jose State (2/8/21)

<u>Assists</u>

Season 3 vs. Georgetown (11/25/21) 3 vs. UT Arlington (11/20/21) 3 vs. Arizona State (11/18/21) Career 6 vs. Wyoming (1/28/21)

Field Goals

Season 6 vs. Georgetown (11/25/21) Career 6 vs. Georgetown (11/25/21) 6 at Utah State (1/16/21)

Field Goals Attempted

Season 14 vs. Southern California (11/26/21)
Career 10 vs. Arizona State (11/18/21)

Three-Point Field Goals

Season 3 vs. Georgetown (11/25/21) Career 3 vs. Georgetown (11/25/21)

Three-Point FG Attempted

Season 6 vs. Arizona State (11/18/21)
Career 6 vs. Arizona State (11/18/21)

Free Throws

Season 5 vs. UC Riverside (11/9/12) Career 5 vs. UC Riverside (11/9/12) 5 vs. Nevada (3/12/21)

Free Throws Attempted

Season 6 vs. Arizona State (11/18/21) 6 vs. UC Riverside (11/9/12) Career 7 vs. Nevada (3/12/21) 7 at Fresno State (2/20/21)

<u>Steals</u>

Season 3 vs. Georgetown (11/25/21) 3 vs. UT Arlington (11/20/21) Career 5 at Utah State (1/16/21)

Blocked Shots

Season

Career 1 vs. Pepperdine (12/6/20)

Minutes Played

Season 34:50 vs. Southern California (11/26/21) Career 30:00 vs. UT Arlington (11/20/21)



5 • LAMONT BUTLER

GUARD ◆ 6-2 ◆ 200 ◆ SOPHOMORE - 1L MORENO VALLEY, CALIF. (RIVERSIDE POLY HIGH)

2020-21 - Mountain West Scholar-Athlete, Academic All-Mountain West

Rankings

- NCAA No. 140 Steals per Game (1.83), No. 162 Total Steals (11)
- MW No. 5 Steals (1.83/a)

Quick Hits

- A physical point guard, who is equally comfortable getting to the rim, shooting from midrange or dishing the ball to his teammates.
- Rated a four-star recruit by ESPN and three-star talent by Rivals.com and 247Sports.com.
- Named one of the class of 2020's top-50 point guards nationally by ESPN (No. 30).
- Passed NBA Hall of Famer Reggie Miller as Poly's all-time leading scorer with more than 1,800-career points, shooting .432 (642-of-1,485) from the floor, with 559 assists and 271 steals.
- Earned inclusion of the Paycom Wooden Legacy all-tournament team.

Season Highlights

- Equaled a career-high 5 FTs in the season-opener vs. UC Riverside (11/9).
- Scored a career-best 14 points vs. Arizona State (11/18), including a career-high 2 threes & 5 FTs in 28:50
- Played a career-high 30:00 & led the team w/ 3 steals vs. UT Arlington (11/20).
- Scored a career-best 16 points (6-of-6 FG & 3-of-3 3FG) vs. Georgetown in the semifinal of the
 Paycom Wooden Legacy (the first SDSU player in 26 seasons to post a perfect night shooting
 from the field with at least six field goal attempts and at least three three-point field goal
 attempts).

As a Freshman (2020-21 Season)

- Is the only player to compile at least 13 points & five steals off the bench (at Utah State on 1/16) for SDSU, regardless of class, in the last 25 years.
- Combine his 13 pts & 5 steals at Utah State & he is just the third San Diego State true freshman
 to have at least that many points and steals in a game since the start of the 1996-97 season
 (Kyle Spain & Richie Williams in 2005-06).
- Was the first Aztec true freshman to start back-to-back games since Nathan Mensah on March 15
 & 16, 2019 and is just the third freshman in the previous four seasons to start a game for SDSU (Matt Mitchell & Nathan Mensah).

Trending

- In the Wooden Legacy, shot .500 from the field (10-of-20), including .667 (4-of-6) from the bonus distance, while averaging 12.5 points, 2.5 rebounds, 2.0 assists and 2.0 steals.
- Has appeared in all 34 games of his college career, including two starts in 2020-21 and in each of the last four games.

2021-22 GAME-BY-GAME STATISTICS													
Opponent	GS	MP	FG	3FG	FT	O-D-R	PF	TP	Α	TO	S	В	
UC RIVERSIDE		16	0-1	0-0	5-6	0-1-1	3	5	1	2	0	0	
at Brigham Young		13	2-5	0-1	0-1	0-1-1	5	4	0	2	2	0	
ARIZONA STATE	*	29	4-10	2-6	4-6	0-3-3	2	14	3	3	2	0	
UT ARLINGTON	*	30	3-7	1-2	2-3	0-4-4	2	9	3	5	3	0	
vs. Georgetown	*	20	6-6	3-3	1-2	0-2-2	4	16	3	1	3	0	
vs. Southern California	*	35	4-14	1-3	0-0	0-3-3	1	9	1	0	1	0	
LONG BEACH STATE													
at Michigan													
CAL STATE FULLERTON													
vs. Saint Mary's													
UC SAN DIEGO													
SAN DIEGO CHRISTIAN													
at UNLV													
FRESNO STATE													
NEVADA													
at Wyoming													
at New Mexico													
UNLV													
BOISE STATE													
at Utah State													
NEW MEXICO													
at Colorado State													
at San Jose State												_	
AIR FORCE													
UTAH STATE													
at Fresno State													
at Boise State													
SAN JOSE STATE													
COLORADO STATE												_	
at Nevada													

2001 20 CAME BY CAME CTATICTICS

MISCELLANEOUS STATS/SDSU RECORD

2021-	22 Season		Career	
Category	Games	SDSU W/L	Games	SDSU W/L
Double-Figure Scoring	2	2-0	7	6-1
Led SDSU in Scoring	1	1-0	1	1-0
Led SDSU in Rebounding	0	0-0	0	0-0
Led SDSU in Assists	1	1-0	5	5-0
Multiple Three-Pointers	2	2-0	3	3-0
One Turnover or Less	2	1-1	23	20-3

Consecutive Games	Current	Long
Consecutive Games Played	34	34*
Scoring A Point	10	11
One Turnover or Less	2	5

^{* -} Denotes an active streak

BUTLER CAREER STATISTICS

Year	G-GS	MinAvg.	FG-FGA	Pct.	3P-3PA	Pct.	FT-FTA	Pct.	OR	DR	Reb	Avg.	PF-D	AT	TO	BS	ST	Pts	Avg.
20-21	28-2	347-12.4	40-101	.396	9-31	.290	32-48	.667	5	43	48	1.7	49-1	43	35	1	24	121	4.3
21-22	6-4	143-23.8	19-43	.442	7-15	.467	12-18	.667	0	14	14	2.3	17-1	11	13	0	- 11	57	9.5
TOTAL	34-6	490-14.4	59-144	.410	16-46	.348	44-66	.667	5	57	62	1.8	66-2	54	48	- 1	35	178	5.2

Points

Season 3 vs. Georgetown (11/25/21) 3 vs. UT Arlington (11/20/21) 3 at Brigham Young (11/12/21)

Career 13 at Air Force (1/22/21)

Rebounds

Season 2 vs. UT Arlington (11/20/21) Career 2 vs. UT Arlington (11/20/21)

Assists

Season 1 vs. Southern California (11/26/21) 1 at Brigham Young (11/12/21) Career 2 at Air Force (1/22/21)

Field Goals

Season 1 vs. Georgetown (11/25/21) 1 vs. UT Arlington (11/20/21) 1 vs. Arizona State (11/18/21) 1 at Brigham Young (11/12/21) Career 5 at Air Force (1/22/21)

Field Goals Attempted

Season 5 vs. Southern California (11/26/21)
Career 9 at Air Force (1/22/21)
9 vs. St. Katherine (12/2/20)

Three-Point Field Goals

Season 1 vs. Georgetown (11/25/21) 1 vs. UT Arlington (11/20/21) 1 at Brigham Young (11/12/21) Career 4 vs. St. Katherine (12/2/20)

Three-Point FG Attempted

Season 4 vs. Southern California (11/26/21) 4 at Brigham Young (11/12/21) Career 8 vs. St. Katherine (12/2/20)

Free Throws

Season Career

Free Throws Attempted

Season Career

Steals

Season 1 at Brigham Young (11/12/21) 1 vs. UC Riverside (11/9/21) Career 2 at Air Force (1/24/21)

Blocked Shots

Career

Season

Minutes Played

Season 20:27 vs. Southern California (11/26/21)
Career 20:27 vs. Southern California (11/26/21)



10 • KEITH DINWIDDIE JR.

GUARD ● 6-0 ● 185 ● SOPHOMORE - SQ LOS ANGELES, CALIF. (FAIRFAX SENIOR HIGH)

Quick Hits

- A shooting guard who can provide instant offense off the bench.
- Named a three-star recruit and one of the class of 2020's top-50 shooting guards nationally (No. 47) by Rivals.com.
- As a HS senior, he earned Western League Most Valuable Player honors as well as co-Player of the Year for both the All-City Open Division & All-CIF LA City Section.
- In two varsity seasons, as a junior and senior, his team went 53-8 overall, including 22-0 in Western League action which resulted in back-to-back league championships.
- As a junior, led his team to the Los Angeles City Section Open Division championship, the No. 5
 ranking in the state and No. 22 in the nation.

Season Highlights

- Played 6 mins in the season opener vs. UC Riverside (11/9) and had one steal.
- Scored his first bucket of the campaign, a 3-pointer, at Brigham Young (11/12).
- Grabbed a career-high 2 rebounds vs. UT Arlington (11/20).

As A Freshman (2020-21 Season)

- Made his college debut vs. UC Irvine (11/27) & knocked down two 3-ptrs in just over a minute
- Averaged 0.818 points per minutes played, which was tops on the squad.
- Averaged 32.7 points per 40 minutes played.

Trending

- For his career 76.5 percent of his buckets are from the bonus distance (13-of-17) and 71.7
 percent of his shots (33-of-46) are from downtown.
- His .448 field goal & .455 3-point field goal percentages were the highest among scholarship freshmen on the roster last season.
- Has appeared in six consecutive games to open the season, and including the NCAA tournament last year, has appeared in seven straight games, a career-high.
- Has played double figure minutes in four of the last five games, including the last three straight with a career-high 20:27 vs. Southern California (11/26).

	2021	22 (AIIII	וע	UAII	IL JIA	1131	103				
Opponent	GS	MP	FG	3FG	FT	O-D-R	PF	TP	Α	TO.	S	В
UC RIVERSIDE		6	0-1	0-0	0-0	0-0-0	1	0	0	0	1	0
at Brigham Young		_11_	1-4	1-4	0-0	0-0-0	0	3	1	0	1	0
ARIZONA STATE		4	1-1	0-0	0-0	0-0-0	0	2	0	1	0	0
UT ARLINGTON		12	1-3	1-2	0-0	0-2-2	0	3	0	0	0	0
vs. Georgetown		18	1-3	1-1	0-0	0-0-0	2	3	0	1	0	0
vs. Southern California		20	0-5	0-4	0-0	0-0-0	2	0	1	1	0	0
LONG BEACH STATE												
at Michigan												_
CAL STATE FULLERTON												_
vs. Saint Mary's												
UC SAN DIEGO												
SAN DIEGO CHRISTIAN												_
at UNLV												_
FRESNO STATE												_
NEVADA												
at Wyoming												
at New Mexico												
UNLV												_
BOISE STATE												_
at Utah State												
NEW MEXICO												
at Colorado State												
at San Jose State												_
AIR FORCE												_
UTAH STATE												
at Fresno State												
at Boise State												
SAN JOSE STATE												
COLORADO STATE												
at Nevada												

2021-22 GAME-BY-GAME STATISTICS

MISCELLANEOUS STATS/SDSU RECORD

2021-	22 Season		Career	
Category	Games	SDSU W/L	Games	SDSU W/L
Double-Figure Scoring	0	0-0	2	2-0
Led SDSU in Scoring	0	0-0	0	0-0
Led SDSU in Rebounding	0	0-0	0	0-0
Led SDSU in Assists	0	0-0	0	0-0
Multiple Three-Pointers	0	0-0	3	3-0
One Turnover or Less	6	4-2	13	10-3

Consecutive Games	Current	Long
Consecutive Games Played	7	7*
Scoring A Point	-	3
One Turnover or Less	13	13*

^{* -} Denotes an active streak

DINWIDDIE JR. CAREER STATISTICS

	, 16 6 1 F	AIV. AUIVE	FIX AIVII	91145															
Year	G-GS	MinAvg.	FG-FGA	Pct.	3P-3PA	Pct.	FT-FTA	Pct.	OR	DR	Reb	Avg.	PF-D	AT	TO	BS	ST	Pts	Avg.
20-21	7-0	44-6.3	13-29	.448	10-22	.455	0-0	.000	1	1	2	0.3	1-0	3	1	0	2	36	5.1
21-22	6-0	71-11.8	4-17	.235	3-11	.273	0-0	.000	0	2	2	0.3	5-0	2	3	0	2	11	1.8
TOTAL	13-0	115-8.8	17-46	.370	13-33	.394	0-0	.000	1	3	4	0.3	6-0	5	4	0	4	47	3.6

SEASON/CAREER HIGHS Season Career Rebounds Season Career **Assists** Season Career Field Goals Season Career Field Goals Attempted Career **Three-Point Field Goals** Season Career **Three-Point FG Attempted** Season Career Free Throws Season Career **Free Throws Attempted** Season **Steals** Season Career **Blocked Shots** Career **Minutes Played**

Career



11 • DEMARSHAY JOHNSON JR.

FORWARD ● 6-9 ● 225 ● FRESHMAN - HS RICHMOND, CALIF. (SALESIAN COLLEGE PREP)

Quick Hits

- A 2021 graduate of Salesian College Prep in Richmond, Calif.
- A three-star recruit according to Rivals and 247Sports, who also had him rated as the No. 27
 center in the nation.
- In four seasons, he helped his team to a 101-12 record, including a 37-0 mark in Tri-County Athletic League (TCAL) play.
- The program won three TCAL championships and back-to-back (2017-18 & 2018-19) CIF North Coast Section Division III titles.
- As a sophomore earned honorable mention All-TCAL distinction as Salesian went 31-1, including 10-0 in league play.
- As a junior (2019-20) Salesian posted a 25-7 record, were TCAL champions with a 10-0 mark, and reached the semifinals of the CIF North Coast Section Open Division playoffs.
- In each of his first three years, Salesian finished the season nationally ranked No. 16 (2017-18),
 No. 14 (2018-19) and No. 31 (2019-20) according to maxpreps.com.

	2021	-22 (AMI	-BY-	GAN	IE STA	TIST	ICS			
Opponent	GS	MP	FG	3FG	FT	O-D-R	PF	TP	A TO	s	В
UC RIVERSIDE		DNP									
at Brigham Young		DNP									_
ARIZONA STATE		DNP									_
UT ARLINGTON		DNP									
vs. Georgetown		DND									
vs. Southern California		DNP									_
LONG BEACH STATE											_
at Michigan											_
CAL STATE FULLERTON											
vs. Saint Mary's											
UC SAN DIEGO											_
SAN DIEGO CHRISTIAN											_
at UNLV											_
FRESNO STATE											_
NEVADA											
at Wyoming											_
at New Mexico											_
UNLV											_
BOISE STATE											_
at Utah State											
NEW MEXICO											_
at Colorado State											_
at San Jose State											_
AIR FORCE											_
UTAH STATE											
at Fresno State											_
at Boise State											_
SAN JOSE STATE											_
COLORADO STATE											_
at Nevada											

MISCELLANEOUS	STATS/SA	IN DIEGO STAT	TE RECORD	
2021-	22 Season		Career	
Category	Games	SDSU W/L	Games	SDSU W/L
Double-Figure Scoring	0	0-0	0	0-0
15-Point Games	0	0-0	0	0-0
20-Point Games	0	0-0	0	0-0
Led SDSU in Scoring	0	0-0	0	0-0
Led SDSU in Rebounding	0	0-0	0	0-0
Led SDSU in Assists	0	0-0	0	0-0
Multiple Steals	0	0-0	0	0-0
One Turnover or Less	0	0-0	0	0-0

Consecutive Games	Current	Long
Double-Figure Scoring	-	
Consecutive Games Played	-	
Without Fouling Out	-	
With A Steal	-	
One Turnover or Less	-	

^{* -} Denotes an active streak

JOHNSON JR. CAREER STATISTICS

		1110 41111																	
Year	G-GS	MinAvg.	FG-FGA	Pct.	3P-3PA	Pct.	FT-FTA	Pct.	OR	DR	Reb	Avg.	PF-D	AT	TO	BS	ST	Pts	Avg.
21-22	0-0	0-0.0	0-0	.000	0-0	.000	0-0	.000	0	0	0	0.0	0-0	0	0	0	0	0	0.0

Season Career

6 vs. Wyoming (1/30/21)

Rebounds

Season Career

2 at Air Force (1/24/21)

Assists

Season Career

Field Goals

Career

2 vs. Wyoming (1/30/21) 2 at Air Force (1/24/21)

Field Goals Attempted

Career 3 at Air Force (1/24/21)

Three-Point Field Goals

Season Career

Three-Point FG Attempted

Season Career

Free Throws

Season

Career 2 vs. Wyoming (1/30/21)

Free Throws Attempted

Season

2 vs. Wyoming (1/30/21) 2 at Air Force (1/24/21)

Steals

1 vs. Georgetown (11/25/21) Season 1 vs. Georgetown (11/25/21) Career

Blocked Shots

Season Career

Minutes Played 0:56 vs. Georgetown (11/25/21)

3:44 vs. St. Katherine (12/2/20)



14 • CADE ALGER

FORWARD • 6-9 • 190 • SOPHOMORE - SQ RIPON, CALIF. (RIPON CHRISTIAN HIGH/SEATTLE U)

2020-21 - Academic All-Mountain West

Quick Hits

• A walk-on whose .833 field goal percentage (5-of-6), without minimums applied, was the highest on the squad in 2020-21.

As a Sophomore (2021-22 Season)

• Made his season debut vs. Georgetown (11/25) where he picked up the first steal of his career.

As a Redshirt Freshman (2020-21 Season)

- Made his collegiate debut vs. UC Irvine (11/27).
- Saw a season-high 3:44 of action vs. St. Katherine (12/2).
- Recorded his first collegiate points at Air Force (1/22).
- Scored four points and grabbed the first two rebounds of his career at Air Force (1/24).
- Went 2-of-2 from the floor & the line against Wyoming (1/30) to set a career-high w/6 pts.
- Scored in back-to-back games (at Air Force 1/22 & 1/24) for the first time in his college career.
- Five consecutive appearances (Jan. 22 at Air Force-to-Feb. 8 vs. San Jose State) are a career-high.

As a Freshman at Seattle U (2019-20 Season)

• Utilized his redshirt season.

High School

- A graduate of Ripon (Calif.) Christian High School.
- As a senior averaged 18.0 points, 13.2 rebounds and 3.0 assists (according to MaxPreps.com) and finished his career with more than 1,000 points.
- Led his team to a 20-11 record, 10-2 in Trans Valley League (TVL) play, and a berth in the CIF state tournament in 2018-19 and a two-time first-team All-TVL selection.
- In his senior year (2018-19) was named a first-team Front Row Preps All-Region and CalHiSports. com All-State performer as well as D5 Scholar Athlete of the Year.
- As a junior, led the team to the CIF Sac-Joaquin Division 6 Section championship, was named Modesto Bee All-District Team and earned the CIF Sac-Joaquin Sportsmanship Award.

4	ZUZI	-22 (JAMI	C-D 1-	UAN	VE 214	1131	ıcı				
Opponent	GS	MP	FG	3FG	FT	O-D-R	PF	TP	Α	TO	S	В
UC RIVERSIDE		DNP										
at Brigham Young		DNP										
ARIZONA STATE		DNP										
UT ARLINGTON		DNP										
vs. Georgetown		1_	0-0	0-0	0-0	0-0-0	0	0	0	0	1_	0
vs. Southern California		DNP										
LONG BEACH STATE												
at Michigan												
CAL STATE FULLERTON												
vs. Saint Mary's												
UC SAN DIEGO												
SAN DIEGO CHRISTIAN												
at UNLV												
FRESNO STATE												
NEVADA												
at Wyoming												
at New Mexico												
UNLV												
BOISE STATE												
at Utah State												
NEW MEXICO												
at Colorado State												
at San Jose State												
AIR FORCE												
UTAH STATE												_
at Fresno State												
at Boise State												
SAN JOSE STATE												
COLORADO STATE												
at Nevada												

2021-22 GAME-RY-GAME STATISTICS

(AL-jer)

MISCELLANEOUS	STATS/SA	N DIEGO STAT	TE RECORD	
2020-2	21 Season		Career	
Category	Games	SDSU W/L	Games	SDSU W/L
Double-Figure Scoring	0	0-0	0	0-0
15-Point Games	0	0-0	0	0-0
Led SDSU in Scoring	0	0-0	0	0-0
Led SDSU in Rebounding	0	0-0	0	0-0
Led SDSU in Assists	0	0-0	0	0-0
Multiple Three-Pointers	0	0-0	0	0-0
One Turnover or Less	1	1-0	9	8-1
Consecutive Games	Current	Long		
Consecutive Games Played	1	<u>5</u>		
Without Fouling Out	9	9*		
Scoring A Point		2		
At Least One Three-Pointer		<u> </u>		
One Turnover or Less	9	9*		

Denotes an active streak

ALGER CAREER STATISTICS

ALVE	II SAII	FEIL SIVII	J 1 1 4 5																
Year	G-GS	MinAvg.	FG-FGA	Pct.	3P-3PA	Pct.	FT-FTA	Pct.	OR	DR	Reb	Avg.	PF-D	AT	TO	BS	ST	Pts	Avg.
20-21	8-0	17-2.1	5-6	.833	0-0	.000	3-5	.600	2	0	2	0.3	1-0	0	1	0	0	13	1.6
21-22	1-0	1-1.0	0-0	.000	0-0	.000	0-0	.000	0	0	0	0.0	0-0	0	0	0	1	0	0.0
TOTAL	9-0	18-2.0	5-6	.833	0-0	.000	3-5	.600	2	0	2	0.2	1-0	0	1	0	1	13	1.4

Points

Season 6 vs. UC Riverside (11/9/21) Career 23 at Fordham (1/27/21)*

Rebounds

Season 6 vs. UC Riverside (11/9/21)
Career 6 vs. UC Riverside (11/9/21)
6 vs. Rhode Island (2/27/21)*

Assists

Season 1 vs. UT Arlington (11/20/21)
Career 5 vs. Rhode Island (2/27/21)*

Field Goals

Season 1 vs. Arizona State (11/18/21) 1 at Brigham Young (11/12/21) 1 vs. UC Riverside (11/9/21)

1 vs. UC Riverside (11/9/21) Career 8 at Fordham (1/27/21)*

Field Goals Attempted

Season 5 at Brigham Young (11/12/21)
Career 15 at Fordham (1/27/21)*

Three-Point Field Goals

Season Career

7 at Fordham (1/27/21)*

Three-Point FG Attempted

Season 2 at Brigham Young (11/12/21) Career 11 at Fordham (1/27/21)*

Free Throws

Season 4 vs. UC Riverside (11/9/21)
Career 8 vs. Rhode Island (2/27/21)*

Free Throws Attempted

Season 5 vs. UC Riverside (11/9/21) Career 9 vs. Rhode Island (2/27/21)*

Steals

Season 1 vs. Arizona State (11/18/21) Career 3 vs. Richmond (3/4/21)*

Blocked Shots

Season 1 vs. UT Arlington (11/20/21) 1 vs. Arizona State (11/18/21) 1 vs. UC Riverside (11/9/21) Career 3 vs. Rhode Island (2/27/21)*

Minutes Played

Season 14:23 vs. UC Riverside (11/9/21) Career 34 vs. Rhode Island (2/27/21)*

* - at Duquesne



20 • CHAD BAKER-MAZARA

GUARD ● 6-7 ● 190 ● SOPHOMORE - TR SANTO DOMINGO, DOMINICAN REPUBLIC (SPIRE ACADEMY (OHIO)/DUQUESNE)

Quick Hits

- One of 15 players nationally to average 15.6 points, 4.7 rebounds, 1.9 assists, 1.6 steals and 1.4 blocks per 40 minutes played, 1-of-4 to return this season and the only underclassman in the aroup.
- His 41.7 percent from the bonus distance last year was the second highest for a freshman in Duquesne history, led the team, and would have ranked No. 4 on SDSU's Division I freshman
- One of two players in the nation last year to go at least 5-of-5 from distance, dish out at least five assists and nab at least three steals in a game. Baker-Mazara did it against Rhode Island (1/20/21)
- Is believed to be the first Aztecs basketball player to hail from the Dominican Republic.

Season Highlights

- Made his Aztec debut vs. UC Riverside (11/9) where he equaled his career-best w/ 6 rebs.
- Against UT Arlington (11/20), picked up his first assist as an Aztec.

As a Freshman at Duquesne (2020-21 Season)

A-10 Rankings: 3rd in 3-point field goal percentage. 11th in blocked shots NCAA Rankings: 268 in blocked shots per game

Trending

Has appeared in the scoring column in 18 of his 21 career games, including the first four games
as an Azter.

7	2021-	-22 C	AMI	E-RA-	GAN	NE SIA	1151	ICS				
Opponent	GS	MP	FG	3FG	FT	O-D-R	PF	TP	Α	TO	S	В
UC RIVERSIDE		14	1-4	0-1	4-5	0-6-6	0	6	0	0	0	_1
at Brigham Young		7	1-5	0-2	0-0	0-1-1	2	2	0	_1_	0	0
ARIZONA STATE		11	1-4	0-1	2-2	1-1-2	1	4	0	0	1	_1
UT ARLINGTON		10	0-3	0-1	2-2	0-0-0	2	2	1	1	0	_1
vs. Georgetown		6	0-1	0-0	0-0	0-1-1	0	0	0	0	0	0
vs. Southern California		6	0-1	0-1	0-0	0-0-0	_1_	0	0	0	0	0
LONG BEACH STATE												
at Michigan												_
CAL STATE FULLERTON												
vs. Saint Mary's												
UC SAN DIEGO												
SAN DIEGO CHRISTIAN												_
at UNLV												_
FRESNO STATE												
NEVADA												
at Wyoming												
at New Mexico												_
UNLV												
BOISE STATE												
at Utah State												
NEW MEXICO												_
at Colorado State												_
at San Jose State												_
AIR FORCE												
UTAH STATE												
at Fresno State												
at Boise State												_
SAN JOSE STATE												_
COLORADO STATE												_
at Nevada												_

(MUH-zar-uh)

MISCELLANEOUS STATS/SAN DIEGO STATE & DUQUESNE RECORD

2021-	22 Season		Career	
Category	Games	SDSU W/L	Games	SDSU & DU W/L
Double-Figure Scoring	0	0-0	5	4-1
15-Point Games	0	0-0	4	4-0
Led SDSU in Scoring	0	0-0	3	3-0
Led SDSU in Rebounding	0	0-0	0	0-0
Led SDSU in Assists	0	0-0	1_	1-0
Multiple Three-Pointers	0	0-0	6	4-2
One Turnover or Less	5	3-2	17	8-9

at Duavesne

Consecutive Games	Current	Long
Consecutive Games Played	9	9*
Without Fouling Out	8	8*
Scoring A Point	-	17
At Least One Three-Pointer	-	4
One Turneyer or Less	6	11

BAKER-MAZARA CAREER STATISTICS G-GS Min.-Avg. FG-FGA Pct. 3P-3PA Pct. FT-FTA Pct. OR DR Reb PF-D ΑT TO Avg.

BS ST Pts Avg. 20-21 25-60 33 45-4 15-13 366-24.4 46-105 438 .417 26-32 813 10 43 2.9 17 13 13 15 143 9.5 21-22 6-0 54-9.0 3-18 .167 0-6 .000 8-9 .889 9 10 1.7 6-0 14 2.3 TOTAL 21-13 420-20.0 49-123 .398 25-66 .379 34-41 .829 11 42 53 2.5 51-4 18 15 16 157

Season

Career 2 vs. San Jose State (2/8/21)

2 vs. Texas Southern (11/5/19)

Rebounds

1 vs. San Jose State (2/8/21)

1 vs. UC Irvine (11/27/20)

Assists

Season Career

1 vs. Wyoming (1/30/21)

1 at Air Force (1/22/21)

1 vs. St. Katherine (12/2/20)

1 vs. New Mexico (2/11/20)

1 vs. Cal Poly (12/28/19)

Field Goals

Season

Career

1 vs. San Jose State (2/8/21)

1 vs. Wyoming (1/28/21)

1 vs. Texas Southern (11/5/19)

Field Goals Attempted

1 vs. Georgetown (11/25/21) Season Career

2 vs. San Diego Christian (12/18/19) 2 vs. Texas Southern (11/5/19)

Three-Point Field Goals

Season Career

Three-Point FG Attempted

Career

1 vs. San Diego Christian (12/18/19)

Free Throws

Season

Career 1 vs. Cal Poly (12/28/19)

Free Throws Attempted

Season

2 vs. Cal Poly (12/28/19) Career

Steals

Season

1 vs. San Jose State (2/8/21) 1 vs. Wyoming (1/30/21)

1 at Air Force (1/22/21) 1 vs. Texas Southern (11/5/19)

Blocked Shots

Career

Minutes Played

0:56 vs. Georgetown (11/25/21) Season 4 vs. San Diego Christian (12/18/19)



21 • JARED BARNETT

GUARD • 6-1 • 145 • JUNIOR - SQ PLAYA VISTA, CALIF. (WESTCHESTER HIGH)

2020-21 - Mountain West Scholar-Athlete, Academic All-Mountain West

Quick Hits

A non-scholarship player who has appeared in 18 games in his two seasons as an Aztec.

As a Junior (2021-22 Season)

• Made his season debut vs. Georgetown (11/25) where he attempted his first shot of the campaign.

As A Sophomore (2020-21 Season)

- Made his season debut vs. UC Irvine (11/27) and grabbed his first collegiate rebound.
- In a season-high 3:44 vs. St. Katherine (12/2) picked up his first assist and attempted his first
- Scored vs. Wyoming (1/28) & vs. San Jose State (2/8).

As A Freshman (2019-20 Season)

- Made his collegiate debut vs. Texas Southern (11/5).
- Bucket came vs. Texas Southern where he also picked up his steal.

- A 2019 graduate of Westchester High School in Los Angeles, Calif.
- Earned second-team All-Western League honors as a senior after averaging 13.0 points, 6.0 assists and 3.0 rebounds per game.

2021-22 GAME-BY-GAME STATISTICS												
Opponent	GS	MP	FG	3FG	FT	O-D-R	PF	TP	Α	TO	s	В
UC RIVERSIDE		DNP										
at Brigham Young		DNP										
ARIZONA STATE		DNP										
UT ARLINGTON		DNP										
vs. Georgetown		1_	0-1	0-0	0-0	0-0-0	0	0	0	0	0	0
vs. Southern California		DNP										
LONG BEACH STATE												
at Michigan												
CAL STATE FULLERTON												
vs. Saint Mary's												
UC SAN DIEGO												
SAN DIEGO CHRISTIAN												
at UNLV												
FRESNO STATE												
NEVADA												
at Wyoming												
at New Mexico												
UNLV												
BOISE STATE												
at Utah State												
NEW MEXICO												
at Colorado State												
at San Jose State												
AIR FORCE												
UTAH STATE												
at Fresno State												
at Boise State												
SAN JOSE STATE												
COLORADO STATE												
at Nevada												

MISCELLANEOUS	STATS/SA	N DIEGO STAT	TE RECORD	
2020-2	21 Season		Career	
Category	Games	SDSU W/L	Games	SDSU W/L
Double-Figure Scoring	0	0-0	0	0-0
15-Point Games	0	0-0	0	0-0
Led SDSU in Scoring	0	0-0	0	0-0
Led SDSU in Rebounding	0	0-0	0	0-0
Led SDSU in Assists	0	0-0	0	0-0
Multiple Three-Pointers	0	0-0	0	0-0
One Turnover or Less	1	1-0	19	18-1
Consecutive Games	Current	Long		
Consecutive Games Played	1	5		
Without Fouling Out	19	19*		
Scoring A Point		1		
At Least One Three-Pointer	-			
One Turnover or Less	19	19*		

BARNETT CARFFR STATISTICS

PAINI	4511 4	WITEFIT AIL	11121142																
Year	G-GS	MinAvg.	FG-FGA	Pct.	3P-3PA	Pct.	FT-FTA	Pct.	OR	DR	Reb	Avg.	PF-D	AT	TO	BS	ST	Pts	Avg.
19-20	10-0	16-1.6	1-6	.167	0-1	.000	1-2	.500	0	0	0	0.0	5-0	2	2	0	1	3	0.3
20-21	8-0	17-2.1	2-3	.667	0-0	.000	0-0	.000	0	2	2	0.3	1-0	4	3	0	3	4	0.5
21-22	1-0	1-1.0	0-1	.000	0-0	.000	0-0	.000	0	0	0	0.0	0-0	0	0	0	0	0	0.0
TOTAL	19-0	34-1 8	3-10	300	0-1	000	1-9	500	Λ	2	2	0.1	6-0	6	5	Λ	1	7	0.4

Points

Season 8 vs. Georgetown (11/25/21)
Career 25 at Pepperdine (1/25/20)*

Rebounds

Season 3 vs. Georgetown (11/25/21) 3 at Brigham Young (11/12/21) Career 11 vs. Santa Clara (2/15/18)*

Assists

Season Career

2 vs. Pacific (1/16/20)* 2 vs. Grambling (12/15/18)*

Field Goals

Season 4 vs. Georgetown (11/25/21)
Career 9 at Pepperdine (1/25/20)*
9 vs. Maine (11/16/19)*

Field Goals Attempted

Season 7 vs. Georgetown (11/25/21)*
Career 12 at Pepperdine (1/25/20)*

Three-Point Field Goals

Season

Career 1 at San Francisco (2/27/20)* 1 at Pepperdine (1/25/20)* 1 vs. Pepperdine (2/1/18)*

Three-Point FG Attempted

Season 1 vs. UC Riverside (11/9/21)
Career 1 vs. UC Riverside (11/9/21)
1 vs. Santa Clara (3/5/20)*
1 at San Francisco (2/27/20)*
1 at Pepperdine (1/25/20)*
1 vs. Pepperdine (2/1/18)*
1 at San Diego (1/18/18)*
1 vs. Oklahoma (11/24/17)*

Free Throws

Season 1 at Brigham Young (11/12/21) 1 vs. UC Riverside (11/9/21) Career 6 at Pepperdine (1/25/20)* 6 at San Diego (2/21/19)*

1 vs. Walla Walla (11/14/17)*

Free Throws Attempted

Season 2 at Brigham Young (11/12/21) 2 vs. UC Riverside (11/9/21) Career 12 vs. Florida A&M (12/16/19)*

Steals Season

Career 4 vs. Ball State (12/25/19)*

Blocked Shots

Season 1 vs. UC Riverside (11/9/21) Career 4 at Saint Mary's (1/30/20)* 4 at Santa Clara (1/6/18)*

Minutes Played

Season 11:19 vs. Georgetown (11/25/21)
Career 38 at Santa Clara (1/6/18)*

* - at Portland



22 • TAHIROU DIABATE

FORWARD • 6-9 • 225 • SENIOR - TR (tuh-HERO DEE-uh-BOT-aye)
BAMAKO, MALI (TEIKYO NAGAOKA HIGH (NIIGATA, JAPAN)/PORTLAND)

Quick Hits

- A transfer who is immediately available and has one year of eligibility remaining.
- Opted out of the 2020-21 season.
- Has appeared in the scoring column in 91-of-98 career games & 65 of the last 68 games in which he has competed
- Speaks Bambara (native language of Mali), English, French, Spanish and Japanese.

Season Highlights

- Made his Aztec debut vs. UC Riverside (11/9) with a block, two boards and one point.
- Vs. Georgetown (11/25), had his best outing as an Aztec with 8 pts (4-of-7 FG) & 3 rebs (2 on the off glass) in 11 mins.

As A Senior at Portland (2020-21 Season)

Did not compete.

As A Junior at Portland (2019-20 Season)

WCC Rankings: No. 7 in offensive rebounds, No. 8 in blocks, No. 17 in rebounds

- A starter in all 31 games in which he appeared.
- Shot .500+ in 23 games, including a streak of 15 games from: at San Jose State (11/10)-to-vs.
 San Francisco (1/4).
- Led the team in offensive boards and ranked No. 2 in FG%, blocks, rebounds, defensive boards, FTA, FTM & FGM.

As A Sophomore at Portland (2018-19 Season)

WCC Rankings: No. 13 in blocks

- Led the team with a .544 FG% and ranked No. 2 in offensive rebounds & blocks.
- Ranked in the top-5 on the squad in steals, rebounds, points, FGA, FGM, FTM.

As A Freshman at Portland (2017-18 Season)

WCC Rankings: No. T-11 in blocks

- Made his collegiate debut vs. Portland State (11/11).
- Reached double figure scoring eight times, including a season-high 19 points vs. Pepperdine (2/1).

2021-22 GAME-BY-GAME STATISTICS												
Opponent	GS	MP	FG	3FG	FT	O-D-R	PF	TP	Α	TO	S	В
UC RIVERSIDE		10	0-1	0-1	1-2	0-2-2	1	1	0	0	0	_1
at Brigham Young		10	0-1	0-0	1-2	0-3-3	_1_	_1_	0	0	0	0
ARIZONA STATE		4	0-2	0-0	0-0	0-0-0	1	0	0	0	0	0
UT ARLINGTON		DNP										_
vs. Georgetown		11	4-7	0-0	0-0	2-1-3	2	8	0	1	0	0
vs. Southern California		3	0-0	0-0	0-0	0-1-1	1	0	0	_1_	0	0
LONG BEACH STATE												_
at Michigan												_
CAL STATE FULLERTON												
vs. Saint Mary's												
UC SAN DIEGO												
SAN DIEGO CHRISTIAN												
at UNLV												
FRESNO STATE												
NEVADA												
at Wyoming												
at New Mexico												
UNLV												
BOISE STATE												
at Utah State												
NEW MEXICO												
at Colorado State												
at San Jose State												_
AIR FORCE												
UTAH STATE												
at Fresno State												
at Boise State												
SAN JOSE STATE												_
COLORADO STATE												_
at Nevada												_

OOOL OO CALLE BY CALLE CTATICTICS

MISCELLANEOUS STATS/PORTLAND & SAN DIEGO STATE RECORD

2021-	22 Season		Career	
Category	Games	SDSU W/L	Games	SDSU & UP W/L
Double-Figure Scoring	0	0-0	26	7-19
15-Point Games	0	0-0	7	2-5
Led SDSU in Scoring	0	0-0	8	1-7
Led SDSU in Rebounding	0	0-0	20	4-16
Led SDSU in Assists	0	0-1	1	0-1
Multiple Three-Pointers	0	0-0	0	0-0
One Turnover or Less	5	3-2	54	21-33

Current	Long
1	74
5	28
-	35
-	1
4	8
	Current 1 5 - 4

^{* -} Denotes an active streak

<u>DIAB</u>	<u>ate ca</u>	REER SIA	<u> </u>															* - at Po	rtland
Year	G-GS	MinAvg.	FG-FGA	Pct.	3P-3PA	Pct.	FT-FTA	Pct.	OR	DR	Reb	Avg.	PF-D	ΑT	TO	BS	ST	Pts	Avg.
17-18*	30-22	593-19.8	80-142	.563	1-4	.250	30-57	.526	43	82	125	4.2	73-2	4	34	24	19	191	6.4
18-19*	32-17	443-13.8	74-136	.544	0-0	.000	33-65	.508	32	70	102	3.2	85-2	4	45	24	17	181	5.7
19-20*	31-31	635-20.5	118-214	.551	2-3	.667	61-107	.570	55	102	157	5.1	93-5	13	62	25	19	299	9.6
21-22	5-0	38-7.6	4-11	.364	0-1	.000	2-4	.500	2	7	9	1.8	6-0	0	2	1	0	10	2.0
TOTAL	98-70	1,711-17.4	276-503	.549	3-8	.375	126-233	.541	132	261	393	4.0	257-9	21	143	74	55	681	6.9

Points

Season 9 vs. UT Arlington (11/20/21) Career 12 vs. San Jose State (2/8/21)

Rebounds

Season 4 vs. UT Arlington (11/20/21)
Career 8 vs. Catholic University (12/12/17)*

Assists

Season 1 vs. Southern California (11/26/21)
1 vs. UC Riverside (11/9/21)
2 vs. UC Riverside (11/9/21)

Career 3 vs. UC Irvine (11/27/20)

Field Goals

Season 2 vs. UT Arlington (11/20/21) Career 5 vs. Pepperdine (12/6/20)

Field Goals Attempted

3 vs. Southern California (11/26/21) 3 vs. Georgetown (11/25/21) 3 vs. UC Riverside (11/9/21) Career 7 at Utah State (1/16/21)

Three-Point Field Goals

Season 1 vs. Arizona State (11/18/21) 1 vs. UC Riverside (11/9/21)

Career 1 vs. Arizona State (11/18/21) 1 vs. UC Riverside (11/9/21)

1 vs. Boise State (2/25/21) 1 vs. San Jose State (2/10/21)

1 vs. Colorado State (1/4/21)

1 vs. Brigham Young (12/18/20) 1 vs. UC Irvine (11/27/20)

1 vs. Rutgers (12/17/18)* 1 vs. Minnesota (1/18/18)* 1 at Michigan (1/15/18)*

1 at Ohio State (1/11/18)*

1 vs. Catholic University 12/12/17)* 1 vs. Gardner-Webb (12/9/17)*

1 vs. Jackson State (11/20/17)*

Three-Point FG Attempted

Season 3 vs. Georgetown (11/25/21)
3 vs. UC Riverside (11/9/21)
Career 3 vs. Georgetown (11/25/21)
3 vs. UC Riverside (11/9/21)
3 vs. UC Riverside (11/9/21)
3 vs. Boise State (2/25/21)
3 at Utah State (1/14/21)
3 vs. UC Irvine (11/27/20)

Free Throws

Season 5 vs. UT Arlington (11/20/21) Career 8 vs. San Jose State (2/8/21)

Free Throws Attempted

Season 6 vs. UT Arlington (11/20/21) Career 10 vs. San Jose State (2/8/21)

<u>Steals</u>

Season

Career 3 vs. Pepperdine (12/6/20)

Blocked Shots

Season 3 vs. UC Riverside (11/9/21) Career 3 vs. UC Riverside (11/9/21)

Minutes Played

ason 21:55 vs. UT Arlington (11/20/21) reer 25 vs. Minnesota (1/18/18)*

*-at Maryland

23 • JOSHUA TOMAIĆ

FORWARD • 6-9 • 230 • SENIOR - 1L LANZAROTE, CANARY ISLANDS, SPAIN (CANARIAS ACADEMY/MARYLAND)

2020-21 - Mountain West Scholar-Athlete, Academic All-Mountain West, Aztec Scholar-Athlete

Quick Hits

- Is believed to be the first Canarian to compete for an NCAA collegiate basketball program.
- Speaks Spanish, English, German and Croatian.
- Has a 7-1 wing span and can play with his back to the basket, step out and hit from long range
 as well as run the floor.
- In his first 28 games at SDSU had 128 pts. versus 83 total points in 62 appearances in his three seasons at Maryland and, through his first 24 games as an Aztec had more than doubled his highest single-season point total (57 pts as a freshman in 26 games).

Season Highlights

- Set a career-high with three blocks in the season opener vs. UC Riverside (11/9).
- At Brigham Young (11/12), grabbed a season-best three rebounds.
- Was 5-of-6 from the line, scored 9 points and grabbed 4 boards, all season-bests vs. UT Arlington (11/20)

As a Senior (2020-21 Season)

- Made Aztec debut vs. No. 22/21 UCLA (11/25) & in 15 minutes grabbed 3 rebs, had one assist
 and one steal along with 9 pts.
- Set a career-best with 12 points vs. San Jose State (2/8), including going 8-of-10 from the line and
 equaled his season-high with 7 rebounds.
- .505 FG percentage ranked No. 2 on the team among those with at least double-digit FG attempts.

As a Junior at Maryland (2019-20 Season)

- Appeared in 16 games, all off the bench.
- Shot .727 (8-of-11) from the floor.
- Scored eight of his 18 points on the season (44.4 percent) in the final three games of the year.
- Played a key role in helping Maryland win a share of the 2020 Big Ten RS championship.

As A Sophomore at Maryland (2018-19 Season)

- Appeared in 21 games with one starting assignment, vs. Radford.
- Grabbed a season-high five boards vs. North Carolina A&T, which included a season-best two on the offensive glass.

As A Redshirt Freshman at Maryland (2017-18 Season)

- Appeared in 26 games with one start coming at Indiana.
- Totaled four games with five or more rebounds, including a career-best eight vs. Catholic University.
- In three games, vs. Catholic University, Iowa and Wisconsin, ripped down a season and career-high three offensive rebounds.

As A Freshman at Maryland (2016-17 Season)

- Utilized his redshirt season.
- Represented Spain in the 2017 FIBA Americas U19 Championships in Cairo, Egypt.

Tranding

- Has appeared in a career-high 36 consecutive games, dating back the last two games of his Maryland career in 2019-20.
- Is the only player on the roster to have competed in multiple NCAA tournaments (in 2018-19 at Maryland and 2020-21 with San Diego State)

2021-22 GAME-BY-GAME STATISTICS												
Opponent	GS	MP	FG	3FG	FT	O-D-R	PF	TP	Α	то	s	В
UC RIVERSIDE		18	1-3	1-3	1-2	0-1-1	1	4	1	1	0	3
at Brigham Young		15	0-1	0-1	0-0	0-3-3	0	0	0	0	0	0
ARIZONA STATE		- 11	1-2	1-1	0-0	1-0-1	1	3	0	1	0	0
UT ARLINGTON		22	2-2	0-0	5-6	3-1-4	2	9	0	3	0	0
vs. Georgetown		10	0-3	0-3	0-0	0-1-1	0	0	0	0	0	_1
vs. Southern California		8	0-3	0-1	0-0	0-0-0	_1_	0	1	0	0	(
LONG BEACH STATE												
at Michigan												
CAL STATE FULLERTON												
vs. Saint Mary's												
UC SAN DIEGO												
SAN DIEGO CHRISTIAN												
at UNLV												
FRESNO STATE												
NEVADA												
at Wyoming												
at New Mexico												
UNLV												
BOISE STATE												
at Utah State												
NEW MEXICO												
at Colorado State												
at San Jose State												
AIR FORCE												
UTAH STATE												
at Fresno State												
at Boise State												
SAN JOSE STATE												
COLORADO STATE												
at Nevada												

2021 22 CAME DV CAME CTATICTICS

(toe-MY-itch)

MISCELLANEOUS STATS/MARYLAND & SAN DIEGO STATE RECORD

2021-	22 Season		Career	
Category	Games	SDSU W/L	Games	UM & SDSU W/L
Double-Figure Scoring	0	0-0	3	2-1
15+ Point Games	0	0-0	0	0-0
Led SDSU in Scoring	0	0-0	0	0-0
Led SDSU in Rebounding	0	0-0	3	3-0
Led SDSU in Assists	0	0-0	1	1-0
10+ Rebound Games	0	0-0	0	0-0

Consecutive Games	Current	Lon
Consecutive Games Played	35	35
Without Fouling Out	19	7.
Scoring A Point	-]-
Double Figure Scoring	-	
With At Least One Assist	-	
Consecutive Starts	-	

* - Denotes an active streak

TOM.	<u>AIC CA</u>	<u>reer stat</u>	<u>ISTICS</u>															* - at /	Maryland
Year	G-GS	MinAvg.	FG-FGA	Pct.	3P-3PA	Pct.	FT-FTA	Pct.	OR	DR	Reb	Avg.	PF-D	AT	TO	BS	ST	Pts	Avg.
17-18*	26-1	230-8.8	20-31	.645	7-15	.467	10-17	.588	17	30	47	1.8	21-0	8	10	6	0	57	2.2
18-19*	20-1	71-3.6	4-9	.444	0-1	.000	0-1	.000	5	11	16	0.8	11-0	0	5	3	0	8	0.4
19-20*	16-0	54-3.4	8-11	.727	0-2	.000	2-4	.500	4	4	8	0.5	12-0	0	0	1	0	18	1.1
20-21	28-1	439-15.7	49-97	.505	5-23	.217	25-36	.694	40	53	93	3.3	74-1	17	22	12	17	128	4.6
21-22	6-0	83-13.8	4-14	.286	2-9	.222	6-8	.750	4	6	10	1.7	5-0	2	5	4	0	16	2.7
TOTAL	96-3	877-9.1	85-162	.525	14-50	.280	43-66	.652	70	104	174	1.8	123-1	27	42	26	17	227	2.4

SEASON/CAREER HIGHS Season Career Rebounds Season Career **Assists** Season Career 1 vs. San Jose State (2/8/21) **Field Goals** Season Career **Field Goals Attempted** 1 vs. Wyoming (1/28/21) Career **Three-Point Field Goals** Career **Three-Point FG Attempted** Career Free Throws Season Career **Free Throws Attempted** Career **Steals** Season Career **Blocked Shots** Career Minutes Played Season 1:19 vs. San Jose State (2/8/21)



24 • TYLER BROUGHTON

GUARD • 6-4 • 190 • SOPHOMORE - SQ LADERA RANCH, CALIF. (TESORO HIGH)

2020-21 - Mountain West Scholar-Athlete, Academic All-Mountain West

Quick Hits

- A non-scholarship player who is in his second season as an Aztec.
- Twin brother Triston is a member of the San Diego State men's basketball team.
- A member of the 2019-20 practice squad, helping the team to a 30-2 record, its 12th MW crown and as high as a No. 4 ranking before ending the season at No. 6.

As A Freshman (2020-21 Season)

- Made his career debut vs. St. Katherine (12/2).
- Had an assist vs. San Jose State (2/8)

High School

- As a high school senior (2018-19) led the team to the Sea View League (SVL) title averaging 12.0 points and 5.0 assists (according to MaxPreps.com) and named the SVL's Most Valuable Player.
- Competed in CIF Southern Section playoffs in each of his two varsity seasons (2017-18 & 2018-19).
- Competed in the North-South Orange County All-Star basketball game in 2019.

	ZUZI	-22 t	AM	F-R J-	GΑN	VE 214	1121	IC2			
Opponent	GS	MP	FG	3FG	FT	O-D-R	PF	TP	A TO	S	В
UC RIVERSIDE		DNP									
at Brigham Young		DNT									
ARIZONA STATE		DNP									
UT ARLINGTON		DNP									_
vs. Georgetown		DNT									_
vs. Southern California		DNT									_
LONG BEACH STATE											
at Michigan											
CAL STATE FULLERTON											_
vs. Saint Mary's											_
UC SAN DIEGO											_
SAN DIEGO CHRISTIAN											
at UNLV											
FRESNO STATE											_
NEVADA											_
at Wyoming											
at New Mexico											
UNLV											_
BOISE STATE											_
at Utah State											_
NEW MEXICO											_
at Colorado State											_
at San Jose State											
AIR FORCE											_
UTAH STATE											_
at Fresno State											_
at Boise State											_
SAN JOSE STATE											_
COLORADO STATE											_
at Nevada											_

2021 22 CAME BY CAME STATISTICS

MISCELLANEOUS	STATS/SA	N DIEGO STA	TE RECORD	
2021-	22 Season		Career	
Category	Games	SDSU W/L	Games	SDSU W/L
Double-Figure Scoring	0	0-0	0	0-0
15-Point Games	0	0-0	0	0-0
Led SDSU in Scoring	0	0-0	0	0-0
Led SDSU in Rebounding	0	0-0	0	0-0
Led SDSU in Assists	0	0-0	0	0-0
Multiple Three-Pointers	0	0-0	0	0-0
One Turnover or Less	0	0-0	4	4-0
Consecutive Games	Current	Long		
Consecutive Games Played	-	3		
Without Fouling Out	4	4*		
Scoring A Point	-	<u>-</u>		
At Least One Three-Pointer	-	_		
One Turnover or Less	4	4*		
* - Denotes an active streak				

TVIED DOGUCUTON CAREER CTATICTICS

IILE	<u>K DKU</u>	<u>UGHIUN</u>	CAREER :	<u>CIIAII C</u>	11(2														
Year	G-GS	MinAvg.	FG-FGA	Pct.	3P-3PA	Pct.	FT-FTA	Pct.	OR	DR	Reb	Avg.	PF-D	AT	TO	BS	ST	Pts	Avg.
20-21	4-0	3-0.8	0-1	.000	0-0	.000	0-0	.000	0	0	0	0.0	0-0	1	0	0	0	0	0.0
21-22	0-0	0-0.0	0-0	.000	0-0	.000	0-0	.000	0	0	0	0.0	0-0	0	0	0	0	0	0.0
TOTAL	4-0	3-0.8	0-1	.000	0-0	.000	0-0	.000	0	0	0	0.0	0-0	1	0	0	0	0	0.0

SEASON/CAREER HIGHS Rebounds Season **Assists** Season Field Goals Season Field Goals Attempted **Three-Point Field Goals Three-Point FG Attempted** Free Throws Season **Free Throws Attempted Steals Blocked Shots** Season **Minutes Played**



25 • MAX WILSON

GUARD ● 6-5 ● 190 ● FRESHMAN- HS RESTON, VA. (OAKTON HIGH)

Quick Hits

A non-scholarship player who is in his first season as an Aztec.

High School

- A 2020 graduate of Oakton High School in Vienna, Va.
- As a senior at Oakton was an honorable mention All-Northern Virginia (NOVA), second-team All-6D North Region, second-team All-Sun Gazette performer and earned Glory Days Grill Tournament of Champions Most Valuable Player distinction.
- · Selected to compete in the NOVA Challenge all-star game.
- Competed for Virginia Elite.
- In 2020-21, attended Deerfield (Mass.) Academy.

	2021	-22 (SAM	E-BY-	GAN	NE STA	TIST	ICS			
Opponent	GS	MP	FG	3FG	FT	O-D-R	PF	TP	A TO	S	В
UC RIVERSIDE		DNP									_
at Brigham Young		DNT									_
ARIZONA STATE		DNP									
UT ARLINGTON		DNP									_
vs. Georgetown		DNT									_
vs. Southern California		DNT									_
LONG BEACH STATE											_
at Michigan											
CAL STATE FULLERTON											_
vs. Saint Mary's											_
UC SAN DIEGO											_
SAN DIEGO CHRISTIAN											_
at UNLV											
FRESNO STATE											_
NEVADA											_
at Wyoming											_
at New Mexico											_
UNLV											
BOISE STATE											_
at Utah State											_
NEW MEXICO											_
at Colorado State											_
at San Jose State											
AIR FORCE											_
UTAH STATE											_
at Fresno State											_
at Boise State											_
SAN JOSE STATE											
COLORADO STATE											
at Nevada											

MISCELLANEOUS	STATS/SA	N DIEGO STAT	TE RECORD	
2021-	22 Season		Career	
Category	Games	SDSU W/L	Games	SDSU W/L
Double-Figure Scoring	0	0-0	0	0-0
15-Point Games	0	0-0	0	0-0
Led SDSU in Scoring	0	0-0	0	0-0
Led SDSU in Rebounding	0	0-0	0	0-0
Led SDSU in Assists	0	0-0	0	0-0
Multiple Three-Pointers	0	0-0	0	0-0
One Turnover or Less	0	0-0	4	4-0
Consecutive Games	Current	Long		
Consecutive Games Played	-			
Without Fouling Out	-	-		
Scoring A Point				
At Least One Three-Pointer	-	<u>-</u>		
One Turnover or Less	-			
* - Denotes an active streak				

WILSON CAREER STATISTICS

TTIES	VII V	MEEN SIA																	
Year	G-GS	MinAvg.	FG-FGA	Pct.	3P-3PA	Pct.	FT-FTA	Pct.	OR	DR	Reb	Avg.	PF-D	ΑT	TO	BS	ST	Pts	Avg.
21-22	0-0	0-0.0	0-0	.000	0-0	.000	0-0	.000	0	0	0	0.0	0-0	0	0	0	0	0	0.0

Points

Season 18 at Brigham Young (11/12/21) Career 18 at Brigham Young (11/12/21) 18 vs. Saint Mary's (12/22/20)

Rebounds

Season 10 vs. UC Riverside (11/9/21) Career 15 at Arizona State (12/10/20)

Assists

Season 2 vs. UC Riverside (11/9/21) Career 4 vs. San José State (3/2/19)

Field Goals

Season 6 at Brigham Young (11/12/21) Career 8 vs. Saint Mary's (12/22/20)

Field Goals Attempted

Season 8 vs. UT Arlington (11/20/21) Career 12 at Arizona State (12/10/20)

Three-Point Field Goals

Season 1 vs. Arizona State (11/18/21) Career 1 vs. Arizona State (11/18/21)

Three-Point FG Attempted

Season 1 vs. Arizona State (11/18/21) Career 2 at Arizona State (12/10/20)

Free Throws

Season 6 at Brigham Young (11/12/21) Career 8 vs. Nevada (1/7/21)

Free Throws Attempted

Season 12 at Brigham Young (11/12/21) Career 10 vs. Nevada (1/7/21)

Steals

Season 1 vs. Southern California (11/26/21) 1 vs. Georgetown (11/25/21) 1 vs. UC Riverside (11/9/21) Career 3 vs. San Jose State (2/8/21) 3 at Utah State (1/14/21)

Blocked Shots

Season 4 vs. Georgetown (11/25/21) Career 6 vs. Saint Mary's (12/22/20)

Minutes Played

Season 30:29 vs. Arizona State (11/18/21) Career 32 vs. Utah State (2/9/19)

31 • NATHAN MENSAH

FORWARD • 6-10 • 230 • SENIOR - 3L

LABADI, ACCRA, GHANA (FINDLEY PREP (NEV.))
2020-21 - Honorable Mention All-Mountain West, Mountain West All-Defensive Team, Dr. Jim Malik Academic Achievement Award,
Aztec Scholar-Athlete

2019-20 - Aztec Scholar-Athlete; 2018-19 - Aztec Scholar-Athlete

Rankings

- NCAA No. 35 Blocks per Game (2.33), No. 40 Total Blocks (14), No. 188 Free Throw Attempts (28), No. 163 - Rebounds per Game (7.3), No. 175 - Defensive Rebounds per Game (5.33), No. 211 - Total Rebounds (44), No. 328 - Offensive Rebounds per Game (2.00)
- MW No. 1 Blocks (2.33/g), No. 8 Rebounds (7.33/g), No. 9 Offensive Rebounds (2.00/q), No. T-10 - Defensive Rebounds (5.33/q)

Quick Hits

- With 10 rebounds will become the seventh player in the Dutcher/Fisher era (since the start of the 1999-00 season) to score 500 points, grab 500 rebounds and block 100 shots as an Aztec.
- Enters the Long Beach State game tied with Joe McNaull (1991-93) for No. 5 on the program's career blocks list with 114 and is four rejections from tying Michael Cage (1981-84) for No. 4 on the list

Season Highlights

- Scored eight points and led all rebounders with 10 boards in the season opener vs. UC Riverside (11/9).
- Led the team, and equaled his career-high with 18 points at Brigham Young (11/12).
- Was a rebound shy of a double double (10 pts, 9 rebs) vs. Arizona State (11/18).
- Blocked a season-high 3 shots vs. UT Arlington (11/20).
- In two games in the Paycom Wooden Legacy averaged 6.0 pts, 6.5 rebounds, 3.5 blocks & 1.0 steals in 25 mins per game and shot .455 from the floor.
- Had seven blocks in two games (50 minutes played) in the Paycom Wooden Legacy, an average of 5.6 blocks per 40 minutes played.

As A Junior (2020-21 Season)

MW Rankings: 3rd in blocks, 9th in offensive rebounds, 9th in rebounds, 14th in defensive rebounds NCAA Rankings: 64th in blocks, 97th in blocks per game, 170th in rebounds, 251st in offensive rebounds per game, 314th in rebounds per game, 333rd in double doubles

 Was one of three players in Div. I to record at least 18 points, 13 rebounds and 6 blocks in a game and among them had the best shooting .889 (8-of-9 FGs) & free throw percentage 1.000 (2-of-2).

As A Sophomore (2019-20 Season)

- Due to an injury, was limited to competition in the first 13 games of the season, all starts.
- Despite the limited number of games he played, his 22 blocks would have still ranked ninth in the MW and extrapolated out to 32 games, he would have led the league with 54 blocks.

As A Freshman (2018-19 Season)

MW Rankings: 5th in blocks, 10th in offensive rebounds, 16th in rebounds.

- Made his collegiate debut against Arkansas-Pine Bluff.
- 187 rebounds and a team-leading 39 blocks rank eighth and fourth, respectively, in SDSU's Division I freshman record book.

Trending

- Has at least one blocked shot in 12 straight games & 15 of his last 16 contests.
- His 1.41 blocks per game for his career is the fourth highest among Aztecs who have at least 100
 rejections in his career and is higher than San Diego State Hall of Fame inductee Michael Cage.

	2021	-22 (BAMI	E-BY	-GAN	ae sta	TIST	ICS				
Opponent	GS	MP	FG	3FG	FT	O-D-R	PF	TP	Α	TO	S	В
UC RIVERSIDE	*	24	4-4	0-0	0-2	1-9-10	- 1	8	2	1	1	2
at Brigham Young	*	23	6-7	0-0	6-12	4-4-8	4	18	0	2	0	_1
ARIZONA STATE	*	30	3-5	1-1	3-4	2-7-9	2	10	1	_1_	0	_1
UT ARLINGTON	*	21	3-8	0-0	3-5	2-2-4	3	9	1	5	0	3
vs. Georgetown	*	23	1-5	0-0	2-2	2-4-6	2	4	0	2	1	4
vs. Southern California	*	27	4-6	0-0	0-3	1-6-7	2	8	0	0	1	3
LONG BEACH STATE												_
at Michigan												
CAL STATE FULLERTON												
vs. Saint Mary's												
UC SAN DIEGO												_
SAN DIEGO CHRISTIAN												_
at UNLV												_
FRESNO STATE												_
NEVADA												_
at Wyoming												_
at New Mexico												_
UNLV												_
BOISE STATE												
at Utah State												_
NEW MEXICO												_
at Colorado State												_
at San Jose State												_
AIR FORCE												_
UTAH STATE												_
at Fresno State												_
at Boise State												_
SAN JOSE STATE												_
COLORADO STATE												_
at Nevada												_

(MENSE-ah)

MISCELLANEOUS STATS/SAN DIEGO STATE RECORD

2021-2	2 Season		Career	
Category	Games	SDSU W/L	Games	SDSU W/L
Double-Figure Scoring	2	1-1	22	19-3
15-Point Games	1	0-1	6	5-1
Double-Doubles	0	0-0	5	5-0
10-Rebounding Games	1	1-0	10	10-0
•				
Led SDSU in Scoring	1	0-1	4	2-2
Led SDSU in Rebounding	4	2-2	28	21-7
Led SDSU in Assists	1	1-0	1	1-0
One Turnover or Less	3	2-1	59	43-16

	Consecutive Games	Current	Lone
-	Double-Figure Scoring	-	
	Double-Figure Rebounding	-	
	Consecutive Games Played	34	47
	Without Fouling Out	7	2
	Scoring A Point	8	33
	One Turnover or Less	1	1:

^{*} Denotes on Less

IN THE SDSU RECORD BOOK CAREER

Blocked Shots

No. T-5 - 114

FRESHMAN

Blocked shots

No. 4 - 39

Rebounds

No. 8 - 187

MENSAH CAREER STATISTICS

	,,,,,	****																	
Year	G-GS	MinAvg.	FG-FGA	Pct.	3P-3PA	Pct.	FT-FTA	Pct.	OR	DR	Reb	Avg.	PF-D	AT	TO	BS	ST	Pts	Avg.
18-19	34-20	642-18.9	72-133	.541	0-0	.000	46-65	.708	80	107	187	5.5	94-4	20	22	39	9	190	5.6
19-20	13-13	263-20.2	37-60	.617	0-0	.000	16-25	.640	27	62	89	6.8	30-0	4	14	22	10	90	6.9
20-21	28-27	600-21.4	88-152	.579	0-3	.000	51-85	.600	56	114	170	6.1	75-2	16	32	39	16	227	8.1
21-22	6-6	149-24.8	21-35	.600	1-1	1.000	14-28	.500	12	32	44	7.3	14-0	4	- 11	14	3	57	9.5
TOTAL	81-66	1,655-20.4	218-380	.574	1-4	.250	127-203	.626	175	315	490	6.0	213-6	44	79	114	38	564	7.0

SEASON/CAREER HIGHS
Points
Season
Rebounds
Season
Assists
Season
Field Goals
Season
Field Goals Attempted
Season
Three-Point Field Goals
Season
Three-Point FG Attempted
Season
Free Throws
Season
Free Throws Attempted
Season
Steals
Season
Blocked Shots
Season
Minutes Played
Season



32 • DEREK MORHAR

GUARD • 6-5 • 165 • REDSHIRT FRESHMAN - HS CALABASAS, CALIF. (CALABASAS HIGH)

(MORE-har)

2020-21 - Mountain West Scholar-Athlete, Academic All-Mountain West, Aztec Scholar-Athlete

Quick Hits

A non-scholarship player who is in his second season as an Aztec.

As a Freshman (2020-21 Season)

• Utilized his redshirt season.

High School

- Earned high school team's Most Valuable Player as a senior, averaging 17.6 points and 5.5 rebounds, and was twice named the team's Most Improved Player (as a sophomore and a junior).
- A first-team All-Marmonte League performer and Ventura County Basketball Coaches Association all-county selection as a senior.
- Won the Marmonte League championship as a junior, with a 7-1 conference record and competed in the CIF Southern Section playoffs.

	2021	-22 (AMI	-BY-	GAN	NE STA	TIST	ICS			
Opponent	GS	MP	FG	3FG	FT	O-D-R	PF	TP	A TO	S	В
UC RIVERSIDE		DNP									
at Brigham Young		DNT									
ARIZONA STATE		DNP									_
UT ARLINGTON		DNP									_
vs. Georgetown		DNT									
vs. Southern California		DNT									
LONG BEACH STATE											
at Michigan											_
CAL STATE FULLERTON											_
vs. Saint Mary's											
UC SAN DIEGO											
SAN DIEGO CHRISTIAN											
at UNLV											_
FRESNO STATE											_
NEVADA											
at Wyoming											
at New Mexico											_
UNLV											_
BOISE STATE											_
at Utah State											
NEW MEXICO											
at Colorado State											
at San Jose State											_
AIR FORCE											_
UTAH STATE											
at Fresno State											
at Boise State											_
SAN JOSE STATE											_
COLORADO STATE											_
at Nevada											

MISCELLANEOUS STATS/SAN DIEGO STATE RECORD Career 2021-22 Season SDSU W/L SDSU W/L Category Double-Figure Scoring 0-0 15-Point Games 0-0 Led SDSU in Scoring 0-0 Led SDSU in Rebounding 0-0

0-0

0-0

0-0

0-0

0-0

0-0

0-0

0-0

Consecutive Games	Current	Long
Consecutive Games Played	-	
Without Fouling Out	-	
Scoring A Point	-	
At Least One Three-Pointer	-	
One Turnover or Less		

Led SDSU in Assists

Multiple Three-Pointers

One Turnover or Less

MORHAR	CAREER	STATISTICS
--------	--------	-------------------

111011	IIIMIL &	WILFEL AL	MIIDII 45																
Year	G-GS	MinAvg.	FG-FGA	Pct.	3P-3PA	Pct.	FT-FTA	Pct.	OR	DR	Reb	Avg.	PF-D	AT	TO	BS	ST	Pts	Avg.
20-21	Redshirt																		
21-22	0-0	0-0.0	0-0	.000	0-0	.000	0-0	.000	0	0	0	0.0	0-0	0	0	0	0	0	0.0

Points

Season 9 vs. Southern California (11/26/21) 4 at Brigham Young (11/12/21)

areer 14 at Air Force (1/22/21)

Rebounds

Season 6 vs. Southern California (11/26/21) Career 7 vs. UC Irvine (11/27/20)

Assists

Season 1 at Brigham Young (11/12/21)
Career 3 vs. Pepperdine (12/6/20)
3 at UNLV (3/14/19)
3 at Utah State (2/26/19)
3 at Colorado State (2/12/19)

Field Goals

Season 4 vs. Southern California (11/26/21)
Career 5 at Air Force (1/22/21)

Field Goals Attempted

Season 7 vs. Southern California (11/26/21) Career 9 vs. UCLA (11/25/20) 9 at Brigham Young (11/9/19)

1 vs. Southern California (11/26/21)

Three-Point Field Goals

Season

Career 1 vs. Southern California (11/26/21)
1 vs. Nevada (1/7/21)
1 vs. Pepperdine (12/6/20)
1 vs. UNLV (1/26/19)
1 vs. New Mexico (1/15/19)

Three-Point FG Attempted

Season 1 vs. Southern California (11/26/21)
Career 3 vs. Pepperdine (12/6/20)

1 vs. Brown (12/29/18)

Free Throws

Season

Career 4 at Air Force (1/22/21) 4 vs. UC Irvine (11/27/20) 4 vs. Brown (12/29/18)

Free Throws Attempted

Season 3 vs. Georgetown (11/25/21) Career 8 vs. UC Irvine (11/27/20)

Steals

Season 2 vs. Southern California (11/26/21) 2 at Brigham Young (11/12/21)

Career 4 at Colorado State (2/12/19)

Blocked Shots

Season Career

2 vs. Nevada (1/9/20) 2 vs. Utah State (3/7/20) 2 at UNLV (3/14/19) 2 at Utah State (2/26/19) 2 vs. Air Force (1/30/19) 2 vs. CSUN (1/1/19)

Minutes Played

Season 20:48 vs. Southern California (11/26/21)
Career 26 vs. Pepperdine (12/6/20)
26 at Utah State (2/26/19)
26 vs. Nevada (2/20/19)



33 • AGUEK AROP

FORWARD ● 6-6 ● 220 ● SENIOR - 3L OMAHA, NEB. (OMAHA SOUTH HIGH) (ah-GWUK ah-ROPE)

Quick Hits

- Only Aztec in the last two years (2019-20 & 2020-21) to grab more offensive than defensive rebounds (56 offensive, 40 defensive).
- Grabbed 56 offensive rebounds in 496 minutes in the last two seasons, an average of 4.5 offensive boards per 40 minutes played.
- For his Aztec career, spanning 77 games, is the only player on the roster who has more offensive rebounds than defensive boards (98 offensive, 95 defensive).
- Named the 2016 Nebraska Gatorade Player of the Year after leading Omaha South Prep to a Class
 A state title and a 28-1 record as a junior in high school.

Season Highlights

- Made his season debut at Brigham Young (11/12) where he was 2-of-2 from the field (4 pts), grabbed three boards, had two steals and an assist.
- In the Paycom Wooden Legacy averaged 6.5 pts. 4.5 rebs. & 1.5 steals in 17.5 minutes & shot .600 from the floor, incl. his first 3-pointer in the last 15 appearances.

As a Junior in 2020-21

- Limited to 20 games, including earning his first seven career starts.
- In 9-of-20 games, totaled more offensive than defensive boards, including a season and career-high five offensive boards vs. San Jose State (2/8).
- For the second consecutive season grabbed more offensive (30) than defensive rebounds (16).
- Scored a career-high 14 points at Air Force (1/22) where he went 5-of-5 from the floor and 4-of-6 from the line.

As a Sophomore in 2019-20

- Due to injury was limited to 22 games, all off the bench.
- From the floor shot 50.0 percent (32-of-64).
- The only Aztec to record more offensive rebounds (26) than defensive boards (24).
- In 11-of-22 games he had either more offensive than defensive rebounds or the two stats were
 equal
- In the final six games of the season went 12-of-17 (70.6 percent) from the floor with 12 rebounds, seven on the offensive glass, four blocks and three steals in 12.4 minutes per game.

As a Freshman in 2018-19

- Made his collegiate debut in the opener vs. Arkansas Pine-Bluff grabbing 2 boards in nine minutes.
- Had at least one offensive rebound in 10-of-11 games to finish the season.
- Had 83 rebounds in just 453 minutes during the season (7.3 rebounds per 40 minutes).

7	2021	-22 t	AML	:-B	GAN	VF 21V	1151	177				
Opponent	GS	MP	FG	3FG	FT	O-D-R	PF	TP	Α	TO	s	В
<u>UC RIVERSIDE</u>		DNP										
at Brigham Young		13	2-2	0-0	0-0	1-2-3	3	4	1	0	2	0
ARIZONA STATE		6	0-1	0-1	0-0	2-0-2	0	0	0	2	0	0
UT ARLINGTON		DNP										
vs. Georgetown		14	2-3	0-0	0-3	2-1-3	0	4	0	1	1	0
vs. Southern California		21	4-7	1-1	0-0	3-3-6	4	9	0	0	2	0
LONG BEACH STATE												_
at Michigan												
CAL STATE FULLERTON												
vs. Saint Mary's												
UC SAN DIEGO												
SAN DIEGO CHRISTIAN												_
at UNLV												
FRESNO STATE												
NEVADA												
at Wyoming												
at New Mexico												
UNLV												
BOISE STATE												
at Utah State												
NEW MEXICO												_
at Colorado State												
at San Jose State												
AIR FORCE												
UTAH STATE												
at Fresno State												_
at Boise State												
SAN JOSE STATE												
COLORADO STATE												
at Nevada												_

MISCELLANEOUS STATS/SAN DIEGO STATE RECORD

2021-	22 Season		Career	
Category	Games	SDSU W/L	Games	SDSU W/L
Double-Figure Scoring	0	0-0	4	3-1
15-Point Games	0	0-0	0	0-0
Led SDSU in Scoring	0	0-0	0	0-0
Led SDSU in Rebounding	0	0-0	2	1-1
Led SDSU in Assists	0	0-0	3	2-1
Multiple Steals	2	0-2	7	4-3
One Turnover or Less	2	0-2	61	44-17

Consecutive Games	Current	Long
Consecutive Games Played	2	17
Without Fouling Out	75	75*
Scoring A Point	2	16
One Turnover or Less	2	12

* - Denotes an active streat

AROP CAREER STATISTICS

Year	G-GS	MinAvg.	FG-FGA	Pct.	3P-3PA	Pct.	FT-FTA	Pct.	OR	DR	Reb	Avg.	PF-D	AT	TO	BS	ST	Pts	Avg.
18-19	31-0	453-14.6	37-83	.446	3-15	.200	19-31	.613	34	49	83	2.7	48-1	30	26	18	17	96	3.1
19-20	22-0	218-9.9	32-64	.500	0-6	.000	5-8	.625	26	24	50	2.3	23-0	8	13	5	8	69	3.1
20-21	20-7	278-13.9	33-68	.485	2-13	.154	15-31	.484	30	16	46	2.3	45-0	13	18	3	14	83	4.2
21-22	4-0	53-13.3	8-13	.615	1-2	.500	0-3	.000	8	6	14	3.5	7-0	1	3	0	5	17	4.3
TOTAL	77-7	1,002-13.0	110-228	.482	6-36	.167	39-73	.534	98	95	193	2.5	123-1	52	60	26	44	265	3.4

SEASON/CAREER HIGHS Season Career Rebounds Season Career **Assists** Season Career **Field Goals** Career Field Goals Attempted Season Career **Three-Point Field Goals** Season Career **Three-Point FG Attempted** Career **Free Throws** Season Career **Free Throws Attempted** Season Career <u>Steals</u> Career **Blocked Shots** Season Career **Minutes Played** 1:19 vs. San Jose State (2/8/21) Career



42 • TRISTON BROUGHTON

GUARD ◆ 6-4 ◆ 190 ◆ SOPHOMORE - SQ LADERA RANCH, CALIF. (TESORO HIGH)

2020-21 - Mountain West Scholar-Athlete, Academic All-Mountain West

Quick Hits

- A non-scholarship player who is in his second season as an Aztec.
- Twin brother Tyler is a member of the San Diego State men's basketball team.
- A member of the 2019-20 practice squad, helping the team to a 30-2 record, its 12th MW crown and as high as a No. 4 ranking before ending the season at No. 6.

As A Freshman (2020-21 Season)

• Made his career debut vs. St. Katherine (12/2).

High School

- Named an All-Sea View League performer as a sophomore, junior and senior.
- Helped lead the team to the Sea View League championship as a senior (2018-19) averaging 17.0
 points, 6.0 rebounds and 4.0 assists per game.
- Competed in the CIF Southern Section playoffs in each of his three varsity seasons.
- Member of the championship team at the 2018 So Cal Elite Gary Raya Classic where he earned all-tournament honors.
- A three-year team captain.

	ZUZI	-22 0	AMI	C-D I-	UAN	VE 214	1191	IC			
Opponent	GS	MP	FG	3FG	FT	O-D-R	PF	TP	A TO	S	В
UC RIVERSIDE		DNP									_
at Brigham Young		DNT									_
ARIZONA STATE		DNP									
UT ARLINGTON		DNP									_
vs. Georgetown		DNT									
vs. Southern California		DNT									_
LONG BEACH STATE											_
at Michigan											
CAL STATE FULLERTON											_
vs. Saint Mary's											_
UC SAN DIEGO											_
SAN DIEGO CHRISTIAN											_
at UNLV											_
FRESNO STATE											_
NEVADA											_
at Wyoming											_
at New Mexico											_
UNLV											_
BOISE STATE											_
at Utah State											_
NEW MEXICO											_
at Colorado State											_
at San Jose State											
AIR FORCE											_
UTAH STATE											_
at Fresno State											_
at Boise State											
SAN JOSE STATE											_
COLORADO STATE											_
at Nevada											_

2021-22 GAME-RY-GAME STATISTICS

MISCELLANEOUS	STATS/SA	N DIEGO STAT	TE RECORD	
2021-2 Category	22 Season Games	SDSU W/L	Career Games	SDSU W/L
Double-Figure Scoring	0	0-0	0	0-0
15-Point Games	0	0-0	0	0-0
Led SDSU in Scoring	0	0-0	0	0-0
Led SDSU in Rebounding	0	0-0	0	0-0
Led SDSU in Assists	0	0-0	0	0-0
Multiple Three-Pointers	0	0-0	0	0-0
One Turnover or Less	0	0-0	3	3-0
Consecutive Games	Current	Long		
Consecutive Games Played	-	3		
Without Fouling Out	4	4*		
Scoring A Point	-			
At Least One Three-Pointer	-	<u>-</u>		
One Turnover or Less	4	4*		
* - Denotes an active streak				

TRISTON BROUGHTON CAREER STATISTICS

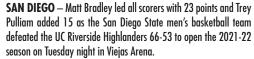
Year	G-GS	MinAvg.	FG-FGA	Pct.	3P-3PA	Pct.	FT-FTA	Pct.	OR	DR	Reb	Avg.	PF-D	AT	TO	BS	ST	Pts	Avg.
20-21	4-0	3-0.8	0-0	.000	0-0	.000	0-0	.000	0	0	0	0.0	0-0	0	0	0	0	0	0.0
21-22	0-0	0-0.0	0-0	.000	0-0	.000	0-0	.000	0	0	0	0.0	0-0	0	0	0	0	0	0.0
TOTAL	4-0	3-0.8	0-0	.000	0-0	.000	0-0	.000	0	0	0	0.0	0-0	0	0	0	0	0	0.0



GAME 1

San Diego State 66 UC Riverside 53

Nov. 9, 2021 | San Diego, Calif. Viejas Arena | Att: 11,729



"Obviously, it's a very good Riverside team and we knew this would be a test,"Aztecs coach Brian Dutcher said. "We prepared hard for it. They were good, but our defense over the years has been good and it was good again tonight. We knew they had to make a lot of threes to beat us. They caught us in some help situations where they kicked it out. They're well coached and they're disciplined, and they play the right way. We had enough grit and toughness about us to be productive at both ends of the floor. I thought Trey Pulliam did a good job getting to his mid-range game and Matt Bradley attacked the paint well. We played downhill against them and we weren't just stuck on the perimeter. We were aggressive getting downhill to the basket and I thought that helped us."

Bradley's 23 points are the most for an Aztecs (1-0) in his debut since Jerome Habel scored 23 against California on Nov. 18, 2006. Bradley has scored in double figures in 14 straight games.

San Diego State's win over UC Riverside (0-1) was its 12th in as many tries and is the second longest active winning streak for the program against any opponent. It is also the 16th straight victory against an in-state opponent, the 20th straight against a Big West fee and the ninth consecutive season opening win.

The lead changed five times in the first 13 minutes, but a layup by Keshad Johnson with 6:55 to go in the half gave San Diego State a 22-20 lead, one it would not relinquish. The Aztecs used a 10-0 run late in the half to build a double-digit lead and took a 40-30 advantage into halftime.

UC Riverside got the lead down to four points three times in the second half before the Aztecs put the game away and won by 13.

Pulliam reached double figure scoring for the fifth time in the last six games and Nathan Mensah added eight points, 10 rebounds and a pair of blocks. He has 102 blocks in his career and is now tied with Billy White for No. 8 on the program's career blocked shots list.

San Diego State next travels to Brigham Young for a Friday matchup with the Cougars in Provo. The tip is scheduled for 7 p.m. MT.

UC Riverside	FG	3FG	FT	R	F	TP	Α	TO	S	В	MP
Moorman II *	4-11	1-6	0-1	5	4	9	2	1	2	0	33
McRae *	6-10	0-0	1-1	4	2	13	1	_1_	0	0	26
Pullin *	3-8	1-3	2-2	5	2	9	4	5	0	0	37
Cameron *	1-7	0-4	2-2	4	4	4	1	3	1	0	33
Pickett *	2-3	2-2	1-2	4	4	7	1_	1_	2	0	36
Mading	1-3	1-3	0-0	0	0	3	0	1	0	0	6
Tattersall	1-4	1-4	1-1	1	2	4	_1_	_1_	1	0	12
Martinez	2-5	0-0	0-0	3	2	4	0	2	0	0	14
Elkaz	0-0	0-0	0-0	0	1	0	0	0	0	0	3
TEAM			0					0			
Totals 20-51	6-22	7-9	26	21	53	12	15	6	0	0	200
San Diego St		3FG	FT	R	F	TP	Α	TO	S	В	MP
Johnson *	2-4	0-1	0-3	2	2	4	0	2	1	0	18
Johnson * Mensah *	2-4 4-4	0-1 0-0	0-3 0-2	10	2	4 8	0	2	1	0	18 24
Johnson * Mensah * Seiko *	2-4	0-1	0-3	2 10 4	2	4 8 0	0	2 1 1	1	0	18 24 29
Johnson * Mensah * Seiko * Bradley *	2-4 4-4	0-1 0-0	0-3 0-2	10	1 1	4 8	0	2 1 1 3	1	0	18 24 29 33
Johnson * Mensah * Seiko *	2-4 4-4 0-2 8-13 7-16	0-1 0-0 0-2 0-0 1-3	0-3 0-2 0-0 7-9 0-0	2 10 4 2 4	2 1 1 1 3	4 8 0 23 15	0 2 1	2 1 1	1 0 1 0	0 2 0 1	18 24 29 33 31
Johnson * Mensah * Seiko * Bradley * Pulliam * Tomaic	2-4 4-4 0-2 8-13 7-16 1-3	0-1 0-0 0-2 0-0	0-3 0-2 0-0 7-9	2 10 4 2	2 1 1 1 3	4 8 0 23 15 4	0 2 1	2 1 1 3 2	1 0 1	0 2 0 1 0 3	18 24 29 33
Johnson * Mensah * Seiko * Bradley * Pulliam * Tomaic Butler	2-4 4-4 0-2 8-13 7-16	0-1 0-0 0-2 0-0 1-3	0-3 0-2 0-0 7-9 0-0	2 10 4 2 4 1	2 1 1 1 3	4 8 0 23 15	0 2 1 1	2 1 1 3 2	1 0 1 0	0 2 0 1	18 24 29 33 31
Johnson * Mensah * Seiko * Bradley * Pulliam * Tomaic	2-4 4-4 0-2 8-13 7-16 1-3	0-1 0-0 0-2 0-0 1-3 1-3	0-3 0-2 0-0 7-9 0-0 1-2	2 10 4 2 4	2 1 1 1 3	4 8 0 23 15 4	0 2 1 1 1	2 1 1 3 2	1 1 0 1 0	0 2 0 1 0 3	18 24 29 33 31 18
Johnson * Mensah * Seiko * Bradley * Pulliam * Tomaic Butler	2-4 4-4 0-2 8-13 7-16 1-3 0-1	0-1 0-0 0-2 0-0 1-3 1-3 0-0	0-3 0-2 0-0 7-9 0-0 1-2 5-6	2 10 4 2 4 1	2 1 1 1 3 1 3	4 8 0 23 15 4 5	0 2 1 1 1 1	2 1 3 2 1 2	1 1 0 1 0 0	0 2 0 1 0 3	18 24 29 33 31 18 16
Johnson	2-4 4-4 0-2 8-13 7-16 1-3 0-1	0-1 0-0 0-2 0-0 1-3 1-3 0-0	0-3 0-2 0-0 7-9 0-0 1-2 5-6 1-2	2 10 4 2 4 1 1	2 1 1 3 1 3	4 8 0 23 15 4 5	0 2 1 1 1 1 1 0	2 1 1 3 2 1 2 0	1 1 0 1 0 0 0	0 2 0 1 0 3 0	18 24 29 33 31 18 16
Johnson	2-4 4-4 0-2 8-13 7-16 1-3 0-1 0-1 1-4	0-1 0-0 0-2 0-0 1-3 1-3 0-0 0-1	0-3 0-2 0-0 7-9 0-0 1-2 5-6 1-2 4-5	2 10 4 2 4 1 1 2 6	2 1 1 1 3 1 3 1	4 8 0 23 15 4 5	0 2 1 1 1 1 1 0	2 1 1 3 2 1 2 0	1 0 1 0 0 0 0	0 2 0 1 0 3 0	18 24 29 33 31 18 16 10

Halftime: San Diego State 40, UC Riverside 30. FG%: San Diego State 46.9, UC Riverside 39.2. 3FG%: UC Riverside 27.3, San Diego State 18.2. FT%: UC Riverside 77.8, San Diego State 62.1. Officials: Tony Padilla. James Ford. Johnny Harrinaton. Technicals: none.



GAME 2

Brigham Young 66 San Diego State 60

Nov. 12, 2021 | Provo, Utah Marriott Center | Att.: 16,470

PROVO, Utah -- Aztec senior Nathan Mensah tied a career-high with 18 points and eight rebounds and classmate Trey Pulliam added 12 points and four assists but it was not enough as Brigham Young defeated San Diego State 66-60 on Friday evening.

"Well, obviously this is a major road game played in second game of the year," Aztec head coach Brian Dutcher said. "And I knew we weren't playing up to what we're going to be down this down the road, but I thought we competed hard enough to keep ourselves in the game and give ourselves a chance to win. We have to execute better at times. But I liked our grit. I liked our fight, like the way we got on the ball after loose balls, got on the floor, dove after it, and competed at a high level. Obviously, the keys of the game were trying to contain Barcello. He made the big basket at the end and to keep Lohner off the glass and he had the big tip and at the end. So we worked hard all game to prevent those things, but at the end those are the two players that made the plays that kind of sealed the victory for them."

In a closely contested game in which neither team led by more than six points, sophomore Keith Dinwiddie Jr. connected on a three-point field goal to give the Aztecs a 54-53 lead with 6:19 to play. It was San Diego State's final lead of th evening.

Brigham Young responded with an 8-2 run. Alex Barcello, who scored a team-high 17 points, scored six points during that spurt that put the Cougars up 61-56.

The Aztecs cut the deficit to three points on two occasions but was unable to draw any closer.

NATHAN CAN'T MISS

As previously mentioned, Nathan Mensah tied a career-high with 18 points on the strength of 6-of-7 shooting from the field. The senior is now 10-for-11 from the floor in his two games this season. He went 4-for-4 from the field in the season opener against UC Riverside.

DEFENSE RULES

San Diego State limited Brigham Young to 38.6 percent field goal shooting. It marked just the second time in the last 43 games (41-2) that the Aztecs have lost when limiting the opposition to 40 percent pr less from the field.

San Diego S	tate FG	3FG	FT	R	F	TP	Α	TO	S	В	MP
Johnson 3	* 1-4	0-1	1-2	6	_1_	3	0	3	0	0	19
Mensah '	* 6-7	0-0	6-12	8	4	18	0	2	0	_1_	23
Seiko ³	2-7	1-5	0-0	3	_1_	5	_1_	0	1	0	30
Bradley 3	4-11	0-2	0-0	3	3	8	2	2	0	0	23
Pulliam ³	5-14	1-6	1-2	3	3	12	4	0	0	0	36
Butler	2-5	0-1	0-1	1	5	4	0	2	2	0	13
Baker-Mazara	1-5	0-2	0-0	1	2	2	0	1	0	0	7
Tomaic	0-1	0-1	0-0	3	0	0	0	0	0	0	15
Diabate	0-1	0-0	1-2	3	1	1	0	0	0	0	10
Arop	2-2	0-0	0-0	3	3	4	1	0	2	0	12
Dinwiddie Jr.	1-4	1-4	0-0	0	0	3	1	0	1	0	11
TEAM				4				_1_			
Totals	24-61	3-22	9-19	38	23	60	9	11	6	1	200
Brigham You	ıng FG	3FG	FT	R	F	TP	A	TO	s	В	MP
George		3FG 0-1	FT 2-4	3		<u>TP</u>	A	1	0	B	
George					F	TP					MP
George '	1-3	0-1	2-4	3	F	<u>TP</u>	1	1	0	2	MP 17
George ' Lohner ' Baxter '	1-3 3-12	0-1 0-4	2-4 1-2	3	F 1 4	TP 4 7	1 0	1 2 0	0	2	MP 17 31
George Lohner Baxter Lucas	1-3 3-12 3-4	0-1 0-4 0-0	2-4 1-2 0-0	3 8 4	F 1 4 2	TP 4 7 6	0	1 2 0	0 0	2 0 1	MP 17 31 10
George Lohner Baxter Lucas	1-3 3-12 3-4 2-12	0-1 0-4 0-0 1-3	2-4 1-2 0-0 8-8	3 8 4 3 2 6	F 1 4 2 1 1	TP 4 7 6 13 17 8	1 0 1 5 3 0	1 2 0 1 3	0 0 0	2 0 1 0	MP 17 31 10 32
George Lohner Baxter Lucas Barcello	1-3 3-12 3-4 2-12 6-10	0-1 0-4 0-0 1-3 3-5	2-4 1-2 0-0 8-8 2-2	3 8 4 3	F 1 4 2 1	TP 4 7 6 13	1 0 1 5	1 2 0 1 3	0 0 0 0	2 0 1 0	MP 17 31 10 32 34
George Lohner Baxter Lucas Barcello Knight	* 1-3 * 3-12 * 3-4 * 2-12 * 6-10 3-7	0-1 0-4 0-0 1-3 3-5 0-2	2-4 1-2 0-0 8-8 2-2 2-4	3 8 4 3 2 6	F 1 4 2 1 1	TP 4 7 6 13 17 8	1 0 1 5 3 0	1 2 0 1 3	0 0 0 0 1	2 0 1 0 0	MP 17 31 10 32 34 24
George Lohner Baxter Lucas Barcello Knight Traore	* 1-3 * 3-12 * 3-4 * 2-12 * 6-10 3-7 4-6	0-1 0-4 0-0 1-3 3-5 0-2 0-0	2-4 1-2 0-0 8-8 2-2 2-4 1-1	3 8 4 3 2 6 8	F 1 4 2 1 1 1 3	TP 4 7 6 13 17 8 9	1 0 1 5 3 0	1 2 0 1 3 1 0	0 0 0 0 1	2 0 1 0 0	MP 17 31 10 32 34 24 27 14 7
George Lohner Baxter Lucas Barcello Knight Traore Knell	* 1-3 * 3-12 * 3-4 * 2-12 * 6-10 3-7 4-6 0-3	0-1 0-4 0-0 1-3 3-5 0-2 0-0	2-4 1-2 0-0 8-8 2-2 2-4 1-1 0-0	3 8 4 3 2 6 8	F 1 4 2 1 1 1 3 3	TP 4 7 6 13 17 8 9 0	1 0 1 5 3 0 2	1 2 0 1 3 1 0	0 0 0 0 1 0 0	2 0 1 0 0 1 0	MP 17 31 10 32 34 24 27
George Lohner Baxter Lucas Barcello Knight Traore Knell Johnson	* 1-3 * 3-12 * 3-4 * 2-12 * 6-10 3-7 4-6 0-3 0-0	0-1 0-4 0-0 1-3 3-5 0-2 0-0 0-3 0-0	2-4 1-2 0-0 8-8 2-2 2-4 1-1 0-0 2-2	3 8 4 3 2 6 8 2	F 1 4 2 1 1 1 3 3	TP 4 7 6 13 17 8 9 0 2	1 0 1 5 3 0 2 0	1 2 0 1 3 1 0	0 0 0 0 1 0 0 0	2 0 1 0 0 1 0 0	MP 17 31 10 32 34 24 27 14 7

Halftime: Brigham young 32, San Diego State 30. FG%: San Diego State 39.3, Brigham Young 38.6. 3FG%: Brigham Young 22.2, San Diego State 13.6. FT%: Brigham Young 78.3, San Diego State 47.4. Officials: David Hall, Eric Curry, Larry Spaulding. Technicals: none.



GAME 3 San Diego State 65 Arizona State 63

Nov. 18, 2021 | San Diego, Calif. Viejas Arena | Att.: 12,414

SAN DIEGO — Trey Pulliam made a go-ahead floater in the lane with 1:05 left and San Diego State held off Arizona State 65-63 Thursday night.

"All right. Good game. That's my statement," Aztec head coach Brian Dutcher said. "No, no, it was a hard-fought game. You know, I don't know if either team played up to what the coaches think their potential is, but both teams played hard and they competed at a high level. Sometimes that's enough and it was tonight. We competed and fought and toughed out a win. So we have lessons to learn, we'll get better, but it's an exciting way in front of a fantastic crowd. I forget what this crowd is like when you miss it for a whole year and then to get into the building and have this kind of Aztec support, I don't think anyone in the country has it like this. It was fantastic. You think the back-toback games, we had at BYU 20,000 and 12,000 plus here tonight. That's the kind of atmosphere any kid dreams to play in front of and you know, our team had it back-to-back games."

Lamont Butler scored 14 points for SDSU (2-1), which beat the Sun Devils (2-2) for the second straight year. Matt Bradley scored 12 and Keshad Johnson and Nathan Mensah had 10 each for the Aztecs.

Pulliam's floater gave the Aztecs a 64-63 lead.

ASU missed three 3-pointers in the final 16 seconds, including a desperation shot by Jamiya Neal with three seconds left, after Bradley made one of two free throws.

Marreon Jackson scored 16 and Kimani Lawrence had 14 points and 12 rebounds for ASU.

Arizona State took a 39-30 lead early in the second half before SDSU used a 12-0 run to take the lead. Butler and Adam Seiko had 3-pointers and Mensah a slam dunk after rebounding a missed free throw by Butler.

ASU worked the lead back to four before SDSU came back on 3-pointers by Butler and Seiko. ASU's last lead was 63-61 on Jackson's jumper with 1:43 left.

Both teams shot poorly. SDSU shot 39.2% while ASU shot 37.3%. ASU made only 6 of 28 3-pointers (21.4%) while SDSU made 6 of 21 (28.6%).

ASU led 30-28 at halftime.

Arizona State	FG	3FG	FT	R	F	TP	Α	TO.	S	В	MP
Graham *	3-8	0-2	0-4	4	4	6	1	2	0	2	26
Lawrence *	7-10	0-0	0-0	12	2	14	3	2	0	1	33
Horne *	3-8	1-5	2-2	_1_	4	9	0	2	0	0	25
Muhammad *	2-8	2-5	3-3	_1_	2	9	0	0	2	0	30
Jackson *	5-18	2-12	4-5	7	_1_	16	7	2	3	0	35
<u>Heath</u>	1-5	1-3	2-2	1	2	5	0	2	1_	0	14
Gaffney	0-0	0-0	0-0	_1_	4	0	_1_	1	2	_1_	19
Neal	1-2	0-1	2-2	_1_	_1_	4	_1_	0	0	0	17
Boakye	0-0	0-0	0-0	_1_	0	0	0	0	0	0	2
TEAM				2				0			
Totals	22-59	6-28	13-18	31	20	63	13	11	8	4	200
C D' C'		250				TD		το.			
San Diego Sto		3FG	FT_	R	<u>F_</u>	TP	A	TO_	<u> </u>	<u>B</u>	MP
Johnson *	4-6	0-2	2-2	3	3	10	2	1	1_		23
mensan	3-5	1-1	3-4	9	2	10	1	_1_	0	_1_	30
Bradley *	3-11	0-4	6-10	8	3	12	1	1	2	0	30
Pulliam *	1-5	0-1	2-4	6					1	0	31
Butler *					3	4	4	1			
	4-10	2-6	4-6	3	2	14	3	3	2	0	29
Seiko	2-4	2-4	4-6 0-0	3 1		14	3	3	2	0	29 22
Seiko Tomaic	2-4 1-2	2-4 1-1	4-6 0-0 0-0	3 1 1	2 1	14 6 3	3 0 0	3 0 1	1 0	0 0	29 22 11
Seiko Tomaic Baker-Mazara	2-4 1-2 1-4	2-4 1-1 0-1	4-6 0-0 0-0 2-2	3 1 1 2	2 1 1	14 6 3 4	3 0 0	3 0 1 0	2 1 0	0 0 0	29 22 11 11
Seiko Tomaic Baker-Mazara Diabate	2-4 1-2	2-4 1-1	4-6 0-0 0-0	3 1 1	2 1	14 6 3 4 0	3 0 0	3 0 1	1 0	0 0	29 22 11 11 4
Seiko Tomaic Baker-Mazara	2-4 1-2 1-4	2-4 1-1 0-1	4-6 0-0 0-0 2-2	3 1 1 2 0	2 1 1	14 6 3 4	3 0 0	3 0 1 0	2 1 0	0 0 0	29 22 11 11 4 3
Seiko Tomaic Baker-Mazara Diabate	2-4 1-2 1-4 0-2	2-4 1-1 0-1 0-0	4-6 0-0 0-0 2-2 0-0	3 1 1 2 0 0	2 1 1 1 0	14 6 3 4 0	3 0 0 0	3 0 1 0	2 1 0 1	0 0 0 1	29 22 11 11 4
Seiko Tomaic Baker-Mazara Diabate Dinwiddie Jr.	2-4 1-2 1-4 0-2 1-1	2-4 1-1 0-1 0-0 0-0	4-6 0-0 0-0 2-2 0-0 0-0	3 1 1 2 0 0 2 2	2 1 1 1 0	14 6 3 4 0 2	3 0 0 0 0	3 0 1 0 0	2 1 0 1 0	0 0 0 1 0	29 22 11 11 4 3
Seiko Tomaic Baker-Mazara Diabate Dinwiddie Jr. Arop	2-4 1-2 1-4 0-2 1-1	2-4 1-1 0-1 0-0 0-0	4-6 0-0 0-0 2-2 0-0 0-0	3 1 1 2 0 0	2 1 1 1 0	14 6 3 4 0 2	3 0 0 0 0	3 0 1 0 0 1 2	2 1 0 1 0	0 0 0 1 0	29 22 11 11 4 3

Halftime: Arizona State 30, San Diego State 28. FG%: San Diego State 39.2, Arizona State 37.3.
3FG%: San Diego State 28.6, Arizona State 21.4. FT%: Arizona State 72.2, San Diego State 67.9. Officials: Randy McCall. Chris Rastatter, Mike Reed. Technicals: Bradley (San Diego State).



GAME 4

San Diego State 68 UT Arlington 62

Nov. 20, 2021 | San Diego, Calif. Viejas Arena | Att.: 11,903

SAN DIEGO -- Senior Matt Bradley had 15 points and six rebounds and senior Trey Pulliam added 11 points as San Diego State defeated UT Arlington, 68-62, at Viejas Arena on Saturday night.

"We did everything we had to do to try to get them ready to play tonight," Aztec head coach Brian Dutcher said. "It's the first time in a long time where we've actually played live (at shootaround), because I didn't think they were engaged enough and mentally ready to play and that's on me. That's my job as the head coach. One of my job's is to get them ready to play and the other is to put them in a position to win and I have to do a better job of both. I always say it's better to learn in a win rather than a defeat, and that's what we did. We have a lot of lessons to learn."

The Aztecs (3-1) connected on 30-of-34 free throw attempts in the contest. The 30 makes were the most since March 1, 2006 and the 88.2 percent from the line on at least 30 attempts was its highest in the last 26 seasons.

The Mavs (1-4) kept the game close throughout, with San Diego State never building an advantage greater than 10 points.

The game was tied at 46 with 8:38 to play, when the Aztecs went on a 9-0 run. Nathan Mensah and Bradley combined for three free throws and Lamont Butler followed with a three-pointer in transition and Bradley capped the run with a trey of his own.

"We've just got to pay respects to Texas Arlington," senior guard Matt Bradley said. "They came in here and really battled. It was a battle from the start to the end and, I think it took certain plays for us to wake up. They were crashing the glass hard, something we've been working on throughout the season. And I think we've just got to continue to keep our mental (state) right, and just get better every day."

For the fourth game this season, San Diego State held its opponent to under 70 points, and less than 40 percent shooting from the floor. The Aztecs are 65-5 in the Dutcher era (since the start of the 2017-18 season) when they limit the opponents to less than 40 percent shooting and are 31-8 when they hold an opponent to between 60-69 points.

THE NOTE

San Diego State is now 35-1 the last 36 times it has attempted more free throws than its opponent.

UT Arling	ton	FG	3FG	FT	R	F	TP	Α	TO	S	В	MP
Ehiogu	*	0-3	0-0	0-0	_1	4	0	0	_1_	0	4	20
Young Jr.	*	0-6	0-1	0-0	10	0	0	3	_1_	2	0	26
Levi	*	2-8	0-0	1-4	4	2	5	4	2	2	0	32
Azore	*	5-16	0-2	5-7	2	5	15	0	4	1	0	37
Castro	*	7-15	3-7	0-0	5	1	17	2	3	1	1	35
Wilson		2-2	0-0	0-0	2	5	4	0	_1_	0	0	12
Hoiberg		3-6	2-3	0-0	2	2	8	_1_	0	0	0	19
Elame		5-8	0-1	1-2	3	4	11	0	1	0	0	11
Rojas		1-1	0-0	0-0	0	3	2	0	0	0	0	8
TEAM					5				0			
Totals		25-65	5-14	7-13	34	26	62	10	13	56	5	200
San Diego	Sta	te FG	3FG	FT	R	F	TP	Α	TO	s	В	MP
San Diego Johnson	Sta *	te FG 2-4	3FG 0-0	FT 4-4	R 7	F 2	<u>TP</u>	A 3	TO	S	B	MP 25
											B 1	
Johnson	*	2-4	0-0	4-4	7	2	8	3	0	0	1	25
Johnson Mensah	*	2-4 3-8	0-0 0-0	4-4 3-5	7 4	2	8 9	3 1	0 5	0	1 3	25 21
Johnson Mensah Bradley	*	2-4 3-8 3-9	0-0 0-0 2-5	4-4 3-5 7-7	7 4 6	3 3	8 9 15	3 1 3	0 5 2	0 0	1 3 0	25 21 33
Johnson Mensah Bradley Pulliam	* * *	2-4 3-8 3-9 2-6	0-0 0-0 2-5 2-2	4-4 3-5 7-7 5-5	7 4 6	2 3 3 4	8 9 15 11	3 1 3 2	0 5 2	0 0 0	1 3 0	25 21 33 31
Johnson Mensah Bradley Pulliam Butler	* * * * *	2-4 3-8 3-9 2-6 3-7	0-0 0-0 2-5 2-2 1-2	4-4 3-5 7-7 5-5 2-3	7 4 6 1 4	2 3 3 4 2	8 9 15 11 9	3 1 3 2 3	0 5 2 1 5	0 0 0 1 3	1 3 0 0	25 21 33 31 30
Johnson Mensah Bradley Pulliam Butler Seiko	* * * * *	2-4 3-8 3-9 2-6 3-7 0-4	0-0 0-0 2-5 2-2 1-2 0-3	4-4 3-5 7-7 5-5 2-3 2-2	7 4 6 1 4	2 3 3 4 2	8 9 15 11 9	3 1 3 2 3 0	0 5 2 1 5	0 0 0 1 3	1 3 0 0 0	25 21 33 31 30 16
Johnson Mensah Bradley Pulliam Butler Seiko Baker-Mazi	* * * *	2-4 3-8 3-9 2-6 3-7 0-4 0-3	0-0 0-0 2-5 2-2 1-2 0-3 0-1	4-4 3-5 7-7 5-5 2-3 2-2 2-2	7 4 6 1 4 1 0	2 3 3 4 2 0 2	8 9 15 11 9 2	3 1 3 2 3 0	0 5 2 1 5 0	0 0 0 1 3 0	1 3 0 0 0 0	25 21 33 31 30 16 10
Johnson Mensah Bradley Pulliam Butler Seiko Baker-Mazi	* * * *	2-4 3-8 3-9 2-6 3-7 0-4 0-3 2-2	0-0 0-0 2-5 2-2 1-2 0-3 0-1 0-0	4-4 3-5 7-7 5-5 2-3 2-2 2-2 5-6	7 4 6 1 4 1 0 4	2 3 3 4 2 0 2	8 9 15 11 9 2 2 9	3 1 3 2 3 0 1	0 5 2 1 5 0 1 3	0 0 0 1 3 0 0	1 3 0 0 0 0 0	25 21 33 31 30 16 10 22

Halftime: San Diego State 31, UT Arlington 28. FG%: UT Arlington 38.5, San Diego State 34.8. 3FG%: San Diego State 40.0, UT Arlington 35.7. FT%: San Diego State 88.2, UT Arlington 53.8. Officials: Tony Padilla, Glen Mayberry, Shawn Lehigh. Technicals: Johnson, Mensah (San Diego State); Wilson (UT Arlington).



GAME 5

San Diego State 73 Georgetown 56

Nov. 25, 2021 | Anaheim, Calif. Anaheim Arena | Att.: 1.402

ANAHEIM, Calif. — Matt Bradley scored 18 points, Lamont Butler added a career-high 16 and the San Diego State Aztecs used a 15-to-1 second half run to pull away from the Georgetown Hoyas and give head coach Brian Dutcher the 100th victory of his career in a 73-56 win in the semifinal game of the Paycom Wooden Legacy in Anaheim Arena.

Coach Dutcher reached the milestone in his 132nd game leading the Aztecs. In comparison, Aztec Hall of Fame coach Steve Fisher reached 100 victories at San Diego State in his 205th game on the Mesa.

San Diego State (4-1) shot a season-high 48.3 percent (29-of-60) from the floor which included seven three pointers. Butler was perfect from the field going 6-of-6, including three 3-pointers. He is the first Aztec in 26 seasons to be perfect from the field, sinking at least six field goals, three from the bonus distance.

The game went back and forth for the first 15 minutes. But tied at 28-28 and 4:07 to go before the intermission, the Aztecs went on a 12-4 run to close the half and take a 40-32 lead into the break. Four players contributed to the run with the last five coming from Adam Seiko, who hit a three at the buzzer. SDSU shot 54.8 percent in the first 20 minutes and had 12 assists on 17 made buckets.

The second half saw SDSU open with a 14-7 spurt to increase the advantage to 15 points, 54-39 with 15:14 to play. Butler contributed 10 points in the run. The game looked to be in hand, but the Hoyas made a run over the following five and a half minutes and cut the lead to 57-53 with 9:39 to play.

However, from there the vaunted Aztec defense took over. San Diego State did not surrender a field goal for the remainder of the game. The Hoyas (2-2) missed seven shots, SDSU forced them into seven turnovers and used a 15-1 run to blow the game open, en route to the 17-point victory.

San Diego State will play for the championship of the Paycom Wooden Legacy on Friday, Nov. 26 against Southern California. Tip is scheduled for 8:30 p.m. and the game will be broadcast on ESPN2.

Georgetov		FG	3FG	FT	R	F	TP	Α	TO	S	В	MP
<u>Ighoefe</u>	*	0-2	0-0	0-0	7	2	0	0	2	0	3	17
<u>Mohammed</u>	*	8-12	1-4	3-5	4	2	20	0	1	1_	0	32
Harris	*	8-17	1-6	2-2	2	3	19	3	4	2	0	35
Rice	*	2-9	2-7	2-3	4	2	8	0	0	0	1	29
Carey	*	0-7	0-2	4-4	9	1	4	3	2	1	0	32
Wilson		0-0	0-0	0-1	1	0	0	0	0	0	0	7
Billingsley		1-2	0-0	1-2	_1_	5	3	0	0	0	0	12
Riley		0-2	0-1	0-0	1	0	0	0	0	0	0	9
<u>Mutombo</u>		1-4	0-0	0-1	4	1	2	0	1	0	2	13
Beard		0-0	0-0	0-0	1	0	0	0	1	0	0	- 4
Holloway		0-2	0-0	0-0	1	5	0	0	3	_1_	0	9
Clark		0-0	0-0	0-0	_1_	0	0	0	1_	0	0	1
TEAM					2				0			
Totals		20-57	4-20	12-18	38	21	56	6	15	5	6	200
								-				
San Diego	Sto	ite FG	3FG	FT	R	F	TP	A	TO	s	В	MF
San Diego Johnson	*	1te FG 3-4	3FG 0-0	FT 2-3	R	F 2	TP 8	A	TO	S	0	MF 20
San Diego Johnson Mensah	*	3-4 1-5	3FG 0-0 0-0	FT 2-3 2-2	R 4 6	F 2 2	TP 8 4	A 0 0	10 1 2	S 0	0	MF 20 23
San Diego Johnson Mensah Bradley	*	3-4 1-5 7-16	3FG 0-0 0-0 1-5	FT 2-3 2-2 3-5	R 4 6 7	2 2 2	TP 8 4 18	A 0 0 3	1 2 4	\$ 0 1 0	0 4 1	MF 20 23
San Diego Johnson Mensah Bradley Pulliam	* * *	3-4 1-5 7-16 3-9	3FG 0-0 0-0 1-5 1-3	FT 2-3 2-2 3-5 0-2	R 4 6 7	2 2 2 2	TP 8 4 18 7	A 0 0 3 8	10 1 2 4	\$ 0 1 0 3	0 4 1	MF 20 23 31 35
San Diego Johnson Mensah Bradley Pulliam Butler	*	3-4 1-5 7-16 3-9 6-6	3FG 0-0 0-0 1-5 1-3 3-3	2-3 2-2 3-5 0-2 1-2	R 4 6 7 1 2	F 2 2 2 2 4	TP 8 4 18 7	A 0 0 3 8	1 2 4 1	\$ 0 1 0 3	0 4 1 1 0	20 23 33 35 20
San Diego Johnson Mensah Bradley Pulliam Butler Tomaic	* * *	3-4 1-5 7-16 3-9 6-6 0-3	3FG 0-0 0-0 1-5 1-3 3-3 0-3	2-3 2-2 3-5 0-2 1-2 0-0	R 4 6 7 1 2	F 2 2 2 2 4 0	TP 8 4 18 7 16 0	A 0 0 3 8 3 0	10 1 2 4 1 1 0	\$ 0 1 0 3 3	0 4 1 1 0	20 23 31 35 20
San Diego Johnson Mensah Bradley Pulliam Butler Tomaic Seiko	* * * *	3-4 1-5 7-16 3-9 6-6 0-3 2-2	3FG 0-0 0-0 1-5 1-3 3-3 0-3 1-1	2-3 2-2 3-5 0-2 1-2 0-0 0-0	R 4 6 7 1 2 1	F 2 2 2 2 4 0 1	TP 8 4 18 7 16 0 5	A 0 0 3 8 8 3 0 0 0	1 2 4 1 1 0	\$ 0 1 0 3 3 0	0 4 1 1 0 1	MF 20 23 31 35 20 10
San Diego Johnson Mensah Bradley Pulliam Butler Tomaic Seiko Dinwiddie Jr.	* * * *	3-4 1-5 7-16 3-9 6-6 0-3 2-2 1-3	3FG 0-0 0-0 1-5 1-3 3-3 0-3 1-1	FT 2-3 2-2 3-5 0-2 1-2 0-0 0-0 0-0	R 4 6 7 1 2 1 2	F 2 2 2 2 4 0 1 2	TP 8 4 18 7 16 0 5 3	A 0 0 3 8 3 0 0 0 0	1 2 4 1 1 0 0	\$ 0 1 0 3 3 0	0 4 1 1 0 1 0	20 23 3 3 20 10
San Diego Johnson Mensah Bradley Pulliam Butler Tomaic Seiko Dinwiddie Jr.	* * * *	3-4 1-5 7-16 3-9 6-6 0-3 2-2 1-3 4-7	3FG 0-0 0-0 1-5 1-3 3-3 0-3 1-1 1-1 0-0	FT 2-3 2-2 3-5 0-2 1-2 0-0 0-0 0-0 0-0	R 4 6 7 1 2 1 2 0 3	F 2 2 2 2 4 0 1 1 2 2 2	TP 8 4 18 7 16 0 5 3 8	A 0 0 3 8 3 0 0 0	TO 1 2 4 1 1 0 0 1	\$ 0 1 0 3 3 0 1 0 0 0	0 4 1 1 0 1 0 0	20 23 33 20 10 11
San Diego Johnson Mensah Bradley Pulliam Butler Tomaic Seiko Dinwiddie Jr. Diabate Baker-Maza	* * * *	3-4 1-5 7-16 3-9 6-6 0-3 2-2 1-3 4-7	3FG 0-0 1-5 1-3 3-3 0-3 1-1 1-1 0-0	FT 2-3 2-2 3-5 0-2 1-2 0-0 0-0 0-0 0-0 0-0	R 4 6 7 1 2 1 2 0 3	F 2 2 2 4 0 0 1 2 2 0	TP 8 4 18 7 16 0 5 3 8 0 0	A 0 0 3 8 3 0 0 0 0	10 1 2 4 1 1 0 0	\$ 0 1 0 3 3 0 1 0 0 0 0 0	0 4 1 1 0 1 0 0 0	20 23 3 3 20 10 11
San Diego Johnson Mensah Bradley Pulliam Butler Tomaic Seiko Dinwiddie Jr. Diabate Baker-Mazar	* * * *	3-4 1-5 7-16 3-9 6-6 0-3 2-2 1-3 4-7 0-1 2-3	3FG 0-0 1-5 1-3 3-3 0-3 1-1 1-1 0-0 0-0	FT 2-3 2-2 3-5 0-2 1-2 0-0 0-0 0-0 0-0 0-3	R 4 6 7 1 2 1 2 0 3 1 3	2 2 2 2 4 0 1 2 2 0 0	TP 8 4 18 7 16 0 5 3 8 0 4	A 0 0 3 8 3 0 0 0 0 0	10 1 2 4 1 1 0 0 1 1 1 0	\$ 0 1 0 3 3 0 1 0 0 0	0 4 1 1 0 1 0 0 0 0	MR 20 23 3 3 3 20 10 11 11 11
San Diego Johnson Mensah Bradley Pulliam Butler Tomaic Seiko Diinwiddie Jr Diabate Baker-Mazai Arop	* * * *	3-4 1-5 7-16 3-9 6-6 0-3 2-2 1-3 4-7 0-1 2-3 0-0	3FG 0-0 1-5 1-3 3-3 0-3 1-1 1-1 0-0 0-0 0-0	FT 2-3 2-2 3-5 0-2 1-2 0-0 0-0 0-0 0-3 0-0	R 4 6 7 1 2 1 2 0 3 1 3 0	F 2 2 2 4 0 1 2 2 0 0 0 0	TP 8 4 18 7 16 0 5 3 8 0 4 0	A 0 0 3 8 3 0 0 0 0 0 0	10 1 2 4 1 1 0 0 1 1 1 0	\$ 0 1 0 3 3 0 1 0 0 0 1 1 1 1	0 4 1 1 0 1 0 0 0 0	MR 20 23 3 3 3 3 3 3 2 0 1 0 1 1 1 1 1 1 1 1 1 1 1 1 1 1 1 1
San Diego Johnson Mensah Bradley Pulliam Butler Tomaic Seiko Dinwiddie Jr. Diabate Baker-Mazar	* * * *	3-4 1-5 7-16 3-9 6-6 0-3 2-2 1-3 4-7 0-1 2-3	3FG 0-0 1-5 1-3 3-3 0-3 1-1 1-1 0-0 0-0	FT 2-3 2-2 3-5 0-2 1-2 0-0 0-0 0-0 0-0 0-3	R 4 6 7 1 2 1 2 0 3 1 3	2 2 2 2 4 0 1 2 2 0 0	TP 8 4 18 7 16 0 5 3 8 0 4	A 0 0 3 8 3 0 0 0 0 0	10 1 2 4 1 1 0 0 1 1 1 0	\$ 0 1 0 3 3 0 1 0 0 0	0 4 1 1 0 1 0 0 0 0	MR 20 23 3 3 3 20 10 11 11 11

Halftime: San Diego State 40, Georgetown 32. FG%: San Diego State 48.3, Georgetown 35.1. 3FG%: San Diego State 43.8, Georgetown 20.0. FT%: Georgetown 66.7, San Diego State 47.1. Officials: Pat Driscoll, Darron George, Deron White. Technicals: none.



GAME 6

No. 24 Southern California 58 San Diego State 43

Nov. 26, 2021 | Anaheim, Calif. Anaheim Arena | Att.: 2,890

ANAHEIM, Calif. - Trey Pulliam scored 11 points, while Lamont Butler and Aguek Arop each had nine, but the No. 24 Southern California Trojans, were able to limit the San Diego State Aztecs to 32.1 percent shooting and defeated SDSU 58-43 in the championship game of the Paycom Wooden Legacy on Friday night.

Isaiah Mobley scored 18 points and had 12 rebounds, Drew Peterson added 16 points and Chevez Goodwin finished with 10 as the Trojans improved to 6-0. They held the Aztecs to just 15 points in the first half.

San Diego State (4-2) was held to its lowest-scoring opening half since 14 points against Air Force on Jan. 12, 2019.

The Aztecs had just one first-half assist on six made baskets, and seven total assists in the game. San Diego State also lost the rebounding battle, with USC pulling down 49 to SDSU's 33.

Both teams struggled to score before halftime, but the Trojans went on an 8-0 run in the final 5:29 to lead 22-15 at the break. San Diego State shot just 23.1% from the field in the first half, while USC was not much better at 33.3%.

USC started the second half on a 10-2 run to take a 32-17 lead with 15:56 remaining in the game. The Aztecs didn't reach the 20-point mark until a 3-pointer by Aguek Arop with 15:03 to play.

Boogie Ellis, who started the game leading USC in scoring at 17.0 points per game, was held to just two points on 1-of-6 shooting.

BIG PICTURE

Southern California FG 3FG

San Diego State: A three-game winning streak against Top 25 teams came to an end for the Aztecs, who face Long Beach State at home Tuesday before a trip to Ann Arbor to face No. 20 Michigan on Dec. 4. . San Diego State had a 10-2 record in neutral-site games before losing Friday.

Totals		18-56	3-17	4-11	33	21	43	7	6	5	3	200
TEAM					6				0			
Tomaic		0-3	0-1	0-0	0	_1_	0	_1_	0	0	0	8
Baker-Maza	ıra	0-1	0-1	0-0	0	1	0	0	0	0	0	6
<u>Diabate</u>		0-0	0-0	0-0	1	1	0	0	1	0	0	3
Arop		4-7	1-1	0-0	6	4	9	0	0	2	0	21
Dinwiddie J	r.	0-5	0-4	0-0	0	2	0	1	1	0	0	20
Butler	*	4-14	1-3	0-0	3	1	9	1	0	1	0	35
Pulliam	*	4-10	1-2	2-4	3	4	-11	1	3	1	0	34
Bradley	*	1-7	0-4	1-1	4	4	3	2	1	0	0	24
Mensah	*	4-6	0-0	0-3	7	2	8	0	0	1	3	27
Johnson	*	1-3	0-1	1-3	3	1	3	1	0	0	0	22
San Diego	Sto	ate FG	3FG	FT	R	F	TP	Α	TO	s	В	MP
Totals		24-57	4-14	6-18	49	16	58	10	8	4	7	200
TEAM					4				0			
Dixon-Wate	rs	0-2	0-1	0-1	3	2	0	1	0	0	0	10
Morgan		1-3	0-0	0-0	8	2	2	1	0	0	1	20
Agbonkpolo		1-3	0-1	0-0	1	1	2	0	2	0	1	12
Anderson	*	3-8	2-3	0-0	6	1	8	4	1	1	0	30
Peterson	*	6-10	1-2	3-3	6	3	16	3	3	2	1	36
Ellis	*	1-6	0-2	0-2	4	3	2	0	1	0	0	35
Mobley	*	7-19	1-5	3-8	12	2	18	1	0	1	2	37
Goodwin	*	5-6	0-0	0-4	5	2	10	0	1	0	2	19

FT R F TP A TO S

Halftime: Southern Caifornia 22, San Diego State 15. FG%: Southern Caifornia 42.1, San Diego State 32.1. 3FG%: Southern Caifornia 28.6, San Diego State 17.6. FT%: San Diego State 36.4, Southern California 33.3. Officials: Larry spaulding, Deron White, Chris Rastatter. Technicals:

SAN DIEGO STATE SCHEDULE/RESULTS

Record: 4-2 (Home: 3-0, Away: 0-1, Neutral: 1-1) **Mountain West: 0-0** (Home: 0-0, Away: 0-0)

	SDSU								San Diego State High		
<u>Date</u>	NR	Opponent		<u>U Result</u>	W-L	Record	MW	Scorer	Rebounder	Assists	<u>Attendance</u>
Nov. 9	rv/	UC RIVERSIDE	W	66-53	W1	1-0		Bradley - 23	Mensah - 10	Mensah - 2	11, 729
Nov. 12	rv/	at (rv/) Brigham Young	L	66-60	LI	1-1		Mensah - 18	Mensah - 8	Pulliam - 4	16,470
<u>Nov. 18</u>		ARIZONA STATE	W	65-63	W1	2-1		Butler - 14	Mensah - 9	Pulliam - 4	12,414
Nov. 22		TEXAS ARLINGTON	W	68-62	W2	3-1		Bradley - 15	Johnson - 7	Johnson, Bradley, Butler - 3	11,903
Nov. 25		#vs. Georgetown	W	73-56	W3	4-1		Bradley - 18	Bradley - 7	Pulliam - 8	1,402
Nov. 26		#vs. (24/25) Southern California	L	58-43	LI	4-2		Pulliam - 11	Mensah - 7	Bradley - 2	2,890
Nov. 30		LONG BEACH STATE									
Dec. 4		at Michigan									
Dec. 8		CAL STATE FULLERTON									
Dec. 17		^vs. Saint Mary's									
Dec. 22		UC SAN DIEGO									
Dec. 28		SAN DIEGO CHRISTIAN									
Jan. 1		*at UNLY									
Jan. 4		*FRESNO STATE									
Jan. 8		*NEVADA									
Jan. 11		*at Wyoming									
Jan. 15		*at New Mexico									
Jan. 18		*UNLY									
Jan. 22		*BOISE STATE									
Jan. 25		*at Utah State									
Feb. 1		*NEW MEXICO									
Feb. 5		*at Colorado State									
Feb. 8		*at San Jose State									
Feb. 12		*AIR FORCE									
Feb. 15		*UTAH STATE									
Feb. 19		*at Fresno State									
Feb. 22		*at Boise State									
Feb. 26		*SAN JOSE STATE									
March 1		*COLORADO STATE									
March 5		*at Nevada									
March 9		+Mountain West First Round									
March 10		+Mountain West Quarterfinal									
March 11		+Mountain West Semifinal									
March 12		+Mountain West Championship									
	homo gamo	# - Paycom Wooden Legacy (Angheim	Calif \ /	- Footprint Con	tor (Phoonix Ariz	\ * _ Mountai	n Wort Camo	ı - Mountain Wort M	lon's Rackothall Championship (Thom	nas & Mark Contor: Las Vogas Nova	da) CDCII ND -

Caps denotes home game. # - Paycom Wooden Legacy (Anaheim, Calif.). ^ - Footprint Center (Phoenix, Ariz.). * — Mountain West Game. + - Mountain West Men's Basketball Championship (Thomas & Mack Center; Las Vegas, Nevada). SDSU NR - San Diego State national ranking (Associated Press and USA Today coaches polls at game time). Time to the right of opponent name indicates time remaining on a game-winning shot. D - Indicates game played during the afternoon.

Record/Attendance Summary

	G	W-L	Total	Average	High
Home	3	3-0	36,046	12,015	12,414 vs. Arizona State (Nov. 18)
Mountain West	0	0-0	0	0	0
Away	1	0-1	16,470	16,470	16,470 at Brigham Young (Nov. 12)
Mountain West	0	0-0	0	0	0
Neutral	2	1-1	4,292	2,146	2,890 vs. Southern Califrnia (Nov. 26)
Total	6	4-2	56,808	9,468	16,470 at Brigham Young (Nov. 12)
Mountain West	0	0-0	0	0	0

Win	/Loss	Ma	rgin																									
	1	2	3	4	5	6	7	8	9	10	12	13	14	15	16	17	19	20	21	22	23	24	25	35	45	=<3	=<5	=<10
Win		1				1						1				1												
loss						1								- 1														

SEASON STATISTICS

Record: 4-2 (Home: 3-0, Away: 0-1, Neutral: 1-1)

							TOTAL			3-PTS						REBO	UNDS									
No.	Player	GP	GS	Min	Avg	FG	FGA	Pct	3FG	FGA	Pct	FT	FTA	Pct	Off	Def	Tot	Avg	PF	FO	Α	TO	Blk	Stl	Pts	Avg
03	BRADLEY, Matt	6	6	175	29.2	26	67	.388	3	20	.150	24	32	.750	5	25	30	5.0	16	0	12	13	2	3	79	13.2
04	PULLIAM, Trey	6	6	199	33.2	22	60	.367	6	17	.353	10	17	.588	1	17	18	3.0	19	0	20	8	1	6	60	10.0
05	BUTLER, Lamont	6	4	143	23.8	19	43	.442	7	15	.467	12	18	.667	0	14	14	2.3	17	1	11	13	0	11	57	9.5
31	MENSAH, Nathan	6	6	149	24.8	21	35	.600	1	1	1.000	14	28	.500	12	32	44	7.3	14	0	4	11	14	3	57	9.5
00	JOHNSON, Keshad	6	6	125	20.8	13	25	.520	0	5	.000	10	17	.588	8	17	25	4.2	- 11	0	6	7	2	2	36	6.0
33	AROP, Aguek	4	0	53	13.3	8	13	.615	1	2	.500	0	3	.000	8	6	14	3.5	7	0	1	3	0	5	17	4.3
02	SEIKO, Adam	5	2	108	21.6	6	19	.316	4	15	.267	2	2	1.000	0	11	11	2.2	4	0	2	1	0	3	18	3.6
23	TOMAIC, Joshua	6	0	83	13.8	4	14	.286	2	9	.222	6	8	.750	4	6	10	1.7	5	0	2	5	4	0	16	2.7
20	BAKER-MAZARA, Chad	6	0	54	9.0	3	18	.167	0	6	.000	8	9	.889	1	9	10	1.7	6	0	1	2	3	11	14	2.3
22	DIABATE, Tahirou	5	0	38	7.6	4	- 11	.364	0	1	.000	2	4	.500	2	7	9	1.8	6	0	0	2	1	0	10	2.0
10	DINWIDDIE, Keith	6	0	71	11.8	4	17	.235	3	- 11	.273	0	0	.000	0	2	2	0.3	5	0	2	3	0	2	- 11	1.8
14	ALGER, Cade	1	0	1	1.0	0	0	.000	0	0	.000	0	0	.000	0	0	0	0.0	0	0	0	0	0	11	0	0.0
21	BARNETT, Jared	1	0	1	1.0	0	1	.000	0	0	.000	0	0	.000	0	0	0	0.0	0	0	0	0	0	0	0	0.0
	TEAM														21	7	28	4.7	0			1			0	
	SAN DIEGO STATE	6				130	323	.402	27	102	.265	88	138	.638	62	153	215	35.8	110	1	61	69	27	37	375	62.5
	OPPONENTS	6				133	346	.384	29	116	.250	63	99	.636	69	151	220	36.7	122	4	63	73	26	30	358	59.7

SCORE BY PERIODS:	<u>l st</u>	<u>2nd</u>	<u>Total</u>
SAN DIEGO STATE	184	191	-375
OPPONENTS	174	184	-358

HOME/AWAY STATISTICS

Home: 3-0

							TOTAL			3-PTS						REBO	UNDS									
No.	Player	GP	GS	Min	Avg	FG	FGA	Pct	3FG	FGA	Pct	FT	FTA	Pct	Off	Def	Tot	Avg	PF	FO	Α	TO	Blk	Stl	Pts	Avg
03	BRADLEY, Matt	3	3	96	32.0	14	33	.424	2	9	.222	20	26	.769	3	13	16	5.3	7	0	5	6	1	3	50	16.7
04	PULLIAM, Trey	3	3	94	31.3	10	27	.370	3	6	.500	7	9	.778	1	10	11	3.7	10	0	7	4	0	2	30	10.0
05	BUTLER, Lamont	3	2	75	25.0	7	18	.389	3	8	.375	- 11	15	.733	0	8	8	2.7	7	0	7	10	0	5	28	9.3
31	MENSAH, Nathan	3	3	76	25.3	10	17	.588	1	1	1.000	6	- 11	.545	5	18	23	7.7	6	0	4	7	6	1	27	9.0
00	JOHNSON, Keshad	3	3	65	21.7	8	14	.571	0	3	.000	6	9	.667	5	7	12	4.0	7	0	5	3	2	2	22	7.3
23	TOMAIC, Joshua	3	0	50	16.7	4	7	.571	2	4	.500	6	8	.750	4	2	6	2.0	4	0	1	5	3	0	16	5.3
20	BAKER-MAZARA, Chad	3	0	35	11.7	2	11	.182	0	3	.000	8	9	.889	1	7	8	2.7	3	0	1	1	3	1	12	4.0
02	SEIKO, Adam	3	1	67	22.3	2	10	.200	2	9	.222	2	2	1.000	0	6	6	2.0	2	0	1	1	0	1	8	2.7
10	DINWIDDIE, Keith	3	0	22	7.3	2	5	.400	1	2	.500	0	0	.000	0	2	2	0.7	1	0	0	1	0	1	5	1.7
22	DIABATE, Tahirou	2	0	15	7.5	0	3	.000	0	1	.000	1	2	.500	0	2	2	1.0	2	0	0	0	1	0	1	0.5
33	AROP, Aguek	1	0	5	5.0	0	1	.000	0	1	.000	0	0	.000	2	0	2	2.0	0	0	0	2	0	0	0	0.0
	TEAM														7	2	9	3.0	0			0			0	
	SAN DIEGO STATE	3				59	146	.404	14	47	.298	67	91	.736	28	77	105	35.0	49	0	31	40	16	16	199	66.3
	OPPONENTS	3				67	175	.383	17	64	.266	27	40	.675	29	62	91	30.3	67	2	35	39	9	20	178	<u>59.3</u>

SCORE BY PERIODS:	<u>1 s t</u>	2nd	<u>Total</u>
SAN DIEGO STATE	99	100	-199
OPPONENTS	88	90	-178

Away/Neutral: 1-2 (Away: 0-1, Neutral: 1-1)

						TOTAL			3-PTS						REBO	UNDS									
No.	Player	GP GS	Min	Avg	FG	FGA	Pct	3FG	FGA	Pct	FT	FTA	Pct	Off	Def	Tot	Avg	PF	FO	Α	TO	Blk	Stl	Pts	Avg
31	MENSAH, Nathan	3 3	73	24.3	11	18	.611	0	0	.000	8	17	.471	7	14	21	7.0	8	0	0	4	8	2	30	10.0
04	PULLIAM, Trey	3 3	105	35.0	12	33	.364	3	11	.273	3	8	.375	0	7	7	2.3	9	0	13	4	1	4	30	10.0
03	BRADLEY, Matt	3 3	79	26.3	12	34	.353	1	- 11	.091	4	6	.667	2	12	14	4.7	9	0	7	7	1	0	29	9.7
05	BUTLER, Lamont	3 2	68	22.7	12	25	.480	4	7	.571	1	3	.333	0	6	6	2.0	10	1	4	3	0	6	29	9.7
33	AROP, Aguek	3 0	48	16.0	8	12	.667	1	1	1.000	0	3	.000	6	6	12	4.0	7	0	1	1	0	5	17	5.7
02	SEIKO, Adam	2 1	41	20.5	4	9	.444	2	6	.333	0	0	.000	0	5	5	2.5	2	0	1	0	0	2	10	5.0
00	JOHNSON, Keshad	3 3	60	20.0	5	11	.455	0	2	.000	4	8	.500	3	10	13	4.3	4	0	1	4	0	0	14	4.7
22	DIABATE, Tahirou	3 0	23	7.7	4	8	.500	0	0	.000	1	2	. 00	2	5	7	2.3	4	0	0	2	0	0	9	3.0
10	DINWIDDIE, Keith	3 0	49	16.3	2	12	.167	2	9	.222	0	0	.000	0	0	0	0.0	4	0	2	2	0	1	6	2.0
20	BAKER-MAZARA, Chad	3 0	19	6.3	1	7	.143	0	3	.000	0	0	.000	0	2	2	0.7	3	0	0	1	0	0	2	0.7
21	BARNETT, Jared	1 0	1	1.0	0	1	.000	0	0	.000	0	0	.000	0	0	0	0.0	0	0	0	0	0	0	0	0.0
14	ALGER, Cade	1 0	1	1.0	0	0	.000	0	0	.000	0	0	.000	0	0	0	0.0	0	0	0	0	0	1	0	0.0
23	TOMAIC, Joshua	3 0	33	11.0	0	7	.000	0	5	.000	0	0	.000	0	4	4	1.3	1	0	1	0	1	0	0	0.0
	TEAM													14	5	19	6.3	0			1_			0	
	SAN DIEGO STATE	3			71	177	.401	13	55	.236	21	47	.447	34	76	110	36.7	61	1	30	29	11	21	176	58.7
	OPPONENTS	3			66	171	.386	12	52	.231	36	59	.610	40	89	129	43.0	55	2	28	34	17	10	180	60.0

SCORE BY PERIODS:	<u>1 s t</u>	2nd	<u>Total</u>
SAN DIEGO STATE	85	91	-176
OPPONENTS	86	94	-180

WIN/LOSS STATISTICS

Wins: 4

						TOTAL			3-PTS						REBO	UNDS									
No.	Player	GP GS	Min	Avg	FG	FGA	Pct	3FG	FGA	Pct	FT	FTA	Pct	Off	Def	Tot	Avg	PF	FO	Α	TO	Blk	Stl	Pts	Avg
03	BRADLEY, Matt	4 4	127	31.8	21	49	.429	3	14	.214	23	31	.742	3	20	23	5.8	9	0	8	10	2	3	68	17.0
05	BUTLER, Lamont	4 3	95	23.8	13	24	.542	6	- 11	.545	12	17	.706	0	10	10	2.5	11	0	10	11	0	8	44	11.0
04	PULLIAM, Trey	4 4	129	32.2	13	36	.361	4	9	.444	7	- 11	.636	1	- 11	12	3.0	12	0	15	5	1	5	37	9.3
31	MENSAH, Nathan	4 4	99	24.8	- 11	22	.500	1	1	1.000	8	13	.615	7	22	29	7.3	8	0	4	9	10	2	31	7.8
00	JOHNSON, Keshad	4 4	85	21.3	- 11	18	.611	0	3	.000	8	12	.667	5	- 11	16	4.0	9	0	5	4	2	2	30	7.5
23	TOMAIC, Joshua	4 0	60	15.0	4	10	.400	2	7	.286	6	8	.750	4	3	7	1.8	4	0	1	5	4	0	16	4.0
02	SEIKO, Adam	4 1	77	19.3	4	12	.333	3	10	.300	2	2	1.000	0	8	8	2.0	3	0	1	1	0	2	13	3.3
20	BAKER-MAZARA, Chad	4 0	41	10.3	2	12	.167	0	3	.000	8	9	.889	1	8	9	2.3	3	0	1	1	3	1	12	3.0
22	DIABATE, Tahirou	3 0	26	8.7	4	10	.400	0	1	.000	1	2	.500	2	3	5	1.7	4	0	0	1	1	0	9	3.0
10	DINWIDDIE, Keith	4 0	40	10.0	3	8	.375	2	3	.667	0	0	.000	0	2	2	0.5	3	0	0	2	0	1	8	2.0
33	AROP, Aguek	2 0	19	9.5	2	4	.500	0	1	.000	0	3	.000	4	1	5	2.5	0	0	0	3	0	1	4	2.0
14	ALGER, Cade	1 0	1	1.0	0	0	.000	0	0	.000	0	0	.000	0	0	0	0.0	0	0	0	0	0	1	0	0.0
21	BARNETT, Jared	1 0	1	1.0	0	1	.000	0	0	.000	0	0	.000	0	0	0	0.0	0	0	0	0	0	0	0	0.0
	TEAM													12	6	18	4.5	0			0			0	
	SAN DIEGO STATE	4			88	206	.427	21	63	.333	75	108	.694	39	105	144	36.0	66	0	45	52	23	26	272	68.0
	OPPONENTS	4			87	232	.375	21	84	.250	39	58	.672	41	88	129	32.2	88	4	41	54	15	25	234	58.5

SCORE BY PERIODS:	<u>1 s t</u>	2nd	<u>Total</u>
SAN DIEGO STATE	139	133	-272
OPPONENTS	120	114	-234

Loses: 2

							TOTAL			3-PTS						REBO	UNDS									
No.	Player	GP	GS	Min	Avg	FG	FGA	Pct	3FG	FGA	Pct	FT	FTA	Pct	Off	Def	Tot	Avg	PF	FO	Α	TO	Blk	Stl	Pts	Avg
31	MENSAH, Nathan	2	2	50	25.0	10	13	.769	0	0	.000	6	15	.400	5	10	15	7.5	6	0	0	2	4	1	26	13.0
04	PULLIAM, Trey	2	2	70	35.0	9	24	.375	2	8	.250	3	6	.500	0	6	6	3.0	7	0	5	3	0	1	23	11.5
33	AROP, Aguek	2	0	34	17.0	6	9	.667	1	1	1.000	0	0	.000	4	5	9	4.5	7	0	1	0	0	4	13	6.5
05	BUTLER, Lamont	2	1	48	24.0	6	19	.316	1	4	.250	0	1	.000	0	4	4	2.0	6	1	1	2	0	3	13	6.5
03	BRADLEY, Matt	2	2	48	24.0	5	18	.278	0	6	.000	1	1	1.000	2	5	7	3.5	7	0	4	3	0	0	11	5.5
02	SEIKO, Adam	1	1	31	31.0	2	7	.286	1	5	.200	0	0	.000	0	3	3	3.0	1	0	1	0	0	1	5	5.0
00	JOHNSON, Keshad	2	2	40	20.0	2	7	.286	0	2	.000	2	5	.400	3	6	9	4.5	2	0	1	3	0	0	6	3.0
10	DINWIDDIE, Keith	2	0	31	15.5	1	9	.111	1	8	.125	0	0	.000	0	0	0	0.0	2	0	2	1	0	1	3	1.5
20	BAKER-MAZARA, Chad	2	0	13	6.5	1	6	.167	0	3	.000	0	0	.000	0	1	1	0.5	3	0	0	1	0	0	2	1.0
22	DIABATE, Tahirou	2	0	12	6.0	0	1	.000	0	0	.000	1	2	.500	0	4	4	2.0	2	0	0	1	0	0	1	0.5
23	TOMAIC, Joshua	2	0	23	11.5	0	4	.000	0	2	.000	0	0	.000	0	3	3	1.5	1	0	1	0	0	0	0	0.0
	TEAM														9	1	10	5.0	0			1			0	
	SAN DIEGO STATE	2				42	117	.359	6	39	.154	13	30	.433	23	48	71	35.5	44	1	16	17	4	11	103	51.5
	OPPONENTS	2				46	114	.404	8	32	.250	24	41	.585	28	63	91	45.5	34	0	22	19	11	5	124	62.0

SCORE BY PERIODS:	<u>1st</u>	2nd	<u>Total</u>
SAN DIEGO STATE	45	58	-103
OPPONENTS	54	70	-124

PAYCOM WOODEN LEGACY

Record: 1-1

						TOTAL			3-PTS						REBO	UNDS									
No.	Player	GP GS	Min	Avg	FG	FGA	Pct	3FG	FGA	Pct	FT	FTA	Pct	Off	Def	Tot	Avg	PF	FO	Α	TO	Blk	Stl	Pts	Avg
05	BUTLER, Lamont	2 2	55	27.5	10	20	.500	4	6	.667	1	2	.500	0	5	5	2.5	5	0	4	1	0	4	25	12.5
03	BRADLEY, Matt	2 2	56	28.0	8	23	.348	1	9	.111	4	6	.667	0	-11	_11_	5.5	6	0	5	5	1	0	21	10.5
04	PULLIAM, Trey	2 2	69	34.5	7	19	.368	2	5	.400	2	6	.333	0	4	4	2.0	6	0	9	4	1	4	18	9.0
33	AROP, Aguek	2 0	35	17.5	6	10	.600	1	1	1.000	0	3	.000	5	4	9	4.5	4	0	0	1	0	3	13	6.5
31	MENSAH, Nathan	2 2	50	25.0	5	11_	.455	0	0	.000	2	5	.400	3	10	13	6.5	4	0	0	2	7	2	12	6.0
00	JOHNSON, Keshad	2 2	42	21.0	4	7	.571	0	1	.000	3	6	.500	1	6	7	3.5	3	0	1	1	0	0	11	5.5
02	SEIKO, Adam	1 0	10	10.0	2	2	1.000	1	1	1.000	0	0	.000	0	2	2	2.0	1	0	0	0	0	1	5	5.0
22	DIABATE, Tahirou	2 0	13	6.5	4	7	.571	0	0	.000	0	0	.000	2	2	4	2.0	3	0	0	2	0	0	8	4.0
10	DINWIDDIE, Keith	2 0	38	19.0	1	8	.125	1	5	.200	0	0	.000	0	0	0	0.0	4	0	1	2	0	0	3	1.5
23	TOMAIC, Joshua	2 0	18	9.0	0	6	.000	0	4	.000	0	0	.000	0	1	1	0.5	1	0	1	0	1	0	0	0.0
21	BARNETT, Jared	1 0	1	1.0	0	1	.000	0	0	.000	0	0	.000	0	0	0	0.0	0	0	0	0	0	0	0	0.0
14	ALGER, Cade	1 0	1	1.0	0	0	.000	0	0	.000	0	0	.000	0	0	0	0.0	0	0	0	0	0	1	0	0.0
20	BAKER-MAZARA, Chad	2 0	12	6.0	0	2	.000	0	1	.000	0	0	.000	0	1	1	0.5	1	0	0	0	0	0	0	0.0
	TEAM													10	5	15	7.5	0			0			0	
	SAN DIEGO STATE	2			47	116	.405	10	33	.303	12	28	.429	21	51	72	36.0	38	0	21	18	10	15	116	58.0
	OPPONENTS	2			44	114	.386	8	34	.235	18	36	.500	27	60	87	43.5	37	2	16	23	13	9	114	57.0

SCORE BY PERIODS:	1 st	2nd	Total
SAN DIEGO STATE	55	61	-116
OPPONENTS	54	60	-114

2021-22 STATISTICS

TEAM GAME-BY-GAME

Opponent	Site/Date	FG-FGA	Pct	3P-3PA	Pct	FT-FTA	Pct	Off-Def	Tot	PF	AT	TO	ST	BS	1st-2nd	Pts
at SDSU	Н	23-49	.469	2-11	.182	18-29	.621	7-27	34	14	7	12	8	4	40-26	66
UC Riverside	11/25	20-51	.392	6-22	.273	7-9	.778	3-23	26	21	12	15	0	6	30-23	53
(rv/) SDSU	Α	26-61	.393	3-22	.136	9-19	.474	13-25	38	23	9	11	6	1	30-30	60
at (rv/) Brigham Young	11/12	22-57	.386	4-18	.222	18-23	.783	13-29	42	18	12	11	1	4	32-34	66
at SDSU	Н	20-51	.392	6-21	.286	19-28	.679	10-27	37	17	11	11	8	3	28-37	65
Arizona State	11/18	22-59	.373	6-28	.214	13-18	.722	9-22	31	20	13	11	8	4	30-33	63
at SDSU	Н	16-46	.348	6-15	.400	30-34	.882	11-23	34	18	13	17	4	5	31-37	68
UT Arlington	11/20	25-65	.385	5-14	.357	7-13	.538	17-17	34	26	10	13	6	5	28-34	62
SDSU	N	29-60	.483	7-16	.438	8-17	.471	11-28	39	17	14	12	10	7	40-33	73
vs. Georgetown	11/25	20-57	.351	4-20	.200	11-18	.667	12-26	38	21	6	15	5	6	32-24	56
SDSU	N	18-56	.321	3-17	.176	4-11	.364	10-23	33	21	7	6	5	3	15-28	43
vs. (24/25) Southern Californi	ia 11/26	24-57	.421	4-14	.286	6-18	.333	15-34	49	16	10	8	4	7	22-36	58

INDIVIDUAL GAME-BY-GAME (POINTS/REBOUNDS/ASSISTS)

	•	-		-	_		1.7	20			20	٠.	
	Keshad	Adam	Matt	Trey	Lamont	Keith	Cade	Chad	Jared	Tahirov	Joshua	Nathan	Aguek
Opponent	Johnson	Seiko	Bradley	Pulliam	Butler	Dinwiddie	Alger	Baker-Mazara		Diabate	Tomaić	Mensah	Arop
UC RIVERSIDE	4/2/0	0/4/1	23/2/1	15/4/1	5/1/1	0/0/0	CD	6/6/0	CD	1/2/0	4/1/1	8/10/2	CD
at (rv/) Brigham Young	3/6/0	5/3/1	8/3/2	12/3/4	4/1/0	3/0/1	CD	2/1/0	CD	1/3/0	0/3/0	18/8/0	4/3/1
ARIZONA STATE	10/3/2	6/1/0	12/8/1	4/6/4	14/3/3	2/0/0	CD	4/2/0	CD	0/0/0	3/1/0	10/9/1	0/2/0
Texas Arlington	8/7/3	2/1/0	15/6/3	11/1/2	9/4/3	3/2/0	CD	2/0/1	CD	CD	9/4/0	9/4/1	CD
vs. Georgetown#	8/4/0	5/2/0	18/7/3	7/1/8	16/2/3	3/0/0	0/0/0	0/1/0	0/0/0	8/3/0	0/1/0	4/6/0	4/3/0
vs. (24/25) Southern California#	3/3/1	INJ	3/4/2	11/3/1	9/3/1	0/0/1	CD	0/0/0	CD	0/1/0	0/0/1	8/7/0	9/6/0
LONG BEACH STATE													
at Michigan													
CAL STATE FULLERTON													
vs. Saint Mary's^													
UC SAN DIEGO													
SAN DIEGO CHRISTIAN													
at UNLV*													
FRESNO STATE*													

20

21

23

31

33

10

at Wyoming*
at New Mexico*

NEVADA*

UNLV*

 ${\bf BOISE\ STATE}^*$

at Utah State*
NEW MEXICO*

at Colorado State*

ui Colorado Jidie

at San Jose State*

AIR FORCE*

<u>UTAH STATE*</u>

at Fresno State*

at Boise State*

SAN JOSE STATE*

COLORADO STATE*

at Nevada*

Red indicates players started. CD — Did Not Play-Coach's Decision. DND - Did Not Dress. DNT - Did Not Travel. INJ — Did Not Play-Injured. SUSP - Suspension. Caps denotes home game. # - Anaheim Arena (Anaheim, Calif.). ^ - Footprint Center, (Phoenix, Ariz.).
* - Mountain West Game. ` - Mountain West Men's Basketball Championship (Thomas & Mack Center; Las Vegas, Nevada).

STARTING LINEUPS

F	F	G	G	G	W-L	Record As SDSU Starter	Season	Career*
Johnson	Mensah	Seiko	Bradley	Pulliam	1-1	Matt Bradley	4-2	4-2
Johnson	Mensah	Butler	Bradley	Pulliam	3-1	Lamont Butler	3-1	5-1
						Keshad Johnson	4-2	4-2
						Nathan Mensah	4-2	55-14
						Trey Pulliam	4-2	27-7
						Adam Seiko	1-1	5-4
						* - Aztec career		

2021-22 STATISTICS

INDIVIDUAL SUPERLATIVES

ategory	San Diego State	Opponent
oints Scored	23, Matt Bradley vs. UC Riverside (11-9-21)	20, Aminu Mohammed, Georgetown (11-25-21)
ield Goals	8, Matt Bradley vs. UC Riverside (11-9-21)	8 - two times; last Aminu Mohammed & Dante Harris, Georgetown (11-25-21)
ield Goals Attempted	16 - two times; last Matt Bradley vs. Georgetown (11-25-21)	19, Isaiah Mobley, Southern California (11-26-21)
lighest FG Percentage (min. 5 made)	.857 (6-7), Nathan Mensah at Brigham Young (11-12-21)	.700 (7-10), Kimani Lawrence, Arizona State (11-18-21)
lighest FG Percentage (min. 10 made)		
-Point Field Goals Made	3, Lamont Butler vs. Georgetown (11-25-21)	3 - two times, last: Pedro Castro, UT Arlington (11-20-21)
-Point Field Goals Attempted	6 - two times	12, Marreon Jackson, Arizona State (11-18-21)
-Point Field Goal Percentage (min. 4 made)		
-Point Field Goal Percentage (min. 5 made)		
ree Throws	7, Matt Bradley two times, last: vs. UT Arlington (11-20-21)	8, Te'Jon Lucas, Brigham Young (11-12-21)
ree Throws Attempted	12, Nathan Mensah at Brigham Young (11-12-21)	8 - two times; last Isaiah Mobley, Southern California (11-26-21)
ree Throw Percentage (min. 7 made)	100.0 (7-7), Matt Bradley vs. UT Arlington (11-20-21)	100.0 (8-8), 8, Te'Jon Lucas, Brigham Young (11-12-21)
ree Throw Percentage (min. 10 made)	·	
offensive Rebounds	4, Nathan Mensah at Brigham Young (11-12-21)	5 - three times
efensive Rebounds	9, Nathan Mensah vs. UC Riverside (11-9-21)	9, Isaiah Mobley, Southern California (11-26-21)
otal Rebounds	10, Nathan Mensah vs. UC Riverside (11-9-21)	12 - two times; last Isaiah Mobley, Southern California (11-26-21)
ssists	8, Trey Pulliam vs. Georgetown (11-25-21)	7, Marreon Jackson, Arizona State (11-18-21)
locked Shots	4, Nathan Mensah vs. Georgetown (11-25-21)	4, Kaodirichi Alobundu-Ehiogu, UT Arlington (11-20-21)
teals	3 - three times; last Lamont Butler & Trey Pulliam vs. Georgetown (11-25-21)	3, Marreon Jackson, Arizona State (11-18-21)
Ninutes Played	35:55, Trey Pulliam at Brigham Young (11-12-21)	37:11, Zyon Pullim, UC Riverside (11-9-21)

TEAM SUPERLATIVES

SDSU High	SDSU Low	Category	Opponent High	Opponent Low
73, Georgetown (11-25-21)	43, Southern California (11-26-21)	Points Scored	66, Brigham Young (11-12-21)	53, UC Riverside (11-9-21)
29, Georgetown (11-25-21)	16, UT Arlington (11-20-21)	Field Goals	26, UT Arlington (11-20-21)	20 - two times; last, Georgetown (11-25-21)
61, Brigham Young (11-12-21)	46, UT Arlington (11-20-21)	Field Goals Attempted	65, UT Arlington (11-20-21)	51, UC Riverside (11-9-21)
.483, Georgetown (11-25-21)	.348, UT Arlington (11-20-21)	FG Percentage	.421, Southern California (11-26-21)	.351, Georgetown (11-25-21)
7, Georgetown (11-25-21)	2, UC Riverside (11-9-21)	3-Point Field Goals Made	6 - two times, last Arizona State (11-18-21)	4 - three times; last, Southern California (11-26-21)
22, Brigham Young (11-12-21)	11, UC Riverside (11-9-21)	3-Point Field Goals Attempted	28, Arizona State (11-18-21)	14 - two times; last, Southern California (11-26-21)
.438, Georgetown (11-25-21)	.136, Brigham Young (11-12-21)	3-Point Field Goal Percentage	.392, UC Riverside (11-9-21)	.200, Georgetown (11-25-21)
30, UT Arlington (11-20-21)	4, Southern California (11-26-21)	Free Throws Made	18, Brigham Young (11-12-21)	6, Southern California (11-26-21)
34, UT Arlington (11-20-21)	11, Southern California (11-26-21)	Free Throws Attempted	18 - four times, last Southern California (11-26-21)	9, UC Riverside (11-9-21)
.882, UT Arlington (11-20-21)	.364, Southern California (11-26-21)	Free Throw Percentage	.783, Brigham Young (11-12-21)	.333, Southern California (11-26-21)
13, Brigham Young (11-12-21)	7, UC Riverside (11-9-21)	Offensive Rebounds	17, UT Arlington (11-20-21)	3, UC Riverside (11-9-21)
28, Georgetown (11-25-21)	23 - two times; last, Southern California (11-26-2	1) Defensive Rebounds	34, Southern California (11-26-21)	17, UT Arlington (11-20-21)
39, Georgetown (11-25-21)	33, Southern California (11-26-21)	Total Rebounds	49, Southern California (11-26-21)	26, UC Riverside (11-9-21)
23, Brigham Young (11-12-21)	14, UC Riverside (11-9-21)	Fouls	26, UT Arlington (11-20-21)	16, Southern California (11-26-21)
1, Brigham Young (11-12-21)	0 - five times; last, Southern California (11-2	6-21) Fouled Out	2 - two times; last, Georgetown (11-25-21)	0 - four times; last, Southern California (11-26-21)
14, Georgetown (11-25-21)	7 - two times; last, Southern California (11-2	6-21) Assists	13, Arizona State (11-18-21)	6, Georgetown (11-25-21)
17, UT Arlington (11-20-21)	6, Southern California (11-26-21)	Turnovers	17, UT Arlington (11-20-21)	8, Southern California (11-26-21)
8, UC Riverside (11-9-21)	1, Brigham Young (11-12-21)	Blocked Shots	7, Southern California (11-26-21)	0, UC Riverside (11-9-21)
10, Georgetown (11-25-21)	4 - two times, last: UT Arlington (11-20-21)	Steals	8, Arizona State (11-18-21)	1, Brigham Young (11-12-21)
40 (1st) - two times; last, Georgetown (11-25-21)	15 (1st), Southern California (11-26-21)	Points/Half	36 (2nd), Southern California (11-26-21)	22 (1st), Southern California (11-26-21)
.548 (1st), Georgetown (11-25-21)	.231 (1st), Southern California (11-26-21)	FG Percentage/Half	.519 (2nd), Southern California (11-26-21)	.273 (2nd), Georgetown (11-25-21)
4, Arizona State (11-18-21)	1, Southern California (11-26-21)	Double-Figure Scorers	3 - two times; last, Southern California (11-26-21)	1, UC Riverside (11-9-21)
+8, UC Riverside (11-9-21)	-16, Southern California (11-26-21)	Rebound Margin	+16, Southern California (11-26-21)	-8, UC Riverside (11-9-21)
+13, UC Riverside (11-9-21)	-7, Southern California (11-26-21)	Halftime Scoring Margin	+7, Southern California (11-26-21)	-10, UC Riverside, (11-9-21)

BIGGEST LEADS/TIME IN LEAD/SPECIALTY STATISTICS

				SDSU Big	Opp Big	l		SDSU in	Opp in		Pa	int	Off	TOs	2nd	Ch.	Be	nch
Date	Opponent	SD	SU Result	Lead	Lead	Ties	LC	Lead	Lead	Tied	SD	Орр	SD	Орр	SD	Орр	SD	Орр
Nov. 9	UC RIVERSIDE	W	66-53	13	5	5	6	! 30:29	5:49	3:42	24	22	17	11	12	5	16	11
Nov. 12	at Brigham Young	L	60-66	3	6	10	5	4:02	27:28	8:30	28	32	8	13	10	17	14	19
Nov. 18	ARIZONA STATE	W	65-63	7	9	6	10	23:48	13:06	3:06	28	24	17	8	7	16	15	9
Nov. 20	UT ARLINGTON	W	68-62	10	5	4	2	! 31:10	6:41	2:09	16	28	14	20	11	13	16	25
Nov. 25	vs. Georgetown#	W	73-56	18	4	6	4	! 29:03	5:17	5:40	32	22	18	8	14	10	20	5
Nov. 26	vs. Southern California#	L	43-58	6	17	1	3	11:28	27:58	0:34	26	32	6	6	7	18	9	4

Caps denotes home game. ! - Game in which San Diego State never trailed in the second half. D - Game what was played during the day. # - Paycom Wooden Legacy. @ - Foothill Center (Phoenix, Ariz.). * — Mountain West Game. ` - Mountain West Men's Basketball Championship (Thomas & Mack Center; Las Vegas, Nevada).

LARGEST SAN DIEGO STATE RUNS (all runs of at least 10-0)

Date	Opponent	Run	H Ti	me Elapsed	SDSU First Scored	Opponent Scored	SDSU FGM-A	SDSU 3FG-A	SDSU FTM-A	Opp. FGM-A	Opp. 3FG-A	Opp. FTM-A	San Diego State Points By:
Nov. 18	ARIZONA STATE	12-0	2nd	3:43	16:32	12:49	4-5	2-2	2-4	0-4	0-1	0-0	Butler 6, Seiko 3, Mensah 2, Pulliam 1
Nov. 25	vs. Georgetown#	10-0	2nd	1:45	16:43	14:58	4-6	2-2	0-0	0-1	0-0	0-0	Butler 8, Arop 2

Caps denotes home game. D - Game what was played during the day. # - Paycom Wooden Legacy. @ - Foothill Center (Phoenix, Ariz.). * — Mountain West Game. ` - Mountain West Men's Basketball Championship (Thomas & Mack Center; Las Vegas, Nevada).

LEADS AND DEFICITS SEASON MOUNTAIN WEST GAME

SDSU Biggest Halftime Lead 10, vs. UC Riverside (11-9-21)

SDSU Biggest Halftime Lead Lost none

SDSU Biggest Halftime Lead Lost in a Loss none

SDSU Biggest Halftime Deficit 7, vs. Southern California (11-26-21)

SDSU Biggest Halftime Deficit Overcome 2, vs. Arizona State (11-18-21)

SDSU Biggest Halftime Deficit Overcome for Victory 2, vs. Arizona State (11-18-21)

SDSU Biggest Lead 18, vs. Georgetown (11-25-21)

SDSU Biggest Lead Lost 7, vs. Arizona State (11-18-21)
SDSU Biggest Lead Lost in a Loss 6, vs. Southern California (11-26-21)

SDSU Biggest Deficit 17, vs. Southern California (11-26-21))

SDSU Biggest Deficit Overcome 9, vs. Arizona State (11-18-21)

SDSU Biggest Deficit Overcome in a Victory 9, vs. Arizona State (11-18-21)

MISCELLANEOUS STATISTICS

	SDSU Team	Leader		Games With					Double-Doubles	
SEASON	Points	Rebounds	Assists	10+ Pts	20+Pts	30+Pts	10+Rebs	10+Ast	Point/Reb.	Point/Ast.
Cade Alger										
Aguek Arop										
Chad Baker-Mazara										
Jared Barnett										
Matt Bradley	3	1	2	4	1					
Triston Broughton										
Tyler Broughton										
Lamont Butler	1		1	2						
Tahirou Diabate										
Keith Dinwiddie Jr.										
Che Evans										
Demarshay Johnson Jr.										
Keshad Johnson		1	1	1						
Jaedon LeDee										
Nathan Mensah	1	4	1	2			1			
Derek Morhar										
Trey Pulliam	1		3	4						
Adam Seiko										
Joshua Tomaić										
Max Wilson										

CAREER	SDSU Team	Leader		Games With					Double-Doubles-	
CAREER	Points	Rebounds	Assists	10+ Pts	20+Pts	30+Pts	10+Rebs	10+Ast	Point/Reb.	Point/Ast.
Cade Alger										
Aguek Arop		2	3	4						
Chad Baker-Mazara				5	2					
Jared Barnett										
Matt Bradley	3	1	2	82	24		3		3	
Triston Broughton										
Tyler Broughton										
Lamont Butler	1		1	7						
Tahirou Diabate				26	1		5		3	
Keith Dinwiddie Jr.				2						
Demarshay Johnson Jr.										
Keshad Johnson		1	1	3						
Jaedon LeDee										
Nathan Mensah	2	23	1	22			9		5	
Derek Morhar										
Trey Pulliam	1	1	23	12						
Adam Seiko				3						
Joshua Tomaic			1	3						
Max Wilson '										

DUNKS	Season	Gm. High
Keshad Johnson	5	3
Nathan Mensah	4	2
Tahirou Diabate	3	3
Aguek Arop	1	1
Chad Baker-Mazara	1	1
Lamont Butler	1	1
TOTAL	15	5
TOP SCORING PERFORMANCES		
Matt Bradley vs. UC Riverside (11-9-21)		22
Matt Bradley vs. Georgetown (22-25-21)		
Nathan Mensah at Brigham Young (11-12-21)		
Lamont Butler vs. Georgetown (11-25-21)		
Matt Bradley vs. UT Arlington (11-20-21)		
Trey Pulliam vs. UC Riverside (11-9-21)		
Lamont Butler vs. Arizona State (11-18-21)		
Matt Bradley vs. Arizona State (11-18-21)		
Trey Pulliam at Brigham Young (11-12-21)		
Trey Pulliam vs. Southern California (11-26-21)		
10) Tollian 13. 300morn Camornia (TT 20 21)		
TOP REBOUNDING PERFORMANCES		
Nathan Mensah vs. UC Riverside (11-9-21)		10
Nathan Mensah vs. Arizona State (11-18-21)		
Matt Bradley at Arizona State (11-18-21)		8
Nathan Mensah at Brigham Young (11-12-21)		
Nathan Mensah vs. Southern California (11-26-21)		7

Matt Bradley vs. Georgetown (11-25-21)7
Keshad Johnson vs. UT Arlington (11-20-21)
matt Bradley vs. UT Arlington (11-20-21)
Chad Baker-Mazara vs. UC Riverside (11-9-21)
Keshad Johnson at Brigham Young (11-12-21)6
TOP ASSISTS PERFORMANCES
Trey Pulliam vs. Georgetown (11-25-21)8
Trey Pulliam vs. Arizona State (11-18-21)4
Trey Pulliam at Brigham Young (11-12-21)4
TOP 3-POINT FG PERFORMANCES
Lamont Butler vs. Georgetown (11-25-21)
Matt Bradley vs. UT Arlington (11-20-21)2
Trey Pulliam vs. UT Arlington (11-20-21)
Lamont Butler vs. Arizona State (11-18-21)
Adam Seiko vs. Arizona State (11-18-21)
Additi Selko Vs. Arizona State (11-10-21)
TOR CTELLS REPEORIESINGS
TOP STEALS PERFORMANCES
Trey Pulliam vs. Georgetown (11-25-21)3
Lamont Butler vs. Georgetown (11-25-21)3
Lamont Butler vs. UT Arlington (11-20-21)3
GAMES MISSED
Tahirou Diabate
Aguek Arop1
TOTAL 2
IVINE

* conference game A conference tournament game red career high

#0 • KESHAD JOHNSON

	Season	Career
Points	10 vs. Arizona State, 11-18-21	15 vs. Wyoming*, 1-30-21
Rebounds	7 vs. UT Arlington, 11-20-21	13 vs. San Jose State*, 2-8-21
Assists	3 vs. UT Arlington, 11-20-21	3 - 2x; last vs. UT Arlington, 11-20-21
Steals	1- 2x; last vs. Arizona State, 11-18-21	3 vs. Texas Southern, 11-5-19
Blocked Shots	1 - 2x; last vs. UT Arlington, 11-20-21	2 vs. Saint Mary's, 12-22-20
Minutes	25:10 vs. UT Arlington, 11-20-21	25:10 vs. UT Arlington, 11-20-2121
10+ Scoring Games	1 time (1-0)	3 times (3-0)
10+ Rebounding Games		2 times (2-0)

#2 • ADAM SEIKO

	Season	Career
Points	6 vs. Arizona State, 11-18-21	14 at Air Force*, 1-22-21
Rebounds	4 vs. UC Riverside, 11-9-21	5 - 3x; last: vs. Boise State*, 2-25-21
Assists	1 - 2x; last at Brigham Young, 11-12-21	5 - 2x; last: vs. San Jose State*, 2-8-21
Steals	1- 2x; last vs. Arizona State, 11-18-21	3 vs. Jackson State, 11-27-18
Blocked Shots		1 at New Mexico*, 2-5-19
Minutes	30:14 at Brigham Young, 11-12-21	32:26 vs. Nevada*, 1-9-21
10+ Scoring Games	<u>, </u>	3 times (2-1)

#3 • MATT BRADLEY

	Season	Career
Points	23 vs. UC Riverside, 11-9-21	29 vs. Colorado\$, 2-13-21
Rebounds	8 vs. Arizona State, 11-18-21	10 - 3x; last: at Arizona State\$, 1-28-21
Assists	3 - 2x; last vs. Georgetown, 11-25-21	6 - 3x; last: vs. Stanford\$, 3-10-21
Steals	2 vs. Arizona State, 11-18-21	4 vs. Colorado\$, 2-13-21
Blocked Shots	1 - 2x; last vs. Georgetown, 11-25-21	2 - 2x; last vs. San Francisco\$, 12-5-18
Minutes	33:16 vs. UT Arlington, 11-20-21	42 vs. Washington\$, 1-11-20
20+ Scoring Games	1 time (1-0)	24 times (10-14)
10+ Scoring Games	4 time (4-0)	75 times (29-46)

#4 • TREY PULLIAM

	Season	Career
Points	15 vs. UC Riverside, 11-9-21	18 - 3x; last: vs. Boise State*, 2-25-21
Rebounds	6 vs. Arizona State, 11-18-21	6 vs. Arizona State, 11-18-21
Assists	8 vs. Georgetown, 11-25-21	8 - 2x; last vs. Georgetown, 11-25-21
Steals	3 vs. Georgetown, 11-25-21	4 vs. St. Katherine, 12-2-20
Blocked Shots	1 vs. Georgetown, 11-25-21	1 - 3x; last: vs. Georgetown, 11-25-21
Minutes	35:55 at Brigham Young, 11-12-21	35:55 at Brigham Young, 11-12-21
10+ Scoring Games	4 times (2-2)	12 times (10-2)

#5 • LAMONT BUTLER

	Season	Career
Points	16 vs. Georgetown, 11-25-21	16 vs. Georgetown, 11-25-21
Rebounds	4 vs. UT Arlington, 11-20-21	5 - 2x; last: vs. San Jose State*, 2-10-21
Assists	3 - 3x; last vs. Georgetown, 11-25-21	6 vs. Wyoming*, 1-28-21
Steals	3 - 2x; last vs. Georgetown, 11-25-21	5 at Utah State*, 1-16-21
Blocked Shots	· · · · · · · · · · · · · · · · · · ·	1 vs. Pepperdine, 12-6-20
Minutes	34:50 vs. Southern California, 11-26-21	34:50 vs. Southern California, 11-26-21
10+ Scoring Games	2 time (2-0)	7 times (6-1)

#10 • KEITH DINWIDDIE JR.

	Season	Career
Points	3 - 3x; last vs. Georgetown, 11-25-21	13 at Air Force*, 1-22-21
Rebounds	2 vs. UT Arlington, 11-20-21	2 vs. UT Arlington, 11-20-21
Assists	1 at Brigham Young, 11-12-21	2 at Air Force*, 1-22-21
Steals	1 - 2x; last at Brigham Young, 11-12-21	2 at Air Force*, 1-24-21
Blocked Shots		
Minutes	20:27 vs. Southern California, 11-26-21	20:27 vs. Southern California, 11-26-21
10+ Scoring Games		2 times (2-0)

#14 • CADE ALGER

	Season	Career	
Points		6 vs. Wyoming*, 1-30-21	
Rebounds		2 at Air Force*, 1-24-21	
Assists		·	
Steals			
Blocked Shots			
Minutes	0:56 vs. Georgetown, 11-25-21	4 vs. Saint Katherine, 12-2-20	

#20 • CHAD BAKER-MAZARA

	Season	Career
Points	6 vs. UC Riverside, 11-9-21	23 at Fordham#, 1-27-21
Rebounds	6 vs. UC Riverside, 11-9-21	6 - 3x; last vs. UC Riverside, 11-9-21
Assists	1 vs. UT Arlington, 11-20-21	5 vs. Rhode Island#, 1-20-21
Steals	1 vs. Arizona State, 11-18-21	3 - 3x; last vs. Richmond#, 3-4-21
Blocked Shots	1 - 3x; last vs. UT Arlington, 11-20-21	3, vs. Rhode Island#, 2-27-21
Minutes	14:23 vs. UC Riverside, 11-9-21	34 vs. Rhode Island#, 1-20-21
10+ Scoring Games	· · ·	5 times (4-1)

#21 • JARED BARNETT

	Season	Career
Points		2 - 3x; last: vs. San Jose State*, 2-8-21
Rebounds		1 - 2x; last: vs. San Jose State*, 2-8-21
Assists		1 - 6x; last: vs. Syracuse, 3-19-21
Steals		1 - 2x; last: vs. Wyoming*, 1-30-21
Blocked Shots		1 vs. Texas Southern, 11-5-19
Minutes	0:56 vs. Georgetown, 11-25-21	4 vs. San Diego Christian, 12-18-19
10+ Scoring Games		- · · · · · · · · · · · · · · · · · · ·

#22 • TAHIROU DIABATE

	Season	Career
Points Points	8 vs. Georgetown, 11-25-21	25 at Pepperdine@, 1-25-20
Rebounds	3 - 2x; last vs. Georgetown, 11-25-21	11 vs. Santa Clara@, 2-15-18
Assists	· · · · · · · · · · · · · · · · · · ·	2 - 2x; last: vs. Pacific@, 1-16-20
Steals		4 vs. Ball State@, 12-25-19
Blocked Shots	1 vs. UC Riverside, 11-9-21	4 - 2x; last: at Saint Mary's@, 1-30-20
Minutes	11:19 vs. Georgetown, 11-25-21	38 at Santa Clara@, 1-6-18
20+ Scoring Games	<u> </u>	1 time (0-1)
10+ Scoring Games		26 times (7-19)

#23 • JOSHUA TOMAIC

	Season	Career
Points	9 vs. UT Arlington, 11-20-21	12 vs. San Jose State*, 2-8-21
Rebounds	4 vs. UT Arlington, 11-20-21	8 vs. Catholic University+, 12-12-17
Assists	1 - 2x; last: vs Southern Cal, 11-26-21	3 vs. UC Irvine, 11-27-20
Steals	,	3 vs. Pepperdine, 12-6-20
Blocked Shots	3 vs. UC Riverside, 11-9-21	3 vs. UC Riverside, 11-9-21
Minutes	21:55 vs. UT Arlington, 11-20-21	25 vs. Minnesota+, 1-18-18
10+ Scoring Games		3 times (2-1)

#31 • NATHAN MENSAH

	Season	Career
Points	18 at Brigham Young, 11-12-21	18 - 2x; last at Brigham Young, 11-12-21
Rebounds	10 vs. UC Riverside, 11-9-21	15 at Arizona State, 12-10-20
Assists	2 vs. UC Riverside, 11-9-21	4 vs. San José State*, 3-2-19
Steals	1 - 3x; last vs. Southern Cal, 11-26-21	3 - 2x; last: vs. San Jose State*, 2-8-21
Blocked Shots	4 vs. Georgetown, 11-25-21	6 vs. Saint Mary's, 12-22-20
Minutes	30:29 vs. Arizona State, 11-18-21	32 vs. Utah State*, 2-9-19
10+ Scoring Games	2 time (1-1)	22 times (19-3)
10+ Rebounding Games	1 time (1-0)	10 times (10-0)
Double-Doubles		5 times (5-0)

#33 • AGUEK AROP

	Season	Career
Points	9, vs. Southern California, 11-26-21	14, at Air Force*, 1-22-21
Rebounds	6, vs. Southern California, 11-26-21	7 vs. UC Irvine, 11-27-20
Assists	1 at Brigham Young, 11-12-21	3 - 4x; last vs. Pepperdine, 12-6-20
Steals	2 - 2x; last vs. Southern Cal, 11-26-21	4, at Colorado State*, 2-12-19
Blocked Shots		2 - 6x; last: vs. Nevada*, 1-9-21
Minutes	20:48 vs. Southern California, 11-26-21	26 vs. (6/6) Nevada*, 2-20-19
10+ Scoring Games		4 times (3-1)

^{* -} Mountain West game; ^ - Mountain West Tournament game; + - at Maryland; # - at Duquesne; @ - at Portland;

^{\$ -} at California

MISCELLANEOUS STATISTICS

San Diego State's Record When...

	2021-22	Dutcher	SDSU	No.
Category Home	Season 3-0	Era 56-8	Streak Won 12	Note SDSU is 30-3 in its last 33 and 39-4 in its last 43 home games
Away	0-1	26-17	Lost 1	SDSU is 18-3 in its last 21 road games and 81-46 in its last 127 road games; Aztecs are 78-37 in last 115 road games vs. non-AP top 25 teams.
Neutral	1-1	17-8	Lost 1	Aztecs have won 50 of the last 75 games at neutral sites (50-25); Won three of last six meetings with AP Top 25 teams
Scoring First	4-2	70-16	Lost 1	SDSU is 187-50 in its last 237 games in which it has scored first. Last loss: vs. Southern California (11-26-21)
Opponent Scores First		30-17	Won 5	SDSU is 19-5 in its last 24 and 101-43 in its last 144 games in which the opponent has scored first
Leading at Half	3-0	86-11	Won 17	SDSU is 55-3 in its last 58 and 149-19 in its last 168 games when ahead at half; Last loss: at Utah State (1-16-21); 124-7 in last 131 at home when leading at half
Trailing at Half	1-2	12-20	Lost 1	SDSU is 17-31 the last 48 times trailing at the half and 43-60 since the start of '10-11
Tied at Half		1-2	Won 1	SDSU is 8-5 in last 13 games that have been tied at half
Leading with 5:00 Left	3-0	92-7	Won 19	Won 345 of last 357; 164-game winning streak snapped vs. Boise (2-27-16); Last loss before 164-game winning streak: at UW (1-9-10); 35-game streak snapped vs. CSU (1-2-21)
Trailing with 5:00 Left	1-1	5-23	Lost 1	SDSU is 12-66 in its last 78; Last win: vs. Arizona State (11-18-21)
Tied with 5:00 Left	0-1	3-3	Lost 2	SDSU is 6-6 in last 12 outinas
In Overtime		1-0	Won 4	SDSU is 22-2 in its last 24 in 0T; Last loss: at Cincinnati (12-17-14); Won last eight 0T home games
SDSU Outrebounds Opp.	3-0	69-9	Won 21	SDSU is 38-1 in its last 39, 100-16 in its last 116 and 210-35 in its last 245 games.
SDSU is Outrebounded	0-2	26-23	Lost 3	SDSU is 16-8 in its last 24 and 66-53 in its last 119 games when outrebounded; Last win: vs. Utah State (3-13-21)
SDSU Commits Fewer TOs	2-1	71-13	Lost 1	SDSU is 43-7 in its last 50 and 116-20 in its last 136 when committing fewer turnovers. Last loss: vs. Southern California (11-26-21)
Opp. Commits Fewer TOs	1-0 3-0	22-18 64-6	Won 6 Won 9	SDSU is 85-52 in its last 17 games when committing more turnovers; Last win: vs. UT Arlington (11-20-21) SDSU is 35-1 in its last 36 and 202-31 in its last 233 games in the category. Last loss: at Utah State (1-14-21)
SDSU More FT Attempts Opp. More FT Attempts	1-2	33-22	Lost 1	SDSU is 35-1 in its last 36 data 202-51 in its last 295 games in this category. Last noss: at oldat state (1-14-21) SDSU is 76-53 in its last 129 games in this category. Last win: vs. Georgetown (11-25-21)
Opp. More it Attempts	1-2	33-22	LUSI I	וו iii sus 127 yuiies iii iiiis kuiegui y. Lusi wiii. vs. veoilgelowii (11-23-21)
SDSU Shoots Better than Opp.	3-1	84-6	Won 2	SDSU is 56-2 in last 58; 86-6 in last 92; 246-16 in last 262 with higher FG pct. Last loss: at Brigham Young (11-12-21)
Opp. Shoots Better than SDSU	1-1	15-27	Lost 1	SDSU is 49-75 since the start of '10-11 when the opponent has a higher FG pct.; Last win: vs. UT Arlington (11-20-21)
SDSU Shoots 50% or Better		37-1	Won 25	70-game win streak snapped at California (12-8-18). Won 85 straight at home when FG pct. >= 50.0 pct. (last loss: UNLV, 1-26-02)
SDSU Shoots Between 40-50%	2-0	45-15	Won 7	Since March 3, 2010, SDSU is 140-33 overall and 74-10 at home
SDSU Shoots 40% or Less	2-2	18-17	Lost 1	SDSU is 137-24 when shooting 38.9 pct. or better (since Jan. 31, 2015); SDSU is 107-8 since Feb. 22, 2012, at home when shooting at least 38.9 pct.
a al				
Opp. Shoots 50% or Better		2-11	Lost 1	Last win: at Air Force (1-22-21)
Opp. Shoots Between 40-50%	4-1	32-17 66-5	Lost 1 Won 3	Last loss: at Southern California (11-26-21); Last win: vs. Wyoming (3-11-21) SDSU is 44-2 in last 46; 275-35 in last 310 times the opponent has shot 40 pct. or less; Last loss: at Brigham Young (11-12-21)
Opp. Shoots 40% or Less	4-1	00-3	WOII 3	1) B 44-Z III IBI 40; Z/3-33 III IBI 31V IIIIRES THE OPPOINEIII IBIS SHOI 4V PCI. OT IESS, LESI IBIS HOI, Z/3-33 III IBI J 1-1Z-ZI
SDSU Bench Outscores Opp.	3-1	59-12	Lost 1	SDSU is 38-4 in its last 42 and 186-36 in this category since the beginning of the 2010-11 season; Aztecs are 154-32 in last 186 games
Opp. Bench Outscores SDSU	1-1	39-20	Won 1	SDSU is 95-54 in this category since the beginning of the 2010-11 season
SDSU Scores Less Than 60	0-1	1-10	Lost 4	SDSU is 24-38 in its last 62 games when scoring less than 60 points; Last win: vs. San Jose State (12-8-19)
SDSU Scores At Least 60 & Less Than 70		27-15	Won 2	SDSU is 83-38 in its last 121 games. Last loss: at Brigham Young (11-12-21)
SDSU Scores Between 70-79	1-0	33-5	Won 20	SDSU is 35-5 in last 40, 122-13 in its last 135 when scoring 70-79. Last loss: vs. Fresno State (3-6-19); 40-3 at home in last 43
SDSU Scores Between 80-89		25-3	Won 18	SDSU is 46-5 in its last 51 games when scoring between 80-89 points
SDSU Scores Between 90-99 SDSU Scores 100+		13-0 1-0	Won 28 Won 27	The Aztecs have won 28 straight games and are 38-2 since 1999-2000 when scoring 90+ points The Aztecs have won 27 straight games when reaching triple digits. SDSU is 4-0 in games where it has scored 100+ points since the 1999-2000 season.
2D20 20162 100+		1-0	WOII Z7	THE AZIELS HAVE WOIL 27 SITUIGHT QUINES WHEN TEACHING HTIPIE AUGINS. 2020 IS 4-0 III QUINES WHENE II HAS SCORE TOO+ DOWN SINCE THE 1777-2000 SEASON.
Opp. Scores Less Than 60	1-1	52-3	Lost 1	SDSU is 54-3 in its last 57 games in the category and 176-16 in the last 192 games; Last loss: vs. Southern California (11-26-21)
				SDSU is 131-4 the last 135 home games when holding the opponent to 60 points or less
Opp. Scores Less Than 50		9-0	Won 13	SDSU is 62-3 in last 65 in this category (losses: at UW, 12-7-14; vs. Wyo., 3-14-15; Little Rock, 11-21-15)
Opp. Scores Between 50-59	2-1	44-3	Lost 1	SDSU is 44-3 in its last 47 games and 84-11 in last 95 games in this category; 73-2 in last 75 home games
Opp. Scores Between 60-69	2-1	31-8	Won 2	SDSU is 14-2 in last 16 games; 86-30 in the category since the start of 2010-11.
Opp. Scores Between 70-79		15-9	Lost 1	SDSU is 31-30 in its last 61 games when allowing between 70-79 points
Opp. Scores Between 80-89		1-10	Lost 4	SDSU is 3-15 since the beginning of the 2010-11 season in this category.
Opp. Scores Between 90-99 Opp. Scores 100+		0-3	Lost 3	SDSU snapped a 24-game losing streak in the category by winning at TCU (3-3-12)
Opp. Stores 100+			Lost 9	The Aztecs are 0-3 in this category since the 1999-2000 season.
Wearing Black		33-20	Won 4	SDSU is 19-3 in last 22 and 76-51 in its last 127 in the black uniforms; Last worn at home: vs. UNLV (2-22-20)
Wearing Alternate Black (Red Writin	ng) 0-1	13-2	Lost 1	Worn at San Diego, vs. Creighton, at CSU, at USU, at WYO, at Fresno State, at UNLY, at UNM, at AFA at Boise State, vs. UNLY, at NEV, at ASU, vs. SMC
Wearing Red		2-0	Won 3	Aztecs are 17-5 in their last 22 when wearing red since the start of 2010-11; Last worn: vs. Nevada (1-18-20)
Wearing White	3-1	60-12	Lost 1	31-3 in last 34; Last wore on the road at Fresno State (2-20-21); Last neutral: vs. Southern California (11-26-21); 15-game win streak ended vs. Utah State (3-7-20)
Wearing Retro White		3-1	Won 2	Wore vs. USD and vs. No. 2/3 Kansas in 2015-16; vs. Alabama State, Wyoming, Air Force in 2016-17; vs. Georgia and California, USU, CSU in 2017-18
Wearing Retro White Shorts		7-0	Won 7	Debuted vs. Colorado State (1-4-21)
Wearing Camouflage			Lost 1	SDSU lost to No. 9/9 Syracuse (11-11-12) Uniforms made its debut vs. USD (12-15-12); Also worn against UNLY (1-16-13), FS (2-9-13), BSU (3-13-13)
Wearing Pewter Gray Wearing Turquoise	1-0	5-0	Won 2 Won 8	Uniforms made its debut vs. Bakersfield (11-20-14); Also worn against UNLY (1-16-13), FS (2-9-13), BSU (3-13-13) Made its debut vs. Bakersfield (11-20-14); Also vs. SD Christian (11-18-15), vs. Savannah St. (11-28-16), vs. McNeese (11-17-17), Jackson St. (11-27-18),
wearing for quoise	1-0	3-0	WUII O	Tennessee State (11-25-19), UC Irvine (11-27-20), UT Arlington (11-20-21)
				termosec state (11 25 17), SC in time (11 27 20), St in mington (11 20 21)
On Monday		4-1	Won 3	Aztecs are 16-3 on Monday since the beginning of 2010-11. Last loss: vs. (1/1) Duke (11-19-18)
On Tuesday	1-0	17-5	Won 7	SDSU is 49-12 in its last 61 games played on Tuesday. Last loss: at Utah State (2-26-19)
On Wednesday		18-5	Won 11	SDSU is 33-9 in last 42 and 63-17 in its last 80 games played on Wednesday
On Thursday	2-0	15-2	Won 6	Aztecs played just 39 Thursday games since the start of the 2010-11 season.
On Friday	0-2	11-4	Lost 3	SDSU is 33-9 in its last 42 games played on the day
On Saturday	1-0	29-15	Won 5	SDSU is 83-39 in its last 122 games played on Saturday. Seven-game win streak snapped vs. UNLV (2-22-20)
On Sunday		6-1	Won 6	The Aztecs have played only 27 Sunday games since the beginning of the 2010-11 campaign (19-8)
In November	4-2	24-6	Lost 1	SDSU is 58-15 in November since the beginning of the 2010-11 campaign
In December	4-7	15-6	Won 1	The Aztecs are 59-15 in their last 74 games played in December. Last loss: vs. Brigham Young (12-18-20)
In January		24-10	Won 4	SDSU is 52-17 in last 69 and 68-21 in last 89 January games
In February		24-5	Won 8	SDSU is 51-18 in its last 69 games played during the month
In March		13-6	Lost 1	The Aztecs are 59-23 in their last 82 March games