IEGO STATE BASKETB

15 NCAA Tournament Appearances (8 times in last 12 years) • Record 14-Time Mountain West Conference Champion

Contacts: Mike May, Senior Associate AD of Communications and Media Relations (e-mail: mmay@sdsu.edu) • Richard Stern, Assistant Media Relations Director (e-mail: rstern@sdsu.edu)

LIVE COVERAGE

TV/Stream: CBS Sports Network

Dave Ryan (play-by-play) Bob Wenzel (analyst) Jason Lewis (producer)



Aztec Radio Network: 101.5 KGB | XTRA 1360

(pregame starts at 5:30 p.m. PT) Ted Letiner (play-by-play) Jon Schaeffer (pre-half-post)



101 KGB

Live Stats: GoAztecs.com

SCHEDULE / RESULTS

Record: 10-4 | Home: 7-1, Away: 1-2, Neutral: 2-1 MW Record: 2-1 | Home: 1-1, Away: 1-0

Date	SDSU	Орр.	Opponent (TV/Stream)	Tim
<u>N.9</u>	rv/		UC RIVERSIDE (YurView)	

Date	SDSU	Орр.	Opponent (TV/Stream)	Time/Results
<u>N.9</u>	rv/		UC RIVERSIDE (YurView)	W, 66-53
N.12	rv/	rv/	at Brigham Young (BYUtv)	L, 60-66
<u>N.18</u>			ARIZONA STATE (CBSSN)	W, 65-63
N.20			UT ARLINGTON (YurView)	W, 68-62
N.25			^vs. Georgetown (ESPN2)	W, 73-56
N.26		24/25	^vs. Southern California (ESPN2)	L, 43-58
N.30			LONG BEACH STATE (Stadium)	W, 72-47
D.4		24/24	at Michigan (CBS)	L, 58-72
D.8			CAL STATE FULLERTON (YurView)	W, 66-56
D.17		/rv	#vs. Saint Mary's (FloSports)	W, 63-53
D.22			UC SAN DIEGO (Stadium)	W, 78-57
D.28			SAN DIEGO CHRISTIAN (YurView)	Canceled
J.1			*at UNLV (CBS)	W, 66-55
J.5			*FRESNO STATE (FS1)	Postponed
J.8		20/19		W, 79-49
J.12	rv/		*at Wyoming (CBSSN)	
J.15			*at New Mexico (CBSSN)	
J.22		/rv		
J.24		•	*UNLV (CBSSN)	
J.26			*at Utah State (FS1)	
J.31			*NEW MEXICO (FS1)	
F.4			*at Colorado State (FS1)	
F.9			*at San Jose State (CBSSN)	•
F.12			*AIR FORCE (CBSSN)	
F.15			*UTAH STATE (CBSSN)	
F.19			*at Fresno State (CBSSN)	
F.22			*at Boise State (CBSSN)	
F.25			*SAN JOSE STATE (FS1)	8 p.m. PT
M.1				7:30 p.m. PT
M.5			*at Nevada (CBSSN)	7:30 p.m. PT
M.9			+MWT First Round (MWN)	
M.10			+MWT Quarterfinal (CBSSN)	TBA
M.11			+MWT Semifinal (CBSSN)	TBA
M.12			+MWT Championship (CBS)	TBA
4 0	w I		1 : 61/1	

^ - Paycom Wooden Legacy (Anaheim, Calif.). # - Jerry Colangelo Classic (Phoenix, Ariz.).

+ - MW Tournament (Thomas & Mack Center, Las Veaas Nev.) - Mountain West Game.

GAME 15

UNLV RUNNIN' REBELS (11-8, 3-3 MW) of SAN DIEGO STATE AZTECS (10-4, 2-1 MW)

Mon., Jan. 24 • 6 p.m. PT • Steve Fisher Court at Viejas Arena • San Diego, Calif.



SAN DIEGO STATE

Head Coach: Brian Dutcher Career Record: 106-35 (5th season) Record at San Diego State: Same Record vs. UNLV: 7-2



UNLV

SERIES INFORMATION

Home (Viejas Arena)......

SDSU as Top 25 Team...

Neutral...

MWC Era

Dutcher vs. UNLV

Series: San Diego State leads, 39-37

Head Coach: Kevin Kruger Career Record: 11-8 (1st season) Record at UNLV: Same Record vs. SDSU: 0-1

Away (Thomas & Mack Center)........ 21-22 (20-16)

vs. Top 25 UNLV Team2-7 (H: 2-2, A: 0-3, N: 0-2)

..17-13 (14-7)

9-3 (H: 3-2, A: 6-1)

.7-2 (H: 2-1, A: 5-1)

.. San Diego State leads, 35-20

OFF THE TOP (through games of Saturday, Jan. 22)

- Having suffered its first loss in 49 days (snapped a season-long 5-game win streak) and its first home loss in 385 days (snapped a 16-game homecourt win streak) on Saturday, San Diego State plays the middle game in a stretch of three games in five days against UNLV on Monday at Viejas Arena.
- The Aztecs and Runnin' Rebels are meeting for the 77th time, with San Diego State owning a 39-37 series advantage. The Aztecs were victorious when the teams met in Las Vegas earlier this month (Jan. 1), claiming a 66-55 victory. SDSU was led by Matt Bradley 17 points, in a game in which the Aztecs played without starting guards Lamont Butler and Trey Pulliam.
- San Diego State is 18-2 in its last games regardless of location against UNLV.
- Brian Dutcher has been on the SDSU sidelines for 35 of SDSU's 39 victories in the series. Those 35 wins have come against 10 different UNLY head coaches (Bill Bayno, Max Good, Charlie Spoonhour, Jay Spoonhour, Lon Kruger, Dave Rice, Todd Simon, Marvin Menzies, T.J. Otzelberger and Kevin Kruger).
- The Aztecs are 11-1 in their last 12 games immediately following a loss, and in situations where a loss is followed immediately by a home game, San Diego State has won 18 consecutive contests.
- Viejas Arena opened prior to the 1997-98 season and has become one of the great homecourt advantages in all of college basketball. The program owns a 299-88 mark in the building and will go for its 300th victory on Saturday.
- Since Jan. 1, 2019, the Aztecs are 43-5 at home (89.6 percent), the nation's 12th-best record and tops in the Mountain West Conference during that span.
- Since Dec. 8, San Diego State leads the nation in fewest points allowed (52.0), opponent field goal percentage (34.0), opponent effective field goal percentage (39.8), opponent two-point field goal percentage (38.1) and 23rd in three-point field goal percentage (28.1).
- Once again this season San Diego State ranks among the nation's best in defense. The Aztecs are 3rd in scoring defense (56.4), 1st in effective field goal percentage (41.8), 4th in field goal percentage defense (36.9) and 11th in three-point field goal percentage defense (27.6). In addition, the Aztecs are 3rd in Kenpom adjusted defensive efficiency (86.9).
- On Saturday, San Diego State rallied from an 11-point second half deficit but it was not enough as Boise State handed the Aztecs a rare home loss. 42-37. SDSU held Boise to 14 total field goals and 31.1 percent field goal shooting in the contest. All of the numbers in those three categories are the lowest ever for the Broncos in a Mountain West Conference game.
- In that loss, San Diego State had the following streaks snapped:
 - -5-game overall win streak (tied for the 17th-longest active streak nationally: 2nd longest active in the Mountain West)
 - -13-game Mountain West Conference win streak (2nd longest streak in school history; SDSU record and MW record is 15 games)
 - -16-game win streak against Mountain West Conference opponents (includes three victories in the 2021 league tournament)
 - -6-game Mountain West Conference road win streak (SDSU record and MW record is 8 games)
- -7-game win streak against Wyoming (longest series win streak by either side in the 88-game history)
- Although you don't want to make it a habit, this is not the first time the Aztecs have struggled to score in the Brian Dutcher/Steve Fisher

BEST OF THE BEST

Below is a look at the best record since the start of the 2019-20 campaign.

Rk.	Team	W	L	Pct.
1.	Gonzaga	77	5	.939
2.	Baylor	71	8	.899
3.	San Diego State	63	-11	.851
4.	Houston	68	14	.829
5.	Kansas	65	14	.823
6.	Belmont	66	14	.805
	Liberty	66	16	.805
8.	Stephen F. Austin	56	15	.789
9.	Florida State	57	17	.770
10.	Southern California	63	19	.768

SDSU-UNLV NUMBERS

Here is a look at numbers between San Diego State-UNLV during in the last 20 meetings.

Statistic S	an Diego State	UNLY
Victories	18	2
Scoring	69.7	59.8
Field Goal Percentage	41.4	38.7
3-Point FG Percentage	35.1	29.4
Free Throws Percentage	72.7	65.4
Free Throws Attempt/Gar	ne 21.1	15.6
Rebounds	40.0	33.9
Turnovers Per Game	10.8	12.2

GREAT SINCE DEC. 8

Below is a look at San Diego State's numbers

Statistic	San Diego State	Opponent
Scoring	64.2	52.0
Field Goal Percentage	42.0	34.0
3-Point FG Percentage	39.8	28.1
Rebounds	37.8	32.2
Turnovers Per Game	12.7	15.5

Red - indicates lead the nation in that category.

San Diego State Aztecs:

2021-22 Record: 10-4 (H: 7-1; A: 1-2; N: 2-1) 2-1 MW 14-Time MW Champions, 13 Postseason Berths in Last 15 Years

- SDSU has won at least 19 games in 16 straight seasons SDSU has advanced to the postseason in 13 of the last 15 seasons in which a champions was crowned (2006 NCAA, 2007-09 NIT, 2010-15 NCAA, 2016 NIT, 2018 NCAA, 2021 NCAA).
- SDSU has won 61 of last 65 gms. when leading at the half.
- SDSU has won its last 62 of 64 when having a higher FG pct. SDSU is 8th nationally in winning percentage (.754) since the

beginning of the 2009-10 season.

- Since its founding in 1999, no men's basketball program has won more Mountain West championships (regular-season and tournament) than San Diego State's 14.
- Since 2006, SDSU's 12 appearances in its conference championship game are the second most in Division I.
- SDSU's 17 MW wins in 2019-20 are the most in MW history.

Keshad Johnson Forward, 6-7, 210, Jr.-2L

Oakland, Calif. (San Leandro HS)

PPG 3FG RPG ΔPG FG FT 2021-22 4.6 1.1 507 1-13 576 MW 6.7 6.3 0.3 .389 0-3 Career Highs: Pts: 15, vs. Wyoming (1-30-21) | Rebs: 13, vs. San Jose State (2-8-21) | Asts: 4, vs. UC San Diego (12-22-21)

MW Player of the Week (Jan. 3)... Has started all 14 games this season, after 42 gam coming off the bench... Prior to Saturday, had scored in double figures in three straight games (prior to stretch did not score 10+ in consecutive games in his career)... In his last 12 games averaging 6.9 points, 4.8 rebounds, 1.3 assists, while shooting 52.5 percent

from the field (32-of-61)... Rebound average per season: 1.7 fr.; 3.6 soph.; 4.6 jr.

Adam Seiko

(SAY-coe) Guard, 6-3, 210 Sr.-3L Boston, Mass. (Sierra Canyon HS (Calif.))

RPG APG 2021-22 5.6 2.5 1.0 .420 .410 4-5 MW 45 35 20 2-6 1-5 2-2 Career Highs: Pts: 14, at Air Force (1-22-21) | Rebs: 7, at UNLV (1-1-22) | Asts: 5, 2x last: vs. SJSU (2-8-21)

Competed for the Ugandan NT in AfroBasket 2021 this summer & avg 13.0 pts, 3.4 rebs, 2.5 assts... Last 5 gms.: 11.3 ppg, 10-14 3FGs (71.4 pct.), 4 asts., 1 TO... 19 career gms. w/multiple treys (16-3)... Made 10 straight 3s from CSUF (12-8) to UCSD (12-22) ... Only 54 TOs in 1,582 career mins. (1 TO every 29.3 minutes)... 77.0 pct. of career FGs are threes (77-of-100)... Has a career 1.56:1 A/TO ratio.

Matt Bradley

Guard, 6-4, 220, Sr.-TR San Bernardino, Calif. (Wasatch Academy/Cal)

PPG RPG ΔPG FG FT 2021-22 410 15.1 5.0 2.1 305 800 16.7 6.7 0.7 .375 7-19 7-8 Career Highs: Pts: 29, vs. Colorado (2-13-21) | Rebs: 10, 3x, last :at Ariz. St. (1-28-21) | Asts: 6, 4x, last: vs. UC San Diego (12-22-21)

On Wooden, Naismith & Jerry West Award Watch Lists... MW Preseason Newcomer of the Year... Scored in double figures in 32 of his last 36 games... 1,501 pts. in 99 career gms (1 of 12 players nationally to score at least 1,290 pts in the previous 3 yrs)... Has a trey in four consecutive games (10 total)... 20 rebounds in the last three games (6.7 rpg).. Has multiple steals in four of the last five games (8 total).

Trey Pulliam

(pull-EE-yum) Guard, 6-3, 180, Sr.-2L Bryan, Texas (Consolidated HS /Navarro College)

RPG APG 3FG PPG FG 2021-22 9.5 2.8 3.7 .400 .370 .677 30 1.0 25 3-10 Career Highs: Pts: 18, 3x, vs. Boise State (2-25-21) | Rebs: 7, vs. CS Fullerton (12-8-21) | <u>Asts:</u> 8, 2x, last: vs. Georgetown (11-25-21)

<u> 2020-21 HM All-MW... Has a major college record of 62-11 in his two+ years as an Aztec..</u> Has 13 double-digit scoring efforts in last 24 games after posting 2 in his first 49 games. Last 24 gms.: 9.9 ppg, 2.9 rpg, 3.9 apg, 1.7 spg... Hit GW runner as time expired to lift SDSU past Nevada (1-9-21)... First SDSU GW shot at the buzzer since Jamaal Franklin (3-8-12)... Career 2.11 assist-to-turnover ratio.

Lamont Butler

Guard. 6-2. 200. So.-1L Moreno Valley, Calif. (Riverside Poly HS) 2021-22 9.9 2.6 2.2 .417 .440 18-24 10.5 3.0 8-24 3-8 2-2 MW 4.0 Career Highs: Pts: 16, vs. Georgetown (11-25-21) | Rebs: 6 vs. Colorado State (1-8-22) | Asts: 6, vs. Wyoming (1-28-21)

Has scored in double digits three straight games (first time in 37-game career)... Last 5 games: 11.4 points, 2.8 rebounds, 2.6 assists, 8-16 3FG (50.0 pct.), 7-8 FT (87.5 pct.)... Has a trey in a career-best seven straight games (11 total)... 13 points, CH five steals and played 25 minutes in game at USU (1-16-21)... 1st Aztec in the last 26 yrs w/ a perfect shooting night (6-of-6 FG & 3-of-3 3FG vs. Georgetown) w/ those minimums.

Keith Dinwiddie Jr.

Guard. 6-0. 185. So.-SQ Los Angeles, Calif. (Fairfax Senior HS)

RPG APG 2021-22 0.5 314 303 3 2 10 3-4 2020-21 2.3 1.3 1.0 2-9 2-6 1-2 Career Highs: Pts: 13, at Air Force (1-22-21) | Rebs: 2, 6x, last: vs. Boise State (1-22-22) | Asts: 2, 2x, last: at UNLV (1-1-22)

Has a trey in 11-of-21 appearances and multiple 3s in three of the last eight games... 9 of-14 gms w/ double digit minutes this year compared to 2-of-7 last year.. A class of 2020's top-50 shooting guards nationally (#47) by Rivals.com... As a senior earned co-POY for both the All-City Open Division & All-CIF LA City Section... As a junior, led team to LA City Section Open Div. title. , the #5 state & #22 national ranking., the #5 state &

Demarshay Johnson Jr.

Forward, 6-9, 210, Fr.-HL Richmond, Calif. (Salesian College Prep)

RPG APG FG 3FG 2021-22 Career Highs: Pts: - | Rebs: - | Asts:

A three-star recruit according to Rivals and 247Sports, who also had him rated as the No. 27 center in the nation... Went 101-12 in high school, including a 37-0 mark in Tri-County Athletic League (TCAL) play... Won three TCAL championships and back-to-back (2017-18 & 2018-19) CIF North Coast Section Division III titles... As a sophomore earned honorable mention All-TCAL distinction as Salesian went 31-1, including 10-0 in league play.

Cade Alger

Forward, 6-9, 190, So-SQ Ripon, Calif. (Ripon Christian HS/Seattle U)

APG 3FG 2021-22 0.0 0.3 0.0 0-3 0-2 MW 0.0 10 0.0 Career Highs: Pts: 6, vs. Wyoming (1-30-21) | Rebs: 2, at Air Force (1-24-21) | Asts:

RPG

Had 13 pts. in last 6 gms of 2021-22 ... Scored his first career points on a dunk and subsequent free throw at Air Force (1-22-21)... Non-scholarship forward who spent 2019-20 as a redshirt at Seattle U... As a HS sr. avgd. 18.0 pts, 13.2 rebs & 3.0 assists & finished with more than 1,000-career points... Named a first-team Front Row Preps All-Region and CalHiSports.com All-State performer as well as D5 Scholar AoY following sr. campaign.

Chad Baker-Mazara

Guard. 6-7. 190. So.-TR Santo Domingo, D.R. (SPIRE Academy/Duquesne)

APG FG 3FG FT **PPG** RPG 2021-22 17-19 6-20 5.2 1.8 0.6 .393 12.5 3.5 1.0 9-14 2-5 5-6 Career Highs: Pts: 23, at Fordham (1-27-21) | Rebs: 6, 2x, last: vs. UCR (11-9-21) | Asts: 5, vs. Rhode Island (1-20-21)

FG

FT

Has 25 points in his last two games (12.5)... Scored in double figures in consecutive games for the first time in his SDSU career... Last 2 games: 25 points, 7 rebounds, 4 blocked shots, 2 assists, 2 steals, 9-of-14 FGs (64.3 percent), including 7-of-8 inside the arc (87.5 percent)... Last season was 1-of-15 players nationally to avg. 15.6 pts, 4.7 rebs, 1.9 assists, 1.6 steals and 1.4 blocks per 40 minutes played, 1-of-4 to return this season and the only underclassman.

Tahirou Diabate

(tuh-HERO dee-ah-BOT-aye) Forward, 6-9, 225, Sr.-TR Bamako, Mali (Teikyo Nagaoka HS/Portland)

2021-22 1.7 2.1 0.0 7-21 0-1 0.7 2.3 0.0 1-5 Career Highs: Pts: 29, at Pepperdine (1-25-20) | Rebs: 11 vs. Santa Clara (2-15-18) | Asts: 2, 2x, last: vs. Pacific (1-16-20)

RPG ΔPG

PPG

Has a blocked shot in four of the last five games... Has a rebound in seven consecutive games... Season averages per 40 minutes: 9.9 points, 12.2 rebounds and 2.9 blocked shots... Career totals: 688 points, 405 rebounds and 54.4 percent field goal shooter... Did not compete in 2020-21 after opting out of the season... Played in each of the last

Joshua Tomaić

(toe-MY-itch) Forward, 6-9, 230, Sr.-1L Lanzarote, Spain (Canarias Academy/Maryland)

RPG 2021-22 2.2 1.6 0.4 .346 4-15 6-11 MW 0.0 0-2 0.0 0.5 0-1 Career Highs: Pts: 12, vs. San Jose State (2-8-21) | Rebs: 8 vs. Catholic Univ. (12-12-17) | Asts: 3, vs. UC Irvine (11-27-20)

APG

Has 21 rebounds this season (10 on the offensive glass)... Career totals: 239 points, 185 rebounds, 30 assists, 29 blocked shots, 20 steals, 996 minutes, 51.7 percent field goal shooting (90-of-174)... Last season, had more points (128) and rebs. (93) than the three previous combined 83 and 71, respectivley... Had 17 assists last season (zero in 71 minutes in 2019-201

Nathan Mensah (MEN-suh) Forward, 6-10, 230, Sr.-3L Labadi, Accra, Ghana (Findlay Prep (Nev.))

2021-22 7.9 79 0.6 454 1-3 489 MW 6.7 6.3 0.3 .296 4-9 Career Highs: Pts: 19, vs. UC San Diego (12-22-21) | Rebs: 15, at Arizona St. (12-10-20) | Asts: 4, vs. San Jose St. (3-2-19)

APG

Has a block in CH 21 strt. ams (43 total blocks)... No. 3 on SDSU career blocks list (132)... Has won 58 of 74 career starts (78.4 pct.)... When he shoots at least .500, SDSU is 44-11 (.800)... 2020-21 HM All-MW & All-Defensive Team... Recorded 5th double-double with CH 18 pts., 13 rebs. & CH 6 blks. vs. SMC (12-22-20)... Only SDSU player in last 25 seasons to have a game with 18-13-6 in those categories.

Aguek Arop Forward, 6-6, 220, Sr.-31 (ah-GWUK ah-ROPE)

Omaha, Neb. (Omaha South HS)

2021-22 3.8 0.6 .463 2-7 6-17 4.2 6.7 6.0 1.7 8-17 0-3 4-11 Career Highs: Pts: 14, at Air Force (1-22-21) | Rebs: 8, 2x, last: vs. Colorado St. (1-8-22) | <u>Asts:</u> 3, 5x, last: vs. Colorado St. (1-8-22)

Last 9 gms. played: 42 pts. (4.7 ppg), 17-38 (44.7 pct.) FGs, 37 rebs (18 off.) in 143 mins... Last season, averaged 12.0 pts. and 6.6 rebs. per 40 minutes played... 77-of-138 rebs since 2019-20 are on off. glass... Avg. 4.3 off. rebounds per 40 mins. last season.. Multiple offensive rebounds in 15 of the last 30 games he has played... Has a 7-foot wingspan... Good mid-range game.

5th year Head Coach / 106-35 • 23rd season at SDSU / 33rd seasons overall

Only first year coach in the country to guide his team to the NCAA Tournament in 2017-18 season

- At least 21 victories in each of his first 4 seasons as HC. A member of all of SDSU's record 14 MW championships Helped Michigan to 3 NCAA national championship game
- appearances including the program's first national title in 1989. His teams are 89-6 when owning a higher FG pct.

 - His teams are 69-6 when the opponent shoots 40 pct. or less from the floor.
 - His teams are 61-9 at home & 34-4 in its last 37 hm games.

SCHE	DULE/RESULTS		
Date	Opponent (Television/Stream)		Note
N.3	ST. KATHERINE (exhibition)	W, 65-44	» SDSU is 3-0 vs. the Firebirds and have won 28 consecutive exhibition contest
N.9	UC RIVERSIDE (YurView)	W, 66-53	» San Diego State is 12-0 all-time; 8-0 in four matchups in Viejas and have an average margin of victory of 21.3 points in those games
N.12	at Brigham Young (BYUtv)	L, 60-66	» The Aztecs defeated the Cougars 76-71 in its previous game in Provo (11/9/19), but after this loss are just 4-30 all time at BYU
N.18	ARIZONA STATE (CBSSN)	W, 65-63	» ASU leads the series 18-12, incl. 2-1 in the last three in Viejas; the Aztecs won at ASU last season (80-68) when the Sun Devils were ranked No. 23
N.20	UT ARLINGTON (YurView)	W, 68-62	» This was the first meeting between these programs; SDSU is 3-3 at home against Sun Belt Conference teams
N.25	^vs. Georgetown (ESPN2)	W, 73-56	» San Diego State has evened the series, 1-1, and has won six straight vs. Big East opponents
N.26	^vs. (24/25) Southern Calif. (ESPN2)	L, 43-58	» USC leads the series 11-3, and snapped SDSU's two game winning streak against the Trojans
N.30	LONG BEACH STATE (Stadium)	W, 72-47	» The Aztecs have won 15 of the last 16 matchups, including the last seven straight; Overall SDSU has a 39-22 advantage in the all-time series
D.4	at (24/24) Michigan (CBS)	L, 58-72	» The Aztecs are 0-1 against Michigan; Coach Dutcher recruited Coach Howard to Michigan & was on the bench for the team's 1989 national title
D.8	CAL STATE FULLERTON (YurView)	W, 66-56	» San Diego State is 22-10 all-time against Cal State Fullerton; On its home floor, SDSU is 13-4 against the Titans
D.17	#vs. Saint Mary's (FloSports)	W, 63-53	» The Aztecs have won 7 of the 13 all-time meetings & improve to 2-2 on a neutral court following back-to-back win in the last two seasons
D.22	UC SAN DIEGO (Stadium)	W, 78-57	» SDSU improves 12-0 in the all-time series (all games played on the Aztecs home court); SDSU leads the series 1-0 as Division I opponents
D.28	SAN DIEGO CHRISTIAN (YurView)	Canceled	» Aztecs are 9-0 vs. San Diego Christian; SDSU has outscored SDCC 762-to-448 in the series, an average of 84.6-to-54.2 points per game.
<u>J.1</u>	*at UNLV (CBS)	W, 62-55	» Aztecs are 18-2 in last 20 vs. UNLV (any location); SDSU 12-1 in its last 13 games vs. UNLV at Thomas & Mack Center
<u>J.5</u>	*FRESNO STATE (FS1)	Postponed	» San Diego State snapped a three game slide at home to Fresno State in 2019-20, but is 7-3 in last 10 contests vs. the Bulldogs at Viejas
<u>J.8</u>	*(20/19) COLORADO STATE (CBS)	W, 79-49	» SDSU's 30-pt win is its largest margin of victory against a top-25 opponent in program history. 19-4 vs. Colorado State all-time in Viejas Arena
<u>J.12</u>	*at Wyoming (CBSSN)	Postponed	» Will be the Aztecs' second game in Laramie since Dec. 27, 2017; 9-1 in last ten games vs. Cowboys regardless of location
<u>J.15</u>	*at New Mexico (CBSSN)	Postponed	» The 28-point win (85-57 on 1-29-20) in its last game at New Mexico is SDSU's largest in The Pit in 42 all-time games (12-30 record at UNM)
<u>J.22</u>	*BOISE STATE (CBSSN)	L, 37-42	» San Diego State is 7-3 all-time at home against the Broncos & has won the last five of the last six at Viejas Arena
J.24	*UNLV (CBSSN)	6 p.m. PT	» SDSU had gone 342 days without a loss & had a 26-game win streak snapped the last time UNLV was in Viejas (2-22-20). SDSU is 6-1 in the last 7 in VA
J.26	*at Utah State (FS1)	9 p.m. MT	» SDSU is 4-3 at USU in the MW era & last season handed SDSU back-to-back losses for the first time in 48 games (March 6 & 9, 2019)
<u>J.31</u>	*NEW MEXICO (FS1)	7 p.m. PT	» The Aztecs 25.5 average margin of victory in 2019-20 is largest by any UNM opponent in at least 25 years; 6-1 in last seven vs. UNM at home
F.4	*at Colorado State (FS1)	7 p.m. MT	» SDSU is 11-4 in its last 15 at CSU. The last two times CSU lost by double digits in Moby Arena, it has been at the hands of the Aztecs
<u>F.9</u>	*at San Jose State (CBSSM)	8 p.m. PT	» San Diego State's first game in San Jose since 2-2-19; Aztecs are 12-1 in the last 13 vs. SJSU including 5-1 on the Spartans court
F.12	*AIR FORCE (CBSSN)	5 p.m. PT	» SDSU is 33-6 vs. Air Force in games played in San Diego; Aztecs are 14-0 in Viejas against the Falcons since the 2005 season
<u>F.15</u>	*UTAH STATE (CBSSN)	7 p.m. PT	» Aztecs overcame 10-pt. 2nd half deficit on 2-1-20; SDSU is 7-0 vs. Utah State at home since Aggies joined the league in '13-14
<u>F.19</u>	*at Fresno State (CBSSN)	7 p.m. PT	» Dating back to 1941, SDSU is 24-33 in Fresno, but in the 12 games since the Save Mart Center opened the Aztecs are 8-4
F.22	*at Boise State (CBSSM)	8 p.m. MT	» SDSU broke a three-game winless streak in Boise on 2-16-20, its last trip to at ExtraMile Arena, and is 4-5 all-time in Boise
F.25	*SAN JOSE STATE (FS1)	8 p.m. PT	» The Aztecs are 30-8 all-time vs. SJSU at home and 12-1 in their last 13, including nine in a row
<u>M.1</u>	*TBD (CBSSN) 7	:30 p.m. PT	»
M.5	*at Nevada (CBSSN) 7	:30 p.m. PT	» In its last appearance in Reno (W, 83-76 on 2-29-20), SDSU snapped UNR's 20-game home MW winning streak; Aztecs are 6-5 all-time in Reno
Mounta	in West Championship (Thomas &	& Mack Center	; Las Vegas, Nev.)
M.9	First Round (MWN) » The Aztecs	will be in search	of their seventh Mountain West tournament championship.
M.10	Quarterfinal (CBSSN) » San Diego S	tate has won tou	rney titles in 2002, 2006, 2010, 2011, 2018, and 2021.
<u>M.11</u>	Semifinal (CBSSN) » SDSU is 37-	16 all-time at the	e MW Championship, representing the best overall record in league history.

- Championship (CBS) » San Diego State has won a Mountain West-high 14 conference crowns (regular season, tournament).
- ^ Payom Wooden Legacy, Anaheim Arena, Anaheim, Calif.; # Jerry Colangelo Classic, Footprint Center, Phoenix, Ariz.; * Mountain West game. All times are local to the site. Games and times are subject to change.

era and more times than not, the season has turned out ok. Below are a few examples:

- lost Wyoming, 45-58 (Jan. 19, 2013) Won 23 games; advanced to NCAA third round
- lost at New Mexico, 44-58 (Feb. 22, 2014) won 31 games; MWC regular season champs; advanced to NCAA Sweet 16
- lost to Washington, 36-49 (Dec. 7, 2014) and Wyoming, 43-45 (Mar. 14, 2015) won 27 games; advanced to NCAA third round
- lost to UALR, 43-49 (Nov. 21, 2015) and lost to Grand Canyon, 45-52 (Dec. 18, 2015) won 28 games; won outright MWC regular-season; advanced to NIT semifinals
- lost at Utah State, 45-57 (Jan. 14, 2021) won the outright MWC regular season; won the MWC tournament; NCAA tournament
- SDSU head coach Brian Dutcher is in his fifth season as San Diego State's head coach and his 23rd season on the Aztec sidelines. In his four plus seasons as head coach, he has led the Aztecs to four conference titles, a 106-35 overall record and has already been named the national coach of the year and twice named Mountain West Conference Coach of the Year. Among first time head coaches who started in the 2017-18 season, Dutcher's 106 wins are the most and he is the only head coach in the group to reach triple-digit victories.

IT STARTS WITH DEFENSE

The Aztecs' calling card is defense. Entering the UNLV game...

- San Diego State is No. 1 in effective field goal percentage defense according to KenPom.
- San Diego State is No. 3 in adjusted defensive efficiency according to KenPom.
- San Diego State is No. 6 in 2-point percentage defense according to KenPom.
- San Diego State is No. 9 in 3-point percentage defense according to KenPom.
- San Diego State is ranked 3rd nationally in scoring defense (56.4 ppg), has held its opponents to 60 or fewer points 10 times and has allowed more than 66 points just once this season.
- San Diego State ranks 11th in the nation and No. 1 the Mountain West in 3-point field goal defense (.276) and held Long Beach State (11/30) without a three on 11 attempts.

MEDIA RELATIONS

MEDIA RELATIONS OFFICE

Fowler Athletics Center 5302 55th Street, Suite 3014 San Diego, CA 92182 Office: 619.594.5547 Fax: 619.582.6541

Senior Associate A.D. of Communications and Media Relations

Coaching Staff Interviews E-Mail: mmav@sdsu.edu Office: 619.594.5547 Cell: 619.957.8372

RICHARD STERN

Assistant Media Relations Director

Student-Athlete Interviews E-Mail: rstern@sdsu.edu Office: 619.594.5548 Cell: 408.318.8111

SERIES VS. UNLV

SERIES VS. ONLY					
Series: San	Dieg	o State leads, 39-37			
Home (Vi	ejas <i>l</i>	Arena) & Mack Center)	17-	13 (14-7)	
Away (Th	omas	s & Mack Center)	21-2	2 (20-16)	
Neutral				1-2	
SDSU as T	op 2	5 Team 9-3 LV Team 2-7 (H: 2-2	3 (H: 3-	2, A: 6-1)	
vs. Top 25	UNI	L V Team 2-7 (H: 2-2	2, A: 0-3	3 _, N: 0-2)	
MWC Era.		San Diego St	ate lea	ds, 35-20	
		I LV 7-2	? (H: 2-		
<u>Date SD</u>	LV	Location		<u>Score</u>	
J.8.66		San Diego (PG)	W	91-62	
F.3.67		Las Vegas	L	64-68	
M.11.67		"'San Diego (PG) (RC)		88-71	
D.27.68		Las Vegas (NV)	L	74-101	
M.15.75	17	+N-Tempe	L	80-90	
<u>D.11.76</u>	5	San Diego (SA)	L	113-118	
D.10.77	10	Las Vegas	L	<u>95-101</u>	
J.4.79		San Diego (SA)	L	80-85	
<u>F.17.79</u>		Las Vegas	W	94-91	
J.11.80		Las Vegas	L	86-88	
<u>F.5.80</u>		San Diego (SA)	L	86-98	
J.17.81		San Diego (SA)	L	77-78	
F.20.81		Las Vegas	L	67-68	
J.2.82		Las Vegas	L	71-77	
F.6.82		San Diego (SA)	W	81-68	
M.14.85	9	+N-Salt Lake City	L	80-85	
D.20.85	12	Las Vegas (LV)	L	<u>85-105</u>	
D.30.91		Las Vegas	L	72-88	
D.12.92	22	San Diego (PG)	L	77-89	
J.9.97		*Las Vegas	L	59-79	
F.8.97		*San Diego (SA)	L	71-78	
J.22.00		*Las Vegas	L	55-83	
M.2.00		*San Diego (CA)	L	64-85	
M.9.00		^Las Vegas (QF)	L	72-77	
J.27.01		*Las Vegas	ot-L	72-82	
F.24.01		*San Diego (CA)	W	83-66	
J.26.02		*San Diego (CA) (:02.4)	ot-L	79-80	
F.23.02		*Las Vegas	ot-L	76-83	
M.09.02		^Las Vegas (CH)	W	78-75	
F.11.03		*San Diego (CA)	L	64-79	
M.8.03		*Las Vegas (d)	L	67-83	
M.13.03		^Las Vegas (QF)	L	67-83	
J.17.04		*San Diego (CA) (d)	W	83-78	
<u>F.17.04</u>		*Las Vegas	L	65-68	
J.15.05		*Las Vegas	W	81-73	
F.12.05		*San Diego (CA) (d)	ot-L	91-93	
J.14.06		*San Diego (CA)	W	83-67	
F.16.06		*Las Vegas	W	81-70	
M.10.06		^N-Denver (SF)	W	63-60	
J.23.07		*Las Vegas	L	61-68	
F.13.07		*San Diego (CA)	W	67-52	
J.26.08		*San Diego (CA) (d)	L	69-72	
F.26.08		*Las Vegas	L	58-68	
F.3.09		*Las Vegas	ot-W	68-66	
M.7.09		*San Diego (CA)	W	57-46	
M.12.09		^Las Vegas (QF) (d)	W	71-57	
J.13.10	00	*Las Vegas	L	66-76	
F.13.10	23	*San Diego (VA) (d)	W	68-58	
M.13.10		^Las Vegas (CH) (d)	W	55-45	
J.12.11 6		*San Diego (VA)	W	55-49	
F.12.11 6		*Las Vegas	W	63-57	
M.11.11 7	10	^Las Vegas (SF) (:04.9)		74-72	
J.14.12 22	12	*San Diego (VA) (d) (:00	U.3)W L	69-67	
<u>F.11.12 13</u>	14	*Las Vegas (d)	L	63-65	

- San Diego State's .369 field goal percentage defense is 4th in the nation & leads the Mountain West.
- San Diego State ranks 32nd nationally & 1st in the Mountain West in blocked shots per game (5.1).
- San Diego State's 71 total blocked shots are 93rdd in the nation & the third most in the Mountain West.
- San Diego State ranks 72nd nationally and No. 1 in the Mountain West in steals per game (7.9).

WHAT TO EXPECT ON MONDAY

Following San Diego State's 42-37 loss against Boise State (1/22), the Aztecs look to get back into the win column and the percentages certainly favor SDSU.

- The Aztecs are 11-1 in their last 12 games immediately following a loss.
- In situations where a loss is followed immediately by a home game, San Diego State has won 18 consecutive games.
- Since the start of the 2005-06 season, San Diego State has a 411-147 record (.737).
- Among those 146 defeats, San Diego State has suffered back-to-back losses on only 26 occasions.
- San Diego State, since the start of the 2005-06 season, has won 82.8 percent (121-of-146 games) of the time in games following a loss.

STREAKS ON THE LINE FOR THE AZTECS ON MONDAY

When the Aztecs play UNLV on Monday here are the streaks that are on the line for SDSU:

- 6-game streak of holding its opponent to less than 39.0 percent shooting from the floor.
- 3-game streak of holding its opponent to under 32.0 percent shooting from the floor.
- 2-game winning streak against UNLV.

KEYS TO VICTORY

- San Diego State is 9-1 this season when leading at the half. (SDSU is 155-20 (.886) in the last 175)
- San Diego State is 9-0 this season when leading with five minutes to play. (SDSU is 351-12 (.967) in the last 363)
- San Diego State 8-3 this season when scoring first. (SDSU is 191-51. (.789) in the last 242)
- San Diego State is 9-0 this season when it has outrebounded its opponent. (SDSU is 216-35 (.861) in the last 251)
- San Diego State is 9-1 this season when it shoots a higher field goal percentage. (SDSU is 252-16 (.940) in the last 268)
- San Diego State is 10-2 this season when it limits its opponent to a 40% or lower shooting percentage. (SDSU is 281-36 (.886) in the
 last 317)
- San Diego State is 7-2 this season when it holds its opponent to under 60 points. (SDSU is 68-4 (.944) in the last 72)
- San Diego State is 6-2 this season when it commits fewer turnovers than its opponent. (SDSU is 120-21 (.851) in the last 141)

ALL-AMERICAN RECRUITS?

San Diego State signees Elijah Saunders (Sunnyslope High; Phoenix, Ariz.) and Miles Byrd (Lincoln High; Stockton, Calif.) were both included on the initial list to compete in the 2022 McDonald's All-American Game.

Final roster of 24 boys,in an East vs. West format, will be announced on Jan. 25 on ESPN's "NBA Today" show, and the game will be played March 29 in Chicago's Wintrust Arena.

AZTECS DON'T MISS A BEAT WITH DUTCHER

Brian Dutcher has been on The Mesa for 23 seasons, 18 of them as the top man on San Diego State Hall of Fame Head Coach Steve Fisher's bench. In that time, he experienced 384 victories, 10 Mountain West titles and helped the Aztecs to 13 postseason tournaments, including 10 NCAA appearances and a pair of Sweet 16 berths (2011, 2014).

- Since his ascension to the top job prior to the 2017-18 season, he has captured four Mountain West crowns and guided his team to the championship game in the league tournament each year.
- In his inaugural campaign, in 2017-18, he was the only first-year Division I head coach to guide his team to the NCAA Tournament.
- He is the only head coach in program history to win at least 20 games in each of his first four seasons.

 His Of which is the four seasons.
- His 96 wins in his first four seasons are a program record for victories in a coach's first four campaigns.
- His 106 wins to date are the most of any first-time head coach who started at his current institution at the start of the 2017-18 season,
 and he is one of two in that group who has reached triple digit wins (also: Bob Richey, Furman).

CALIFORNIA DREAMIN' FOR SDSU...CALIFORNIA NIGHTMARE FOR IN-STATE OPPONENTS

- San Diego State opened the 2021-22 season defeating in-state foe in UC Riverside and played six of its 11 non-conference games against California opponents, going 5-1 in those contests.
- Since the start of the Coach Dutcher/Fisher era (1999-2000), the Aztecs are 120-34 (.779) against 24 of the other 25 current Division I schools in California (SDSU has not played Cal Baptist), and have a winning record against all but four of those 24 opponents.
- In the last 92 home games against those same 24 opponents, and starting in 1999-2000, San Diego State is 81-11 (.880).
- In program history against the 24 schools, the Aztecs are 454-324 (.584) overall.

SWEET HOME CALIFORNIA

In the first 14 games of the campaign, from UC Riverside (11/9) to Boise State (1/22), the Aztecs played 10 contests in the state of California. Here is how important that is:

- Since the start of the 2010-11 season, San Diego State is 192-35 (.846) in games played in the state of California.
- Since the start of the 2010-11 season, San Diego State is 163-23 (.876) in games played in Viejas Arena.

HOME COURT ADVANTAGE

San Diego State has advanced to the NCAA tournament eight of the last 11 seasons in which a national championship has been crowned, and has an NIT national semifinalist appearance during that span as well. One reason for the success is that Viejas Arena is a very tough place for opponents. Since the start of the 2009-10 campaign, San Diego State has the seventh-highest winning percentage in the country, amassing a 177-24 home record, winning 88.1 percent of its home games during that span.

With the 2021-22 season underway, here are a few of the categories to keep an eye on:

In its last 205 home games, San Diego State has compiled a 181-24 (.883) mark, including a 121-24 (.834) record against conference

- competition at Viejas Arena.
- Since the start of the 2012-13 campaign, the Aztecs are 133-20 (.869) at home, including a 72-11 (.867) record in conference home
 contests during that stretch.
- The Aztecs are 61-9 (.871) in their last 70 non-conference home games.

MORE HOME COOKING

- San Diego State is 34-4 (.895) at home in its last 38 games, with an average scoring margin of +14.8 points. Of the 38 home games, 26
 were decided in the Aztecs' favor by at least nine points.
- The Aztecs are 32-4 (.889 in their 36 Mountain West Conference home games since Jan. 24, 2018.
- San Diego State is 41-5 (.891) in its last 46 home games dating back to Jan. 1, 2019.
- The Aztecs 11-game non-conference home court win streak, snapped on Dec. 18, 2020, by Brigham Young, is the seventh-longest in school
 history and longest since a 13-game win streak from Dec. 16, 2000 to Nov. 23, 2002.

ROAD (AND NEUTRAL) WARRIORS

With San Diego State playing its seventh road/neutral contest of the season, at Wyoming on Wednesday, here are some road and neutral site facts about SDSU:

- Since the start of the 2009-10 season, San Diego State's 89-54 (.622) record in road games is the eighth best in the nation.
- Since the start of the 2009-10 season, San Diego State's 142-80 (.640) record in road/neutral games is the eighth best in the nation.
- In 2019-20, the Aztecs' 16 road/neutral road wins were the most in the nation.

LAST TIME OUT

Boise State 42, San Diego State 37

Jan. 22, 2022 | Steve Fisher Court at Viejas Arena | San Diego, Calif. | Attn: 11,357

SAN DIEGO — Playing its first game since Jan. 8, San Diego State dropped a 42-37 decision to visiting Boise State in a defensive struggle Saturday night at Viejas Arena.

The Aztecs (10-4, 2-1 MW) utilized a 13-0 run, capped by Lamont Butler's three-pointer to grab a 37-35 lead with 2:48 to go. However, the Broncos (15-4, 6-0 MW) closed with seven straight points over the final 1:04 to escape with their 12th straight victory and remain undefeated in conference play.

SDSU was led by Nathan Mensah and Lamont Butler, who scored 10 points apiece, while Matt Bradley finished with seven points in the defeat. Mensah just missed out on a double-double, leading all players with nine rebounds while Butler grabbed seven boards.

On the flip side, Boise State received a game-high 14 points from Tyson Degenhart, while Marcus Shaver Jr. totaled 13 points of his own, including the go-ahead three-pointer with 30 seconds left.

Neither team shot the ball particularly well, with the Aztecs connecting on 28.1 percent of their field goals (16-57), while Boise State mustered a 31.1 percent clip from the floor (14-45). Despite committing four more turnovers for the contest (16-12), the Broncos maintained a 39-33 rebounding advantage and sank 9 of 11 free throws to help snap a six-game slide against SDSU.

The Aztecs trailed 6-0 after missing their first eight shots of the first half while committing three turnovers. However, SDSU battled back, forging a trio of ties, including a 17-17 deadlock on a three-pointer by Adam Seiko at the 3:51 mark.

The Broncos responded with baskets by Emmanuel Akot and Abu Kigab to regain a four-point cushion at 21-17 with just under three minutes to go. However, the visitors were held without a field goal for the remainder of the period, netting one free throw by Kigab during that stretch.

In the interim, the Aztecs countered with a dunk by Mensah and two runners by Trey Pulliam, including one with just two ticks on the clock, to give the host school its first lead of the contest at 23-22 heading into the locker room.

The second half began even more inauspiciously for SDSU, which misfired on its first nine shots from the field, as Boise State fashioned a 13-1 run to surge in front, 35-24, by the 10:55 mark.

The Aztecs flashed their resiliency at this juncture, erupting for 13 straight points over an eight-minute stretch to forge a slim 37-35 advantage. Butler scored five points during the run, including the aforementioned triple that put the Scarlet and Black in front, while Mensah and Bradley added four points each.

With 1:54 left, Kigab missed the front end of a 1-and-1 opportunity; however, SDSU was unable to increase its lead. Just 26 seconds later, Mensah was whistled for an offensive foul, while Akot missed a three-pointer at the other end of the floor. Boise State kept possession on Mladen Armus' offensive rebound, while Deaenhart drew a foul and drained both free throws to tie the game at 37-37 with 1:04 to go.

The Aztecs came up empty on their next foray down the court, as Bradley's attempt from beyond the arc was off target, setting the stage for Shavers' heroics. Degenhart then sank two foul shots to account for the final score.

With the loss, SDSU had its 16-game home court winning streak halted, as well as a 16-game victory streak against Mountain West Conference opponents, including the 2021 league tournament.

San Diego State will have little time to dwell on its defeat, as UNLV pays a visit to Steve Fisher Court on Monday, Jan. 24, starting at 6 p.m. PT. The Aztecs-Runnin' Rebels clash will be broadcast live on CBS Sports Network.

WHAT HAPPENS IN LAS VEGAS...IS USUALLY GOOD FOR SAN DIEGO STATE

- With its 62-55 win at UNLV (1/1), San Diego State has a 39-37 lead in the all-time series with the Runnin' Rebels. At one time, the Aztecs
 trailed 26-6 in the series, but is 33-11 in the last 44 meetings between the teams.
- Since the start of the 2008-09 campaign, San Diego State has 36 victories at Thomas & Mack Center. That is the most victories by any
 school in the nation in any venue in which they have not played a home game during that span. In second place is Villanova in Madison
 Sauare Garden with 31 victories.
- San Diego State is 12-1 in its last 13 games at UNLV (games played at Thomas & Mack Center).
- San Diego State is 18-2 in the last 20 games played between the Aztecs and Rebels.
- Brian Dutcher has been on the sidelines for 35 of San Diego State's 39 victories in the series. While Dutcher has been on the Aztec sidelines
 for the 35 series wins, the victories have come against 10 different UNLY head coaches (Bill Bayno, Max Good, Charlie Spoonhour, Jay
 Spoonhour, Lon Kruger, Dave Rice, Todd Simon, Marvin Menzies, T.J. Otzelberger and Kevin Kruger)

SERIES HISTORY VS. UNLV

This is the 77th meeting between UNLV and San Diego State with the Aztecs owning a 39-37 advantage in the all-time series after its

SERIES VS. UI	VLV (continued)		
Date SD LV	Location		Score
J.16.13 15	*San Diego (VA)	L	75-82
F.16.13	*Las Vegas	L	70-72
J.18.14 10	*San Diego (VA) (d)	W	63-52
M.5.14 10	*Las Vegas	W	73-64
M.14.14 8	^Las Vegas (SF)	W	<u>59-51</u>
J.17.15	*San Diego (VA) (d)	W	53-47
M.4.15	*Las Vegas	W	60-58
M.12.15	^Las Vegas (QF)	W	67-64
J.30.16	*Las Vegas	W	67-52
M.5.16	*San Diego (VA)	W	92-56
J.17.17	*Las Vegas	W	64-51
F.19.17	*San Diego (VA) (d)	W	77-64
M.8.17	^Las Vegas (1R) (d)	ot-W	62-52
J.27.18	*Las Vegas	L	78-88
<u>F.17.18</u>	*San Diego (VA) (d)	W	94-56
J.26.19	*San Diego (VA)	W	94-77
F.23.19	*Las Vegas	W	60-59
M.14.19	^Las Vegas (QF) (d)	W	63-55
J.26.20 4	*Las Vegas (d)	W	71-67
<u>F.22.20 4</u>	*San Diego (VA)	L	63-66
M.3.21 19	*Las Vegas %	W	71-62
J.1.22	*Las Vegas (d)	W	62-55

d - day; PG - Peterson Gym, SA - Sports Arena; CA - Cox Arena, VA - Viejas Arena; IR - First Round; QF - Quarterfinal; SF - Semifinal: CH - Chamnpionship; NV - Nevada Souther Tournament; + - NCAA DI Tournament; " - NCAA DII Tournament; * - conference game; ^ - conference tournament; % - clinched outright regular-season title.

BEST HOME RECORDS

Below is a look at the best home records in the nation since the start of the 2009-10 campaign.

Rk.	Team	W	L	Pct.
1.	Kansas	199	11	.948
2.	Gonzaga	186	13	.935
3.	Kentucky	199	17	.921
4.	Belmont	154	14	.917
5.	Duke	188	19	.908
6.	South Dakota State	154	17	.901
7.	San Diego State	177	23	.885
8.	Stephen F. Austin	167	22	.884
9.	Louisiana Tech	173	24	.878
10.	Wichita State	180	25	.878

500, 500, 100 CLUB

Among players who have competed for the Aztecs in the Dutcher/ Fisher era, seven have scored at least 500 points, grabbed at least 500 rebounds and rejected at least 100 shots. (Listed by total blocks)

	Pts.	Rebs.	<u>Blks.</u>
Skylar Spencer (2013-16)	548	652	303
Nathan Mensah (2019-Present)	618	556	132
Malcolm Thomas (2010-11)	792	561	127
Malik Pope (2015-18)	1,111	636	113
Aerick Sanders (2001-04)	806	686	105
Billy White (2008-11)	1,294	614	102
Marcelo Correa (1997-01)	762	522	100

ELITE LEADERS

Now in his fifth season, head coach Brian Dutcher has led the Aztecs to 106 wins, the most by any SDSU coach in his first four-plus campaigns in the 101 seasons of men's basketball on The Mesa.

Since the start of the 2017-18 season only two first time head coach who were hired that year, have amassed at least 100 victories:

1. Brian Dutcher, San Diego State (106)

2. Bob Richey, Furman (103)

2021-22 MW STANDINGS (through Jan. 22, 2022)

	Conference			0v	Overall		
	W	L	Pct.	W	L	Pct	
Boise State (/rv)	6	0	1.000	15	4	.789	
Wyoming	4	0	1.000	15	2	.882	
Colorado State (rv/23)	5	1	.833	15	1	.938	
San Diego State (rv/23)	2	_1_	.667	10	4	.714	
Fresno State	3	2	.600	13	5	.722	
Nevada	3	2	.600	9	7	.563	
UNLV	3	3	.500	11	7	.579	
Air Force	2	4	.333	9	8	.529	
Utah State	1	5	.167	10	9	.667	
San Jose State	0	5	.000	7	10	.412	
New Mexico	0	6	.000	7	12	.368	

SERIES HISTORY VS. MOUNTAIN WEST

vs. CURRENT MEMBERSHIP

vs. MW: 398-305 (H: 233-90, A: 131-195, N: 34-20) Streak: -

	All-Time	MWC	
School	W-L	W-L	Streak
Air Force	61-24	31-14	Won 5
Boise State	17-8	16-8	Lost 1
Colorado State	47-42	35-15	Won 2
Fresno State	66-56	12-8	Won 4
Nevada	22-6	17-3	Won 6
New Mexico	42-48	25-22	Won 2
San Jose State	43-35	13-1	Won 7
UNLV	39-37	35-20	Won 2
Utah State	14-8	14-5	Won 1
Wyoming	47-41	29-17	Won 7
TOTALS	398-305	227-113	Lost 1

2021-22 MW PLAYERS OF THE WEEK

Player of the Week	
Nov. 15	Justin Bean, Sr., F, Utah State
Nov. 22	Justin Bean, Sr., F, Utah State
Nov. 29	A.J. Walker, Sr., G, Air Force
Dec. 6	Graham Ike, So., F, Wyoming
Dec. 13	David Roddy, Jr., F, Colorado State
Dec. 20	Grant Sherfield, Jr., G, Nevada
Dec. 27	Hunter Maldonado, Sr., G, Wyoming
Jan. 3	Keshad Johnson, Jr., F, San Diego State
Jan. 10	Matt Bradley, Sr., G, San Diego State
Jan. 17	Orlando Robinson, Jr., F, Fresno State

Freshman of the Week

Nov. 15	Alvaro Cardenas, G, San Jose State
Nov. 22	Ethan Taylor, G, Air Force
Nov. 29	Ethan Taylor, G, Air Force
Dec. 6	Ethan Taylor, G, Air Force
Dec. 13	Tyson Degenhart, F, Boise State
Dec. 20	Tyson Degenhart, F, Boise State
Dec. 27	Tyson Degenhart, F, Boise State
Jan. 3	Jake Heidbreder, G, Air Force
Jan. 10	MJ Amey Jr., G, San Jose State
Jan. 17	Ethan Taylor, G, Air Force

STAY CONNECTED

- ► Athletics Website: goaztecs.com
- ► Twitter: @GoAztecs / @Aztec_MBB
- ► Facebook: facebook.com/goaztecs
- ► Instagram: @goaztecs
- ► YouTube: youtube.com/goaztecscom

- 66-55 win in Las Vegas on Jan. 1. The Aztecs once trailed the series, 26-6, (SDSU is 33-11 since that time) and the last time the series was last tied, prior to last season (37-37) & in 2019-20 (36-36) was entering the 1975 game at 2-2.
- Since 2014, San Diego State has won 18 of the 20 meetings (18-2) with the Runnin' Rebels (regardless of location).
- Since the start of the 1996-97 season, SDSU has won 14 of 22 (14-8) games against UNLV in Viejas Arena and of those 22 games only 10 have been decided by fewer than 10 points.
- In its last trip to San Diego, on Feb. 22, 2020, UNLV halted SDSU's 26-game overall and 15-game Mountain West winning streaks to open the 2019-20 season.
- Since the start of the 2008-09 season, no Division I team has won more road games against a single opponent than San Diego State's 17
 victories over UNLV at Thomas & Mack Center. SDSU's 27 total victories over the Rebels during that time period equals the national lead
 for victories over a single opponent.
- Brian Dutcher has been on the SDSU sidelines for 35 of SDSU's 39 victories in the series. Those 35 wins have come against 10 different
 UNLY head coaches (Bill Bayno, Max Good, Charlie Spoonhour, Jay Spoonhour, Lon Kruger, Dave Rice, Todd Simon and Marvin Menzies,
 T.J. Otzelberger & Kevin Kruger).
- Since the start of the 2008-09 season, only Kansas has won more games in a building the NCAA does not consider its home venue than
 the Aztecs 33 victories in Thomas & Mack Center. Kansas has 40 victories in the T-Mobile Center, but 10 of those are considered home
 aames.
- The Aztecs are 11-1 vs. UNLV in the Thomas & Mack Center since March 5, 2014. That is the most victories by a visiting team vs. the Runnin' Rebels during that span (Nevada is second with five).
- Since Jan. 1, 2013, San Diego State owns a 19-6 record against the Runnin' Rebels at the Thomas & Mack Center.
- These programs have met 12 times when SDSU has been ranked in the AP top-25, regardless of location, and the Aztecs are 9-3 in those
 games, including 6-1 as the visiting team.
- Playing out of position due to both the team's point guards being out due to medical concerns, Adam Seiko was the unsung hero of
 the Aztecs 66-55 win at UNLY on Jan. 1. In a career-high 38:06 of game action, he grabbed a career-best 7 rebounds, dished out a
 season-high three assists while turning the ball over just twice as the main ball handler for SDSU.
- Keshad Johnson earned Mountain West Player of the Week honors for his 10-point, 11-rebound performance at UNLY on Jan. 1.
- Matt Bradley has played UNLV twice, and has averaged 20.0 points per game against the Runnin' Rebels. Trey Pulliam set his major college single game scoring mark, 18 points at UNLV (1-26-20) and has shot 51.7 percent for the floor in three games. He along with Nathan Mensah are averaging over 7.0 points per game against UNLV, scoring 7.3 and 8.2 points, respectively. Adam Seiko has played more games against UNLV than any player currently on the Aztecs roster (7 games). All-time series meetings against UNLV can be found in the columns on page four and five. Career stats of current San Diego State student-athletes against the Runnin' Rebels are located below.

Player Recor	d GP	GS	MinAvg.	FG-A	Pct.	3FG-A	Pct.	FT-A	Pct.	OR	DR	TR	RPG	Ast.	TO	Blk.	Stl.	Pts.	PPG
Matt Bradley 2-	0 2	2	70-35.0	12-32	.375	5-14	.357	11-14	.786	5	7	12	6.0	1	3	1	2	40	20.0
Chad Baker-Mazara 1-	0 1	0	18-18.0	5-6	.833	1-1	1.000	0-0	.000	0	5	5	5.0	0	3	2	1	- 11	11.0
Nathan Mensah 5-	0 5	5	109-27.3	12-31	.387	0-0	.000	17-25	.680	15	15	30	6.0	1	4	8	0	41	8.2
Trey Pulliam 2-	1 3	1	65-21.7	8-14	.571	2-4	.500	4-7	.571	1	6	7	2.3	10	5	0	2	22	7.3
Keshad Johnson 3-	0 3	1	50-16.7	5-12	.417	1-4	.250	4-5	.800	4	11	15	5.0	0	1	0	1	15	5.0
Aguek Arop 4-	1 5	0	81-16.2	11-19	.579	1-3	.333	1-5	.200	5	13	18	3.6	6	6	4	6	24	4.8
Adam Seiko 6-	1 7	1	95-13.6	4-11	.364	3-9	.333	7-8	.875	0	16	16	2.3	5	5	0	1	18	2.6
Joshua Tomaic 2-	0 2	0	24-12.0	1-3	.333	0-0	.000	0-0	.000	1	3	4	2.0	0	1	0	0	2	1.0
Keith Dinwiddie Jr. 1-	0 1	0	15-15.0	0-5	.000	0-3	.000	1-2	.500	0	2	2	2.0	2	0	0	0	1	1.0
Lamont Butler 1-	0 1	0	9-9.0	0-4	.000	0-0	.000	0-0	.000	2	2	2	2.0	1	1	0	1	0	0.0
Tahirou Diabate 1-	0 1	0	4-4.0	0-4	.000	0-0	.000	0-0	.000	2	2	4	4.0	0	0	0	0	0	0.0
Jared Barnett 1-	0 1	0	2-2.0	0-0	.000	0-0	.000	0-0	.000	0	0	0	0.0	0	1	0	0	0	0.0

LAST TIME VS. UNLV

San Diego State 66, UNLV 55

Jan. 1, 2022 | Thomas & Mack Center | Las Vegas, Nev. | Attn: 5,082

LAS VEGAS - Matt Bradley had 17 points and seven rebounds and Keshad Johnson recorded his first career double double, 10 points and 11 rebounds, to carry San Diego State to a 62-55 win over UNLV on Saturday in each program's Mountain West Conference opener. The victory was San Diego State's 15th-straight against Mountain West Conference opponents and its 12th win against UNLV in Thomas & Mack Center in its last 13 tries.

San Diego State (9-3, 1-0) earned its fourth consecutive victory. Chad Baker added 11 points. Nathan Mensah had 10 points, seven rebounds and four blocks to move into third place on the program's career blocked shots list. He has 130 rejections in his Aztecs career.

The Aztecs held UNLV to 29.7 percent field goal shooting. That is the lowest for the Runnin' Rebels since they shot 29.0 percent against No. 14 North Carolina on Nov. 30, 2020 (neutral site game). The last time they were held to this percentage or lower at Thomas & Mack Center was Jan. 4, 2017, against Boise State

Trailing by as many as seven points, 20-13, midway through the first half, SDSU used a 22-12 run in the final nine minutes to take a three-point, 35-32 advantage into the intermission.

The San Diego State defense limited UNLV to 23 points in the second half, a season low for the team, and built a 10-point lead with just over half a minute to play before earning the seven point victory.

SDSU dominated the paint, outscoring UNLV 30-16 and outrebounded the Runnin' Rebels, 55-42. For the Aztecs, it enjoyed season highs in offensive rebounds (19), defensive rebounds (36), total rebounds (55) and rebound margin (+13).

Donovan Williams had 16 points and three blocks for the Runnin' Rebels (8-6, 0-1), whose four-game win streak ended. Bryce Hamilton added 15 points. Royce Hamm Jr. had 14 rebounds.

San Diego State won the game despite being without two starting guards in Trey Pulliam and Lamont Butler. The pair are averaging 20.3 of the team's 64.5 points per game.

THE BIG NOTE

Brian Dutcher has been on the SDSU sidelines for 35 of SDSU's 39 victories in the series. Those 35 wins have come against 10 different UNIV head coaches (Bill Bayno, Max Good, Charlie Spoonhour, Jay Spoonhour, Lon Kruger, Dave Rice, Todd Simon, Marvin Menzies, T.J. Otzelberger and Kevin Kruger).

SAN DIEGO STATE VS. THE MOUNTAIN WEST CONFERENCE

- San Diego State is 398-305 vs. current members of the Big West Conference and had won 16-straight matchups against its conference
 opponents, prior to its loss to Boise State (Jan. 22).
- On its home floor, the SDSU has a 233-90 (72.1 percent) record against the Mountain West, has won 10 of its last 11 league games and
 has outscored its opponents by 15.5 points per game in those contests.
- The Aztecs are 94-92 away from home against members of the Mountain West since the start of the 1999-00 season. Of those 94 victories, 48 have come by 10 or more points, including 8 of the last 11.
- Overall San Diego State has won 56.6 percent (398-305) of its games against the current Mountain West teams (H: 233-90, A: 131-195, N: 34-20).

PLAYER TIDBITS

Senior Guard Matt Bradley

Overall: 15.1 points, 5.0 rebounds, 2.1 assists, 41.0 FG%

Preseason Mountain West Newcomer of the Year

Mountain West Player of the Week (Jan. 10)

Two-time second-team All-Pac-12 (2019-20 & 2020-21)

- In 2020-21, was 1-of-5 players in Division I to average 18.0 points per game, while shooting at least .455 from the field, .364 from the bonus distance, a minimum of .821 from the line, and grabbing 4.6 rebounds per game.
- 1,292 pts. in 85 career games entering 2021-22 (1-of-12 players nationally to score at least 1,290 points in the last three seasons) & left Cal as the No. 21 career scorer.
- Among active Division I players, ranks No. 42 in points per game (15.2) & No. 77 in total points (1,501).
- Included on the Preseason Wooden, Naismith & Jerry West Shooting Guard Award watch lists.
- Led the Aztecs w/23 points vs. UC Riverside (11/9) the most in an Aztec debut since Jerome Habel scored 23 points vs. California on Nov. 18, 2006.
- In 3 road games this season is averaging 15.7 points, 4.7 rebounds, 1.3 assists and 1.3 steals in 29.7 minutes.
- In 8 career games (6-6) against Mountain West opponents, five of which came while at Cal, has averaged 16.3 points (42-of-95 FG, .442; 17-of-40 3FG, .425 & 29-of-34 FT, .853), with 4.8 rebounds, 1.4 assists & 0.9 steals.
- In the last 63 games (25-38 record) has reached double figures 58 times, including 11 times (10-1) in 14 games as an Aztec.
- One of two active guards in Division I, whose first collegiate season was in 2018-19, to have at least 1,500 points, 440 rebounds and shot
 .430 from the floor and at least .389 from 3-point distance for his career (also: Tevin Brown at Murray State). But he is the only player
 to do it in less than 100 games.

Senior Guard Trey Pulliam

Overall: 9.5 points, 2.8 rebounds, 3.7 assists, 1.3 steals, 40.0 FG%

2020-21 Honorable Mention All-Mountain West (media)

- In his last 24 games, has averaged 9.9 points, 3.9 assists, 2.9 rebounds compared to 4.0 points, 2.3 assists and 2.3 rebounds in his first 49 games as an Aztec.
- Can play both point and shooting guard & scores from all three levels.
- In 43 career games vs. Mountain West competition (37-6) is averaging 5.4 points on 42.7 percent shooting (97-of-227) with 2.4 rebounds, 2.6 assists and 1.0 steals.
- His combined 30 points vs. Cal State Fullerton (12/8) & Saint Mary's (12/17) is the highest two-game output of his major college career.
- At the start of this season, among players who began their DI career in 2019-20 and are still competing, his 53 victories and .883 winning
 percentage (53-7) in his first two seasons rank 2nd in the NCAA and his 159 assists are tops among the group.
- Equaled a major college career-bests with 8 assists vs. Georgetown (11/25) and 7 rebounds vs. Cal State Fullerton (12/8).
- In his SDSU career, when he totals at least four assists in a game, the Aztecs are 19-4.
- Missed the first game of his Aztecs career at UNLV (1/1), snapping a 71-game streak, which included 39 straight starts.
- For his career (73 games) has a 2.11:1 assist-to-turnover ratio.
- 13 of his 15-career double figure scoring games have come in the last 24 contests.
- In 2019-20 scored a career-high 18 points on 6-of-6 shooting from the floor at UNLV (1/26), becoming the fifth player in the Dutcher/
 Fisher era, and first since Zylan Cheatham (vs. Savannah State, 11-28-16), to score at least 18 points without missing a shot from the field
 (previous four players: Cheatham, Aerick Sanders, Kyle Spain and Billy White).

Sophomore Guard Lamont Butler

Overall: 9.9 points, 2.6 rebounds, 2.2 assists, 2.2 steals, 41.7 FG%

Paycom Wooden Legacy All-Tournament Team

- Has scored in double figures in the last three games (10.7 ppg), the longest streak of consecutive double digit games in his career.
- Appeared in the first 35 games of his college career, including two starts in 2020-21 and five games this year before an injury vs. Long Beach State shelved him for 40 days/5 games.
- In 3 career games against Wyoming, has averaged 10.7 points, 3.7 assists and 2.0 rebounds, while shooting 11-of-19 FG (.579), 4-of-7 from 3GF (.571) & 6-of-10 (.600) from the line.
- Dished out a career-high 6 assists vs. Wyoming (1/28/21).
- Scored a career-best 16 points (6-of-6 FG & 3-of-3 3FG) vs. Georgetown (11/25) in the semifinal of the Paycom Wooden Legacy (the
 first SDSU player in 26 seasons to post a perfect night shooting from the field with at least six field goal attempts and at least three
 3--point field goal attempts).
- Was the only freshman to appear in all 28 games last year & earned his first two starts at Air Force (1/22/21 & 1/24/21), and this
 season has played in all seven games, including earning a starting assignment in each of the last five contests.
- His 13 points at Utah State (1/16/21) are the most by a San Diego State true freshman since Matt Mitchell scored 17 points at Air Force on Feb. 21, 2018.
- Combine his 13 pts & 5 steals at Utah State (1/16/21) and he is just the third San Diego State true freshman to have at least that many
 points and steals in a game since the start of the 1996-97 season (Kyle Spain & Richie Williams in 2005-06).
- Is the first Aztec true freshman to start back-to-back games (1/22/21 & 1/24/21 vs. Air Force) since Nathan Mensah on Match 15 & 16 in the 2018-19 season and is just the third freshman in the last four-plus seasons to start a game for SDSU (Matt Mitchell & Nathan Mensah).

AZTEC COACHING STAFF

HEAD COACH

BRIAN DUTCHER

- 5th season as head coach (106-35 record, 55-19 MW)
- 23rd year at SDSU
- 1989 NCAA champion
- 3 NCAA title game appearances
- 18 NCAA tournament appearances
- 14-time Mountain West champion
- 2020 USA Today National Coach of the Year
- 2020 & 2021 MW Coach of the Year (coaches & media)
- 2020 & 2021 NABC District 17 Coach of the Year
- 2020 USBWA District IX Coach of the Year

ASSISTANT COACH

DAVE VELASQUEZ

- 9th season as assistant coach (211-73 record, 110-38 MW)
- 20th season at San Diego State, 9th as AC
- Started as a student manager in 2002-03, then head manager, walk-on, scholarship athlete, director of player development and now AC

ASSISTANT COACH

CHRIS ACKER

- 3rd season as assistant coach (63-11 record, 33-5 MW)
- 7th year as a Division I AC
- Was 92-9 in six years as HC at Citrus College in Los Angeles
- Won a state title w/ Citrus College in 2008
- · Played professionally in both internationally and domestically

ASSISTANT COACH

JAYDEE LUSTER

- 1st season as assistant coach (10-4 record, 2-1 MW)
- 6th season as a Division I AC

AP APPEARANCES (since 2010-11)

California schools ranked by total number of appearances.

Rk.	Team	No.
1.	San Diego State	88
2.	UCLA	59
3.	Saint Mary's	39
4.	USC	27
5.	California	11

30-WIN SEASONS IN CALIFORNIA (since 2010-11)

California schools that have compiled 30 win seasons since the start of the 2010-11 campaign.

San Diego State (3)

34-3 (2010-11)

31-5 (2013-14)

30-2 (2019-20)

Saint Mary's (1)

30-6 (2017-18)

UCLA (1)

31-5 (2016-17)

AZTECS IN THE MOUNTAIN WEST (through games of Jan. 22)

<u>TEAM RANKINGS</u>
Scoring Offense (No. 10)
Scoring Defense (No. 2)
<u>Scoring Margin (No. 5)</u> +7.2/g
Field Goal Percentage (No. 11)
Field Goal Percentage Defense (No. 1)
Three-Point Field Goal Percentage (No. 10)
Three-Point Field Goal Percentage Defense (No. 1)
Free Throw Percentage (No. 9)
Rebounding Offense (No. 3)
Rebounding Defense (No. 7)
Rebounding Margin (No. 6)+2.0/g
Offensive Rebounds per Game (No. 2)
Defensive Rebounds per Game (No. 7)
Assists (No. 11)
Assist-to-Turnover Ratio (No. 9)
<u>Turnover Margin (No. 3)</u> +1.6/g
<u>Steals (No. 1)</u>

PLAYER RANKINGS

Aguek Arop (Forward)

Steals (No. 6)	. 1.55/q
Offensive Rebounds (No. 8)	. 1.91/a
·	. 0

Chad Baker-Mazara (Guard) Blocked Shots (No. 15)

Matt Bradley (Guard)	
Free Throw Percentage (No. 6)	800
Scoring (No. 12)	
Field Goal Percentage (No. 14)	410

Nathan Mensah (Forward)

Blocked Shots (No. 1)	2.29/a
Rebounding (No. 7)	
Offensive Rebounds (No. 6)	2.43/a
Defensive Rebounds (No. 8)	5.43/a

Tray Pulliam (Guard)

noy romain (coura)	
Assist-to-Turnover Ratio (No. 6)	1.71:1
Steals (No. 8)	
Assists (No. 9)	
• • • • • • • • • • • • • • • • • • • •	, 3

2020-21 MW PRESEASON AWARDS

Preseason All-Conference Team

David Roddy, Jr., F, Colorado State Isaiah Stevens, Jr., G, Colorado State Orlando Robinson, Jr., F. Fresno State Grant Sherfield, Jr., g, Nevada Bryce Hamilton, Sr., G, UNLV

Preseason Player of the Year

Grant Sherfield, Jr., g, Nevada

Preseason Newcomer of the Year Matt Bradley, Sr., G, San Diego State

Preseason Freshman of the Year

Keshon Gilbert, G. UNLV

2021-22 MW PREDICTED ORDER OF FINISH

Place	Team	Points (1st place votes)
1.	Colorado State	207 (11)
2.	San Diego State	201 (7)
3.	Nevada	189 (2)
4.	Boise State	147
5.	Utah State	127
6.	Fresno State	119
7.	UNLV	109
8.	New Mexico	79
	Wyoming	79
10.	San Jose State	40
11.	Air Force	23

- Is the only player to compile at least 13 points & 5 five rebounds off the bench (at Utah State on 1/16/21) for SDSU, regardless of class, in the last 25 years.
- Passed NBA Hall of Famer Reggie Miller as Riverside Poly High School's all-time leading scorer with more than 1,800-career points, shooting .432 (642-of-1,485) from the floor, with 559 assists and 271 steals.
- The team is 29-8 in games in which he has played, and is 7-2 in his starts, where he is averaging 9.9 points, 3.1 rebounds & 2.8 assists.

Senior Forward Nathan Mensah

Overall: 7.9 points, 7.9 rebounds, 2.3 blocks, 45.4 FG%

2020-21 Honorable Mention All-Mountain West (coaches & media)

2020-21 Mountain West All-Defensive Team

- Enters the UNLV game No. 3 on the program's career blocks list with 132 & is No. 42 and No. 49 among active D1 players in total blocks and blocks per game (1.48), respectivley.
- Only player in the nation, who in 14 games or less have blocked at least 32 shots, have a field goal percentage of at least .454, and have at least one made 3-pointer.
- Against Long Beach State grabbed 11 rebounds without scoring a point. He is the only Aztec, since the start of the 1996-97 season, to grab double digit rebounds in a game but not appear in the scoring column.
- His 1.48 blocks per game for his career is the fourth highest among Aztecs who have at least 100 rejections in their career and is higher than San Diego State Hall of Fame inductee Michael Cage (1.05).
- Has at least one blocked shot (41 total) in 21 straight games, the longest of 3 double-digit streaks of his career & has at least one block
- Has recorded multiple blocks in nine of the last 11 games, a total of 38 times in his career and the Aztecs are 30-8 in those games.
- With 11 rebounds vs. Long Beach State (11/30) became the seventh player in the Dutcher/Fisher era (since the start of the 1999-00 season) to score 500 points, grab 500 rebounds and block 100 shots as an Aztec.
- Established a career-best w/ 19 points (9-of-12 FGs) vs. UC San Diego (12/22).
- In 2020-21, was one of three players in Division I to record at least 18 points, 13 rebounds and 6 blocks in a game and among them had the best shooting .889 (8-of-9 FGs) & free throw percentage 1.000 (2-of-2).
- In his career when he grabs double digit boards, the Aztecs are 12-0.
- In the last five games, is averaging 8.8 points, 8.2 rebounds, 2.2 blocks and 0.8 steals.
- Has blocked at least one shot in MW action in 35-of-46 games & has multiple shots blocked in 16 of those 35, including matching his career-high in a MW game 4 at UNLV (1/1).

Junior Forward Keshad Johnson

0.69/g

Overall: 6.4 points, 4.6 rebounds, 1.1 assists, 50.7 FG%

Mountain West Player of the Week (Jan. 3)

- In his last five games, is averaging 7.8 pts on 15-of-29 FG (.517), 1-of-5 3FG (.200) & 8-of-14 FT (.571), and 5.6 rebounds, 1.0 blocks, 1.0 assists & 0.6 steals.
- In 18 games as a freshman, played double digit minutes three times. In the last two seasons (38 games), has done it 32 times, including in 27 of the last 28 games.
- In his career, when he has at least 4 rebounds in a game the Aztecs are 17-4, and he averages 6.1 points, 6.1 rebounds and 1.0 assists in those games.
- When he grabs multiple offensive boards in a game, including the Aztecs 79-49 win over No. 20 Colorado State (1/8), he averages 5.4 points, 5.7 rebounds, and SDSU is 13-4 in those games.
- In three road games in 2021-22, he averages 6.0 pts, 8.0 rebs. & 0.7 blocks.
- Leads the team in dunks (15), including a single-game team high 4 vs. Long Beach State (11/30).
- Has broken into the starting lineup this year with an opening tip nod in each of the team's first 14 contests.
- Has played in 31 consecutive games, the longest streak of his collegiate career.

Senior Guard Adam Seiko

Overall: 5.6 points, 2.5 rebounds, 1.0 assists, 0.6 steals, 42.0 FG%

- 77-of-100 career buckets (77.0 percent) have been from distance and 208-of-253 shots (82.2 percent) have come from beyond the
- Entering 2021-22 has averaged 1.5:1 assist-to-turnover ratio and 1.48 turnovers per 40 minutes played.
- In 5 games competing for the Ugandan National Team in AfroBasket 2021, averaged 13.0 points (.488 FG%, .469 3FG% & 1.000 FT%), 3.4 rebounds, 2.5 assists & 1.2 steals.
- His 4-of-4 shooting from beyond the arc vs. Saint Mary's (12/17) marks the ninth time in the Dutcher/Fisher era that an SDSU player has been perfect from three-point range, minimum four attempts, in a game.
- From Cal State Fullerton (12/8) to UC San Diego (12/22), he knocked down 10 consecutive 3-pointers.
- Has 19 career games with multiple 3-pointers & the Aztecs are 16-3 in those games and have won 9 straight.
- Has committed one or fewer turnovers in 88-of-99 (88.9 percent) career games and he has two or fewer turnovers in 98-of-99 career
- For his career, he averages 1.3 turnovers per 40 minutes played & has a better than 1.57:1 assist to turnover ratio.
- San Diego State is 36-11 (.766) in games in which Seiko has at least one 3-pointer and is 35-7 (.833) when he shoots at least 50.0 percent from the field.
- Missed two games (vs. Southern California & Long Beach State) due to a leg injury. It was the first time in his 97-game career that he has missed consecutive games.

MATT BRADLEY NAMED MOUNTAIN WEST PLAYER OF THE WEEK

SAN DIEGO — San Diego State guard Matt Bradley has been named the Mountain West Player of the Week for the week ending on Jan. 9. The announcement was made from the league office in Colorado Springs, Colo., on Monday morning.

In dismantling the previously unbeaten and 20th-ranked Colorado State Rams, 79-49, Bradley scored a game and season-high 26 points, pulled down seven rebounds and had a pair of steals in 31:47 of court action.

The San Bernardino, Calif., native was 10-of-17 (.588) from the field, including 4-of-6 (.667) from the bonus distance, and 2-of-2 from the line. His 10 field goals and four 3-pointers are season-bests, and his two steals matched his season best. His 26 points were just three off his career high. Bradley scored in double figures for the seventh straight game and the 11th time this season.

The senior guard's first two points came on a pair of free throws just over two minutes into the game, but he then missed three of his first four field goal attempts, including a 3-pointer. He made his second bucket, a layup with 6:34 to play before intermission to give SDSU a 24-22 lead, and over his succeeding 22:10 went 8-of-12 (.667) from the floor, including 4-of-5 (.800) from distance.

With less than two minutes to play in the first half, his jumper in the lane put San Diego State up 32-30, a lead that the Aztecs would never relinquish.

He missed his first field goal attempt of the second half, but on the ensuing two possessions, banged home a pair of 3-pointers to extend SDSU's lead to nine, 43-34. He scored twice more, on a pair of jumpers as the route was on.

The 30-point victory is the largest against an opponent ranked in the AP Top 25 in program history. SDSU improved to 7-3 against ranked Mountain West teams, to less than 30.0 percent shooting.

This is Bradley's first Mountain West Player of the Week honor, the third conference player of the week distinction of his collegiate career, having won two Pac-12 Player of the Week awards while he was at California, and the second for an Aztec in as many weeks.

KESHAD JOHNSON NAMED MOUNTAIN WEST PLAYER OF THE WEEK

SAN DIEGO — San Diego State's Keshad Johnson has been named the Mountain West Conference's Player of the Week for the week ending on Jan. 2. The announcement was made from the league office in Colorado Springs, Colo., on Monday morning.

In winning its conference opener on Saturday, 62-55 over UNLY at Thomas & Mack Center in Las Vegas, he scored 10 points, grabbed 11 rebounds and had a block to help improve the Aztecs record to 9-3 on the year and 1-0 in league games.

Johnson's 11 boards led the team and are a season high, and his three offensive rebounds matches his season best. The three offensive boards, all pulled down in the first half, were turned into seven of the Aztecs 16 second chance points in the game.

Four of those 16 points were scored by the Oakland, Calif., native himself. His first two offensive rebounds led to both the Aztecs first bucket of the game, a Matt Bradley 3-pointer, and a Johnson putback with 1:01 to play in the first half to push SDSU's advantage to six points, 35-29.

The first of Johnson's 10 points came on a pair of free throws w/ 5:14 left in the first half and tied the game at 25-25. From there San Diego State trailed just once more in the game. In the contest, he shot .500 from the floor (4-of-8), knocked down 2-of-3 from the line, and committed just one turnover in 30 minutes of game action.

Johnson predominantly covered UNLV's Bryce Hamilton when he was on the floor and held the 44.0 percent shooter to just 31.5 percent and more than three points below his season average of 18.6 points per outing. For the game, the Aztecs limited the Runnin' Rebels to just 29.7 percent shooting, a season-low for UNLV which came into the game hitting 42.6 percent from the floor.

This is the first Mountain West weekly award of the season for an Aztec this season, and the first of Johnson's career.

BRADLEY INCLUDED ON WOODEN, NAISMITH & JERRY WEST AWARD WATCH LISTS

Senior Matt Bradley has been included on three of the most prestigious watch lists in college basketball.

On Monday it was revealed that he is one of 50 players to be included on the Naismith National Player of the Year watch list.

On Tuesday he was named one of the early favorites to earn the 2022 John R. Wooden Award Men's Player of the Year and is the first Aztecs to garner the honors recognition since Malachi Flynn appeared on the national ballot in 2020.

In 2020-21, his third and final season competing for California, Bradley was 1-of-5 players in Division I to average 18.0 point per game, while shooting at least 45.5 percent from the floor, 36.4 percent from distance, a minimum of 82.1 percent from the line, and grab 4.6 rebounds per game. Except for his rebounding average, those other statistics would have all ranked the top-5 in the Mountain West last year. In addition, the San Bernardino, Calif., native, was one of 23 players in a Power-5 conference to shoot at least 45.5 percent overall and 36.4 percent from the bonus distance in 2020-21 and would have been the only player in the Mountain West to compile those stats last season.

A 2020-21 second-team All-Pac12 performer, he scored in double figures in 21 of the 22 games in which he appeared, finishing with 15+ points 15 times, and 20+ points 11 times, including a career-high 29 points vs. Colorado (2/13). His 11 20+ point games ranked No. 2 in the Pac-12 in 2020-21.

Over a three-year, 85 game career with the Bears, he scored 1,292 points and left California as the program's No. 21 career scorer. The 2021-22 Mountain West Preseason Newcomer of the Year is one of 12 players nationally to score at least 1,290 points in the last three seasons. Bradley is the only player in the Mountain West conference to be included on the watch list.

Just under two weeks ago, Bradley was included on the Naismith Memorial Basketball Hall of Fame's initial watch list for the Jerry West Shooting Guard of the Year Award, the most prestigious individual honor a collegiate shooting guard can earn.

AZTECS INK TWO 4-STAR PROSPECTS

SAN DIEGO — One of the most exciting days of the year is National Signing Day and fans of San Diego State men's basketball have a lot to be excited about. The Aztecs have inked a pair of 4-start recruits in Elijah Saunders and Miles Byrd. Head men's basketball coach Brian Dutcher made the announcement on Wednesday afternoon.

Saunders is a 6-8, 220-pound forward who will graduate from Sunnyslope High School in Phoenix, Ariz., this year. He is a 4-star recruit, nationally ranked No. 115 at his position and No. 23 at power forward and No. 8 in Arizona according to 247Sports, who has a big body and is equally comfortable down on the block as well as beyond the 3-point line. Saunders can run the floor, has a quick release, and scores with his back to the basket as well as off the bounce. He has shown the ability to attack closeouts, handle the ball, & finish thru contact.

As a junior, the No. 145 ranked recruit in the nation, according to Rivals, averaged 15.7 points, 6.5 rebounds, and 2.0 assists in 22 games according to Maxpreps. Sunnyslope finished the season on an 11-game winning streak and were 21-1 overall on its way to the 2021 Arizona Interscholastic Association (AIA) Conference 6A Boys Basketball State Championship and were ranked No. 4 in the state. Saunders was named to The Arizona Republic All-Arizona team.

In 2019-20, Saunders sophomore season, Sunnyslope was 23-6, including 9-3 in 5A League action. The team finished the year ranked No.

11 in the state. In his freshman year, Saunders played at Rancho Solano Prep in Scottsdale, Ariz., and averaged 5.8 points and 3.6 rebounds.

Saunders chose San Diego State over 24 other offers, including Miami, Notre Dame, South Carolina, St. John's and Virginia, as well as Mountain West programs UNLV. New Mexico, Nevada, Fresno State and San Jose State.

Byrd is a 6-7, 185-pound shooting guard who will graduate this year from Lincoln High School in Stockton, Calif. A four-star prospect, according to 247 Sports, Byrd is nationally rated as the No. 162 recruit, the No. 20 shooting guard and No. 15 in California. The lefty is the prototypical Aztec shooting guard.

He averaged a team-leading 19.0 points, 3.5 steals and 2.2 blocks in an eight-game COVID-19 shortened 2020-21 season. His 5.7 rebounds and 3.5 assists ranked second on the sauad.

In a 28-game sophomore campaign his numbers were 12.3 points, 6.4 rebounds, 2.8 assists, 2.4 steals per game. Per 32 minutes played, he averaged 17.8 points, 9.3 rebounds, 4.0 assists, and 3.2 steals. Lincoln posted a 25-4 overall record, including 10-2 in Tri-City Athletic League play and competed in the CIF-Sac Joaquin Section 2020 Division I Boys Basketball Championship. Combined he shot better than 40 percent

AZTECS IN THE ASSOCIATION IN 2021-22

Kawhi Leonard - Los Angeles Clippers

2011 NBA Draft - San Antonio Spurs (Round 1, Pick 15)

Games	Pts	Reb.	Ast.	FG%	3FG%	FT%	eFG%
576	19.2	6.4	2.9	49.3	38.4	85.8	54.7

NBA Champion - 2014, '19 NBA Finals MVP - 2014, '19

All-NBA First Team - 2016, '17, '21 All-NBA Second Team - 2019, '20

NBA Defensive Player of the Year - 2015, '16 NBA All-Defensive First Team - 2015, '16, '17 NBA All-Defensive Second Team - 2014, '19, '20, '21

NBA All-Star - 2016, '17, '19, '20, '21

NBA All-Star MVP - 2020 NBA Finalist - 2013, '14, '19 NBA All-Rookie First Team - 2012

Jalen McDaniels - Charolotte Hornets

2019 NBA Draft - Charlotte Hornets (Round 2, Pick 52)

Games	Pts	Reb.	Ast.	FG%	3FG%	FT%	eFG%
102	6.8	3.6	1.1	47.7	35.3	70.9	54.6

Malachi Flynn - Toronto Raptors

2020 NBA Draft - Totonto Raptors (Round 1, Pick 29)

Games	Pts	Reb.	Ast.	FG%	3FG%	FT%	eFG%
74	5.8	1.9	2.2	36.9	31.1	77.8	44.6

Jordan Schakel - Washington Wizards

2021 NBA Draft - Washington Wizards (Free Agent Signing)

Games	Pts	Reb.	Ast.	FG%	3FG%	FT%	eFG%
2	0.0	1.5	0.0	0.00	0.00	-	0.00

300 WINS IN VIEJAS

With a win against Boise State on Saturday, San Diego State will have won its 300th game in Viejas Arena.

First Game	Nov. 17, 1997 vs. Brigham Young Brigham Young 73, San Diego State 59
First Win	Nov. 26, 1997 vs. Southwest Texas
	San Diego State 79, Southwest Texas 57
100th Victory	Dec. 17, 2007 vs. Navy
	San Diego State 86, Navy 76
200th Victory	Dec. 14, 2014 vs. San Diego
	San Diego State 57, San Diego 48

AZTECS NATIONALLY IN 2021-22

TEAM RANKINGS

Scoring Defense (No. 3)	
Field Goal Percentage Defense (No. 4)	369
3-Point Field Goals Percentage Defense (No. 11)	
Fewest Turnovers (No. 17)	
Fewest Fouls (No. 24)	238
Blockled Shots per Game (No. 32)	5.1
W/L Percentage (No. 72)	
Steals per Game (No. 72)	7.9
Blocks (No. 93)	
Turnover Margin (No. 95)	
Scoring Margin (No. 99)	+7.2/g
PLAYER RANKINGS	
I LATER RAIRINGS	
Aguek Arop (Forward)	
Steals per Game (No. 202)	1.6
Offensive Rebounds per Game (No. 348)	1.9
Matt Bradley (Guard)	
Free Throw Percentage (No. 151)	
Points per Game (No. 206)	
Field Goal Percentage (No. 277)	
Nathan Mensah (Forward)	
Blocked Shots per Game (No. 35)	2.3
Blocked Shots (No. 45)	32
Rebounds per Game (No. 97)	7.9
Defensive Rebounds per Game (No. 117)	5.4
Offensive Rebounds per Game (No. 151)	2.4
Rebounds (No. 294)	
Trey Pulliam (Guard)	
Assists per Game (No. 176)	
Assist-to-Turnover Ratio (No. 177)	1./1:1

2021-22 PLAYER HONORS

Matt Bradley

Preseason Mountain West Newcomer of the Year Mountain West Player of the Week (Jan. 10)

Jerry West Shooting Guard Award Preseason Watch List John R. Wooden Award Preseason Watch List Naismith Trophy Preseason Watch List

No. 24 among returning players in 2021-22 -Andy Katz (360 Podcast)

Preseason First-team All-Mountain West No. 10 Impact Transfer (nationally)

-Jon Rothstein

Chad Baker-Mazara

No. 10 Under the Radar Transfer (nationally)

-Jon Rothstein

<u>Lamont Butler</u>

All-Tournament Team - Paycom Wooden Legacy

Keshad Johnson

Mountain West Player of the Week (Jan. 3)

Nathan Mensah

No. 5 Breakout Player (nationally)

-Ion Rothstein

Purple - denotes Mountain West honors (pre & in-season)

Black - denotes preseason honors Red - denotes other in-season honors from the floor over the last two seasons.

His father, Calvin Byrd, is a former college basketball player and coach, most recently working at The University of the Pacific in Stockton.

Byrd chose the Aztecs over ten other programs, including Washington, California, Stanford, Villanova, Saint Mary's, and Minnesota, as well as Mountain West programs Colorado State, New Mexico, and San Jose State.

AZTECS PREDICTED TO FINISH SECOND IN PRESEASON MEDIA POLL

- San Diego State has won a Mountain West-record 14 titles in men's basketball (eight regular season & six tournament), six more than any
 other Mountain West program, and despite that winning both the regular season and tournament crowns last season, has been predicted
 to finish in second by a poll of the media that regularly cover the conference.
- SDSU has been predicted to finish either first or second in the Mountain West media's preseason poll in each of the last eight years. It is also
 the 13th time in the last 17 years that San Diego State has been picked first or second in the Mountain West's preseason poll. The Aztecs
 have garnered at least one first-place vote in the preseason poll in seven of the last eight years.
- Complete Mountain West media preseason predicted order of finish is located in the column on page 6.

MOUNTAIN WEST OPENERS

Facing its 2021-22 Mountain West Conference opener in Las Vegas two Saturdays ago, here is some San Diego State Mountain West opener info:

- In its 23 openers to Mountain West play, the Aztecs have a 15-8 record.
- San Diego State is 8-3 when its league opener is on the road.
- San Diego State head coach Brian Dutcher is 2-3 in league openers, with four of those five games being played on the road.
- San Diego State and UNLV have played twice in a league opener, in 2011-12 in Viejas Arena and this season at the Thomas & Mack Center with both games resulting in an Aztecs victory.

MOUNTAIN WEST HOME OPENERS

With its 2021-22 Mountain West Conference home opening win on Saturday, here is some San Diego State Mountain West home opener info:

- In its 23 home openers to Mountain West play, the Aztecs have a 17-6 record.
- San Diego State is 12-1 in its first Mountain West home game when that game is not its first league game in a season.
- San Diego State head coach Brian Dutcher is 4-1 in league home openers, with his only loss being a 67-70 defeat to Colorado State on lan 2 2021
- San Diego State and Colorado State have played five times in the Aztecs league home opener and SDSU is 4-1 in those games, 81-69 on
 Jan. 19, 2002, 83-75 on Jan. 4, 2006, 79-72 in overtime on Jan. 12, 2013, 67-70 on Jan. 2, 2021 and Saturday's 79-49 destruction of
 No. 20 Colorado State.

2021-22 SAN DIEGO STATE ALPHABETICAL ROSTER

Most R	ecent Division I Sec	ISON								
No.	Name	Pos.	Ht.	Wt.	Yr.	Exp.	PPG	RPG	APG	Hometown (High School/Previous School)
14	Cade Alger	F	6-9	190	So.	SQ	1.6	0.3	0.0	Ripon, Calif. (Ripon Christian High/Seattle University)
33	Aguek Arop	F	6-6	220	Sr.	3L	4.2	2.3	0.7	Omaha, Neb. (Omaha South High)
20	Chad Baker-Mazara	^ G	6-7	190	So.	TR	9.5	2.9	1.1	Santo Domingo, Dominican Republic (SPIRE Academy (Ohio)/Duquesne)
21	Jared Barnett	G	6-1	145	Jr.	SQ	0.5	0.3	0.5	Los Angeles, Calif. (Westchester High)
3	Matt Bradley^	G	6-4	220	Sr.	TR	18.0	4.6	1.7	San Bernardino, Calif. (Wasatch (Utah) Academy/California)
42	Triston Broughton	G	6-4	190	So.	SQ	0.0	0.0	0.0	Ladera Ranch, Calif. (Tesoro High)
24	Tyler Broughton	G	6-4	190	So.	SQ	0.0	0.0	0.3	Ladera Ranch, Calif. (Tesoro High)
5	Lamont Butler	G	6-0	200	So.	1L	4.3	1.7	1.5	Moreno Valley, Calif. (Riverside Poly High)
22	Tahirou Diabate^	F	6-9	225	*Sr.	TR	9.6	5.1	0.4	Bamako, Mali (Teikyo Nagaoka High (Niigate, Japan)/Portland)
10	Keith Dinwiddie Jr.	G	6-0	185	So.	SQ	5.1	0.3	0.4	Los Angeles, Calif. (Fairfax Senior High)
11_	Demarshay Johnson J	r. G	6-10	210	Fr.	HS				Richmond, Calif. (Salesian College Prep)
0	Keshad Johnson	F	6-7	210	Jr.	2L	4.0	2.8	0.5	Oakland, Calif. (San Leandro High)
13	Jaedon LeDee^+	F	6-9	240	Sr.	TR	5.8	3.9	0.3	Houston, Texas (The Kindaid School/TCU)
31	Nathan Mensah	F	6-10	230	Sr.	3L	8.1	5.9	0.5	Labadi, Accra, Ghana (Findlay Prep (Nev.))
4	Trey Pulliam	G	6-3	180	*Sr.	2L	7.3	2.4	2.7	Bryan, Texas (Consolidated High/Navarro College)
2	Adam Seiko	G	6-3	210	Sr.	3L	4.2	1.3	0.8	Boston, Mass. (Sierra Canyon High (Calif.))
23	Joshua Tomaić	F	6-9	230	*Sr.	1L	4.6	3.3	0.6	Lanzarote, Spain (Canarias Academy/University of Maryland)
25	Max Wilson	G	6-5	190	Fr.	HS				Vienna, Va. (Oakton High)

^{^ -} Stats from the final full season at his previous Division I institution. * - utilizing the extra year of eligibility offered by the NCAA due to COVID-19. + - Will sit out the 2021-22 season due to NCAA transfer rules

2021-22 SAN DIEGO STATE NUMERICAL ROSTER

Most R	Recent Division I Se	ason								
No.	Name	Pos.	Ht.	Wt.	Yr.	Exp.	PPG	RPG	APG	Hometown (High School/Previous School)
0	Keshad Johnson	F	6-7	210	Jr.	2L	4.0	2.8	0.5	Oakland, Calif. (San Leandro High)
2	Adam Seiko	G	6-3	210	Sr.	3L	4.2	1.3	0.8	Boston, Mass. (Sierra Canyon High (Calif.))
3	Matt Bradley^	G	6-4	220	Sr.	TR	18.0	4.6	1.7	San Bernardino, Calif. (Wasatch (Utah) Academy/California)
4	Trey Pulliam	G	6-3	180	*Sr.	2L	7.3	2.4	2.7	Byron, Texas (Consolidated High/Navarro College)
5	Lamont Butler	G	6-0	200	So.	1L	4.3	1.7	1.5	Moreno Valley, Calif. (Riverside Poly High)
10	Keith Dinwiddie	G	6-0	185	So.	SQ	5.1	0.3	0.4	Los Angeles, Calif. (Fairfax Senior High)
11	Demarshay Johnson	Jr. G	6-10	210	Fr.	HS				Richmond, Calif. (Salesian College Prep)
13	Jaedon LeDee^+	F	6-9	240	Sr.	TR	5.8	3.9	0.3	Houston, Texas (The Kindaid School/TCU)
14	Cade Alger	F	6-9	190	So.	SQ	1.6	0.3	0.0	Ripon, Calif. (Ripon Christian High/Seattle University)
20	Chad Baker-Mazara	ı^ G	6-7	190	So.	TR	9.5	2.9	1.1	Santo Domingo, Dominican Republic (SPIRE Academy (Ohio)/Duquesne)
21	Jared Barnett	G	6-1	145	Jr.	SQ	0.5	0.3	0.5	Los Angeles, Calif. (Westchester High)
22	Tahirou Diabate^	F	6-9	225	*Sr.	TR	9.6	5.1	0.4	Bamako, Mali (Teikyo Nagaoka High (Niigate, Japan)/Portland)
23	Joshua Tomaić	F	6-9	230	*Sr.	1L	4.6	3.3	0.6	Lanzarote, Spain (Canarias Academy/University of Maryland)
24	Tyler Broughton	G	6-4	190	So.	SQ	0.0	0.0	0.3	Ladera Ranch, Calif. (Tesoro High)
25	Max Wilson	G	6-5	190	Fr.	HS				Vienna, Va. (Oakton High)
31	Nathan Mensah	F	6-10	230	Sr.	3L	8.1	5.9	0.5	Labadi, Accra, Ghana (Findlay Prep (Nev.))
33	Aguek Arop	F	6-6	220	Sr.	3L	4.2	2.3	0.7	Omaha, Neb. (Omaha South High)
42	Triston Broughton	G	6-4	190	So.	SQ	0.0	0.0	0.0	Ladera Ranch, Calif. (Tesoro High)

^{^ -} Stats from the final full season at his previous Division I institution. * - utilizing the extra year of eligibility offered by the NCAA due to COVID-19. + - Will sit out the 2021-22 season due to NCAA transfer rules

Head Coach:

Brian Dutcher (Minnesota, 1982), Fifth Season (23rd Season Overall at SDSU)

Assistant Coaches:

David Velasquez (San Diego State, 2007), Ninth Season Overall at SDSU)

Chris Acker (Chaminade, 2004), Third Season (Third Season Overall at SDSU)
JayDee Luster (Wyoming, 2011) First Season (First Season Overall at SDSU)

Assistant to the Head Coach:
Assistant A.D. - Director of Operations:
Director of Player Development:

Graduate Assistant:


Mark Fisher (Michigan, 2001), Ninth Season (20th Season Overall at SDSU)
Matt Soria (San Diego State, 2002), 15th Season (22nd Season Overall at SDSU)
JD Pollock (Kennesaw State, 2009), Fifth Season (Fifth Season Overall at SDSU)
Michael Sohikish (San Diego State, 2019) Second Season (Sixth Season Overall at SDSU)

PRONOUNCIATIONS

Keshad Johnson Nathan **Mensah** Cade Alger Triston & Tyler Broughton Adam **Seiko** AL-jer (like Alger Hiss) BROUGHT-in KEY-shawd MENSE-ah SAY-coe Aguek Arop Tahirou Diabate **Trey Pulliam** Jaedon LeDee Joshua Tomaić uh-GWUK uh-ROPE Tah-HERO DEE-uh-BOT-aye JAY-den tray pull-EE-um toe-MY-itch

SDSU BROADCAST ROSTER

UNLV vs. San Diego State | Steve Fisher Court at Viejas Arena | San Diego, Calif. | Jan. 24, 2022



0 Keshad Johnson

Forward 6-7, 210, Junior - 2L Oakland, Calif. San Leandro High

PPG: **6.4** RPG: **4.6** APG: **1.1** FG%: **50.7** 3FG: **1-13** FT%: **57.6**



2 Adam Seiko

Guard 6-3, 210, Senior - 3L Boston, Mass. Sierra Canyon High (Calif.)

PPG: **5.6** RPG: **2.5** APG: **1.0** FG%: **42.0** 3FG%: **41.0** FT%: **4-5**



3 Matt Bradley

Guard 6-4, 220, Senior - TR San Bernardino, Calif. Wasatch Academy/California

PPG: 15.1 RPG: 5.0 APG: 2.1 FG%: 41.0 3FG%: 30.5 FT%: 80.0



4 Trey Pulliam

Guard
6-3, 180, Senior - 2L
Bryan, Texas
Consolidated High/Navarro College
PPG: 9.5 RPG: 2.8 APG: 3.7
FG%: 40.0 3FG%: 37.0 FT%: 67.7



5 Lamont Butler

Guard 6-2, 200, Sophomore - 1L Moreno Valley, Calif. Riverside Poly High

PPG: **9.9** RPG: **2.6** APG: **2.2** FG%: **41.7** 3FG%: **44.0** FT%: **75.0**



10 Keith Dinwiddie Jr.

6-0, 185, Sophomore - SQ Los Angeles, Calif. Fairfax Senior High

PPG: **3.2** RPG: **1.0** APG: **0.5** FG%: **31.4** 3FG%: **30.3** FT%: **75.0**



11 Demarshay Johnson Jr.

Forward 6-9, 210, Freshman - HS Richmond, Calif. Salesian College Prep

PPG: - RPG: - APG: FG%: - 3FG%: - FT%:



14 Cade Alaer

Forward 6-9, 190, Sophomore - SQ Ripon, Calif. Ripon Christian High/Seattle U

PPG: **0.0** RPG: **0.3** APG: **0.0** FG%: **00.0** 3FG%: **00.0** FT%: -



20 Chad Baker-Mazara

Forward
6-7, 190, Sophomore - TR
Santo Domingo, Dominican Republic
SPIRE Academy/Duquesne

PPG: **5.2** RPG: **1.8** APG: **0.6** FG%: **39.3** 3FG%: **30.0** FT%: **89.5**



21 <u>Jared Barnett</u>

Guard 6-1, 165, Junior - SQ Los Angeles, Calif. Westchester High

PPG: **0.0** RPG: **0.2** APG: **0.0** FG%: **00.0** 3FG%: - FT%: -



22 Tahirov Diabate

Forward 6-9, 225, Senior - TR Bamako, Mali Teikyo Nagaoka High/Portland

PPG: 1.7 RPG: 2.1 APG: 0.0 FG%: 33.3 3FG%: 0.0 FT%: 50.0



23 Joshua Tomaić

Forward 6-9, 230, Senior - 1L Lanzarote, Canary Islands, Spain Canarias Academy/Maryland

PPG: **2.2** RPG: **1.6** APG: **0.4** FG%: **34.6** 3FG%: **26.7** FT%: **54.5**



31 <u>Nathan Mensah</u>

Forward 6-10, 230, Senior - 3L Labadi, Accra, Ghana Findley Prep (Nev.)

PPG: **7.9** RPG: **7.9** APG: **0.6** FG%: **45.4** 3FG%: **1/3** FT%: **48.9**



33 Aquek Arop

Forward 6-6, 220, Senior - 3L Omaha, Neb. Omaha South High

PPG: **4.2** RPG: **3.8** APG: **0.6** FG%: **46.3** 3FG%: **28.6** FT%: **35.3**



Head Coach

Brian Dutcher

5th season (106-35, 55-19 MW)
Honors
USA Today National Coach of the Year
2x NABC Divison I District 17 Coach of the Year
USBWA District IX Coach of the Year
2x MW Coach of the Year
Naismith Coach of the Year Finalist



Assistant Coach

Dave Velasquez

9th season (211-73, 110-36 MW)

Defensive emphasis

20th season overall at SDSU

In 2002-03 was a student manager, then head manager, walk-on, scholarship athlete, director of player development and now AC



Assistant Coach

Chris Acker
3rd season (63-11, 33-5 MW)

Offensive emphasis
7th season as a Division 1 AC
In 6 seasons as HC at Citrus College (92-9),
and led Citrus to a California state title in



Assistant Coach

JayDee Luster
1st season (10-4, 2-1 MW)
Recruiting emphasis
6th season as a Division I AC



BRIAN DUTCHER

Head Coach
Fifth Season ● 23rd Season Overall at SDSU ● Minnesota, 1982

Brian Dutcher enters his fifth season as San Diego State head coach after four years in which he led the Aztecs to four Mountain West title games, its conference-record 11th, 12th, 13th and 14th Mountain West crowns and two NCAA tournament bids. He is the only coach in the 100-year history of San Diego State men's basketball to win at least 20 games in each of his first four seasons at the helm of the program.

In the COVID-affected season of 2020-21, the Aztecs were once again the cream of the Mountain West crop posting a 23-5 record, including a 14-3 mark in league play. San Diego State won the league's regular season and tournament crowns to earn an automatic bid to the NCAA tournament, where it was a 6-seed. For the second straight year, Dutcher was named Coach of the Year of both the Mountain West and NABC Division I District 17.

The Aztecs opened the season with a win over No. 22 UCLA and just over two weeks later won at No. 23 Arizona State. The team reached the Mountain West title game for the fourth straight season and earned a measure of revenge in the championship game, defeating Utah State, 68-57, the team that had knocked them off in the previous two league title games.

In 2019-20 his squad ripped off a program-record 26 straight wins to open the season and peaked, for eight weeks, at a No. 4 ranking in both the Associated Press and USA Today Coaches top-25 polls, before finishing the regular season at No. 6. The Aztecs went 30-2 on the year, including 17-1 in Mountain West play and Dutcher earned USA Today National Coach of the Year, Mountain West Coach of the Year (in both the coaches and media polls), National Association of Basketball Coaches (NABC) Division I District 17 Coach of the Year and United States Basketball Writers Association (USBWA) District IX Coach of the Year. In addition, he was one of five finalists for the 2020 Werner Ladder Naismith Men's College Coach of the Year Award.

In program history, his team's 30 wins in 2019-20 are the third most in a season and its two defeats are the fewest. SDSU's 17 wins in conference play are the most in program history, and its one loss is the fewest in the Aztecs' Division I era and equals the fewest since 1926-27, when it moved from junior college competition to the National Association of Intercollegiate Athletics (NAIA). San Diego State opened the 2019-20 league slate with a 15-game winning streak which set a new Mountain West record.

Led by junior guard and consensus All-American Malachi Flynn, the team won the Continental Tires Las Vegas Invitational with a blow out victory over Creighton and a 16-point comeback win against lowa in the championship game. A month later, the Aztecs handed Utah a 28-point drubbing in the Basketball Hall of Fame Classic three days after the Utes defeated then No. 6 Kentucky.

In addition to Flynn, forwards Matt Mitchell and Yanni Wetzell and guard KJ Feagin, were recognized by the MW in its postseason awards as well as numerous national outlets.

With the expected return for the postseason of forward Nathan Mensah, who had been sidelined for the final 19 games of the year, San Diego State was poised for a deep run in the NCAA Tournament. The Aztecs were projected to be either a No. 1 or No. 2 seed and some felt were a Final Four team, but the coronavirus pandemic put an end to the postseason and fans were left to wonder what could have been.

In 2017-18, his inaugural season as Aztecs head coach, Dutcher was the only Division I head coach to guide his team to the NCAA Tournament after going 22-10 in the regular season, including winning the 2018 Mountain West Tournament championship.

Dutcher, who took the helm of the program following Steve Fisher's retirement announcement on April 11, 2017, was on The Mesa for all 18 of Fisher's seasons. He held the title of associate head coach/head coach in waiting for the six years prior to his ascension to the top job and is the 15th head coach in the program's history.

Over the course of his 21 years at San Diego State, Dutcher has helped the Aztecs reach the postseason 14 times, including nine trips to the NCAA tournament, win a conference-best 12 Mountain West titles and record 15 seasons of at least 20 victories.

Since 2008-09, Dutcher and SDSU twice advanced to the NCAA Sweet 16 (2011, 2014) and NIT semifinal round (2009, 2016), won at least 25 games eight times and captured nine MW championships (six regular season, three tournament).

Dutcher arrived at San Diego State shortly after Fisher was hired on March 26, 1999. In his first year in "America's Finest City," the Aztecs won only five games, but improved upon their win total from the season before. After that, San Diego State posted a 14-14 record in 2000-01, before winning the 2002 MW Championship, earning an NCAA tournament bid, and finishing with a 21-12 record. The 2002-03 campaign saw SDSU receive an NIT invitation, which culminated in the program's first Division I postseason victory.

After helping attract the program's first McDonald's All-American to the 2002-03 squad, Dutcher assisted in securing the signatures of future starters and all-league performers Brandon Heath and Marcus Slaughter. The duo started their first two seasons on The Mesa, leading to the 2005-06 campaign that produced the school's first MW regular-season and tournament title sweep.

The Aztecs advanced to the NCAA tournament and ultimately won a then-school-record 24 games. That appearance led to a string of 10 consecutive postseason berths.

From the 2006-07 campaign through 2008-09, San Diego State registered 20 or more wins and went to three straight NITs. In 2009, the Aztecs advanced to the NIT semifinals and broke the previous school record with 26 victories. That run to the 2009 NIT semifinals was a springboard to the most successful run in SDSU basketball history. Led by future NBA first-round draft pick and two-time NBA champion Kawhi Leonard, the 2009-10 Aztecs won the MW Championship, advanced to the NCAA tournament and fell four points shy of moving on to the second round before finishing with a 25-9 record.

The NCAA experience from the 2009-10 squad proved fruitful in 2010-11, when it returned all five starters, including Leonard, and freshman Jamaal Franklin, who would turn out to be a future MW Player of the Year and NBA draft selection. With Dutcher on staff, SDSU won its first 20 games of the year, shared the MW regular-season title,

and captured the MW tournament crown. The Aztecs moved on to the NCAA tournament as a No. 2 seed and won the program's first Division I NCAA tournament game. San Diego State, which was ranked as high as No. 4 and received first-place votes at one point in the season, advanced to the Sweet 16 and fell to the eventual national champion, finishing with a school-record 34 wins, a mark that still stands today. The Aztecs' also found themselves in the final top-25 polls, ranking sixth in the AP and 11th in the USA Today Coaches Poll. Five months after SDSU's record-setting 2010-11 campaian. the University elevated Dutcher to associate head coach/head coach in waiting.

In his first season with his new title, Dutcher and the Aztecs advanced to the 2012 NCAA fournament as an at-large team and recorded 26 wins. The next season, San Diego State was again an at-large selection to the NCAA tournament, moved on to the round of 32 for the second time in three years and finished with 23 victories.

Another NCAA Sweet 16 run was in the cards in Dutcher's third season as the head coach in waiting. The Aztecs opened the campaign by winning 21 of their first 22 games, including 20 in a row at one point, and were led by seniors Xavier Thames, who would become an NBA draft pick, and Josh Davis. SDSU won the program's second outright Mountain West regular-season title and later swept through two games in Spokane, Washington, to secure its second Sweet 16 appearance in four seasons. San Diego State compiled 31 wins and finished the season ranked 13th in the AP and 12th in the Coaches after rising to as high as fifth nationally in both polls.

The 2014-15 campaign saw the Aztecs spend their fifth straight season in the top 25. In the process of winning 27 games, San Diego State grabbed its second straight MW regular-season crown and earned an at-large invitation to the NCAA tournament where they defeated St. John's in the round of 64. One season later, the Aztecs found themselves in the NIT after winning the MW by three games with a 16-2 record. Nevertheless, San Diego State won three games and qualified for the NIT national semifinals, eventually logging 28 victories.

SDSU completed the 2016-17 slate with a 19-14 record despite experiencing a rash of injuries. The 2016 Hawaiian Airlines Diamond Head Classic champions entered 2017-18 as one of 12 teams to have won at least 19 games in 12 consecutive seasons, which was a sign of things to come in Dutcher's first year.

Dutcher's first roster as head coach featured a pair of seniors that had won multiple Mountain West titles and owned NCAA tournament experience in Trey Kell and Malik Pope.

Prior to coming to SDSU, Dutcher spent 10 seasons on Steve Fisher's bench at Michigan, where the program reached the postseason each year and participated in the NCAA Tournament eight times, including three trips to the Final Four and the championship game including a national championship in 1989.

Brian Dutcher Year-By-Year (Division I Only)

32-Season Career Totals

		Ove	rall	Conte	erence	
Year	School (Position)	W-L	Pct.	W-L	Pct.	Postseason/Championships
10 Seasons	at Michigan (AC)	233-98	.704	111-67	.624	8 NCAAs, 10 Postseason Appearances, NCAA Champion (1989), NCAA Runner Un (1992-93)

						7 . 7
		Ove	rall	Confe	rence	
Year	School (Position)	W-L	Pct.	W-L	Pct.	Postseason/Championships
1999-00	SDSU (Asst. HC)	5-23	.179	0-14	.000	•
2000-01	SDSU (Asst. HC)	14-14	.500	4-10	.286	
2001-02	SDSU (Asst. HC)	21-12	.636	7-7	.500	NCAA 1st round; MW Tournament
2002-03	SDSU (Asst. HC)	16-14	.533	6-8	.429	NIT second round
2003-04	SDSU (Asst. HC)	14-16	.467	5-9	.357	
2004-05	SDSU (Asst. HC)	11-18	.379	4-10	.286	
2005-06	SDSU (Asst. HC)	24-9	.727	13-3	.813	NCAA 1st Round; MW RS, Tournament
2006-07	SDSU (Asst. HC)	22-11	.667	10-6	.625	NIT 2nd Round
2007-08	SDSU (Asst. HC)	20-13	.606	9-7	.563	NIT 1st Round
2008-09	SDSU (Asst. HC)	26-10	.722	11-5	.688	NIT Semifinals
2009-10	SDSU (Asst. HC)	25-9	.735	11-5	.688	NCAA 1st Round; MW Tournament
2010-11	SDSU (Asst. HC)	34-3	.919	14-2	.875	NCAA Sweet 16; MW RS, Tournament
2011-12	SDSU (HCIW)	26-8	.765	10-4	.714	NCAA 2nd Round; MW RS
2012-13	SDSU (HCIW)	23-11	.676	9-7	.563	NCAA 3rd Round
2013-14	SDSU (HCIW)	31-5	.861	16-2	.889	NCAA Sweet 16; MW RS
2014-15	SDSU (HCIW)	27-9	.750	14-4	.778	NCAA 3rd Round; MW Co-RS
2015-16	SDSU (HCIW)	28-10	.737	16-2	.889	NIT Semifinals; MW RS
2016-17	SDSU (HCIW)	19-14	.576	9-9	.500	
2017-18	SDSU (HC)	22-11	.667	11-7	.611	NCAA 1st Round; MW Tournament
2018-19	SDSU (HC)	21-13	.617	11-7	.611	
2019-20	SDSU (HC)	30-2	.966	17-1	.944	MW Regular Season (postseason canceled)
2020-21	SDSU (HC)	23-5	.821	14-3	.824	NCAA 1st Round, MW RS & Tournament
2021-22	SDSU (HC)	10-4	.714	2-1	.667	
4+ Seasons	as HC	106-35	.752	55-19	.743	
22 Season a	rt SDSU	493-244	.669	223-133	.626	10 NCAAs, 15 Postseason Appearances
		Ove		Confe		
		W-L	Pct.	W-L	Pct.	Postseason

334-200 .625

18 NCAAs, 25 Postseason Appearances

13 vs. UC San Diego (12/22/21) Season 15 vs. Wyoming (1/30/21)

Rebounds

11 at UNLV (1/1/22) Season 13 vs. San Jose State (2/8/21) Career

Assists

4 vs. UC San Diego (12/22/21) Season 4 vs. UC San Diego (12/22/21) Career

Field Goals

6 vs. UC San Diego (12/22/21) Season 6 vs. UC San Diego (12/22/21) Career 6 vs. Wyoming (1/30/21)

Field Goals Attempted

8 at UNLV (1/1/22) 8 vs. UC San Diego (12/22/21) Career 12 vs. Texas Southern (11/5/19)

Three-Point Field Goals

1 vs. UC San Diego (12/22/21) Season 3 vs. UC Irvine (11/27/20)

Three-Point FG Attempted

2 at UNLV (1/1/22) 2 vs. UC San Diego (12/22/21) 2 at Michigan (12/4/21) 2 vs. Arizona State (11/18/21) 1)

Career 7 vs. Texas Southern (11/5/19)

Free Throws

4 vs. Colorado State (1/8/22) 4 vs. UT Arlington (11/20/21) 4 vs. Colorado State (1/8/22) Caree 4 vs. UT Arlington (11/20/21)

Free Throws Attempted

6 vs. Colorado State (1/8/22) Career 6 vs. Colorado State (1/8/22)

Steals

2 vs. Saint Mary's (12/17/21) Season 2 vs. Long Beach State (11/30/21) Career 3 vs. Texas Southern (11/5/19)

3 vs. UC San Diego (12/22/21) 3 vs. UC San Diego (12/22/21)

Minutes Played

30:24 vs. Saint Mary's (12/17/21) Season 30:24 vs. Saint Mary's (12/17/21)



KESHAD JOHNSON

FORWARD • 6-7 • 210 • JUNIOR - 2L OAKLAND, CALIF. (SAN LEANDRO HIGH)

2021-22 - Mountain West Player of the Week (Jan. 3)

Quick Hits

- In 2020-21, averaged 11.8 pts., 10.7 rebs., 2.0 assists, 1.6 blocks per 40 minutes played.
- Has earned a starting role in his junior campaign.
- A tremendous leaper whose game is played above the rim.
- A four-star prospect (ESPN) and one of the top-25 high school players in the state of California in his senior season.

Season Highlights

- Made the first start of his career vs. UC Riverside (11/9), his 43rd game as an Aztec.
- Grabbed a season-best 6 rebounds at Brigham Young (11/12).
- Enjoyed his best college game with 10 pts (4-of-6 FG), 2 asst, 1 steal & 1 block vs. Arizona State
- Led the team w/7 rebs & recorded career-highs in minutes (25:10), assists (4) and free throws (4) vs. UT Arlington (11/20)
- Against Georgetown (11/25) scored 8 pts & combined w/ his 18 points in the previous two games, it marked the second highest three game scoring stretch of his career. (He scored 29 points in the three games between Jan. 28-to-Feb. 8 in the 2020-21 season).
- Produced season bests w/ two steals and four field goals vs. Long Beach State (11/30).
- Equaled a season-best w/7 boards at Michigan (12/4).
- Played a career-high 30:24 vs. Saint Mary's (12/17).
- Set career-bests in FGs (6), assists (4), FTs (4) & blocks (3) vs. UC San Diego (12/22) as well as scoring a season-high 13 pts.
- Name Mountain West Player of the Week for his 10-point & 11-rebound double double at UNLY (1/1)...it is the first double double of his collegiate career.
- Reached double digit points for the third straight game, 10 pts vs. Colorado St. (1/8).

Trendina

- In his last five games, is averaging 7.8 pts on 15-of-29 FG (.517), 1-of-5 3FG (.200) & 8-of-14 FT (.571), and 5.6 rebounds, 1.0 blocks, 1.0 assists & 0.6 steals.
- In three true road games in 2021-22, he averages 6.0 pts, 8.0 rebs. & 0.7 blocks.
- Leads the team with 15 dunks including a single-game high 4 vs. Long Beach State (11/30).
- Has played in 31 consecutive games, the longest streak of his collegiate career.
- When he grabs multiple offensive boards in a game, including the Aztecs 79-49 win over No. 20 Coloraod State (1/8), he averages 5.4 points, 5.7 rebounds, and SDSU is 13-4 in those games.
- 14 starts this year are his first as an Aztec.
- In his career, when he has at least 4 rebounds in a game the Aztecs are 17-4, and he averages 6.1 points, 6.1 rebounds and 1.0 assists in those games.

(KEY-shawd)

	2021-	·22 G	AMI	E-BY-	GAN	NE STA	TIST	ICS				
Opponent	GS	MP	FG	3FG	FT	O-D-R	PF	TP	Α	TO	S	В
UC RIVERSIDE	*	18	2-4	0-1	0-3	2-0-2	2	4	0	2	1	0
at Brigham Young	*	19	1-4	0-1	1-2	2-4-6	1	3	0	3	0	0
ARIZONA STATE	*	23	4-6	0-2	2-2	1-2-3	3	10	2	_1_	1	_1
UT ARLINGTON	*	25	2-4	0-0	4-4	2-5-7	2	8	3	0	0	_1
vs. Georgetown	*	20	3-4	0-0	2-3	0-4-4	2	8	0	1	0	0
vs. Southern California	*	22	1-3	0-1	1-3	1-2-3	1	3	1	0	0	0
LONG BEACH STATE	*	18	4-6	0-0	0-0	0-3-3	4	8	1	1	2	0
at Michigan	*	22	2-6	0-2	12	3-4-7	0	5	0	_1_	0	_1
CAL STATE FULLERTON	*	16	1-3	0-1	0-0	0-2-2	4	2	3	2	1	_1
vs. Saint Mary's	*	30	2-3	0-0	2-3	0-2-2	0	6	0	1	2	0
UC SAN DIEGO	*	27	6-8	1-2	0-2	1-6-7	0	13	4	1	0	3
SAN DIEGO CHRISTIAN	Ca	nceled										
at UNLV	*	30	4-8	0-1	2-3	3-8-11	3	10	0	_1_	0	_1
FRESNO STATE	Po	stponed										
COLORADO STATE	*	27	3-4	0-0	4-6	2-1-3	2	10	1	2	1	_1
at Wyoming	Po	stponed										
at New Mexico		stponed										
BOISE STATE	*	16	0-6	0-1	0-0	2-3-5	_1_	0	0	2	0	0
UNLV												
at Utah State												_
NEW MEXICO												
at Colorado State												
at San Jose State												
AIR FORCE												
UTAH STATE												_
at Fresno State												
at Boise State												
SAN JOSE STATE												
TBD												_
at Nevada												_

MISCELLANEOUS	STATS/SA	N DIEGO STATE	: RECORD	
2021-	22 Season		Career	
Category	Games	SDSU W/L	Games	SDSU W/L
Double-Figure Scoring	4	4-0	6	6-0
15-Point Games	0	0-0	1	1-0
Double-Figure Rebounding	1	1-0	3	3-0
Led SDSU in Scoring	0	0-0	0	0-0
Led SDSU in Rebounding	3	2-1	7	5-2
Led SDSU in Assists	1	1-0	1	1-0
Multiple Steals	2	2-0	5	5-0
One Turnover or Less	9	7-2	48	41-7

Current	Long
31	31
-	21
-	3
-	27
	31

^{* -} Denotes an active streak

JOHNSON CAREER STATISTICS

JUIII	1 PIOCE	<u>ANCEN JI</u>	AHOHIC)															
Year	G-GS	MinAvg.	FG-FGA	Pct.	3P-3PA	Pct.	FT-FTA	Pct.	OR	DR	Reb	Avg.	PF-D	AT	TO	BS	ST	Pts	Avg.
19-20	18-0	107-5.9	12-34	.353	4-18	.222	6-16	.375	12	18	30	1.7	12-0	4	8	1	5	34	1.9
20-21	24-0	321-13.4	33-73	.452	7-21	.333	22-40	.550	25	61	86	3.6	26-1	16	12	13	6	95	4.0
21-22	14-14	311-22.2	35-69	.507	1-13	.077	19-33	.576	19	46	65	4.6	25-0	15	18	9	8	90	6.4
ΤΟΤΔΙ	56-14	739-13.2	80-176	.455	12-52	.231	47-89	.528	56	125	181	3.2	63-1	35	38	23	19	219	3.9

Points

12 vs. Saint Mary's (12/17/21) Season 14 at Air Force (1/22/21) Career

Rebounds

7 at UNLV (1/1/22) Season Career 7 at UNLV (1/1/22)

Assists

3 at UNLV (1/1/22) Season 5 vs. San Jose State (2/8/21) Career 5 at Air Force (1/22/21)

Field Goals

4 vs. UC San Diego (12/22/21) 4 vs. Saint Mary's (12/17/21) 4 vs. Cal State Fullerton (12/8/21) 5 at Air Force (1/22/21) Career

Field Goals Attempted

10 vs. UC San Diego (12/22/21) 10 vs. UC San Diego (12/22/21)

Three-Point Field Goals

4 vs. Saint Mary's (12/17/21) Season Career 4 vs. Saint Mary's (12/17/21) 4 at Air Force (1/22/21) 4 vs. Colorado State (1/2/21)

Three-Point FG Attempted

6 vs. UC San Diego (12/22/21) Career 6 vs. UC San Diego (12/22/21) 6 at Air Force (1/22/21) 6 vs. Colorado State (1/2/21)

Free Throws

2 at UNLV (1/1/22) 2 vs. UT Arlington (11/20/21) 6 vs. Pepperdine (12/6/20)

Free Throws Attempted

2 at UNLV (1/1/22) Season 2 vs. UT Arlington (11/20/21) 8 vs. Pepperdine (12/6/20)

Steals

2 vs. Cal State Fullerton (12/8/21) Season Career 3 vs. Jackson State (11/27/18)

Blocked Shots

Season

Career 1 at New Mexico (2/5/19) 1 at San Jose State (2/2/19)

Minutes Played

38:06 at UNLV (1/1/22) Season 38:06 at UNLV (1/1/22)



2 ● ADAM SEIKO

Opponent UC RIVERSIDE

at Brigham Young

ARIZONA STATE

UT ARLINGTON

vs. Georgetown

at Michigan

nt IINIV

vs. Saint Mary's UC SAN DIEGO

FRESNO STATE

at Wyoming

BOISE STATE

at Utah State

NEW MEXICO

at Colorado State

at San Jose State AIR FORCE

UTAH STATE

at Fresno State

SAN JOSE STATE TBD

Double-Figure Scoring

Led SDSU in Scoring

Led SDSU in Assists

One Turnover or Less

Multiple Steals

Led SDSU in Rebounding

15-Point Games

UNLV

at New Mexico

COLORADO STAT

vs. Southern California

LONG BEACH STATE

CAL STATE FULLERTON

SAN DIEGO CHRISTIAN

GUARD • 6-3 • 210 • SENIOR - 3L BOSTON, MASS. (SIERRA CANYON HIGH (CALIF.)) (SAY-coe)

0

12

Caree

0-0

0-0

0-0

2-1

7-1

4 3

2021-22 GAME-BY-GAME STATISTICS

0-2 0-2 0-0

0-4 0-3 2-2

2-2 1-1 0-0

4-4 4-4 0-1

INJ

INJ

32

Cancele

Postponed

Postponed

Postponed

INJ

4-6

30 4-10

MISCELLANEOUS STATS/SAN DIEGO STATE RECORD

SDSU W/I

0-0

0-0

1-0

7-3

2-7 1-5 0-0 0-3-3

2-4 2-4 0-0 0-1-1

MP FG 3FG FT O-D-R PF TP

1-5 1-5 0-0 1-1-2 0

3-4 0-0

3-6 0-0

38 1-2 0-1 2-2 0-7-7 2

27 1-4 1-4 0-0 0-2-2 2

0-4-4

0-1-1

0-2-2

1-2-3 0

0-2-2

1-0-1

Quick Hits

- One of the team's top on-ball defenders.
- Can play both point and shooting guard.
- After redshirting in 2017-18, has appeared in 98-of-104 games.
- 77-of-100 career buckets (77.0 percent) have been from distance and 208-of-253 shots (82.2 percent) have come from beyond the three-point line.
- Entering 2021-22 has averaged 1.5:1 assist-to-turnover ratio and 1.48 turnovers per 40 minutes played.
- In 5 games, averaged 13.0 points (.488 FG%, .469 3FG% & 1.000 FT%), 3.4 rebounds, 2.5 assists & 1.2 steals while competing for the Ugandan National Team in AfroBasket 2021.
- His 4-of-4 shooting from beyond the arc vs. Saint Mary's (12/17) marks the ninth time in the Dutcher/Fisher era that an SDSU player has been perfect from three-point range, minimum four attempts, in a game.

Season Highlights

- Grabbed four rebounds in the season opener vs. UC Riverside (11/9).
- Scored his first points (5) of the season at Brigham Young (11/12).
- Made a pair of threes and totaled a season-best 6 points vs. Arizona State (11/18).
- Logged a season-high 32:20 at Michigan (12/4).
- Scored a season-best 11 pts vs. Cal State Fullerton (12/8) & added season-highs in buckets (4), 3-pointers (3), steals (2) and assists (1).
- Scored a season-high 12 points on 4-of-4 shooting from the bonus distance vs. Saint Mary's
- Hit his first three 3-pointers against UC San Diego (12/22) and went on to score in double figures for the third straight game, the longest such streak in his career.
- Played a career-high 38:06 at UNLV (1/1) as the team's point guard, not his normal position.

As a Junior in 2020-21

- Appeared in 27 games and earned the first start of his career vs. Colorado State (1/2).
- Averaged career-bests of 4.2 points and 2.0 rebounds in 20.1 minutes per game.
- Set career-highs with 14 pts and five assists at Air Force (1/22).
- Hit a career-high 26 3-pointers & had seven games in which he hit multiple threes.

As a Sophomore in 2019-20

- Appeared in 29 games off the bench, including a career-high 23 straight from Nov. 22-to-Feb. 22.
- A team high 71.4 percent of his field goals were from the bonus distance (20-of-28).
- Opened the season with 22 straight games with one turnover of less.

As a Redshirt Freshman in 2018-19

- Made his collegiate debut vs. Arkansas-Pine Bluff on Nov. 6, 2018, scoring two points in 11 minutes.
- Played at least 10 minutes in 22-of-32 games in which he appeared.
- Scored 13 points off the bench, a 4.3 point average, in the three games (most points off the three-point range.

- bench for SDSU) at the Maui Jim Maui Invitational (MJMI), including going 3-for-5 (.600) from

Consecutive Games	Current	Long
Consecutive Games Played	1	36
Scoring A Point	10	10*
One Turnover or Less	1	22
At least One Three-Pointer	1	5
* - Denotes an active streak		

2021-22 Season

As a Freshman (2017-18)

Utilized his redshirt season.

Trending

- Made 10 consecutive 3-pointers from the Cal State Fullerton game to the UC San Diego contest.
- Has committed one or fewer turnovers in 88-of-99 (88.9 percent) career games and he has two or fewer turnovers in 98-of-99 career games.
- Has 19 career games with multiple 3-pointers & the Aztecs are 16-3 in those games and have won 6 straight.
- For his career, he averages 1.4 turnovers per 40 minutes played & has a better than 1.55:1 assist to turnover ratio.
- His 4-of-4 shooting from beyond the arc vs. Saint Mary's (12/17) marks the ninth time in the Dutcher/Fisher era that an SDSU player has been perfect from three-point range, minimum four attempts, in a game.
- San Diego State is 36-11 (.766) in games in which Seiko has at least one 3-pointer and is 35-7 (.833) when he shoots at least 50.0 percent from the field.
- Missed two games (vs. Southern California & Long Beach State) due to a leg injury. It is the only time in his 98-game career that he has missed consecutive games.
- Scored in double figures in the three games from Cal State Fullerton to UC San Diego, the longest such streak of his collegiate career.

CEIVO CADEED CTATICTICS

IN THE SDSU RECORD BOOK

SINGLE SEASON

Victories No. 29 - 27 (2019-20)

JEII I/	U CARI	CER JIAIIS																	
Year	G-GS	MinAvg.	FG-FGA	Pct.	3P-3PA	Pct.	FT-FTA	Pct.	OR	DR	Reb	Avg.	PF-D	AT	TO	BS	ST	Pts	Avg.
18-19	32-0	389-12.2	17-40	.425	14-33	.424	21-28	.750	3	28	31	1.0	27-0	20	19	1	9	69	2.2
19-20	29-0	359-12.4	28-65	.431	20-54	.370	7-9	.778	4	26	30	1.0	27-0	16	10	0	10	83	2.9
20-21	27-7	542-20.1	34-98	.347	27-82	.329	18-23	.783	6	48	54	2.0	39-0	37	19	0	15	113	4.2
21-22	11-7	301-27.4	21-50	.420	16-39	.410	4-5	.800	3	25	28	2.5	11-0	- 11	6	0	7	62	5.6
TOTAL	00_1/	1 501-16 1	100-252	305	77-209	270	50-65	760	16	127	1/12	1/	10/1-0	9./	5.4	1	41	227	2 2

Points

Season 26 vs. Colorado State (1/8/22) Career 29 vs. Colorado (2/13/21)*

Rebounds

Season 8 vs. Arizona State (11/18/21)
Career 10 at Arizona State (1/28/21)*
10 vs. Washington State (1/9/20)*

10 at Arizona State (2/24/19)*

Assists

Season 6 vs. UC San Diego (12/22/21)
Career 6 vs. UC San Diego (12/22/21)
6 vs. Stanford (3/10/21)*
6 vs. Washington State (3/2/19)*

6 vs. Stanford (2/3/19)*

Field Goals

Season 10 vs. Colorado State (1/8/22) Career 10 vs. Colorado State (1/8/22) 10 vs. Washington State (1/9/20)*

Field Goals Attempted

eason 18 at UNLV (1/1/22) 18 vs. Cal State Fullerton (12/8/21) areer 21 vs. Arizona State (12/3/20)*

Three-Point Field Goals

Season 4 vs. Colorado State (1/8/22)
Career 5 vs. Stanford (2/4/21)*
5 at Arizona (1/30/21)*
5 vs. Colorado (2/27/20)*
5 vs. Pepperdine (11/5/19)*
5 at Arizona State (2/24/19)*

Three-Point FG Attempted

Season 7 at UNLV (1/1/22) Career 9 vs. Arizona State (12/3/20)* 9 at UCLA (1/19/20)*

Free Throws

Season 7 vs. UT Arlington (11/20/21) 7 vs. UC Riverside (11/9/21) Career 11 vs. Texas (11/22/19)*

Free Throws Attempted

Season 10 vs. Arizona State (11/18/21)
Career 11 at Washington (2/20/21)*
11 at Arizona State (1/28/21)*
11 at Oregon State (1/25/20)*
11 vs. Harvard (12/29/19)*
11 vs. Texas (11/22/19)*

Steals

Season 2 vs. Colorado State (1/8/22) 2 at UNLY (1/1/22) 2 vs. UC San Diego (12/22/21) 2 vs. Saint Mary's (12/17/21) 2 at Michigan (12/4/21) 2 vs. Arizona State (11/18/21) Career 4 vs. Colorado (3/13/19)*

Blocked Shots

| Season | 1 vs. Georgetown (11/25/21) | 1 vs. UC Riverside (11/9/21) | Career | 2 vs. San Francisco (12/5/18)* | 2 at Saint Mary's (12/1/18)*

Minutes Played

Season 36:11 vs. Saint Mary's (12/17/21) Career 42 vs. Washington (2/27/20)*

DDADLEV CADEED CTATICTICS

*-at California



3 • MATT BRADLEY

GUARD ● 6-4 ● 220 ● SENIOR - TR SAN BERNARDINO, CALIF. (WASATCH ACADEMY (UTAH)/CALIFORNIA)

2021-22 - Mountain West Player of the Week (Jan. 10)

2020-21 - Second-Team All-Pac-12

2019-20 - Second-Team All-Pac-12, two-time Pac-12 Player of the Week

Rankings (through the games of Jan. 22)

- NCAA No. 151 Free Throw Percentage (.800, No. 206 Points per game (15.1), No. 277 -Field Goal Percentage (.410)
- MW No. 6 Free Throw Percentage (.800), No. 12 Scoring (15.1/g), No. 14 Field Goal Percentage (.410), No. 17 - Rebounding (5.0/g)

Quick Hits

- In 2020-21, was 1-of-5 players in Division I to average 18.0 points per game, while shooting at least .455 from the field, .364 from the bonus distance, a minimum of .821 from the line, and grabbing 4.6 rebounds per game.
- 1,292 pts. in 85 career games entering 2021-22 (1-of 12 players nationally to score at least 1,290 points in the last three seasons) & left Cal as the No. 21 career scorer.
- Included on the Preseason Wooden, Naismith & Jerry West Shooting Guard Award watch lists.
- A physical nightmare to guard...too strong for most guards and fast for most forwards.
- Among active Division I players, ranks No. 42 in points per game (15.2) & No. 77 in total points (1.501)

Season Highlights

- Led the Aztecs w/23 points vs. UC Riverside (11/9) the most in an Aztec debut since Jerome Habel scored 23 points vs. California on Nov. 18, 2006.
- vs. UC Riverside, did not attempt a 3-pointer in a game for just the 10th time in his college career and just the second time since his freshman year (2018-19).
- Grabbed a season high 8 rebounds vs. Arizona State (11/18).
- Matched a season-best with 7 FTs and hit his first two 3-pointers vs. UT Arlington (11/20).
- Matched season bests w/ 3 assists & 1 block vs. Georgetown (11/25).
- Had 10 of the Aztecs first 12 points vs. Long Beach State (11/30).
- Had back-to-back 22 point efforts (at Michigan 12/4 & vs. Cal State Fullerton 12/8).
- Played a season-high 36:11 vs. Saint Mary's (12/17).
- Matched his career-best w/ 6 assists vs. UC San Diego (12/22).
- Led SDSU w/ a season-best 26 points vs. No. 20 Colorado State
- Surpassed 1,500-career points vs. Boise State (1/22)

As a Junior at California (2020-21 Season)

<u>Pac-12 Rankings:</u> No. 3 in scoring, No. 8 in free throw percentage, No. 9 in 3-point field goals, No. 24 in 3-point field goal percentage

NCAA Rankings (top-200): No. 66 in points per game, No. 78 in free throws, No. 114 in free throw percentage, No. 115 in free throw attempts, No. 145 in points, No. 198 in field goal percentage

As a Sophomore at California (2019-20 Season)

<u>Pac-12 Rankings:</u> No. 2 in free throw percentage, No. 5 in scoring, No. 7 in 3-point field goals, No. 8 in minutes, No. 10 in 3-point field goal percentage

NCAA Rankings (top-200): No. 81 in points, No. 84 in free throws, No. 98 in points per game, No. 115 in field goal attempts, No. 144 in field goals, No. 161 in free throw attempts, No. 162 in minutes, No. 169 in 3-point field goals, No. 195 in field goal percentage

	ZUZ I -	22 (jΑΜΙ	:-BY-	GAM	E STAT	1211	177				
Opponent	GS	MP	FG	3FG	FT	O-D-R	PF	TP	Α	TO	S	В
UC RIVERSIDE	*	33	8-13	0-0	7-9	1-1-2	1	23	1	3	1	1
at Brigham Young	*	23	4-11	0-2	0-0	2-1-3	3	8	2	2	0	0
ARIZONA STATE	*	30	3-11	0-4	6-10	1-7-8	3	12	1	1	2	0
UT ARLINGTON	*	33	3-9	2-5	7-7	1-5-6	3	15	3	2	0	0
vs. Georgetown	*	31	7-16	1-5	3-5	0-7-7	2	18	3	4	0	1
vs. Southern California	*	24	1-7	0-4	1-1	0-4-4	4	3	2	_1_	0	0
LONG BEACH STATE	*	25	4-8	1-2	3-4	0-7-7	4	12	2	3	1	0
at Michigan	*	33	9-16	2-5	2-3	0-4-4	3	22	2	5	2	0
CAL STATE FULLERTON	*	35	8-18	2-4	4-4	1-1-2	1	22	3	2	1	0
vs. Saint Mary's	*	36	5-14	0-3	4-4	1-1-2	_1	14	2	3	2	0
UC SAN DIEGO	*	31	5-12	3-6	0-0	1-4-5	_1	13	6	3	2	0
SAN DIEGO CHRISTIAN		nceled										
at UNLV	*	34	5-18	2-7	5-6	4-3-7	3	17	0	1	2	0
FRESNO STATE		tponed										
COLORADO STATE	*	32	10-17	4-6	2-2	1-6-7	2	26	0	3	2	0
at Wyoming	Pos	tponed										
at New Mexico		tponed										
BOISE STATE	*	35	3-13	1-6	0-0	2-4-6	2	7	2	3	0	0
UNLV												
at Utah State												
NEW MEXICO												
at Colorado State												
at San Jose State												
AIR FORCE												
UTAH STATE												
at Fresno State												
at Boise State												
SAN JOSE STATE												
TBD												
at Nevada												

2001 20 CAME BY CAME CTATICTICS

MISCELLANEOUS STATS/CAL & SAN DIEGO STATE RECORD

2021-	22 Season		Career	
Category	Games	SDSU W/L	Games	SDSU/Cal W/L
Double-Figure Scoring	11	10-1	82	35-47
15-Point Games	7	6-1	50	24-26
Led SDSU in Scoring	7	6-1	52	21-31
Led SDSU in Rebounding	1	1-0	14	6-8
Led SDSU in Assists	4	2-2	19	9-10
Multiple Three-Pointers	6	5-1	54	23-31
One Turnover or Less	3	2-1	33	10-23

Consecutive Games	Current	Long
Consecutive Games Played	27	70
Without Fouling Out	14	24
Scoring A Point	80	80*
At Least One Three-Pointer	4	20

^{* -} Denotes an active stream

As a Freshman at California (2018-19 Season)

Pac-12 Rankings: No. 1 in 3-point field goal percentage, No. 10 in free throw percentage

Trendin

- In 8 career games (6-6) against Mountain West opponents, five of which came while at Cal, has averaged 16.3 points (42-of-95 FG, .442; 17-of-40 3FG, .425 & 29-of-34 FT, .853), with 4.8 rebounds, 1.4 assists & 0.9 steals.
- In the last 63 games (25-38 record) has reached double figures 58 times, including 11 times (10-1) in 14 games as an Aztec.
- One of two active guards in Division I, whose first collegiate season was in 2018-19, to have at least 1,500 points, 440 rebounds and shot .430 from the floor and at least .389 from 3-point distance for his career (also: Tevin Brown at Murray State). But he is the only player to do it in less than 100 games.
- Hit the first 3-pointers of the season vs. UT Arlington (11/20); that halted a streak of three consecutive games without at least one made shot from the bonus distance, the longest
 of his career.
- In 3 true road games this season is averaging 15.7 points, 4.7 rebounds, 1.3 assists and 1.3 steals in 29.7 minutes.

RKAI	<u> JLET C</u>	<u>AKEEK SIA</u>	AIISIICS														*	- at Califori	<u> iia</u>
Year	G-GS	MinAvg.	FG-FGA	Pct.	3P-3PA	Pct.	FT-FTA	Pct.	OR	DR	Reb	Avg.	PF-D	ΑT	TO	BS	ST	Pts	Avg.
18-19*	31-19	880-28.0	108-263	.412	50-106	.472	68-86	.763	28	84	112	3.4	84-3	63	58	11	27	334	10.8
19-20*	32-30	1065-33.2	181-414	.437	66-172	.384	131-151	.868	22	136	158	4.9	89-3	49	75	7	15	559	17.5
20-21*	22-19	666-30.2	130-286	.455	40-110	.364	96-117	.821	23	79	102	4.6	59-2	37	61	4	8	396	18.0
21-22	14-14	434-31.0	75-183	.410	18-59	.305	44-55	.800	15	55	70	5.0	33-0	29	36	2	15	212	15.1
TOTAL	99-82	3.045-30.8	494-1.146	.431	174-447	.389	339-409	.829	88	354	442	4.5	265-8	178	230	65	178	1501	15.2

Points

Season 16 vs. Long Beach State (11/30/21)
Career 18 vs. Boise State (2/25/21)
18 at Fresno State (2/18/21)
18 at UNLV (1/26/20)

Rebounds

Season 7 vs. Cal State Fullerton (12/8/21) Career 7 vs. Cal State Fullerton (12/8/21)

Assists

Season 8 vs. Georgetown (11/25/21) Career 8 vs. Georgetown (11/25/21) 8 at UNLV (3/3/21)

Field Goals

Season 7 vs. Long Beach State (11/30/21)
7 vs. UC Riverside (11/9/21)
Career 8 at Fresno State (2/18/21)

Field Goals Attempted

Season 16 vs. UC Riverside (11/9/21) Career 16 vs. UC Riverside (11/9/21)

Three-Point Field Goals

Season 2 vs. UT Arlington (11/20/21)
Career 2 vs. UT Arlington (11/20/21)
2 vs. Boise State (2/25/21)
2 at Fresno State (2/18/21)
2 at UNLV (1/26/20)

Three-Point FG Attempted

Season 6 at Brigham Young (11/12/21) Career 6 at Brigham Young (11/12/21)

Free Throws

Season 5 vs. UT Arlington (11/20/21) Career 5 vs. UT Arlington (11/20/21)

Free Throws Attempted

Season 5 vs. UT Arlington (11/20/21) Career 6 at UNLV (1/26/20)

Steals

Season

Season 4 vs. Cal State Fullerton (12/8/21)
Career 4 vs. Cal State Fullerton (12/8/21)
4 vs. St. Katherine (12/2/20)

Blocked Shots

1 vs. Georgetown (11/25/21)
Career 1 vs. Cal State Fullerton (12/8/21)
1 vs. Georgetown (11/25/21)
1 vs. Boise State (1/11/20)
1 vs. San Diego Christian (12/18/19)

1 vs. Cal State Fullerton (12/8/21)

Minutes Played

Season 37:29 at Michigan (12/4/21) Career 37:29 at Michigan (12/4/21)

4 • TREY PULLIAM

GUARD ● 6-3 ● 180 ● SENIOR - 2L BRYAN, TEXAS (CONSOLIDATED HIGH/NAVARRO COLLEGE)

2020-21 - Honorable Mention All-Mountain West

Rankings (through the games of Jan. 22)

- NCAA No. 176 Assists per Game (3.7), No. 177- Assists-to-Turnover Ratio (1.71:1)
- MW No. 6 Assist-to-Turnover Ratio (1.71:1), No. 8 Steals (1.31/g), No. 9 Assists (3.69/g)

Quick Hits

- Can play both point and shooting guard & scores from all three levels.
- At the start of the 2021-22 season, among players who began their DI career in 2019-20 and are still competing, his 53 victories and .883 winning percentage (53-7) in his first two seasons rank 2nd in the NCAA and his 159 assists are tops among the group.
- Competed at Navarro College (Corsicana, Texas) for two seasons where he averaged 11.6 points,
 4.9 assists and 3.6 rebounds in 58 games.
- Reached the NJCAA Division I Region XIV championship game in 2018-19.
- Finished his Navarro career ranked second in assists (283), fifth in steals (101) and 11th in scoring (671).

Season Highlights

- Scored 15 pts in the season opener vs. UC Riverside (11/9).
- In a career-high 35:55, he scored 12 points at Brigham Young (11/2) and it was the first time in his major college career the team lost when he reached double digits (8-1).
- Snatched a career-best six rebs. vs. Arizona State (11/18).
- Against UT Arlington (11/20) was 5-of-5 from the line, the first time in his major college career
 he had been perfect from the line w/ more than two attempts in a game & the 5 makes are a
 career-high.
- Recorded a season-high 16 points on 7-of-9 from the field, including 1-of-1 from the bonus distance and 1-of-2 from the line.
- Played a career-high 37:29 at Michigan (12/4).
- Grabbed a career-best 7 boards vs. Cal State Fullerton (12/8).
- Totaled 15 points each in the two games against vs. Cal State Fullerton (12/8) & Saint Mary's (12/17)
- Led the team with 7 assists vs. UC San Diego (12/22).

As a Senior (2020-21)

MW Rankings: 1st in assist-to-turnover ratio, 5th in steals, 6th in assists

NCAA Rankings: 43rd assist-to-turnover ratio, 102nd in steals, 117th in assists, 220th in assists per game, 225th in steals per game

As a Junior (2019-20)

- Made his major college debut vs. Texas Southern (11/5).
- Appeared in all 32 games as a reserve; one of six players who appeared in every contest.
- Scored a season-high 18 points on 6-of-6 shooting from the floor at UNLV (1/26), becoming the
 fifth player in the Dutcher/Fisher era, and first since Zylan Cheatham (vs. Savannah State, 1128-16), to score at least 18 points without missed a shot from the field (previous four players:
 Cheatham, Aerick Sanders, Kyle Spain and Billy White).

2	2021-	22 C	AME	:-BY-	JAM	IE STA	1151	ICS				
Opponent	GS	MP	FG	3FG	FT	O-D-R	PF	TP	Α	TO	S	В
UC RIVERSIDE	*	31	7-16	1-3	0-0	1-3-4	3	15	1	2	0	0
at Brigham Young	*	36	5-14	1-6	1-2	0-3-3	3	12	4	0	0	0
ARIZONA STATE	*	31	1-5	0-1	2-4	0-6-6	3	4	4	1	1	0
UT ARLINGTON	*	31	2-6	2-2	5-5	0-1-1	4	-11	2	1	1	0
vs. Georgetown	*	35	3-9	1-3	0-2	0-1-1	2	7	8	1	3	_1
vs. Southern California	*	34	4-10	1-2	2-4	0-3-3	4	11	_1_	3	1	0
LONG BEACH STATE	*	24	7-9	1-1	1-2	0-1-1	2	16	5	2	2	0
at Michigan	*	37	2-9	0-2	3-4	1-4-5	4	7	2	2	2	0
CAL STATE FULLERTON	*	37	5-10	1-3	4-4	0-7-7	2	15	3	5	4	_1
vs. Saint Mary's	*	36	6-11	1-1	2-2	0-1-1	3	15	6	4	1	0
UC SAN DIEGO	*	33	1-6	1-2	1-2	0-2-2	2	4	7	2	1	0
SAN DIEGO CHRISTIAN	Ca	nceled										
at UNLV		INJ										
FRESNO STATE		stponed										_
COLORADO STATE	*	23	1-4	0-0	0-0	0-2-2	4	2	4	3	0	0
at Wyoming	Pos	stponed										_
at New Mexico		stponed										_
BOISE STATE	*	20	2-6	0-1	0-0	0-0-0	1	4	1	2	1	0
UNLV												_
at Utah State												_
NEW MEXICO												_
at Colorado State												_
at San Jose State												
AIR FORCE												_
UTAH STATE												_
at Fresno State												_
at Boise State												_
SAN JOSE STATE												
TBD												_
at Nevada												_

(tray pull-EE-yum)

MISCELLANEOL	JS STATS/SA	N DIEGO STA	TE RECORD	
202 Category	1-22 Season Games	SDSU W/L	Career Games	SDSU W/L
Double-Figure Scoring	7	5-2	15	13-2
15-Point Games	4	4-0	8	8-0
Led SDSU in Scoring Led SDSU in Rebounding	3	2-1 0-1	<u>3</u>	3-1 0-1
Led SDSU in Assists	9	7-2	29	22-7
Multiple Steals One Turnover or Less	3 4	3-0 3-2	17 48	15-2 40-8

Consecutive Games	Current	Long
Consecutive Games Played	2	71
Scoring A Point	27	27*
One Turnover or Less	-	8
One Turnover or Less	-	

* - Denotes an active streak

Trending

- For his career (73 games) has a 2.11:1 assist-to-turnover ratio.
- His 30 points in the two games vs. Cal State Fullerton & Saint Mary's, is the highest two-game output of his major college career.
- In his last 24 games, has averaged 9.9 points, 3.9 assists, 2.9 rebounds compared to 4.0 points, 2.3 assists and 2.3 rebounds in his first 49 games as an Aztec.
- 13 of his 15 career double figure scoring games have come in the last 24 contests.
- In 43 career games vs. Mountain West competition (37-6) is averaging 5.4 points, on 42.7 percent shooting (97-of-227) with 2.4 rebounds, 2.6 assists and 1.0 steals.
- When he reaches double figure scoring, SDSU is 13-2 in his Aztec career.
- In his SDSU career, when he totals at least four assists in a game, the Aztecs are 19-4.
- Has played 30+ minutes in 10-of-13 games this year, including six in a row to start the season.
- Missed the first game of his Aztecs career at UNLY (1/1), snapping a 71-game streak, which included 39 straight starts.

IN THE SDSU RECORD BOOK

SINGLE SEASON

Victories

No. 11 - 30 (2019-20)

PULLIAM CAREER STATISTICS

IOLL	IAIII V	AILLIN JIF	11131163																
Year	G-GS	MinAvg.	FG-FGA	Pct.	3P-3PA	Pct.	FT-FTA	Pct.	OR	DR	Reb	Avg.	PF-D	AT	TO	BS	ST	Pts	Avg.
19-20	32-0	561-17.5	43-98	.439	7-21	.333	14-22	.636	12	48	60	1.9	42-1	60	28	2	19	107	3.3
20-21	28-28	730-26.1	85-207	.411	13-48	.271	20-30	.667	15	70	85	3.0	55-0	99	42	0	39	203	7.3
21-22	13-13	407-31.3	46-115	.400	10-27	.370	21-31	.677	2	34	36	2.8	37-0	48	28	2	17	123	9.5
TOTAL	73-41	1.698-23.3	174-420	.414	30-96	.313	55-83	.663	29	152	181	2.5	134-1	207	98	4	75	433	5.9

Points

Season 16 vs. Georgetown (11/25/21) Career 16 vs. Georgetown (11/25/21)

Rebounds

Season 6 vs. Colorado State (1/8/22) Career 6 vs. Colorado State (1/8/22)

Assists

Career

Season 3 vs. Boise State (1/22/22) 3 vs. Colorado State (1/8/22) 3 vs. Long Beach State (11/30/21) 3 vs. Georgetown (11/25/21) 3 vs. UT Arlington (11/20/21) 3 vs. Arizona State (11/18/21)

6 vs. Wyoming (1/28/21)

Field Goals

Season 6 vs. Georgetown (11/25/21) Career 6 vs. Georgetown (11/25/21) 6 at Utah State (1/16/21)

Field Goals Attempted

Season 14 vs. Southern California (11/26/21) Career 10 vs. Arizona State (11/18/21)

Three-Point Field Goals

Season 3 vs. Georgetown (11/25/21) Career 3 vs. Georgetown (11/25/21)

Three-Point FG Attempted

Season 6 vs. Arizona State (11/18/21) Career 6 vs. Arizona State (11/18/21)

Free Throws

Season 5 vs. UC Riverside (11/9/12)
Career 5 vs. UC Riverside (11/9/12)
5 vs. Nevada (3/12/21)

Free Throws Attempted

Season 6 vs. Arizona State (11/18/21) 6 vs. UC Riverside (11/9/12) Career 7 vs. Nevada (3/12/21) 7 at Fresno State (2/20/21)

Steals

Season 4 vs. Colorado State (1/8/22) Career 5 at Utah State (1/16/21)

Blocked Shots

1 vs. Long Beach State (11/30/21)
Career 1 vs. Boise State (1/22/22)
1 vs. Colorado State (1/8/22)
1 vs. Long Beach State (11/30/21)
1 vs. Pepperdine (12/6/20)

1 vs. Boise State (1/22/22)

1 vs. Colorado State (1/8/22)

Minutes Played

Season 34:50 vs. Southern California (11/26/21) Career 30:00 vs. UT Arlington (11/20/21)



5 • LAMONT BUTLER

GUARD ◆ 6-2 ◆ 200 ◆ SOPHOMORE - 1L MORENO VALLEY, CALIF. (RIVERSIDE POLY HIGH)

2020-21 - Mountain West Scholar-Athlete, Academic All-Mountain West

2021-22 - Paycom Wooden Legacy All-Tournament Team

Quick Hits

- A physical point guard, who is equally comfortable getting to the rim, shooting from midrange or dishing the ball to his teammates.
- Rated a four-star recruit by ESPN and three-star talent by Rivals.com and 247Sports.com.
- Named one of the class of 2020's top-50 point guards nationally by ESPN (No. 30).
- Passed NBA Hall of Famer Reggie Miller as Poly's all-time leading scorer with more than 1,800-career points, shooting .432 (642-of-1,485) from the floor, with 559 assists and 271 steals.
- Earned inclusion on the Paycom Wooden Legacy all-tournament team where he averaged 12.5 points, 2.5 rebounds, 2.0 assists & had a 4.0:1 assist to turnover ratio.

Season Highlights

- Equaled a career-high 5 FTs in the season-opener vs. UC Riverside (11/9).
- Scored a career-best 14 points vs. Arizona State (11/18), including a career-high 2 threes & 5 FTs in 28:50.
- Played a career-high 30:00 & led the team w/ 3 steals vs. UT Arlington (11/20).
- Scored a career-best 16 points (6-of-6 FG & 3-of-3 3FG) vs. Georgetown in the semifinal of the Paycom Wooden Legacy (the first SDSU player in 26 seasons to post a perfect night shooting from the field with at least six field goal attempts and at least three three-point field goal attempts)
- Against Long Beach State reached double figure scoring for the third time this year (3-0) & eighth time as an Aztec (7-1).
 - Returned to action vs. No. 20 Colorado State (1/8) after a 40 day/5 game stretch due to a fractured wrist & finished with a career-high 6 rebounds and added 11 points.
- Led the team with 10 pts & 3 assists vs. Boise State (1/22).

As a Freshman (2020-21 Season)

- Is the only player to compile at least 13 points & five steals off the bench (at Utah State on 1/16) for SDSU, regardless of class, in the last 25 years.
- Combine his 13 pts & 5 steals at Utah State & he is just the third San Diego State true freshman
 to have at least that many points and steals in a game since the start of the 1996-97 season
 (Kyle Spain & Richie Williams in 2005-06).
- Was the first Aztec true freshman to start back-to-back games since Nathan Mensah on March 15
 8 16, 2019 and is just the third freshman in the previous four seasons to start a game for SDSU (Matt Mitchell & Nathan Mensah).

Trending

- Has scored in double figures in the last three games (10.7 ppg), the longest streak of consecutive
 double digit games in his career.
- In the Wooden Legacy, shot .500 from the field (10-of-20), including .667 (4-of-6) from the bonus distance, while averaging 12.5 points, 2.5 rebounds, 2.0 assists and 2.0 steals.
- Appeared in the first 35 games of his college career, including two starts in 2020-21 and five games this year before an injury vs. Long Beach State shelved him for 40 days/5 games.
- The team is 29-8 in games in which he has played, and is 7-2 in his starts, where he is averaging 9.9 points, 3.1 rebounds & 2.8 assists.
- Has lost back-to-back games in college once (Jan. 14 & Jan. 16, 2021 at Utah State).

Opponent	GS	MP	FG	3FG	FT	O-D-R	PF	TP	Α	TO	s	В
UC RIVERSIDE	- 03	16	0-1	0-0	5-6	0-1-1	3	- 5	î	2	0	0
at Brigham Young		13	2-5	0-1	0-1	0-1-1	5	4	0	2	2	0
ARIZONA STATE	*	29	4-10	2-6	4-6	0-3-3	2	14	3	3	2	0
UT ARLINGTON	*	30	3-7	1-2	2-3	0-4-4	2	9	3	5	3	0
vs. Georgetown	*	20	6-6	3-3	1-2	0-2-2	4	16	3	1	3	0
vs. Southern California	*	35	4-14	1-3	0-0	0-3-3	1	9	1	0	1	0
LONG BEACH STATE	*	25	3-5	1-2	4-4	0-1-1	1	11	3	3	3	1
at Michigan		INJ										
CAL STATE FULLERTON		INJ										
vs. Saint Mary's		INJ										
UC SAN DIEGO		INJ										
SAN DIEGO CHRISTIAN	Ca	nceled										
at UNLV		INJ										
FRESNO STATE	Po	stponed										
COLORADO STATE	*	28	4-12	1-3	2-2	1-5-6	3	11	3	2	4	1
at Wyoming	Po	stponed										
at New Mexico	Po	stponed										
BOISE STATE	*	35	4-12	2-5	0-0	1-1-2	2	10	3	3	2	1
UNLV												
at Utah State												
NEW MEXICO												
at Colorado State												
at San Jose State												
AIR FORCE												
UTAH STATE												
at Fresno State												
at Boise State												
SAN JOSE STATE												
TBD												
at Nevada												

MISCELLANEOUS STATS/SDSU RECORD												
2021-	22 Season		Career									
Category	Games	SDSU W/L	Games	SDSU W/L								
Double-Figure Scoring	5	4-1	10	8-2								
•												
Led SDSU in Scoring	2	1-1	2	1-1								
Led SDSU in Rebounding	0	0-0	0	0-0								
Led SDSU in Assists	1	1-1	6	5-1								
Multiple Three-Pointers	3	2-1	4	3-1								
One Turnover or Less	2	1-1	23	20-3								
Consecutive Games	Current	Long										
Consecutive Games Played	2	35										
Scoring A Point	13	13*										
One Turnover or Less		5										

- Denotes an active streak

BUTLER CAREER STATISTICS

POIL		IVERIV AIVI	101140																
Year	G-GS	MinAvg.	FG-FGA	Pct.	3P-3PA	Pct.	FT-FTA	Pct.	OR	DR	Reb	Avg.	PF-D	AT	TO	BS	ST	Pts	Avg.
20-21	28-2	347-12.4	40-101	.396	9-31	.290	32-48	.667	5	43	48	1.7	49-1	43	35	1	24	121	4.3
21-22	9-7	231-25.7	30-72	.417	11-25	.440	18-24	.750	2	21	23	2.6	23-1	20	21	3	20	89	9.9
TOTAL	37-9	578-15.6	70-173	.405	20-56	.357	50-72	.694	7	64	71	1.9	72-2	63	56	4	44	210	5.7

Points

Season 12 vs. Long Beach State (11/30/21) Career 13 at Air Force (1/22/21)

Rebounds

Season 2 vs. Boise State (1/22/22)
2 at UNLY (1/1/22)
2 vs. Saint Mary's (12/17/21)
2 at Michigan (12/4/21)
2 vs. Long Beach State (11/30/21)
2 vs. UT Arlington (11/20/21)
Career 2 vs. Boise State (1/22/22)

2 vs. Journal 2 vs. Journal 2 vs. Saint Mary's (12/17/21)
2 vs. Saint Mary's (12/17/21)
2 vf. Michigan (12/4/21)
2 vs. Long Beach State (11/30/21)
2 vs. UT Arlington (11/20/21)

Assists

Season 2 at UNLV (1/1/22) Career 2 at UNLV (1/1/22) 2 at Air Force (1/22/21)

Field Goals

Season 4 vs. Long Beach State (11/30/21)
Career 5 at Air Force (1/22/21)

Field Goals Attempted

Season 9 vs. Long Beach State (11/30/21)
Career 9 vs. Long Beach State (11/30/21)
9 at Air Force (1/22/21)
9 vs. St. Katherine (12/2/20)

Three-Point Field Goals

Season 2 vs. Colorado State (1/8/22) 2 at Michigan (12/4/21) 2 vs. Long Beach State (11/30/21) Career 4 vs. St. Katherine (12/2/20)

Three-Point FG Attempted

Season 7 vs. Long Beach State (11/30/21) Career 8 vs. St. Katherine (12/2/20)

Free Throws

Season 2 vs. Long Beach State (11/30/21) Career 2 vs. Long Beach State (11/30/21)

Free Throws Attempted

Season 2 at UNLV (1/1/22) 2 vs. Long Beach State (11/30/21) Career 2 at UNLV (1/1/22) 2 vs. Long Beach State (11/30/21)

Steals

Season 1 at Michigan (12/4/21)
1 vs. Long Beach State (11/30/21)
1 at Brigham Young (11/12/21)
1 vs. UC Riverside (11/9/21)
Career 2 at Air Force (1/24/21)

Blocked Shots

Season

Career

Minutes Played

Season 21:03 vs. Long Beach State (11/30/21)
Career 21:03 vs. Long Beach State (11/30/21)



10 • KEITH DINWIDDIE JR.

GUARD ● 6-0 ● 185 ● SOPHOMORE - SQ LOS ANGELES, CALIF. (FAIRFAX SENIOR HIGH)

Quick Hits

- A shooting guard who can provide instant offense off the bench.
- Named a three-star recruit and one of the class of 2020's top-50 shooting guards nationally (No. 47) by Rivals.com.
- As a HS senior, he earned Western League Most Valuable Player honors as well as co-Player of the Year for both the All-City Open Division & All-CIF LA City Section.
- In two varsity seasons, as a junior and senior, his team went 53-8 overall, including 22-0 in Western League action which resulted in back-to-back league championships.
- As a junior, led his team to the Los Angeles City Section Open Division championship, the No. 5
 ranking in the state and No. 22 in the nation.

Season Highlights

- Played 6 mins in the season opener vs. UC Riverside (11/9) and had one steal.
- Scored his first bucket of the campaign, a 3-pointer, at Brigham Young (11/12).
- Grabbed a career-high 2 rebounds vs. UT Arlington (11/20).
- Scored a season-high 12 points, one off his career best, vs. Long Beach State (11/30).
- Hit multiple 3-pointers in back-to-back games (vs. Long Beach State & at Michigan) for just the second time in his college career. (two in each game).
- Matched his career-best with two rebounds vs. Saint Mary's (12/17).
- Equaled his career-high with two assists at UNLV (1/1) where he also got his first career start.
- Vs. No. 20 Colorado State (1/8), sank multipe 3-pointers (3rd time this season).

As A Freshman (2020-21 Season)

- Made his college debut vs. UC Irvine (11/27) & knocked down two 3-ptrs in just over a
 minute
- Averaged 0.818 points per minutes played, which was tops on the squad.
- Averaged 32.7 points per 40 minutes played.

Trendina

- For his career 69.0 percent of his buckets are from the bonus distance (20-of-29) and 70.9
 percent of his shots (56-of-79) are from downtown.
- His .448 field goal & .455 3-point field goal percentages were the highest among SDSU's scholarship freshmen last season.
- Has appeared in 14 consecutive games to open the season, and including the NCAA tournament last year, has appeared in 15 straight games, a career-high.
- Has played double figure minutes in eight of the last 11 games, including a run of five straight and a career-high 21:03 vs. Long Beach State (11/30).
- Per 40 minutes played, is averaging 15.7 points, 3.1 rebounds, 1.9 assists and 1.2 steals in 21 career games.
- In six games in which he has hit multiple 3-pointers during his career, the Aztecs are 5-1.
- In 6 career games against MW competition (5-1), is averaging 3.7 points with 5-of-8 made FGs coming from the bonus distance, and 1.0 assists and 0.8 rebounds.

•	LVLI	<i></i>	AIVII	- וע	UAII	IL JIA	1131	103				
Opponent	GS	MP	FG	3FG	FT	O-D-R	PF	TP	Α	TO	S	В
UC RIVERSIDE		6	0-1	0-0	0-0	0-0-0	1	0	0	0	1	0
at Brigham Young		11	1-4	1-4	0-0	0-0-0	0	3	1	0	1	0
ARIZONA STATE		4	1-1	0-0	0-0	0-0-0	0	2	0	1	0	0
UT ARLINGTON		12	1-3	1-2	0-0	0-2-2	0	3	0	0	0	0
vs. Georgetown		18	1-3	1-1	0-0	0-0-0	2	3	0	1	0	0
vs. Southern California		20	0-5	0-4	0-0	0-0-0	2	0	1	1	0	0
LONG BEACH STATE		21	4-9	2-7	2-2	0-2-2	1	12	1	1	1	0
at Michigan		14	3-8	2-6	0-0	0-2-2	2	8	0	1	1	0
CAL STATE FULLERTON		5	0-1	0-1	0-0	0-1-1	2	0	0	1	0	0
vs. Saint Mary's		8	1-4	0-0	0-0	0-2-2	1	2	0	0	0	0
UC SAN DIEGO		16	2-3	1-2	0-0	0-1-1	1	5	1	1	0	0
SAN DIEGO CHRISTIAN	Can	celed										_
at UNLV	*	15	0-5	0-3	1-2	0-2-2	1	1	2	0	0	0
FRESNO STATE	Pos	tponed										
COLORADO STATE		10	2-3	2-3	0-0	0-0-0	1	6	1	0	0	0
at Wyoming	Pos	tponed										
at New Mexico	Pos	tponed										
BOISE STATE		3	0-1	0-0	0-0	0-2-2	0	0	0	0	0	0
UNLV												_
at Utah State												_
NEW MEXICO												
at Colorado State												
at San Jose State												_
AIR FORCE												_
UTAH STATE												_
at Fresno State												
at Boise State												_
SAN JOSE STATE												_
TBD												_
at Nevada												

2021-22 GAMF-BY-GAMF STATISTICS

MISCELLANEOUS STATS/SDSU RECORD

2021-	·22 Season		Career	
Category	Games	SDSU W/L	Games	SDSU W/L
Double-Figure Scoring	1	1-0	3	3-0
Led SDSU in Scoring	0	0-0	0	0-0
Led SDSU in Rebounding	0	0-0	0	0-0
Led SDSU in Assists	0	0-0	0	0-0
Multiple Three-Pointers	3	2-1	6	5-1
One Turnover or Less	13	10-3	20	16-4

Consecutive Games	Current	Lond
Consecutive Games Played	15	15
Scoring A Point	-	4
One Turnover or Less	21	21

* - Denotes an active streak

DINWIDDIE JR. CAREER STATISTICS

PIII	TIPPIL	JIV. CHILL	LN JIAII	<u> </u>															
Year	G-GS	MinAvg.	FG-FGA	Pct.	3P-3PA	Pct.	FT-FTA	Pct.	OR	DR	Reb	Avg.	PF-D	AT	TO	BS	ST	Pts	Avg.
20-21	7-0	44-6.3	13-29	.448	10-22	.455	0-0	.000	1	1	2	0.3	1-0	3	1	0	2	36	5.1
21-22	14-1	162-11.6	16-51	.314	10-33	.303	3-4	.750	0	14	14	1.0	14-0	7	7	0	4	45	3.2
TOTAL	21-1	206-9.8	29-80	.363	20-55	.364	3-4	.750	1	15	16	0.8	15-0	10	8	0	6	81	3.9

SEASON/CAREER HIGHS Season Career Rebounds Season Career **Assists** Season Career **Field Goals** Career **Field Goals Attempted** Season **Three-Point Field Goals** Season Career **Three-Point FG Attempted** Career Free Throws Season Career **Free Throws Attempted** Season Career <u>Steals</u> Season Career **Blocked Shots** Season Career

Minutes Played Season Career



11 • DEMARSHAY JOHNSON JR.

FORWARD ● 6-9 ● 225 ● FRESHMAN - HS RICHMOND, CALIF. (SALESIAN COLLEGE PREP)

Quick Hits

- A 2021 graduate of Salesian College Prep in Richmond, Calif.
- A three-star recruit according to Rivals and 247Sports, who also had him rated as the No. 27
 center in the nation.
- In four seasons, he helped his team to a 101-12 record, including a 37-0 mark in Tri-County Athletic League (TCAL) play.
- The program won three TCAL championships and back-to-back (2017-18 & 2018-19) CIF North Coast Section Division III titles.
- As a sophomore earned honorable mention All-TCAL distinction as Salesian went 31-1, including 10-0 in league play.
- As a junior (2019-20) Salesian posted a 25-7 record, were TCAL champions with a 10-0 mark, and reached the semifinals of the CIF North Coast Section Open Division playoffs.
- In each of his first three years, Salesian finished the season nationally ranked No. 16 (2017-18),
 No. 14 (2018-19) and No. 31 (2019-20) according to maxpreps.com.

	2021-22 G	AM	E-BY-	GAN	IE STA	TIST	ICS			
Opponent	GS MP	FG	3FG	FT	O-D-R	PF	TP	A TO	s	В
UC RIVERSIDE	DNP									
at Brigham Young	DNP									_
ARIZONA STATE	DNP									_
UT ARLINGTON	DNP									_
vs. Georgetown	DND									
vs. Southern California	DND									_
LONG BEACH STATE	DNP									_
at Michigan	DND									_
CAL STATE FULLERTON	DNP									_
vs. Saint Mary's	DNP									
UC SAN DIEGO	DNP									
SAN DIEGO CHRISTIAN	Canceled									
at UNLV	DNT									_
FRESNO STATE	Postponed									_
COLORADO STATE	INJ									
at Wyoming	Postponed									_
at New Mexico	Postponed									_
BOISE STATE	DNP									_
UNLV										_
at Utah State										
NEW MEXICO										
at Colorado State										_
at San Jose State										_
AIR FORCE										_
UTAH STATE										
at Fresno State										
at Boise State										
SAN JOSE STATE										
TBD										_
at Nevada										_
										_

MISCELLANEOUS STATS/SAN DIEGO STATE RECORD												
2021-	22 Season		Career									
Category	Games	SDSU W/L	Games	SDSU W/L								
Double-Figure Scoring	0	0-0	0	0-0								
15-Point Games	0	0-0	0	0-0								
20-Point Games	0	0-0	0	0-0								
Led SDSU in Scoring	0	0-0	0	0-0								
Led SDSU in Rebounding	0	0-0	0	0-0								
Led SDSU in Assists	0	0-0	0	0-0								
Multiple Steals	0	0-0	0	0-0								
One Turnover or Less	0	0-0	0	0-0								

Consecutive Games	Current	Long
Double-Figure Scoring	-	
Consecutive Games Played	-	
Without Fouling Out	-	
With A Steal	-	
One Turnover or Less	-	

^{* -} Denotes an active streak

	ICAL		DEED	STATISTIC	-
III)HN	IX()N	IK (VI	KFFK		

		,,,,,,,,,,,,,,,,,,,,,,,,,,,,,,,,,,,,,,,																	
Year	G-GS	MinAvg.	FG-FGA	Pct.	3P-3PA	Pct.	FT-FTA	Pct.	OR	DR	Reb	Avg.	PF-D	AT	TO	BS	ST	Pts	Avg.
21-22	0-0	0-0.0	0-0	.000	0-0	.000	0-0	.000	0	0	0	0.0	0-0	0	0	0	0	0	0.0

SFASON/CARFFR HIGHS

Season Career

6 vs. Wyoming (1/30/21)

Rebounds

1 vs. Colorado State (1/8/22) Season Career 2 at Air Force (1/24/21)

Assists

Season Career

Field Goals

Season

Career 2 vs. Wyoming (1/30/21)

2 at Air Force (1/24/21)

Field Goals Attempted

3 vs. Long Beach State (11/30/21) Career 3 vs. Long Beach State (11/30/21) 3 at Air Force (1/24/21)

Three-Point Field Goals

Season Career

Three-Point FG Attempted

Career 2 vs. Long Beach State (11/30/21)

Free Throws

Season

Career 2 vs. Wyoming (1/30/21)

Free Throws Attempted

Season

Career 2 vs. Wyoming (1/30/21) 2 at Air Force (1/24/21)

Steals

1 vs. Long Beach State (11/30/21)

1 vs. Georgetown (11/25/21) 1 vs. Long Beach State (11/30/21) Career

1 vs. Georgetown (11/25/21)

Blocked Shots

Career

Minutes Played

2:53 vs. Long Beach State (11/30/21) Season 3:44 vs. St. Katherine (12/2/20) Career



14 • CADE ALGER

FORWARD • 6-9 • 190 • SOPHOMORE - SQ RIPON, CALIF. (RIPON CHRISTIAN HIGH/SEATTLE U)

2020-21 - Academic All-Mountain West

Quick Hits

A non-scholarship player in his second season and has 12 appearances as an Aztec.

Season Highlights

- Made his season debut vs. Georgetown (11/25) and picked up the first steal of his career.
- Played a season-best 2:53 vs. Long Beach State (11/30), where he matched his career-high with

As a Sophomore (2021-22 Season)

• Made his season debut vs. Georgetown (11/25) where he picked up the first steal of his career.

As a Redshirt Freshman (2020-21 Season)

- Made his collegiate debut vs. UC Irvine (11/27).
- Saw a season-high 3:44 of action vs. St. Katherine (12/2).
- Recorded his first collegiate points at Air Force (1/22).
- Scored four points and grabbed the first two rebounds of his career at Air Force (1/24).
- Went 2-of-2 from the floor & the line against Wyoming (1/30) to set a career-high w/6 pts.
- Scored in back-to-back games (at Air Force 1/22 & 1/24) for the first time in his college career.
- Five consecutive appearances (Jan. 22 at Air Force-to-Feb. 8 vs. San Jose State) are a career-high.

As a Freshman at Seattle U (2019-20 Season)

Utilized his redshirt season.

High School

- A graduate of Ripon (Calif.) Christian High School.
- As a senior averaged 18.0 points, 13.2 rebounds and 3.0 assists (according to MaxPreps.com) and finished his career with more than 1,000 points.
- Led his team to a 20-11 record, 10-2 in Trans Valley League (TVL) play, and a berth in the CIF state tournament in 2018-19 and a two-time first-team All-TVL selection.
- In his senior year (2018-19) was named a first-team Front Row Preps All-Region and CalHiSports. com All-State performer as well as D5 Scholar Athlete of the Year.
- As a junior, led the team to the CIF Sac-Joaquin Division 6 Section championship, was named Modesto Bee All-District Team and earned the CIF Sac-Joaquin Sportsmanship Award.

	2021-22 G	AMI	E-BY-	GAN	NE STA	TIST	ICS				
Opponent	GS MP	FG	3FG	FT	O-D-R	PF	TP	Α	TO	s	В
UC RIVERSIDE	DNP										
at Brigham Young	DNP										
ARIZONA STATE	DNP										
UT ARLINGTON	DNP										
vs. Georgetown	1	0-0	0-0	0-0	0-0-0	0	0	0	0	1	0
vs. Southern California	DNP										
LONG BEACH STATE	3	0-3	0-2	0-0	0-0-0	1	0	0	0	1	0
at Michigan	DNP										
CAL STATE FULLERTON	DNP										
vs. Saint Mary's	DNP										
UC SAN DIEGO	1	0-0	0-0	0-0	0-0-0	0	0	0	_1_	0	0
SAN DIEGO CHRISTIAN	Canceled										
at UNLV	DNP										
FRESNO STATE	Postponed										
COLORADO STATE	2	0-0	0-0	0-0	0-1-1	0	0	0	0	0	0
at Wyoming	Postponed										
at New Mexico	Postponed										
BOISE STATE	DNP										
UNLV											
at Utah State											
NEW MEXICO											
at Colorado State											
at San Jose State											
AIR FORCE											
UTAH STATE											
at Fresno State											
at Boise State											
SAN JOSE STATE											
TBD											
at Nevada											

(AL-jer)

MISCELLANEOUS	STATS/SA	IN DIEGO STAT	E RECORD	
	21 Season		Career	
Category	Games	SDSU W/L	Games	SDSU W/L
Double-Figure Scoring	0	0-0	0	0-0
15-Point Games	0	0-0	0	0-0
Led SDSU in Scoring	0	0-0	0	0-0
Led SDSU in Rebounding	0	0-0	0	0-0
Led SDSU in Assists	0	0-0	0	0-0
Multiple Three-Pointers	0	0-0	0	0-0
One Turnover or Less	4	4-0	12	11-1
Consecutive Games	Current	Long		
Consecutive Games Played	-	5		
Without Fouling Out	12	12*		
Scoring A Point	-	2		
At Least One Three-Pointer				
One Turnover or Less	12	12*		

- Denotes an active streak

ALVI	iii enii	FEIL SIVII	J 1 1 4 5		
Year	G-GS	MinAvg.	FG-FGA	Pct.	

ALGER CARFFR STATISTICS

Year	G-GS	MinAvg.	FG-FGA	Pct.	3P-3PA	Pct.	FT-FTA	Pct.	OR	DR	Reb	Avg.	PF-D	ΑT	TO	BS	ST	Pts	Avg.
20-21	8-0	17-2.1	5-6	.833	0-0	.000	3-5	.600	2	0	2	0.3	1-0	0	1	0	0	13	1.6
21-22	4-0	7-1.8	0-3	.000	0-2	.000	0-0	.000	0	1	1	0.3	1-0	0	1	0	2	0	0.0
TOTAL	12-0	24-2.0	5-9	.556	0-2	.000	3-5	.600	2	1	3	0.3	2-0	0	2	0	2	13	1.1

Points

Season 14 vs. Colorado State (1/8/22) 23 at Fordham (1/27/21)* Career

Rebounds

6 vs. UC Riverside (11/9/21) Season Career 6 vs. UC Riverside (11/9/21) 6 vs. Rhode Island (2/27/21)*

Assists

2 vs. Colorado State (1/8/22) Season 2 vs. UC San Diego (12/22/21) 2 vs. Cal State Fullerton (12/8/21)

Career 5 vs. Rhode Island (2/27/21)*

Field Goals

5 at UNLV (1/1/22) Season Career 8 at Fordham (1/27/21)*

Field Goals Attempted

8 vs. Colorado State (1/8/22) Season 15 at Fordham (1/27/21)* Career

Three-Point Field Goals

1 vs. Colorado State (1/8/22) 1 at UNLV (1/1/22) 1 vs. Saint Mary's (12/17/21)

1 vs. Cal State Fullerton (12/8/21) 1 at Michigan (12/4/21) 1 vs. Long Beach State (11/30/21)

7 at Fordham (1/27/21)*

Three-Point FG Attempted

4 vs. Colorado State (1/8/22)) Season Career 11 at Fordham (1/27/21)*

Free Throws

5 vs. Colorado State (1/8/22) Career 8 vs. Rhode Island (2/27/21)*

Free Throws Attempted

6 vs. Colorado State (1/8/22) Season Career 9 vs. Rhode Island (2/27/21)*

Steals

2 vs. UC San Diego (12/22/21) Season 3 vs. Richmond (3/4/21)* Career

Blocked Shots

2 vs. Colorado State (1/8/22) 2 at UNLV (1/1/22)

2 vs. Long Beach State (11/30/21) 3 vs. Rhode Island (2/27/21)* Career

Minutes Played 20:41 vs. Colorado State (1/8/22) Career 34 vs. Rhode Island (2/27/21)*

* - at Duquesne



20 ● CHAD BAKER-MAZARA

GUARD • 6-7 • 190 • SOPHOMORE - TR SANTO DOMINGO, DOMINICAN REPUBLIC (SPIRE ACADEMY (OHIO)/DUQUESNE)

Rankings (through the games of Jan. 22) MW - No. 15 - Blocked Shots (0.69/g)

- One of 15 players nationally to average 15.6 points, 4.7 rebounds, 1.9 assists, 1.6 steals and 1.4 blocks per 40 minutes played, 1-of-4 to return this season and the only underclassman in
- His 41.7 percent from the bonus distance last year was the second highest for a freshman in Duquesne history, led the team, and would have ranked No. 4 on SDSU's Division I freshman
- One of two players in the nation last year to go at least 5-of-5 from distance, dish out at least five assists and nab at least three steals in a game. Baker-Mazara did it against Rhode Island
- Is believed to be the first Aztecs basketball player to hail from the Dominican Republic.

Season Highlights

- Made his Aztec debut vs. UC Riverside (11/9) where he equaled his career-best w/ 6 rebs.
- Against UT Arlington (11/20), picked up his first assist as an Aztec.
- Recorded season-bests in points (7), 3-pointers (1), minutes (18) & blocks (2) vs. Long Beach State (11/30).
- Matched his season bests w/7 points & one 3-pointer at Michigan (12/4).
- Set season-highs in FGs (3) & assists (2) vs. UC San Diego (12/22).
- Notched a season-high with 11 points at UNLV (1/1) where he was 5-of-6 from the floor, including going 1-of-1 from thet bonus distance.
- Set new season-best w/ 14 points vs. No. 20 Colorado State (1/8).

As a Freshman at Duquesne (2020-21 Season)

A-10 Rankings: 3rd in 3-point field goal percentage. 11th in blocked shots NCAA Rankings: 268 in blocked shots per game

Trending

- In 39 minutes or less of time on the floor since Jan. 1, he is the only player in the nation to average 12.5 points while shooting at least 64.3 percent from the floor & 40.0 percent from the bonus distance and to have blocked 4 shots.
- Has scored 54 of his 67 points (.806) on the season in the last seven contests and is the best 7-game output as an Aztec.
- Has appeared in the scoring column in 25 of his 28 career games, including 11 of 13 games as
- Has a 3-pointer in six of his last seven contests and is shooting .462 (6-of-13) from beyond the
- In 16 career games in which he has made at least one 3-pointer his team is 12-4, including 5-1 as an Aztec, and in those games he is shooting .525 from the bonus distance (31-of-59).
- Has reached double digit scoring in the last two games, the first two times of his Aztecs career.
- In his first two MW games, is averaging 12.5 points, 3.5 boards, 2.0 blocks and 1.0 assists and steals, while shooting 9-of-14 FG (.643), 2-of-5 3FG (.400) & 5-of-6 FT (.833).
- In 9 career road games averages 8.4 points & 2.4 rebound while shooting 28-of-64 (.438) from the field, 14-of-33 (.424) from beyond the arc and 6-of-9 (.667) from the line.

Opponent	GS MP	FG	3FG	FT	O-D-R	PF	TP	Α	TO	s	В
UC RIVERSIDE	14	1-4	0-1	4-5	0-6-6	0	6	0	0	0	1
at Brigham Young	7	1-5	0-2	0-0	0-1-1	2	2	0	1	0	0
ARIZONA STATE	11	1-4	0-1	2-2	1-1-2	1	4	0	0	1	_1
UT ARLINGTON	10	0-3	0-1	2-2	0-0-0	2	2	1	1	0	_1
vs. Georgetown	6	0-1	0-0	0-0	0-1-1	0	0	0	0	0	0
vs. Southern California	6	0-1	0-1	0-0	0-0-0	_1_	0	0	0	0	0
LONG BEACH STATE	18	2-7	1-3	2-2	0-2-2	0	7	1	1	1	2
at Michigan	8	2-4	1-2	2-2	0-1-1	1	7	0	0	0	0
CAL STATE FULLERTON	13	2-5	1-2	0-0	0-3-3	1	5	2	1	0	0
vs. Saint Mary's	8	1-2	1-1	0-0	0-1-1	2	3	0	0	0	0
UC SAN DIEGO	10	3-6	0-1	0-0	0-0-0	0	6	2	0	2	0
SAN DIEGO CHRISTIAN	Canceled										
at UNLV	18	5-6	1-1	0-0	0-5-5	2	_11_	0	3	1	2
FRESNO STATE	Postponed										
COLORADO STATE	21	4-8	1-4	5-6	2-0-2	2	14	2	_1_	1	2
at Wyoming	Postponed										
at New Mexico	Postponed										
BOISE STATE	DNP										
UNLV											
at Utah State											
NEW MEXICO											
at Colorado State											_
at San Jose State											_
AIR FORCE											
UTAH STATE											
at Fresno State											
at Boise State											_
SAN JOSE STATE											
TBD											
at Nevada											

(MUH-zar-uh)

MISCELLANEOUS STATS/SAN DIEGO STATE & DUQUESNE RECORD

2021-2	22 Season		Career				
Category	Games	SDSU W/L	Games	SDSU & DU W/L			
Double-Figure Scoring	2	2-0	7	6-1			
15-Point Games	0	0-0	4	4-0			
Led SDSU in Scoring	0	0-0	3	3-0			
Led SDSU in Rebounding	0	0-0	0	0-0			
Led SDSU in Assists	0	0-0	1	1-0			
Multiple Three-Pointers	0	0-0	6	4-2			
One Turnover or Less	- 11	8-3	23	13-10			

Consecutive Games	Current	Lone
Consecutive Games Played	-	10
Without Fouling Out	15	15
Scoring A Point	7	12
At Least One Three-Pointer	2	
One Turnover or Less	1	11

Denotes an active streak

BAKER-MAZARA CAREER STATISTICS at Duauesne G-GS Min.-Avg. FG-FGA Pct. 3P-3PA Pct. FT-FTA Pct. OR DR Reb PF-D ΑT TO BS ST Pts Year Avg. Avg. 20-21 25-60 15-13 366-24.4 46-105 438 26-32 813 10 33 43 2.9 45-4 17 13 13 15 143 9.5 .417 21-22 13-0 149-11.5 22-56 393 6-20 .300 17-19 .895 21 24 1.8 14-0 67 5.2 8 8 TOTAL 28-13 516-18.4 68-161 .422 31-80 .388 43-51 .843 13 54 67 2.4 59-4 25 21 22 210

Points

Season

Career 2 vs. San Jose State (2/8/21)

2 vs. Texas Southern (11/5/19)

Rebounds

Season 1 vs. Colorado State (1/8/22)
Career 1 vs. Colorado State (1/8/22)

1 vs. Colorado State (1/8/22) 1 vs. San Jose State (2/8/21) 1 vs. UC Irvine (11/27/20)

Assists

Season

Career 1 vs. Wyoming (1/30/21) 1 at Air Force (1/22/21)

1 vs. St. Katherine (12/2/20) 1 vs. New Mexico (2/11/20) 1 vs. Cal Poly (12/28/19)

Field Goals

Season

reer 1 vs. San Jose State (2/8/21) 1 vs. Wyoming (1/28/21)

1 vs. Texas Southern (11/5/19)

Field Goals Attempted

Season 1 vs. Long Beach State (11/30/21)

1 vs. Georgetown (11/25/21)
Career 2 vs. San Diego Christian (12/18/19)
2 vs. Texas Southern (11/5/19)

Three-Point Field Goals

Season Career

Three-Point FG Attempted

Season

Career 1 vs. San Diego Christian (12/18/19)

Free Throws

Season

Career 1 vs. Cal Poly (12/28/19)

Free Throws Attempted

Season

Career 2 vs. Cal Poly (12/28/19)

<u>Steals</u>

Season Career

1 vs. San Jose State (2/8/21) 1 vs. Wyoming (1/30/21) 1 at Air Force (1/22/21) 1 vs. Texas Southern (11/5/19)

Blocked Shots

Season Career

Minutes Played

Season 2:53 vs. Long Beach State (11/30/21) Career 4 vs. San Diego Christian (12/18/19)



21 • JARED BARNETT

GUARD ● 6-1 ● 145 ● JUNIOR - SQ PLAYA VISTA, CALIF. (WESTCHESTER HIGH)

2020-21 - Mountain West Scholar-Athlete, Academic All-Mountain West

Quick Hits

A non-scholarship player who has appeared in 23 games in two-plus seasons as an Aztec.

Sonson Hinhlinhts

- Made his season debut vs. Georgetown (11/25) and attempted his first shot of the campaign.
- Played a season-best 2:53 vs. Long Beach State (11/30).

As a Junior (2021-22 Season)

• Made his season debut vs. Georgetown (11/25) where he attempted his first shot of the campaign.

As A Sophomore (2020-21 Season)

- Made his season debut vs. UC Irvine (11/27) and grabbed his first collegiate rebound.
- In a season-high 3:44 vs. St. Katherine (12/2) picked up his first assist and attempted his first shot of the season.
- Scored vs. Wyoming (1/28) & vs. San Jose State (2/8).

As A Freshman (2019-20 Season)

- Made his collegiate debut vs. Texas Southern (11/5).
- Bucket came vs. Texas Southern where he also picked up his steal.

liah School

- A 2019 graduate of Westchester High School in Los Angeles, Calif.
- Earned second-team All-Western League honors as a senior after averaging 13.0 points, 6.0 assists and 3.0 rebounds per game.

	2021-22 G	AMI	E-BY-	GAN	NE STA	TIST	ICS				
Opponent	GS MP	FG	3FG	FT	O-D-R	PF	TP	Α	TO	s	В
UC RIVERSIDE	DNP										
at Brigham Young	DNP										
ARIZONA STATE	DNP										
UT ARLINGTON	DNP										
vs. Georgetown	1	0-1	0-0	0-0	0-0-0	0	0	0	0	0	0
vs. Southern California	DNP										
LONG BEACH STATE	3	0-1	0-0	0-0	0-0-0	0	0	0	0	0	0
at Michigan	DNP										
CAL STATE FULLERTON	DNP										
vs. Saint Mary's	DNT										
UC SAN DIEGO	2	0-0	0-0	0-0	0-0-0	0	0	0	0	0	0
SAN DIEGO CHRISTIAN	Canceled										
at UNLV	2	0-0	0-0	0-0	0-0-0	0	0	0	_1_	0	0
FRESNO STATE	Postponed										
COLORADO STATE	2	0-0	0-0	0-0	0-1-1	0	0	0	0	0	0
at Wyoming	Postponed										
at New Mexico	Postponed										
BOISE STATE	DNP										
UNLV											
at Utah State											
NEW MEXICO											
at Colorado State											
at San Jose State											
AIR FORCE											
UTAH STATE											
at Fresno State											
at Boise State											
SAN JOSE STATE											
TBD											
at Nevada											

MISCELLANEOUS STATS/SAN DIEGO STATE RECORD 2020-21 Season <u>Category</u> <u>Double-Figure Scoring</u> SDSU W/I SDSU W/L Games Games 0-0 0-0 15-Point Games 0-0 0-0 Led SDSU in Scoring 0-0 0-0 Led SDSU in Rebounding 0-0 0-0 Led SDSU in Assists 0-0 0-0 **Multiple Three-Pointers** 0-0 0-0 One Turnover or Less 5-0 **Consecutive Games** Current Long Consecutive Games Played Without Fouling Out 23 23* Scoring A Point _1 At Least One Three-Pointer One Turnover or Less 23*

BARNETT CAREER STATISTICS

PAINI	4EII 4	WITEFIT AIL	11121142																
Year	G-GS	MinAvg.	FG-FGA	Pct.	3P-3PA	Pct.	FT-FTA	Pct.	OR	DR	Reb	Avg.	PF-D	AT	TO	BS	ST	Pts	Avg.
19-20	10-0	16-1.6	1-6	.167	0-1	.000	1-2	.500	0	0	0	0.0	5-0	2	2	0	1	3	0.3
20-21	8-0	17-2.1	2-3	.667	0-0	.000	0-0	.000	0	2	2	0.3	1-0	4	3	0	3	4	0.5
21-22	5-0	10-2.0	0-2	.000	0-0	.000	0-0	.000	0	1	1	0.2	0-0	0	1	0	0	0	0.0
TOTAL	23-0	43-1 9	3-11	273	0-1	000	1-2	500	Λ	2	2	0.1	6-0	6	6	Λ	1	7	0.3

Points

Season 8 vs. Georgetown (11/25/21)
Career 25 at Pepperdine (1/25/20)*

Rebounds

Season 4 at UNLV (1/1/22)

4 vs. Long Beach State (11/30/21) Career 11 vs. Santa Clara (2/15/18)*

Assists

Season Career

2 vs. Pacific (1/16/20)* 2 vs. Grambling (12/15/18)*

Field Goals

Season 4 vs. Georgetown (11/25/21) Career 9 at Pepperdine (1/25/20)* 9 vs. Maine (11/16/19)*

Field Goals Attempted

Season 7 vs. Georgetown (11/25/21) Career 12 at Pepperdine (1/25/20)*

Three-Point Field Goals

Season

Career 1 at San Francisco (2/27/20)* 1 at Pepperdine (1/25/20)* 1 vs. Pepperdine (2/1/18)*

Three-Point FG Attempted

Season Career

1 vs. UC Riverside (11/9/21)
1 vs. UC Riverside (11/9/21)
1 vs. Santa Clara (3/5/20)*
1 at San Francisco (2/27/20)*
1 at Pepperdine (1/25/20)*
1 vs. Pepperdine (2/1/18)*
1 at San Diego (1/18/18)*
1 vs. Oklahoma (11/24/17)*
1 vs. Walla Walla (11/14/17)*

Free Throws

Season 1 vs. Long Beach State (11/30/21)
1 at Brigham Young (11/12/21)
1 vs. UC Riverside (11/9/21)
Career 6 at Pepperdine (1/25/20)*
6 at San Diego (2/21/19)*

Free Throws Attempted

Season 2 vs. Long Beach State (11/30/21)
2 at Brigham Young (11/12/21)
2 vs. UC Riverside (11/9/21)
Career 12 vs. Florida A&M (12/16/19)*

Steals

Season

Career 4 vs. Ball State (12/25/19)*

Blocked Shots

Season 1 vs. Boise State (1/22/22)
1 vs. Colorado State (1/8/22)
1 vs. UC San Diego (12/22/21)
1 vs. Long Beach State (11/30/21)
1 vs. UC Riverside (11/9/21)
Career 4 at Saint Mary's (1/30/20)*

4 at Santa Clara (1/6/18)*

Minutes Played

Season 11:19 vs. Georgetown (11/25/21)
Career 38 at Santa Clara (1/6/18)*

* - at Portland



22 • TAHIROU DIABATE

FORWARD • 6-9 • 225 • SENIOR - TR (tuh-HERO DEE-uh-BOT-aye)
BAMAKO, MALI (TEIKYO NAGAOKA HIGH (NIIGATA, JAPAN)/PORTLAND)

Quick Hits

- A transfer who is immediately available and has one year of eligibility remaining.
- Opted out of the 2020-21 season.
- Has appeared in the scoring column in 93-of-102 career games & 66 of the last 71 games in which
 he has competed
- Speaks five languages: Bambara (native language of Mali), English, French, Spanish and Japanese.

Season Highlights

- Made his Aztec debut vs. UC Riverside (11/9) with a block, two boards and one point.
- Versus Georgetown (11/25), had his best outing as an Aztec with 8 pts (4-of-7 FG) & 3 rebs (2 on the offensive glass) in 11 mins.
- Grabbed a season-high four rebounds vs. Long Beach State (11/30).
- Equaled his season-best with four rebounds at UNLV (1/1).

As A Senior at Portland (2020-21 Season)

Did not compete.

As A Junior at Portland (2019-20 Season)

WCC Rankings: No. 7 in offensive rebounds, No. 8 in blocks, No. 17 in rebounds

- A starter in all 31 games in which he appeared.
- Shot .500+ in 23 games, including a streak of 15 games from: at San Jose State (11/10)-to-vs. San Francisco (1/4).
- Led the team in offensive boards and ranked No. 2 in FG%, blocks, rebounds, defensive boards, FTA, FTM & FGM.

As A Sophomore at Portland (2018-19 Season)

WCC Rankings: No. 13 in blocks

- Led the team with a .544 FG% and ranked No. 2 in offensive rebounds & blocks.
- Ranked in the top-5 on the squad in steals, rebounds, points, FGA, FGM, FTM.

As A Freshman at Portland (2017-18 Season)

WCC Rankings: No. T-11 in blocks

- Made his collegiate debut vs. Portland State (11/11).
- Reached double figure scoring eight times, including a season-high 19 points vs. Pepperdine (2/1).

Trendina

- In 7 career games against Mountain West opposition (4-3) is averaging 3.4 points (10-of-18 FG, .556) and 3.0 rebounds.
- Did not play from Dec. 4 (at Michigan) to Dec. 17 (vs. Saint Mary's), a span of three games. It's
 the first time in his collegiate career that he had missed consecutive games.
- One of two active 6-9 or taller players who began their collegiate career in 2017-18 to have a
 career field goal percentage of at least .544, 3-point percentage of at least .375 and a minimum
 of 400 rebounds. (also: Theo John of Duke)

	2021-22 U	AMI	F-R1-	GAN	VE 219	1121	IC				
Opponent	GS MP	FG	3FG	FT	O-D-R	PF	TP	Α .	TO	s	В
UC RIVERSIDE	10	0-1	0-1	1-2	0-2-2	1	1	0	0	0	1
at Brigham Young	10	0-1	0-0	1-2	0-3-3	- 1	1	0	0	0	0
ARIZONA STATE	4	0-2	0-0	0-0	0-0-0	-1	0	0	0	0	0
UT ARLINGTON	DNP										_
vs. Georgetown	11	4-7	0-0	0-0	2-1-3	2	8	0	1	0	0
vs. Southern California	3	0-0	0-0	0-0	0-1-1	_1_	0	0	1	0	0
LONG BEACH STATE	10	1-4	0-0	1-2	2-2-4	_1_	3	0	0	0	_1
at Michigan	INJ										_
CAL STATE FULLERTON	INJ										_
vs. Saint Mary's	DNP										_
UC SAN DIEGO	5	1-1	0-0	0-0	1-0-1	0	2	0	0	0	_1
SAN DIEGO CHRISTIAN	Canceled									_	_
at UNLV	5	0-4	0-0	0-0	2-2-4	0	0	0	0	0	0
FRESNO STATE	Postponed										_
COLORADO STATE	8	0-0	0-0	0-0	0-2-2	4	0	0	0	0	_1
at Wyoming	Postponed										_
at New Mexico	Postponed					_	_		_	_	_
BOISE STATE	5	1-1	0-0	0-0	0-1-1	0	2	0	0	0	_1
UNLV											_
at Utah State											_
NEW MEXICO											_
at Colorado State											_
at San Jose State									_	_	_
AIR FORCE UTAH STATE										_	_
at Fresno State											—
at Boise State											—
SAN JOSE STATE									_	_	_
TBD										_	_
at Nevada								_	_	_	_
ui nevuuu											_

2021 22 CAME DV CAME STATISTICS

MISCELLANEOUS STATS/PORTLAND & SAN DIEGO STATE RECORD

2021-	22 Season		Career				
Category	Games	SDSU W/L	Games	SDSU & UP W/L			
Double-Figure Scoring	0	0-0	26	7-19			
15-Point Games	0	0-0	7	2-5			
Led SDSU in Scoring	0	0-0	8	1-7			
Led SDSU in Rebounding	0	0-0	20	4-16			
Led SDSU in Assists	0	0-1	1	0-1			
Multiple Three-Pointers	0	0-0	0	0-0			
One Turnover or Less	10	7-3	59	25-34			

Current	Lone
4	7
10	28
1	3.
10	10
	4 10 1

^{* -} Denotes an active streak

DIAE	<u>BATE CA</u>	<u>reer sta</u>	<u>TISTICS</u>															* - at Po	rtland_
Year	G-GS	MinAvg.	FG-FGA	Pct.	3P-3PA	Pct.	FT-FTA	Pct.	OR	DR	Reb	Avg.	PF-D	ΑT	TO	BS	ST	Pts	Avg.
17-18*	30-22	593-19.8	80-142	.563	1-4	.250	30-57	.526	43	82	125	4.2	73-2	4	34	24	19	191	6.4
18-19*	32-17	443-13.8	74-136	.544	0-0	.000	33-65	.508	32	70	102	3.2	85-2	4	45	24	17	181	5.7
19-20*	31-31	635-20.5	118-214	.551	2-3	.667	61-107	.570	55	102	157	5.1	93-5	13	62	25	19	299	9.6
21-22	10-0	69-6.9	7-21	.333	0-1	.000	3-6	.500	7	14	21	2.1	11-0	0	2	5	0	17	1.7
TOTAL	1023-70	1,740-16.9	279-513	.544	3-8	.375	127-235	.540	137	268	405	3.9	262-9	21	143	78	55	688	6.7

SFASON/CARFFR HIGHS

9 vs. UT Arlington (11/20/21) Season 12 vs. San Jose State (2/8/21)

Rebounds

4 vs. Cal State Fullerton (12/8/21)

4 vs. UT Arlington (11/20/21) 8 vs. Catholic University (12/12/17)* Career

Assists

1 vs. UC San Diego (12/22/21) Season 1 vs. Cal State Fullerton (12/8/21)

1 at Michigan (12/4/21) 1 vs. Southern California (11/26/21) 1 vs. UC Riverside (11/9/21)

3 vs. UC Irvine (11/27/20)

Field Goals

2 vs. Cal State Fullerton (12/8/21) 2 vs. UT Arlington (11/20/21)

5 vs. Pepperdine (12/6/20)

Field Goals Attempted

5 vs. Cal State Fullerton (12/8/21) Career 7 at Utah State (1/16/21)

Three-Point Field Goals

1 vs. Saint Mary's (12/17/21) 1 vs. Cal State Fullerton (12/8/21) 1 vs. Arizona State (11/18/21) 1 vs. UC Riverside (11/9/21) Career 1 vs. Cal State Fullerton (12/8/21)

1 vs. Arizona State (11/18/21) 1 vs. UC Riverside (11/9/21)

1 vs. Boise State (2/25/21) 1 vs. San Jose State (2/10/21) 1 vs. Colorado State (1/4/21)

1 vs. Brigham Young (12/18/20) 1 vs. UC Irvine (11/27/20) 1 - seven times at Maryland

Three-Point FG Attempted
Season 3 vs. Cal State Fullerton (12/8/21) 3 vs. Georgetown (11/25/21) 3 vs. UC Riverside (11/9/21) Career 3 vs. Cal State Fullerton (12/8/21) 3 vs. Georgetown (11/25/21) 3 vs. UC Riverside (11/9/21) 3 vs. Boise State (2/25/21) 3 at Utah State (1/14/21) 3 vs. UC Irvine (11/27/20)

Free Throws

5 vs. UT Arlington (11/20/21) Season Career 8 vs. San Jose State (2/8/21)

Free Throws Attempted

6 vs. UT Arlington (11/20/21) Season Career 10 vs. San Jose State (2/8/21)

Steals

2 vs. Boise State (1/22/22) Season 1 vs. Cal State Fullerton (12/8/21)

Career 3 vs. Pepperdine (12/6/20)

Blocked Shots

3 vs. UC Riverside (11/9/21) Season 3 vs. IIC Riverside (11/9/21) Career

Minutes Played

29-20 vs. Cal State Fullerton (12/8/21) Season 29:20 vs. Cal State Fullerton (12/8/21) *-at Maryland

23 • JOSHUA TOMAIC

UC RIVERSIDE

at Brigham Young

ARIZONA STATE

UT ARLINGTON

vs. Georgetown

at Michigan

vs. Southern California

LONG BEACH STATE

CAL STATE FULLERTON

SAN DIEGO CHRISTIAN

vs. Saint Mary's

UC SAN DIEGO

FRESNO STATE

at Wyoming

BOISE STATE

at Utah State

NEW MEXICO

at Colorado State

at San Jose State

UTAH STATE

at Fresno State

at Boise State

at Nevada

SAN JOSE STATE

UNLV

COLORADO STATE

FORWARD • 6-9 • 230 • SENIOR - 1L LANZAROTE, CANARY ISLANDS, SPAIN (CANARIAS ACADEMY/MARYLAND)

2020-21 - Mountain West Scholar-Athlete, Academic All-Mountain West, Aztec Scholar-Athlete

Quick Hits

- Is reported to be the first Canarian to compete for an NCAA collegiate basketball program.
- Speaks Spanish, English, German and Croatian.
 - Has a 7-1 wing span and can play with his back to the basket, step out and hit from long range as well as run the floor.
- In his first 28 games at SDSU had 128 pts. versus 83 total points in 62 appearances in his three seasons at Maryland and, through his first 24 games as an Aztec had more than doubled his highest single-season point total (57 pts as a freshman in 26 games).

Season Highlights

- Set a career-high with three blocks in the season opener vs. UC Riverside (11/9).
- At Brigham Young (11/12), grabbed a season-best three rebounds.
- Was 5-of-6 from the line, scored 9 points and grabbed 4 boards, all season-bests vs. UT Arlington
- Logged a career-high 29:20 vs. Cal State Fullerton (12/8).
- Hit a 3-pointer in back-to-back games (Cal State Fullerton & vs. Saint Marv's), trailing only a three-game streak at Maryland from 1/11/18-to-1/18/18.

As a Senior (2020-21 Season)

- Made Aztec debut vs. No. 22/21 UCLA (11/25) & in 15 minutes grabbed 3 rebs, had one assist and one steal along with 9 pts.
- Set a career-best with 12 points vs. San Jose State (2/8), including going 8-of-10 from the line and equaled his season-high with 7 rebounds.
- .505 FG percentage ranked No. 2 on the team among those with at least double-digit FG attempts.

As a Junior at Maryland (2019-20 Season)

- Appeared in 16 games, all off the bench.
- Shot .727 (8-of-11) from the floor.
- Scored eight of his 18 points on the season (44.4 percent) in the final three games of the year.
- Played a key role in helping Maryland win a share of the 2020 Big Ten RS championship.

As A Sophomore at Maryland (2018-19 Season)

- Appeared in 21 games with one starting assignment, vs. Radford.
- Grabbed a season-high five boards vs. North Carolina A&T, which included a season-best two on the offensive glass.

As A Redshirt Freshman at Maryland (2017-18 Season)

- Appeared in 26 games with one start coming at Indiana.
- Totaled four games with five or more rebounds, including a career-best eight vs. Catholic University.
- In three games, vs. Catholic University, Iowa and Wisconsin, ripped down a season and career-high three offensive rebounds.

As A Freshman at Maryland (2016-17 Season)

- Utilized his redshirt season.
- Represented Spain in the 2017 FIBA Americas U19 Championships in Cairo, Egypt.

MISCELLANEOUS STATS/MARYLAND & SAN DIEGO STATE RECORD

2021-22 GAME-BY-GAME STATISTICS

1-3 1-3 1-2 0-1-1

0-1 0-0

1-1 0-0

1-3 0-2

1-1 0-0 0-0 1-2-3

0-0 0-0 0-0 0-0-0

3FG

2-2 0-0 5-6

0-3 0-3 0-0

1-2 0-0 0-1

FT O-D-R

0-3-3

1-0-1

3-1-4

0-1-1

0-0-0

1-0-1

1-1-2

0-0-0

6 0-2 0-1 0-0 1-0-1 1 0 0 0 1

FG

0-1

0-3 0-1 0-0

0-1 0-1 0-0

1-1 1-1 0-0

16

12

8

INJ

Postponed

Canceled

(toe-MY-itch)

2021-	22 Season		Career	
Category	Games	SDSU W/L	Games	UM & SDSU W/L
Double-Figure Scoring	0	0-0	3	2-1
15+ Point Games	0	0-0	0	0-0
Led SDSU in Scoring	0	0-0	0	0-0
Led SDSU in Rebounding	0	0-0	3	3-0
Led SDSU in Assists	0	0-0	1	1-0
10+ Rebound Games	0	0-0	0	0-0

Consecutive Games	Current	Long
Consecutive Games Played	43	43*
Without Fouling Out	26	75
Scoring A Point	-	14
Double Figure Scoring	-	1
With At Least One Assist	-	4
Consecutive Starts		1

^{· -} Denotes an active streak

- Had appeared in a career-high 42 consecutive games, dating from the last two games of his Maryland career in 2019-20 to the UNLV game (1/1). The streak was snapped in the Aztecs victory over No. 20 Colorado State (1/8).
- Is the only player on the roster to have competed in multiple NCAA tournaments (in 2018-19 at Maryland and 2020-21 with San Dieao State).
- In games in which he has grabbed a minimum of 4 rebounds, his team is 17-4 & he is averaging 6.0 points on 44-of-69 shooting (.638) in those contests.
- In his last eight games against Power Conference teams, has a 6-2 record.

TOM.	AIC CAI	reer stat	ISTICS															* - at /	<u>Maryland</u>
Year	G-GS	MinAvg.	FG-FGA	Pct.	3P-3PA	Pct.	FT-FTA	Pct.	OR	DR	Reb	Avg.	PF-D	ΑT	TO	BS	ST	Pts	Avg.
17-18*	26-1	230-8.8	20-31	.645	7-15	.467	10-17	.588	17	30	47	1.8	21-0	8	10	6	0	57	2.2
18-19*	20-1	71-3.6	4-9	.444	0-1	.000	0-1	.000	5	11	16	0.8	10-0	0	5	3	0	8	0.4
19-20*	16-0	71-4.4	8-11	.727	0-2	.000	2-4	.500	4	4	8	0.5	12-0	0	0	1	0	18	1.1
20-21	28-1	443-15.8	49-97	.505	5-23	.217	25-36	.694	40	53	93	3.3	74-1	17	22	12	17	128	4.6
21-22	13-0	181-13.9	9-26	.346	4-15	.267	6-11	.545	10	11	21	1.6	15-0	5	8	7	3	28	2.2
TOTAL	103-3	996-9.7	90-174	.517	16-56	.286	43-69	.623	76	109	185	1.8	132-1	30	45	29	20	239	2.3

Points Season Career

Rebounds

Season 1 vs. UC San Diego (12/22/21) 1 vs. Long Beach State (11/30/21) Career 1 vs. UC San Diego (12/22/21)

1 vs. Long Beach State (11/30/21)

<u>Assists</u>

Season Career

reer 1 vs. San Jose State (2/8/21)

Field Goals

Season Career

Field Goals Attempted

Season Career

1 vs. Wyoming (1/28/21)

Three-Point Field Goals

Season Career

Three-Point FG Attempted

Season Career

Free Throws

Season Career

Free Throws Attempted

Season Career

Steals

Season Career

Blocked Shots

Season Career

Minutes Played

| Season | 1:51 vs. Long Beach State (11/30/21) | Career | 1:51 vs. Long Beach State (11/30/21) |



24 • TYLER BROUGHTON

GUARD ● 6-4 ● 190 ● SOPHOMORE - SQ LADERA RANCH, CALIF. (TESORO HIGH)

2020-21 - Mountain West Scholar-Athlete, Academic All-Mountain West

Quick Hits

- A non-scholarship player who is in his second season and has six appearances as an Aztec.
- Twin brother Triston is a member of the San Diego State men's basketball team.
- A member of the 2019-20 practice squad, helping the team to a 30-2 record, its 12th MW crown and as high as a No. 4 ranking before ending the season at No. 6.

Season Highlights

- Made his season debut vs. Long Beach State (11/30) and grabbed the first rebound of his career
 in a career-best 1:51 of action.
- Grabed an offensive rebounds vs. UC San Diego (12/22), his second of the season and his career.

As A Freshman (2020-21 Season)

- Made his career debut vs. St. Katherine (12/2).
- Had an assist vs. San Jose State (2/8)

High School

- As a high school senior (2018-19) led the team to the Sea View League (SVL) title averaging 12.0
 points and 5.0 assists (according to MaxPreps.com) and named the SVL's Most Valuable Player.
- Competed in CIF Southern Section playoffs in each of his two varsity seasons (2017-18 & 2018-19).
- Competed in the North-South Orange County All-Star basketball game in 2019.


	2021-22 G	AMI	E-BY-	GAN	AE STA	TIST	ICS				
Opponent	GS MP	FG	3FG	FT	O-D-R	PF	TP	Α	TO	s	В
UC RIVERSIDE	DNP										
at Brigham Young	DNT										
ARIZONA STATE	DNP										
UT ARLINGTON	DNP										
vs. Georgetown	DNT										_
vs. Southern California	DNT										_
LONG BEACH STATE	2	0-0	0-0	0-0	1-0-1	0	0	0	1	0	0
at Michigan	DNT										
CAL STATE FULLERTON	DNP										
vs. Saint Mary's	DNT										
UC SAN DIEGO	1	0-0	0-0	0-0	1-0-1	0	0	0	0	0	0
SAN DIEGO CHRISTIAN	Canceled										
at UNLV	DNT										
FRESNO STATE	Postponed										
COLORADO STATE	INJ										_
at Wyoming	Postponed										_
at New Mexico	Postponed										_
BOISE STATE	DNP										
UNLV											
at Utah State											
NEW MEXICO											_
at Colorado State											_
at San Jose State											
AIR FORCE											_
UTAH STATE											_
at Fresno State											_
at Boise State											_
SAN JOSE STATE											
TBD											
at Nevada											_

MISCELLANEOUS STATS/SAN DIEGO STATE RECORD									
	2 Season	cocii w /i	Career	CDCII W /I					
Category	Games	SDSU W/L	Games	SDSU W/L					
Double-Figure Scoring	0	0-0	00	0-0					
15-Point Games	0	0-0	0	0-0					
Led SDSU in Scoring	0	0-0	0	0-0					
Led SDSU in Rebounding	0	0-0	0	0-0					
Led SDSU in Assists	0	0-0	0	0-0					
Multiple Three-Pointers	0	0-0	0	0-0					
One Turnover or Less	2	2-0	6	6-0					
Consecutive Games	Current	Long							
Consecutive Games Played	-	3							
Without Fouling Out	6	6*							
Scoring A Point	-	<u>-</u>							
At Least One Three-Pointer									
One Turnover or Less	6	6*							
* - Denotes an active streak									

TYLER BROUGHTON CAREER STATISTICS

IILE	<u>r dru</u>	<u> NOTION</u>	CAREER :	<u>CHAIIC</u>	1172														
Year	G-GS	MinAvg.	FG-FGA	Pct.	3P-3PA	Pct.	FT-FTA	Pct.	OR	DR	Reb	Avg.	PF-D	AT	TO	BS	ST	Pts	Avg.
20-21	4-0	3-0.8	0-1	.000	0-0	.000	0-0	.000	0	0	0	0.0	0-0	1	0	0	0	0	0.0
21-22	2-0	3-1.5	0-0	.000	0-0	.000	0-0	.000	2	0	2	1.0	0-0	0	1	0	0	0	0.0
TOTAL	6-0	6-1.0	0-1	.000	0-0	.000	0-0	.000	2	0	2	0.3	0-0	1	1	0	0	0	0.0

SEASON/CAREER HIGHS Rebounds Season **Assists** Season Field Goals Season Field Goals Attempted **Three-Point Field Goals Three-Point FG Attempted** Free Throws Season **Free Throws Attempted** <u>Steals</u> **Blocked Shots** Season Minutes Played



25 • MAX WILSON

GUARD ● 6-5 ● 190 ● FRESHMAN- HS RESTON, VA. (OAKTON HIGH)

Quick Hits

A non-scholarship player who is in his first season as an Aztec.

Hiah Schoo

- A 2020 graduate of Oakton High School in Vienna, Va.
- As a senior at Oakton was an honorable mention All-Northern Virginia (NOVA), second-team All-6D North Region, second-team All-Sun Gazette performer and earned Glory Days Grill Tournament of Champions Most Valuable Player distinction.
- · Selected to compete in the NOVA Challenge all-star game.
- Competed for Virginia Elite.
- In 2020-21, attended Deerfield (Mass.) Academy.

2021-2	22 G	AM	-BY-	GAN	NE STA	TIST	ICS			
GS	MP	FG	3FG	FT	O-D-R	PF	TP	A TO	S	В
	DNP									
	DNT									
	DNP									
										_
										_
										_
										_
										_
										_
										_
										_
										_
										_
										_
									_	_
										_
	UNP									_
										_
										_
										_
										_
										_
										_
										_
										_
										_
										_
										_
										_
	Cana Post Post Post	GS MP DNP	GS MP FG DNP DNT DNP DNT DNT DNT DNT DNT	DNP FG 3FG	GS MP FG 3FG FT DNP DNT DNP DNT DNT DNT DNT DN	GS MP FG 3FG FT O-D-R DNP DNP DNP DNT DNT DNT DNT DNT	DNP	DNP DNT DNP DNP DNT DNT DNT DNT DNP DVT DNT DNP DVT DNP DNT DNP DNT DNP DNT DNP DNT DNP DNP DNP Canceled DNT Postponed DND Postponed	S	GS

MISCELLANEOUS	STATS/SA	N DIEGO STA	TE RECORD	
2021-2	22 Season		Career	
Category	Games	SDSU W/L	Games	SDSU W/L
Double-Figure Scoring	0	0-0	0	0-0
15-Point Games	0	0-0	0	0-0
Led SDSU in Scoring	0	0-0	0	0-0
Led SDSU in Rebounding	0	0-0	0	0-0
Led SDSU in Assists	0	0-0	0	0-0
Multiple Three-Pointers	0	0-0	0	0-0
One Turnover or Less	0	0-0	4	4-0
Consecutive Games	Current	lana.		
	Current	Long		
Consecutive Games Played				
Without Fouling Out	-			
Scoring A Point				
At Least One Three-Pointer	-			
One Turnover or Less				
* - Denotes an active streak				

Denotes an active streak

WII	CUN	CADEED	STATISTICS
VVII	2() 4	LARFFR	JIAHIJIKA

TTILS	OII CA	INLEN JIA	1131163																
Year	G-GS	MinAvg.	FG-FGA	Pct.	3P-3PA	Pct.	FT-FTA	Pct.	OR	DR	Reb	Avg.	PF-D	ΑT	TO	BS	ST	Pts	Avg.
21-22	0-0	0-0.0	0-0	.000	0-0	.000	0-0	.000	0	0	0	0.0	0-0	0	0	0	0	0	0.0

Points

Season 19 vs. UC San Diego (12/22/21) Career 19 vs. UC San Diego (12/22/21)

Rebounds

Season 13 vs. Saint Mary's (12/17/21) Career 15 at Arizona State (12/10/20)

Assists

Season 2 vs. Cal State Fullerton (12/8/21) 2 vs. Long Beach State (11/30/21) 2 vs. UC Riverside (11/9/21)

Career 4 vs. San José State (3/2/19)

Field Goals

Season 9 vs. UC San Diego (12/22/21) Career 9 vs. UC San Diego (12/22/21)

Field Goals Attempted

Season 14 at UNLV (1/1/22) Career 14 at UNLV (1/1/22)

Three-Point Field Goals

Season 1 vs. Arizona State (11/18/21) Career 1 vs. Arizona State (11/18/21)

Three-Point FG Attempted

Season 1 at Michigan (12/4/21) 1 vs. Long Beach State (11/30/21) 1 vs. Arizona State (11/18/21) Career 2 at Arizona State (12/10/20)

Free Throws

Season 6 at Brigham Young (11/12/21) Career 8 vs. Nevada (1/7/21)

Free Throws Attempted

Season 12 at Brigham Young (11/12/21) Career 10 vs. Nevada (1/7/21)

Steals

Season 2 vs. Colorado State (1/8/22) 2 vs. Saint Mary's (12/17/21) 2 vs. Cal State Fullerton (12/8/21) 2 vs. Long Beach State (11/30/21) 3 vs. San Jose State (2/8/21) 3 at Utah State (1/14/21)

Blocked Shots

Season 4 at UNLV (1/1/22) 4 vs. Georgetown (11/25/21) Career 6 vs. Saint Mary's (12/22/20)

Minutes Played

CAREER

No. 3 - 131

No. 8 - 187

Blocked Shots

Season 31:41 vs. Cal State Fullerton (12/8/21) Career 32 vs. Utah State (2/9/19)



31 • NATHAN MENSAH

FORWARD ● 6-10 ● 230 ● SENIOR - 3L LABADI, ACCRA, GHANA (FINDLEY PREP (NEV.))

2020-21 - Honorable Mention All-Mountain West, Mountain West All-Defensive Team, Dr. Jim Malik Academic Achievement Award, Aztec Scholar-Athlete

UC RIVERSIDE

ARIZONA STATE

UT ARLINGTON

vs. Georgetown

at Michigan

vs. Southern California LONG BEACH STATE

CAL STATE FULLERTON

SAN DIEGO CHRISTIAN

vs. Saint Mary's

UC SAN DIEGO

FRESNO STATE

at Wyoming

BOISE STATE

at Utah State

NEW MEXICO at Colorado State at San Jose State

AIR FORCE

UTAH STATE

at Fresno State

SAN JOSE STATE

at New Mexico

COLORADO STATE

at UNLV

at Brigham Young

2019-20 - Aztec Scholar-Athlete; 2018-19 - Aztec Scholar-Athlete

Rankings (through the games of Jan. 22)

- NCÃA No. 35 Blocks per Game (2.3), No. 45 Total Blocks (32), No. 97 Rebounds per Game (7.9), No. 117 - Defensive Rebounds per Game (5.4), No. 151 - Offensive Rebounds per Game (2.4), No. 294 - Total Rebounds (110)
- <u>MW</u> No. 1 Blocks (2.29/g), No. 7 Rebounds (7.8/g), No. 6 Offensive Rebounds (2.43/g),
 No. 8 Defensive Rebounds (5.43/g),

Quick Hits

- With 11 rebounds vs. Long Beach State (11/30) became the seventh player in the Dutcher/Fisher
 era (since the start of the 1999-00 season) to score 500 points, grab 500 rebounds and block 100
 shots as an Aztec.
- Enters the UNLV game No. 3 on the program's career blocks list with 132. Is No. 42 and No. 49among active D1 players in total blocks and blocks per game (1.48), respectivley.
- Against Long Beach State grabbed 11 rebounds without scoring a point. He is the only Aztec, since
 the start of the 1996-97 season, to grab double-digit rebounds in a game but not appear in the
 scoring column.
- At UNLY (1/1), defensively, according to Synergy Sports, did not allow a point, with his defensive assignment going 0-for-6 from the field in 28:43 of action.

Season Highlights

- Scored 8 points & led all rebounders with 10 boards in the season opener vs. UC Riverside (11/9).
- Led the team, and equaled his career-high with 18 points at Brigham Young (11/12).
- Was a rebound shy of a double double (10 pts, 9 rebs) vs. Arizona State (11/18).
- In two games in the Paycom Wooden Legacy averaged 6.0 pts, 6.5 rebounds, 3.5 blocks & 1.0 steals in 25 mins per game and shot .455 from the floor.
- Had seven blocks in two games (50 minutes played) in the Paycom Wooden Legacy, an average of 5.6 blocks per 40 minutes played.
- Snatched a then season-best 11 rebounds vs. Long Beach State (11/30).
- Pulled down a season-high 13 boards vs. Saint Mary's (12/17).
- Set a career-best with 19 points vs. UC San Diego (12/22) where he sank a single-game high 9 FGs.
- Scored 10 points & grabbed 9 boards vs. Boise State (1/22).

As A Junior (2020-21 Season)

MW Rankings: 3rd in blocks, 9th in offensive rebounds, 9th in rebounds, 14th in defensive rebounds NCAA Rankings: 64th in blocks, 97th in blocks per game, 170th in rebounds, 251st in offensive rebounds per game, 314th in rebounds per game, 333rd in double doubles

Was one of three players in Div. I to record at least 18 points, 13 rebounds and 6 blocks in a game
(vs. Saint Mary's, 12/22) and among them had the best shooting .889 (8-of-9 FGs) & free throw
percentage 1.000 (2-of-2).

As A Sophomore (2019-20 Season)

- Due to an injury, was limited to competition in the first 13 games of the season, all starts.
- Despite the limited number of games he played, his 22 blocks would have still ranked ninth in the MW and extrapolated out to 32 games, he would have led the league with 54 blocks.

As A Freshman (2018-19 Season)

MW Rankings: 5th in blocks, 10th in offensive rebounds, 16th in rebounds.

- Made his collegiate debut against Arkansas-Pine Bluff.
- 187 rebounds and a team-leading 39 blocks rank eighth and fourth, respectively, in SDSU's Division I freshman record book.

Trending

- Only player in the nation, who in 14 games or less have blocked at least 32 shots, have a field goal percentage of at least .454, and have at least one made 3-pointer.
- . Has at least one blocked shot (41 total) in 21 straight games, the longest of 3 double-digit streaks of his career & has at least one block in 24 of his last 25 contests.
- His 1.49 blocks per game for his career is the fourth highest among Aztecs who have at least 100 rejections in their career and is higher than San Diego State Hall of Fame inductee Michael Cage (1.05).
- Has recorded multiple blocks in nine of the last 11 games for a total of 28 swats in that time (2.5 blocks per contest).
- Has blocked at least one shot in MW action in 35-of-46 games & has multiple shots blocked in 16 of those 35, including matching his career-high in a MW game 4 at UNLV (1/1).
- In the last five games, is averaging 8.8 points, 8.2 rebounds, 2.2 blocks and 0.8 steals.

2021-22 Season egory Games SDSU W/L ble-Figure Scoring 5 3-2

MISCELLANEOUS STATS/SAN DIEGO STATE RECORD

Cuicquiy	Oullies	JDJU 11/L	Oullies	JDJU 11/L
Double-Figure Scoring	5	3-2	25	21-4
15-Point Games	2	1-1	7	6-1
Double-Doubles	0	0-0	5	5-0
10-Rebounding Games	3	3-0	12	12-0
·				
Led SDSU in Scoring	3	1-2	6	3-3
Led SDSU in Rebounding	9	6-3	33	25-8
Led SDSU in Assists	1	1-0	1	1-0
One Turnover or Less	7	5-2	63	46-17

2021-22 GAME-BY-GAME STATISTICS

FT O-D-R PF

4-4-8

2-2-4

1-6-7

5-4-9

5-8-13

33 5-11 0-0 0-1 2-7-9 2 10 0 1 0

Career

chcii w /i

0-0 0-2 1-9-10

FG 3FG

3-8 0-0 3-5

4-6 0-0 0-3

22 0-3 0-1 0-0 2-9-11

26 9-12 0-0 1-2 2-7-9

23 0-2 0-0 0-0 0-3-3

2-5 0-1 0-0 1-4-5

29 3-14 0-0 4-8 5-2-7 2 10

6-7 0-0 6-12

1-5 0-0 2-2

2-5 0-0 2-4

30 2-10 0-0 1-2

30 3-5 1-1 3-4 2-7-9

21

27

Postponed

Postponed

(MENSE-ah)

10

Consecutive Games	Current	Long
Double-Figure Scoring	1	4
Double-Figure Rebounding	-	2
Consecutive Games Played	42	47
Without Fouling Out	15	22
Scoring A Point	1	33
One Turnover or Less	4	15

^{* -} Denotes an active streak

FKESHMAN
Blocked Shots
No. 4 - 39
Rehounds

IN THE SDSU RECORD BOOK

MENSAH CAREER STATISTICS

INICIA	ОАП СА	AREER DIA	(11211/2																
Year	G-GS	MinAvg.	FG-FGA	Pct.	3P-3PA	Pct.	FT-FTA	Pct.	OR	DR	Reb	Avg.	PF-D	AT	TO	BS	ST	Pts	Avg.
18-19	34-20	642-18.9	72-133	.541	0-0	.000	46-65	.708	80	107	187	5.5	94-4	20	22	39	9	190	5.6
19-20	13-13	263-20.2	37-60	.617	0-0	.000	16-25	.640	27	62	89	6.8	30-0	4	14	22	10	90	6.9
20-21	28-27	600-21.4	88-152	.579	0-3	.000	51-85	.600	56	114	170	6.1	75-2	16	32	39	16	227	8.1
21-22	14-14	369-26.4	44-97	.454	1-3	.333	22-45	.489	34	76	110	7.9	33-0	9	24	32	- 11	111	7.9
TOTAL	20_7/	1875-91 1	241-442	545	1-6	167	135-220	614	107	350	556	62	222-6	40	02	122	46	618	6.0

Points

Season 10 vs. Colorado State (1/8/22) Career 14 at Air Force (1/22/21)

Rebounds

Season 8 vs. Colorado State (1/8/22) 8 at UNLV (1/1/22) Career 8 vs. Colorado State (1/8/22)

8 at UNLV (1/1/22)

Assists

Season 3 vs. Colorado State (1/8/22) Career 3 vs. Colorado State (1/8/22) 3 vs. Pepperdine (12/6/20) 3 at UNLY (3/14/19) 3 at Utah State (2/26/19)

3 at Colorado State (2/12/19)

Field Goals

4 vs. Colorado State (1/8/22) 4 at UNLV (1/1/22)

4 vs. Southern California (11/26/21)

Career 5 at Air Force (1/22/21)

Field Goals Attempted

Season 8 vs. Colorado State (1/8/22)

8 at UNLV (1/1/22) Career 9 vs. UCLA (11/25/20)

Three-Point Field Goals
Season 1 vs. Long Beach State (11/30/21)

9 at Brigham Young (11/9/19)

1 vs. Southern California (11/26/21) Career 1 vs. Long Beach State (11/30/21)

1 vs. Southern California (11/26/21) 1 vs. Nevada (1/7/21)

1 vs. Pepperdine (12/6/20) 1 vs. UNLV (1/26/19) 1 vs. New Mexico (1/15/19)

1 vs. Brown (12/29/18)

Three-Point FG Attempted

Season 2 vs. Long Beach State (11/30/21)
Career 3 vs. Pepperdine (12/6/20)

Free Throws

Season 2 vs. Colorado State (1/8/22)
Career 4 at Air Force (1/22/21)
4 vs. UC Irvine (11/27/20)
4 vs. Brown (12/29/18)

Free Throws Attempted

Season 4 vs. Boise State (1/22/22) 4 vs. Colorado State (1/8/22) Career 8 vs. UC Irvine (11/27/20)

Steals

Season 4 at UNLV (1/1/22) Career 4 at UNLV (1/1/22) 4 at Colorado State (2/12/19)

Blocked Shots

eason 2 vs. Colorado State (1/8/22)
areer 2 vs. Colorado State (1/8/22)
2 vs. Nevada (1/9/20)
2 vs. Utah State (3/7/20)
2 at UNLV (3/14/19)
2 vs. Air Force (1/30/19)
2 vs. CSUN (1/1/19)

Minutes Played

Season 26:23 vs. Colorado State (1/8/22) Career 26:23 vs. Colorado State (1/8/22)



33 • AGUEK AROP

FORWARD ● 6-6 ● 220 ● SENIOR - 3L OMAHA, NEB. (OMAHA SOUTH HIGH) (ah-GWUK ah-ROPE)

Rankings (through the games of Jan. 22)

- NCAA No. 202 Steals per Game (1.55), Offensive Rebounds per Game (1.91)
- MW No. 6 Steals (1.55/q), No. 8 Offensive Rebounds (1.91/q)

Quick Hits

- Only Aztec in the previous two years (2019-20 & 2020-21) to grab more offensive than defensive rebounds (56 offensive, 40 defensive).
- Grabbed 56 offensive rebounds in 496 minutes in the last two seasons, an average of 4.5 offensive boards per 40 minutes played.
- For his career, has more offensive (111) than defensive rebounds (110).
- Named the 2016 Nebraska Gatorade Player of the Year after leading Omaha South Prep to a Class
 A state title and a 28-1 record as a junior in high school.

Season Highlights

- Made his season debut at Brigham Young (11/12) where he was 2-of-2 from the field (4 pts), grabbed three boards, had two steals and an assist.
- In the Paycom Wooden Legacy averaged 6.5 pts. 4.5 rebs. & 1.5 steals in 17.5 minutes & shot .600 from the floor, incl. his first 3-pointer in the last 15 appearances.
- Played a season-high 22:06 at UNLV (1/1), grabbed a career-high 8 rebs & matched a career-high 4 steals

As a Junior in 2020-21

- Limited to 20 games, including earning his first seven career starts.
- In 9-of-20 games, totaled more offensive than defensive boards, including a season and career-high five offensive boards vs. San Jose State (2/8).
- For the second consecutive season grabbed more offensive (30) than defensive rebounds (16).
- Scored a career-high 14 points at Air Force (1/22) where he went 5-of-5 from the floor and 4-of-6 from the line.

As a Sophomore in 2019-20

- Due to injury was limited to 22 games, all off the bench.
- From the floor shot 50.0 percent (32-of-64).
- The only Aztec to record more offensive rebounds (26) than defensive boards (24).
- In 11-of-22 games he had either more offensive than defensive rebounds or the two stats were
 equal.
- In the final six games of the season went 12-of-17 (70.6 percent) from the floor with 12 rebounds, seven on the offensive glass, four blocks and three steals in 12.4 minutes per game.

As a Freshman in 2018-19

- Made his collegiate debut in the opener vs. Arkansas Pine-Bluff grabbing 2 boards in nine minutes.
- Had at least one offensive rebound in 10-of-11 games to finish the season.
- Had 83 rebounds in just 453 minutes during the season (7.3 rebounds per 40 minutes).

Trending

- In three MW games this year, is averaging 6.7 points, 6.0 rebounds, 2.7 steals, 1.7 assists & 0.7 blocks in 23.3 mintes per game.
- In his last seven games has gone 15-of-35 (.429) from the field, including 2-of-5 (.400) from the bonus distance, grabbed 34 rebounds, 16 on the offensive glass, and totaled 14 steals
- In 51-of-84 career games, his defensive boards are fewer than or equal to his offensive rebounds.
- When he totals more offensive than defensive boards in a game (28 times), SDSU is 23-5 and in games where his offensive rebounds are greater than or equal his defensive numbers (56 times) SDSU is 42-14.

Opponent UC RIVERSIDE 0-0 ARIZONA STATE 0-1 0-1 0-0 UT ARLINGTON DNP 2-3 0-0 0-3 2-1-3 vs. Georgetown 14 . Southern California 1-1 0-0 3-3-6 LONG BEACH STATE 1-3 1-9 0-0 1-0-1 0 at Michigan 11 0-0 0-0 CAL STATE FULLERTON vs. Saint Mary's 1-5 0-0 1-2 3-2-5 UC SAN DIEGO 1-2 0-0 1-1 0-0-0 2 3 0 1 2 SAN DIEGO CHRISTIAN Canceled 22 4-8 0-1 1-3 2-6-8 3 at UNLV 9 0 FRESNO STATE Postponed 26 4-8 0-1 2-4 5-3-8 2 10 3 COLORADO STATI at Wyoming Postponed at New Mexico 22 0-1 0-1 1-4 1-1-2 4 BOISE STATE UNLV at Utah State NEW MEXICO at Colorado State at San Jose State AIR FORCE **UTAH STATE** at Fresno State at Boise State SAN JOSE STATE TBD at Nevada

2021-22 GAME-BY-GAME STATISTICS

Leu 3D30 III 3COIIII	U	0-0	U	0-0
Led SDSU in Rebounding	1	1-0	3	2-1
Led SDSU in Assists	0	0-0	3	2-1
Multiple Steals	6	3-3	11	7-4
One Turnover or Less	8	5-3	65	47-18
Consecutive Games	Current	Long		
Consecutive Games Played	5	17		
Without Fouling Out	81	81*		
Scoring A Point	8	16		
	U	10		

SDSU W/I

1-0

0-0

Caree

SDSU W/L

0-0

One fornover of Less	 12	
* - Denotes an active streak		

MISCELLANEOUS STATS/SAN DIEGO STATE RECORD

2021-22 Season

Double-Figure Scoring

15-Point Games

Lod CDCII in Cooring

AROP CARFER STATISTICS

AILVI	VAI\	LLIX JIAIIJ	1145																
Year	G-GS	MinAvg.	FG-FGA	Pct.	3P-3PA	Pct.	FT-FTA	Pct.	OR	DR	Reb	Avg.	PF-D	AT	TO	BS	ST	Pts	Avg.
18-19	31-0	453-14.6	37-83	.446	3-15	.200	19-31	.613	34	49	83	2.7	48-1	30	26	18	17	96	3.1
19-20	22-0	218-9.9	32-64	.500	0-6	.000	5-8	.625	26	24	50	2.3	23-0	8	13	5	8	69	3.1
20-21	20-7	278-13.9	33-68	.485	2-13	.154	15-31	.484	30	16	46	2.3	45-0	13	18	3	14	83	4.2
21-22	11-0	164-14.9	19-41	.463	2-7	.286	6-17	.353	21	21	42	3.8	20-0	7	10	2	17	46	4.2
TOTAL	84-7	1,113-13.3	121-256	.473	7-41	.171	45-87	.517	111	110	221	2.6	136-1	58	67	28	56	294	3.5

SEASON/CAREER HIGHS Season Career Rebounds Season Career **Assists** Season Career **Field Goals** Season Field Goals Attempted 1 vs. Long Beach State (11/30/21) Season 1 vs. Long Beach State (11/30/21) Career **Three-Point Field Goals** Career **Three-Point FG Attempted** Season Career Free Throws Career **Free Throws Attempted** Season Career <u>Steals</u> Season Career **Blocked Shots** Season Career **Minutes Played** 1:15 vs. Long Beach State (11/30/21)

1:15 vs. Long Beach State (11/30/21)



42 • TRISTON BROUGHTON

GUARD ◆ 6-4 ◆ 190 ◆ SOPHOMORE - SQ LADERA RANCH, CALIF. (TESORO HIGH)

2020-21 - Mountain West Scholar-Athlete, Academic All-Mountain West

Quick Hits

- A non-scholarship player who is in his second season and has five appearances as an Aztec.
- Twin brother Tyler is a member of the San Diego State men's basketball team.
- A member of the 2019-20 practice squad, helping the team to a 30-2 record, its 12th MW crown and as high as a No. 4 ranking before ending the season at No. 6.

As A Freshman (2020-21 Season)

• Made his career debut vs. St. Katherine (12/2).

High School

- Named an All-Sea View League performer as a sophomore, junior and senior.
- Helped lead the team to the Sea View League championship as a senior (2018-19) averaging 17.0 points, 6.0 rebounds and 4.0 assists per game.
- Competed in the CIF Southern Section playoffs in each of his three varsity seasons.
- Member of the championship team at the 2018 So Cal Elite Gary Raya Classic where he earned all-tournament honors.
- A three-year team captain.

				NE SIA						
GS MP	FG	3FG	FT	O-D-R	PF	TP	Α	TO	S	В
DNP										
DNT										
DNT										
	0-1	0-0	0-0	0-0-0	1	0	0	0	0	0
DNT										
DNT										
DNP										
	DNP DNT DNP DNP DNT DNT DNT DNT DNT DNT	DNP DNT DNP DNT DNT DNT DNT DNT 2 0-1 DNT DNT DNP DNT DNP TOP DNT DNP Canceled DNT Postponed NJ Postponed Postponed	DNP DNT DNT 2 0-1 0-0 DNT DNP DNT DNT DNP DNT DNP DNT DNP Canceled DNT Postponed INJ Postponed Postponed	DNP DNT DNP DNT DNT DNT 2 0-1 0-0 0-0 DNT DNT DNP DNT DNP Canceled DNT Postponed INJ Postponed Postponed	DNP DNT DNP DNT DNT DNT 2 0-1 0-0 0-0 0-0-0 DNT DNP DNT DNP DNT DNP Canceled DNT Postponed INJ Postponed Postponed	DNP DNT DNT DNT 2 0-1 0-0 0-0 0-0-0 1 DNT DNT DNT DNT DNP DNT DNP Canceled DNT Postponed INJ Postponed Postponed	DNP DNT DNP DNT DNT 2 0-1 0-0 0-0 0-0-0 1 0 DNT DNT DNP DNT DNP Canceled DNT Postponed NJ Postponed Postponed	DNP DNT DNT 2 0-1 0-0 0-0 0-0 1 0 0 DNT DNT DNT DNT DNP DNT DNP Canceled DNT Postponed INJ Postponed Postponed	DNP DNT DNP DNT DNT 2 0-1 0-0 0-0 0-0-0 1 0 0 0 DNT DNT DNP DNT DNP Canceled DNT Postponed INJ Postponed Postponed	DNP DNT DNP DNT DNT 2 0-1 0-0 0-0 0-0-0 1 0 0 0 0 DNT DNT DNP DNT DNP Canceled DNT Postponed NJ Postponed Postponed

2021 22 CAME DV CAME STATISTICS

MISCELLANEOUS STATS/SAN DIEGO STATE RECORD												
2021-2	22 Season		Career									
Category	Games	SDSU W/L	Games	SDSU W/L								
Double-Figure Scoring	0	0-0	0	0-0								
15-Point Games	0	0-0	0	0-0								
Led SDSU in Scoring	0	0-0	0	0-0								
Led SDSU in Rebounding	0	0-0	0	0-0								
Led SDSU in Assists	0	0-0	0	0-0								
Multiple Three-Pointers	0	0-0	0	0-0								
One Turnover or Less	1	1-0	4	4-0								
Consecutive Games	Current	Long										
Consecutive Games Played	-	3										
Without Fouling Out	5	5*										
Scoring A Point		<u>-</u>										
At Least One Three-Pointer		<u>-</u>										
One Turnover or Less	5	5*										

* - Denotes an active streak

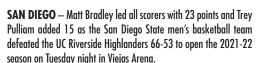
TDICTON	BROUGHTON	CADEED	CTATICTICC
IKIZIUN	DKUUUUUU	LAKFFK	SIAHSHUS

11/13	I VII DI	10001110	II SUITE	I SIM	1131143														
Year	G-GS	MinAvg.	FG-FGA	Pct.	3P-3PA	Pct.	FT-FTA	Pct.	OR	DR	Reb	Avg.	PF-D	AT	TO	BS	ST	Pts	Avg.
20-21	4-0	3-0.8	0-0	.000	0-0	.000	0-0	.000	0	0	0	0.0	0-0	0	0	0	0	0	0.0
21-22	1-0	2-2.0	0-1	.000	0-0	.000	0-0	.000	0	0	0	0.0	1-0	0	0	0	0	0	0.0
TOTAL	5-0	5-1.0	0-1	.000	0-0	.000	0-0	.000	0	0	0	0.0	1-0	0	0	0	0	0	0.0



San Diego State 66 UC Riverside 53

Nov. 9, 2021 | San Diego, Calif. Vieias Arena | Att: 11.729



"Obviously, it's a very good Riverside team and we knew this would be a test,"Aztecs coach Brian Dutcher said. "We prepared hard for it. They were good, but our defense over the years has been good and it was good again tonight. We knew they had to make a lot of threes to beat us. They caught us in some help situations where they kicked it out. They're well coached and they're disciplined, and they play the right way. We had enough grit and toughness about us to be productive at both ends of the floor. I thought Trey Pulliam did a good job getting to his mid-range game and Matt Bradley attacked the paint well. We played downhill against them and we weren't just stuck on the perimeter. We were aggressive getting downhill to the basket and I thought that helped us."

Bradley's 23 points are the most for an Aztecs (1-0) in his debut since Jerome Habel scored 23 against California on Nov. 18, 2006. Bradley has scored in double figures in 14 straight games.

San Diego State's win over UC Riverside (0-1) was its 12th in as many tries and is the second longest active winning streak for the program against any opponent. It is also the 16th straight victory against an in-state opponent, the 20th straight against a Big West foe and the ninth consecutive season opening win.

The lead changed five times in the first 13 minutes, but a layup by Keshad Johnson with 6:55 to go in the half gave San Diego State a 22-20 lead, one it would not relinquish. The Aztecs used a 10-0 run late in the half to build a double-digit lead and took a 40-30 advantage into halftime.

UC Riverside got the lead down to four points three times in the second half before the Aztecs put the game away and won by 13.

Pulliam reached double figure scoring for the fifth time in the last six games and Nathan Mensah added eight points, 10 rebounds and a pair of blocks. He has 102 blocks in his career and is now tied with Billy White for No. 8 on the program's career blocked shots list.

San Diego State next travels to Brigham Young for a Friday matchup with the Cougars in Provo. The tip is scheduled for 7 p.m. MT.

UC Riverside	FG	3FG	FT	R	F	TP	Α	TO	S	В	MP
Moorman II *	4-11	1-6	0-1	5	4	9	2	1	2	0	33
McRae *	6-10	0-0	1-1	4	2	13	_1_	_1_	0	0	26
Pullin *	3-8	1-3	2-2	5	2	9	4	5	0	0	37
Cameron *	1-7	0-4	2-2	4	4	4	1	3	1	0	33
Pickett *	2-3	2-2	1-2	4	4	7	1	1	2	0	36
Mading	1-3	1-3	0-0	0	0	3	0	1	0	0	6
<u>Tattersall</u>	1-4	1-4	1-1	1	2	4	_1_	_1_	1	0	12
Martinez	2-5	0-0	0-0	3	2	4	0	2	0	0	14
Elkaz	0-0	0-0	0-0	0	_1_	0	0	0	0	0	3
TEAM			0					0			
Totals 20-51	6-22	7-9	26	21	53	12	15	6	0	0	200
San Diego St	ate FG	3FG	FT	R	F	TP	Α	TO	s	В	MP
Johnson *	2-4	0-1	0-3	2	F 2	4	0	TO 2	S	0	18
Johnson * Mensah *				2		4 8	0			0	18 24
Johnson *	2-4	0-1	0-3	2	2	4	0	2	1	0	18
Johnson * Mensah *	2-4 4-4	0-1 0-0	0-3 0-2	2	2	4 8	0	2	1	0	18 24
Johnson * Mensah * Seiko *	2-4 4-4 0-2	0-1 0-0 0-2	0-3 0-2 0-0	2 10 4	2 1	4 8 0	0 2 1	2 1 1	1 1 0	0 2 0	18 24 29
Johnson * Mensah * Seiko * Bradley *	2-4 4-4 0-2 8-13	0-1 0-0 0-2 0-0	0-3 0-2 0-0 7-9	2 10 4 2	1 1	4 8 0 23	0 2 1	2 1 1 3	1 0 1	0 2 0	18 24 29 33
Johnson * Mensah * Seiko * Bradley * Pulliam *	2-4 4-4 0-2 8-13 7-16	0-1 0-0 0-2 0-0 1-3	0-3 0-2 0-0 7-9 0-0	2 10 4 2 4	2 1 1 1 3	4 8 0 23 15	0 2 1 1	2 1 1 3 2	1 1 0 1	0 2 0 1	18 24 29 33 31
Johnson * Mensah * Seiko * Bradley * Pulliam * Tomaic *	2-4 4-4 0-2 8-13 7-16 1-3	0-1 0-0 0-2 0-0 1-3 1-3	0-3 0-2 0-0 7-9 0-0 1-2	2 10 4 2 4	2 1 1 1 3	4 8 0 23 15 4	0 2 1 1 1	2 1 1 3 2	1 1 0 1 0	0 2 0 1 0 3	18 24 29 33 31 18
Johnson * Mensah * Seiko * Bradley * Pulliam * Tomaic Butler	2-4 4-4 0-2 8-13 7-16 1-3 0-1	0-1 0-0 0-2 0-0 1-3 1-3 0-0	0-3 0-2 0-0 7-9 0-0 1-2 5-6	2 10 4 2 4 1	2 1 1 1 3 1 3	4 8 0 23 15 4 5	0 2 1 1 1 1	2 1 3 2 1 2	1 1 0 1 0 0	0 2 0 1 0 3	18 24 29 33 31 18 16
Johnson	2-4 4-4 0-2 8-13 7-16 1-3 0-1 0-1	0-1 0-0 0-2 0-0 1-3 1-3 0-0	0-3 0-2 0-0 7-9 0-0 1-2 5-6 1-2	2 10 4 2 4 1 1	2 1 1 3 1 3	4 8 0 23 15 4 5	0 2 1 1 1 1 1 0	2 1 1 3 2 1 2 0	1 0 1 0 0 0	0 2 0 1 0 3 0	18 24 29 33 31 18 16
Johnson * Mensah * Seiko * Bradley * Pulliam * Tomaic Butler Diabate Baker-Mazara	2-4 4-4 0-2 8-13 7-16 1-3 0-1 0-1 1-4	0-1 0-0 0-2 0-0 1-3 1-3 0-0 0-1	0-3 0-2 0-0 7-9 0-0 1-2 5-6 1-2 4-5	2 10 4 2 4 1 1 2 6	2 1 1 1 3 1 3 1	4 8 0 23 15 4 5 1	0 2 1 1 1 1 1 0	2 1 1 3 2 1 2 0	1 0 1 0 0 0 0	0 2 0 1 0 3 0	18 24 29 33 31 18 16 10

Halftime: San Diego State 40, UC Riverside 30. FG%: San Diego State 46.9, UC Riverside 39.2. 3FG%: UC Riverside 27.3, San Diego State 18.2. FT%: UC Riverside 77.8, San Diego State 62.1. Officials: Tony Padilla. James Ford. Johnny Harrinaton. Technicals: none.



GAME 2

Brigham Young 66 San Diego State 60

Nov. 12, 2021 | Provo, Utah Marriott Center | Att.: 16,470

PROVO, Utah -- Aztec senior Nathan Mensah tied a career-high with 18 points and eight rebounds and classmate Trey Pulliam added 12 points and four assists but it was not enough as Brigham Young defeated San Diego State 66-60 on Friday evening.

"Well, obviously this is a major road game played in second game of the year," Aztec head coach Brian Dutcher said. "And I knew we weren't playing up to what we're going to be down this down the road, but I thought we competed hard enough to keep ourselves in the game and give ourselves a chance to win. We have to execute better at times. But I liked our grit. I liked our fight, like the way we got on the ball after loose balls, got on the floor, dove after it, and competed at a high level. Obviously, the keys of the game were trying to contain Barcello. He made the big basket at the end and to keep Lohner off the glass and he had the big tip and at the end. So we worked hard all game to prevent those things, but at the end those are the two players that made the plays that kind of sealed the victory for them."

In a closely contested game in which neither team led by more than six points, sophomore Keith Dinwiddie Jr. connected on a three-point field goal to give the Aztecs a 54-53 lead with 6:19 to play. It was San Diego State's final lead of th evening.

Brigham Young responded with an 8-2 run. Alex Barcello, who scored a team-high 17 points, scored six points during that spurt that put the Cougars up 61-56.

The Aztecs cut the deficit to three points on two occasions but was unable to draw any closer.

NATHAN CAN'T MISS

As previously mentioned, Nathan Mensah tied a career-high with 18 points on the strength of 6-of-7 shooting from the field. The senior is now 10-for-11 from the floor in his two games this season. He went 4-for-4 from the field in the season opener against UC Riverside.

DEFENSE RULES

San Diego State limited Brigham Young to 38.6 percent field goal shooting. It marked just the second time in the last 43 games (41-2) that the Aztecs have lost when limiting the opposition to 40 percent or less from the field.

San Diego S	tate FG	3FG	FT	R	F	TP	Α	TO	S	В	MP
Johnson 3	1-4	0-1	1-2	6	1	3	0	3	0	0	19
Mensah '	* 6-7	0-0	6-12	8	4	18	0	2	0	_1_	23
Seiko '	2-7	1-5	0-0	3	1	5	_1_	0	1	0	30
Bradley 3	* 4-11	0-2	0-0	3	3	8	2	2	0	0	23
Pulliam ³	* 5-14	1-6	1-2	3	3	12	4	0	0	0	36
Butler	2-5	0-1	0-1	_1_	5	4	0	2	2	0	13
Baker-Mazara	1-5	0-2	0-0	_1_	2	2	0	_1_	0	0	7
Tomaic	0-1	0-1	0-0	3	0	0	0	0	0	0	15
Diabate	0-1	0-0	1-2	3	1	1_	0	0	0	0	10
Arop	2-2	0-0	0-0	3	3	4	1	0	2	0	12
Dinwiddie Jr.	1-4	1-4	0-0	0	0	3	_1_	0	_1_	0	11
TEAM				4				_1_			
Totals	24-61	3-22	9-19	38	23	60	9	11	6	1	200
IOTAIS	24-0 I	3-77	7-17	30	23	00	7		0		200
							-		-	-	
Brigham You	ıng FG	3FG	FT	R	F	TP	A	TO	s	В	MP
Brigham You George	ing FG	3FG 0-1	FT 2-4	R	F	TP 4	A	TO	S	B	MP 17
Brigham You	ing FG	3FG	FT	R	F 1 4	TP	A	TO	s	В	MP
Brigham You George	ing FG 1-3 3-12	3FG 0-1	FT 2-4	R 3 8 4	F	TP 4 7 6	A	TO	S	B	MP 17
Brigham You George 2 Lohner 2 Baxter 2 Lucas 3	1-3 3-12 3-4 2-12	3FG 0-1 0-4 0-0 1-3	FT 2-4 1-2 0-0 8-8	R 3 8 4 3	F 1 4	TP 4 7 6 13	A 1 0 1 5	1 2 0	S 0	B 2 0 1 0	MP 17 31 10 32
Brigham You George Lohner Baxter Lucas Barcello	1-3 3-12 3-4 2-12	3FG 0-1 0-4 0-0	FT 2-4 1-2 0-0	R 3 8 4	F 1 4 2	TP 4 7 6	A 1 0 1 5	TO 1 2 0	\$ 0 0	B 2 0 1	MP 17 31 10
Brigham You George 2 Lohner 2 Baxter 2 Lucas 3	ing FG 1-3 3-12 3-4 2-12	3FG 0-1 0-4 0-0 1-3	FT 2-4 1-2 0-0 8-8	R 3 8 4 3	F 1 4 2 1	TP 4 7 6 13 17 8	A 1 0 1 5 3 0	1 2 0	\$ 0 0 0	B 2 0 1 0	MP 17 31 10 32
Brigham You George Lohner Baxter Lucas Barcello	* 1-3 * 3-12 * 3-4 * 2-12 * 6-10	3FG 0-1 0-4 0-0 1-3 3-5	FT 2-4 1-2 0-0 8-8 2-2	R 3 8 4 3	F 1 4 2 1	TP 4 7 6 13 17	A 1 0 1 5	TO 1 2 0 1 3	\$ 0 0 0	B 2 0 1 0 0 0	MP 17 31 10 32 34
Brigham You George 2 Lohner 2 Baxter 2 Lucas 3 Barcello 3 Knight	* 1-3 * 3-12 * 3-4 * 2-12 * 6-10 3-7	3FG 0-1 0-4 0-0 1-3 3-5 0-2	FT 2-4 1-2 0-0 8-8 2-2 2-4	R 3 8 4 3 2 6	F 1 4 2 1	TP 4 7 6 13 17 8	A 1 0 1 5 3 0	10 1 2 0 1 3	S 0 0 0 0	B 2 0 1 0 0	MP 17 31 10 32 34 24
Brigham You George 2 Lohner 2 Baxter 2 Lucas 3 Barcello 3 Knight 1	* 1-3 * 3-12 * 3-4 * 2-12 * 6-10 3-7 4-6	3FG 0-1 0-4 0-0 1-3 3-5 0-2 0-0	FT 2-4 1-2 0-0 8-8 2-2 2-4 1-1	R 3 8 4 3 2 6 8	F 1 4 2 1 1 1 3	TP 4 7 6 13 17 8 9	A 1 0 1 5 3 0	TO 1 2 0 1 3 1 0	\$ 0 0 0 0 1	B 2 0 1 0 0	MP 17 31 10 32 34 24 27 14 7
Brigham You George Lohner Baxter Lucas Barcello Knight Traore Knell	* 1-3 * 3-12 * 3-4 * 2-12 * 6-10 3-7 4-6 0-3	3FG 0-1 0-4 0-0 1-3 3-5 0-2 0-0 0-3	FT 2-4 1-2 0-0 8-8 2-2 2-4 1-1 0-0	R 3 8 4 3 2 6 8	F 1 4 2 1 1 1 3 3	TP 4 7 6 13 17 8 9 0	A 1 0 1 5 3 0 2	10 2 0 1 3 1 0	\$ 0 0 0 0 1 0	B 2 0 1 0 0 1 0	MP 17 31 10 32 34 24 27 14
Brigham You George Lohner Baxter Lucas Barcello Knight Traore Knell Johnson	* 1-3 * 3-12 * 3-4 * 2-12 * 6-10 3-7 4-6 0-3	3FG 0-1 0-4 0-0 1-3 3-5 0-2 0-0 0-3 0-0	FT 2-4 1-2 0-0 8-8 2-2 2-4 1-1 0-0 2-2	R 3 8 4 3 2 6 8 2	F 1 4 2 1 1 1 3 3	TP 4 7 6 13 17 8 9 0 2	A 1 0 1 5 3 0 2 0	TO 1 2 0 1 3 1 0 1 1 1	\$ 0 0 0 0 1 0 0	B 2 0 1 0 0 1 0 0	MP 17 31 10 32 34 24 27 14 7

Halftime: Brigham Young 32, San Diego State 30. FG%: San Diego State 39.3, Brigham Young 38.6. 3FG%: Brigham Young 22.2, San Diego State 13.6. FT%: Brigham Young 78.3, San Diego State 47.4. Officials: David Hall, Eric Curry, Larry Spaulding. Technicals: none.



GAME 3 San Diego State 65 Arizona State 63

Nov. 18, 2021 | San Diego, Calif. Viejas Arena | Att.: 12,414

SAN DIEGO — Trey Pulliam made a go-ahead floater in the lane with 1:05 left and San Diego State held off Arizona State 65-63 Thursday night.

"All right. Good game. That's my statement," Aztec head coach Brian Dutcher said. "No, no, it was a hard-fought game. You know, I don't know if either team played up to what the coaches think their potential is, but both teams played hard and they competed at a high level. Sometimes that's enough and it was tonight. We competed and fought and toughed out a win. So we have lessons to learn, we'll get better, but it's an exciting way in front of a fantastic crowd. I forget what this crowd is like when you miss it for a whole year and then to get into the building and have this kind of Aztec support, I don't think anyone in the country has it like this. It was fantastic. You think the back-toback games, we had at BYU 20,000 and 12,000 plus here tonight. That's the kind of atmosphere any kid dreams to play in front of and you know, our team had it back-to-back games."

Lamont Butler scored 14 points for SDSU (2-1), which beat the Sun Devils (2-2) for the second straight year. Matt Bradley scored 12 and Keshad Johnson and Nathan Mensah had 10 each for the Aztecs.

Pulliam's floater gave the Aztecs a 64-63 lead.

ASU missed three 3-pointers in the final 16 seconds, including a desperation shot by Jamiya Neal with three seconds left, after Bradley made one of two free throws.

Marreon Jackson scored 16 and Kimani Lawrence had 14 points and 12 rebounds for ASU.

Arizona State took a 39-30 lead early in the second half before SDSU used a 12-0 run to take the lead. Butler and Adam Seiko had 3-pointers and Mensah a slam dunk after rebounding a missed free throw by Butler.

ASU worked the lead back to four before SDSU came back on 3-pointers by Butler and Seiko. ASU's last lead was 63-61 on Jackson's jumper with 1:43 left.

Both teams shot poorly. SDSU shot 39.2% while ASU shot 37.3%. ASU made only 6 of 28 3-pointers (21.4%) while SDSU made 6 of 21 (28.6%).

ASU led 30-28 at halftime.

Arizona Sta	te	FG	3FG	FT	R	F	TP	Α	TO	S	В	MP
Graham	*	3-8	0-2	0-4	4	4	6	1	2	0	2	26
Lawrence	*	7-10	0-0	0-0	12	2	14	3	2	0	1	33
Horne	*	3-8	1-5	2-2	- 1	4	9	0	2	0	0	25
Muhammad	*	2-8	2-5	3-3	1	2	9	0	0	2	0	30
Jackson	*	5-18	2-12	4-5	7	1	16	7	2	3	0	35
Heath		1-5	1-3	2-2	- 1	2	5	0	2	1	0	14
Gaffney		0-0	0-0	0-0	1	4	0	- 1	- 1	2	- 1	19
Neal		1-2	0-1	2-2	_1_	_1_	4	_1_	0	0	0	17
Boakye		0-0	0-0	0-0	1	0	0	0	0	0	0	2
TEAM					2				0			
Totals		22-59	6-28	13-18	31	20	63	13	11	8	4	200
San Diego S			3FG	FT	R	F	TP	A	TO_	S	В	MP
Journson	*	4-6	0-2	2-2	3	3	10	2	1	1	1	23
mensan	*	3-5	1-1	3-4	9	2	10	1	1	0	1	30
bradiey	*	3-11	0-4	6-10	8	3	12	1	1	2	0	30
ruiliam	*	1-5	0-1	2-4	6	3	4	4	1_	1	0	31
DUITEL	*	4-10	2-6	4-6	3	2	14	3	3	2	0	29
<u>Seiko</u>		2-4	2-4	0-0	_1_	_1_	6	0	0	1	0	22
Tomaic		1-2	1-1	0-0	_1_	_1_	3	0	_1_	0	0	11
Baker-Mazara	_	1-4	0-1	2-2	2	1	4	0	0	1_	1	11
Diabate		0-2	0-0	0-0	0	0	0	0	0	0	0	4
Dinwiddie Jr.		1-1	0-0	0-0	0	0	2	0	1	0	0	3
Arop		0-1	0-1	0-0	2	0	0	0	2	0	0	6
TEAM					2				0			
Totals		20-51	6-21	19-28	37	17	65	11	11	8	3	200

Halftime: Arizona State 30, San Diego State 28. FG%: San Diego State 39.2, Arizona State 37.3.
3FG%: San Diego State 28.6, Arizona State 21.4. FT%: Arizona State 72.2, San Diego State 67.9. Officials: Randy McCall. Chris Rastatter, Mike Reed. Technicals: Bradley (San Diego State).



San Diego State 68 UT Arlington 62

Nov. 20, 2021 | San Diego, Calif. Viejas Arena | Att.: 11,903

SAN DIEGO -- Senior Matt Bradley had 15 points and six rebounds and senior Trey Pulliam added 11 points as San Diego State defeated UT Arlington, 68-62, at Viejas Arena on Saturday night.

"We did everything we had to do to try to get them ready to play tonight," Aztec head coach Brian Dutcher said. "It's the first time in a long time where we've actually played live (at shootaround), because I didn't think they were engaged enough and mentally ready to play and that's on me. That's my job as the head coach. One of my job's is to get them ready to play and the other is to put them in a position to win and I have to do a better job of both. I always say it's better to learn in a win rather than a defeat, and that's what we did. We have a lot of lessons to learn."

The Aztecs (3-1) connected on 30-of-34 free throw attempts in the contest. The 30 makes were the most since March 1, 2006 and the 88.2 percent from the line on at least 30 attempts was its highest in the last 26 seasons.

The Mavs (1-4) kept the game close throughout, with San Diego State never building an advantage greater than 10 points.

The game was tied at 46 with 8:38 to play, when the Aztecs went on a 9-0 run. Nathan Mensah and Bradley combined for three free throws and Lamont Butler followed with a three-pointer in transition and Bradley capped the run with a trey of his own.

"We've just got to pay respects to Texas Arlington," senior guard Matt Bradley said. "They came in here and really battled. It was a battle from the start to the end and, I think it took certain plays for us to wake up. They were crashing the glass hard, something we've been working on throughout the season. And I think we've just got to continue to keep our mental (state) right, and just get better every day."

For the fourth game this season, San Diego State held its opponent to under 70 points, and less than 40 percent shooting from the floor. The Aztecs are 65-5 in the Dutcher era (since the start of the 2017-18 season) when they limit the opponents to less than 40 percent shooting and are 31-8 when they hold an opponent to between 60-69 points.

THE NOTE

San Diego State is now 35-1 the last 36 times it has attempted more free throws than its opponent.

					_	_					_	
UT Arling		FG	3FG	FT	R	F	TP	A_	TO_	S	В	MP
<u>Ehiogu</u>	*	0-3	0-0	0-0	_1_	4	0	0	1_	0	4	20
Young Jr.	*	0-6	0-1	0-0	10	0	0	3	1_	2	0	26
Levi	*	2-8	0-0	1-4	4	2	5	4	2	2	0	32
Azore	*	5-16	0-2	5-7	2	5	15	0	4	1	0	37
Castro	*	7-15	3-7	0-0	5	1	17	2	3	1	1	35
Wilson		2-2	0-0	0-0	2	5	4	0	1_	0	0	12
Hoiberg		3-6	2-3	0-0	2	2	8	- 1	0	0	0	19
Elame		5-8	0-1	1-2	3	4	-11	0	- 1	0	0	- 11
Rojas		1-1	0-0	0-0	0	3	2	0	0	0	0	8
TEAM					5				0			
Totals		25-65	5-14	7-13	34	26	62	10	13	56	5	200
San Diego	Sta	te FG	3FG	FT	R	F	TP	A	TO	s	В	MP
San Diego Johnson	Sta *	te FG 2-4	3FG 0-0	FT 4-4	R 7	F 2	<u>TP</u>	A	TO	S	B	<u>MP</u> 25
												25
Johnson	*	2-4	0-0	4-4	7	2	8	3	0	0	1	
Johnson Mensah	*	2-4 3-8	0-0 0-0	4-4 3-5	7 4	2	8 9	3	0 5	0	1	25 21 33
Johnson Mensah Bradley	*	2-4 3-8 3-9	0-0 0-0 2-5	4-4 3-5 7-7	7 4 6	3 3	8 9 15	3 1 3	0 5 2	0 0	1 3 0	25 21 33 31
Johnson Mensah Bradley Pulliam	* * *	2-4 3-8 3-9 2-6	0-0 0-0 2-5 2-2	4-4 3-5 7-7 5-5	7 4 6	2 3 3 4	8 9 15 11	3 1 3 2	0 5 2 1	0 0 0	1 3 0	25 21 33 31 30
Johnson Mensah Bradley Pulliam Butler	* * * * *	2-4 3-8 3-9 2-6 3-7	0-0 0-0 2-5 2-2 1-2	4-4 3-5 7-7 5-5 2-3	7 4 6 1 4	2 3 3 4 2	8 9 15 11 9	3 1 3 2 3	0 5 2 1 5	0 0 0 1 3	1 3 0 0	25 21 33 31
Johnson Mensah Bradley Pulliam Butler Seiko	* * * * *	2-4 3-8 3-9 2-6 3-7 0-4	0-0 0-0 2-5 2-2 1-2 0-3	4-4 3-5 7-7 5-5 2-3 2-2	7 4 6 1 4	2 3 3 4 2	8 9 15 11 9	3 1 3 2 3 0	0 5 2 1 5	0 0 0 1 3	1 3 0 0 0	25 21 33 31 30 16 10
Johnson Mensah Bradley Pulliam Butler Seiko Baker-Mazi	* * * * *	2-4 3-8 3-9 2-6 3-7 0-4 0-3 2-2	0-0 0-0 2-5 2-2 1-2 0-3 0-1 0-0	4-4 3-5 7-7 5-5 2-3 2-2 2-2 5-6	7 4 6 1 4 1 0	2 3 3 4 2 0	8 9 15 11 9 2	3 1 3 2 3 0	0 5 2 1 5 0	0 0 0 1 3 0	1 3 0 0 0	25 21 33 31 30 16 10 22
Johnson Mensah Bradley Pulliam Butler Seiko Baker-Mazi	* * * * *	2-4 3-8 3-9 2-6 3-7 0-4 0-3	0-0 0-0 2-5 2-2 1-2 0-3 0-1	4-4 3-5 7-7 5-5 2-3 2-2 2-2	7 4 6 1 4 1 0 4	2 3 3 4 2 0 2	8 9 15 11 9 2 2 9	3 1 3 2 3 0 1	0 5 2 1 5 0 1 3	0 0 0 1 3 0 0	1 3 0 0 0 0	25 21 33 31 30 16 10

Halftime: San Diego State 31, UT Arlington 28. FG%: UT Arlington 38.5, San Diego State 34.8. 3FG%: San Diego State 40.0, UT Arlington 35.7. FT%: San Diego State 88.2, UT Arlington 53.8. Officials: Tony Padilla, Glen Mayberry, Shawn Lehigh. Technicals: Johnson, Mensah (San Diego State); Wilson (UT Arlington).



GAME 5

San Diego State 73 Georgetown 56

Nov. 25, 2021 | Anaheim, Calif. Anaheim Arena | Att.: 1,402

ANAHEIM, Calif. — Matt Bradley scored 18 points, Lamont Butler added a career-high 16 and the San Diego State Aztecs used a 15-to-1 second half run to pull away from the Georgetown Hoyas and give head coach Brian Dutcher the 100th victory of his career in a 73-56 win in the semifinal game of the Paycom Wooden Legacy in Anaheim Arena.

Coach Dutcher reached the milestone in his 132nd game leading the Aztecs. In comparison, Aztec Hall of Fame coach Steve Fisher reached 100 victories at San Diego State in his 205th game on the Mesa.

San Diego State (4-1) shot a season-high 48.3 percent (29-of-60) from the floor which included seven three pointers. Butler was perfect from the field going 6-of-6, including three 3-pointers. He is the first Aztec in 26 seasons to be perfect from the field, sinking at least six field goals, three from the bonus distance.

The game went back and forth for the first 15 minutes. But tied at 28-28 and 4:07 to go before the intermission, the Aztecs went on a 12-4 run to close the half and take a 40-32 lead into the break. Four players contributed to the run with the last five coming from Adam Seiko, who hit a three at the buzzer. SDSU shot 54.8 percent in the first 20 minutes and had 12 assists on 17 made buckets.

The second half saw SDSU open with a 14-7 spurt to increase the advantage to 15 points, 54-39 with 15:14 to play. Butler contributed 10 points in the run. The game looked to be in hand, but the Hoyas made a run over the following five and a half minutes and cut the lead to 57-53 with 9:39 to play.

However, from there the vaunted Aztec defense took over. San Diego State did not surrender a field goal for the remainder of the game. The Hoyas (2-2) missed seven shots, SDSU forced them into seven turnovers and used a 15-1 run to blow the game open, en route to the 17-point victory.

San Diego State will play for the championship of the Paycom Wooden Legacy on Friday, Nov. 26 against Southern California. Tip is scheduled for 8:30 p.m. and the game will be broadcast on ESPN2.

Georgetown	FG	3FG	FT	R	F	TP	Α	TO	s	В	MP
Ighoefe *	0-2	0-0	0-0	7	2	0	0	2	0	3	17
Mohammed *	8-12	1-4	3-5	4	2	20	0	1	1	0	32
Harris *	8-17	1-6	2-2	2	3	19	3	4	2	0	35
Rice *	Z-9	2-7	2-3	4	2	8	0	0	0	1	29
Carey *	0-7	0-2	4-4	9	1	4	3	2	1	0	32
Wilson	0-0	0-0	0-1	1	0	0	0	0	0	0	7
Billingsley	1-2	0-0	1-2	1	5	3	0	0	0	0	12
Riley	0-2	0-1	0-0	1	0	0	0	0	0	0	9
Mutombo	1-4	0-0	0-1	4	1	2	0	1	0	2	13
Beard	0-0	0-0	0-0	1	0	0	0	1	0	0	4
Holloway	0-2	0-0	0-0	1	5	0	0	3	1_	0	9
Clark	0-0	0-0	0-0	_1_	0	0	0	_1_	0	0	1
TEAM				2				0			
Totals	20-57	4-20	12-18	38	21	56	6	15	5	6	200
San Diego St	ate FG	3FG	FT	R	F	TP	A	TO	S	В	MP
San Diego St Johnson *	ate FG	3FG 0-0	FT 2-3	R	F 2	<u>TP</u>	A	TO	S	B	<u>MP</u> 20
	3-4										
Johnson * Mensah * Bradley *	3-4	0-0	2-3	4	2	8	0	1	0 1 0	0	20
Johnson * Mensah *	3-4 1-5	0-0 0-0	2-3 2-2	4	2	8	0	1 2	0	0	20 23
Johnson * Mensah * Bradley *	3-4 1-5 7-16 3-9 6-6	0-0 0-0 1-5 1-3 3-3	2-3 2-2 3-5 0-2 1-2	4 6 7 1 2	2 2 2 2 4	8 4 18 7 16	0 0 3 8 3	1 2 4 1	0 1 0 3 3	0 4 1 1 0	20 23 31
Johnson * Mensah * Bradley * Pulliam * Butler * Tomaic	3-4 1-5 7-16 3-9 6-6 0-3	0-0 0-0 1-5 1-3 3-3 0-3	2-3 2-2 3-5 0-2	4 6 7 1 2	2 2 2 2	8 4 18 7 16 0	0 0 3 8	1 2 4 1 1 0	0 1 0 3	0 4 1	20 23 31 35
Johnson * Mensah * Bradley * Pulliam * Butler * Tomaic Seiko	3-4 1-5 7-16 3-9 6-6 0-3 2-2	0-0 0-0 1-5 1-3 3-3 0-3	2-3 2-2 3-5 0-2 1-2	4 6 7 1 2	2 2 2 2 4 0	8 4 18 7 16 0 5	0 0 3 8 3 0	1 2 4 1	0 1 0 3 3 0	0 4 1 1 0	20 23 31 35 20
Johnson * Mensah * Bradley * Pulliam * Butler * Tomaic Seiko Dinwiddie Jr.	3-4 1-5 7-16 3-9 6-6 0-3 2-2 1-3	0-0 0-0 1-5 1-3 3-3 0-3 1-1	2-3 2-2 3-5 0-2 1-2 0-0 0-0	4 6 7 1 2 1 2	2 2 2 2 4 0	8 4 18 7 16 0 5	0 0 3 8 3 0 0	1 2 4 1 1 0 0	0 1 0 3 3 0	0 4 1 1 0 1 0	20 23 31 35 20 10 10
Johnson * Mensah * Bradley * Pulliam * Butler * Tomaic Seiko	3-4 1-5 7-16 3-9 6-6 0-3 2-2 1-3 4-7	0-0 0-0 1-5 1-3 3-3 0-3	2-3 2-2 3-5 0-2 1-2 0-0 0-0	4 6 7 1 2 1 2 0 3	2 2 2 2 4 0 1 2	8 4 18 7 16 0 5 3	0 0 3 8 3 0 0 0	1 2 4 1 1 0 0	0 1 0 3 3 0 1	0 4 1 1 0 1 0 0	20 23 31 35 20 10
Johnson * Mensah * Bradley * Pulliam * Butler * Tomaic Seiko Dinwiddie Jr.	3-4 1-5 7-16 3-9 6-6 0-3 2-2 1-3 4-7 0-1	0-0 0-0 1-5 1-3 3-3 0-3 1-1 1-1 0-0	2-3 2-2 3-5 0-2 1-2 0-0 0-0 0-0 0-0	4 6 7 1 2 1 2 0 3	2 2 2 4 0 1 2 2	8 4 18 7 16 0 5 3 8	0 0 3 8 3 0 0 0	1 2 4 1 1 0 0 0	0 1 0 3 3 0 1 0 0	0 4 1 1 0 1 0 0	20 23 31 35 20 10 10 18 11 6
Johnson * Mensah * Bradley * Pulliam * Butler * Tomaic Seiko Dinwiddie Jr. Diabate Baker-Mazara Arop	3-4 1-5 7-16 3-9 6-6 0-3 2-2 1-3 4-7 0-1 2-3	0-0 0-0 1-5 1-3 3-3 0-3 1-1 1-1 0-0 0-0	2-3 2-2 3-5 0-2 1-2 0-0 0-0 0-0 0-0 0-0	4 6 7 1 2 1 2 0 3 1 3	2 2 2 4 0 1 2 2 0	8 4 18 7 16 0 5 3 8 0 4	0 0 3 8 3 0 0 0 0	1 2 4 1 1 0 0 1 1 1 0	0 1 0 3 3 0 1 0 0	0 4 1 1 0 1 0 0 0	20 23 31 35 20 10 10 18 11 6
Johnson * Mensah * Bradley * Pulliam * Butler * Tomaic Seiko Dinwiddie Jr. Diabate Baker-Mazara	3-4 1-5 7-16 3-9 6-6 0-3 2-2 1-3 4-7 0-1 2-3 0-0	0-0 0-0 1-5 1-3 3-3 0-3 1-1 1-1 0-0 0-0 0-0	2-3 2-2 3-5 0-2 1-2 0-0 0-0 0-0 0-0 0-0 0-3	4 6 7 1 2 1 2 0 3 1 3	2 2 2 2 4 0 1 2 2 0 0	8 4 18 7 16 0 5 3 8 0 4	0 0 3 8 3 0 0 0 0 0	1 2 4 1 1 0 0 0 1 1 1 0	0 1 0 3 3 0 1 0 0 0	0 4 1 1 0 1 0 0 0 0	20 23 31 35 20 10 10 18 11 6
Johnson * Mensah * Bradley * Pulliam * Tomaic * Seiko * Dinwiddie Jr. Diabate * Baker-Mazara * Arop * Alger * Barnett	3-4 1-5 7-16 3-9 6-6 0-3 2-2 1-3 4-7 0-1 2-3	0-0 0-0 1-5 1-3 3-3 0-3 1-1 1-1 0-0 0-0	2-3 2-2 3-5 0-2 1-2 0-0 0-0 0-0 0-0 0-0	4 6 7 1 2 1 2 0 3 1 3 0 0	2 2 2 4 0 1 2 2 0	8 4 18 7 16 0 5 3 8 0 4	0 0 3 8 3 0 0 0 0	1 2 4 1 1 0 0 1 1 0 0 1 0	0 1 0 3 3 0 1 0 0	0 4 1 1 0 1 0 0 0	20 23 31 35 20 10 10 18 11 6
Johnson * Mensah * Bradley * Pulliam * Butler * Tomaic Seiko Dinwiddie Jr. Diabate Baker-Mazara Arop Alger	3-4 1-5 7-16 3-9 6-6 0-3 2-2 1-3 4-7 0-1 2-3 0-0	0-0 0-0 1-5 1-3 3-3 0-3 1-1 1-1 0-0 0-0 0-0	2-3 2-2 3-5 0-2 1-2 0-0 0-0 0-0 0-0 0-0 0-3	4 6 7 1 2 1 2 0 3 1 3	2 2 2 2 4 0 1 2 2 0 0	8 4 18 7 16 0 5 3 8 0 4	0 0 3 8 3 0 0 0 0 0	1 2 4 1 1 0 0 0 1 1 1 0	0 1 0 3 3 0 1 0 0 0	0 4 1 1 0 1 0 0 0 0	20 23 31 35 20 10 10 18 11 6

Halftime: San Diego State 40, Georgetown 32. FG%: San Diego State 48.3, Georgetown 35.1. 3FG%: San Diego State 43.8, Georgetown 20.0. FT%: Georgetown 66.7, San Diego State 47.1. Officials: Pat Driscoll, Darron George, Deron White. Technicals: none.



GAME 6

No. 24 Southern California 58 San Diego State 43

Nov. 26, 2021 | Anaheim, Calif. Anaheim Arena | Att.: 2.890

ANAHEIM, Calif. - Trey Pulliam scored 11 points, while Lamont Butler and Aguek Arop each had nine, but the No. 24 Southern California Trojans, were able to limit the San Diego State Aztecs to 32.1 percent shooting and defeated SDSU 58-43 in the championship game of the Paycom Wooden Legacy on Friday night.

"It was a defensive struggle in the first half, no question about that," Aztec head coach Brian Dutcher said. "The only separation we gave them was that we missed three one-on-ones in a row and they had a basket right before the half, which gave them a little lead. I tried to encourage the team, a seven-point game at halftime is nothing in college basketball. But we let them come out and get a run on us early in the second half and they built a 15-point lead. We fought, cut it back to eight, but they're a good defensive team, they played good defense on us."

Isaiah Mobley scored 18 points and had 12 rebounds, Drew Peterson added 16 points and Chevez Goodwin finished with 10 as the Trojans improved to 6-0. They held the Aztecs to just 15 points in the first half.

San Diego State (4-2) was held to its lowest-scoring opening half since 14 points against Air Force on Jan. 12, 2019.

The Aztecs had just one first-half assist on six made baskets, and seven total assists in the game. San Diego State also lost the rebounding battle, with USC pulling down 49 to SDSU's 33.

Both teams struggled to score before halftime, but the Trojans went on an 8-0 run in the final 5:29 to lead 22-15 at the break. San Diego State shot just 23.1% from the field in the first half, while USC was not much better at 33.3%.

USC started the second half on a 10-2 run to take a 32-17 lead with 15:56 remaining in the game. The Aztecs didn't reach the 20-point mark until a 3-pointer by Aguek Arop with 15:03 to play.

Boogie Ellis, who started the game leading USC in scoring at 17.0 points per game, was held to just two points on 1-of-6 shooting.

BIG PICTURE

San Diego State: A three-game winning streak against Top 25 teams came to an end for the Aztecs, who face Long Beach State at home Tuesday before a trip to Ann Arbor to face No. 20 Michigan on Dec. 4.. San Diego State had a 10-2 record in neutral-site games before losing Friday.

Southern California FG 3FG FT R F TP A TO S

Goodwin 3	5-6	0-0	0-4	5	2	10	0	1	0	2	19
Mobley 3	7-19	1-5	3-8	12	2	18	1	0	1	2	37
Ellis *	1-6	0-2	0-2	4	3	2	0	1	0	0	35
Peterson 3	6-10	1-2	3-3	6	3	16	3	3	2	1	36
Anderson 3	3-8	2-3	0-0	6	_1_	8	4	1	1	0	30
Agbonkpolo	1-3	0-1	0-0	_1_	_1_	2	0	2	0	_1_	12
Morgan	1-3	0-0	0-0	8	2	2	_1_	0	0	_1_	20
Dixon-Waters	0-2	0-1	0-1	3	2	0	1	0	0	0	10
TEAM				4				0			
Totals	24-57	4-14	6-18	49	16	58	10	8	4	7	200
San Diego S	tate FG	3FG	FT	R	F	TP	Α	TO	S	В	MP
Johnson [*]	1-3	0-1	1-3	3	1	3	1	0	0	0	22
Mensah	4-6	0-1 0-0	1-3 0-3	<u>3</u> 7	2	8	0	0	0 1	3	22 27
Mensah Bradley	4-6			7							27 24
Mensah *	4-6 1-7	0-0	0-3	7	2	8	0	0	1	3	27
Mensah Bradley	4-6 1-7 4-10	0-0 0-4	0-3 1-1	7	2	8	0	0	0	3	27 24
Mensah Bradley Pulliam	4-6 1-7 4-10	0-0 0-4 1-2	0-3 1-1 2-4	7 4 3	2	8 3 11	0	0 1 3	0	3 0 0	27 24 34
Mensah * Bradley * Pulliam * Butler *	4-6 1-7 4-10 4-14	0-0 0-4 1-2 1-3	0-3 1-1 2-4 0-0	7 4 3	2 4 4 1	8 3 11 9	0 2 1	0 1 3 0	1 0 1	3 0 0	27 24 34 35
Mensah 3 Bradley 3 Pulliam 3 Butler 3 Dinwiddie Jr.	4-6 1-7 4-10 4-14 0-5	0-0 0-4 1-2 1-3 0-4	0-3 1-1 2-4 0-0 0-0	7 4 3 3 0	2 4 4 1 2	8 3 11 9	0 2 1 1	0 1 3 0	1 0 1 1 0	3 0 0 0	27 24 34 35 20
Mensah Bradley Pulliam Butler Dinwiddie Jr. Arop	4-6 1-7 4-10 4-14 0-5 4-7 0-0	0-0 0-4 1-2 1-3 0-4 1-1	0-3 1-1 2-4 0-0 0-0 0-0	7 4 3 3 0 6	2 4 4 1 2 4	8 3 11 9 0 9	0 2 1 1 1 0	0 1 3 0	1 0 1 1 0 2	3 0 0 0 0	27 24 34 35 20 21
Mensah Bradley Pulliam Butler Dinwiddie Jr. Arop Diabate	4-6 1-7 4-10 4-14 0-5 4-7 0-0	0-0 0-4 1-2 1-3 0-4 1-1 0-0	0-3 1-1 2-4 0-0 0-0 0-0 0-0	7 4 3 3 0 6	2 4 4 1 2 4	8 3 11 9 0 9	0 2 1 1 0 0	0 1 3 0 1 0	1 0 1 1 0 2	3 0 0 0 0	27 24 34 35 20 21 3
Mensah Bradley Pulliam Butler Dinwiddie Jr. Arop Diabate Baker-Mazara	4-6 1-7 4-10 4-14 0-5 4-7 0-0 0-1	0-0 0-4 1-2 1-3 0-4 1-1 0-0	0-3 1-1 2-4 0-0 0-0 0-0 0-0 0-0	7 4 3 3 0 6 1	2 4 4 1 2 4 1	8 3 11 9 0 9	0 2 1 1 1 0 0	0 1 3 0 1 0	1 0 1 1 0 2 0	3 0 0 0 0 0	27 24 34 35 20 21 3

Halftime: Southern California 22, San Diego State 15. FG%: Southern California 42.1, San Diego State 32.1. 3FG%: Southern California 28.6, San Diego State 17.6. FT%: San Diego State 36.4, Southern California 33.3. Officials: Larry Spaulding, Deron White, Chris Rastatter. Technicals: name



San Diego State 72 Long Beach State 47

Nov. 30, 2021 | San Diego, Calif. Viejas Arena | Att.: 11,917

SAN DIEGO - Trey Pulliam scored 16 points, including the first four in an 18-2 run in the first half that gave San Diego State control en route to a 72-47 win against Long Beach State on Tuesday night at Vieias Arena.

"It was nice to have a little breathing room today," Aztecs head coach Brian Dutcher said. "We created a lead, maintained it, built on it, so we weren't playing in a nail-biter like we've played in the last couple of games. It was good to get out on the break; we worked hard on that. I told the guys if we got stops and rebounds, we'd have the opportunity to run. We've been getting stops, but we haven't been rebounding. We did a little better job of rebounding until the very end, and that allowed us to get out on the fast break."

Matt Bradley had 12 points and Keith Dinwiddie scored 12 off the bench for SDSU (5-2), which beat Long Beach State (2-5) for the seventh straight time and the 15th time in 16 games. Lamont Butler scored 11.

Colin Slater led Long Beach State with eight points.

The Aztecs bounced back from a rough performance in a 58-43 loss to No. 20 Southern California on Friday night in the title game of the Wooden Legacy in Anaheim.

San Diego State will play at No. 24 Michigan on Saturday. It will be coach Brian Dutcher's first time back at Crisler Center since he was on the staffs of Bill Frieder and Steve Fisher from the 1988-89 season until Fisher was fired before the 1997-98 season. Dutcher had a hand in recruiting the Fab Five, including Juwan Howard, who is in his third season as Michigan's coach.

Dutcher followed Fisher to SDSU in 1999 and was elevated to head coach after Fisher retired following the 2016-17 season.

The Aztecs trailed 13-12 when they went on an 18-2 run to take control. Pulliam scored the first four points of the run, on a reverse layup off a turnover and a floater after Lamont Butler stole the ball.

Butler and Chad Baker-Mazara made 3-pointers and Keshad Johnson had a windmill slam dunk to make it 28-15. Dinwiddie made two free throws to finish the run.

Long Beach Stat		3FG	FT	R	F	TP	Α_	TO	S	В	MP
Roberts *	2-5	0-0	1-3	6	0	5	0	2	0	0	20
Copp *	1-2	0-1	2-2	4	0	4	0	1	0	0	20
Murray *	3-13	0-1	0-0	_1_	0	6	2	3	_1_	0	26
Jones *	3-9	0-4	0-0	4	2	6	0	3	_1_	_1_	24
Traore *	3-5	0-0	0-4	7	4	6	_1_	_1_	0	_1_	20
<u>Hampton</u>	1-5	0-1	3-5	4	2	5	0	4	1_	0	19
Scott	1-1	0-0	0-0	1	3	2	1	0	0	0	11
Slater	3-8	0-2	2-2	1	1	8	0	3	0	0	21
Mansel	1-2	0-0	0-2	1	1	2	2	0	0	0	12
Rotegaard	0-1	0-1	1-2	_1_	_1_	_1_	0	0	0	0	9
Neal	0-3	0-1	2-2	1	1	2	0	1	1	0	11
Rhoden	0-0	0-0	0-0	0	0	0	0	1	0	0	4
Yan	0-1	0-0	0-0	_1_	0	0	0	0	0	0	4
TEAM				4				0			
Totals	18-55	0-11	11-22	36	15	47	6	19	4	2	200
San Diego Sto	nte FG	3FG	FT	R	F	TP	Δ	то	s	В	MP
San Diego Ste		3FG 0-0	FT 0-0	R 3	F	<u>TP</u>	A 1	TO	S	B	MP 18
Johnson *	4-6 0-3	3FG 0-0 0-1	FT 0-0 0-0	3	F 4	TP 8	A 1 2	TO	\$ 2 2	B 0	18
Johnson * Mensah *	4-6 0-3	0-0 0-1	0-0		4	8	1 2	1 2	2	0	18 22
Johnson * Mensah *	4-6	0-0	0-0	3	4	8 0 12	1 2 2	1 2 3	2 2	0	18 22 25
Johnson * Mensah * Bradley *	4-6 0-3 4-8	0-0 0-1 1-2	0-0 0-0 3-4	3 11 7	4 4	8	1 2	1 2	2	0 0	18 22 25 24
Johnson * Mensah * Bradley * Pulliam *	4-6 0-3 4-8 7-9	0-0 0-1 1-2 1-1	0-0 0-0 3-4 1-2	3 11 7	4 4 2	8 0 12 16	1 2 2 5	1 2 3 2	2 2 1 2	0 0 0	18 22 25
Johnson * Mensah *	4-6 0-3 4-8 7-9 3-5	0-0 0-1 1-2 1-1 1-2	0-0 0-0 3-4 1-2 4-4	3 11 7 1	4 4 4 2	8 0 12 16	1 2 2 5 3	1 2 3 2 3	2 2 1 2 3	0 0 0 0	18 22 25 24 25
Johnson * Mensah * Bradley * Pulliam * Butler * Tomaic	4-6 0-3 4-8 7-9 3-5 0-1	0-0 0-1 1-2 1-1 1-2 0-0	0-0 0-0 3-4 1-2 4-4 0-0	3 11 7 1 1	4 4 4 2 1 2	8 0 12 16 11 0	1 2 2 5 3	1 2 3 2 3 0	2 2 1 2 3 0	0 0 0 0 1 2	18 22 25 24 25 17
Johnson * Mensah * Bradley * Pulliam * Butler * Tomaic Dinwiddie	4-6 0-3 4-8 7-9 3-5 0-1 4-9	0-0 0-1 1-2 1-1 1-2 0-0 2-7	0-0 0-0 3-4 1-2 4-4 0-0 2-2	3 11 7 1 1 1 2	4 4 4 2 1 2	8 0 12 16 11 0	1 2 2 5 3 0	1 2 3 2 3 0 1	2 2 1 2 3 0	0 0 0 0 1 2	18 22 25 24 25 17 21
Johnson * Mensah * Bradley * Pulliam * Butler * Tomaic Dinwiddie Diabate	4-6 0-3 4-8 7-9 3-5 0-1 4-9 1-4	0-0 0-1 1-2 1-1 1-2 0-0 2-7 0-0	0-0 0-0 3-4 1-2 4-4 0-0 2-2 1-2	3 11 7 1 1 1 2 4	4 4 4 2 1 2 1	8 0 12 16 11 0 12 3	1 2 2 5 3 0 1	1 2 3 2 3 0 1	2 2 1 2 3 0 1	0 0 0 0 1 2 0	18 22 25 24 25 17 21
Johnson * Mensah * Bradley * Pulliam * Butler * Tomaic Dinwiddie Diabate Baker-Mazara	4-6 0-3 4-8 7-9 3-5 0-1 4-9 1-4 2-7	0-0 0-1 1-2 1-1 1-2 0-0 2-7 0-0 1-3	0-0 0-0 3-4 1-2 4-4 0-0 2-2 1-2 2-2	3 11 7 1 1 1 2 4	4 4 4 2 1 2 1 1 0	8 0 12 16 11 0 12 3	1 2 2 5 3 0 1 0	1 2 3 2 3 0 1 0	2 2 1 2 3 0 1 0	0 0 0 0 1 2 0	18 22 25 24 25 17 21 10 18 10
Johnson * Mensah * Bradley * Pulliam * Butler * Tomaic Dinwiddie Diabate Baker-Mazara Arop	4-6 0-3 4-8 7-9 3-5 0-1 4-9 1-4 2-7 1-3	0-0 0-1 1-2 1-1 1-2 0-0 2-7 0-0 1-3 1-2	0-0 0-0 3-4 1-2 4-4 0-0 2-2 1-2 2-2 0-0	3 11 7 1 1 1 2 4 2	4 4 4 2 1 2 1 0	8 0 12 16 11 0 12 3 7	1 2 2 5 3 0 1 0	1 2 3 2 3 0 1 0	2 2 1 2 3 0 1 0	0 0 0 0 1 2 0 1 2	18 22 25 24 25 17 21 10 18
Johnson * Mensah * Bradley * Pulliam * Butler * Tomaic Dinwiddie Diabate Baker-Mazara Arop Alger	4-6 0-3 4-8 7-9 3-5 0-1 4-9 1-4 2-7 1-3 0-3	0-0 0-1 1-2 1-1 1-2 0-0 2-7 0-0 1-3 1-2 0-2	0-0 0-0 3-4 1-2 4-4 0-0 2-2 1-2 2-2 0-0	3 11 7 1 1 1 2 4 2 1	4 4 4 2 1 2 1 0 1	8 0 12 16 11 0 12 3 7	1 2 2 5 3 0 1 0 1 0	1 2 3 2 3 0 1 0 1 0	2 2 1 2 3 0 1 0 1	0 0 0 0 1 2 0 1 2 0	18 22 25 24 25 17 21 10 18 10
Johnson * Mensah * Bradley * Pulliam * Butler * Tomaic Dinwiddie Diabate Baker-Mazara Arop Alger Barnett	4-6 0-3 4-8 7-9 3-5 0-1 4-9 1-4 2-7 1-3 0-3	0-0 0-1 1-2 1-1 1-2 0-0 2-7 0-0 1-3 1-2 0-2	0-0 0-0 3-4 1-2 4-4 0-0 2-2 1-2 2-2 0-0 0-0	3 11 7 1 1 1 2 4 2 1 0	4 4 4 2 1 2 1 1 0 1	8 0 12 16 11 0 12 3 7 3 0	1 2 2 5 3 0 1 0 1 0 0	1 2 3 2 3 0 1 0 1 0 0	2 2 1 2 3 0 1 0 1 0	0 0 0 0 1 2 0 1 2 0 0	18 22 25 24 25 17 21 10 18 10 3
Johnson * Mensah * Bradley * Pulliam * Butler * Tomaic Dinwiddie Diabate Baker-Mazara Arop Alger Barnett Broughton, Ty.	4-6 0-3 4-8 7-9 3-5 0-1 4-9 1-4 2-7 1-3 0-3 0-0	0-0 0-1 1-2 1-1 1-2 0-0 2-7 0-0 1-3 1-2 0-2 0-0	0-0 0-0 3-4 1-2 4-4 0-0 2-2 1-2 2-2 0-0 0-0 0-0	3 11 7 1 1 2 4 2 1 0 0	4 4 4 2 1 2 1 1 0 1 1 0	8 0 12 16 11 0 12 3 7 3 0 0	1 2 2 5 3 0 1 0 1 0 0 0	1 2 3 2 3 0 1 0 1 0 0 0	2 2 1 2 3 0 1 0 1 0 1	0 0 0 0 1 2 0 1 2 0 0	18 22 25 24 25 17 21 10 18 10 3 3

Halftime: San Diego State 35, Long Beach State 21. FG%: San Diego State 43.3, Long Beach State 32.7. 3FG%: San Diego State 33.3, Long Beach State 00.0. FT%: San Diego State 81.3, Long Beach State 50.0 Officials: Gregory Nixon, Shawn Lehigh, Nate Harris. Technicals: none.



GAME 8

No. 24 Michigan 72 San Diego State 58

Dec. 4, 2021 | Ann Arbor, Mich Crisler Center | Att.: 12.523

ANN ARBOR, Mich. - Matt Bradley scored 22 points, one of his season high, but it wasn't enough in San Diego State's 72-58 loss at No. 24 Michigan on Saturday afternoon in the Crisler Center.

"I've challenged this team," Aztecs head coach Brian Dutcher said. "I've given us a really difficult schedule. We set a game plan. Michigan had been struggling from three; they were shooting I think 29 percent for the year. (Michigan center Hunter) Dickinson had made one three all year and people basically weren't guarding him. And to his credit, he stepped up and made three today. They (average) five as a team. I think they hit 11 today...11-for-20. So when you run into a team that shoots that high percentage from three, especially in their home gym, it's hard to get a win."

Aztec senior forward Nathan Mensah had two blocks and moved into a tie with San Diego State Hall of Famer Michael Cage for fourth place on the program's career blocks list with 118.

Dickinson had 23 points and 14 rebounds, freshman Caleb Houstan scored a season-high 17 points for the Wolverines.

The Wolverines (5-3) led by just two points at halftime, coming off a 21-point loss at North Carolina. They bounced back and pulled away with a 17-2 run to take a 64-45 lead.

The Aztecs (5-3) were led by Bradley's 22 points and Keshad Johnson had seven rebounds to lead SDSU.

"We played a solid first half," Dutcher said. "We wore down. Trey (Pulliam) wore down. All the things we put on the board; win the free throw battle, we led that at half (and) won that for the game. Win the rebounding war. We were up two rebounds in the first half, and I think they outrebounded us by three. So, we had some keys to the game. Taking away the three was not one of them. That was intentional. Obviously, we rolled the dice, and they made a lot of threes today and that always wins college games. I don't think we give up more than five a game when we concentrate on that. We had a different set of thoughts about this game. We're going to give them some threes, and to their credit they stepped up and made them."

FAMILIAR FACE

San Diego State coach Brian Dutcher helped recruit Michigan coach Juwan Howard to play for the Wolverines three decades ago when he was an assistant under Steve Fisher. Dutcher 10 seasons as an assistant at Michigan from 1988-89 through 1997-98. He succeeded Fisher at San Diego State in 2017.

San Diego S	tate FG	3FG	FT	R	F	TP	Α	TO	S	В	MP
Johnson 3	* 2-6	0-2	1-2	7	0	5	0	1	0	1	22
Mensah 3	2-5	0-1	0-0	5	2	4	0	2	0	2	26
Seiko ³	1-5	1-5	0-0	2	0	3	1	1	1	0	32
Bradley	9-16	2-5	2-3	4	3	22	2	5	2	0	33
Pulliam ³	* 2-9	0-2	3-4	5	4	7	2	2	2	0	37
Dinwiddie Jr.	3-8	2-6	0-0	2	2	8	0	_1_	_1_	0	14
Tomaic	1-2	0-0	0-1	2	1	2	1	1_	0	1	16
Arop	0-1	0-0	0-0	4	0	0	0	1	0	0	11
Baker-Mazara	2-4	1-2	2-2	_1_	1	7	0	0	0	0	8
TEAM				_1_				2			
Totals	22-56	6-23	8-12	33	13	58	6	16	6	4	200
Michigan	FG	3FG	FT	R	F	TP	Α	TO	s	В	MP
	* 1-3	0.0			-						
Dickinson 3		0-0	0-0	0	0	2	0	1	0	1	7
	10-16	3-3	0-0 0-0	0 14	3	23	3	1 0	3	<u>l</u>	<u>7</u> 39
Jones 3											
Jouez	10-16	3-3 0-1	0-0	14	3	23	3	Ö	3	i	39
Jones	* 10-16 * 2-4 * 6-10	3-3 0-1	0-0	14	3	23 4	3	0	3	1	39 17
Houstan 3	* 10-16 * 2-4 * 6-10	3-3 0-1 4-5 2-6	0-0 0-0 1-2	14	3 3 2	23 4 14	3 1	0 1 2	3 0 2	0	39 17 35
Houstan 3 Brooks 3	* 10-16 * 2-4 * 6-10 * 3-11	3-3 0-1 4-5 2-6	0-0 0-0 1-2 2-3	14 1 5 4	3 3 2	23 4 14 10	3 1 1 5	0 1 2 3	3 0 2 3	0 0	39 17 35 39
Houstan 3 Brooks 3 Johns Jr.	* 10-16 * 2-4 * 6-10 * 3-11	3-3 0-1 4-5 2-6 1-2 0-0	0-0 0-0 1-2 2-3 0-0	14 1 5 4 0	3 3 2 2 1	23 4 14 10 3	3 1 1 5	0 1 2 3	3 0 2 3 0	0 0 1 0	39 17 35 39 14
Houstan Brooks Johns Jr. Collins	* 10-16 * 2-4 * 6-10 * 3-11 1-2 3-7	3-3 0-1 4-5 2-6 1-2 0-0 1-2	0-0 0-0 1-2 2-3 0-0 2-6	14 1 5 4 0 4	3 3 2 2 1	23 4 14 10 3 8	3 1 1 5 0	0 1 2 3 1	3 0 2 3 0	1 0 0 1 0	39 17 35 39 14 24
Houstan Brooks Johns Jr. Collins Williams II	* 10-16 * 2-4 * 6-10 * 3-11 1-2 3-7 2-5 0-2	3-3 0-1 4-5 2-6 1-2 0-0 1-2	0-0 0-0 1-2 2-3 0-0 2-6 0-0	14 1 5 4 0 4 6	3 3 2 2 1 2	23 4 14 10 3 8 5	3 1 1 5 0 3	0 1 2 3 1 1	3 0 2 3 0 1	1 0 0 1 0 0	39 17 35 39 14 24 21

Halftime: Michigan 36, San Diego State 34. FG%: Michigan 46.7, San Diego State 39.3. 3FG%: Michigan 55.0, San Diego State 26.1. FT%: San Diego State 66.7, Michigan 45.5. Officials: Kelly Pfeifer, Lewis Garrison, Deldre Carr. Technicals: none.



GAME 9 San Diego State 66 Cal State Fullerton 56

Dec. 8, 2021 | San Diego, Calif. Vieias Arena | Att.: 11.823

SAN DIEGO - Three Aztecs scored in double figures and the San Diego State men's basketball team hit a season-best eight three pointers in a 66-56 victory over the Cal State Fullerton Titans on Wednesday night in Viejas Arena.

"I know I've said this before and I'm going say it again. 'It's hard to win a college basketball game,'" Aztec head coach Brian Dutcher said. "I don't care where you're playing, who you're playing, it's hard to win a game. And to our credit, we found a way to win. Everybody deals with adversity. You know, not having Lamont (Butler); Tairou (Daibate) is out; AG (Aguek Arop), he couldn't go. At pregame meal today, Josh (Tomaic) said he didn't think he could play because his hip was bothering him. He missed two days of practice and just went to walk-through today and he found a way to gut it out and give us valuable minutes when Keshad got in foul trouble. So, can we play better? 100 percent we can play better. But did we play good enough to win tonight? Yes, we did. And so, I'm happy with that."

Matt Bradley led the offensive charge with his second consecutive game with 22 points. He also chipped in with a share of the team lead with three assists and added two rebounds and a steal. Trey Pulliam finished with 15 points, career-bests with seven boards and four steals as well as three assists and a block. Adam Seiko with 11 points, his first double digit scoring effort of the year and chipped in with three rebounds, two steals and an assist.

Leading by a point, 52-51 with 3:57 to play, Bradley took over. He made the second and third of three straight buckets from the San Bernardino native, and he then assisted on a Seiko 3-pointer to give San Diego State (6-3) a six-point cushion which it pushed to double digits by the final horn.

The Aztecs limited the Cal State Fullerton (4-5) to 38.9 percent shooting in the game; the sixth time in eight games this season SDSU has held its opponent to less than 40 percent from the floor. San Diego State equaled a season-best with 15 assists and used those on 24 made baskets.

Both its 11 steals and 16 turnovers forced are the second most in a game this year by the Aztecs and led to 21 points for San Diego State.

The Titan offense was led by Tray Maddox Jr.'s 15 points and Vincent Lee topped the squad with seven rebounds.

Cal State Full	erton FG	3FG	FT	R	F	TP	Α	TO	S	В	MP
Lee *	3-4	0-0	1-2	7	2	7	1	1	0	0	35
Anosike *	4-9	0-1	1-2	6	4	9	3	4	1	0	34
Maddox Jr., T *	6-14	3-8	0-0	0	4	15	1	2	1	0	29
Milstead *	1-4	0-2	2-2	0	4	4	3	2	1	0	17
San Antonio *	1-3	1-2	0-0	2	0	3	1	1	1	0	20
Wrightsell Jr.	0-5	0-3	2-2	4	2	2	0	5	1	0	26
Maddox Jr., D	4-8	3-5	0-0	3	3	-11	- 1	0	1	0	22
Doumbia	0-1	0-1	0-0	0	0	0	0	- 1	1	0	6
Laku	1-1	0-0	0-0	0	0	2	0	0	0	0	5
Harris	1-5	0-0	1-2	2	0	3	0	0	1	0	6
TEAM				5				0			
Totals	21-54	7-22	7-10	29	19	56	10	16	8	0	200
San Diego S	tate FG	3FG	FT	R	F	TP	Α	TO	s	В	MP
Johnson *	1-3	0-1	0-0	2	4	2	3	2	1	1	16
Mensah *	2-5	0-0	2-4	9	1	6	2	4	2	3	32
Seiko *	4-6	3-4	0-0	3	0	-11	_1_	0	2	0	35
Bradley *	8-18	2-4	4-4	2	1	22	3	2	1	0	35
Pulliam *	5-10	1-3	4-4	7	2	15	3	5	4	1	37
Tomaic	2-5	1-3	0-2	4	- 1	5	1	1	1	0	29
Dinwiddie	0-1	0-1	0-0	1	2	0	0	1	0	0	5
Baker-Mazara	2-5	1-2	0-0	3	- 1	5	2	- 1	0	0	13
TEAM				2				0			
Totals	24-53	8-18	10-14	33	12	66	15	16	11	5	200

Halftime: San Diego State 32, Cal State Fullerton 22. FG%: San Diego State 45.3, Cal State Fullerton 38.9. 3FG%: San Diego State 44.4, Cal State Fullerton 31.8. FT%: San Diego State 71.4, Cal State Fullerton 70.0 Officials: Mike Scyphers, Frank Harvey III, Casey McCellan. Technicals: nane



GAME 10 San Diego State 63 Saint Mary's 53

Dec. 17, 2021 | Phoenix, Ariz. Footpring Center | Att.: 1,500

PHOENIX — Senior guard Trey Pulliam was one of three Aztecs in double figures and for the eighth time in 10 games San Diego State's men's basketball team limited its opponent to under 40 percent shooting in a 63-53 victory over the Saint Mary's Gaels at the Footprint Center.

Pulliam led all scorers with 15 points on 6-of-11 shooting from the field, including going 1-of-1 from the bonus distance and was 2-of-2 from the line. In addition, he totaled a game-high six assists and had a steal. Matt Bradley recorded 14 points to go along with two assists, two rebounds and two steals and Adam Seiko equaled a career-best four 3-pointers on four attempts and finished with a season-high 12 points.

Leading 26-25 at the half, San Diego State (7-3) came out in the second half and built an 11-point advantage, 46-35 with 14:23 to play. It looked like SDSU would run away with the game, but Saint Mary's (10-3) had other ideas.

The Gaels went on a 13-3 run over the next seven minutes to slice the Aztecs' lead to a single point, 49-48 with 7:33 to go.

SDSU then sank five free throws followed by a Seiko three to push its advantage back to nine points. Saint Mary's then hit five unanswered points to cut its deficit to four, 57-53 with 2:49 left. From there Bradley hit a layup, and Pulliam added two free throws and another layup to secure the 63-53 victory.

Senior Forward Nathan Mensah dominated on the defensive end finishing with 13 rebounds, five points and three blocks. In two games against Saint Mary's, in the last two years, Mensah scored 23 points, grabbed 26 rebounds and blocked nine shots.

San Diego State returns to action on Wednesday, Dec. 22, when it hosts UC San Diego in Viejas Arena.

San Diego St	ate FG	3FG	FT	R	F	TP	Α	TO	S	В	MP
Johnson *	2-3	0-0	2-3	2	0	6	0	- 1	2	0	30
Mensah *	2-10	0-0	1-2	13	3	5	0	2	2	3	30
Seiko *	4-4	4-4	0-1	2	2	13	1	1	0	0	32
Bradley *	5-14	0-3	4-4	2	1	14	2	3	2	0	36
Pulliam *	6-11	1-1	2-2	1	3	15	6	4	1	0	37
Dinwiddie Jr.	1-4	0-0	0-0	2	_1_	2	0	0	0	0	8
Tomaic	1-1	1-1	0-0	0	3	3	0	1_	_1_	0	8
Arop	1-5	0-0	1-2	5	1	3	1	2	2	0	11
Baker-Mazara	1-2	1-1	0-0	1	2	3	0	0	0	0	8
TEAM				7				0			
Totals	23-54	7-10	10-14	35	16	63	10	14	10	3	200
Saint Mary's	FG	3FG	FT	R	F	TP	A	TO	s	В	MP
Saint Mary's	FG 4-7	3FG 0-0	FT 4-4	R 4	F	TP	A 2		S	B	
Tass * Bowen *				4 8	3	12 3		то			MP 29 38
Tass *	4-7	0-0	4-4	4	3	12	2	TO 4	0	3	MP 29
Tass * Bowen *	4-7 1-4	0-0 1-2	4-4 0-0	4 8	3	12 3	2	TO 4 0	0	3	MP 29 38
Tass * Bowen * Johnson *	4-7 1-4 2-6	0-0 1-2 0-0	4-4 0-0 0-2	4 8 7	3 0 4	12 3 4	2 2 0	TO 4 0 1	0 2 0	3 0 0	MP 29 38 23
Tass	4-7 1-4 2-6 6-14	0-0 1-2 0-0 1-3	4-4 0-0 0-2 0-0	4 8 7 3	3 0 4 3	12 3 4 13	2 2 0 2	10 4 0 1 2	0 2 0	3 0 0	MP 29 38 23 31
Tass * Bowen * Johnson * Kuhse * Ducas *	4-7 1-4 2-6 6-14 1-6	0-0 1-2 0-0 1-3 1-5	4-4 0-0 0-2 0-0 2-2	4 8 7 3 6	3 0 4 3	12 3 4 13 5	2 2 0 2 0	10 4 0 1 2	0 2 0 0	3 0 0 0	MP 29 38 23 31 29
Tass * Bowen * Johnson * Kuhse * Ducas *	4-7 1-4 2-6 6-14 1-6 0-4	0-0 1-2 0-0 1-3 1-5 0-3	4-4 0-0 0-2 0-0 2-2 2-4	4 8 7 3 6	3 0 4 3 3	12 3 4 13 5	2 2 0 2 0 0	10 4 0 1 2 1 4	0 2 0 0 0	3 0 0 0 0	MP 29 38 23 31 29
Tass * Bowen * Johnson * Kuhse * Ducas * Fotu Marciulionis	4-7 1-4 2-6 6-14 1-6 0-4 4-9	0-0 1-2 0-0 1-3 1-5 0-3 1-5	4-4 0-0 0-2 0-0 2-2 2-4 0-0	4 8 7 3 6 1 2	3 0 4 3 3 1 3	12 3 4 13 5 2	2 0 2 0 0 0	10 4 0 1 2 1 4	0 2 0 0 0 0	3 0 0 0 0 0	MP 29 38 23 31 29 12 26
Tass * Bowen * Johnson * Kuhse * Ducas * Fotu Marciulionis Mullins	4-7 1-4 2-6 6-14 1-6 0-4 4-9 1-2	0-0 1-2 0-0 1-3 1-5 0-3 1-5 1-2	4-4 0-0 0-2 0-0 2-2 2-4 0-0 2-2	4 8 7 3 6 1 2	3 0 4 3 3 1 3	12 3 4 13 5 2 9	2 2 0 2 0 0 0	10 4 0 1 2 1 4 1	0 2 0 0 0 0 4 1	3 0 0 0 0 0	29 38 23 31 29 12 26

Halftime: San Diego State 26, Saint Mary's 25. FG%: San Diego State 42.6, Saint Mary's 36.5. 3FG%: San Diego State 70.0, Saint Mary's 25.0. FT%: San Diego State 71.4, Saint Mary's 71.4. Officials: Keith Kimble, DJ Carstensen, Rob Riley. Technicals: none.



GAME 11

San Diego State 78 UC San Diego 57

Dec. 22, 2021 | San Diego, Calif. Viejas Arena | Att.: 10,912

SAN DIEGO — Four Aztecs scored in double figures led by Nathan Mensah's career-high 19 points as the San Diego State men's basketball team cruised to a 78-57 victory over the UC San Diego Tritons 78-57 on Wednesday night at Viejas Arena.

"We shot the ball very well," Aztec head coach Brain Dutcher said. "I think it's the third or fourth game in a row where we really shot the three well. When we do that, we're a lot more dangerous. It opens everything up. Nathan Mensah was good around the basket today. He had the same looks against Saint Mary's and couldn't get them to fall. But to his credit, he kept his confidence up."

Mensah scored the game's first bucket, six of the team's first 10 points and finished the night 9-of-12 from the floor and 1-of-2 from the line. He added a game-high nine rebounds and blocked two shots. It was the 18th consecutive game the Accra, Ghana native has had at least one blocked shot and the eighth straight with multiple blocked shots.

In the first 20 minutes, San Diego State (8-3) hit 19-of-33 field goals for a season-best 57.6 percent for the half and finished the game shooting 54.1 percent (33-of-61), also a season high.

The Aztecs had 23 assists on 33 made baskets and hit a season-high nine 3-pointers. They outrebounded the Tritons 33-to-29, including 8-to-7 on the offensive glass and had a 7-to-2 advantage in second-chance points. SDSU forced 18 UCSD turnovers which they converted into 21 points.

SDSU used a 10-0 run in the first half to turn a seven-point game, 33-26 with 4:07 to go before halftime into a 17-point advantage with just under a 1:30 to go before intermission and took a 15 point, 45-30 lead into the break.

The Aztecs maintained its double-digit lead throughout the second half, with UC San Diego (6-5) get as close as 10 points with just under 12 minutes to play, but SDSU then went on a 14-0 run to blow the game open and cruised to the 21-point victory.

Joining Mensah in double figures were Keshad Johnson with 13 points on 6-of-8 from the field, including 1-of-2 from distance. He added seven rebounds, four assists and a career-best with three blocks. Matt Bradley also finished with 13 points, five rebounds, six assists and two steals. Adam Seiko wound up with 11 points, two assists, a steal.

UC San Diego

FG

OC 3011 Diego	ru ru	JIU.	rı_		r_	IF	A_	10		D_	INL
Rocak *	4-15	0-1	2-2	6	2	10	2	4	0	0	27
Nwaokorie *	4-6	1-3	0-0	4	5	9	0	4	1	0	21
Pope *	2-5	1-1	5-5	4	0	10	0	1	0	1	31
Killingsworth *	2-5	0-2	0-0	6	2	4	2	2	0	0	32
Roquemore *	1-4	0-2	1-1	- 1	- 1	3	4	2	1	0	32
Kosakowski	6-9	6-9	0-1	1	0	18	0	3	0	0	26
Gray	0-1	0-0	0-0	0	0	0	2	0	0	0	13
Vulikic	1-6	1-4	0-0	0	1	3	2	0	0	0	16
Pearson Jr.	0-0	0-0	0-0	0	0	0	0	0	_1_	0	1
DeGraaf	0-0	0-0	0-0	0	0	0	_1_	0	0	0	1
TEAM				7				2			
Totals	20-51	9-22	8-9	29	11	57	13	18	3	1	200
San Diego St	ate FG	3FG	FT	R	F	TP	Α	TO	S	В	MP
Johnson *	6-8	1-2	0-2	7	0	13	4	1	0	3	27
Mensah *	9-12	0-0	1-2	9	1	19	0	0	0	2	26
Seiko *	4-10	3-6	0-0	1	1	-11	2	0	1_	0	30
Bradley *	5-12	3-6	0-0	5	1	13	6	3	2	0	31
Pulliam *	1-6	1-2	1-1	2	2	4	7	2	1_	0	33
Dinwiddie Jr.	2-3	1-2	0-0	1	1	5	1	1	0	0	16
Baker-Mazara	3-6	0-1	0-0	0	0	6	2	0	2	0	10
Tomaic	1-1	0-0	0-0	3	0	2	1	0	0	0	12
Arop	1-2	0-0	1-1	0	2	3	0	1	2	0	8
<u>Diabate</u>	1-1	0-0	0-0	1	0	2	0	0	0	1	5
Barnett	0-0	0-0	0-0	0	0	0	0	0	0	0	2
Alger	0-0	0-0	0-0	0	0	0	0	_1_	0	0	1
Broughton, Ty.	0-0	0-0	0-0	1	0	0	0	0	0	0	1
TEAM				3				0			
Totals	33-61	9-19	3-7	33	8	78	23	9	8	6	200

Halftime: San Diego State 45, UC San Diego 30. FG%: San Diego State 54.1, UC San Diego 39.2. 3FG%: San Diego State 47.4, UC San Diego 40.9. FT%: UC San Diego 88.9, San Diego State 42.9. Officials: Eric Curry, Scott Brown, Ryan Holmes. Technicals: none.



GAME 12

San Diego State 62 UNLV 55

Jan. 1, 2022 | Las Vegas, Nev. Thomas & Mack Center | Att.: 5,082

LAS VEGAS - Matt Bradley had 17 points and seven rebounds and Keshad Johnson recorded his first career double double, 10 points and 11 rebounds, to carry San Diego State to a 62-55 win over UNLV on Saturday in each program's Mountain West Conference opener. The victory was San Diego State's 15th-straight against Mountain West Conference opponents and its 12th win against UNLV in Thomas & Mack Center in its last 13 tries.

San Diego State (9-3, 1-0) earned its fourth consecutive victory. Chad Baker added 11 points. Nathan Mensah had 10 points, seven rebounds and four blocks to move in to third place on the program's career blocked shots list. He has 130 rejections in his Aztecs career.

The Aztecs held UNLV to 29.7 percent field goal shooting. That is the lowest for the Runnin' Rebels since they shot 29.0 percent against No. 14 North Carolina on Nov. 30, 2020 (neutral site game). The last time they were held to this percentage or lower at Thomas & Mack Center was Jan. 4, 2017, against Boise State

Trailing by as many as seven points, 20-13, midway through the first half, SDSU used a 22-12 run in the final nine minutes to take a three-point, 35-32 advantage into the intermission.

The San Diego State defense limited UNLV to 23 points in the second half, a season low for the team, and built a 10-point lead with just over half a minute to play before earning the seven point victory.

SDSU dominated the paint, outscoring UNLV 30-16 and it outrebounded the Runnin' Rebels, 55-42. For the Aztecs, it enjoyed season highs in offensive rebounds (19), defensive rebounds (36), total rebounds (55) and rebound margin (+13).

Donovan Williams had 16 points and three blocks for the Runnin' Rebels (8-6, 0-1), whose four-game win streak ended. Bryce Hamilton added 15 points. Royce Hamm Jr. had 14 rebounds.

San Diego State won the game despite being with out two starting guards in Trey Pulliam and Lamont Butler. The pair are averaging 20.3 of the team's 64.5 points per game.

THE BIG NOTE

Brian Dutcher has been on the SDSU sidelines for 35 of SDSU's 39 victories in the series. Those 35 wins have come against 10 different UNLV head coaches (Bill Bayno, Max Good, Charlie Spoonhour, Jay Spoonhour, Lon Kruger, Dave Rice, Todd Simon, Marvin Menzies, T.J. Otzelberger and Kevin Kruger).

San Diego	Sto	ate FG	3FG	FT	R	F	TP	Α	TO	S	В	MP
Johnson	*	4-8	0-2	2-3	11	3	10	0	1	0	1	30
Mensah	*	3-14	0-0	4-8	7	2	10	1	1	0	4	29
Seiko	*	1-2	0-1	2-2	7	2	4	3	2	0	0	38
Bradley	*	5-18	2-7	5-6	7	3	17	0	- 1	2	0	34
Dinwiddie J	r. *	0-5	0-3	1-2	2	_1_	_1_	2	0	0	0	15
Baker-Maza	ra	5-6	1-1	0-0	5	2	11	0	3	1	2	18
Arop		4-8	0-1	1-3	8	3	9	0	1	4	0	22
Tomaic		0-0	0-0	0-0	0	2	0	0	0	0	0	8
Barnett		0-0	0-0	0-0	0	0	0	0	_1_	0	0	2
Diabate		0-4	0-0	0-0	4	0	0	0	0	0	0	5
TEAM					4				0			
Totals		22-65	3-15	15-24	55	18	62	6	10	7	7	200
UNLV		FG	3FG	FT	R	F	TP	Α	то	s	В	MP
	*	FG 5-13	3FG	FT 5-9	<u>R</u>		TP	A 1	TO	S	B	<u>MP</u> 26
UNLV Williams Hamm Jr.	*											26
Williams		5-13	1-1	5-9	4	2	16	1	1	0	3	
Williams Hamm Jr.	*	5-13 2-5	1-1 0-1	5-9 1-3	4	2	16 5	1	1 2	0	3	26 22
Williams Hamm Jr. McCabe	*	5-13 2-5 1-8	1-1 0-1 1-5	5-9 1-3 0-0	14	2 5 3	16 5 3	1 1 5	1 2 3	0 0	3 0 0	26 22 36
Williams Hamm Jr. McCabe Hamilton	*	5-13 2-5 1-8 6-19	1-1 0-1 1-5 3-11	5-9 1-3 0-0 0-0	14 1 1 3	2 5 3 2	16 5 3 15	1 5 3	1 2 3 3	0 0 0 0	3 0 0	26 22 36 37
Williams Hamm Jr. McCabe Hamilton Baker Iwuakor	*	5-13 2-5 1-8 6-19 2-6	1-1 0-1 1-5 3-11 1-5	5-9 1-3 0-0 0-0 2-2	14 1 1 3	2 5 3 2	16 5 3 15 7	1 1 5 3 2	1 2 3 3	0 0 0 0 0	3 0 0 0	26 22 36 37 26
Williams Hamm Jr. McCabe Hamilton Baker	*	5-13 2-5 1-8 6-19 2-6 0-1	1-1 0-1 1-5 3-11 1-5 0-0	5-9 1-3 0-0 0-0 2-2 0-0	4 14 1 3 1 4	2 5 3 2 1 4	16 5 3 15 7	1 1 5 3 2	1 2 3 3 1 0	0 0 0 0 0	3 0 0 0 0 0	26 22 36 37 26 13 21
Williams Hamm Jr. McCabe Hamilton Baker Iwuakor Nuga	*	5-13 2-5 1-8 6-19 2-6 0-1 3-9	1-1 0-1 1-5 3-11 1-5 0-0 1-5	5-9 1-3 0-0 0-0 2-2 0-0 0-0	4 14 1 3 1 4 5	2 5 3 2 1 4 2	16 5 3 15 7 0	1 1 5 3 2 0	1 2 3 3 1 0	0 0 0 0 0 1	3 0 0 0 0 0	26 22 36 37 26 13
Williams Hamm Jr. McCabe Hamilton Baker Iwuakor Nuga Muoka	*	5-13 2-5 1-8 6-19 2-6 0-1 3-9 0-2	1-1 0-1 1-5 3-11 1-5 0-0 1-5	5-9 1-3 0-0 0-0 2-2 0-0 0-0	4 14 1 3 1 4 5	2 5 3 2 1 4 2	16 5 3 15 7 0 7	1 1 5 3 2 0 0	1 2 3 3 1 0	0 0 0 0 1 1 1	3 0 0 0 0 2 0 2	26 22 36 37 26 13 21

Halftime: San Diego State 35, UNLV 32. FG%: San Diego State 33.8, UNLV 29.7. 3FG%: UNLV 25.0, San Diego State 20.0. FT%: San Diego State 62.5, UNLV 62.5. Officials: Eric Curry, Gergory Nixon, Rob Kueneman. Technicals: none.



San Diego State 79 No. 20 Colorado State 49

Jan. 8, 2022 | San Diego, Calif. Viejas Arena | Att.: 10,323

SAN DIEGO - Matt Bradley scored 26 points and San Diego State handed No. 20 Colorado State its first loss of the season, 79-49 Saturday in a game that wasn't supposed to be played until March 1.

Chad Baker-Mazara added 14 points for SDSU, (10-3, 2-0 Mountain West), which outscored the Rams 43-17 in the second half for its largest victory margin ever against a ranked team. Colorado State had been one of three undefeated teams left in Division I coming into Saturday.

The Aztecs originally were scheduled to play Nevada on Saturday but that game was postponed due to COVID-19 issues with the Wolf Pack. The Rams (11-1, 1-1) were supposed to have played at Boise State on Friday night, but that game was postponed due to COVID-19 concerns with the Broncos. The Mountain West adjusted the schedule on Wednesday and sent the Rams to San Diego.

Isaiah Stevens had 19 and David Roddy 17 for Colorado State. Lamont Butler, who returned from a broken wrist, had 11 for SDSU while Aguek Arop had 10.

SDSU held the Rams to just 27.9% shooting from the field.

Bradley, a transfer from California, came on strong late in the first half and stayed hot in the second half in his highest-scoring game of the year. He hit consecutive 3-pointers to help SDSU push a four-point halftime lead to 40-34, and just a few minutes later made consecutive turnaround jumpers to push the lead to 49-36.

Bradley hit a 3-pointer to give SDSU a 19-12 lead with just more than nine minutes left. The Rams came back to tie it several times, the last at 30-30 on two free throws by Roddy with 2:03 left. Bradley then hit a jumper to put the Aztecs ahead and then had a layup right before the buzzer to give him 14 points at the break.

Baker-Mazara scored seven straight points late in the game, on consecutive dunks and then a 3-pointer. The first dunk was set up when Butler blocked a 3-pointer by John Tonje and the second one came after Baker-Mazara's steal.

BIG PICTURE

San Diego State: Butler returned after missing five games with a broken left wrist. But Adam Seiko and Joshua Tomaic, regulars in the rotation, were among several members of the SDSU program who missed the game due to the COVID-19 protocol.

Colorado S	tate	FG	3FG	FT	R	F	TP	Α	TO	S	В	MP
Thomas	*	0-4	0-2	0-0	0	2	0	1	1	2	2	20
Roddy	*	4-9	1-3	8-10	4	3	17	1	5	1	2	33
Thistlewood	*	0-1	0-1	0-0	_1_	3	0	0	0	0	0	11
Moore	*	1-3	0-2	0-0	3	2	2	0	1_	_1_	0	22
Stevens	*	5-11	2-5	7-7	3	2	19	0	2	_1_	0	36
Tonje		2-7	0-4	4-5	0	2	8	0	2	0	0	20
Moors		0-0	0-0	1-2	2	1	1	1	2	1	0	7
Jacobs		0-5	0-2	2-2	3	3	2	0	2	2	1	24
Lake		0-2	0-1	0-0	0	1	0	0	_1_	0	0	12
Rivera		0-0	0-0	0-0	0	0	0	2	0	_1_	0	13
Baylor		0-1	0-0	0-0	0	0	0	0	0	0	0	2
TEAM					5				1			
Totals	1	2-43	3-20	22-26	21	19	49	5	17	9	5	200
San Diego	Stat	e FG	3FG	FT	R	F	TP	Α	то	s	В	MP
San Diego Johnson	Stat *	e FG 3-4	3FG 0-0	FT 4-6	3	F 2	TP	A	TO 2	S	B	MP 27
<u>Johnson</u>	*	3-4	0-0	4-6	3	2	10	1	2	1	1	27
Johnson Mensah	*	3-4 0-2	0-0 0-0	4-6 0-0	3	2 4 2 4	10	1 0 0 4	2 1	1 2	1	27 23
Johnson Mensah Bradley	*	3-4 0-2 10-17	0-0 0-0 4-6	4-6 0-0 2-2	3 3 7	2 4 2	10 0 26	1 0 0	2 1 3	1 2 2	1 0	27 23 32
Johnson Mensah Bradley Pulliam	* * * * * * *	3-4 0-2 10-17 1-4	0-0 0-0 4-6 0-0	4-6 0-0 2-2 0-0	3 3 7 2	2 4 2 4	10 0 26 2	1 0 0 4	2 1 3 3	1 2 2 0	1 1 0	27 23 32 23
Johnson Mensah Bradley Pulliam Butler	* * * * * * *	3-4 0-2 10-17 1-4 4-12	0-0 0-0 4-6 0-0 1-3	4-6 0-0 2-2 0-0 2-2	3 3 7 2 6	2 4 2 4 3	10 0 26 2	1 0 0 4 3	2 1 3 3 2	1 2 2 0 4	1 1 0 0	27 23 32 23 28
Johnson Mensah Bradley Pulliam Butler Baker-Mazar	* * * * * * *	3-4 0-2 10-17 1-4 4-12 4-8	0-0 0-0 4-6 0-0 1-3 1-4	4-6 0-0 2-2 0-0 2-2 5-6	3 3 7 2 6 2	2 4 2 4 3	10 0 26 2 11	1 0 0 4 3 2	2 1 3 3 2	1 2 2 0 4	1 1 0 0 1	27 23 32 23 28 21
Johnson Mensah Bradley Pulliam Butler Baker-Mazar Diabate	* * * * * * *	3-4 0-2 10-17 1-4 4-12 4-8 0-0	0-0 0-0 4-6 0-0 1-3 1-4 0-0	4-6 0-0 2-2 0-0 2-2 5-6 0-0	3 7 2 6 2 2	2 4 2 4 3 2 4	10 0 26 2 11 14 0	1 0 0 4 3 2	2 1 3 3 2 1	1 2 2 0 4 1	1 1 0 0 1 2	27 23 32 23 28 21 8
Johnson Mensah Bradley Pulliam Butler Baker-Mazar Diabate Arop	* * * * * * *	3-4 0-2 10-17 1-4 4-12 4-8 0-0 4-8	0-0 0-0 4-6 0-0 1-3 1-4 0-0	4-6 0-0 2-2 0-0 2-2 5-6 0-0 2-4	3 3 7 2 6 2 2 8	2 4 2 4 3 2 4 2	10 0 26 2 11 14 0	1 0 0 4 3 2 0	2 1 3 3 2 1 0 2	1 2 2 0 4 1 0	1 0 0 1 2 1 2	27 23 32 23 28 21 8 26
Johnson Mensah Bradley Pulliam Butler Baker-Mazar Diabate Arop Dinwiddie Jr.	* * * * * * *	3-4 0-2 10-17 1-4 4-12 4-8 0-0 4-8 2-3	0-0 0-0 4-6 0-0 1-3 1-4 0-0 0-1 2-3	4-6 0-0 2-2 0-0 2-2 5-6 0-0 2-4 0-0	3 3 7 2 6 2 2 8	2 4 2 4 3 2 4 2	10 0 26 2 11 14 0 10	1 0 0 4 3 2 0 3	2 1 3 3 2 1 0 2	1 2 2 0 4 1 0	1 0 0 1 2 1 2	27 23 32 23 28 21 8 26
Johnson Mensah Bradley Pulliam Butler Baker-Mazar Diabate Arop Dinwiddie Jr. Alger	* * * * * * *	3-4 0-2 10-17 1-4 4-12 4-8 0-0 4-8 2-3 0-0	0-0 0-0 4-6 0-0 1-3 1-4 0-0 0-1 2-3 0-0	4-6 0-0 2-2 0-0 2-2 5-6 0-0 2-4 0-0	3 3 7 2 6 2 2 2 8 0	2 4 2 4 3 2 4 2 1	10 0 26 2 11 14 0 10 6	1 0 0 4 3 2 0 3 1	2 1 3 3 2 1 0 2 0	1 2 2 0 4 1 0 1	1 0 0 1 2 1 2 0	27 23 32 23 28 21 8 26 10

Halftime: San Diego State 36, Colorado State 32. FG%: San Diego State 48.3, Colorado State 27.9. 3FG%: San Diego State 47.1, Colorado State 15.0. FT%: Colorado State 84.6, San Diego State 75.0. Officials: David Hall, Michael Irving, Eric Curry . Technicals: none.



GAME 14

Boise State 42 San Diego State 37

Jan. 22, 2022 | San Diego, Calif. Viejas Arena | Att.: 11,357

SAN DIEGO — Playing its first game since Jan. 8, San Diego State dropped a 42-37 decision to visiting Boise State in a defensive struggle Saturday night at Viejas Arena.

The Aztecs (10-4, 2-1 MW) utilized a 13-0 run, capped by Lamont Butler's three-pointer to grab a 37-35 lead with 2:48 to go. However, the Broncos (15-4, 6-0 MW) closed with seven straight points over the final 1:04 to escape with their 12th straight victory and remain undefeated in conference play.

SDSU was led by Nathan Mensah and Lamont Butler, who scored 10 points apiece, while Matt Bradley finished with seven points in the defeat. Mensah just missed out on a double-double, leading all players with nine rebounds while Butler grabbed seven boards.

Neither team shot the ball well, with the Aztecs connecting on 28.1 percent of their field goals (16-57), while Boise State mustered a 31.1 percent clip from the floor (14-45). Despite committing four more turnovers for the contest (16-12), the Broncos maintained a 39-33 rebounding advantage and sank 9 of 11 free throws to help snap a six-game slide against SDSU.

The Aztecs trailed 6-0 after missing their first eight shots of the first half while committing three turnovers. However, SDSU battled back, forging a trio of ties, including a 17-17 deadlock on a three-pointer by Adam Seiko at the 3:51 mark and took its first lead on a Trey Pulliam floater with two tick left on the clock for a 23-22 halftime lead.

SDSU misfired on its first nine shots of teh second half, as Boise State fashioned a 13-1 run to surge in front, 35-24, by the 10:55

The Aztecs then flashed their resiliency, erupting for 13 straight points over an eight-minute stretch to forge a slim 37-35 advantage. Butler scored five points during the run, including the aforementioned triple that put the Scarlet and Black in front, while Mensah and Bradley added four points each.

Tyson Degenhart then drew a foul and drained both free throws to tie the game at 37-37 with 1:04 to go.

The Aztecs came up empty on their next trip down the court, setting the stage for Shavers' heroics. Degenhart then sank two foul shot to account for the final score.

With the loss, SDSU had its 16-game home court winning streak halted, as well as a 16-game victory streak against Mountain West Conference opponents, including the 2021 league tournament.

Boise Stat	e	FG	3FG	FT	R	F	TP	Α	TO	S	В	MP
Degenhart	*	3-6	0-0	8-8	4	4	14	0	5	1	1	29
Kigab	*	2-5	0-3	1-3	4	0	5	1	2	0	0	28
Armus	*	0-5	0-0	0-0	8	3	0	0	2	1	2	24
Shaver Jr.	*	5-12	3-6	0-0	4	2	13	0	1	0	0	37
Akot	*	3-13	1-5	0-0	8	1	7	2	4	2	0	34
Rice		1-4	1-2	0-0	2	0	3	0	- 1	0	0	17
Smith		0-0	0-0	0-0	1	0	0	1	0	0	1	18
Milner		0-0	0-0	0-0	2	0	0	1	0	0	1	8
Prior		0-0	0-0	0-0	2	0	0	0	0	0	1	4
TEAM					4				_1_			
Totals		14-45	5-16	9-11	39	10	42	5	16	4	5	200
San Diego	Sta	te FG	3FG	FT	R	F	TP	Α	TO	S	В	MP
San Diego Johnson	Sta	te FG 0-6	3FG 0-1	FT 0-0	R	F	TP 0	A	TO 2	S	B	MP 16
Johnson Mensah						1 2	0 10	0	2			16 33
Johnson Mensah Bradley	*	0-6	0-1	0-0	5	1	0	0	2	0	0	16
Johnson Mensah	*	0-6 5-11	0-1 0-0	0-0 0-1	5 9	1 2	0 10	0	2	0	0	16 33
Johnson Mensah Bradley	*	0-6 5-11 3-13	0-1 0-0 1-6	0-0 0-1 0-0	5 9 6	2	0 10 7	0 0 2	2 1 3	0 0	0 1 0	16 33 35
Johnson Mensah Bradley Pulliam	* * *	0-6 5-11 3-13 2-6	0-1 0-0 1-6 0-1	0-0 0-1 0-0 0-0	5 9 6 0	1 2 2	0 10 7 4	0 0 2	2 1 3 2	0 0 0 1	0 1 0	16 33 35 20
Johnson Mensah Bradley Pulliam Butler	* * *	0-6 5-11 3-13 2-6 4-12	0-1 0-0 1-6 0-1 2-5	0-0 0-1 0-0 0-0 0-0	5 9 6 0	1 2 2 1 2	0 10 7 4 10	0 0 2 1 3	2 1 3 2 3	0 0 0 1 2	0 1 0 0	16 33 35 20 35
Johnson Mensah Bradley Pulliam Butler Seiko	* * *	0-6 5-11 3-13 2-6 4-12 1-4	0-1 0-0 1-6 0-1 2-5 1-4	0-0 0-1 0-0 0-0 0-0 0-0	5 9 6 0 2	1 2 2 1 2	0 10 7 4 10 3	0 0 2 1 3	2 1 3 2 3 1	0 0 0 1 2	0 1 0 0 1	16 33 35 20 35 27 27 22 5
Johnson Mensah Bradley Pulliam Butler Seiko Arop	* * * * *	0-6 5-11 3-13 2-6 4-12 1-4 0-1	0-1 0-0 1-6 0-1 2-5 1-4 0-1	0-0 0-1 0-0 0-0 0-0 0-0 1-4	5 9 6 0 2 2 2	1 2 2 1 2 2 2	0 10 7 4 10 3	0 0 2 1 3	2 1 3 2 3 1 0	0 0 0 1 2 0 3	0 1 0 0 1 0	16 33 35 20 35 27 22 5 3
Johnson Mensah Bradley Pulliam Butler Seiko Arop Diabate	* * * * *	0-6 5-11 3-13 2-6 4-12 1-4 0-1 1-1	0-1 0-0 1-6 0-1 2-5 1-4 0-1 0-0	0-0 0-1 0-0 0-0 0-0 0-0 1-4 0-0	5 9 6 0 2 2 2 2	1 2 2 1 2 2 4 0	0 10 7 4 10 3 1	0 0 2 1 3 1 2	2 1 3 2 3 1 0	0 0 0 1 2 0 3	0 1 0 0 1 0 0	16 33 35 20 35 27 27 22 5
Johnson Mensah Bradley Pulliam Butler Seiko Arop Diabate Dinwiddie J	* * * * *	0-6 5-11 3-13 2-6 4-12 1-4 0-1 1-1	0-1 0-0 1-6 0-1 2-5 1-4 0-1 0-0	0-0 0-1 0-0 0-0 0-0 0-0 1-4 0-0	5 9 6 0 2 2 2 2 1	1 2 2 1 2 2 4 0	0 10 7 4 10 3 1 2	0 0 2 1 3 1 2 0	2 1 3 2 3 1 0 0	0 0 0 1 2 0 3 0	0 1 0 0 1 0 0	16 33 35 20 35 27 22 5 3

Halftime: San Diego State 23, Boise State 22. FG%: Boise State 31.1, San Diego State 28.1.
3FG%: Boise State 31.3, San Diego State 21.1. FT%: Boise State 81.8, San Diego State 20.0.
Officials: Tony Padilla, Kevin Brill, Nate Harris . Technicals: none.

SAN DIEGO STATE SCHEDULE/RESULTS

Record: 10-4 (Home: 7-1, Away: 1-2, Neutral: 2-1) / 4 games lost due to COVID-19

Mountain West: 2-1 (Home: 1-1, Away: 1-0) / 3 games lost due to COVID-19

. .	SDSU		CDCII	n. li	W 1	D	88347		an Diego State High	A	An I
Date No. 0	NR_	Opponent		Result	W-L	Record	MW	Scorer	Rebounder Mensah - 10	Assists Mensah - 2	Attendance
Nov. 9	rv/	UC RIVERSIDE	W	66-53	WI	1-0		Bradley - 23			11,729
Nov. 12	rv/	at (rv/) Brigham Young	L	60-66	L1	1-1		Mensah - 18	Mensah - 8	Pulliam - 4	16,470
Nov. 18		ARIZONA STATE	W	65-63	WI	2-1		Butler - 14	Mensah - 9	Pulliam - 4	12,414 (c)
Nov. 22		TEXAS ARLINGTON	W	68-62	W2	3-1		Bradley - 15	Johnson - 7	Johnson, Bradley, Butler - 3	11,903
Nov. 25		#vs. Georgetown	W	73-56	W3	4-1		Bradley - 18	Bradley - 7	Pulliam - 8	1,402
Nov. 26		#vs. (24/25) Southern California	L	43-58	L1	4-2		Pulliam - 11	Mensah - 7	Bradley - 2	2,890
Nov. 30		LONG BEACH STATE	W	72-47	WI	5-2		Pulliam - 16	Mensah - 11	Pulliam - 5	11,917
Dec. 4		at (24/24) Michigan (D)	L	58-72	L1	5-3		Bradley - 22	Johnson - 7	Bradley, Pulliam - 2	12,523
Dec. 8		CAL STATE FULLERTON	W	66-56	W1	6-3		Bradley - 22	Mensah - 9	Bradley, Johnson, Pulliam - 3	11,823
Dec. 17		^vs. (/rv) Saint Mary's	W	63-53	W2	7-3		Pulliam - 15	Mensah - 13	Pulliam - 6	1,500
Dec. 22		UC SAN DIEGO	W	78-57	W3	8-3		Mensah - 19	Mensah - 9	Pulliam - 7	10,912
Dec. 28		SAN DIEGO CHRISTIAN		(Canceled - due to C	OVID-19-relate	ed concerns v	vithin the San Diego Christi	an men's basketball progr	am	
Jan. 1		*at UNLY (D)	W	62-55	W4	9-3	1-0	Bradley - 17	Johnson - 11	Seiko - 3	5,082
Jan. 4		*FRESNO STATE		- 1	ostponed - due to	COVID-19-rela	ted concerns	within the Fresno State me	en's basketball program		
Jan. 8		*(20/19) COLORADO STATE	W	79-49	W5	10-3	2-0	Bradley - 26	Arop - 8	Pulliam - 4	10,323
Jan. 11	rv/-	*at Wyoming		Postpo	ned - due to COVI	D-19-related o	oncerns withi	in the Wyoming men's bask	cetball program		
Jan. 15	rv/-	*at New Mexico		Postpo	ned - due to COVI	D-19-related o	oncerns withi	in the San Diego State men	's basketball program		
Jan. 22	rv/rv	*(/rv) BOISE STATE	L	37-42	LI	10-4	2-1	Butler, Mensah - 10	Mensah - 9	Butler - 3	11,357
Jan. 24		*UNLY						•			•
Jan. 26		*at Utah State									
Jan. 31		*NEW MEXICO									
Feb. 4		*at Colorado State									
Feb. 9		*at San Jose State									
Feb. 12		*AIR FORCE									
Feb. 15		*UTAH STATE									
Feb. 19		*at Fresno State									
Feb. 22		*at Boise State									
Feb. 25		*SAN JOSE STATE									
March 1		*TBD									
March 5		*at Nevada									
March 9		+Mountain West First Round									
March 10		+Mountain West Quarterfinal									
March 11		+Mountain West Semifinal									
March 12		+Mountain West Championship									
	home game	# - Paycom Wooden Legacy (Anaheim, (^alif) ^ - I	ootorint Cer	nter (Phoenix Ariz)	* — Mountain	West Game	+ - Mountain West Men's Bas	skethall Championship (Tho	mas & Mack Center: Las Venas Nevado	n) SDSII NR - Sar

Caps denotes home game. # - Paycom Wooden Legacy (Anaheim, Calif.). ^ - Footprint Center (Phoenix, Ariz.). * — Mountain West Game. + - Mountain West Men's Basketball Championship (Thomas & Mack Center; Las Vegas, Nevada). SDSU NR - San Diego State national ranking (Associated Press and USA Today coaches polls at game time). Time to the right of opponent name indicates time remaining on a game-winning shot. D - Indicates game played during the afternoon.

Record/Attendance Summary

	G	W-L	Total	Average	High
Home	8	7-1	92,387	11,547	12,414 vs. Arizona State (Nov. 18)
Mountain West	2	1-1	21,680	10,840	11,357 vs. Boise State (Jan. 22)
Away	3	1-2	34,075	11,358	16,470 at Brigham Young (Nov. 12)
Mountain West	1	1-0	5,082	5,082	5,082 at UNLV (Jan. 1)
Neutral	3	2-1	5,792	1,931	2,890 vs. Southern Califrnia (Nov. 26)
Total	14	10-4	132,254	9,447	16,470 at Brigham Young (Nov. 12)
Mountain West	3	2-1	32,554	10,851	11,357 vs. Boise State (Jan. 22)

VV	/in/Lo	oss IVla	rgın																									
		1 2	3	4	5	6	7	8	9	10	11	12	13	14	15	16	17	19	20	21	22	23	24	25	30	=<3	=<5	=<10
Win	1	1				1	1			2			1				1			1				1	1	1	1	5
Los	,				1	1								1	1												1	2

SEASON STATISTICS

Record: 10-4 (Home: 7-1, Away: 1-2, Neutral: 2-1) / 4 games lost due to COVID-19

						TOTAL			3-PTS						REBO	UNDS									
No.	Player	GP GS	Min	Avg	FG	FGA	Pct	3FG	FGA	Pct	FT	FTA	Pct	Off	Def	Tot	Avg	PF	FO	Α	TO	Blk	Stl	Pts	Avg
03	BRADLEY, Matt	14 14	436	31.1	75	183	.410	18	59	.305	44	55	.800	15	55	70	5.0	33	0	29	36	2	15	212	15.1
04	PULLIAM, Trey	13 13	407	31.3	46	115	.400	10	27	.370	21	31	.677	2	34	36	2.8	37	0	48	28	2	17	123	9.5
31	MENSAH, Nathan	14 14	369	26.4	44	97	.454	1	3	.333	22	45	.489	34	76	110	7.9	33	0	9	24	32	11	111	7.9
00	JOHNSON, Keshad	14 14	311	22.2	35	69	.507	1	13	.077	19	33	.576	19	46	65	4.6	25	0	15	18	9	8	90	6.4
05	BUTLER, Lamont	9 7	231	25.7	30	72	.417	- 11	25	.440	18	24	.750	2	21	23	2.6	23	1	20	21	3	20	89	9.9
20	BAKER-MAZARA, Chad	13 0	149	11.5	22	56	.393	6	20	.300	17	19	.895	3	21	24	1.8	14	0	8	8	9	6	67	5.2
02	SEIKO, Adam	11 7	301	27.4	21	50	.420	16	39	.410	4	5	.800	3	25	28	2.5	11	0	11	6	0	7	62	5.6
33	AROP, Aguek	11 0	164	14.9	19	41	.463	2	7	.286	6	17	.353	21	21	42	3.8	20	0	7	10	2	17	46	4.2
10	DINWIDDIE JR., Keith	14 1	162	11.6	16	51	.314	10	33	.303	3	4	.750	0	14	14	1.0	14	0	7	7	0	4	45	3.2
23	TOMAIC, Joshua	13 0	180	13.8	9	26	.346	4	15	.267	6	- 11	.545	10	- 11	21	1.6	15	0	5	8	7	3	28	2.2
22	DIABATE, Tahirou	10 0	68	6.8	7	21	.333	0	1	.000	3	6	.500	7	14	21	2.1	-11	0	0	2	5	0	17	1.7
14	ALGER, Cade	4 0	7	1.8	0	3	.000	0	2	.000	0	0	.000	0	1	1_	0.3	1	0	0	1	0	2	0	0.0
21	BARNETT, Jared	5 0	10	2.0	0	2	.000	0	0	.000	0	0	.000	0	1	1	0.2	0	0	0	1	0	0	0	0.0
24	BROUGHTON, Tyler	2 0	3	1.5	0	0	.000	0	0	.000	0	0	.000	2	0	2	1.0	0	0	0	1	0	0	0	0.0
42	BROUGHTON, Triston	1 0	2	2.0	0	1	.000	0	0	.000	0	0	.000	0	0	0	0.0	1	0	0	0	0	0	0	0.0
	TEAM													31	24	55	3.9	0			4			0	
SAN	DIEGO STATE	14			324	787	.412	79	244	.324	163	250	.652	149	364	513	36.6	238	1	159	175	71	110	890	63.6
OPP	ONENTS	14			284	770	.369	76	275	.276	145	218	.665	144	341	485	34.6	248	6	133	198	52	78	789	<u>56.4</u>

 SCORE BY PERIODS:
 1st
 2nd
 Total

 SAN DIEGO STATE
 450
 440
 -890

 OPPONENTS
 394
 395
 -789

Mountain West: 2-1 (Home: 1-1, Away: 1-0) / 3 games lost due to COVID-19

						TOTAL			3-PTS						REBO	UNDS									
No.	Player	GP GS	Min	Avg	FG	FGA	Pct	3FG	FGA	Pct	FT	FTA	Pct	Off	Def	Tot	Avg	PF	FO	Α	TO	Blk	Stl	Pts	Avg
03	BRADLEY, Matt	3 3	100	33.3	18	48	.375	7	19	.368	7	8	.875	7	13	20	6.7	7	0	2	7	0	4	50	16.7
20	BAKER-MAZARA, Chad	2 0	39	19.5	9	14	.643	2	5	.400	5	6	.833	2	5	7	3.5	4	0	2	4	4	2	25	12.5
05	BUTLER, Lamont	2 2	63	31.5	8	24	.333	3	8	.375	2	2	1.000	2	6	8	4.0	5	0	6	5	2	6	21	10.5
00	JOHNSON, Keshad	3 3	73	24.3	7	18	.389	0	3	.000	6	9	.667	7	12	19	6.3	6	0	1	5	2	11	20	6.7
31	MENSAH, Nathan	3 3	84	28.0	8	27	.296	0	0	.000	4	9	.444	7	12	19	6.3	8	0	1	3	6	2	20	6.7
33	AROP, Aguek	3 0	70	23.3	8	17	.471	0	3	.000	4	11	.364	8	10	18	6.0	9	0	5	3	2	8	20	6.7
02	SEIKO, Adam	2 1	65	32.5	2	6	.333	1	5	.200	2	2	1.000	0	9	9	4.5	4	0	4	3	0	0	7	3.5
10	DINWIDDIE Jr., Keith	3 1	27	9.0	2	9	.222	2	6	.333	1	2	.500	0	4	4	1.3	2	0	3	0	0	0	7	2.3
04	PULLIAM, Trey	2 2	42	21.0	3	10	.300	0	1	.000	0	0	.000	0	2	2	1.0	5	0	5	5	0	1	6	3.0
22	DIABATE, Tahirou	3 0	16	5.3	1	5	.200	0	0	.000	0	0	.000	2	5	7	2.3	4	0	0	0	2	0	2	0.7
14	ALGER, Cade	1 0	2	2.0	0	0	.000	0	0	.000	0	0	.000	0	1	1	1.0	0	0	0	0	0	0	0	0.0
21	BARNETT, Jared	2 0	4	2.0	0	0	.000	0	0	.000	0	0	.000	0	1	1	0.5	0	0	0	1	0	0	0	0.0
23	TOMAIC, Joshua	2 0	15	7.5	0	2	.000	0	1	.000	0	0	.000	1	0	1	0.5	3	0	0	0	0	11	0	0.0
	TEAM													6	4	10	3.3	0			1			0	
SAN	DIEGO STATE	3			66	180	.367	15	51	.294	31	49	.633	42	84	126	42.0	57	0	29	37	18	25	178	59.3
<u>OPP</u>	ONENTS	3			45	152	.296	15	64	.234	41	53	.774	27	75	102	34.0	50	1	22	45	17	17	146	48.7

 SCORE BY PERIODS:
 1st
 2nd
 Total

 SAN DIEGO STATE
 94
 84
 - 178

 OPPONENTS
 86
 60
 - 146

HOME/AWAY STATISTICS

Home: 7-1

							TOTAL			3-PTS						REBO	UNDS									
No.	Player	GP	GS	Min	Avg	FG	FGA	Pct	3FG	FGA	Pct	FT	FTA	Pct	Off	Def	Tot	Avg	PF	FO	Α	TO	Blk	Stl	Pts	Avg
03	BRADLEY, Matt	8	8	255	31.9	44	101	.436	13	33	.394	29	36	.806	8	35	43	5.4	17	0	18	20	1	9	130	16.3
04	PULLIAM, Trey	8	8	229	28.6	26	62	.419	6	13	.462	13	17	.765	1	22	23	2.9	21	0	27	18	1	10	71	8.9
31	MENSAH, Nathan	8	8	212	26.5	26	50	.520	1	2	.500	9	18	.500	16	48	64	8.0	18	0	8	15	15	7	62	7.8
05	BUTLER, Lamont	6	5	163	27.2	18	47	.383	7	18	.389	17	21	.810	2	15	17	2.8	13	0	16	18	3	14	60	10.0
00	JOHNSON, Keshad	8	8	169	21.1	22	41	.537	1	7	.143	10	17	.588	10	22	32	4.0	18	0	14	11	7	6	55	6.9
20	BAKER-MAZARA, Chad	7	0	96	13.7	13	37	.351	3	13	.231	15	17	.882	3	12	15	2.1	6	0	8	4	7	5	44	6.3
02	SEIKO, Adam	6	3	158	26.3	- 11	30	.367	9	23	.391	2	2	1.000	2	10	12	2.0	5	0	5	2	0	4	33	5.5
10	DINWIDDIE JR., Keith	8	0	74	9.3	10	22	.455	6	15	.400	2	2	1.000	0	8	8	1.0	6	0	3	4	0	2	28	3.5
23	TOMAIC, Joshua	7	0	114	16.3	7	16	.438	3	9	.333	6	10	.600	9	6	15	2.1	8	0	3	6	5	2	23	3.3
33	AROP, Aguek	5	0	71	14.2	6	15	.400	1	5	.200	4	9	.444	9	4	13	2.6	9	0	5	5	2	6	17	3.4
22	DIABATE, Tahirou	6	0	41	6.8	3	9	.333	0	1	.000	2	4	.500	3	7	10	1.7	7	0	0	0	5	0	8	1.3
14	ALGER, Cade	3	0	6	2.0	0	3	.000	0	2	.000	0	0	.000	0	1	1	0.3	1	0	0	1	0	1	0	0.0
21	BARNETT, Jared	3	0	7	2.3	0	1	.000	0	0	.000	0	0	.000	0	1	1	0.3	0	0	0	0	0	0	0	0.0
<u>24</u>	BROUGHTON, Tyler	2	0	3	1.5	0	0	.000	0	0	.000	0	0	.000	2	0	2	1.0	0	0	0	1	0	0	0	0.0
42	BROUGHTON, Triston	1	0	2	2.0	0	1	.000	0	0	.000	0	0	.000	0	0	0	0.0	1	0	0	0	0	0	0	0.0
	TEAM														11	13	24	3.0	0			1			0	
SAN	DIEGO STATE	8				186	435	.428	50	141	.355	109	153	.712	76	204	280	35.0	130	0	107	106	46	66	531	66.4
<u>OPP</u>	ONENTS	8				152	423	.359	41	155	.265	84	118	.712	70	175	245	30.6	141	3	74	125	22	48	429	<u>53.6</u>

SCORE BY PERIODS:	<u>l st</u>	<u>2nd</u>	<u>Total</u>
SAN DIEGO STATE	270	261	- 531
OPPONENTS	215	214	- 429

Away/Neutral: 3-3 (Away: 1-2, Neutral: 2-1)

							TOTAL			3-PTS						REBO	UNDS									
No.	Player	GP G	S N	\in	Avg	FG	FGA	Pct	3FG	FGA	Pct	FT	FTA	Pct	Off	Def	Tot	Avg	PF	FO	Α	TO	Blk	Stl	Pts	Avg
03	BRADLEY, Matt	6	6 1	81	30.2	31	82	.378	5	26	.192	15	19	.789	7	20	27	4.5	16	0	11	16	1	6	82	13.7
04	PULLIAM, Trey	5	5 1	78	35.6	20	53	.377	4	14	.286	8	14	.571	1	12	13	2.6	16	0	21	10	1	7	52	10.4
31	MENSAH, Nathan	6	6 1	57	26.2	18	47	.383	0	1	.000	13	27	.481	18	28	46	7.7	15	0	1	9	17	4	49	8.2
00	JOHNSON, Keshad	6	6 1	42	23.7	13	28	.464	0	6	.000	9	16	.563	9	24	33	5.5	7	0	1	7	2	2	35	5.8
05	BUTLER, Lamont	3	2	68	22.7	12	25	.480	4	7	.571	1	3	.333	0	6	6	2.0	10	1	4	3	0	6	29	9.7
02	SEIKO, Adam	5	4 1	43	28.6	10	20	.500	7	16	.438	2	3	.667	1	15	16	3.2	6	0	6	4	0	3	29	5.8
33	AROP, Aguek	6	0	93	15.5	13	26	.500	1	2	.500	2	8	.250	12	17	29	4.8	11	0	2	5	0	11	29	4.8
20	BAKER-MAZARA, Chad	6	0	53	8.8	9	19	.474	3	7	.429	2	2	1.000	0	9	9	1.5	8	0	0	4	2	1	23	3.8
10	DINWIDDIE Jr., Keith	6	1	88	14.7	6	29	.207	4	18	.222	1	2	.500	0	6	6	1.0	8	0	4	3	0	2	17	2.8
24	DIABATE, Tahirou	4	0	27	6.8	4	12	.333	0	0	.000	1	2	.500	4	7	-11	2.8	4	0	0	2	0	0	9	2.3
23	TOMAIC, Joshua	6	0	66	11.0	2	10	.200	1	6	.167	0	1	.000	1	5	6	1.0	7	0	2	2	2	1	5	0.8
14	ALGER, Cade	1	0	1	1.0	0	0	.000	0	0	.000	0	0	.000	0	0	0	0.0	0	0	0	0	0	1	0	0.0
21	BARNETT, Jared	2	0	3	1.5	0	1	.000	0	0	.000	0	0	.000	0	0	0	0.0	0	0	0	1	0	0	0	0.0
	TEAM														20	- 11	31	5.2	0			3			0	
SAN	DIEGO STATE	6				138	352	.392	29	103	.282	54	97	.557	73	160	233	38.8	108	1	52	69	25	44	359	59.8
OPP	ONENTS	6				132	347	.380	35	120	.292	61	100	.610	74	166	240	40.0	107	3	59	73	30	30	360	60.0

SCORE BY PERIODS:	<u>1 s t</u>	<u>2nd</u>	Tota
SAN DIEGO STATE	180	179	- 359
OPPONENTS	179	181	- 360

WIN/LOSS STATISTICS

Wins: 10

						TOTAL			3-PTS						REBO	UNDS									
No.	Player	GP GS	Min	Avg	FG	FGA	Pct	3FG	FGA	Pct	FT	FTA	Pct	Off	Def	Tot	Avg	PF	FO	Α	TO	Blk	Stl	Pts	Avg
03	BRADLEY, Matt	10 10	320	32.0	58	136	.426	15	42	.357	41	51	.804	- 11	42	53	5.3	21	0	21	25	2	13	172	17.2
04	PULLIAM, Trey	9 9	281	31.2	33	76	.434	8	16	.500	15	21	.714	1	24	25	2.8	25	0	40	21	2	13	89	9.9
00	JOHNSON, Keshad	10 10	233	23.3	31	50	.620	1	8	.125	16	26	.615	11	33	44	4.4	22	0	14	12	8	8	79	7.9
31	MENSAH, Nathan	10 10	260	26.0	27	68	.397	1	2	.500	16	29	.552	26	55	81	8.1	23	0	9	19	25	10	71	7.1
05	BUTLER, Lamont	6 5	149	24.8	20	41	.488	8	16	.500	18	23	.783	1	16	17	2.8	15	0	16	16	2	15	66	11.0
20	BAKER-MAZARA, Chad	10 0	128	12.8	19	46	.413	5	15	.333	15	17	.882	3	19	22	2.2	10	0	8	7	9	6	58	5.8
02	SEIKO, Adam	8 5	211	26.4	17	34	.500	13	25	.520	4	5	.800	2	19	21	2.6	8	0	8	4	0	5	51	6.4
10	DINWIDDIE JR., Keith	10 1	113	11.3	12	33	.364	7	19	.368	3	4	.750	0	10	10	1.0	10	0	5	5	0	2	34	3.4
33	AROP, Aguek	7 0	97	13.9	13	30	.433	1	5	.200	5	13	.385	15	12	27	3.9	9	0	4	9	2	10	32	4.6
23	TOMAIC, Joshua	9 0	135	15.0	8	18	.444	4	12	.333	6	10	.600	8	7	15	1.7	12	0	3	7	6	2	26	2.9
22	DIABATE, Tahirou	7 0	51	7.3	6	19	.316	0	1	.000	2	4	.500	7	9	16	2.3	9	0	0	1	4	0	14	2.0
14	ALGER, Cade	4 0	7	1.8	0	3	.000	0	2	.000	0	0	.000	0	1	1_	0.3	1	0	0	1	0	2	0	0.0
21	BARNETT, Jared	5 0	10	2.0	0	2	.000	0	0	.000	0	0	.000	0	1	1	0.2	0	0	0	1	0	0	0	0.0
24	BROUGHTON, Tyler	2 0	3	1.5	0	0	.000	0	0	.000	0	0	.000	2	0	2	1.0	0	0	0	1	0	0	0	0.0
42	BROUGHTON, Triston	1 0	2	2.0	0	1	.000	0	0	.000	0	0	.000	0	0	0	0.0	1	0	0	0	0	0	0	0.0
	TEAM													21	20	41	4.1	0			1			0	
SAN	DIEGO STATE	10			244	557	.438	63	163	.387	141	203	.695	108	268	376	37.6	166	0	128	130	60	86	692	69.2
<u>OPP</u>	ONENTS	10			196	551	.356	52	207	.251	107	155	.690	100	219	319	31.9	190	6	93	150	33	60	551	55.1

 SCORE BY PERIODS:
 1st
 2nd
 Total

 SAN DIEGO STATE
 348
 344
 -692

 OPPONENTS
 282
 269
 -551

Loses: 4

							TOTAL			3-PTS						REBO	UNDS									
No.	Player	GP	GS	Min	Avg	FG	FGA	Pct	3FG	FGA	Pct	FT	FTA	Pct	Off	Def	Tot	Avg	PF	FO	Α	TO	Blk	Stl	Pts	Avg
03	BRADLEY, Matt	4	4	116	29.0	17	47	.362	3	17	.176	3	4	.750	4	13	17	4.3	12	0	8	11	0	2	40	10.0
31	MENSAH, Nathan	4	4	109	27.3	17	29	.586	0	1	.000	6	16	.375	8	21	29	7.3	10	0	0	5	7	1	40	10.0
04	PULLIAM, Trey	4	4	126	31.5	13	39	.333	2	- 11	.182	6	10	.600	1	10	11	2.8	12	0	8	7	0	4	34	8.5
05	BUTLER, Lamont	3	2	82	27.3	10	31	.323	3	9	.333	0	1_	.000	1	5	6	2.0	8	1	4	5	1	5	23	7.7
02	SEIKO, Adam	3	2	90	30.0	4	16	.250	3	14	.214	0	0	.000	1	6	7	2.3	3	0	3	2	0	2	11	3.7
33	AROP, Aguek	4	0	67	16.8	6	11	.545	1	2	.500	1	4	.250	6	9	15	3.8	-11	0	3	1	0	7	14	3.5
10	DINWIDDIE Jr., Keith	4	0	49	12.3	4	18	.222	3	14	.214	0	0	.000	0	4	4	1.0	4	0	2	2	0	2	- 11	2.8
00	JOHNSON, Keshad	4	4	78	19.5	4	19	.211	0	5	.000	3	7	.429	8	13	21	5.3	3	0	1	6	1	0	11	2.8
20	BAKER-MAZARA, Chad	3	0	21	7.0	3	10	.300	1	5	.200	2	2	1.000	0	2	2	0.7	4	0	0	1	0	0	9	3.0
24	DIABATE, Tahirou	3	0	17	5.7	1	2	.500	0	0	.000	1	2	.500	0	5	5	1.7	2	0	0	1	1	0	3	1.0
23	TOMAIC, Joshua	4	0	45	11.3	1	8	.125	0	3	.000	0	1	.000	2	4	6	1.5	3	0	2	1	1	1	2	0.5
	TEAM														10	4	14	3.5	0			3			0	
SAN	DIEGO STATE	4				80	230	.348	16	81	.198	22	47	.468	41	96	137	34.2	72	1	31	45	11	24	198	49.5
<u>OPP</u>	ONENTS	4				88	219	.402	24	68	.353	38	63	.603	44	122	166	41.5	58	0	40	48	19	18	238	<u>59.5</u>

 SCORE BY PERIODS:
 1st
 2nd
 Total

 SAN DIEGO STATE
 102
 96
 - 198

 OPPONENTS
 112
 126
 - 238

PAYCOM WOODEN LEGACY

Record: 1-1

							TOTAL			3-PTS						REBO	UNDS									
No.	Player	GP (3S	Min	Avg	FG	FGA	Pct	3FG	FGA	Pct	FT	FTA	Pct	Off	Def	Tot	Avg	PF	FO	Α	TO	Blk	Stl	Pts	Avg
05	BUTLER, Lamont	2	2	55	27.5	10	20	.500	4	6	.667	1	2	.500	0	5	5	2.5	5	0	4	1	0	4	25	12.5
03	BRADLEY, Matt	2	2	56	28.0	8	23	.348	1	9	.111	4	6	.667	0	11	-11	5.5	6	0	5	5	1	0	21	10.5
04	PULLIAM, Trey	2	2	69	34.5	7	19	.368	2	5	.400	2	6	.333	0	4	4	2.0	6	0	9	4	1	4	18	9.0
33	AROP, Aguek	2	0	35	17.5	6	10	.600	1	1	1.000	0	3	.000	5	4	9	4.5	4	0	0	1	0	3	13	6.5
31	MENSAH, Nathan	2	2	50	25.0	5	11_	.455	0	0	.000	2	5	.400	3	10	13	6.5	4	0	0	2	7	2	12	6.0
00	JOHNSON, Keshad	2	2	42	21.0	4	7	.571	0	1	.000	3	6	.500	1	6	7	3.5	3	0	1	1	0	0	11	5.5
02	SEIKO, Adam	1	0	10	10.0	2	2	1.000	1	1	1.000	0	0	.000	0	2	2	2.0	1	0	0	0	0	1	5	5.0
22	DIABATE, Tahirou	2	0	13	6.5	4	7	.571	0	0	.000	0	0	.000	2	2	4	2.0	3	0	0	2	0	0	8	4.0
10	DINWIDDIE, Keith	2	0	38	19.0	1	8	.125	1	5	.200	0	0	.000	0	0	0	0.0	4	0	1	2	0	0	3	1.5
23	TOMAIC, Joshua	2	0	18	9.0	0	6	.000	0	4	.000	0	0	.000	0	1	1	0.5	1	0	1	0	1	0	0	0.0
21	BARNETT, Jared	1	0	1	1.0	0	1	.000	0	0	.000	0	0	.000	0	0	0	0.0	0	0	0	0	0	0	0	0.0
14	ALGER, Cade	1	0	1	1.0	0	0	.000	0	0	.000	0	0	.000	0	0	0	0.0	0	0	0	0	0	1	0	0.0
20	BAKER-MAZARA, Chad	2	0	12	6.0	0	2	.000	0	1	.000	0	0	.000	0	1	1	0.5	1	0	0	0	0	0	0	0.0
	TEAM														10	5	15	7.5	0			0			0	
SAN	DIEGO STATE	2				47	116	.405	10	33	.303	12	28	.429	21	51	72	36.0	38	0	21	18	10	15	116	58.0
OPP	ONENTS	2				44	114	.386	8	34	.235	18	36	.500	27	60	87	43.5	37	2	16	23	13	9	114	57.0

 SCORE BY PERIODS:
 1st
 2nd
 Total

 SAN DIEGO STATE
 55
 61
 - 116

 OPPONENTS
 54
 60
 - 114

JERRY COLANGELO CLASSIC

Record: 1-0 (Neutral: 1-0)

							TOTAL			3-PTS						REBO	UNDS									
No.	Player	GP G	S M	in	Avg	FG	FGA	Pct	3FG	FGA	Pct	FT	FTA	Pct	Off	Def	Tot	Avg	PF	FO	Α	TO	Blk	Stl	Pts	Avg
04	PULLIAM, Trey	1	1	36	36.0	6	- 11	.545	1	1	1.000	2	2	1.000	0	1	1	1.0	3	0	6	4	0	1	15	15.0
03	BRADLEY, Matt	1	1	36	36.0	5	14	.357	0	3	.000	4	4	1.000	1	1	2	2.0	1	0	2	3	0	2	14	14.0
02	SEIKO, Adam	1	1	32	32.0	4	4	1.000	4	4	1.000	0	1_	.000	0	2	2	2.0	2	0	1	1	0	0	12	12.0
00	JOHNSON, Keshad	1	1	30	30.0	2	3	.667	0	0	.000	2	3	.667	0	2	2	2.0	0	0	0	1	0	2	6	6.0
31	MENSAH, Nathan	1	1	29	29.0	2	10	.200	0	0	.000	1	2	.500	5	8	13	13.0	3	0	0	2	3	2	5	5.0
23	TOMAIC, Joshua	1	0	8	8.0	1	1	1.000	1	1	1.000	0	0	.000	0	0	0	0.0	3	0	0	1	0	1	3	3.0
33	AROP, Aguek	1	0	12	12.0	1	5	.200	0	0	.000	1	2	.500	3	2	5	5.0	1	0	1	2	0	2	3	3.0
20	BAKER-MAZARA, Chad	1	0	8	8.0	1	2	.500	1	1	1.000	0	0	.000	0	1	1	1.0	2	0	0	0	0	0	3	3.0
10	DINWIDDIE Jr., Keith	1	0	9	9.0	1	4	.250	0	0	.000	0	0	.000	0	2	2	2.0	1	0	0	0	0	0	2	2.0
	TEAM														2	5	7	7.0	0			0			0	
SAN	DIEGO STATE	1				23	54	.426	7	10	.700	10	14	.714	- 11	24	35	35.0	16	0	10	14	3	10	63	63.0
<u>OPP</u>	ONENTS	1_				19	52	.365	5	20	.250	10	14	.714	10	23	33	33.0	17	0	6	14	3	7	53	<u>53.0</u>

 SCORE BY PERIODS:
 1st
 2nd
 Total

 SAN DIEGO STATE
 26
 37
 -63

 OPPONENTS
 25
 28
 -53

TEAM GAME-BY-GAME

Opponent	Site/Date	FG-FGA	Pct	3P-3PA	Pct	FT-FTA	Pct	Off-Def	Tot	PF	AT	TO	ST	BS	1st-2nd	Pts
at SDSU UC Riverside	H 11/25	23-49 20-51	.469 .392	2-11 6-22	.182 .273	18-29 7-9	.621 .778	7-27 3-23	34 26	14 21	7 12	12 15	8	4	40-26 30-23	66 53
(rv/) SDSU	A	26-61	.393	3-22	.136	9-19	.474	13-25	38	23	9	11	6	1	30-30	60
at (rv/) Brigham Young	11/12	22-57	.386	4-18	.222	18-23	.783	13-29	42	18	12	11	1	4	32-34	66
at SDSU	H	20-51	.392	6-21	.286	19-28	.679	10-27	37	17	11	11	8	3	28-37	65
Arizona State	11/18	22-59	.373	6-28	.214	13-18	.722	9-22	31	20	13	11		4	30-33	63
at SDSU	H	16-46	.348	6-15	.400	30-34	.882	11-23	34	18	13	17	4	5	31-37	68
UT Arlington	11/20	25-65	.385	5-14	.357	7-13	.538	17-17	34	26	10	13	6	5	28-34	62
SDSU	N	29-60	.483	7-16	.438	8-17	.471	11-28	39	17	14	12	10	7	40-33	73
vs. Georgetown	11/25	20-57	.351	4-20	.200	11-18	.667	12-26	38	21	6	15	5	6	32-24	56
SDSU	N	18-56	.321	3-17	.176	4-11	.364	10-23	33	21	7	6	5	3	15-28	43
vs. (24/25) Southern California	n 11/26	24-57	.421	4-14	.286	6-18	.333	15-34	49	16	10	8	4	7	22-36	58
at SDSU	H	26-60	.443	7-21	.333	13-16	.831	8-30	38	22	15	14	13	8	35-37	72
Long Beach State	11/30	18-55	.327	0-11	.000	11-22	.500	11-25	36	15	6	19	4	2	21-26	47
SDSU	A	22-56	.393	6-23	.261	8-12	.667	9-24	33	13	6	16	6	4	34-24	58
at (24/24) Michigan	12/4	28-60	.467	11-20	.550	5-11	.455	10-26	36	14	13	13	9	3	36-36	72
at SDSU	H	24-53	.453	8-18	.444	10-14	.714	9-24	33	12	15	16	11	5	32-34	66
Cal State Fullerton	12/8	21-54	.389	7-22	.318	7-10	.700	10-19	29	19	10	16	8	0	22-34	56
SDSU	N	23-54	.426	7-10	.700	10-14	.714	11-24	35	16	10	14	10	3	26-37	63
vs. (/rv) Saint Mary's	12/17	19-52	.365	2-50	.250	10-14	.714	10-23	33	17	6	14	3	3	25-28	53
at SDSU	H	33-61	.541	9-19	.474	3-7	.429	8-25	33	8	23	9	8	6	45-33	78
UC San Diego	12/22	20-51	.392	9-22	.409	8-9	.889	7-22	29	11	13	18		1	30-27	57
SDSU	A	22-65	.338	3-15	.200	15-24	.625	19-36	55	18	6	10	7	7	35-27	62
at UNLV	1/1	19-64	.297	7-28	.250	10-16	.625	14-28	42	21	12	12	4	7	32-23	55
at SDSU	H	28-58	.483	8-17	.471	15-20	.750	14-24	38	24	14	15	11	8	36-43	79
(20/19) Colorado State	1/8	12-43	.279	3-20	.150	22-26	.846	7-14	21	19	5	17	9	5	32-17	49
at (rv/rv) SDSU	H	16-57	.281	4-19	.211	1-5	.200	9-24	33	15	9	12	3	7	23-14	37
(/rv) Boise State	1/22	14-45	.311	5-16	.313	9-11	.818	6-33	39	10	5	16	4	5	22-20	42

INDIVIDUAL GAME-BY-GAME (POINTS/REBOUNDS/ASSISTS)

	0 Keshad	2 Adam	3 Matt	4 Trey	5 Lamont	10 Keith	14 Cade	20 Chad	21 Jared	22 Tahirov	23 Joshua	24 Tyler	31 Nathan	33 Aguek	42 Triston	
Opponent	Johnson	Seiko	Bradley	Pulliam	Butler	Dinwiddie	Alger	Baker-Mazara	Barnett	Diabate	Tomaić	Broughton	Mensah	Arop	Broughton	
UC RIVERSIDE	4/2/0	0/4/1	23/2/1	15/4/1	5/1/1	0/0/0	CD	6/6/0	CD	1/2/0	4/1/1	CD	8/10/2	CD	CD	
at (rv/) Brigham Young	3/6/0	5/3/1	8/3/2	12/3/4	4/1/0	3/0/1	CD	2/1/0	CD	1/3/0	0/3/0	DNT	18/8/0	4/3/1	DNT	
ARIZONA STATE	10/3/2	6/1/0	12/8/1	4/6/4	14/3/3	2/0/0	CD	4/2/0	CD	0/0/0	3/1/0	CD	10/9/1	0/2/0	CD	
UT ARLINGTON	8/7/3	2/1/0	15/6/3	11/1/2	9/4/3	3/2/0	CD	2/0/1	CD	CD	9/4/0	CD	9/4/1	CD	CD	
vs. Georgetown#	8/4/0	5/2/0	18/7/3	7/1/8	16/2/3	3/0/0	0/0/0	0/1/0	0/0/0	8/3/0	0/1/0	DNT	4/6/0	4/3/0	DNT	
vs. (24/25) Southern California#	3/3/1	INJ	3/4/2	11/3/1	9/3/1	0/0/1	CD	0/0/0	CD	0/1/0	0/0/1	DNT	8/7/0	9/6/0	DNT	
LONG BEACH STATE	8/3/1	INJ	12/7/2	16/1/5	11/1/3	12/2/1	0/0/0	7/2/1	0/0/0	3/4/0	0/1/0	0/1/0	0/11/2	3/1/0	0/0/0	
at (24/24) Michigan	5/7/0	3/2/1	22/4/2	7/5/2	INJ	8/2/0	CD	7/1/0	CD	INJ	2/2/1	DNT	4/5/0	0/4/0	DNT	
CAL STATE FULLERTON	2/2/3	11/3/1	22/2/3	15/7/3	INJ	0/1/0	CD	5/3/2	CD	INJ	5/4/1	CD	6/9/2	INJ	CD	
vs. (/rv) Saint Mary's^	6/2/0	12/2/1	14/2/2	15/1/6	INJ	2/2/0	CD	3/1/0	DNT	CD	3/0/0	DNT	5/13/0	3/5/1	DNT	
UC SAN DIEGO	13/7/4	11/1/2	13/5/6	4/2/7	INJ	5/1/1	0/0/0	6/0/2	0/0/0	2/1/0	2/3/1	0/1/0	19/9/0	3/0/0	CD	
SAN DIEGO CHRISTIAN			Cance	led - due to	COVID-19-	related conce	rns within	the San Diego	Christian	men's baske	tball progr	am				
at UNLV*	10/11/0	4/7/3	17/7/0	INJ	INJ	1/2/2	CD	11/5/0	0/0/0	0/4/0	0/0/0	CD	10/7/1	9/8/0	CD	
FRESNO STATE*			Postpo	oned - due t	o COVID-19	related conc	erns withi	in the Fresno S	tate men's	basketball p	rogram					
(20/19) COLORADO STATE*	10/3/1	INJ	26/7/0	2/2/4	11/6/3	6/0/1	0/1/0	14/2/2	0/1/0	0/2/0	INJ	INJ	0/3/0	10/8/3	INJ	
at Wyoming*			Postpo	oned - due t	o COVID-19	related conc	erns withi	in the Wyomin	g men's bo	sketball pro	gram					
at New Mexico*			Postpo	oned - due t	o COVID-19	-related conc	erns withi	in the San Dieg	jo State m	en's basketb	all progran	1				
BOISE STATE*	0/5/0	3/2/1	7/6/2	4/0/1	10/2/3	0/2/0	CD	INJ	CD	2/1/0	0/1/0	CD	10/9/0	1/2/2	CD	
UNLV*																
at Utah State*																
NEW MEXICO*																
at Colorado State*																
at San Jose State*																
AIR FORCE*																
UTAH STATE*																
at Fresno State*																
at Boise State*																
SAN JOSE STATE*																
TBD*																
at Nevada*																

Red indicates players started. CD — Did Not Play-Coach's Decision. DND - Did Not Dress. DNT - Did Not Travel. INJ — Did Not Play-Injured. SUSP - Suspension. Caps denotes home game. # - Anaheim Arena (Anaheim, Calif.). ^ - Footprint Center, (Phoenix, Ariz.).
* - Mountain West Game. ` - Mountain West Men's Basketball Championship (Thomas & Mack Center; Las Vegas, Nevada).

STARTING LINEUPS

F	F	G	G	G	W-L	Record As SDSU Starter	Season	Career*
Johnson	Mensah	Seiko	Bradley	Pulliam	4-2	Matt Bradley	10-4	10-4
Johnson	Mensah	Butler	Bradley	,	5-2	Lamont Butler	5-2	7-2
Johnson Mensah	Seiko	Bradley	Dinwiddie Jr.	1-0	Keith Dinwiddie Jr.	1-0	1-0	
				Keshad Johnson	10-4	10-4		
						Nathan Mensah	10-4	61-16
						Trey Pulliam	9-4	32-9
						Adam Seiko	5-2	9-5

^{* -} Aztec career

INDIVIDUAL SUPERLATIVES

Category	San Diego State	Opponent
Points Scored	26, Matt Bradley vs. Colorado State (1-8-22)	23, Hunter Dickinson, Michigan (12-4-21)
Field Goals	10, Matt Bradley vs. Colorado State (1-8-22)	10, Hunter Dickinson, Michigan (12-4-21)
Field Goals Attempted	18, Matt Bradley at UNLV (1-1-22), vs. Cal State Fullerton (12-8-21)	19, Bryce Hamilton, UNLV (1-1-22); Isaiah Mobley, USC (11-26-21)
Highest FG Percentage (min. 5 made)	.857 (6-7), Nathan Mensah at Brigham Young (11-12-21)	.700 (7-10), Kimani Lawrence, Arizona State (11-18-21)
Highest FG Percentage (min. 10 made)	.588 (10-17), Matt Bradley vs. Colorado State (1-8-22)	.625 (10-16), Hunter Dickinson, Michigan (12-4-21)
3-Point Field Goals Made	4 - two times last Matt Bradley vs. Colorado State (1-8-22)	6, Jake Kosakowski, UC San Diego (12-22-21)
3-Point Field Goals Attempted	7, Matt Bradley at UNLV (1-1-22); Keith Dinwiddie Jr. vs. LBSU (11-30-21)	12, Marreon Jackson, Arizona State (11-18-21)
3-Point Field Goal Percentage (min. 4 made)	100.0 (4-4), Adam Seiko vs. Saint Mary's (12-17-21)	.800 (4-5) Caleb Houstan, Michigan (12-4-21)
3-Point Field Goal Percentage (min. 5 made)		.667 (6-9) Jake Kosakowski, UC San Diego (12-22-21)
Free Throws	7, Matt Bradley two times, last: vs. UT Arlington (11-20-21)	8 - three times, last: Tyson Degenhart vs. Boise State (1-22-22)
Free Throws Attempted	12, Nathan Mensah at Brigham Young (11-12-21)	10, David Roddy, Colorado State (1-8-22)
Free Throw Percentage (min. 7 made)	100.0 (7-7), Matt Bradley vs. UT Arlington (11-20-21)	100.0 (8-8); three times; last: Tyson Degenhart vs. Boise State (1-22-22)
Free Throw Percentage (min. 10 made)		
Offensive Rebounds	5 - four times; last Aguek Arop vs. Colorado State (1-8-22)	5 - three times; last: Montez Young Jr., UT Arlington (11-20-21)
Defensive Rebounds	9 - two times; last Nahan Mensah vs. Long Beach State (11-30-21)	9, Isaiah Mobley, Southern California (11-26-21)
Total Rebounds	13, Nathan Mensah vs. Saint Mary's (12-17-21)	12 - three times; last:Royce Hamm Jr., UNLV (1-1-22)
Assists	8, Trey Pulliam vs. Georgetown (11-25-21)	7, Marreon Jackson, Arizona State (11-18-21)
Blocked Shots	4, Nathan Mensah at UNLV (1-1-22), vs. Georgetown (11-25-21)	4, Kaodirichi Alobundu-Ehiogu, UT Arlington (11-20-21)
Steals	4 - three times, last Lamont Butler vs. Colorado State (1-8-22)	4, Augustas Marciulionis, Saint Mary's (12-17-21)
Minutes Played	38:06, Adam Seiko at UNLV (1-1-22)	39:07, Hunter Dickinson, Michigan (12-4-21)

TEAM SUPERLATIVES

SDSU High	SDSU Low	Category	Opponent High	Opponent Low
79, Colorado State (1-8-22)	37, Boise State (1-22-22)	Points Scored	72, at Michigan (12-4-21)	42, Boise State (1-22-22)
33, UC San Diego (12-22-21)	16, Boise State (1-22-22); UT Arlington (11-2	0-21) Field Goals	28, at Michigan (12-4-21)	12, Colorado State (1-8-22)
65, at UNLV (1-1-22)	46, UT Arlington (11-20-21)	Field Goals Attempted	65, UT Arlington (11-20-21)	43, Colorado State (1-8-22)
.541, UC San Diego (12-22-21)	.281, Boise State (1-22-22)	FG Percentage	.467, at Michigan (12-4-21)	.279, Colorado State (1-8-22)
9, UC San Diego (12-22-21)	2, UC Riverside (11-9-21)	3-Point Field Goals Made	11, at Michigan (12-4-21)	0, Long Beach State (11-30-21)
23, Michigan (12-4-21)	10, vs. Saint Mary's (12-17-21)	3-Point Field Goals Attempted	28, two times; last: at UNLV (1-1-22)	11, Long Beach State (11-30-21)
.700, vs. Saint Mary's (12-17-21)	.136, at Brigham Young (11-12-21)	3-Point Field Goal Percentage	.550, at Michigan (12-4-21)	.000, Long Beach State (11-30-21)
30, UT Arlington (11-20-21)	1, Boise State (1-22-22)	Free Throws Made	22, Colorado State (1-8-22)	5, at Michigan (12-4-21)
34, UT Arlington (11-20-21)	5, Boise State (1-22-22)	Free Throws Attempted	20, Colorado State (1-8-22)	9 - two times; last, UC San Diego (12-22-21)
.882, UT Arlington (11-20-21)	.200, Boise State (1-22-22)	Free Throw Percentage	.889, UC San Diego (12-22-21)	.333, vs. Southern California (11-26-21)
19, at UNLV (1-1-22)	7, UC Riverside (11-9-21)	Offensive Rebounds	17, UT Arlington (11-20-21)	3, UC Riverside (11-9-21)
36, at UNLV (1-1-22)	23 - two times; last: Southern California (11-26-2) Defensive Rebounds	34, vs. Southern California (11-26-21)	14, Colorado State (1-8-22)
55, at UNLV (1-1-22)	33 - five times; last: Boise State (1-22-22)	Total Rebounds	49, vs. Southern California (11-26-21)	21, Colorado State (1-8-22)
24, Colorado State (1-8-22)	8, UC San Diego (12-22-21)	Fouls	26, UT Arlington (11-20-21)	10, Boise State (1-22-22)
1, Brigham Young (11-12-21)	0 - 13 times; last: Boise State (1-22-22)	Fouled Out	2 - two times; last, Georgetown (11-25-21)	0 - 10 times; last: Boise State (1-22-22)
23, UC San Diego (12-22-21)	6 - 2times; last: at UNLV (1-1-22)	Assists	13 - three times; last, UC San Diego (12-22-21)	5, Boise State (1-22-22); Colorado State (1-8-22)
17, UT Arlington (11-20-21)	6, vs. Southern California (11-26-21)	Turnovers	19, Long Beach State (11-30-21)	8, at Southern California (11-26-21)
8 - three times; last, Colorado State (1-8-22)	1, at Brigham Young (11-12-21)	Blocked Shots	7 - two times; last: at UNLV (1-1-22)	0, two times; last: CSUF (12-8-21)
13, Long Beach State (11-30-21)	4 - two times; last: UT Arlington (11-20-21)	Steals	9, at Michigan (12-4-21)	1, at Brigham Young (11-12-21)
	, ,		, <u> </u>	, v
45 (1st), UC San Diego (12-22-21)	14 (2nd), Boise State (1-22-22)	Points/Half	36 - three times; last: (2nd), at Michigan (12-4-21)	17 (2nd), Colorado State (1-8-22)
.576 (1st), UC San Diego (12-22-21)	.231 (1st), vs. Southern California (11-26-21)	FG Percentage/Half	.519 (2nd), vs. Southern California (11-26-21)	.238 (2nd), Colorado State (1-8-22)
5, Colorado State (1-8-22))	1 - two times; last, at Michigan (12-4-21)	Double-Figure Scorers	3 - four times; last, UC San Diego (12-22-21)	0, Long Beach State (11-30-21)
+17, Colorado State (1-8-22)	-16, vs. Southern California (11-26-21)	Rebound Margin	+16, vs. Southern California (11-26-21)	-17, Colorado State (1-8-22)
+15, UC San Diego (12-22-21)	-7, vs. Southern California (11-26-21)	Halftime Scoring Margin	+7, vs. Southern California (11-26-21)	-15, UC San Diego (12-22-21)

BIGGEST LEADS/TIME IN LEAD/SPECIALTY STATISTICS

				SDSU Big	Opp Big			SDSU in	Opp in		Pa	int	Off	TOs	2nd	Ch.	Ве	nch
Date	Opponent	SDS	SU Result	Lead	Lead	Ties	LC	Lead	Lead	Tied	SD	Орр	SD	Орр	SD	Орр	SD	Орр
Nov. 9	UC RIVERSIDE	W	66-53	13	5	5	6	! 30:29	5:49	3:42	24	22	17	11	12	5	16	11
Nov. 12	at Brigham Young	L	60-66	3	6	10	5	4:02	27:28	8:30	28	32	8	13	10	17	14	19
Nov. 18	ARIZONA STATE	W	65-63	7	9	6	10	23:48	13:06	3:06	28	24	17	8	7	16	15	9
Nov. 20	UT ARLINGTON	W	68-62	10	5	4	2	! 31:10	6:41	2:09	16	28	14	20	11	13	16	25
Nov. 25	vs. Georgetown#	W	73-56	18	4	6	4	! 29:03	5:17	5:40	32	22	18	8	14	10	20	5
Nov. 26	vs. Southern California#	L	43-58	6	17	1	3	11:28	27:58	0:34	26	32	6	6	7	18	9	4
Nov. 30	LONG BEACH STATE	W	72-47	28	1	4	6	! 36:08	2:50	1:02	24	32	11	11	10	10	25	20
Dec. 4	at Michigan (D)	L	58-72	3	21	3	7	5:12	31:03	3:45	22	30	10	15	7	12	17	16
Dec. 8	CAL STATE FULLERTON	W	66-56	14	0	3	0	! 38:30	0:00	1:30	22	20	21	9	5	6	10	18
Dec. 17	vs. Saint Mary's@	W	63-53	11	5	8	5	! 27:12	6:42	6:06	30	28	7	14	12	11	11	16
Dec. 22	UC SAN DIEGO	W	78-57	27	0	0	0	! 39:40	0:00	0:20	36	22	21	11	7	2	18	21
Jan. 1	at UNLV* (D)	W	62-55	10	7	3	5	23:05	15:23	1:32	30	16	10	5	16	5	20	9
Jan. 8	COLORADO STATE* (D)	W	79-49	30	3	6	6	! 30:24	3:42	5:54	34	14	22	9	15	8	30	11
Jan. 22	BOISE STATE	L	37-42	2	11	4	4	4:26	31:16	4:18	20	16	17	11	6	5	6	3

Caps denotes home game. ! - Game in which San Diego State never trailed in the second half. D - Game what was played during the day. # - Paycom Wooden Legacy. @ - Footprint Center (Phoenix, Ariz.). * — Mountain West Game. `- Mountain West Men's Basketball Championship (Thomas & Mack Center; Las Vegas, Nevada).

LARGEST SAN DIEGO STATE RUNS (all runs of at least 10-0)

Date	Opponent	Run	H Tin	ne Elapsed	SDSU First Scored	Opponent Scored	SDSU FGM-A	SDSU 3FG-A	SDSU FTM-A	Opp. FGM-A	Opp. 3FG-A	Opp. FTM-A	San Diego State Points Bv:
Nov. 18	ARIZONA STATE	12-0	2nd	3:43	16:32	12:49	4-5	2-2	2-4	0-4	0-1	0-0	Butler 6, Seiko 3, Mensah 2, Pulliam 1
Nov. 25	vs. Georgetown#	10-0	2nd	1:45	16:43	14:58	4-6	2-2	0-0	0-1	0-0	0-0	Butler 8, Arop 2
Nov. 30	LONG BEACH STATE	11-0	1st	6:48	13:28	6:40	4-11	1-4	2-2	0-7	0-2	0-0	Pulliam 4, Butler 3, Dinwiddie Jr. 2, Baker-Mazara 2
Dec. 17	vs. Saint Mary's@	11-0	1st	5:12	13:50	8:38	5-11	1-1	0-0	0-5	0-3	0-2	Tomaic, 3, Arop 2, Dinwiddie Jr. 2, Mensah 2, Pulliam 2
Dec. 22	UC SAN DIEGO	10-0	1st	3:02	4:07	1:05	4-6	1-1	1-1	0-2	0-1	0-0	Bradley 3, Mensah 3, Johnson 2, Tomaic 2
Dec. 22	UC SAN DIEGO	14-0	2nd	7:53	11:36	3:43	5-12	2-5	2-4	0-6	0-0	0-0	Bradley 5, Pulliam 4, Arop 3, Mensah 2
Jan. 8	COLORADO STATE* (D)	10-0	2nd	4:57	18:02	13:05	4-4	2-2	0-0	0-4	0-4	0-0	Bradley 8, Butler 2
Jan. 8	COLORADO STATE* (D)	14-0	2nd	4:16	4:16	N/A	5-7	2-2	2-2	0-4	0-3	0-0	Baker-Mazara 7, Dinwiddie 3, Bradley 2, Johnson 2
Jan. 22	BOISE STATE*	13-0	2nd	8:44	9:48	1:04	6-11	1-3	0-2	0-6	0-2	0-1	Butler 5, Bradley 4, Mensah 4

Caps denotes home game. D - Game what was played during the day. # - Paycom Wooden Legacy. @ - Footprint Center (Phoenix, Ariz.). * — Mountain West Game. ` - Mountain West Men's Basketball Championship (Thomas & Mack Center; Las Vegas, Nevada).

LEADS AND DEFICITS	SEASON	MOUNTAIN WEST GAME	
SDSU Biggest Halftime Lead	15, vs. UC San Diego (12-22-21)	4, vs. Colorado State (1-8-22)	
SDSU Biggest Halftime Lead Lost	1, vs. Boise State (1-22-22)	1, vs. Boise State (1-22-22)	
SDSU Biggest Halftime Lead Lost in a Loss	1, vs. Boise State (1-22-22)	1, vs. Boise State (1-22-22)	
SDSU Biggest Halftime Deficit	7, vs. Southern California (11-26-21)	none	
SDSU Biggest Halftime Deficit Overcome	2, vs. Arizona State (11-18-21)	none	
SDSU Biggest Halftime Deficit Overcome for Victory	2, vs. Arizona State (11-18-21)	none	
SDSU Biggest Lead	30, vs. Colorado State (1-8-22)	30, vs. Colorado State (1-8-22)	
SDSU Biggest Lead Lost	7, vs. Arizona State (11-18-21)	2, vs. Boise State (1-22-22)	
SDSU Biggest Lead Lost in a Loss	6, vs. Southern California (11-26-21)	2, vs. Boise State (1-22-22)	
SDSU Biggest Deficit	21, at Michigan (12-4-21)	11, vs. Boise State (1-22-22)	
SDSU Biggest Deficit Overcome	11, vs. Boise State (1-22-22)	11, vs. Boise State (1-22-22)	
SDSU Biggest Deficit Overcome in a Victory	9, vs. Arizona State (11-18-21)	7 at UNLV (1-1-22)	

MISCELLANEOUS STATISTICS

	SDSU Team	Leader		Games With	- Games With							
SEASON	Points	Rebounds	Assists	10+ Pts	20+Pts	30+Pts	10+Rebs	10+Ast	Point/Reb.	Point/Ast.		
Cade Alger												
Aguek Arop		1										
Chad Baker-Mazara				2								
Jared Barnett												
Matt Bradley	7	1	4	11	4							
Triston Broughton												
Tyler Broughton												
Lamont Butler	2		2	5								
Tahirou Diabate												
Keith Dinwiddie Jr.				1								
Demarshay Johnson Jr.												
Keshad Johnson		3	2	4			1		1			
Jaedon LeDee												
Nathan Mensah	3	9	1	5			3					
Trey Pulliam	3		9	7								
Adam Seiko			1	3								
Joshua Tomaić		•			·	·						
Max Wilson	-			-			-	-	-			

CAREER	SDSU Team	Leader		Games With	- Games With							
CAREER	Points	Rebounds	Assists	10+ Pts	20+Pts	30+Pts	10+Rebs	10+Ast	Point/Reb.	Point/Ast		
Cade Alger												
Aguek Arop		3	3	4								
Chad Baker-Mazara				7	2							
Jared Barnett												
Matt Bradley	7	1	4	82	27		3		3			
Triston Broughton												
Tyler Broughton												
Lamont Butler	2		2	10								
Tahirou Diabate				26	1		5		3			
Keith Dinwiddie Jr.				2								
Demarshay Johnson Jr.												
Keshad Johnson		3	2	6			1		1			
Jaedon LeDee												
Nathan Mensah	4	28	1	25			12		5			
Trey Pulliam	3	1	29	15								
Adam Seiko			1	6								
Joshua Tomaić			1	3								
May Wilson												

SEASON BESTS

DUNKS	Season	Gm. High
Keshad Johnson	15	4
Nathan Mensah	9	2
Chad Baker-Mazara		2
Aguek Arop	3	2
Tahirou Diabate		3
Lamont Butler		2
Matt Bradley	1	1
TOTAL	39	5
TOP SCORING PERFORMANCES		
Matt Bradley vs. Colorado State* (1-8-22)		26
Matt Bradley vs. UC Riverside (11-9-21)		23
Matt Bradley vs. Cal State Fulleron (12-8-21)		22
Matt Bradley at Michigan (12-4-21)		22
Nathan Mensah vs. UC San Diego (12-22-21)		19
Matt Bradley vs. Georgetown (22-25-21)		18
Nathan Mensah at Brigham Young (11-12-21)		18
Matt Bradley at UNLV* (1-1-22)		17
Trey Pulliam vs. Long Beach State (11-30-21)		
Lamont Butler vs. Georgetown (11-25-21)		16
Trey Pulliam vs. Saint Mary's (12-17-21)		15
Trey Pulliam vs. Cal State Fulleron (12-8-21)		15
Matt Bradley vs. UT Arlington (11-20-21)		
Trey Pulliam vs. UC Riverside (11-9-21)		15
Chad Baker-Mazara vs. Colorado State* (1-8-22)		14
Matt Bradley vs. Saint Mary's (12-17-21)		14
•		

4
3
3
3
1
1
0
9
9
9
9
8
8
8
8
8
7
6
6
5
_

dam Seiko vs. Saint Mary's (12-17-21)	4
latt Bradley vs. UC San Diego (12-22-21)	3
dam Seiko vs. UC San Diego (12-22-21)	
dam Seiko vs. Cal State Fulleron (12-8-21)	
amont Butler vs. Georgetown (11-25-21)	
OP STEALS PERFORMANCES	
amont Butler vs. Colorado State*(1-8-22)	4
guek Arop at UNLV* (1-1-22)	4
rey Pulliam vs. Cal State Fulleron (12-8-21)	4
guek Arop vs. Boise State* (1-22-22)	
amont Butler vs. Long Beach State (11-30-21)	3
rey Pulliam vs. Georgetown (11-25-21)	
amont Butler vs. Georgetown (11-25-21)	3
amont Butler vs. UT Arlington (11-20-21)	3
-	
SAMES MISSED	
amont Butler	5
ahirou Diabate	2
dam Seiko	3
guek Arop	1
had Baker-Mazara	1
d D	1

15

Trey Pulliam ... Joshua Tomaic

TOTAL

#0 • KESHAD JOHNSON

	Season	Career
Points	13 vs. UC San Diego, 12-22-21	15 vs. Wyoming*, 1-30-21
Rebounds	11 at UNLV*, 1-1-22	13 vs. San Jose State*, 2-8-21
Assists	4 vs. UC San Diego, 12-22-21	4 vs. UC San Diego, 12-22-21
Steals	2 - 2x; last: vs. Saint Mary's, 12-17-21	3 vs. Texas Southern, 11-5-19
Blocked Shots	1 - 6x; last: vs. Colorado St.*, 1-8-22	2 vs. Saint Mary's, 12-22-20
Minutes	30:24 vs. Saint Mary's, 12-17-21	30:24 vs. Saint Mary's, 12-17-21
10+ Scoring Games	4 times (4-0)	6 times (6-0)
10+ Rebounding Games	1 time (1-0)	3 times (3-0)
Double-Doubles	1 time (1-0)	1 time (1-0)

#2 • ADAM SEIKO

	Season	Career
Points	12 vs. Saint Mary's, 12-17-21	14 at Air Force*, 1-22-21
Rebounds	7 at UNLV*, 1-1-22	7 at UNLV*, 1-1-22
Assists	3 at UNLV*, 1-1-22	5 - 2x; last: vs. San Jose State*, 2-8-21
Steals	2 vs. Cal State Fullerton, 12-8-21	3 vs. Jackson State, 11-27-18
Blocked Shots		1 at New Mexico*, 2-5-19
Minutes	38:06 at UNLV*, 1-1-22	38:06 at UNLV*, 1-1-22
10+ Scoring Games	3 times (3-0)	6 times (5-1)

#3 • MATT BRADLEY

	Season	Career
Points	26 vs. Colorado State*, 1-8-22	29 vs. Colorado~, 2-13-21
Rebounds	8 vs. Arizona State, 11-18-21	10 - 3x; last at Arizona State~, 1-28-21
Assists	6 vs. UC San Diego, 12-22-21	6 - 4x; last: vs. UC San Diego, 12-22-21
Steals	2 - 6x, last: vs. Colorado St.*, 1-8-22	4 vs. Colorado~, 2-13-21
Blocked Shots	1 - 2x; last vs. Georgetown, 11-25-21	2 - 2x; last: vs. San Francisco~, 12-5-18
Minutes	36:11 vs. Saint Mary's, 12-17-21	42 vs. Washington~, 1-11-20
20+ Scoring Games	4 times (3-1)	27 times (12-15)
10+ Scoring Games	11 times (10-1)	82 times (35-47)

#4 • TREY PULLIAM

	Season	Career
Points	16 vs. Long Beach State, 11-30-21	18 - 3x; last vs. Boise State*, 2-25-21
Rebounds	7 vs. Cal State Fullerton, 12-8-21	7 vs. Cal State Fullerton, 12-8-21
Assists	8 vs. Georgetown, 11-25-21	8 - 2x; last vs. Georgetown, 11-25-21
Steals	4 vs. Cal State Fullerton, 12-8-21	4 - 2x; last vs. Cal State Fullerton, 12-8-21
Blocked Shots	1 - 2x; last vs. CSUF, 12-8-21	1 - 3x; last vs. Georgetown, 11-25-21
Minutes	37:25 at Michigan, 12-4-21	37:25 at Michigan, 12-4-21
10+ Scoring Games	7 times (5-2)	15 times (13-2)

#5 • LAMONT BUTLER

	Season	Career
Points	16 vs. Georgetown, 11-25-21	16 vs. Georgetown, 11-25-21
Rebounds	6 vs. Colorado State*, 1-8-22	6 vs. Colorado State*, 1-8-22
Assists	3 - 4x; last vs. Boise State*, 1-22-22	6 vs. Wyoming*, 1-28-21
Steals	4 vs. Colorado State*, 1-8-22	5 at Utah State*, 1-16-21
Blocked Shots	1 - 3x, last: vs. Boise State*, 1-22-22	1 - 3x; last: vs. Boise State*, 1-22-22
Minutes	34:50 vs. Southern California, 11-26-21	34:50 vs. Southern California, 11-26-21
10+ Scoring Games	5 times (4-1)	10 times (8-2)

#10 • KEITH DINWIDDIE JR.

	Season	Career
Points	12 vs. Long Beach State, 11-30-21	13 at Air Force*, 1-22-21
Rebounds	2 - 6x; last: vs. Boise State*, 1-22-22	2 - 6x; last: vs. Boise State*, 1-22-22
Assists	2 at UNLV*, 1-1-22	2 - 2x; last: at UNLV*, 1-1-22
Steals	1 - 4x; last at Michigan, 12-4-21	2 at Air Force*, 1-24-21
Blocked Shots		
Minutes	21:03 vs. Long Beach State, 11-30-21	21:03 vs. Long Beach State, 11-30-21
10+ Scoring Games	1 time (1-0)	3 times (3-0)

#14 • CADE ALGER

	Season	Career
Points		6 vs. Wyoming*, 1-30-21
Rebounds	1 vs. Colorado State*, 1-8-22	2 at Air Force*, 1-24-21
Assists		
Steals	1 vs. Long Beach State, 11-30-21	1 vs. Long Beach State, 11-30-21
Blocked Shots	·	•
Minutes	2:53 vs. Long Beach State, 11-30-21	4 vs. Saint Katherine, 12-2-20

#20 • CHAD BAKER-MAZARA

	Season	Career
Points	14 vs. Colorado State*, 1-8-22	23 at Fordham#, 1-27-21
Rebounds	6 vs. UC Riverside, 11-9-21	6 - 2x; last vs. UC Riverside, 11-9-21
Assists	2 - 3x; last vs. Colorado St.*, 1-8-22	5 vs. Rhode Island#, 1-20-21
Steals	2 vs. UC San Diego, 12-22-21	3 - 3x; last vs. Richmond#, 3-4-21
Blocked Shots	2 - 3x; last: vs. Colorado St.*, 1-8-22	3 vs. Rhode Island#, 2-27-21
Minutes	20:41 vs. Colorado St.*, 1-8-22	34 vs. Rhode Island#, 1-20-21
10+ Scoring Games	2 times (2-0)	7 times (6-1)

#21 • JARED BARNETT

	Season	Career
Points		2 - 3x; last vs. San Jose State*, 2-8-21
Rebounds	1 vs. Colorado State*, 1-8-22	1 - 3x; last vs. Colorado St.*, 1-8-22
Assists		1 - 6x; last vs. Syracuse, 3-19-21
Steals		1 - 4x; last vs. San Jose State*, 2-8-21
Blocked Shots		
Minutes	2:53 vs. Long Beach State, 11-30-21	4 - 3x; last: at Air Force*, 1-22-21
10+ Scoring Games		·

#22 • TAHIROU DIABATE

	Season	Career
Points	8 vs. Georgetown, 11-25-21	25 at Pepperdine@, 1-25-20
Rebounds	4; 2x; last: at UNLV*, 1-1-22	11 vs. Santa Clara@, 2-15-18
Assists		2 - 2x; last vs. Pacific@, 1-16-20
Steals		4 vs. Ball State@, 12-25-19
Blocked Shots	1 - 5x; last: vs. Boise State*, 1-22-22	4 - 2x; last: at Saint Mary's@, 1-30-20
Minutes	11:19 vs. Georgetown, 11-25-21	38 at Santa Clara@, 1-6-18
20+ Scoring Games	•	1 time (0-1)
10+ Scoring Games		26 times (7-19)
Double-Doubles		3 times (0-3)

#23 • JOSHUA TOMAIC

	Season	Career
Points	9 vs. UT Arlington, 11-20-21	12 vs. San Jose State*, 2-8-21
Rebounds	4 - 2x; last: vs. CSUF, 12-8-21	8 vs. Catholic University+, 12-12-17
Assists	1 - 4x; last: vs. UC San Diego, 12-22-21	3 vs. UC Irvine, 11-27-20
Steals	1 - 3x; last: vs. Boise State*, 1-22-22	3 vs. Pepperdine, 12-6-20
Blocked Shots	3 vs. UC Riverside, 11-9-21	3 vs. UC Riverside, 11-9-21
Minutes	29:20 vs. Cal State Fullerton, 12-8-21	29:20 vs. Cal State Fullerton, 12-8-21
10+ Scoring Games		3 times (2-1)

#31 • NATHAN MENSAH

	Season	Career
Points	19 vs. UC San Diego, 12-22-21	19 vs. UC San Diego, 12-22-21
Rebounds	13 vs. Saint Mary's, 12-17-21	15 at Arizona State, 12-10-20
Assists	2 - 3x; last vs. CSUF, 12-8-21	4 vs. San José State*, 3-2-19
Steals	2 - 4x; last vs. Colorado State*, 1-8-22	3 - 2x; last vs. San Jose State*, 2-8-21
Blocked Shots	4; 2x; last: at UNLV*, 1-1-22	6 vs. Saint Mary's, 12-22-20
Minutes	33:20 vs. Boise State*, 1-22-22	33:20 vs. Boise State*, 1-22-22
10+ Scoring Games	5 times (3-2)	25 times (21-4)
10+ Rebounding Games	3 times (3-0)	12 times (12-0)
Double-Doubles		5 times (5-0)

#33 • AGUEK AROP

	Season	Career
Points	10 vs. Colorado State*, 1-8-22	14, at Air Force*, 1-22-21
Rebounds	8 - 2x; last vs. Colorado State*, 1-8-22	8 - 2x; last vs. Colorado State*, 1-8-22
Assists	3 vs. Colorado State*, 1-8-22	3 - 5x; last vs. Colorado State*, 1-8-22
Steals	4 at UNLV*, 1-1-22	4 - 2x; last: at UNLV*, 1-1-22
Blocked Shots	2 vs. Colorado State*, 1-8-22	2 - 7x; last vs. Colorado State*, 1-8-22
Minutes	26:23 vs. Colorado State*, 1-8-22	26:23 vs. Colorado State*, 1-8-22
10+ Scoring Games	1 time (1-0)	5 times (4-1)
•		

* - Mountain West game; ^ - Mountain West Tournament game; + - at Maryland; # - at Duquesne; @ - at Portland; ~ - at California.

MISCELLANEOUS STATISTICS

San Diego State's Record When...

	2021-22	Dutcher	SDSU	
Category	Season	Era	Streak	Note
Home	7-1	60-9	Lost 1	SDSU is 34-4 in its last 38 and 43-5 in its last 48 home games; 16-game homecourt win streak snapped vs. Boise State (1-22-22)
Away	1-2 2-1	27-18 18-8	Won 1 Won 1	SDSU is 19-4 in its last 23 road games and 82-47 in its last 129 road games; Aztecs are 79-37 in last 116 road games vs. non-AP top 25 teams.
Neutral	Z-1	10-0	WUII I	Aztecs have won 51 of the last 76 games at neutral sites (51-26); Won three of last six meetings with AP Top 25 teams
Scoring First	8-3	74-17	Won 3	SDSU is 191-51 in its last 242 games in which it has scored first. Last loss: at Michigan (12-4-21)
Opponent Scores First	2-1	32-18	Lost 1	SDSU is 21-6 in its last 27 and 103-44 in its last 147 games in which the opponent has scored first
Leading at Half	9-1	92-12	Won 23	SDSU is 23-1 in its last 24; 61-4 in its last 65 and 155-20 in its last 175 games when ahead at half; 128-8 in last 136 at home when leading at half
Trailing at Half	1-3	12-21	Lost 2	SDSU is 17-32 the last 49 times trailing at the half and 43-61 since the start of '10-11
Tied at Half		1-2	Won 1	SDSU is 8-5 in last 13 games that have been tied at half
Leading with 5:00 Left	9-0	98-7	Won 25	Won 351 of last 363; 164-game winning streak snapped vs. Boise (2-27-16); Last loss before 164-game winning streak: at UW (1-9-10); 35-game streak snapped vs. CSU (1-2-2)
Trailing with 5:00 Left	1-3	5-25	Lost 3	SDSU is 12-68 in its last 80; Last win: vs. Arizona State (11-18-21)
Tied with 5:00 Left	0-1	3-3	Lost 2	SDSU is 6-6 in last 12 outinas
In Overtime		1-0	Won 4	SDSU is 22-2 in its last 24 in 0T; Last loss: at Cincinnati (12-17-14); Won last eight 0T home games
energe and the				
SDSU Outrebounds Opp.	9-0	75-9	Won 27	SDSU is 44-1 in its last 45, 106-16 in its last 122 and 216-35 in its last 251 games
SDSU is Outrebounded	0-4	26-25 75-14	Lost 5	SDSU is 16-10 in its last 26 and 66-55 in its last 121 games when outrebounded; Last win: vs. Utah State (3-13-21) SDSU is 47-8 in its last 55 and 120-21 in its last 141 when committing fewer turnovers. Last loss: vs. Boise State (1-22-22)
SDSU Commits Fewer TOs Opp. Commits Fewer TOs	6-2 1-1	22-19	Lost 1 Lost 1	SDSU is 47-6 in its last 33 and 120-21 in its last 141 when committing never furnovers; Last win: vs. UT Arlington (11-20-21)
SDSU More FT Attempts	5-1	66-7	Won 2	SDSU is 37-2 in its last 39 and 204-32 in its last 236 games in the category. Last loss: at Michigan (12-4-21)
Opp. More FT Attempts	4-3	36-23	Lost 1	SDSU is 79-54 in its last 133 games in this category. Last win: vs. Colorado State (1-8-22)
opp. more 11 Antempis	10	30 23	LUJI I	Jobo 17 7 7 Till II Shash Too Quines III III Guegari Lash Mill. 13. Coloiddo Shale (1 o 22)
SDSU Shoots Better than Opp.	9-1	90-6	Won 8	SDSU is 62-2 in last 64; 92-6 in last 98; 252-16 in last 268 with higher FG pct. Last loss: at Brigham Young (11-12-21)
Opp. Shoots Better than SDSU	1-3	15-29	Lost 3	SDSU is 49-77 since the start of '10-11 when the opponent has a higher FG pct.; Last win: vs. UT Arlington (11-20-21)
SDSU Shoots 50% or Better	1-0	38-1	Won 26	70-game win streak snapped at California (12-8-18). Won 85 straight at home when FG pct. >= 50.0 pct. (last loss: UNLV, 1-26-02)
SDSU Shoots Between 40-50%	6-0	49-15	Won 11	Since March 3, 2010, SDSU is 144-33 overall and 77-10 at home
SDSU Shoots 40% or Less	3-4	19-19	Lost 1	SDSU is 142-26 when shooting 38.9 pct. or better (since Jan. 31, 2015); SDSU is 110-8 since Feb. 22, 2012, at home when shooting at least 38.9 pct.
Onn Chaste 50% or Dattor		2-11	Lost 1	Last win: at Air Force (1-22-21)
Opp. Shoots 50% or Better Opp. Shoots Between 40-50%	0-2	32-18	Lost 2	Last loss: at Michigan (12.4-21); Last win: vs. Wyoming (3-11-21)
Opp. Shoots 40% or Less	9-2	71-6	Lost 1	SDSU is 49-3 in last 52; 280-36 in last 316 times the opponent has shot 40 pct. or less; Last loss: vs. Boise State (1-22-22)
Opp. Shoots 35% or Less	3-1	71-0	Lost 1	Had won 35 straight until vs. Boise State (1-22-22); Prior last loss in the category was at CSU (2-25-17); SDSU 31-1 in last 32 gms. at Viejas dating back to 12-18-15 (GCU)
орр. 3110013 0370 01 2033			2031 1	ned not 05 straight time 13, 5000 State (1, 22, 22), the not too state the time 10, 10, 10, 10, 10, 10, 10, 10, 10, 10,
SDSU Bench Outscores Opp.	6-3	62-14	Lost 1	SDSU is 41-6 in its last 47 and 189-38 in this category since the beginning of the 2010-11 season; Aztecs are 157-34 in last 191 games
Opp. Bench Outscores SDSU	4-1	42-20	Won 4	SDSU is 98-54 in this category since the beginning of the 2010-11 season
SDSU Scores Less Than 60	0-3	1-12	Lost 6	SDSU is 24-40 in its last 64 games when scoring less than 60 points; Last win: vs. San Jose State (12-8-19)
SDSU Scores At Least 60 & Less Than 7		30-15	Won 5	SDSU is 86-38 in its last 124 games. Last loss: at Brigham Young (11-12-21); SDSU has won 23 straight games when scoring at least 65 points and 56-1 since March 15, 2019
SDSU Scores Between 70-79	4-0	36-5	Won 23	SDSU is 38-5 in last 43, 125-13 in its last 138 when scoring 70-79. Last loss: vs. Fresno State (3-6-19); 43-3 at home in last 46
SDSU Scores Between 80-89 SDSU Scores Between 90-99		25-3 13-0	Won 18 Won 28	SDSU is 46-5 in its last 51 games when scoring between 80-89 points The Aztecs have won 28 straight games and are 38-2 since 1999-2000 when scoring 90+ points
SDSU Scores 100+		1-0	Won 27	The Azters have won 27 straight games when reaching triple digits. SDSU is 4-0 in games where it has scored 100+ points since the 1999-2000 season.
3030 300103 1001			WOII Z7	The Action nate from 27 arough games when reading inpressings. 2020 is 10 in games where it has seried from 2 points since it 1777 2000 season.
Opp. Scores Less Than 60	7-2	58-4	Lost 1	SDSU is 68-4 in its last 72 games in the category; Last loss: vs. Boise State (1-22-22)
				SDSU is 48-1 last 49 times and 127-4 the last 131 home games when holding the opponent to 60 points or less (last loss: vs. Boise State, 1-22-22)
Opp. Scores Less Than 50	2-1	11-1	Lost 1	SDSU is 15-1 in last 16; 64-4 in last 68 in this category (losses: at UW, 12-7-14; vs. Wyo., 3-14-15; Little Rock, 11-21-15; vs. Boise 1-22-22)
Opp. Scores Between 50-59	4-1	46-3	Won 2	SDSU is 46-3 in its last 49 games and 86-11 in last 97 games in this category; 74-2 in last 76 home games
Opp. Scores Between 60-69	2-1	31-8	Won 2	SDSU is 14-2 in last 16 games; 86-30 in the category since the start of 2010-11.
Opp. Scores Between 70-79	1-0	15-10	Lost 2	SDSU is 31-31 in its last 62 games when allowing between 70-79 points
Opp. Scores Between 80-89		1-10	Lost 4	SDSU is 3-15 since the beginning of the 2010-11 season in this category.
Opp. Scores Between 90-99 Opp. Scores 100+		0-3	Lost 3 Lost 9	SDSU snapped a 24-game losing streak in the category by winning at TCU (3-3-12) The Aztecs are 0-3 in this category since the 1999-2000 season.
Opp. Stores 100+			LUSI 7	The Aziets die 0-3 in this talegory safite the 1777-2000 season.
Wearing Black	2-2	35-22	Won 2	SDSU is 21-5 in last 27 and 78-53 in its last 131 in the black uniforms; Last worn at home: vs. UNLV (2-22-20)
Wearing Alternate Black (Red Writi		14-3	Won 1	Worn at San Diego, vs. Creighton, at CSU, at USU, at WYO, at Fresno State, at UNLV, at UNM, at AFA at Boise State, vs. UNLV, at NEV, at ASU, vs. SMC
Wearing Red		2-0	Won 3	Aztecs are 17-5 in their last 22 when wearing red since the start of 2010-11; Last worn: vs. Nevada (1-18-20)
a ·		2-0		
Wearing White	7-2	64-13	Lost 1	35-4 in last 39; Last worn on the road at Fresno State (2-20-21); Last neutral: vs. Southern California (11-26-21); 15-game win streak ended vs. Utah State (3-7-20)
Wearing White Wearing Retro White	7-2	64-13 3-1	Lost 1 Won 2	Wore vs. USD and vs. No. 2/3 Kansas in 2015-16; vs. Alabama State, Wyoming, Air Force in 2016-17; vs. Georgia and California, USU, CSU in 2017-18
Wearing White Wearing Retro White Wearing Retro White Shorts	7-2	64-13	Lost 1 Won 2 Won 7	Wore vs. USD and vs. No. 2/3 Kansas in 2015-16; vs. Alabama State, Wyoming, Air Force in 2016-17; vs. Georgia and California, USU, CSU in 2017-18 Debuted vs. Colorado State (1-4-21)
Wearing White Wearing Retro White Wearing Retro White Shorts Wearing Camouflage	7-2	64-13 3-1	Lost 1 Won 2 Won 7 Lost 1	Wore vs. USD and vs. No. 2/3 Kansas in 2015-16; vs. Alabama State, Wyoming, Air Force in 2016-17; vs. Georgia and California, USU, CSU in 2017-18 Debuted vs. Colorado State (1-4-21) SDSU lost to No. 9/9 Syracuse (11-11-12)
Wearing White Wearing Retro White Wearing Retro White Shorts Wearing Camouflage Wearing Pewter Gray		64-13 3-1 7-0	Lost 1 Won 2 Won 7 Lost 1 Won 2	Wore vs. USD and vs. No. 2/3 Kansas in 2015-16; vs. Alabama State, Wyoming, Air Force in 2016-17; vs. Georgia and California, USU, CSU in 2017-18 Debuted vs. Colorado State (1-4-21) SDSU lost to No. 9/9 Syracuse (11-11-12) Uniforms made its debut vs. USD (12-15-12); Also worn against UNLV (1-16-13), FS (2-9-13), BSU (3-13-13)
Wearing White Wearing Retro White Wearing Retro White Shorts Wearing Camouflage	7-2	64-13 3-1	Lost 1 Won 2 Won 7 Lost 1	Wore vs. USD and vs. No. 2/3 Kansas in 2015-16; vs. Alabama State, Wyoming, Air Force in 2016-17; vs. Georgia and California, USU, CSU in 2017-18 Debuted vs. Colorado State (1-4-21) SDSU lost to No. 9/9 Syracuse (11-11-12) Uniforms made its debut vs. USD (12-15-12); Also worn against UNLV (1-16-13), FS (2-9-13), BSU (3-13-13) Made its debut vs. Bakersfield (11-20-14); Also vs. SD Christian (11-18-15), vs. Savannah St. (11-28-16), vs. McNeese (11-17-17), Jackson St. (11-27-18),
Wearing White Wearing Retro White Wearing Retro White Shorts Wearing Camouflage Wearing Pewter Gray		64-13 3-1 7-0	Lost 1 Won 2 Won 7 Lost 1 Won 2	Wore vs. USD and vs. No. 2/3 Kansas in 2015-16; vs. Alabama State, Wyoming, Air Force in 2016-17; vs. Georgia and California, USU, CSU in 2017-18 Debuted vs. Colorado State (1-4-21) SDSU lost to No. 9/9 Syracuse (11-11-12) Uniforms made its debut vs. USD (12-15-12); Also worn against UNLV (1-16-13), FS (2-9-13), BSU (3-13-13)
Wearing White Wearing Retro White Wearing Retro White Shorts Wearing Camouflage Wearing Pewter Gray Wearing Turquoise		64-13 3-1 7-0 5-0	Lost 1 Won 2 Won 7 Lost 1 Won 2 Won 8	Wore vs. USD and vs. No. 2/3 Kansas in 2015-16; vs. Alabama State, Wyoming, Air Force in 2016-17; vs. Georgia and California, USU, CSU in 2017-18 Debuted vs. Colorado State (1-4-21) SDSU lost to No. 9/9 Syracuse (11-11-12) Uniforms made if sebut vs. USD (12-15-12); Also worn against UNLV (1-16-13), FS (2-9-13), BSU (3-13-13) Made its debut vs. Bakersfield (11-20-14); Also vs. SD Christian (11-18-15), vs. Savannah St. (11-28-16), vs. McNeese (11-17-17), Jackson St. (11-27-18), Tennessee State (11-25-19), UC Irvine (11-27-20), UT Arlington (11-20-21)
Wearing White Wearing Retro White Wearing Retro White Shorts Wearing Camouflage Wearing Pewter Gray		64-13 3-1 7-0	Lost 1 Won 2 Won 7 Lost 1 Won 2	Wore vs. USD and vs. No. 2/3 Kansas in 2015-16; vs. Alabama State, Wyoming, Air Force in 2016-17; vs. Georgia and California, USU, CSU in 2017-18 Debuted vs. Colorado State (1-4-21) SDSU lost to No. 9/9 Syracuse (11-11-12) Uniforms made its debut vs. USD (12-15-12); Also worn against UNLV (1-16-13), FS (2-9-13), BSU (3-13-13) Made its debut vs. Bakersfield (11-20-14); Also vs. SD Christian (11-18-15), vs. Savannah St. (11-28-16), vs. McNeese (11-17-17), Jackson St. (11-27-18),
Wearing White Wearing Retro White Wearing Camouflage Wearing Pewter Gray Wearing Turquoise On Monday	1-0	64-13 3-1 7-0 5-0	Lost 1 Won 2 Won 7 Lost 1 Won 2 Won 8	Wore vs. USD and vs. No. 2/3 Kansas in 2015-16; vs. Alabama State, Wyoming, Air Force in 2016-17; vs. Georgia and California, USU, CSU in 2017-18 Debuted vs. Colorado State (1-4-21) SDSU lost to No. 9/9 Syracuse (11-11-12) Uniforms made its debut vs. USD (12-15-12); Also worn against UNLV (1-16-13), FS (2-9-13), BSU (3-13-13) Made its debut vs. Bakersfield (11-20-14); Also vs. SD Christian (11-18-15), vs. Savannah St. (11-28-16), vs. McNeese (11-17-17), Jackson St. (11-27-18), Tennessee State (11-25-19), UC Irvine (11-27-20), UT Arlington (11-20-21) Aztecs are 16-3 on Monday since the beginning of 2010-11. Last loss: vs. (1/1) Duke (11-19-18)
Wearing White Wearing Retro White Wearing Retro White Shorts Wearing Camouflage Wearing Pewter Gray Wearing Turquoise On Monday On Tuesday	1-0	64-13 3-1 7-0 5-0 4-1 18-5	Lost 1 Won 2 Won 7 Lost 1 Won 2 Won 8	Wore vs. USD and vs. No. 2/3 Kansas in 2015-16; vs. Alabama State, Wyoming, Air Force in 2016-17; vs. Georgia and California, USU, CSU in 2017-18 Debuted vs. Colorado State (1-4-21) SDSU lost to No. 9/9 Syracuse (11-11-12) Uniforms mode its debut vs. USD (12-15-12); Also worn against UNLV (1-16-13), FS (2-9-13), BSU (3-13-13) Made its debut vs. Bakersfield (11-20-14); Also vs. SD Christian (11-18-15), vs. Savannah St. (11-28-16), vs. McNeese (11-17-17), Jackson St. (11-27-18), Tennessee State (11-25-19), UC Irvine (11-27-20), UT Arlington (11-20-21) Aztecs are 16-3 an Monday since the beginning of 2010-11. Last loss: vs. (1/1) Duke (11-19-18) SDSU is 50-12 in its lost 62 games played on Tuesday. Last loss: at Utah State (2-26-19) SDSU is 35-9 in last 44 and 65-17 in its last 82 games played on Wednesday Aztecs played just 39 Thursday games since the start of the 2010-11 season.
Wearing White Wearing Retro White Shorts Wearing Camouflage Wearing Pewter Gray Wearing Turquoise On Monday On Tuesday On Wednesday On Thursday On Thursday On Friday	2-0 2-0 2-0 2-0 1-2	64-13 3-1 7-0 5-0 4-1 18-5 20-5 15-2 12-4	Lost 1 Won 2 Won 7 Lost 1 Won 2 Won 8 Won 8 Won 13 Won 6 Won 1	Wore vs. USD and vs. No. 2/3 Kansas in 2015-16; vs. Alabama State, Wyoming, Air Force in 2016-17; vs. Georgia and California, USU, CSU in 2017-18 Debuted vs. Colorado State (1-4-21) SDSU lost to No. 9/9 Syracuse (11-11-12) Uniforms made its debut vs. Bakersfield (11-20-14); Also worn against UNLV (1-16-13), FS (2-9-13), BSU (3-13-13) Made its debut vs. Bakersfield (11-20-14); Also vs. SD Christian (11-18-15), vs. Savannah St. (11-28-16), vs. McNeese (11-17-17), Jackson St. (11-27-18), Tennessee State (11-25-19), UC Irvine (11-27-20), UT Arlington (11-20-21) Aztecs are 16-3 on Monday since the beginning of 2010-11. Last loss: vs. (1/1) Duke (11-19-18) SDSU is 50-12 in its last 62 games played on Tuesday. Last loss: at Utta State (2-26-19) SDSU is 35-9 in last 44 and 65-17 in its last 82 games played on Wednesday Aztecs played just 39 Thursday games since the start of the 2010-11 season. SDSU is 34-9 in its last 43 games played on the day
Wearing White Wearing Retro White Shorts Wearing Camouflage Wearing Pewter Gray Wearing Turquoise On Monday On Tuesday On Wednesday On Thrisday On Friday On Saturday	2-0 2-0 2-0 2-0	64-13 3-1 7-0 5-0 4-1 18-5 20-5 15-2 12-4 31-17	Lost 1 Won 2 Won 7 Lost 1 Won 2 Won 8 Won 8 Won 3 Won 8 Won 13 Won 6 Won 1 Lost 1	Wore vs. USD and vs. No. 2/3 Kansas in 2015-16; vs. Alabama State, Wyoming, Air Force in 2016-17; vs. Georgia and California, USU, CSU in 2017-18 Debuted vs. Colorado State (1-4-21) SDSU lost to No. 9/9 Syracuse (11-11-12) Uniforms made its debut vs. USD (12-15-12); Also worn against UNLV (1-16-13), FS (2-9-13), BSU (3-13-13) Made its debut vs. Bakersfield (11-20-14); Also vs. SD Christian (11-18-15), vs. Savannah St. (11-28-16), vs. McNeese (11-17-17), Jackson St. (11-27-18), Tennessee State (11-25-19), UC Irvine (11-27-20), UT Arlington (11-20-21) Aztecs are 16-3 on Monday since the beginning of 2010-11. Last loss: vs. (1/1) Duke (11-19-18) SDSU is 50-12 in its last 62 games played on Tuesday. Last loss: at Utah State (2-26-19) SDSU is 35-9 in last 44 and 65-17 in its last 82 games played on Wednesday Aztecs played just 39 Thursday games since the start of the 2010-11 season. SDSU is 34-9 in its last 43 games played on the day SDSU is 38-4 in its last 43 games played on Saturday. Seven-game win streak snapped vs. UNLV (2-22-20)
Wearing White Wearing Retro White Shorts Wearing Camouflage Wearing Pewter Gray Wearing Turquoise On Monday On Tuesday On Wednesday On Thursday On Thursday On Friday	2-0 2-0 2-0 2-0 1-2	64-13 3-1 7-0 5-0 4-1 18-5 20-5 15-2 12-4	Lost 1 Won 2 Won 7 Lost 1 Won 2 Won 8 Won 8 Won 13 Won 6 Won 1	Wore vs. USD and vs. No. 2/3 Kansas in 2015-16; vs. Alabama State, Wyoming, Air Force in 2016-17; vs. Georgia and California, USU, CSU in 2017-18 Debuted vs. Colorado State (1-4-21) SDSU lost to No. 9/9 Syracuse (11-11-12) Uniforms made its debut vs. Bakersfield (11-20-14); Also worn against UNLV (1-16-13), FS (2-9-13), BSU (3-13-13) Made its debut vs. Bakersfield (11-20-14); Also vs. SD Christian (11-18-15), vs. Savannah St. (11-28-16), vs. McNeese (11-17-17), Jackson St. (11-27-18), Tennessee State (11-25-19), UC Irvine (11-27-20), UT Arlington (11-20-21) Aztecs are 16-3 on Monday since the beginning of 2010-11. Last loss: vs. (1/1) Duke (11-19-18) SDSU is 50-12 in its last 62 games played on Tuesday. Last loss: at Utta State (2-26-19) SDSU is 35-9 in last 44 and 65-17 in its last 82 games played on Wednesday Aztecs played just 39 Thursday games since the start of the 2010-11 season. SDSU is 34-9 in its last 43 games played on the day
Wearing White Wearing Retro White Shorts Wearing Camouflage Wearing Pewter Gray Wearing Turquoise On Monday On Tuesday On Thursday On Friday On Saturday On Sunday	2-0 2-0 2-0 1-2 3-2	64-13 3-1 7-0 5-0 4-1 18-5 20-5 15-2 12-4 31-17 6-1	Lost 1 Won 2 Won 7 Lost 1 Won 2 Won 8 Won 8 Won 8 Won 1 Won 6 Won 1 Lost 1 Won 6	Wore vs. USD and vs. No. 2/3 Kansas in 2015-16; vs. Alabama State, Wyoming, Air Force in 2016-17; vs. Georgia and California, USU, CSU in 2017-18 Debuted vs. Colorado State (1-4-21) SDSU lost to No. 9/9 Syracuse (11-11-12) Uniforms made its debut vs. USD (12-15-12); Also worn against UNLV (1-16-13), FS (2-9-13), BSU (3-13-13) Made its debut vs. Bakersfield (11-20-14); Also vs. SD Christian (11-18-15), vs. Savannah St. (11-28-16), vs. McNeese (11-17-17), Jackson St. (11-27-18), Tennessee State (11-25-19), UC Irvine (11-27-20), UT Arlington (11-20-21) Aztecs are 16-3 on Monday since the beginning of 2010-11. Last loss: vs. (1/1) Duke (11-19-18) SDSU is 50-12 in its last 62 games played on Tuesday. Last loss: at Utah State (2-26-19) SDSU is 35-9 in last 44 and 65-17 in its last 82 games played on Wednesday Aztecs played just 39 Thursday games since the start of the 2010-11 season. SDSU is 34-9 in its last 43 games played on Staturday. Seven-game win streak snapped vs. UNLV (2-22-20) The Aztecs have played only 27 Sunday games since the beginning of the 2010-11 campaign (19-8)
Wearing White Wearing Retro White Shorts Wearing Camouflage Wearing Turquoise On Monday On Tuesday On Wednesday On Friday On Saturday On Sunday In November	2-0 2-0 2-0 2-0 1-2 3-2	64-13 3-1 7-0 5-0 4-1 18-5 20-5 15-2 12-4 31-17 6-1 25-6	Lost 1 Won 2 Won 7 Lost 1 Won 2 Won 8 Won 8 Won 3 Won 8 Won 13 Won 6 Won 1 Lost 1 Won 6	Wore vs. USD and vs. No. 2/3 Kansas in 2015-16; vs. Alabama State, Wyoming, Air Force in 2016-17; vs. Georgia and California, USU, CSU in 2017-18 Debuted vs. Colorado State (1-4-21) SDSU lost to No. 9/9 Syracuse (11-11-12) Uniforms made its debut vs. Bakersfield (11-20-14); Also worn against UNLV (1-16-13), FS (2-9-13), BSU (3-13-13) Made its debut vs. Bakersfield (11-20-14); Also vs. SD Christian (11-18-15), vs. Savannah St. (11-28-16), vs. McNeese (11-17-17), Jackson St. (11-27-18), Tennessee State (11-25-19), UC Irvine (11-27-20), UT Arlington (11-20-21) Aztecs are 16-3 on Monday since the beginning of 2010-11. Last loss: vs. (1/1) Duke (11-19-18) SDSU is 50-12 in its last 62 games played on Tuesday. Last loss: at Utah State (2-26-19) SDSU is 35-9 in last 44 and 65-17 in its last 82 games played on Wednesday Aztecs played just 39 Thursday games since the start of the 2010-11 season. SDSU is 85-41 in its last 126 games played on Saturday. Seven-game win streak snapped vs. UNLV (2-22-20) The Aztecs have played only 27 Sunday games since the beginning of the 2010-11 campaign (19-8)
Wearing White Wearing Retro White Shorts Wearing Camouflage Wearing Pewter Gray Wearing Turquoise On Monday On Tuesday On Wednesday On Thursday On Saturday On Saturday In November In December	2-0 2-0 2-0 2-0 1-2 3-2 5-2 3-1	64-13 3-1 7-0 5-0 4-1 18-5 20-5 15-2 12-4 31-17 6-1 25-6 18-7	Uost 1 Won 2 Won 7 Lost 1 Won 2 Won 8 Won 8 Won 8 Won 13 Won 6 Won 1 Lost 1 Won 6 Won 1 Lost 1 Won 6	Wore vs. USD and vs. No. 2/3 Kansas in 2015-16; vs. Alabama State, Wyoming, Air Force in 2016-17; vs. Georgia and California, USU, CSU in 2017-18 Debuted vs. Colorado State (1-4-21) SDSU lost to No. 9/9 Syracuse (11-11-12) Uniforms made its debut vs. Bakersfield (11-20-14); Also worn against UNLV (1-16-13), FS (2-9-13), BSU (3-13-13) Mode its debut vs. Bakersfield (11-20-14); Also vs. SD Christian (11-18-15), vs. Savannah St. (11-28-16), vs. McNeese (11-17-17), Jackson St. (11-27-18), Tennessee State (11-25-19), UC Irvine (11-27-20), UT Arlington (11-20-21) Aztecs are 16-3 on Monday since the beginning of 2010-11. Last loss: vs. (1/1) Duke (11-19-18) SDSU is 50-12 in its last 26 games played on Tuesday. Last loss: at Utah State (2-26-19) SDSU is 35-9 in last 44 and 65-17 in its last 82 games played on Wednesday Aztecs played just 39 Thursday games since the start of the 2010-11 season. SDSU is 34-9 in its last 43 games played on Saturday. Seven-game win streak snapped vs. UNLV (2-22-20) The Aztecs have played only 27 Sunday games since the beginning of the 2010-11 campaign (19-8) SDSU is 59-15 in November since the beginning of the 2010-11 campaign The Aztecs are 62-16 in their last 78 games played in December. Last loss: at Michigan (12-4-21)
Wearing White Wearing Retro White Shorts Wearing Camouflage Wearing Turquoise On Monday On Tuesday On Wednesday On Friday On Saturday On Sunday In November	2-0 2-0 2-0 2-0 1-2 3-2	64-13 3-1 7-0 5-0 4-1 18-5 20-5 15-2 12-4 31-17 6-1 25-6	Lost 1 Won 2 Won 7 Lost 1 Won 2 Won 8 Won 8 Won 3 Won 8 Won 13 Won 6 Won 1 Lost 1 Won 6	Wore vs. USD and vs. No. 2/3 Kansas in 2015-16; vs. Alabama State, Wyoming, Air Force in 2016-17; vs. Georgia and California, USU, CSU in 2017-18 Debuted vs. Colorado State (1-4-21) SDSU lost to No. 9/9 Syracuse (11-11-12) Uniforms made its debut vs. Bakersfield (11-20-14); Also worn against UNLV (1-16-13), FS (2-9-13), BSU (3-13-13) Made its debut vs. Bakersfield (11-20-14); Also vs. SD Christian (11-18-15), vs. Savannah St. (11-28-16), vs. McNeese (11-17-17), Jackson St. (11-27-18), Tennessee State (11-25-19), UC Irvine (11-27-20), UT Arlington (11-20-21) Aztecs are 16-3 on Monday since the beginning of 2010-11. Last loss: vs. (1/1) Duke (11-19-18) SDSU is 50-12 in its last 62 games played on Tuesday. Last loss: at Utah State (2-26-19) SDSU is 35-9 in last 44 and 65-17 in its last 82 games played on Wednesday Aztecs played just 39 Thursday games since the start of the 2010-11 season. SDSU is 85-41 in its last 126 games played on Saturday. Seven-game win streak snapped vs. UNLV (2-22-20) The Aztecs have played only 27 Sunday games since the beginning of the 2010-11 campaign (19-8)