SAN DIEGO STATE BASKETBALL

15 NCAA Tournament Appearances (8 times in last 12 years) • Record 14-Time Mountain West Conference Champion Contacts: Mike May, Senior Associate AD of Communications and Media Relations (e-mail: mmay@sdsu.edu) • Richard Stern, Assistant Media Relations Director (e-mail: rstern@sdsu.edu)

LIVE COVERAGE

TV/Stream: BYUtv

Dave McCann (play-by-play) Blaine Fowler (commentary) Spencer Linton (reporter) Harrison Collier (producer)



Aztec Radio Network: 101.5 KGB / XTRA 1360

(pregame starts at 5:30 p.m. PT on XTRA) Jon Schaeffer (play-by-play)

SAN DIEGO.

XTRA (130X) 1360

Live Stats: GoAztecs.com

SCHEDULE / RESULTS

Record: 1-0 | Home: 1-0, Away: 0-0, Neutral: 0-0 MW Record: 0-0 | Home: 0-0, Away: 0-0

Date	SDSU	Opp.	Opponent (TV/Stream)	Time/Results
<u>N.9</u>	rv/		UC RIVERSIDE (YurView)	W, 66-53
<u>N.12</u>	rv/	rv/	at Brigham Young (BYUtv)	7 p.m. MT
<u>N.18</u>			ARIZONA STATE (CBSSN)	7:30 p.m. PT
<u>N.20</u>			UT ARLINGTON (YurView)	7 p.m. PT
<u>N.25</u>			^vs. Georgetown (ESPN2)	
<u>N.26</u>			vs. USC/Saint Joseph's (ESPN Netv	works) TBA
<u>N.30</u>			LONG BEACH STATE (Stadium)	TBA
<u>D.4</u>			at Michigan (CBS)	1 p.m. ET
<u>D.8</u>			CAL STATE FULLERTON (YurView)	7 p.m. PT
<u>D.17</u>			#vs. Saint Mary's (FloSports)	8 p.m. MT
<u>D.22</u>			UC SAN DIEGO (Stadium)	<u>6 p.m. PT</u>
D.28			SAN DIEGO CHRISTIAN (YurView)	6 p.m. PT
			*at UNLV (CBS)	1 p.m. PT
<u>J.5</u>			*FRESNO STATE (FS1)	
<u>J.8</u>			*NEVADA (CBS)	
<u>J.12</u>			*at Wyoming (CBSSN)	8 p.m. MT
<u>J.15</u>			*at New Mexico (CBSSN)	-
			*UNLV (CBSSN)	-
J.22			*BOISE STATE (CBSSN)	-
<u>J.26</u>			*at Utah State (FS1)	
<u>J.31</u>			*NEW MEXICO (FS1)	
<u>F.</u> 4			*at Colorado State (FS1)	
<u>F.9</u>			*at San Jose State (CBSSN)	8 p.m. PT
F.12			*AIR FORCE (CBSSN)	
F.15			*UTAH STATE (CBSSN)	
F.19			*at Fresno State (CBSSN)	
F.22			*at Boise State (CBSSN)	-
F.25			*SAN JOSE STATE (FS1)	-
M.1			*COLORADO STATE (CBSSN)	
M.5			*at Nevada (CBSSN)	
M.19			+MWT First Round (MWN)	
			+MWT Quarterfinal (CBSSN)	
M.11			+MWT Semifinal (CBSSN)	
M.12			+MWT Championship (CBS)	
^ - Pavco	m Wooden	leaarv (A	naheim. Calif.).	

^ - Paycom Wooden Legacy (Anaheim, Calif.). # - Jerry Colangelo Classic (Phoenix, Ariz.).

* - Mountain West Game. + - MW Tournament (Thomas & Mack Center, Las Veaas Nev.)

GAME 2

No. rv/-- SAN DIEGO STATE AZTECS (1-0) at No. rv/-- BRIGHAM YOUNG COUGARS (1-0)

Fri., Nov. 12 • 7:00 p.m. MT • Marriott Center • Provo, Utah

SAN DIEGO STATE Head Coach: Brian Dutcher Career Record: 97-31 (5th Season) Record at San Diego State: Same Record vs. BYU: 2-1

OFF THE TOP (through games of Nov. 10)

- After posting a season-opening victory for a ninth consecutive season, San Diego State opens a challenging stretch of its non-conference schedule with a road contest at long-time foe, Brigham Young.
- The Aztecs and Cougars will meet for the 75th time on the hardwood, with the Cougars owning a 49-25 advantage. This is the fourth straight season the teams are playing, with the Aztecs winning in 2018 (in San Diego 90-81) and 2019 (in Provo, 76-71), while the Cougars won last season (62-72 in an empty Viejas Arena).
 San Diego State is 4-29 lifetime at the Marriott Center, with victories coming in



BRIGHAM YOUNG

Head Coach: Mark Pope Career Record: 122-68 (7th season) Record at BYU: 45-12 Record vs. SDSU: 1-1

SERIES INFORMATION

Overall:	Brigham Young leads, 49-25
Current Streak:	Brigham Young, W1
In San Diego:	Brigham Young, 19-17
In Provo:	Brigham Young, 29-4
Neutral Sites:	San Diego State, 4-1
Last Meeting:	BYU, 72-62, D.18.20

- 1985, 1996, 2005 and 2019. In their last visit, the Aztecs snapped a 6-game losing streak at the venue with a 76-71 victory (Nov. 9, 2019). Jordan Schakel drained five three-point field goals en route to 19 points, Malachi Flynn added 17 points and five assists, while KJ Feagin had 12 points including a straightaway three-point field goal with under a minute to play in the win. It was the second of a school-record 26 consecutive victories to start the season.
- Last season, No. 18 San Diego State overcame a 17-point second half deficit before falling to Brigham Young, 72-62. Matt Mitchell scored 26 of his career-high 35 points in the second half, including 11 points in a 14-0 run that resulted in the Aztecs tying the game.
- Since the start of the 2019-20 campaign, San Diego State owns a 54-7 record (88.5 percent). That is the third best record in the nation, trailing only Gonzaga (63-3) and Baylor (54-6).
- San Diego State has won five consecutive road games, tied for the seventh longest active road winning streak in the nation.
- The Aztecs are 17-2 on the road since the start of the 2018-19 campaign, that is the second best record in the nation during that span (Gonzaga, 17-1).
- San Diego State opened its 101st season with a 66-53 victory over UC Riverside at Viejas Arena. The Aztecs used a 16-2 run in the first half to take control of the contest. Matt Bradley scored 12 points during the decisive run.
- The Aztecs defense was in midseason form, limiting the Highlanders to 39.2 percent shooting from the field. The Aztecs improve to 41-2
 the last 43 times they have held the opposition to 40 percent or less from the floor. SDSU recorded eight blocked shots in the game, with
 five players posting at least one blocked shot.
- Senior Matt Bradley, a transfer from California, scored a game-high 23 points on 8-of-13 shooting from the field. Bradley produced
 the highest-scoring game in an Aztec debut since Jerome Habel scored 23 against California on Nov. 18, 2006. It was Bradley's 14th
 consecutive double-digit scoring game and his 23rd career game with at least 20 points.
- Senior Nathan Mensah scored eight points (4-of-4 field goals), 10 rebounds, two assists and two blocked shots in the opener. Mensah is the first Aztec player to post those numbers in points, rebounds, assists and blocked shots since Yanni Wetzell did it against Nevada on Jan. 18, 2020. It is the third time Mensah has posted a game with at least 8-10-2-2. That is the most by an Aztec since Jamaal Franklin did it seven times from 2011-13.
- Senior Trey Pulliam had 15 points and four rebounds. It was his ninth career double-digit scoring game, with the Aztecs posting a perfect 9-0 mark in those contests.
- Once again this season San Diego State is unranked in the preseason AP Top 25 Poll. That is no problem for the Aztecs. SDSU has been

CAREER BLOCKS

Nathan Mensah enters his senior sesaon as as one of just 10 Aztec players with 100 career blocked shots.

Rk.	Player, Seasons	GP	Blks.
1.	Skyler Spencer, 13-14-15-16	144	303
2.	Leonard Allen, 82-83-84-85	116	214
3.	Malcolm Thomas, 10-11	71	127
4.	Michael Cage, 81-82-83-84	112	118
5.	Joe McNaull, 91-92-93	86	114
6.	Malik Pope, 15-16-17-18	125	113
7.	Aerick Sanders, 01-02-03-04	109	105
8.	Nathan Mensah, 19-20-21-22	76	102
	Billy White, 08-09-10-11	134	102
10.	Marcelo Correa, 97-98-99-00-01	112	100

BEST OF THE BEST

Below is a look at the best record since the start of the 2019-20 campaign.

Rk.	Team	W	L	Pct.
1.	Gonzaga	63	3	.955
2.	Baylor	54	6	.900
3.	San Diego State	54	7	.885
4.	Stephen F. Austin	45	8	.849
5.	Liberty	53	10	.841
6.	Belmont	52	12	.813
	Houston	52	12	.813
8.	Kansas	50	12	.806
9.	Winthrop	48	12	.800
10.	Florida State	45	12	.789

CLASS OF THE MW

The most men's basketball championships (regular-season & tournament) won by current MW teams

Rk.	Team	Titles
1.	San Diego Satte	14
2.	New Mexico	8
3.	UNLV	4
4.	Nevada	3
	Utah State	3
	Wyoming	3
7.	Air Force	1
	Boise State	1
	Colorado State	1
	Fresno State	1



San Diego State Az 2021-22 Record: 1-0 (H: 1-0; A: 0-0; N: 0-0) 0-0 MW 14-Time MW Champions, 13 Postseason Berths in Last 1	09 NIT, 2010-15 NCAA, 2016 NIT, 2018 • SDSU has won 53 of last 56 ams. when let	 3 of the last 15 sea- (2006 NCAA, 2007- NCAA, 2021 NCAA). Since its Founding in 1999, no men's basketball program has won more Mountain West championships (regular season and tournament) than San Diego State's 14. Since 2006, SDSU's 12 appearances in its conference champi- onship game are the second most in Division I.
Keshad Johnson (KEY-shawd) Forward, 6-7, 210, Jr2L Oakland, Calif. (San Leandro HS)	PPG RPG APG FG 3FG FT 2021-22 4.0 2.0 - 2-4 0-1 0-3 2020-21 4.0 3.6 0.5 .452 .333 .550 Career Highs: Pis: 15, vs. Wyoming (1-30-21) Rebs: 13, vs. San Jose State (2-8-21) <u>Asts:</u> 3, at Air Force (1-24-21)	Had 4 pts, 9 rebs, 2 asst, 1 steal & 1 block in exhibiton vs. Saint Katherine (11/3) In last 12 gms. of 2020-21, had CH 15 pts. vs. Wyo. (1-30-21) and CH 13 rebs. vs. SJSU (2-8-21) Attempted a FT in 13 of the last 16 gms Played 9+ minutes in the final 15 gms last year 62 rebounds in last 14 gms. (4.4 rpg) Played in 42 career gms. (37-5) Only scholarship member of the 2019 dass A four-star prospect by ESPN.
2 Adam Seiko Guard, 6-3, 210 Sr31 Boston, Mass. (Sierra Canyon HS (Calif.))	PPG RPG APG FG 3FG FT 2021-22 0.0 4.0 1.0 0-2 0-2 - 2020-21 4.2 2.0 1.4 .347 .329 .783 Career Highs: Pts: 14, at Air Force (1-22-21) Rebs: 5, 3x last vs. Boise State (2-25-21) Asts: 5, 2x last vs. SJSU (2-8-21)	Competed for the Ugandan NT in AfroBasket 2021 this summer & avg 13.0 pts, 3.4 rebs, <u>2.5 assts</u> 23 treys in his last 20 RS gms 113 pts in 20-21 are a single season career high Made a CH six FTs in comeback win vs. Pepperdine (12-6-20) 16 career gms. w/ multiple treys (14-2) Only 48 TOs in 1,290 career mins. (1 TO every 26.88 minutes) 77.2 pct. of career FGs are threes (61-of-79) Has a career 1,50:1 A/TO ratio.
3 Matt Bradley Guard, 6-4, 220, SrTR San Bernardino, Calif. (Wasatch Academy/Cal)	PPG RPG APG FG 3FG FT 2021-22 23.0 2.0 1.0 8-13 - 7-9 2020-21 18.0 4.6 1.7 .455 .364 .821 Career Highs: Pis: 29, vs. Colorado (2-13-21) <u>Rebs:</u> 10, 3x, last at Ariz. St. (1-28-21) <u>Asts:</u> 6, 3x, vs. Stanford (3-10-21) - -	On Wooden, Naismith & Jerry West Award Watch Lists MW Preseason Newcomer of the Year Scored in double figures in 21 of 22 games last year 1,315 pts. in 86 career gms (1-of 12 players nationally to score at least 1,290 pts in the last 3 yrs) In 2020-21, was 1-of-5 plrs in DI to avg 18.0 ppg, while shooting at least .455 overall, .364 from distance, a minimum of .821 from the line, and grabbing 4.6 rebounds per game.
Guard, 6-3, 180, Sr2L Bryan, Texas (Consolidated HS /Navarro College)	PPG RPG APG FG 3FG FT 2021-22 15.0 4.0 1-0 7-16 1-3 - 2020-21 7.3 3.0 2.7 .411 .271 .667 Career Highs: Pis: 18, 3x, vs. Boise State (2-25-21) Rebs: 5, 6x, last vs. San Jose State (2-10-21) <u>Asts:</u> 8, at UNLY (3-3-21)	2020-21 HM All-MW Has a major college record of 54-7 in his two+ years as an Aztec Has 7 double-digit scoring efforts in last 12 games after posting 2 in his first 49 games Last 11 gms. of 2021-22: 10.3 ppg, 3.0 rpg, 4.2 apg, 2.1 spg Hit GW runner as time expired to lift SDSU past Nevada (1-9-21) First SDSU GW shot at the buzzer since Jamaal Franklin (3-8-12) Has a steal in 14 consecutive games (29 total) to end 2020-21.
5 Lamont Butler Guard, 6-2, 200, So1L Moreno Valley, Calif. (Riverside Poly HS)	PPG RPG APG FG 3FG FT 2021-22 5-0 1.0 1.0 0-1 - 5-6 2020-21 4.3 1.7 1.5 .396 .290 .667 Career Highs: Pts: 13, 2x, last vs. Wyoming (1-28-21) Rebs: 5, 2x, last vs. San Jose State (2-10-21) <u>Asts:</u> 6, vs. Wyoming (1-28-21) .282-21)	Last 15 gms of 2020-21: 6.5 ppg, 2.5 rpg, 2.3 apg, 1.2 stls <u>No double-digit scoring gms.</u> <u>in first 12 gms; 5 in last 16 (6.5 ppg) last season</u> 38 assists in last 12 gms Scored in 16 of last 17 gms Scored a career-high 13 points, CH five steals and played 25 minutes in game at USU (1-16-21) Only SDSU player in the last 25 seasons to post a 13-5 game off the bench Has a free throw attempt in 10 of last 13 gms.
10 Keith Dinwiddie Jr. Guard, 6-0, 185, SoSQ Los Angeles, Calif. (Fairfax Senior HS)	PPG RPG APG FG 3FG FT 2021-22 0.0 - - 0-1 - - 2020-21 5.1 0.3 0.4 .448 .455 - Career Highs: P1s: 13, at Air Force (1-22-21) Rebs: 1, 2x, last at Air Force (1-22-21) Asts: 2, at Air Force (1-22-21)	Among all DI players, his 30.7 pts./40 min. was 5th (min. 40 mins.) in 20-21 <u>Had 33</u> <u>points in 43 mins</u> Scored 12+ points in 2 of his 7 career games 3-star recruit & a dass of 2020's top-50 shooting guards nationally (#47) by Rivals.com As a senior earned Western League MVP honors as well as co-POY for both the All-City Open Division & All-CIF LA City Section As a junior, led team to LA City Section Open Div. championship, the #5 state &
Demarshay Johnson Jr. Forward, 6-9, 210, FrHL Richmond, Calif. (Salesian College Prep)	PPG RPG APG FG 3FG FT 2021-22 -	A three-star recruit according to Rivals and 247Sports, who also had him rated as the No. 27 center in the nation Went 101-12 in high school, including a 37-0 mark in Tri-County Athletic League (TCAL) play Won three TCAL championships and back-to-back (2017-18 & 2018-19) CIF North Coast Section Division III titles As a sophomore earned honorable mention All-TCAL distinction as Salesian went 31-1, including 10-0 in league play.
12Che Evans Forward, 6-5, 210, So-1L Baltimore, Md. (Neumann-Goretti HS)(shay)	PPG RPG APG FG 3FG FT 2021-22 -	Played in 10 games and 42 total minutes (H 3 pts. and CH 2 rebs. at Air Force (1-22- 21) 4-start recruit by ESPN and Scout.com & 3-star talent by Rivals.com and 247Sports. com A class of 2020's top-50 small forwards nationally by ESPN (No. 45), Rivals.com (No. 49) & 247Sports.com (No. 38) Senior year, Neumann-Goretti posted a 24-4 record, 14-2 in conference play & won the Philadelphia Catholic League championship.
20 Chad Baker-Mazara Guard, 6-7, 190, SoTR Santo Domingo, D.R. (SPIRE Academy/Duquesne)	PPG RPG APG FG 3FG FT 2021-22 6.0 6.0 - 1-4 0-1 4-5 2020-21 9.5 2.9 1.1 .438 .417 .813 Career Highs: Pts: 23, at Fordham (1-27-21) Rebs: 6, 2x, last vs. UC Riverside (11-9-21) <u>Asts:</u> 2, vs. Rhode Island (2-27-21)	1-of-15 plrs nationally to avg. 15.6 pts, 4.7 rebs, 1.9 assists, 1.6 steals and 1.4 blocks per 40 minutes played, 1-of-4 to return this season and the only underclassman of the 4 1-of-2 plrs in the nation last year to go at least 5-of-5 from distance, dish out at least five assists and nab at least three steals in a game (vs. Rhode Island - 1/20/21) When he scores at least 15 points, his team is 4-0.
222 Tahirou Diabate (tuh-HERO dee-ah-BOT-aye) Forward, 6-9, 225, SrTR Bamako, Mali (Teikyo Nagaoka HS/Portland)	PPG RPG APG FG 3FG FT 2021-22 1.0 2.0 - 0-1 0-1 1-2 2019-20 9.6 5.1 0.4 .551 .667 .570 Career Highs: Pis: 29, at Pepperdine (1-25-20) <u>Rebs:</u> 11, ys. Santa Clara (2-15-18) <u>Asts:</u> 2, 2x, last vs. Pacific (1-16-20)	Has appeared in the scoring column in 89-of-94 career games & 68 of the last 69 games in which he has competed For his career, has averaged 16.0 points, 9.2 rebounds & 1.7 blocks per 40 minutes playedHis .553 field goal percentage is the second highest on the team among players who have competed in multiple Division I seasons Did not compete in 2020-21 after opting out of the season.
23 Joshua Tomaić Forward, 6-9, 230, Sr1L Lanzarote, Spain (Canarias Academy/Maryland)	PPG RPG APG FG 3FG FT 2021-22 4.0 1-0 1-0 1-3 1-3 1-2 2020-21 4.6 3.3 0.6 .505 .217 .694 Career Highs: Pis: 12, vs. San Jose State (2-8-21) Rebs: 8, vs. Catholic Univ. (12-12-17) Asts: 3, vs. UC Irvine (11-27-20)	Last 14 gms. of 2020-21: 5.1 ppg, 26-of-45 FGs (57.7 pct.) Had 12 points vs. San Jose (2-8-21) (3rd career game in double figues) <u>Had more points last season (128) than the</u> <u>three previous combined (83)</u> Had more rebs. last season (93), than last three season combined (71) Had 16 assists last season (had zero in 71 minutes in 2019-20) Career 54.7 percent FG shooter Teams are 67-23 when he plays.
31 Nathan Mensah Forward, 6-10, 230, Sr31 (MEN-suh) Labadi, Accra, Ghana (Findlay Prep (Nev.))	PPG RPG APG FG 3FG FT 2021-22 8.0 10.0 2.0 4.4 - 0-2 2020-21 8.1 6.1 0.6 .579 .000 .600 Career Highs: Pts: 18, vs. Saint Mary's (12-22-20) Rebs: 15, at Arizona State (12-10-20) Asts: 4, vs. San Jose State (3-2-19)	2020-21 HM All-MW & All-Defensive Team Average per 40 min. in 20-21: 15.1 points, 11.3 rebounds, 2.6 blocks Had 10 pts. and 8 rebs. vs. Utah State in 2021 MW champion- ship game Has a block in 8 strt. gms Recorded 5th double-double with CH 18 pts., 13 rebs. & CH 6 blks. vs. SMC (12-22-20) Only SDSU player in last 25 seasons to produce a game with 18-13-6 in those categories No. T-8 on SDSU career blocks list (102).
333 Aguek Arop Forward, 6-6, 220, Sr3L (ah-GWUK ah-ROPE) Omaha, Neb. (Omaha South HS)	PPG RPG APG FG 3FG FT 2021-22 -	Last 14 gms. played: 53 pts. (3.8 ppg), 22-35 (62.9 pct.) FGs, 3 blocks in 147 mins Has 85 points in his last 21 gms played Last season, averaged 12.0 pts. and 6.6 rebs. per 40 minutes played <u>56-of-96 rebs since 2019-20 are on off. glass</u> Avg. 4.3 offensive rebounds per 40 minutes last season Multiple offensive rebounds in 10 of 20 games he has played Has a 7-foot wingspan Good mid-range game & deadly from 15 ft.
Brian Dutcher 5th year Head Co 23rd season at SDSU / 33rd sea		 His teams are 82-5 when owning a higher F6 pct. His teams are 63-4 when the opponent shoots 40 pct. or less from the floor.

SAN DIEGO STATE PLAYER NOTES Marriott Center | Provo, Utah | Nov. 12, 2021

SCHEDULE/RESULTS **Opponent (Television/Stream)** Note N.3 ST. KATHERINE (exhibition) W, 65-44 » SDSU is 3-0 vs. the Firebirds and have won 28 consecutive exhibition contest N.9 UC RIVERSIDE (YurView) W, 66-53 » San Diego State is 12-0 all-time; 8-0 in four matchups in Viejas and have an average margin of victory of 21.3 points in those games » The Aztecs defeated the Cougars 76-71 in its last game in Provo (11/9/19), but are just 4-29 all time at BYU N.12 at Brigham Young (BYUtv) ARIZONA STATE (CBSSN) » SDSU leads the series 19-10, incl. 2-0 in the last two in Viejas; the Aztecs won at ASU last season (80-68) when the Sun Devils were ranked No. 23 N.18 N.20 UT ARLINGTON (YurView) » This will be the first meeting between these programs; SDSU is 2-3 at home against Sun Belt Conference teams » The Hoyas won the only meeting, a 71-53 victory in Washington D.C. during the 1981-82 season N.25 ^vs. Georgetown (ESPN2) » USC leads the series 10-3, but SDSU has taken the last two meeting (in the 2011-12 & 2012-13 seasons); SDSU & Saint Joseph's have never met N.26 ^vs. USC/Saint Joseph's (ESPN2/ESPNU) LONG BEACH STATE (Stadium) » The Aztecs have won 14 of the last 15 matchups, including the last six straight; Overall SDSU has a 38-22 advantage in the all-time series N.30 » The Aztecs have won 6 of the 11 all-time meetings, but are 1-2 on a neutral court, including a 74-49 win at Cal Poly in 2020-21 season D.4 at Michigan (CBS) CAL STATE FULLERTON (YurView) » San Diego State are 21-10 all-time against CS Fullerton; On its home floor SDSU is 12-4 against the Titans D.8 » The Aztecs have won 6 of the 11 all-time meetings, but are 1-2 on a neutral court, including a 74-49 win at Cal Poly in 2020-21 season D.17 #vs. Saint Mary's (FloSports) D.22 UC SAN DIEGO (Stadium) » SDSU leads 11-0 in the all-time series (all games played on the Aztecs home court); This will be the first meeting as Division I opponents D.28 SAN DIEGO CHRISTIAN (YurView) » Aztecs are 9-0 vs. San Diego Christian; SDSU has outscored SDCC 762-to-448 in the series, an average of 84.6-to-54.2 points per game. *at UNLV (CBS) » Aztecs are 17-2 in last 19 vs. UNLV (any location); SDSU 11-1 in its last 12 games vs. UNLV at Thomas & Mack Center J.1 » San Diego State snapped a three game slide at home to Fresno State in 2019-20, but is 7-3 in last 10 contests vs. the Bulldogs at Viejas J.5 *FRESNO STATE (FS1) *NEVADA (CBS) » SDSU is 9-0 vs. Nevada at home in the MW era, including last year's series sweep, and is 11-1 all-time at home vs. the Wolf Pack J.8 J.12 *at Wyoming (CBSSN) » Will be the Aztecs' second game in Laramie since Dec. 27, 2017; 9-1 in last ten games vs. Cowboys regardless of location J.15 *at New Mexico (CBSSN) » The 28-point win (85-57 on 1-29-20) in its last game at New Mexico is SDSU's largest in The Pit in 42 all-time games (12-30 record at UNM) *UNLV (CBSSN) » SDSU had gone 342 days without a loss & had a 26-game win streak snapped the last time UNLV was in Viejas (2-22-20). SDSU is 6-1 in the last 7 in VA J.18 J.22 *BOISE STATE (CBSSN) » San Diego State is 7-2 all-time at home against the Broncos & has won the last five in a row at Viejas Arena » SDSU is 4-3 at USU in the MW era & last season handed SDSU back-to-back losses for the first time in 48 games (March 6 & 9, 2019) J.26 *at Utah State (FS1) *NEW MEXICO (FS1) » The Aztecs 25.5 average margin of victory in 2019-20 is largest by any UNM opponent in at least 25 years; 6-1 in last seven vs. UNM at home J.31 F.4 *at Colorado State (FS1) » SDSU is 11-4 in its last 15 at CSU. The last two times CSU lost by double digits in Moby Arena, it has been at the hands of the Aztecs F.9 » San Diego State's first game in San Jose since 2-2-19; Aztecs are 12-1 in the last 13 vs. SJSU including 5-1 on the Spartans court *at San Jose State (CBSSN) *AIR FORCE (CBSSN) » SDSU is 33-6 vs. Air Force in games played in San Diego; Aztecs are 14-0 in Viejas against the Falcons since the 2005 season F.12 » Aztecs overcame 10-pt. 2nd half deficit on 2-1-20; SDSU is 7-0 vs. Utah State at home since Aggies joined the league in '13-14 E15 *UTAH STATE (CBSSN) » Dating back to 1941, SDSU is 24-33 in Fresno, but in the 12 games since the Save Mart Center opened the Aztecs are 8-4 E19 *at Fresno State (CBSSN) F.22 *at Boise State (CBSSN) » SDSU broke a three-game winless streak in Boise on 2-16-20, its last trip to at ExtraMile Arena, and is 4-5 all-time in Boise F.25 *SAN JOSE STATE (FS1) » The Aztecs are 30-8 all-time vs. SJSU at home and 12-1 in their last 13, including nine in a row

M.1 *COLORADO STATE (COSSII) » SDSU has won six of the last seven meetings; 18-4 vs. Colorado State all-time in Viejas Arena

M.5 *at Nevada (CBSSN) » In its last appearance in Reno (W, 83-76 on 2-29-20), SDSU snapped UNR's 20-game home MW winning streak; Aztecs are 6-5 all-time in Reno

Mountain West Championship (Thomas & Mack Center; Las Vegas, Nev.)

M.9 First Round (MMN) » The Aztecs will be in search of their seventh Mountain West tournament championship.

M.10 Quarterfinal (CBSSN)» San Diego State has won tourney titles in 2002, 2006, 2010, 2011, 2018, and 2021.

M.11 Semifinal (CRSSN) » SDSU is 37-16 all-time at the MW Championship, representing the best overall record in league history.

M.12 Championship (CBS)» San Diego State has won a Mountain West-high 14 conference crowns (regular season, tournament).

^ - Payom Wooden Legacy, Anaheim Arena, Anaheim, Calif.; # - Jerry Colangelo Classic, Footprint Center, Phoenix, Ariz.; * - Mountain West game. All times are local to the site. Games and times are subject to change.

unranked each of the last two seasons but nonetheless have spent 22 weeks in the polls since the start of the 2019-20 campaign, dimbing as high as No. 4 in 2019-20 and to No. 16 in 2020-21. Each of the last two seasons the Aztecs have ended the season nationally-ranked.

- San Diego State prepped for the regular season with a 65-44 victory over Saint Katherine. The Aztec defense was in regular-season form, holding the opposition to 14 points in the first half and not allowing consecutive made field goals until the 49th and 50th attempts of the evening.
- Brian Dutcher is in his fifth season as San Diego State's head coach and his 23rd season on the Aztec sidelines. In his four seasons as head
 coach, he has led the Aztecs to four conference titles, a 97-31 overall record and has already been named the national coach of the year and
 twice named Mountain West Conference Coach of the Year.

AZTECS INK TWO 4-STAR PROSPECTS

SAN DIEGO – One of the most exciting days of the year is National Signing Day and fans of San Diego State men's basketball have a lot to be excited about. The Aztecs have inked a pair of 4-start recruits in Elijah Saunders and Miles Byrd. Head men's basketball coach Brian Dutcher made the announcement on Wednesday afternoon.

Saunders is a 6-8, 220 pound forward who will graduate from Sunnyslope High School in Phoenix, Ariz., this year. He is a 4-star recruit, nationally ranked No. 115 at his position and No. 23 at power forward and No. 8 in Arizona according to 247Sports, who has a big body and is equally comfortable down on the block as well as beyond the 3-point line. Saunders can run the floor, has a quick release, and scores with his back to the basket as well as off the bounce. He has shown the ability to attack closeouts, handle the ball, & finish thru contact.

As a junior, the No. 145 ranked recruit in the nation, according to Rivals, averaged 15.7 points, 6.5 rebounds, and 2.0 assists in 22 games according to Maxpreps. Sunnyslope finished the season on an 11-game winning streak and were 21-1 overall on its way to the 2021 Arizona Interscholastic Association (AIA) Conference 6A Boys Basketball State Championship and were ranked No. 4 in the state. Saunders was named to The Arizona Republic All-Arizona team.

MEDIA RELATIONS

MEDIA RELATIONS OFFICE

Fowler Athletics Center 5302 55th Street, Suite 3014 San Diego, CA 92182 Office: 619.594.5547 Fax: 619.582.6541

MIKE MAY

Senior Associate A.D. of Communications and Media Relations Coaching Staff Interviews E-Mail: mmay@sdsu.edu Office: 619.594.5547 Cell: 619.957.8372

RICHARD STERN

Assistant Media Relations Director Student-Athlete Interviews E-Mail: rstern@sdsu.edu Office: 619.594.5548 Cell: 408.318.8111

SERIES VS. BRIGHAM YOUNG

Series: E	Brigham Young (Vieigs Arena)	leads, 49-25	1	7-19 (7-9)
		er)		
Neutro	I (Thomas & I	Mack)		. 4-1 (3-1)
SDSU as	Top 25 Tea	m 2-3	3 (H: 0-2, A: 0 [,]	-1, N: 2-0)
vs. Top 2	25 BYU Tear	n 5-8	B (H: 3-3, A: 0	-4, N: 2-1)
-	vs. BYU		2-1 (H: 1-	<u>1, A: 1-0)</u>
Date	SD BY	Location		Score
D.19.40		San Diego (AG)	W	49-45
D.20.40		San Diego (AG)	W	42-40
D.23.77		San Diego (SA)	W	104-88
F.3.79		*Provo	L	80-88
<u>M.1.79</u>		*San Diego (SA)	L	95-96
J.24.80	20	*San Diego (SA)	L	91-123
<u>M.1.80</u>	12	*Provo *Provo		81-114
J.8.81	17 15	*Provo *Can Diago (CA)	LW	73-84
<u>F.14.81</u> J.28.82	15	<u>*San Diego (SA)</u> *San Diego (SA)	W	<u>73-72</u> 80-66
J.20.02 F.27.82		*Provo (d)	L	66-106
J.14.83		*Provo	 L	74-96
F.12.83		*San Diego (SA)	L	67-69
J.21.84		*San Diego (SA)	W	79-75
F.16.84		*Provo	ot-L	92-94
J.12.85		*San Diego (SA)	W	89-70
J.31.85		*Provo	Ŵ	77-71
J.11.86		*Provo	 L	70-82
F.6.86		*San Diego (SA)	l	71-81
J.15.87		*Provo		82-94
F.26.87		*San Diego (SA)	l	68-85
J.9.88		*Provo		65-92
F.18.88	7	*San Diego (SA)	ot-W	82-80
J.12.89		*Provo	L	81-85
F.9.89		*San Diego (SA)	Ŵ	89-74
J.6.90		*San Diego (SA)	l	60-63
F.1.90		*Provo	Ĺ	58-75
J.3.91		*San Diego (SA)	Ĺ	61-73
F.7.91		*Provo	L	55-75
F.6.92		*San Diego (SA)	L	59-89
F.29.92		*Provo	L	78-98
J.21.93		*Provo	L	64-76
F.13.93		*San Diego (PG) (d)	L	73-80
J.20.94		*San Diego (PG)	ot-L	82-83
<u>F.10.94</u>		*Provo	L	87-101
J.12.95		*Provo	L	57-66
F.18.95		*San Diego (PG)	W	58-52
J.13.96		*San Diego (PG)	W	83-76
<u>F.15.96</u>		*Provo	L	68-81
D.31.96		Provo (d)	ot-W	89-86
<u>N.14.97</u>		San Diego (SA) (so)	L	59-73
J.14.99		*San Diego (CA)	L	76-83
F.13.99		*Provo	L	76-93
F.3.00		*San Diego (CA)	L	50-72
<u>M.4.00</u>		*Provo	L	50-67
J.13.01		*Provo (d)	L	50-79
F.12.01		*San Diego (CA)	L	66-69
J.12.02		*Provo (d)	L	64-75
F.11.02		*San Diego (CA)	W	77-73
<u>M.7.02</u>		^N-Las Vegas (QF) (d		62-51
J.20.03		*San Diego (CA)	L	69-80
<u>F.17.03</u>		*Provo	<u> </u>	64-66
J.12.04		*San Diego (CA)	W	65-61
<u>F.9.04</u>		*Provo	ot-L	69-83
J.8.05		*Provo (:00)	W	59-57
F.7.05		*San Diego (CA)	W	66-58
J.21.06		*San Diego (CA)	W	88-61
F.22.06		*Provo	L	90-100
J.6.07		*Provo (d)	L	58-80
F.24.07	21	*San Diego (CA) (d)	W	86-74
J.23.08		*Provo	L	56-59
F.23.08	~ ~	*San Diego (CA)	W	69-65
<u>M.14.08</u>	24	^N-Las Vegas (SF)		54-63

In 2019-20, Saunders sophomore season, Sunnyslope was 23-6, including 9-3 in 5A League action. The team finished the year ranked No. 11 in the state. In his freshman year, Saunders played at Rancho Solano Prep in Scottsdale, Ariz., and averaged 5.8 points and 3.6 rebounds.

Saunders chose San Diego State over 24 other offers, including Miami, Notre Dame, South Carolina, St. John's and Virginia, as well as Mountain West programs UNLY, New Mexico, Nevada, Fresno State and San Jose State.

Byrd is a 6-7, 185-pound shooting guard who will graduate this year from Lincoln High School in Stockton, Calif. A four-star prospect, according to 247 Sports, Byrd is nationally rated as the No. 162 recruit, the No. 20 shooting guard and No. 15 in California. The lefty is the prototypical Aztec shooting guard.

He averaged a team-leading 19.0 points, 3.5 steals and 2.2 blocks in an eight-game COVID-19 shortened 2020-21 season. His 5.7 rebounds and 3.5 assists ranked second on the squad.

In a 28-game sophomore campaign his numbers were 12.3 points, 6.4 rebounds, 2.8 assists, 2.4 steals per game. Per 32 minutes played, he averaged 17.8 points, 9.3 rebounds, 4.0 assists, and 3.2 steals. Lincoln posted a 25-4 overall record, including 10-2 in Tri-City Athletic League play and competed in the CIF-Sac Joaquin Section 2020 Division I Boys Basketball Championship. Combined he shot better than 40 percent from the floor over the last two seasons.

His father, Calvin Byrd, is a former college basketball player and coach, most recently working at The University of the Pacific in Stockton. Byrd chose the Aztecs over ten other programs, including Washington, California, Stanford, Villanova, Saint Mary's, and Minnesota, as well as Mountain West programs Colorado State, New Mexico, and San Jose State

AZTECS ADD SAN DIEGO CHRISTIAN & ANNOUNCE FINAL TELEVISION PACKAGE

San Diego State Athletics has announced that Cox Communications' YurView network will televise four men's basketball home games, which are not included in its national television package. The games will be carried on Cox (channel 4/1004) and Spectrum (channel 4) in San Diego.

The games will also be available to Cox and Spectrum customers in Orange County and Palos Verdes (Cox channel 118), and Santa Barbara (Cox channel 4). They will also be streamed on the Mountain West Network, through a link at www.goaztecs.com and at www.YurView. com.

The UC Riverside (Nov. 9), UT Arlington (Nov. 20) and Cal State Fullerton (Dec. 8) games are all scheduled for a 7 p.m. PT tipoff. The Aztecs have also added a game against San Diego Christian on Dec. 28 and has a 6 p.m. PT tip.

With this announcement, all 16 San Diego State men's basketball regular-season home games will be televised.

OPENERS

- In its 101 seasons of basketball, the Aztecs are 68-33 (.673) in season opening games.
- This is the 52nd season of Division I basketball at San Diego State and the Aztecs are 33-19 (.635) in D I season-opening games
- San Diego State has won its last 17 home openers, regardless of if the game was the season opener.
- The Aztecs have won nine consecutive season openers, regardless of location.

AZTECS PREDICTED TO FINISH SECOND IN PRESEASON MEDIA POLL

- San Diego State has won a Mountain West-record 14 titles in men's basketball (eight regular season & six tournament), six more that any
 other Mountain West program, and despite that winning both the regular season and tournament crowns last season, has been predicted
 to finish in second by a poll of the media that regularly cover the conference.
- SDSU has been predicted to finish either first or second in the Mountain West media's preseason poll in each of the last eight years. It is
 also the 13th time in the last 17 years that San Diego State has been picked first or second in the Mountain West's preseason poll. The
 Aztecs have garnered at least one first-place vote in the preseason poll in seven of the last eight years.
- Complete Mountain West media preseason predicted order of finish is located in the column on page 4.

BRADLEY INCLUDED ON WOODEN, NAISMITH & JERRY WEST AWARD WATCH LISTS

Senior Matt Bradley has been included on three of the most prestigious watch lists in college basketball.

On Monday it was revealed that he is one of 50 players to be included on the Naismith National Player of the Year watch list.

On Tuesday he was named one of the early favorites to earn the 2022 John R. Wooden Award Men's Player of the Year and is the first Aztecs to garner the honors recognition since Malachi Flynn appeared on the national ballot in 2020.

In 2020-21, his third and final season competing for California, Bradley was 1-of-5 players in Division I to average 18.0 point per game, while shooting at least 45.5 percent from the floor, 36.4 percent from distance, a minimum of 82.1 percent from the line, and grab 4.6 rebounds per game. Except for his rebounding average, those other statistics would have all ranked the top-5 in the Mountain West last year. In addition, the San Bernardino, Calif., native, was one of 23 players in a Power-5 conference to shoot at least 45.5 percent overall and 36.4 percent from the bonus distance in 2020-21 and would have been the only player in the Mountain West to compile those stats last season.

A 2020-21 second-team All-Pac12 performer, he scored in double figures in 21 of the 22 games in which he appeared, finishing with 15+ points 15 times, and 20+ points 11 times, including a career-high 29 points vs. Colorado (2/13). His 11 20+ point games ranked No. 2 in the Pac-12 in 2020-21.

Over a three-year, 85 game career with the Bears, he scored 1,292 points and left California as the program's No. 21 career scorer. The 2021-22 Mountain West Preseason Newcomer of the Year is one of 12 players nationally to score at least 1,290 points in the last three seasons.

Bradley is the only player in the Mountain West conference to be included on the watch list.

Just under two weeks ago, Bradley was included on the Naismith Memorial Basketball Hall of Fame's initial watch list for the Jerry West Shooting Guard of the Year Award, the most prestigious individual honor a collegiate shooting guard can earn.

ROAD (AND NEUTRAL) WARRIORS

With San Diego State playing first road game of the season, here are some road and neutral site facts about SDSU:

- Since the start of the 2010-11 season, San Diego State's 80-45 (.640 record in road games is the ninth best in the nation).
- In 2019-20, the Aztecs' 16 road/neutral road wins were the most in the nation.
- In 2020-21 San Diego State was 4-1 in neutral site games and 10-3 in road & neutral site contests.

IT STARTS WITH DEFENSE

The Aztecs are known for defense. At the conclusion of last year's regular season...

- San Diego State ranked 8th in the nation in scoring defense (60.6 ppg) & held its opponent to 60 or fewer points 11 times.
- San Diego State was one of only eight teams in the nation that were limiting its opponents to 61.0 or fewer points per game.

- San Diego State's .387 field goal percentage defense was 7th in the nation & led the Mountain West.
- San Diego State was +3.9 in turnover margin which ranked No. 16 in the nation & led the Mountain West.
- San Diego State had 223 steals which ranked No. 14 in the nation & led the Mountain West.
- San Diego State ranked 12th in the nation in scoring margin at +13.5.

SERIES HISTORY VS. BRIGHAM YOUNG

- San Diego State's game at Brigham Young marks the 76th meeting in the series, the ninth most matchups against an opponent in Aztecs
 history. and the first encounter since SDSU's 61-33 victory over the Highlanders on Dec. 22, 2014, in Viejas Arena.
- The series began on Dec. 19, 1940, a 49-45 SDSU win in Aztec Gym, and the last meeting came on Dec. 18, 2020, one day shy of the 80th
 anniversary of that contest, but resulted in a 72-62 win for the Cougars in Viejas Arena.
- The last meeting in Provo, on Nov. 9, 2019, resulted in a 76-71 Aztec win. It was just the fourth win in 33 games in Provo for San Diego State and snapped a six-game losing streak in games played at Brigham Young. Prior to that game, the Aztecs last win in Provo came on Jan. 8, 2005, a span of 5,418 days between wins.
- San Diego State has defeated Brigham Young for the fourth straight meeting. This marks SDSU's longest win streak in the 73 all-time
 meetings against the Cougars.
- Brian Dutcher is facing Brigham Young, as a head coach, for the fourth time and has a 2-1 record against the Cougars. As an assistant he
 was on the bench for 32 meetings with BYU coming away with 19 victories. In total, since Dutcher has been on The Mesa, the Aztecs are
 15-20 against Brigham Young.
- All-time series meetings against Brigham Young can be found in the column on the previous and this page.
- Below are current Aztecs career statistics vs. Brigham Young.

SDSU	G-GS	FG-A	3FG-A	FT-A	REB	AVG.	A	TO	BS	ST	PTS	AVG	HI
Nathan Mensah	3-2	8-9	0-0	5-9	16	5.3	2	3	4	0	21	7.0	8
Aguek Arop	2-1	5-14	0-3	0-0	6	3.0	0	3	0	4	10	5.0	8
Adam Seiko	2-0	2-4	2-4	2-2	2	1.0	0	0	0	0	8	4.0	6
Trey Pulliam	2-1	2-12	0-2	1-2	6	3.0	6	2	0	2	5	2.5	3
Joshua Tomaic	1-0	1-4	1-2	0-1	2	2.0	0	0	0	2	3	3.0	3
Keshad Johnson	2-0	0-2	0-0	0-0	2	1.0	0	0	0	0	0	0.0	0
Lamont Butler	1-0	0-1	0-0	0-0	0	0	1	2	0	0	0	0.0	0

LAST TIME VS. BRIGHAM YOUNG

Brigham Young 72, San Diego State 62

Dec. 18, 2020 | Viejas Arena | San Diego, Calif. | Attn: 0

SAN DIEGO (AP) SAN DIEGO -- In a normal visit to San Diego State, the BYU Cougars would have to face a trash-talking student section and a sellout crowd of 12,414 at Viejas Arena.

Not this time. Because of COVID-19, Viejas Arena was empty Friday, which allowed the Cougars to focus strictly on the No. 18 Aztecs. Alex Barcello scored 22 points and Brandon Averette hit a huge 3-pointer with 51 seconds left for BYU, which blew a 17-point lead before beating San Diego State 72-62 despite Matt Mitchell's career-high 35 points.

Playing in the empty arena, without the taunts of The Show, made a huge difference for the Cougars, who are still reviled even though the teams haven't been in the same conference for a decade.

"I've had nightmares of us having zero points in the first 19 minutes of the game or something," BYU coach Mark Pope said.

Actually, it was almost the opposite, as BYU used its size advantage and effective offense to take a 35-20 halftime lead before hanging on in the second half.

"Granted it's minus the 15,000 and The Show, but to come in here and get a win is a huge deal against a big-time team," Pope added. "I do think there's a very, very legitimate chance they don't lose another game this season until the postseason. They're that good. And so to come in here and get out with a win is just a tribute to our guys and how tough they are."

Mitchell was remarkable in scoring 26 points in the second half. He spurred a 14-0 run with three 3-pointers and then had a steal and dunk that tied it 61.

But BYU (7-2) regained control and handed San Diego State (5-1) its first loss. The Aztecs won their first 26 games last season and were the nation's last undefeated team en route to a 30-2 record.

After Matt Haarms made a baseline jumper for a 63-61 BYU lead, Mitchell made one of two free throws. Averette then hit a 3 from straight on to put BYU up 66-62 with 51 seconds left.

"We've been doing this so long that can't you just picture that 3?" Pope said. "We beat them without The Show in here, and I don't know if we'd beat them with the Show in here. It's just different. But can't you just hear the gym? Like they're coming back, people are tearing their clothes off and going crazy and on fire. And then Brandon Averette bangs that 3 and the place goes deathly silent.

"That's how it felt when he shot it. In my mind, going live, that's how it felt for him to step up and make that big shot. There were so many huge plays but that's the fun one to talk about."

Barcello made four free throws in the last 35 seconds, sandwiched around a missed 3 by Mitchell, and Connor Harding made two free throws for the Cougars, who had a 40-26 rebounding edge.

Haarms and Averette scored 10 points apiece.

"Matt's performance was right up there," SDSU coach Brian Dutcher said. "We can take no celebration in that because we lost the game. It was fun to watch Matt put us on his shoulders but we didn't get a win, so it kind of went for naught."

Mitchell said BYU's defense "was fanned out a little bit and gave me space to work, gave me room to get to the basket, get to my spots. Some of my teammates couldn't make shots and I felt like there was a lid on the rim so I got a little more aggressive and shots started falling." Jordan Schakel had only three points on 1-of-9 shooting after scoring a career-high 25 points in an 80-68 win at Arizona State on Dec. 10.

BYU's biggest lead was 35-18 late in the first half before Mitchell made two free throws to make it 35-20 at halftime. SDSU shot just 25 percent and had eight turnovers in the first 20 minutes. Schakel had no points and missed his only two shots.

BIG PICTURE

<u>BYU:</u> The Cougars used an impressive half-court offense in staying ahead of the Aztecs in the second half. Late in the first half, they got consecutive 3-pointers from Spencer Johnson and Barcello. The Cougars lead the series 49-25.

San Diego State: The Aztecs couldn't handle BYU's size early. They shot only 25% and had eight turnovers in the first half.

SERIES VS. BRIGHAM YOUNG (continued)							
J.24.09			*Provo	L	71-77		
F.24.09			*San Diego (CA)	L	59-69		
<u>M.13.09</u>		25	^N-Las Vegas (SF)	W	64-62		
J.23.10		14	*San Diego (VA)	L	69-71		
F <u>.24.10</u>		13	*Provo	L	<u>68-82</u>		
J.26.11	4	9	*Provo	L	58-71		
F.26.11	6	7	*San Diego (VA) (d)	L	67-80		
<u>M.12.11</u>	7	8	^N-Las Vegas (CH) (d)	W	72-54		
<u>N.24.14</u>	15		N-Lahaina (MI-QF)	2ot-W	<u>92-87</u>		
D.22.18			San Diego (VA) (d)	W	90-81		
<u>N.9.19</u>			Provo (d)	W	76-71		
D.18.20	18		San Diego (VA) (d)	L	62-72		

AZTEC COACHING STAFF

HEAD COACH

BRIAN DUTCHER

- 5th season as head coach (96-31 record)
- 23rd year at SDSU
- 1989 NCAA champion
- ✤ 3 NCAA title game appearances
- 18 NCAA tournament appearances
- ✤ 14-time Mountain West champion
- ✤ 2020 USA Today National Coach of the Year
- ✤ 2020 & 2021 MW Coach of the Year (coaches & media)
- 2020 & 2021 NABC District 17 Coach of the Year
- ✤ 2020 USBWA District IX Coach of the Year

ASSISTANT COACH

DAVE VELASQUEZ

- 20th season at San Diego State, 9th as AC
- Started as a student manager in 2002-03, then head manager, walk-on, scholarship athlete, director of player development and now AC

ASSISTANT COACH

CHRIS ACKER

- ✤ 3nd season with San Diego State
- 7th year as a Division I AC
- Was 92-9 in six years as HC at Citrus College in Los Angeles
 - ♦ Won a state title w/ Citrus College in 2008
 - Played professionally in both internationally and domestically

ASSISTANT COACH

JAYDEE LUSTER

- 1st season at San Diego State
- + 6th season as a Division I AC

30-WIN SEASONS IN CALIFORNIA (since 2010-11)

California schools that have compiled 30 win seasons since the start of the 2010-11 campaign.

San Diego State (3) 34-3 (2010-11) 31-5 (2013-14) 30-2 (2019-20) Saint Mary's (1) 30-6 (2017-18) UCLA (1) 31-5 (2016-17)

2021-22 MW STANDINGS

	Conference			Over	Overall			
	W	L	Pct.	W	L	Pct		
San Diego St.	0	0	.000	1	0	1.000		
Boise State	0	0	.000	1	0	1.000		
Colorado State	0	0	.000	1	0	1.000		
Fresno State	0	0	.000	1	0	1.000		
Nevada	0	0	.500	1	0	1.000		
New Mexico	0	0	.000	1	0	1.000		
UNLV	0	0	.000	1	0	1.000		
Wyoming	0	0	.000	1	0	1.000		
Air Force	0	0	.000	0	0	.000		
San Jose State	0	0	.000	0	0	.000		
Utah State	0	0	.000	0	1	.000		

2021-22 MW PREDICTED ORDER OF FINISH

Place	Team	Points (1st place votes)
1.	Colorado State	. 207 (11)
2.	San Diego State	201 (7)
3.	Nevada	189 (2)
4.	Boise State	147
5.	Utah State	127
6.	Fresno State	119
7.	UNLV	109
8.	New Mexico	79
	Wyoming	79
10.	San Jose State	40
11.	Air Force	23

2020-21 MW PRESEASON AWARDS

Preseason All-Conference Team

David Roddy, Jr., F, Colorado State Isaiah Stevens, Jr., G, Colorado State Orlando Robinson, Jr., F, Fresno State Grant Sherfield, Jr., g, Nevada Bryce Hamilton, Sr., G, UNLV

Preseason Player of the Year Grant Sherfield, Jr., g, Nevada

<u>Preseason Newcomer of the Year</u> Matt Bradley, Sr., G, San Diego State

Preseason Freshman of the Year Keshon Gilbert, G, UNLV

SERIES HISTORY VS. WEST COAST CONFERENCE

vs. CURRENT MEMBERSHIP

vs. WCC: 137-156 (H: 89-55, A: 39-95, N: 9-6) Streak: W1 (last: D.22.20 vs. Saint Mary's)

	W	L
Brigham Young	25	49
Gonzaga	2	2
Loyola Marymount	33	26
Pacific	13	12
Pepperdine	18	36
Portland	3	5
Saint Mary's	6	6
San Diego	32	19
San Francisco	4	2
Santa Clara	1	0
TOTAL	137	157

UTAH FRIENDLY

Since the start of the 2013-14 season, San Diego State 19-7 against the four schools it has played from the state of Utah, and 17-5 in regular season meetings with those four schools. In that time frame:

- SDSU is 13-8 against Utah State
- SDSU is 3-1 against BYU
- SDSU is 2-1 against Utah
- SDSU is 1-0 against Southern Utah

DUTCHER KEEPS THE BALL ROLLING ON

Brian Dutcher has been on The Mesa for 22 seasons, 18 of them as the top man on San Diego State Hall of Fame Head Coach Steve Fisher's bench. In that time he experienced 483 victories, 14 Mountain West titles and helped the Aztecs to 15 postseason tournaments, including 10 NCAA appearances and a pair of Sweet 16 berths (2011, 2014).

- Since his ascension to the top job prior to the 2017-18 season, he has captured four Mountain West crowns and guided his team to the championship game in the league tournament each year.
- In his inaugural campaign, in 2017-18, he was the only first-year Division I head coach to guide his team to the NCAA Tournament.
- He is the only head coach in program history to win at least 20 games in each of his first four seasons.
- His 97 wins in his first four seasons are a program record for victories in a coach's first four campaigns.
- His 96 wins to date are the most of any head coach who started at his current institution at the start of the 2017-18 season.

SDSU VS. THE WCC

- San Diego State is 137-156 in its last 10 vs. current members of the West Coast Conference and 18-9 since the start of the 2009-10 season.
- In the Dutcher era, the Aztecs have emerged the victor in seven of its nine games against WCC opponents and has an average margin of victory of 10.3 points per game.
- San Diego State is facing its first of two WCC teams this season, and will play Saint Mary's on Dec. 17 in Phoenix's Footprint Center.
- Overall San Diego State is 137-157 (H: 90-56, A: 39-95, N: 8-6) vs. current WCC teams.

STREAKS ON THE LINE FOR THE AZTECS ON FRIDAY

When the Aztecs play at Brigham Young on Friday here are the streaks that are on the line for SDSU:

- 11-game win streak against UC Riverside.
- 16-game streak in home openers.
- 9-game home winning streak.
- 8-game streak in season openers.

LAST TIME OUT

San Diego State 66, UC Riverside 53

Nov. 9, 2021 | Steve Fisher Court at Viejas Arena| San Diego, Calif. | Attn: 11,729

SAN DIEGO – Matt Bradley led all scorers with 23 points and Trey Pulliam added 15 as the San Diego State men's basketball team defeated the UC Riverside Highlanders 66-53 to open the 2021-22 season on Tuesday night in Viejas Arena.

"Obviously, it's a very good Riverside team and we knew this would be a test,"Aztecs coach Brian Dutcher said. "We prepared hard for it. They were good, but our defense over the years has been good and it was good again tonight. We knew they had to make a lot of threes to beat us. They caught us in some help situations where they kicked it out. They're well coached and they're disciplined, and they play the right way. We had enough grit and toughness about us to be productive at both ends of the floor. I thought Trey Pulliam did a good job getting to his mid-range game and Matt Bradley attacked the paint well. We played downhill against them and we weren't just stuck on the perimeter. We were aggressive getting downhill to the basket and I thought that helped us."

Bradley's 23 points are the most for an Aztecs (1-0) in his debut since Jerome Habel scored 23 against California on Nov. 18, 2006. Bradley has scored in double figures in 14 straight games.

San Diego State's win over UC Riverside (0-1) was its 12th in as many tries and is the second longest active winning streak for the program against any opponent. It is also the 16th straight victory against an in-state opponent, the 20th straight against a Big West foe and the ninth consecutive season opening win.

The lead changed five times in the first 13 minutes, but a layup by Keshad Johnson with 6:55 to go in the half gave San Diego State a 22-20 lead, one it would not relinquish. The Aztecs used a 10-0 run late in the half to build a double-digit lead and took a 40-30 advantage into halftime.

UC Riverside got the lead down to four points three times in the second half before the Aztecs put the game away and won by 13.

Pulliam reached double figure scoring for the fifth time in the last six games and Nathan Mensah added eight points, 10 rebounds and a pair of blocks. He has 102 blocks in his career and is now tied with Billy White for No. 8 on the program's career blocked shots list.

San Diego State next travels to Brigham Young for a Friday matchup with the Cougars in Provo. The tip is scheduled for 7 p.m. MT.

TOP-25 FACTS

- San Diego State spent seven weeks overall and five consecutive in the AP Top-25 Poll last season.
- The Aztecs debuted at No. 24 on Dec. 7, 2020 and then from Feb. 15 to March 15, 2021, went from No. 25 to 22 to 19 to 19 and finished No. 16.
- San Diego State's longest consecutive streak of weeks being ranked in the AP Top-25 is 22 straight polls (Dec. 2, 2013 to Dec. 15, 2014).
- In total, the Aztecs have appeared in the AP Poll for 88 weeks, and all have come since the start of the 2010-11 campaign.
- Prior to the 2019-20 season, the last time the Aztecs had been ranked in the Coaches Poll was March 9, 2015. Since the start of the 2019-20 season San Diego State has appeared in the Coaches Poll 20 times.
- From the start of the 2010-11 season to the end of the 2020-21 season, San Diego State's 88 appearances in the AP poll are the most of
 any school in California.

2021-22 SAN DIEGO STATE ALPHABETICAL ROSTER

Most Recent Division I Season E<u>xp.</u> Name Pos. Ht. Wt. Yr. PPG RPG APG Hometown (High School/Previous School) No. Cade Alger 6-9 190 So. SQ 0.3 0.0 Ripon, Calif. (Ripon Christian High/Seattle University) 14 F 1.6 2.3 0.7 Omaha, Neb. (Omaha South High) 33 Aguek Arop 220 3L 4.2 F 6-6 Sr. Santo Domingo, Dominican Republic (SPIRE Academy (Ohio)/Duquesne) Chad Baker-Mazara[^] G 190 9.5 2.9 20 6-7 So. TR 1.1 Los Angeles, Calif. (Westchester High) 21 Jared Barnett G 6-1 145 Jr. SQ 0.5 0.3 0.5 Matt Bradley^ 220 TR 18.0 4.6 1.7 San Bernardino, Calif. (Wasatch (Utah) Academy/California) 3 G 6-4 Sr. 190 SQ 0.0 0.0 Ladera Ranch, Calif. (Tesoro High) 42 Triston Broughton G 6-4 So. 0.0 Tyler Broughton 190 SQ 0.0 0.0 0.3 Ladera Ranch, Calif. (Tesoro High) 24 G 6-4 So. Lamont Butler 6-0 200 So. 1L 4.3 1.7 1.5 Moreno Valley, Calif. (Riverside Poly High) 5 G Bamako, Mali (Teikyo Nagaoka High (Niigate, Japan)/Portland) 22 Tahirou Diabate^ F 6-9 225 *Sr. TR 9.6 5.1 0.4 10 Keith Dinwiddie Jr. G 6-0 185 So. SQ 5.1 0.3 0.4 Los Angeles, Calif. (Fairfax Senior High) 12 Che Evans 6-5 210 So. SQ 1.1 0.5 0.2 Baltimore, Md. (Neumann-Goretti High) Demarshay Johnson Jr. G 210 HS Richmond, Calif. (Salesian College Prep) 11 6-10 Fr. ---------2.8 0 Keshad Johnson 210 2L 4.0 0.5 Oakland, Calif. (San Leandro High) F 6-7 Jr. 3.9 Houston, Texas (The Kindaid School/TCU) 13 Jaedon LeDee^+ F 6-9 240 TR 5.8 0.3 Sr. 230 5.9 0.5 Labadi, Accra, Ghana (Findlay Prep (Nev.)) 31 Nathan Mensah F 6-10 Sr. 3L 8.1 Calabasas, Calif. (Calabasas High) 32 Derek Morhar G 6-5 165 RFr. HS ---------2.4 2.7 Bryan, Texas (Consolidated High/Navarro College) Trey Pulliam 6-3 180 *Sr. 2L 7.3 4 G 2 Adam Seiko 210 3L 1.3 0.8 Boston, Mass. (Sierra Canyon High (Calif.)) G 6-3 Sr. 4.2 23 Joshua Tomaić 6-9 230 *Sr. 1L 3.3 0.6 Lanzarote, Spain (Canarias Academy/University of Maryland) F 4.6 6-5 190 HS Max Wilson G Fr. Vienna, Va. (Oakton High) 25 ------

^ - Stats from the final full season at his previous Division I institution. * - utilizing the extra year of eligibility offered by the NCAA due to COVID-19. + - Will sit out the 2021-22 season due to NCAA transfer rules

2021-22 SAN DIEGO STATE NUMERICAL ROSTER

Nost R	ecent Division I Sec	ison								
No.	Name	Pos.	Ht.	Wt.	Yr.	Exp.	PPG	RPG	APG	Hometown (High School/Previous School)
0	Keshad Johnson	F	6-7	210	Jr.	2L	4.0	2.8	0.5	Oakland, Calif. (San Leandro High)
2	Adam Seiko	G	6-3	210	Sr.	3L	4.2	1.3	0.8	Boston, Mass. (Sierra Canyon High (Calif.))
3	Matt Bradley^	G	6-4	220	Sr.	TR	18.0	4.6	1.7	San Bernardino, Calif. (Wasatch (Utah) Academy/California)
4	Trey Pulliam	G	6-3	180	*Sr.	2L	7.3	2.4	2.7	Byron, Texas (Consolidated High/Navarro College)
5	Lamont Butler	G	6-0	200	So.	1L	4.3	1.7	1.5	Moreno Valley, Calif. (Riverside Poly High)
10	Keith Dinwiddie	G	6-0	185	So.	SQ	5.1	0.3	0.4	Los Angeles, Calif. (Fairfax Senior High)
11	Demarshay Johnson .	Ir. G	6-10	210	Fr.	HS				Richmond, Calif. (Salesian College Prep)
12	Che Evans	F	6-5	210	So.	SQ	1.1	0.5	0.2	Baltimore, Md. (Neumann-Goretti High)
13	Jaedon LeDee^+	F	6-9	240	Sr.	TR	5.8	3.9	0.3	Houston, Texas (The Kindaid School/TCU)
14	Cade Alger	F	6-9	190	So.	SQ	1.6	0.3	0.0	Ripon, Calif. (Ripon Christian High/Seattle University)
20	Chad Baker-Mazara	^ G	6-7	190	So.	TR	9.5	2.9	1.1	Santo Domingo, Dominican Republic (SPIRE Academy (Ohio)/Duquesne)
21	Jared Barnett	G	6-1	145	Jr.	SQ	0.5	0.3	0.5	Los Angeles, Calif. (Westchester High)
22	Tahirou Diabate^	F	6-9	225	*Sr.	TR	9.6	5.1	0.4	Bamako, Mali (Teikyo Nagaoka High (Niigate, Japan)/Portland)
23	Joshua Tomaić	F	6-9	230	*Sr.	11	4.6	3.3	0.6	Lanzarote, Spain (Canarias Academy/University of Maryland)
24	Tyler Broughton	G	6-4	190	So.	SQ	0.0	0.0	0.3	Ladera Ranch, Calif. (Tesoro High)
25	Max Wilson	G	6-5	190	Fr.	HS				Vienna, Va. (Oakton High)
31	Nathan Mensah	F	6-10	230	Sr.	3L	8.1	5.9	0.5	Labadi, Accra, Ghana (Findlay Prep (Nev.))
32	Derek Morhar	G	6-5	165	RFr.	HS				Calabasas, Calif. (Calabasas High)
33	Aguek Arop	F	6-6	220	Sr.	3L	4.2	2.3	0.7	Omaha, Neb. (Omaha South High)
42	Triston Broughton	G	6-4	190	So.	SQ	0.0	0.0	0.0	Ladera Ranch, Calif. (Tesoro High)

^ - Stats from the final full season at his previous Division I institution. * - utilizing the extra year of eligibility offered by the NCAA due to COVID-19. + - Will sit out the 2021-22 season due to NCAA transfer rules

Head Coach:	Brian Dutcher (Minnesota, 1982), Fifth Season (23rd Season Overall at SDSU)								
Assistant Coaches:	David Velasquez (San Diego State, 2007), Ninth Season (20th Season Overall at SDSU)								
	Chris Acker (Chaminade, 2004), Third Season (Third Season Overall at SDSU)								
	JayDee Luster (Wyoming, 2011) First								
Assistant to the Head Coach:	Mark Fisher (Michigan, 2001), Ninth Season (20th Season Overall at SDSU)								
Assistant A.D Director of Operations:	Matt Soria (San Diego State, 2002), 15th Season (22nd Season Overall at SDSU)								
Director of Player Development:	JD Pollock (Kennesaw State, 2009), Fifth Season (Fifth Season Overall at SDSU)								
Graduate Assistant:	Michael Sohikish (San Diego State, 2019) Second Season (Sixth Season Overall at SDSU)								
PROMOUNCIATIONS									
PRONOUNCIATIONS									
Cade Alger Triston & Tyler B	roughton Che Evans	Jaedon LeDee	Derek Morhar	Adam Seiko					
AL-jer (like Alger Hiss) BROUGHT-in	shay	JAY-den	MORE-har	SAY-ko					

Aguek Arop uh-GWUK uh-ROPE

Tahirou Diabate Tah-HERO DEE-uh-bot-aye

Keshad Johnson KEY-shawd

Nathan **Mensah** MEN-suh Trey Pulliam

tray pull-EE-um

Joshua **Tomaić** toe-MY-itch

SDSU BROADCAST ROSTER San Diego State at Brigham Young | Marriott Center | Provo, Utah | Nov. 12, 2021

2

Guard

#5

Guard

12

Forward

Baltimore, Md.

Adam Seiko

6-3, 210, Senior - 3L

Lamont Butler

Moreno Valley, Calif.

Che Evans

6-5, 210, Sophomore - SQ

- APG:

Neumann-Goretti High


PPG: - RPG:

Riverside Poly High

6-2, 200, Sophomore - 1L

PPG: 0.0 RPG: 4.0 APG: 1.0

Boston, Mass.



0 Keshad Johnson Forward 6-7, 210, Junior - 2L Oakland, Calif. San Leandro High PPG: 4.0 RPG: 2.0 APG: 0.0 FG%: 50.0 3FG: 0.0 FT%: 0.0



#4 Trey Pulliam Guard 6-3, 180, Senior - 2L Bryan, Texas Consolidated High/Navarro College PPG: **15.0** RPG: **4.0** APG: **1.0** FG%: **43.8** 3FG%: **33.3** FT%: -



#11 Demarshay Johnson Jr. Forward

6-9, 210, Freshman - HS Richmond, Calif. Salesian College Prep PPG: - RPG: - APG: FG%: - 3FG%: - FT%:



20 Chad Baker-Mazara Forward

6-7, 190, Sophomore - TR Santo Domingo, Dominican Republic SPIRE Academy/Duquesne PPG: 6.0 RPG: 6.0 APG: 0.0 FG%: 25.0 3FG%: 0.0 FT%: 80.0

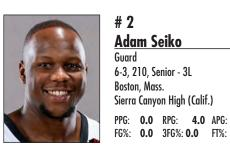


#31 Nathan Mensah

Forward 6-10, 230, Senior - 3L Labadi, Accra, Ghana Findley Prep (Nev.) PPG: 8.0 RPG: 10.0 APG: 2.0 FG%:100.0 3FG%: - FT%: 0.0



Assistant Coach Dave Velasquez 9th season (202-69, 108-35 MW) **Defensive emphasis** 20th season overall at SDSU In 2002-03 was a student manager, then head manager, walk-on, scholarship athlete, director of player development and now AC









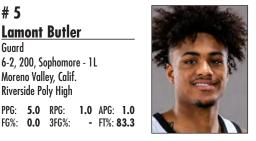
FG%: - 3FG%: - FT%: # 22 Tahirov Diabate Forward

6-9, 225, Senior - TR Bamako, Mali Teikyo Nagaoka High/Portland PPG: 1.0 RPG: 2.0 APG: 0.0 FG%: 0.0 3FG%: 0.0 FT%: 50.0

Aquek Arop 6-6, 220, Senior - 3L Omaha, Neb. Omaha South High - RPG: - APG: - 3FG%: - FT%:

Assistant Coach Chris Acker 3rd season (54-7, 31-4 MW) Offensive emphasis 7th season as a Division 1 AC In 6 seasons as HC at Citrus College (92-9), and led Citrus to a California state title in 2008













#3

Matt Bradlev Guard

6-4, 220, Senior - TR San Bernardino, Calif. Wasatch Academy/California

PPG: 23.0 RPG: 2.0 APG: 1.0 FG%: 61.5 3FG%: - FT%: 77.8

10 Keith Dinwiddie Jr. Guard 6-0, 185, Sophomore - SQ Los Angeles, Calif.

Fairfax Senior High PPG: 0.0 RPG: 0.0 APG: 0.0 FG%: 0.0 3FG%: - FT%:

#14

Cade Alaer Forward 6-9, 190, Sophomore - SQ Ripon, Calif. Ripon Christian High/Seattle U - RPG: - APG: PPG: - 3FG%: - FT%: FG%:

23 Joshua Tomaić Forward 6-9, 230, Senior - 1L Lanzarote, Canary Islands, Spain

Canarias Academy/Maryland PPG: 4.0 RPG: 1.0 APG: 1.0 FG%: 33.3 3FG%: 33.3 FT%: 50.0

Head Coach

Brian Dutcher 5th season (97-31, 53-18 MW) Honors USA Today National Coach of the Year 2x NABC Divison I District 17 Coach of the Year **IISBWA** District IX Couch of the Year 2x MW Coach of the Year Naismith Coach of the Year Finalist

Assistant Coach

JayDee Luster 1st season (1-0, 0-0 MW) **Recruiting emphasis** 6th season as a Division I AC



BRIAN DUTCHER

Head Coach Fifth Season • 23rd Season Overall at SDSU • Minnesota, 1982

Brian Dutcher enters his fifth season as San Diego State head coach after four years in which he led the Aztecs to four Mountain West title games, its conference-record 11th, 12th, 13th and 14th Mountain West crowns and two NCAA tournament bids. He is the only coach in the 100-year history of San Diego State men's basketball to win at least 20 games in each of his first four seasons at the helm of the program.

In the COVID-affected season of 2020-21, the Aztecs were once again the cream of the Mountain West crop posting a 23-5 record, including a 14-3 mark in league play. San Diego State won the league's regular season and tournament crowns to earn an automatic bid to the NCAA tournament, where it was a 6-seed. For the second straight year, Dutcher was named Coach of the Year of both the Mountain West and NABC Division I District 17.

The Aztecs opened the season with a win over No. 22 UCLA and just over two weeks later won at No. 23 Arizona State. The team reached the Mountain West title game for the fourth straight season and earned a measure of revenge in the championship game, defeating Utah State, 68-57, the team that had knocked them off in the previous two league title games.

In 2019-20 his squad ripped off a program-record 26 straight wins to open the season and peaked, for eight weeks, at a No. 4 ranking in both the Associated Press and USA Today Coaches top-25 polls, before finishing the regular season at No. 6. The Aztecs went 30-2 on the year, including 17-1 in Mountain West play and Dutcher earned USA Today National Coach of the Year, Mountain West Coach of the Year (in both the coaches and media polls), National Association of Basketball Coaches (NABC) Division I District 17 Coach of the Year and United States Basketball Writers Association (USBWA) District IX Coach of the Year. In addition, he was one of five finalists for the 2020 Werner Ladder Naismith Men's College Coach of the Year Award.

In program history, his team's 30 wins in 2019-20 are the third most in a season and its two defeats are the fewest. SDSU's 17 wins in conference play are the most in program history, and its one loss is the fewest in the Aztecs' Division I era and equals the fewest since 1926-27, when it moved from junior college competition to the National Association of Intercollegiate Athletics (NAIA). San Diego State opened the 2019-20 league slate with a 15-game winning streak which set a new Mountain West record.

Led by junior guard and consensus All-American Malachi Flynn, the team won the Continental Tires Las Vegas Invitational with a blow out victory over Creighton and a 16-point comeback win against Iowa in the championship game. A month later, the Aztecs handed Utah a 28-point drubbing in the Basketball Hall of Fame Classic three days after the Utes defeated then No. 6 Kentucky.

In addition to Flynn, forwards Matt Mitchell and Yanni Wetzell and guard KJ Feagin, were recognized by the MW in its postseason awards as well as numerous national outlets.

With the expected return for the postseason of forward Nathan Mensah, who had been sidelined for the final 19 games of the year, San Diego State was poised for a deep run in the NCAA Tournament. The Aztecs were projected to be either a No. 1 or No. 2 seed and some felt were a Final Four team, but the coronavirus pandemic put an end to the postseason and fans were left to wonder what could have been.

In 2017-18, his inaugural season as Aztecs head coach, Dutcher was the only Division I head coach to guide his team to the NCAA Tournament after going 22-10 in the regular season, including winning the 2018 Mountain West Tournament championship.

Dutcher, who took the helm of the program following Steve Fisher's retirement announcement on April 11, 2017, was on The Mesa for all 18 of Fisher's seasons. He held the title of associate head coach/head coach in waiting for the six years prior to his ascension to the top job and is the 15th head coach in the program's history.

Over the course of his 21 years at San Diego State, Dutcher has helped the Aztecs reach the postseason 14 times, including nine trips to the NCAA tournament, win a conference-best 12 Mountain West titles and record 15 seasons of at least 20 victories.

Since 2008-09, Dutcher and SDSU twice advanced to the NCAA Sweet 16 (2011, 2014) and NIT semifinal round (2009, 2016), won at least 25 games eight times and captured nine MW championships (six regular season, three tournament).

Dutcher arrived at San Diego State shortly after Fisher was hired on March 26, 1999. In his first year in "America's Finest City," the Aztecs won only five games, but improved upon their win total from the season before. After that, San Diego State posted a 14-14 record in 2000-01, before winning the 2002 MW Championship, earning an NCAA tournament bid, and finishing with a 21-12 record. The 2002-03 campaign saw SDSU receive an NIT invitation, which culminated in the program's first Division I postseason victory.

After helping attract the program's first McDonald's All-American to the 2002-03 squad, Dutcher assisted in securing the signatures of future starters and all-league performers Brandon Heath and Marcus Slaughter. The duo started their first two seasons on The Mesa, leading to the 2005-06 campaign that produced the school's first MW regular-season and tournament title sweep.

The Aztecs advanced to the NCAA tournament and ultimately won a then-school-record 24 games. That appearance led to a string of 10 consecutive postseason berths.

From the 2006-07 campaign through 2008-09, San Diego State registered 20 or more wins and went to three straight NITs. In 2009, the Aztecs advanced to the NIT semifinals and broke the previous school record with 26 victories. That run to the 2009 NIT semifinals was a springboard to the most successful run in SDSU basketball history. Led by future NBA first-round draft pick and two-time NBA champion Kawhi Leonard, the 2009-10 Aztecs won the MW Championship, advanced to the NCAA tournament and fell four points shy of moving on to the second round before finishing with a 25-9 record.

The NCAA experience from the 2009-10 squad proved fruitful in 2010-11, when it returned all five starters, including Leonard, and freshman Jamaal Franklin, who would turn out to be a future MW Player of the Year and NBA draft selection. With Dutcher on staff, SDSU won its first 20 games of the year, shared the MW regular-season title,

and captured the MW tournament crown. The Aztecs moved on to the NCAA tournament as a No. 2 seed and won the program's first Division I NCAA tournament game. San Diego State, which was ranked as high as No. 4 and received first-place votes at one point in the season, advanced to the Sweet 16 and fell to the eventual national champion, finishing with a school-record 34 wins, a mark that still stands today. The Aztecs' also found themselves in the final top-25 polls, ranking sixth in the AP and 11th in the USA Today Coaches Poll. Five months after SDSU's record-setting 2010-11 campaign, the University elevated Dutcher to associate head coach/head coach in waiting.

In his first season with his new title, Dutcher and the Aztecs advanced to the 2012 NCAA tournament as an at-large team and recorded 26 wins. The next season, San Diego State was again an at-large selection to the NCAA tournament, moved on to the round of 32 for the second time in three years and finished with 23 victories.

Another NCAA Sweet 16 run was in the cards in Dutcher's third season as the head coach in waiting. The Aztecs opened the campaign by winning 21 of their first 22 games, including 20 in a row at one point, and were led by seniors Xavier Thames, who would become an NBA draft pick, and Josh Davis. SDSU won the program's second outright Mountain West regular-season title and later swept through two games in Spokane, Washington, to secure its second Sweet 16 appearance in four seasons. San Diego State compiled 31 wins and finished the season ranked 13th in the AP and 12th in the Coaches after rising to as high as fifth nationally in both polls.

The 2014-15 campaign saw the Aztecs spend their fifth straight season in the top 25. In the process of winning 27 games, San Diego State grabbed its second straight MW regular-season crown and earned an at-large invitation to the NCAA tournament where they defeated St. John's in the round of 64. One season later, the Aztecs found themselves in the NIT after winning the MW by three games with a 16-2 record. Nevertheless, San Diego State won three games and qualified for the NIT national semifinals, eventually logging 28 victories.

SDSU completed the 2016-17 slate with a 19-14 record despite experiencing a rash of injuries. The 2016 Hawaiian Airlines Diamond Head Classic champions entered 2017-18 as one of 12 teams to have won at least 19 games in 12 consecutive seasons, which was a sign of things to come in Dutcher's first year.

Dutcher's first roster as head coach featured a pair of seniors that had won multiple Mountain West titles and owned NCAA tournament experience in Trey Kell and Malik Pope.

Prior to coming to SDSU, Dutcher spent 10 seasons on Steve Fisher's bench at Michigan, where the program reached the postseason each year and participated in the NCAA Tournament eight times, including three trips to the Final Four and the championship game including a national championship in 1989.

Brian Dutcher Year-By-Year (Division I Only)

715-338

.676

32-Season Career Totals

		Ove	rall	Confe	rence	
Year	School (Position)	W-L	Pct.	W-L	Pct.	Postseason/Championships
10 Seasons	at Michigan (AC)	233-98	.704	111-67	.624	8 NCAAs, 10 Postseason Appearances,
						NCAA Champion (1989), NCAA Runner
						Up (1992, 93)
		Ove	rall	Confe	rence	
Year	School (Position)	W-L	Pct.	W-L	Pct.	Postseason/Championships
1999-00	SDSU (Asst. HC)	5-23	.179	0-14	.000	
2000-01	SDSU (Asst. HC)	14-14	.500	4-10	.286	
2001-02	SDSU (Asst. HC)	21-12	.636	7-7	.500	NCAA 1st round; MW Tournament
2002-03	SDSU (Asst. HC)	16-14	.533	6-8	.429	NIT second round
2003-04	SDSU (Asst. HC)	14-16	.467	5-9	.357	
2004-05	SDSU (Asst. HC)	11-18	.379	4-10	.286	
2005-06	SDSU (Asst. HC)	24-9	.727	13-3	.813	NCAA 1st Round; MW RS, Tournament
2006-07	SDSU (Asst. HC)	22-11	.667	10-6	.625	NIT 2nd Round
2007-08	SDSU (Asst. HC)	20-13	.606	9-7	.563	NIT 1st Round
2008-09	SDSU (Asst. HC)	26-10	.722	11-5	.688	NIT Semifinals
2009-10	SDSU (Asst. HC)	25-9	.735	11-5	.688	NCAA 1st Round; MW Tournament
2010-11	SDSU (Asst. HC)	34-3	.919	14-2	.875	NCAA Sweet 16; MW RS, Tournament
2011-12	SDSU (HCIW)	26-8	.765	10-4	.714	NCAA 2nd Round; MW RS
2012-13	SDSU (HCIW)	23-11	.676	9-7	.563	NCAA 3rd Round
2013-14	SDSU (HCIW)	31-5	.861	16-2	.889	NCAA Sweet 16; MW RS
2014-15	SDSU (HCIW)	27-9	.750	14-4	.778	NCAA 3rd Round; MW Co-RS
2015-16	SDSU (HCIW)	28-10	.737	16-2	.889	NIT Semifinals; MW RS
2016-17	SDSU (HCIW)	19-14	.576	9-9	.500	
2017-18	SDSU (HC)	22-11	.667	11-7	.611	NCAA 1st Round; MW Tournament
2018-19	SDSU (HC)	21-13	.617	11-7	.611	
2019-20	SDSU (HC)	30-2	.966	17-1	. 9 44	MW Regular Season (postseason canceled)
2020-21	SDSU (HC)	23-5	.821	14-3	.824	NCAA 1st Round, MW RS & Tournament
22 Season a	t SDSU	482-240	.668	221-132	.626	10 NCAAs, 15 Postseason Appearances
		Overall		Confe	rence	
		W-L	Pct.	W-L	Pct.	Postseason

332-199 .625

18 NCAAs, 25 Postseason Appearances

Points

Season	4 vs. UC Riverside (11/9/21)
Career	15 vs. Wyoming (1/30/21)

Rebounds

2 vs. UC Riverside (11/9/21) Season 13 vs. San Jose State (2/8/21) Career

Assists

Season Career 3 at Air Force (1/24/21)

Field Goals

2 vs. UC Riverside (11/9/21) Season Career 6 vs. Wyoming (1/30/21)

Field Goals Attempted

4 vs. UC Riverside (11/9/21) Season Career 12 vs. Texas Southern (11/5/19)

Three-Point Field Goals

Season Career 3 vs. UC Irvine (11/27/20)

Three-Point FG Attempted Season 1 vs. UC Riverside (11/9/21)

Career 7 vs. Texas Southern (11/5/19)

Free Throws

Season Career 3 vs. UC Irvine (11/27/20) 3 vs. San Diego Christian (12/18/19)

Free Throws Attempted

3 vs. UC Riverside (11/9/21) Season Career 5 vs. Pepperdine (12/6/20)

Steals

1 vs. UC Riverside (11/9/21) Season Career 3 vs. Texas Southern (11/5/19)

Blocked Shots

Season 2 vs. Saint Mary's (12/22/20) Career

Minutes Played

21-22

TOTAL

1-1

43-1

17-17.0

445-10.3

2-4

47-111

.500

.423

17:44 vs. UC Riverside (11/9/21) Season Career 21:32 vs. Wyoming (1/30/21)

0 • KESHAD JOHNSON

FORWARD • 6-7 • 210 • JUNIOR - 2L OAKLAND, CALIF. (SAN LEANDRO HIGH)

(KEY-shawd)

- **Quick Hits** In 2020-21, averaged 11.8 pts., 10.7 rebs., 2.0 assts, 1.6 blocks per 40 minutes played. ٠
- Has earned a starting role in his junior campaign. •
- A tremendous jumper whose game is played above the rim. ۰ •
 - A four-star prospect (ESPN) and one of the top-25 high school players in the state of California in his senior season.

Season Highlights

Made the first start of his career vs. UC Riverside (11/9), his 43rd game as an Aztec.

Trending

- Has played in 18 consecutive games, the longest streak of his collegiate career.
- Progressively increased his statistics from freshman to sophomore year.

2021-22 GAME-BY-GAME STATISTICS

Opponent	GS	MP	FG	3FG	FT	O-D-R	PF	TP	A	TO	s	В
UC RIVERSIDE	*	18	2-4	0-1	0-3	2-0-2	2	4	0	2	1	0
at Brigham Young												
ARIZONA STATE												
UT ARLINGTON												_
vs. Georgetown												
vs. USC/St. Joe's												
LONG BEACH STATE												
at Michigan												_
CAL STATE FULLERTON												
<u>vs. Saint Mary's</u>												
UC SAN DIEGO												
SAN DIEGO CHRISTIAN												
at UNLV												
FRESNO STATE												
NEVADA												
<u>at Wyoming</u>												
at New Mexico												
UNLV												_
BOISE STATE												_
<u>at Utah State</u>												
NEW MEXICO												_
at Colorado State												
at San Jose State												_
AIR FORCE												_
UTAH STATE												_
at Fresno State												
at Boise State												
SAN JOSE STATE												_
COLORADO STATE												_
at Nevada												

MISCELLANEOUS STATS/SAN DIEGO STATE RECORD

2021-2	2 Season		Career	
Category	Games	SDSU W/L	Games	SDSU W/L
Double-Figure Scoring	0	0-0	2	2-0
15-Point Games	0	0-0	1	1-0
Double-Figure Rebounding	0	0-0	2	2-0
Led SDSU in Scoring	0	0-0	0	0-0
Led SDSU in Rebounding	0	0-0	4	3-1
Led SDSU in Assists	0	0-0	0	0-0
Multiple Steals	0	0-0	3	3-0
One Turnover or Less	0	0-0	39	34-5

Consecutive Games	Current	Long
Consecutive Games Played	18	18*
Scoring A Point	9	9*
One Turnover or Less	-	27
* - Denotes an active streak		

PF-D

12-0

26-1

2-0

40-1

Avg.

1.7

3.6

2.0

2.7

AT

4

16

0

20

TO

8

12

2

22

BS

1

13

0

14

ST

5

6

1

12

Pts

34

95

4

133

Avg.

1.9

4.0

4.0

3.1

JOHNSON CAREER STATISTICS Year G-GS Min.-Avg. FG-FGA Pct. 3P-3PA Pct. FT-FTA Pct. OR DR Reb 19-20 18-0 107-5.9 12-34 .353 4-18 .222 6-16 .375 12 18 30 24-0 321-13.4 33-73 .452 7-21 22-40 25 20-21 .333 .550 61 86

0-1

11-40

.000

.275

0-3

28-59

.000

.475

2

39

0

79

2

118

<u>Points</u>

Jeuson		
Career	14 at Air Force (1/22/21)	

Rebounds

Season	4 vs. UC Riverside (11/9/21)
Career	5 vs. Boise State (2/25/21)
	5 vs. Saint Mary's (12/22/20)
	5 vs. CS Dominguez Hills (12/12/

18)

Quick Hits

•

•

۰

.

٠

۰

•

.

•

•

Trendina

played.

Season Highlights

As a Junior in 2020-21

As a Sophomore in 2019-20

three-point range.

<u>As a Freshman (2017-18)</u>

Utilized his redshirt season.

As a Redshirt Freshman in 2018-19

One of the team's top on-ball defenders.

Can play both point and shooting guard.

Assists

Season	1 vs. UC Riverside (11/9/21)	
Career	5 vs. San Jose State (2/8/21)	
	5 at Air Force (1/22/21)	

Field Goals

Season Career 5 at Air Force (1/22/21)

Field Goals Attempted

 Season
 2 vs. UC Riverside (11/9/21)

 Career
 8 vs. Wyoming (1/28/21)

Three-Point Field Goals

Season Career 4 at Air Force (1/22/21) 4 vs. Colorado State (1/2/21)

Three-Point FG Attempted

Free Throws

Season Career 6 vs. Pepperdine (12/6/20)

Free Throws Attempted

Season Career 8 vs. Pepperdine (12/6/20)

Steals

Season Career 3 vs. Jackson State (11/27/18)

Blocked Shots

Season Career 1 at New Mexico (2/5/19) 1 at San Jose State (2/2/19)

Minutes Played

 Season
 28:48 vs. UC Riverside (11/9/21)

 Career
 32:26 vs. Nevada (1/9/21)

GUARD • 6-3 • BOSTON, MASS

After redshirting in 2017-18, has appeared in 89-of-93 games.

• Grabbed four rebounds in the season opener vs. UC Riverside (11/9).

• Set career-highs with 14 pts and five assists at Air Force (1/22).

Opened the season with 22 straight games with one turnover of less.

Played at least 10 minutes in 22-of-32 games in which he appeared.

Has committed one or fewer turnovers in 79-of-89 career games

percent) have come from beyond the three-point line.

In 5 games, averaged 13.0 points (.488 FG%, .469 3FG% & 1.000 FT%), 3.4 rebounds, 2.5 assists

61-of-79 career buckets (77.2 percent) have been from distance and 171-of-205 shots (83.4

Entering 2021-22 has averaged 1.5:1 assist-to-turnover ratio and 1.48 turnovers per 40 minutes

& 1.2 steals while competing for the Ugandan National Team in AfroBasket 2021.

Appeared in 27 games and earned the first start of this career vs. Colorado State (1/2).

Appeared in 29 games off the bench, including a career-high 23 straight from Nov. 22-to-Feb. 22.

Made his collegiate debut vs. Arkansas-Pine Bluff on Nov. 6, 2018, scoring two points in 11 minutes.

Scored 13 points off the bench, a 4.3 point average, in the three games (most points off the

bench for SDSU) at the Maui Jim Maui Invitational (MJMI), including going 3-for-5 (.600) from

• Averaged career-bests of 4.2 points and 2.0 rebounds in 20.1 minutes per game.

• Hit a career-high 26 3-pointers & had seven games in which he hit multiple threes.

A team high 71.4 percent of his field goals were from the bonus distance (20-of-28).



GUARD • 6-3 • 210 • SENIOR - 3L BOSTON, MASS. (SIERRA CANYON HIGH (CALIF.))



2021-22 GAME-BY-GAME STATISTICS

	Opponent	GS	MP	FG	3FG	FT	O-D-R	PF	TP	A	TO	s	B
	UC RIVERSIDE	*	29	0-2	0-2	0-0	0-4-4	1	0	1	1	0	0
	at Brigham Young												
5	ARIZONA STATE												_
	UT ARLINGTON												
	vs. Georgetown												
ł	vs. USC/St. Joe's												
	LONG BEACH STATE												
	at Michigan												
	CAL STATE FULLERTON												
	vs. Saint Mary's												
	UC SAN DIEGO												
	SAN DIEGO CHRISTIAN												
	<u>at UNLV</u>												
	FRESNO STATE												
	NEVADA												
	at Wyoming												
	at New Mexico												_
	UNLV												
	BOISE STATE												
	at Utah State												
	NEW MEXICO												_
	at Colorado State												_
	at San Jose State												
	AIR FORCE												
	UTAH STATE												
	at Fresno State												
	at Boise State												
	SAN JOSE STATE												
	COLORADO STATE												
	at Nevada												

MISCELLANEOUS STATS/SAN DIEGO STATE RECORD

2021-2	22 Season		Career	
	Games	SDSU W/L	Games	SDSU W/L
Double-Figure Scoring	0	0-0	3	2-1
15-Point Games	0	0-0	0	0-0
Led SDSU in Scoring	0	0-0	0	0-0
Led SDSU in Rebounding	0	0-0	0	0-0
Led SDSU in Assists	0	0-0	2	1-1
Multiple Steals	0	0-0	7	6-1
One Turnover or Less	1	1-0	78	61-17

Consecutive Games	Current	Long
Consecutive Games Played	32	32*
Scoring A Point	-	9
One Turnover or Less	9	22
* - Denotes an active streak		

IN THE SDSU RECORD BOOK

CIM	CIE	CEA	CON
SIN	ULE	JEA	JUN

Victories
Victories No. 29 - 27 (2019-20)

SEIKO CAREER STATISTICS

JLIN	<u> J CAN</u>	<u>len jiaiij</u>																	
Year	G-GS	MinAvg.	FG-FGA	Pct.	3P-3PA	Pct.	FT-FTA	Pct.	OR	DR	Reb	Avg.	PF-D	AT	TO	BS	ST	Pts	Avg.
18-19	32-0	389-12.2	17-40	.425	14-33	.424	21-28	.750	3	28	31	1.0	27-0	20	19	1	9	69	2.2
19-20	29-0	359-12.4	28-65	.431	20-54	.370	7-9	.778	4	26	30	1.0	27-0	16	10	0	10	83	2.9
20-21	27-7	542-20.1	34-98	.347	27-82	.329	18-23	.783	6	48	54	2.0	39-0	37	19	0	15	113	4.2
<u>21-22</u>	1-1	29-29.0	0-2	.000	0-2	.000	0-0	.000	0	4	4	4.0	1-0	1	1	0	0	0	0.0
TOTAL	89-8	1319-14.8	79-205	.385	61-171	.357	46-60	.767	13	106	119	1.3	94-0	74	49	1	34	265	3.0

Points

Season	23 vs. UC Riverside (11/9/21)
Career	29 vs. Colorado (2/13/21)*

<u>Rebounds</u>

Season	2 vs. UC Riverside (11/9/21)
Career	10 at Arizona State (1/28/21)*
	10 vs. Washington State (1/9/20)
	10 at Arizona State (2/24/19)*

Assists

Season	1 vs. UC Riverside (11/9/21)
Career	6 vs. Stanford (3/10/21)*
	6 vs. Washington State (3/2/19)*
	6 vs. Stanford (2/3/19)*

Field Goal

Season	8 vs. UC Riverside (11/9/21)
Career	10 vs. Washington State (1/9/20)*

Field Goals Attempted

Season	13 vs. UC Riverside (11/9/21)
Career	21 vs. Arizona State (12/3/20)*

Three-Point Field Goals Season

5 vs. Stanford (2/4/21)* 5 at Arizona (1/30/21)* 5 vs. Colorado (2/27/20)* 5 vs. Pepperdine (11/5/19)* 5 at Arizona State (2/24/19)*

Three-Point FG Attempted

Season

Career

Career	9 vs. Arizona State (12/3/20)*
	9 at UCLA (1/19/20)*

Free Throws

Season	7 vs. UC Riverside (11/9/21)
Career	11 vs. Texas (11/22/19)*

Free Throws Attempted

de (11/9/21)
on (2/20/21)*
State (1/28/21)*
tate (11/25/20)*
(12/29/19)*
1/22/19)*

<u>Steals</u>

Season	1 vs. UC Riverside (11/9/21)
Career	4 vs. Colorado (3/13/19)*

Blocked Shots

Season 1 vs. UC Riverside (11/9/21) Career 2 vs. San Francisco (12/5/18)* 2 at Saint Mary's (12/1/18)*

Minutes Played

Season	33:13 vs. UC Riverside (11/9/21)
Career	42 vs. Washington (2/27/20)*

*-at California



3 • MATT BRADLEY

GUARD • 6-4 • 220 • SENIOR - TR SAN BERNARDINO, CALIF. (WASATCH ACADEMY (UTAH)/CALIFORNIA)

2020-21 - Second-Team All-Pac-12 2019-20 - Second-Team All-Pac-12, two-time Pac-12 Player of the Week

Quick Hits

- In 2020-21, was 1-of-5 players in Division I to average 18.0 points per game, while shooting at least .455 from the field, .364 from the bonus distance, a minimum of .821 from the line, and grab 4.6 rebounds per game.
- 1,292 pts. in 85 career games entering 2021-22 (1-of 12 players nationally to score at least 1,290 points in the last three seasons) & left Cal as the No. 21 career scorer.
- Included on the Wooden, Naismith & Jerry West Shooting Guard Award watch lists.
- A physical nightmare to guard...too strong for most guards and fast for most forwards.

Season Highlights

•

- Led the Aztecs w/23 points vs. UC Riverside (11/9) the most in an Aztec debut since Jerome Habel scored 23 points vs. California on Nov. 18, 2006.
- Vs. UC Riverside, did not attempt a 3-pointer in a game for just the 10th time in his college career and just the second time since his freshman year (2018-19).

<u>As a Junior at California (2020-21 Season)</u>

<u>Pac-12 Rankings:</u> No. 3 in scoring, No. 8 in free throw percentage, No. 9 in 3-point field goals, No. 24 in 3-point field goal percentage

<u>NCAA Rankings (top-200)</u>: No. 66 in points per game, No. 78 in free throws, No. 114 in free throw percentage, No. 115 in free throw attempts, No. 145 in points, No. 198 in field goal percentage

As a Sophomore at California (2019-20 Season)

<u>Pac-12 Rankings:</u> No. 2 in free throw percentage, No. 5 in scoring, No. 7 in 3-point field goals, No. 8 in minutes, No. 10 in 3-point field goal percentage <u>NCAA Rankings (top-200):</u> No. 81 in points, No. 84 in free throws, No. 98 in points per game, No. 115 in field goal attempts, No. 144 in field goals, No. 161 in free throw attempts, No. 162 in minutes, No. 169 in 3-point field goals, No. 195 in field goal percentage

As a Freshman at California (2018-19 Season)

Pac-12 Rankings: No. 1 in 3-point field goal percentage, No. 10 in free throw percentage

<u>Trending</u>

Has scored in double figures in 14 straight games dating back to Jan. 23, 2021.

2021-22 GAME-BY-GAME STATISTICS

					-							
Opponent	GS	MP	FG	3FG	FT	O-D-R	PF	TP	Α	T0	S	B
UC RIVERSIDE	*	33	8-13	0-0	7-9	1-1-2	1	23	1	3	1	1
<u>at Brigham Young</u>												
ARIZONA STATE												
UT ARLINGTON												
vs. Georgetown												
vs. USC/St. Joe's												
LONG BEACH STATE												
<u>at Michigan</u>												
CAL STATE FULLERTON												
<u>vs. Saint Mary's</u>												
UC SAN DIEGO												
SAN DIEGO CHRISTIAN												
<u>at UNLV</u>												
FRESNO STATE												
NEVADA												
at Wyoming												
at New Mexico												
UNLV												
BOISE STATE												
at Utah State												
NEW MEXICO												
at Colorado State												_
<u>at San Jose State</u> AIR FORCE												
UTAH STATE												_
at Fresno State												—
at Boise State												—
SAN JOSE STATE												_
COLORADO STATE												
at Nevada												—
												_

MISCELLANEOUS STATS/CSUN & SAN DIEGO STATE RECORD

2021-	22 Season		Career	
Category	Games	SDSU W/L	Games	SDSU/Cal W/L
Double-Figure Scoring	1	1-0	79	30-49
15-Point Games	1	1-0	44	19-25
Led SDSU in Scoring	1	1-0	46	16-30
Led SDSU in Rebounding	0	0-0	13	5-8
Led SDSU in Assists	0	0-0	15	7-8
Multiple Three-Pointers	0	0-0	48	18-30
One Turnover or Less	0	0-0	30	8-22

Consecutive Games	Current	Long
Consecutive Games Played	14	70
Without Fouling Out	1	24
Scoring A Point	67	67*
At Least One Three-Pointer	-	20

BRAI	DLEY C	AREER ST/	ATISTICS														*	- at Californ	nia
Year	G-GS	MinAvg.	FG-FGA	Pct.	3P-3PA	Pct.	FT-FTA	Pct.	OR	DR	Reb	Avg.	PF-D	AT	TO	BS	ST	Pts	Avg.
18-19*	31-17	879-28.0	109-264	.412	50-106	.472	69-87	.763	28	84	112	3.4	84-2	63	58	11	27	337	10.4
19-20*	32-30	1062-33.2	181-414	.437	66-172	.384	131-151	.868	22	136	158	4.9	89-3	49	75	7	15	559	17.5
20-21*	22-19	665-30.2	130-286	.455	40-110	.364	96-117	.821	23	79	102	4.6	59-2	37	61	4	8	396	18.0
21-22	1-1	33-33.0	8-13	.615	0-0	.000	7-9	.778	1	1	2	2.0	1-0	1	3	1	1	23	23.0
ΤΟΤΛΙ	86-67	2 630-30 2	128-077	138	156-388	402	202-264	837	74	300	374	13	233-7	150	107	23	51	1 215	15 3

Poin

1 01113	
Season	15 vs. UC Riverside (11/9/21)
Career	18 vs. Boise State (2/25/21)
	18 at Fresno State (2/18/21)
	18 at UNLV (1/26/20)

Rebounds

venooun	12
Season	4 vs. UC Riverside (11/9/21)
Career	5 vs. San Jose State (2/10/21)
	5 at Air Force (1/22/21)
	5 at Utah State (1/14/21)
	5 vs. Colorado State (1/2/21)
	5 at Nevada (2/29/20)
	5 vs. Cal Poly (12/28/19)

Assists

Season	1 vs. UC Riverside (11/9/21)
Career	8 at UNLV (3/3/21)

Field Goals

Season 7 vs. UC Riverside (11/9/21) Career 8 at Fresno State (2/18/21)

Field Goals Attempted

 Season
 16 vs. UC Riverside (11/9/21)

 Career
 16 vs. UC Riverside (11/9/21)

Three-Point Field Goals

 Season
 1 vs. UC Riverside (11/9/21)

 Career
 2 vs. Boise State (2/25/21)

 2 at Fresno State (2/18/21)
 2 at UNLV (1/26/20)

Three-Point FG Attempted Season 3 vs. UC Riverside (11/9/21)

 Season
 3 vs. UC Riverside (11/9/21)

 Career
 5 vs. Wyoming (3/11/21)

Free Throws

Season Career 4 at Fresno State (2/20/21) 4 at UNLV (1/26/20)

Free Throws Attempted

Season Career 6 at UNLV (1/26/20)

Steals

Season Career 4 vs. St. Katherine (12/2/20)

Blocked Shots

- Season
- Career 1 vs. Boise State (1/11/20) 1 vs. San Diego Christian (12/18/19)

Minutes Played

Season	31:18 vs. UC Riverside (11/9/21)
Career	34:33 vs. Colorado State (1/2/21)

IN THE SDSU RECORD BOOK

SINGLE SEASON
Victories
No. 11 - 30 (2019-20)

PULLIAM CAREER STATISTICS

IVEL		ANEEN JIP																	
Year	G-GS	MinAvg.	FG-FGA	Pct.	3P-3PA	Pct.	FT-FTA	Pct.	OR	DR	Reb	Avg.	PF-D	AT	TO	BS	ST	Pts	Avg.
19-20	32-0	561-17.5	43-98	.439	7-21	.333	14-22	.636	12	48	60	1.9	42-1	60	28	2	19	107	3.3
20-21	28-28	730-26.1	85-207	.411	13-48	.271	20-30	.667	15	70	85	3.0	55-0	99	42	0	39	203	7.3
<u>21-22</u>]-]	32-32.0	7-16	.438	1-3	.333	0-0	.000	1	3	4	4.0	3-0	1	2	0	0	15	15.0
TOTAL	61-29	1323-21.7	135-321	.421	21-72	.292	34-52	.654	28	121	149	2.4	100-1	160	72	2	58	325	5.3



4 • TREY PULLIAM

GUARD • 6-3 • 180 • SENIOR - 2L BRYAN, TEXAS (CONSOLIDATED HIGH/NAVARRO COLLEGE)

2020-21 - Honorable Mention All-Mountain West

Quick Hits

- Can play both point and shooting guard & scores from all three levels.
- Among players who began their DI career in 2019-20 and are still competing, his 53 victories and .883 winning percentage (53-7) rank 2nd in the NCAA and his 159 assists are tops among the group.
- Competed at Navarro College (Corsicana, Texas) for two seasons where he averaged 11.6 points, 4.9 assists and 3.6 rebounds in 58 games.
- Reached the NJCAA Division I Region XIV championship game in 2018-19.
- Finished his Navarro career ranked second in assists (283), fifth in steals (101) and 11th in scoring (671).

<u>Season Highlights</u>

• Scored 15 pts in the season opener vs. UC Riverside (11/9), SDSU is 9-0 when he scores 10+ pts.

As a Senior (2020-21)

<u>MW Rankings:</u> 1st in assist-to-turnover ratio, 5th in steals, 6th in assists <u>NCAA Rankings:</u> 43rd assist-to-turnover ratio, 102nd in steals, 117th in assists, 220th in assists per game, 225th in steals per game

<u>As a Junior (2019-20)</u>

- Made his major college debut vs. Texas Southern (11/5).
- Appeared in all 32 games as a reserve; one of six players who appeared in every contest.
- Scored a season-high 18 points on 6-of-6 shooting from the floor at UNLV (1/26), becoming the fifth player in the Dutcher/Fisher era, and first since Zylan Cheatham (vs. Savannah State, 11-28-16), to score at least 18 points without missed a shot from the field (previous four players: Cheatham, Aerick Sanders, Kyle Spain and Billy White).

Trending For his career (61 games) has a 2.2:1 assist-to-turnover ratio.

Has scored in double figures in five of his last six, and six of his last 10 games.

Double-Figure Scoring 1 1-0 9 15-Point Games 1 1-0 5

SDSU W/I

Career

Games

SDSU W/L

9-0

MISCELLANEOUS STATS/SAN DIEGO STATE RECORD

1	1-0	5	5-0
0	0-0	0	0-0
0	0-1	1	0-1
0	0-0	20	15-5
0	0-0	14	12-2
0	0-0	43	37-6
	1 0 0 0 0	0 0.0 0 0.1 0 0.0 0 0.0	0 0-0 0 0 0-1 1 0 0-0 20 0 0-0 14

Consecutive Games	Current	Long
Consecutive Games Played	61	61*
Scoring A Point	15	18
One Turnover or Less	-	8
* - Denotes an active streak		

2021-22 Season

Games

Category

2021-22 GAME-BY-GAME STATISTICS

(tray PULL-ee-um)

-												
Opponent	GS	MP	FG	3FG	FT	O-D-R	PF	TP	A	TO	S	В
UC RIVERSIDE	*	31	7-16	1-3	0-0	1-3-4	3	15	1	2	0	0
<u>at Brigham Young</u>												
ARIZONA STATE												
UT ARLINGTON												
vs. Georgetown												
vs. USC/St. Joe's												_
LONG BEACH STATE												
<u>at Michigan</u>												
CAL STATE FULLERTON												
<u>vs. Saint Mary's</u>												
UC SAN DIEGO												
SAN DIEGO CHRISTIAN												
at UNLV												
FRESNO STATE												
NEVADA												
at Wyoming												_
at New Mexico												
UNLV												
BOISE STATE												
at Utah State												
NEW MEXICO												_
at Colorado State												
at San Jose State												
AIR FORCE												
UTAH STATE												_
at Fresno State												_
at Boise State SAN JOSE STATE												
COLORADO STATE												
at Nevada												
ai wevaaa												_

Points

Season 5 vs. UC Riverside (11/9/12) Career 13 vs. Wyoming (1/28/21) 13 at Utah State (1/16/21)

Rebounds

1 vs. UC Riverside (11/9/12) Season Career 5 vs. San Jose State (2/10/21) 5 vs. San Jose State (2/8/21)

Assists

1 vs. UC Riverside (11/9/12) Season Career 6 vs. Wyoming (1/28/21)

Field Goals

Season

6 at Utah State (1/16/21) Career

Field Goals Attempted

1 vs. UC Riverside (11/9/12) Season Career 9 vs. San Jose State (2/8/21) 9 vs. Wyoming (1/28/21)

Three-Point Field Goals

Season Career 2 vs. Wyoming (3/11/21)

Three-Point FG Attempted

Season

Career 5 vs San Jose State (2/8/21)

Free Throws

5 vs. UC Riverside (11/9/12) Season Career 5 vs. UC Riverside (11/9/12) 5 vs. Nevada (3/12/21)

Free Throws Attempted

6 vs. UC Riverside (11/9/12) Season Career 7 vs. Nevada (3/12/21) 7 at Fresno State (2/20/21)

Steals

Season Career 5 at Utah State (1/16/21)

Blocked Shots

Season Career 1 vs. Pepperdine (12/6/20)

Minutes Played

15:56 vs. UC Riverside (11/9/12) Season 25:38 at Air Force (1/22/21) Career



5 • LAMONT BUTLER

GUARD • 6-2 • 200 • SOPHOMORE - 1L MORENO VALLEY, CALIF. (RIVERSIDE POLY HIGH)

2020-21 - Mountain West Scholar-Athlete, Academic All-Mountain West

Quick Hits

- A physical point guard, who is equally comfortable getting to the rim, shooting from midrange or • dishing the ball to his teammates.
- Rated a four-star recruit by ESPN and three-star talent by Rivals.com and 247Sports.com.
- Named one of the class of 2020's top-50 point guards nationally by ESPN (No. 30).

. Passed NBA Hall of Famer Reggie Miller as Poly's all-time leading scorer with more than 1,800-career points, shooting .432 (642-of-1,485) from the floor, with 559 assists and 271 steals.

Season Highlights

• Equaled a career-high 5 FTs in the season-opener vs. UC Riverside (11/9).

As a Freshman (2020-21 Season)

- Is the only player to compile at least 13 points & five steals off the bench (at Utah State on 1/16) for SDSU, regardless of class, in the last 25 years.
- Combine his 13 pts & 5 steals at Utah State & he is just the third San Diego State true freshman • to have at least that many points and steals in a game since the start of the 1996-97 season (Kyle Spain & Richie Williams in 2005-06).
- Was the first Aztec true freshman to start back-to-back games since Nathan Mensah on March 15 & 16, 2019 and is just the third freshman in the previous four seasons to start a game for SDSU (Matt Mitchell & Nathan Mensah).

Trending

• Has appeared in all 29 games of his college career, including two starts in 2020-21.

2021-22 GAME-BY-GAME STATISTICS

Opponent	GS	MP	FG	3FG	FT	O-D-R	PF	TP	Α	то	s	В
UC RIVERSIDE	03	16	0-1	0-0	5-6	0-1-1	3	5	1	2	0	0
at Brigham Young		10	01	00	50	011						_
ARIZONA STATE												_
UT ARLINGTON												_
vs. Georgetown												
vs. USC/St. Joe's												_
LONG BEACH STATE												
at Michigan												
CAL STATE FULLERTON												_
vs. Saint Mary's												
UC SAN DIEGO												
SAN DIEGO CHRISTIAN												_
<u>at UNLV</u>												
FRESNO STATE												
NEVADA												_
at Wyoming												
at New Mexico												
UNLV												_
BOISE STATE												_
at Utah State												_
NEW MEXICO												
at Colorado State												_
at San Jose State												_
AIR FORCE												
UTAH STATE												_
at Fresno State												
at Boise State												_
SAN JOSE STATE												_
COLORADO STATE												
<u>at Nevada</u>												_

MISCELLANEOUS STATS/SDSU RECORD

2021-	22 Season		Career	
Category	Games	SDSU W/L	Games	SDSU W/L
Double-Figure Scoring	0	0-0	5	4-1
Led SDSU in Scoring	0	0-0	0	0-0
Led SDSU in Rebounding	0	0-0	0	0-0
Led SDSU in Assists	0	4-0	4	4-0
Multiple Three-Pointers	0	0-0	1	1-0
One Turnover or Less	0	0-0	21	19-2

Consecutive Games	Current	Long
Consecutive Games Played	29	29*
Scoring A Point	5	11
One Turnover or Less	-	5
* Donotos an artivo stroak		

BUTLER CAREER STATISTICS

Year	G-GS	MinAvg.	FG-FGA	Pct.	3P-3PA	Pct.	FT-FTA	Pct.	OR	DR	Reb	Avg.	PF-D	AT	TO	BS	ST	Pts	Avg.
20-21	28-2	347-12.4	40-101	.396	9-31	.290	32-48	.667	5	43	48	1.7	49-1	43	35	1	24	121	4.3
21-22	1-0	16-16.0	0-1	.000	0-0	.000	5-6	.833	0	1	1	1.0	3-0	1	2	0	0	5	5.0
TOTAL	29-2	363-12.5	40-102	.392	9-31	.290	37-54	.685	5	44	49	1.7	52-1	44	37	1	24	126	4.3

Points

Season	
Career	13 at Air Force (1/22/21)

<u>Rebounds</u>

Season Career 1 at Air Force (1/22/21) 1 vs. St. Katherine (12/2/20)

Assists Season

Career 2 at Air Force (1/22/21)

Field Goals

Season Career 5 at Air Force (1/22/21)

Field Goals Attempted

Season	1 vs. UC Riverside (11/9/21)
Career	9 at Air Force (1/22/21)
	9 vs. St. Katherine (12/2/20)

Three-Point Field Goals

Season Career 4 vs. St. Katherine (12/2/20)

Three-Point FG Attempted

Season Career 8 vs. St. Katherine (12/2/20)

Free Throws

Season Career

Free Throws Attempted

Season Career

<u>Steals</u>

Season1 vs. UC Riverside (11/9/21)Career2 at Air Force (1/24/21)

Blocked Shots

Season Career

Minutes Played

Season	5:59 vs. UC Riverside (11/9/21)
Career	16:27 vs. St. Katherine (12/2/20)

10 • KEITH DINWIDDIE JR.

GUARD • 6-0 • 185 • SOPHOMORE - SQ LOS ANGELES, CALIF. (FAIRFAX SENIOR HIGH)

Quick Hits

- A shooting guard who can provide instant offense off the bench.
- Named a three-star recruit and one of the class of 2020's top-50 shooting guards nationally (No. 47) by Rivals.com.
- As a HS senior, he earned Western League Most Valuable Player honors as well as co-Player of the Year for both the All-City Open Division & All-CIF LA City Section.
- In two varsity seasons, as a junior and senior, his team went 53-8 overall, including 22-0 in y Western League action which resulted in back-to-back league championships.
- As a junior, led his team to the Los Angeles City Section Open Division championship, the No. 5 ranking in the state and No. 22 in the nation.

Season Highlights

• Played 6 mins in the season opener vs. UC Riverside (11/9) and had one steal.

As A Freshman (2020-21 Season)

- Made his college debut vs. UC Irvine (11/27) & knocked down two 3-ptrs in just over a minute.
- Averaged 0.818 points per minutes played, which was tops on the squad.
- Averaged 32.7 points per 40 minutes played.

<u>Trending</u>

- For his career 76.9 percent of his buckets are from the bonus distance (10-of-13) and 66.7 percent of his shots (20-of-30) far from downtown.
- His .448 field goal & .455 3-point field goal percentages were the highest among scholarship freshmen on the roster last season.

2021-22 GAME-BY-GAME STATISTICS

Opponent	GS	MP	FG	3FG	FT	O-D-R	PF	TP	Α	TO	s	В
UC RIVERSIDE		6	0-1	0-0	0-0	0-0-0	1	0	0	0	1	0
at Brigham Young												
ARIZONA STATE												
UT ARLINGTON												_
vs. Georgetown												
vs. USC/St. Joe's												
LONG BEACH STATE												
at Michigan												
CAL STATE FULLERTON												_
<u>vs. Saint Mary's</u>												
UC SAN DIEGO												
SAN DIEGO CHRISTIAN												
at UNLV												_
FRESNO STATE												
NEVADA												
at Wyoming												_
at New Mexico												
UNLV												_
BOISE STATE												
at Utah State												
NEW MEXICO												
<u>at Colorado State</u> at San Jose State												_
AIR FORCE												—
UTAH STATE												—
at Fresno State												—
at Boise State												-
SAN JOSE STATE												
COLORADO STATE												_
at Nevada												_
ui nevuuu												

MISCELLANEOUS STATS/SDSU RECORD

2021-: Category	22 Season Games	SDSU W/L	Career Games	SDSU W/L
Double-Figure Scoring	0	0-0	2	2-0
Led SDSU in Scoring	0	0-0	0	0-0
Led SDSU in Rebounding	0	0-0	0	0-0
Led SDSU in Assists	0	0-0	0	0-0
Multiple Three-Pointers	<u>0</u>	<u>0-0</u>	<u>2</u>	<u>2-0</u>
One Turnover or Less	1	1-0	7	6-1

Consecutive Games	Current	Long
Consecutive Games Played	2	2*
Scoring A Point	-	2
One Turnover or Less	8	8*
* - Denotes an active streak		

DINWIDDIE JR. CAREER STATISTICS

Year	G-GS	MinAva.	FG-FGA	Pct.	3P-3PA	Pct.	FT-FTA	Pct.	OR	DR	Reb	Avg.	PF-D	AT	TO	BS	ST	Pts	Avg.
20-21	7-0	44-6.3	13-29	.448	10-22	.455	0-0	.000	1	1	2	0.3		3	1	0	2	36	5.1
21-22	1-0	6-6.0	0-1	.000	0-0	.000	0-0	.000	0	0	0	0.0	1-0	0	0	0	1	0	0.0
TOTAL	8-0	50-6.3	13-30	.433	10-22	.455	0-0	.000	1	1	2	0.3	2-0	3	1	0	3	36	4.5

Points Season Career

Rebounds Season

Career

Assists Season Career

Field Goals Season Career

Field Goals Attempted Season Career

Three-Point Field Goals Season Career

Three-Point FG Attempted Season Career

Free Throws Season Career

Free Throws Attempted Season Career

Steals Season Career

Blocked Shots Season Career

Minutes Played Season Career



DEMARSHAY JOHNSON JR.

FORWARD • 6-9 • 225 • FRESHMAN - HS RICHMOND, CALIF. (SALESIAN COLLEGE PREP)

Quick Hits

- A 2021 graduate of Salesian College Prep in Richmond, Calif. •
- A three-star recruit according to Rivals and 247Sports, who also had him rated as the No. 27 center in the nation.
- In four seasons, he helped his team to a 101-12 record, including a 37-0 mark in Tri-County . Athletic League (TCAL) play.
- The program won three TCAL championships and back-to-back (2017-18 & 2018-19) CIF North • Coast Section Division III titles.
- As a sophomore earned honorable mention All-TCAL distinction as Salesian went 31-1, including • 10-0 in league play.
- As a junior (2019-20) Salesian posted a 25-7 record, were TCAL champions with a 10-0 mark, • and reached the semifinals of the CIF North Coast Section Open Division playoffs.
- In each of his first three years, Salesian finished the season nationally ranked No. 16 (2017-18), • No. 14 (2018-19) and No. 31 (2019-20) according to maxpreps.com.

2021-22 GAME-BY-GAME STATISTICS

		-			-		-				
Opponent	GS	MP	FG	3FG	FT	O-D-R	PF	TP	A TO	S	B
UC RIVERSIDE		DNP									
<u>at Brigham Young</u>											
ARIZONA STATE											_
UT ARLINGTON											
vs. Georgetown											
<u>vs. USC/St. Joe's</u>											
LONG BEACH STATE											
at Michigan											
CAL STATE FULLERTON											
<u>vs. Saint Mary's</u>											_
UC SAN DIEGO											
SAN DIEGO CHRISTIAN											
at UNLV											
FRESNO STATE											
NEVADA											
at Wyoming											
at New Mexico											_
UNLV											
BOISE STATE											
<u>at Utah State</u>											_
NEW MEXICO											
at Colorado State											
at San Jose State											_
AIR FORCE											
UTAH STATE											
at Fresno State											
at Boise State											
SAN JOSE STATE											
COLORADO STATE											_
<u>at Nevada</u>											

MISCELLANEOUS STATS/SAN DIEGO STATE RECORD

2021-	22 Season		Career	
Category	Games	SDSU W/L	Games	SDSU W/L
Double-Figure Scoring	0	0-0	0	0-0
15-Point Games	0	0-0	0	0-0
20-Point Games	0	0-0	0	0-0
Led SDSU in Scoring	0	0-0	0	0-0
Led SDSU in Rebounding	0	0-0	0	0-0
Led SDSU in Assists	0	0-0	0	0-0
Multiple Steals	0	0-0	0	0-0
One Turnover or Less	0	0-0	0	0-0

Consecutive	Games	Current	Lona
conseconte	ounics	Corrent	Long

Double-Figure Scoring	-	-
Consecutive Games Played	-	
Without Fouling Out	-	-
With A Steal		
One Turnover or Less	-	
* - Denotes an active streak		

JOHN	ISON J	JR. CAREE	R STATIS	TICS															
Year	G-GS	MinAvg.	FG-FGA	Pct.	3P-3PA	Pct.	FT-FTA	Pct.	OR	DR	Reb	Avg.	PF-D	AT	TO	BS	ST	Pts	Avg.
21-22	0-0	0-0.0	0-0	.000	0-0	.000	0-0	.000	0	0	0	0.0	0-0	0	0	0	0	0	0.0

Points

eason		
areer	3 vs. Syracuse (3/19/21) 3 at Air Force (1/22/21)	

Rebounds

Season	
Career	2 at Air Force (1/22/21)

Assists

Season	
Career	1 vs. Wyoming (1/30/21)

Field Goals

Season	
Career	1 vs. Syracuse (3/19/21)
	1 vs. Wyoming (1/30/21)
	1 at Air Force (1/22/21)
	1 vs. St. Katherine (12/2/20)

Field Goals Attempted

Season 5 vs. San Jose State (2/8/21) Career

Three-Point Field Goals

Season Career 1 vs. Syracuse (3/19/21) 1 at Air Force (1/22/21)

Three-Point FG Attempted

Season Career 3 vs. San Jose State (2/8/21)

Free Throws Season

1 vs. San Jose State (2/8/21) Career

Free Throws Attempted

Season 2 vs. San Jose State (2/8/21) Career

Steals

Season Career 2 vs. San Jose State (2/8/21)

Blocked Shots

Season Career

Minutes Played

Season

Career 9:00 at Air Force (1/22/21)



12 • CHE EVANS

FORWARD • 6-5 • 210 • SOPHOMORE - SQ BALTIMORE, MD. (NEUMANN-GORETTI HIGH)

2020-21 - Aztec Scholar-Athlete

Quick Hits

- A four-star recruit by ESPN and Scout.com, and three-star talent by Rivals.com and 247Sports.com Named one of the class of 2020's top-50 small forwards nationally by ESPN (No. 45), Rivals.com ٠ (No. 49) and 247Sports.com (No. 38).
- As a senior was a member of the Neumann-Goretti team which posted a 24-4 record, 14-2 in . conference play and won the Philadelphia Catholic League championship.
- As a junior, while attending Dulaney High School in Baltimore, Md., averaged 20.5 points, eight • rebounds and six assists per game and led the team to the Class 4A North Region championship.

As A Freshman (2020-21 Season)

- Made his college debut vs. UC Irvine (11/27).
- Saw five minutes of action, scored his first points & grabbed his first rebound vs. St. Katherine (12/2).
- Including the San Jose State game (2/10), appeared in six consecutive games, the longest stretch • of his career, and averaged 5.2 minutes in that time frame.
- In just over a minute vs. Syracuse in the NCAA Tournament (3/19), sank his lone field goal attempt, a 3-pointer.

2021-22 GAME-BY-GAME STATISTICS GS MP FG 3FG FT O-D-R PF TP A TO S B

Opponent	GS	MP	FG	3FG	FT	O-D-R	PF	TP	A	TO	s	B
UC RIVERSIDE		DNP										
at Brigham Young												
ARIZONA STATE												
UT ARLINGTON												
vs. Georgetown												
vs. USC/St. Joe's												
LONG BEACH STATE												
at Michigan												
CAL STATE FULLERTON												
<u>vs. Saint Mary's</u>												
UC SAN DIEGO												
SAN DIEGO CHRISTIAN												
at UNLV												_
FRESNO STATE												
NEVADA												
at Wyoming												
at New Mexico												
UNLV												
BOISE STATE												
<u>at Utah State</u>												
NEW MEXICO												
at Colorado State												
at San Jose State												
AIR FORCE												
UTAH STATE												
at Fresno State												
at Boise State												
SAN JOSE STATE												
COLORADO STATE												
at Nevada												

MISCELLANEOUS STATS/SAN DIEGO STATE RECORD

2021-2	2 Season		Career	
Category	Games	SDSU W/L	Games	SDSU W/L
Double-Figure Scoring	0	0-0	0	0-0
15-Point Games	0	0-0	0	0-0
Led SDSU in Scoring	0	0-0	0	0-0
Led SDSU in Rebounding	0	0-0	0	0-0
Led SDSU in Assists	0	0-0	0	0-0
Multiple Steals	0	0-0	1	1-0
One Turnover or Less	0	0-0	9	8-1

Consecutive Games	Current	Long
Consecutive Games Played	1	6
Without Fouling Out	10	10*
Scoring A Point	1	2
One Turnover or Less	6	6*
* - Denotes an active streak		

* - Denotes an active stread

EVANS CAREER STATISTICS

Year	G-GS	MinAvg.	FG-FGA	Pct.	3P-3PA	Pct.	FT-FTA	Pct.	OR	DR	Reb	Avg.	PF-D	AT	TO	BS	ST	Pts	Avg.
20-21	10-0	42-4.2	4-17	.235	2-9	.222	1-2	.500	1	4	5	0.5	5-0	2	3	0	3	11	1.1
21-22	0-0	0-0.0	0-0	.000	0-0	.000	0-0	.000	0	0	0	0.0	0-0	0	0	0	0	0	0.0
TOTAL	10-0	42-4.2	4-17	.235	2-9	.222	1-2	.500	1	4	5	0.5	5-0	2	3	0	3	11	1.1

(shay)

Points Season Career 6 vs. Wyoming (1/30/21)

Rebounds

Season 2 at Air Force (1/24/21) Career

Assists Season Career

Field Goals

Season Career 2 vs. Wyoming (1/30/21) 2 at Air Force (1/24/21)

Field Goals Attempted

Season Career 3 at Air Force (1/24/21)

Three-Point Field Goals Season

Career

Three-Point FG Attempted Season

Career

Free Throws

Season Career 2 vs. Wyoming (1/30/21)

Free Throws Attempted

Season Career 2 vs. Wyoming (1/30/21)

2 at Air Force (1/24/21)

Steals Season Career

Blocked Shots

Season Career

Minutes Played

Season Career 3:44 vs. St. Katherine (12/2/20)



14 • CADE ALGER

FORWARD • 6-9 • 190 • SOPHOMORE - SQ RIPON, CALIF. (RIPON CHRISTIAN HIGH/SEATTLE U)

2020-21 - Academic All-Mountain West

Quick Hits

• A walk-on whose .833 field goal percentage (5-of-6), without minimums applied, was the highest on the squad in 2020-21.

As a Redshirt Freshman (2020-21 Season)

- Made his collegiate debut vs. UC Irvine (11/27). .
- Saw a season-high 3:44 of action vs. St. Katherine (12/2). • •
- Recorded his first collegiate points at Air Force (1/22).
- Scored four points and grabbed the first two rebounds of his career at Air Force (1/24). . •
 - Went 2-of-2 from the floor & the line against Wyoming (1/30) to set a career-high w/ 6 pts.
 - Scored in back-to-back games (at Air Force 1/22 & 1/24) for the first time in his college career.
- Five consecutive appearances (Jan. 22 at Air Force-to-Feb. 8 vs. San Jose State) are a career-high. •

As a Freshman at Seattle U (2019-20 Season)

• Utilized his redshirt season.

High School

•

- A graduate of Ripon (Calif.) Christian High School.
- As a senior averaged 18.0 points, 13.2 rebounds and 3.0 assists (according to MaxPreps.com) and finished his career with more than 1,000 points.
- Led his team to a 20-11 record, 10-2 in Trans Valley League (TVL) play, and a birth in the CIF state • tournament in 2018-19 and a two-time first-team All-TVL selection.
- In his senior year (2018-19) was named a first-team Front Row Preps All-Region and CalHiSports. com All-State performer as well as D5 Scholar Athlete of the Year.
- As a junior, led the team to the CIF Sac-Joaquin Division 6 Section championship, was named Modesto Bee All-District Team and earned the CIF Sac-Joaquin Sportsmanship Award.

2021-22 GAME-

Opponent	GS	MP	FG	3FG	FT	O-D-R	PF	TP	A TO	S	B
UC RIVERSIDE		DNP									_
<u>at Brigham Young</u>											_
ARIZONA STATE											_
UT ARLINGTON											
vs. Georgetown											
<u>vs. USC/St. Joe's</u>											
LONG BEACH STATE											
at Michigan											_
CAL STATE FULLERTON											
<u>vs. Saint Mary's</u>											
UC SAN DIEGO											
SAN DIEGO CHRISTIAN											
at UNLV											_
FRESNO STATE											
NEVADA											
at Wyoming											_
at New Mexico											
UNLV											_
BOISE STATE											
at Utah State											
NEW MEXICO											_
at Colorado State											_
at San Jose State											_
AIR FORCE											
UTAH STATE											_
at Fresno State											_
at Boise State											_
SAN JOSE STATE											
COLORADO STATE											
at Nevada											_

MISCELLANEOUS STATS/SAN DIEGO STATE RECORD

2020-	21 Season		Career	
Category	Games	SDSU W/L	Games	SDSU W/L
Double-Figure Scoring	0	0-0	0	0-0
15-Point Games	0	0-0	0	0-0
Led SDSU in Scoring	0	0-0	0	0-0
Led SDSU in Rebounding	0	0-0	0	0-0
Led SDSU in Assists	0	0-0	0	0-0
Multiple Three-Pointers	0	0-0	0	0-0
One Turnover or Less	0	0-0	8	7-1

Consecutive Games	Current	Long
Consecutive Games Played	1	5
Without Fouling Out	8	8*
Scoring A Point	-	2
At Least One Three-Pointer	-	
One Turnover or Less	8	8*
* - Denotes an active streak		

ALGER CAREER STATISTICS

Year	G-GS	MinAvg.	FG-FGA	Pct.	3P-3PA	Pct.	FT-FTA	Pct.	OR	DR	Reb	Avg.	PF-D	AT	TO	BS	ST	Pts	Avg.
20-21	8-0	17-2.1	5-6	.833	0-0	.000	3-5	.600	2	0	2	0.3	1-0	0	1	0	0	13	1.6
21-22	0-0	0-0.0	0-0	.000	0-0	.000	0-0	.000	0	0	0	0.0	0-0	0	0	0	0	0	0.0
TOTAL	8-0	17-2.1	5-6	.833	0-0	.000	3-5	.600	2	0	2	0.3	1-0	0	1	0	0	13	1.6



BY-(GAN	ne sta	TIST	ICS		
FG	FT	O-D-R	PF	TP	A	ro

(AL-jer

1 01113	
Season	6 vs. UC Riverside (11/9/21)
Career	23 at Fordham (1/27/21)*

Rebounds

Season	6 vs. UC Riverside (11/9/21)
Career	6 vs. UC Riverside (11/9/21)
	6 vs. Rhode Island (2/27/21)*

Assists

Season Career 5 vs. Rhode Island (2/27/21)*

Field Goals

1 vs. UC Riverside (11/9/21) Season 8 at Fordham (1/27/21)* Career

Field Goals Attempted

4 vs. UC Riverside (11/9/21) Season 15 at Fordham (1/27/21)* Career

Three-Point Field Goals

Season

Career 7 at Fordham (1/27/21)*

Three-Point FG Attempted

1 vs. UC Riverside (11/9/21) Season 11 at Fordham (1/27/21)* Career

Free Throws

4 vs. UC Riverside (11/9/21) Season 8 vs. Rhode Island (2/27/21)* Career

Free Throws Attempted

Season	5 vs. UC Rivers	side (11/9/21)
Career	9 vs. Rhode Is	sland (2/27/21)*

Steals

Season Career 3 vs. Richmond (3/4/21)*

Blocked Shots

1 vs. UC Riverside (11/9/21) Season 3 vs. Rhode Island (2/27/21)* Career

Minutes Played

14:23 vs. UC Riverside (11/9/21) Season 34 vs. Rhode Island (2/27/21)* Career

* - at Duquesne



20 • CHAD BAKER-MAZARA

GUARD • 6-7 • 190 • SOPHOMORE - TR SANTO DOMINGO, DOMINICAN REPUBLIC (SPIRE ACADEMY (OHIO)/DUQUESNE)

(MUH-zar-uh)

Quick Hits

- One of 15 players nationally to average 15.6 points, 4.7 rebounds, 1.9 assists, 1.6 steals and • 1.4 blocks per 40 minutes played, 1-of-4 to return this season and the only underclassman in the group.
- His 41.7 percent from the bonus distance last year was the second highest for a freshman in Duquesne history, led the team, and would have ranked No. 4 on SDSU's Division I freshman record book.
- One of two players in the nation last year to go at least 5-of-5 from distance, dish out at least five assists and nab at least three steals in a game. Baker-Mazara did it against Rhode Island (1/20/21).
- Is believed to be the first Aztecs basketball player to hail from the Dominican Republic.

Season Highlights

• Made his Aztec debut vs. UC Riverside (11/9) where he equaled his career-best w/ 6 rebs.

As a Freshman at Duquesne (2020-21 Season)

A-10 Rankings: 3rd in 3-point field goal percentage. 11th in blocked shots NCAA Rankings: 268 in blocked shots per game

	2021	22 0	/~				1131	105				
Opponent	GS	MP	FG	3FG	FT	O-D-R	PF	TP	A	TO	S	B
UC RIVERSIDE		14	1-4	0-1	4-5	0-6-6	0	6	0	0	0	1
at Brigham Young												_
ARIZONA STATE												
UT ARLINGTON												_
vs. Georgetown												_
vs. USC/St. Joe's												
LONG BEACH STATE												
<u>at Michigan</u>												
CAL STATE FULLERTON												
vs. Saint Mary's												
												_
												_
												_
												_
												_
												_
ai wevaaa												-
	Opponent UC RIVERSIDE at Brigham Young ARIZONA STATE UT ARLINGTON vs. Georgetown vs. USC/St. Joe's LONG BEACH STATE at Michigan AL STATE FULLERTON	Opponent GS UC RIVERSIDE at Brighom Young at Brighom Young ARIZONA STATE utt ARLINGTON ys. Georgetown ys. Georgetown ys. USC/St. Joe's LONG BEACH STATE at Michigan GAL STATE at Michigan GAL STATE FullERTON ys. Georgetown ys. Georgetown ys. Georgetown ys. USC/St. Joe's LONG BEACH STATE at Michigan at Michigan GAL STATE FULLERTON ys. Saint Mary's UC SAN DIEGO SAN DIEGO CHRISTIAN at UNU PRESNO STATE NEVADA at New Mexico UNIV BOISE STATE at Colorado State at Colorado State at Fono State at R FORCE UTAH STATE at R Foss State AN JOSE STATE CUORADO STATE	Opponent GS MP UC RIVERSIDE 14 at Brigham Young ARIZONA STATE VIT ARLINGTON ys. Georgetown ys. USC/S1. Joe's LONG BEACH STATE at Michigan GAL STATE at Michigan GAL STATE FULLERTON ys. Saint Hary's UC SAN DIEGO SAN DIEGO CHRISTIAN at NIEGO at New Mexico UNIV BOISE STATE at Colorado State at Colorado State AIR FORCE uTAH State AIR FORCE UTAH STATE State AIR Force JUTAH STATE UNIV BOISE STATE at Colorado State at AIR FORCE uTAH STATE AIR FORCE UTAH STATE State SAN JOSE STATE at Ray State GOLORADO STATE SAN JOSE STATE	Opponent GS MP FG UC RIVERSIDE 14 1-4 at Brighum Young ARIZONA STATE	Opponent GS MP FG 3FG UC RIVERSIDE 14 1-4 0-1 at Brighom Young at Brighom Young at Brighom Young at Brighom Young attraction of the second	Opponent GS MP FG 3FG FT UC RIVERSIDE 14 1.4 0.1 4.5 at Brigham Young ARIZONA STATE	Opponent GS MP FG 3FG FT O-D-R UCRIVERSIDE 14 1.4 0.1 4.5 0.6.6 al Brigham Young ARIZONA STATE	Opponent GS MP FG 3FG FI O-D-R PF UCRIVERSIDE 14 1.4 0.1 4.5 0.6.6 0 at Brigham Young 14 1.4 0.1 4.5 0.6.6 0 attrigham Young 14 1.4 0.1 4.5 0.6.6 0 attrigham Young 14 1.4 0.1 4.5 0.6.6 0 attright 14 1.4 0.1 4.5 0.6.6 0 attright 14 1.4 0.1 4.5 0.6.6 0 attright 5.0 10.0 5.0 10.0	Opponent GS MP FG 3FG FT O-D-R PF TP UCRIVERSIDE 14 1-4 0-1 4-5 0-6-6 0 6 at Brigham Young attraction attraction	Opponent GS MP FG 3FG FI O-D-R PF TP A UCRIVERSIDE 14 1.4 0.1 4.5 0.6.6 0 6 0 at Brigham Young 14 1.4 0.1 4.5 0.6.6 0 6 0 attright 14 1.4 0.1 4.5 0.6.6 0 6 0 attright 14 1.4 0.1 4.5 0.6.6 0 6 0<	UCRIVERSIDE 14 1.4 0.1 4.5 0.6.6 0 0 0 at Brighom Young ARIZONA STATE 1 1.4 0.1 4.5 0.6.6 0 0 0 0 14 1.4 0.1 4.5 0.6.6 0 0 0 0 14 1.4 0.1 4.5 0.6.6 0 0 0 0 14 1.4 0.1 4.5 0.6.6 0 0 0 0 14 1.4 0.1 4.5 0.6.6 0 0 0 0 14 1.4 0.1 4.5 0.6.6 0 0 0 0 0 0 0 0 0 0 0 0 0 0 0 0 0 0 1.4 0.6 0 0 0 1 0 1 0 1 0 1.4 0 1 0 1 0 1 0 1 1 <td>Opponent GS MP FG 3FG FI O-D-R PF TP A TO S UCRIVERSIDE 14 1.4 0.1 4.5 0.6.6 0 0 0 0 at Brigham Young ARIZONA STATE </td>	Opponent GS MP FG 3FG FI O-D-R PF TP A TO S UCRIVERSIDE 14 1.4 0.1 4.5 0.6.6 0 0 0 0 at Brigham Young ARIZONA STATE

MISCELLANEOUS STATS/SAN DIEGO STATE & DUQUESNE RECORD

2021-	22 Season		Career	
Category	Games	SDSU W/L	Games	SDSU & DU W/L
Double-Figure Scoring	0	0-0	5	4-1
15-Point Games	0	0-0	4	4-0
Led SDSU in Scoring	0	0-0	3	3-0
Led SDSU in Rebounding	0	0-0	0	0-0
Led SDSU in Assists	0	0-0	1	1-0
Multiple Three-Pointers	0	0-0	6	4-2
One Turnover or Less	1	1-0	13	6-7

Consecutive Games	Current	Long
Consecutive Games Played	5	8
Without Fouling Out	4	6
Scoring A Point	15	15*
At Least One Three-Pointer		4
One Turnover or Less	2	11

BAKE	BAKER-MAZARA CAREER STATISTICS *- at Duquesne															ne			
Year	G-GS	MinAvg.	FG-FGA	Pct.	3P-3PA	Pct.	FT-FTA	Pct.	OR	DR	Reb	Avg.	PF-D	AT	TO	BS	ST	Pts	Avg.
20-21*	15-13	366-24.4	46-105	.438	25-60	.417	26-32	.813	10	33	43	2.9	45-4	17	13	13	15	143	9.5
<u>21-22</u>	1-0	14-14.0	1-4	.250	0-1	.000	4-5	.800	0	6	6	6.0	0-0	0	0	1	0	6	6.0
TOTAL	16-13	380-23.8	47-109	.431	25-61	.410	30-37	.811	10	39	49	3.1	45-4	17	13	14	15	149	9.3

2021-22 GAME-RY-GAME STATISTICS

Points

Season Career 2 vs. San Jose State (2/8/21) 2 vs. Texas Southern (11/5/19)

Rebounds Season

Career 1 vs. San Jose State (2/8/21) 1 vs. UC Irvine (11/27/20)

<u>Assists</u>

Season Career 1 vs. Wyoming (1/30/21) 1 at Air Force (1/22/21) 1 vs. St. Katherine (12/2/20) 1 vs. New Mexico (2/11/20) 1 vs. Cal Poly (12/28/19)

Field Goals

Season Career 1 vs. San Jose State (2/8/21) 1 vs. Wyoming (1/28/21) 1 vs. Texas Southern (11/5/19)

Field Goals Attempted

Season Career 2 vs. San Diego Christian (12/18/19) 2 vs. Texas Southern (11/5/19)

Three-Point Field Goals

Season Career

Three-Point FG Attempted

Season Career 1 vs. San Diego Christian (12/18/19)

Free Throws

Season Career 1 vs. Cal Poly (12/28/19)

Free Throws Attempted

Season Career 2 vs. Cal Poly (12/28/19)

<u>Steals</u>

Season Career 1 vs. San Jose State (2/8/21) 1 vs. Wyoming (1/30/21) 1 at Air Force (1/22/21) 1 vs. Texas Southern (11/5/19)

Blocked Shots

Season Career

Minutes Played

Season Career 4 vs. San Diego Christian (12/18/19)

21 • JARED BARNETT

at UNLV

GUARD • 6-1 • 145 • JUNIOR - SQ Playa Vista, Calif. (Westchester High)

2020-21 - Mountain West Scholar-Athlete, Academic All-Mountain West

Quick Hits

A non-scholarship player who has appeared in 18 games in his two seasons as an Aztec.

As A Sophomore (2020-21 Season)

- Made his season debut vs. UC Irvine (11/27) and grabbed his first collegiate rebound.
- In a season-high 3:44 vs. St. Katherine (12/2) picked up his first assist and attempted his first shot of the season.
- Scored vs. Wyoming (1/28) & vs. San Jose State (2/8).

As A Freshman (2019-20 Season)

- Made his collegiate debut vs. Texas Southern (11/5).
- Bucket came vs. Texas Southern where he also picked up his steal.

<u>High School</u>

- A 2019 graduate of Westchester High School in Los Angeles, Calif.
- Earned second-team All-Western League honors as a senior after averaging 13.0 points, 6.0 assists and 3.0 rebounds per game.

2021-22 GAME-BY-GAME STATISTICS Opponent UC RIVERSIDE MP FG 3FG FT O-D-R PF TP A TO S GS DNF at Brigham Young ARIZONA STATE UT ARLINGTON vs. Georgetown vs. USC/St. Joe's LONG BEACH STATE at Michigan CAL STATE FULLERTON <u>vs. Saint Mary's</u> UC SAN DIEGO SAN DIEGO CHRISTIAN

FRESNO STATE
NEVADA
at Wyoming
at New Mexico
UNLY
BOISE STATE
at Utah State
NEW MEXICO
at Colorado State
at San Jose State
AIR FORCE
UTAH STATE
at Fresno State
at Boise State
SAN JOSE STATE
COLORADO STATE
at Nevada

MISCELLANEOUS STATS/SAN DIEGO STATE RECORD

2020-2	21 Season		Career	
Category	Games	SDSU W/L	Games	SDSU W/L
Double-Figure Scoring	0	0-0	0	0-0
15-Point Games	0	0-0	0	0-0
Led SDSU in Scoring	0	0-0	0	0-0
Led SDSU in Rebounding	0	0-0	0	0-0
Led SDSU in Assists	0	0-0	0	0-0
Multiple Three-Pointers	0	0-0	0	0-0
One Turnover or Less	0	0-0	18	17-1

Consecutive Games	Current	Long
Consecutive Games Played	1	5
Without Fouling Out	18	18*
Scoring A Point	-	1
At Least One Three-Pointer	-	
One Turnover or Less	18	18*

BARNETT CAREER STATISTICS

Year	G-GS	MinAvg.	FG-FGA	Pct.	3P-3PA	Pct.	FT-FTA	Pct.	OR	DR	Reb	Avg.	PF-D	AT	TO	BS	ST	Pts	Avg.
19-20	10-0	16-1.6	1-6	.167	0-1	.000	1-2	.500	0	0	0	0.0	5-0	2	2	0	1	3	0.3
20-21	8-0	17-2.1	2-3	.667	0-0	.000	0-0	.000	0	2	2	0.3	1-0	4	3	0	3	4	0.5
<u>21-22</u>	0-0	0-0.0	0-0	.000	0-0	.000	0-0	.000	0	0	0	0.0	0-0	0	0	0	0	0	0.0
TOTAL	18-0	33-1.8	3-9	.333	0-1	.000	1-2	.500	0	2	2	0.1	6-0	6	5	0	4	7	0.4

Points

Season 1 vs. UC Riverside (11/9/21) 25 at Pepperdine (1/25/20)* Career

Rebounds

Season	2 vs. UC Riverside (11/9/21)
Career	11 vs. Santa Clara (2/15/18)*

Assists

Season Career 2 vs. Pacific (1/16/20)* 2 vs. Grambling (12/15/18)*

Field Goals

Season 9 at Pepperdine (1/25/20)* Career 9 vs. Maine (11/16/19)*

Field Goals Attempted

Season	1 vs. UC Riverside (11/9/21)
Career	12 at Pepperdine (1/25/20)*

Three-Point Field Goals

Season 1 at San Francisco (2/27/20)* Career 1 at Pepperdine (1/25/20)* 1 vs. Pepperdine (2/1/18)*

Three-Point FG Attempted

1 vs. UC Riverside (11/9/21) Season 1 vs. UC Riverside (11/9/21) Career 1 vs. Santa Clara (3/5/20)* 1 at San Francisco (2/27/20)* 1 at Pepperdine (1/25/20)* 1 vs. Pepperdine (2/1/18)* 1 at San Diego (1/18/18)* 1 vs. Oklahoma (11/24/17)* 1 vs. Walla Walla (11/14/17)*

Free Throws

1 vs. UC Riverside (11/9/21) Season Career 6 at Pepperdine (1/25/20)* 6 at San Diego (2/21/19)*

Free Throws Attempted

Season	2 vs. UC Riverside (11/9/21)
Career	12 vs. Florida A&M (12/16/19)*

Steals

Season 4 vs. Ball State (12/25/19)* Career

Blocked Shots

1 vs. UC Riverside (11/9/21) Season Career 4 at Saint Mary's (1/30/20)* 4 at Santa Clara (1/6/18)*

Minutes Played

10:20 vs. UC Riverside (11/9/21) Season 38 at Santa Clara (1/6/18)* Career

* - at Portland

As A Freshman at Portland (2017-18 Season)

Made his collegiate debut vs. Portland State (11/11).

A transfer who is immediately available and has one year of eligibility remaining.

Reached double figure scoring eight times, including a season-high 19 points vs. Pepperdine (2/1).

Quick Hits

WCC Rankings: No. T-11 in blocks

•

•

22 • TAHIROU DIABATE

FORWARD • 6-9 • 225 • SENIOR - TR BAMAKO, MALI (TEIKYO NAGAOKA HIGH (NIIGATA, JAPAN)/PORTLAND)

(tuh-HERO DEE-uh-BOT-aye)

2021-22 GAME-BY-GAME STATISTICS

	Opted out of the 2020-21 season.	Opponent	GS	MP	FG	3FG	FT		PF	TP	AT	<u>0</u> S	<u> </u>	
	Has appeared in the scoring column in 89-of-94 career games & 68 of the last 69 games in which	UC RIVERSIDE		10	0-1	0-1	1-2	0-2-2	1	_1_	0	0 0	1	
	11 5 5 5	at Brigham Young												
	he has competed.	ARIZONA STATE												
	Speaks Bambara (native language of Mali), English, French, Spanish and Japanese.	UT ARLINGTON												
		vs. Georgetown												
		vs. USC/St. Joe's												
Se	ason Highlights	LONG BEACH STATE												
	Made his Aztec debut vs. UC Riverside (11/9) with a block, two boards and one point.	at Michigan												
		CAL STATE FULLERTON												
		<u>vs. Saint Mary's</u> UC SAN DIEGO												
49	A Senior at Portland (2020-21 Season)	SAN DIEGO CHRISTIAN												
	Did not compete.	at UNLV												
		GI UNLV FRESNO STATE												
٨.	A Junior at Portland (2019-20 Season)	<u>RESNU STATE</u>												
	<u>·</u>	at Wyomina												
W	<u>C Rankings:</u> No. 7 in offensive rebounds, No. 8 in blocks, No. 17 in rebounds	at New Mexico												
	A starter in all 31 games in which he appeared.	UNLV												
	Shot .500+ in 23 games, including a streak of 15 games from: at San Jose State (11/10)-to-vs.	BOISE STATE												
		at Utah State												
	San Francisco (1/4).	NEW MEXICO												
	Led the team in offensive boards and ranked No. 2 in FG%, blocks, rebounds, defensive boards,	at Colorado State												
	FTA, FTM & FGM.	at San Jose State												
		AIR FORCE												
		UTAH STATE												
As	<u>A Sophomore at Portland (2018-19 Season)</u>	at Fresno State												
W	<u>CC Rankings:</u> No. 13 in blocks	at Boise State												
	Led the team with a .544 FG% and ranked No. 2 in offensive rebounds & blocks.	SAN JOSE STATE												
-		COLORADO STATE												
	Ranked in the top-5 on the squad in steals, rebounds, points, FGA, FGM, FTM.	at Nevada												

MISCELLANEOUS STATS/PORTLAND & SAN DIEGO STATE RECORD

2021-	22 Season			
Category	Games	SDSU W/L	Games	SDSU & UP W/L
Double-Figure Scoring	0	0-0	26	7-19
15-Point Games	0	0-0	7	2-5
Led SDSU in Scoring Led SDSU in Rebounding	0	0-0	8	<u>1-7</u> 4-16
Led SDSU in Assists	0	0-1	1	0-1
Multiple Three-Pointers	0	0-0	0	0-0
One Turnover or Less	1	1-0	50	19-31

Consecutive Games	Current	Long
Consecutive Games Played	12	74
Without Fouling Out	1	28
Scoring A Point	34	34*
At Least One Three-Pointer	-	1
One Turnover or Less	-	8

* - Denotes an active stread

DIAB	ATE CA	REER STAT	TISTICS															* - at Po	ortland
Year	G-GS	MinAvg.	FG-FGA	Pct.	3P-3PA	Pct.	FT-FTA	Pct.	OR	DR	Reb	Avg.	PF-D	AT	TO	BS	ST	Pts	Avg.
17-18*	30-22	593-19.8	80-142	.563	1-4	.250	30-57	.526	43	82	125	4.2	73-2	4	34	24	19	191	6.4
18-19*	32-17	443-13.8	74-136	.544	0-0	.000	33-65	.508	32	70	102	3.2	85-2	4	45	24	17	181	5.7
19-20*	31-31	637-20.5	118-214	.551	2-3	.667	61-107	.570	55	102	157	5.1	93-5	13	62	25	19	299	9.6
<u>21-22</u>	1-0	11-11.0	0-1	.000	0-1	.000	1-2	.500	0	2	2	2.0	1-0	0	0	1	0	1	1.0
TOTAL	94-70	1.684-17.9	272-493	.552	3-8	.375	125-231	.541	130	256	386	4.1	252-9	21	141	74	55	672	7.1

SFASON/CARFFR HIGHS

Points

4 vs. UC Riverside (11/9/21) Season Career 12 vs. San Jose State (2/8/21)

Venon	as
Season	1 vs. UC Riverside (11/9/21)
Career	8 vs. Catholic University (12/12/17)

Assists

1 vs. UC Riverside (11/9/21) Season 3 vs. UC Irvine (11/27/20) Career

Field Goals

Season 1 vs. UC Riverside (11/9/21) Career 5 vs. Pepperdine (12/6/20)

Field Goals Attempted

3 vs. UC Riverside (11/9/21) Season 7 at Utah State (1/16/21) Career

Three-Point Field Goals

1 vs. UC Riverside (11/9/21)
1 vs. UC Riverside (11/9/21)
1 vs. Boise State (2/25/21)
1 vs. San Jose State (2/10/21)
1 vs. Colorado State (1/4/21)
1 vs. Brigham Young (12/18/20)
1 vs. UC Irvine (11/27/20)
1 vs. Rutgers (12/17/18)*
1 vs. Minnesota (1/18/18)*
1 at Michigan (1/15/18)*
1 at Ohio State (1/11/18)*
1 vs. Catholic University 12/12/17)*
1 vs. Gardner-Webb (12/9/17)*
1 vs. Jackson State (11/20/17)*

Three-Point FG Attempted

Season 3 vs. UC Riverside (11/9/21) 3 vs. UC Riverside (11/9/21) Career 3 vs. Boise State (2/25/21) 3 at Utah State (1/14/21) 3 vs. UC Irvine (11/27/20)

Free Throws

Season	1 vs. UC Riverside (11/9/21)
Career	8 vs. San Jose State (2/8/21)

Free Throws Attempted

2 vs. UC Riverside (11/9/21) Season Career 10 vs. San Jose State (2/8/21)

Steals

Season Career 3 vs. Pepperdine (12/6/20)

Blocked Shots

3 vs. UC Riverside (11/9/21) Season 3 vs. UC Riverside (11/9/21) Career

Minutes Played

Season	17:59 vs. UC Riverside (11/9/21)
Career	25 vs. Minnesota (1/18/18)*

*-at Maryland



23 • JOSHUA TOMAIĆ

FORWARD • 6-9 • 230 • SENIOR - 1L LANZAROTE, CANARY ISLANDS, SPAIN (CANARIAS ACADEMY/MARYLAND)

2020-21 - Mountain West Scholar-Athlete, Academic All-Mountain West, Aztec Scholar-Athlete

Quick Hits

- Is believed to be the first Canarian to compete for an NCAA collegiate basketball program. •
- Speaks Spanish, English, German and Croatian.
- Has a 7-1 wing span and can play with his back to the basket, step out and hit from long range as well as run the floor.
- In his first 28 games at SDSU had 128 pts. versus 83 total points in 62 appearances in his three seasons at Maryland and, through his first 24 games as an Aztec had more than doubled his highest single-season point total (57 pts as a freshman in 26 games).

Season Highlights

.

Set a career-high with three blocks in the season opener vs. UC Riverside (11/9)

As a Senior (2020-21 Season)

- Made Aztec debut vs. No. 22/21 UCLA (11/25) & in 15 minutes grabbed 3 rebs, had one assist and one steal along with 9 pts.
- Set a career-best with 12 points vs. San Jose State (2/8), including going 8-of-10 from the line and equaled his season-high with 7 rebounds.
- .505 FG percentage ranked No. 2 on the team among those with at least double-digit FG attempts.

As a Junior at Maryland (2019-20 Season)

- Appeared in 16 games, all off the bench.
- Shot .727 (8-of-11) from the floor.
- Scored eight of his 18 points on the season (44.4 percent) in the final three games of the year. •
- Played a key role in helping Maryland win a share of the 2020 Big Ten RS championship.

As A Sophomore at Maryland (2018-19 Season)

- Appeared in 21 games with one starting assignment, vs. Radford.
- . Grabbed a season-high five boards vs. North Carolina A&T, which included a season-best two on the offensive alass.

As A Redshirt Freshman at Maryland (2017-18 Season)

- Appeared in 26 games with one start coming at Indiana.
- Totaled four games with five or more rebounds, including a career-best eight vs. Catholic University.
- In three games, vs. Catholic University, Iowa and Wisconsin, ripped down a season and career-high three offensive rebounds.

As A Freshman at Maryland (2016-17 Season)

- Utilized his redshirt season.
- Represented Spain in the 2017 FIBA Americas U19 Championships in Cairo, Egypt.

		2021	-22 G	jami	E-BY-	gan	NE STA	IISI	ICS				
	Opponent	GS	MP	FG	3FG	FT	O-D-R	PF	TP	A	TO	s	B
	UC RIVERSIDE		18	1-3	1-3	1-2	0-1-1	1	4	1	1	0	3
9	at Brigham Young												_
	ARIZONA STATE												
,	UT ARLINGTON												
,	vs. Georgetown												
S	vs. USC/St. Joe's												_
	LONG BEACH STATE												
	at Michigan												
	CAL STATE FULLERTON												
	vs. Saint Mary's												_
	UC SAN DIEGO												_
	SAN DIEGO CHRISTIAN												
	<u>at UNLV</u>												
	FRESNO STATE												
t	NEVADA												
•	at Wyoming												
	at New Mexico												_
	UNLV												
	BOISE STATE												
	<u>at Utah State</u>												
•	NEW MEXICO												_
	at Colorado State												
	at San Jose State												_
	AIR FORCE												_
	UTAH STATE												
	at Fresno State												_
	at Boise State												_
	SAN JOSE STATE												_
	COLORADO STATE												_
	at Nevada												

(toe-MY-itch)

MISCELLANEOUS STATS/MARYLAND & SAN DIEGO STATE RECORD

2021-	22 Season		Career	
Category	Games	SDSU W/L	Games	UM & SDSU W/L
Double-Figure Scoring	0	0-0	3	2-1
15+ Point Games	0	0-0	0	0-0
Led SDSU in Scoring	0	0-0	0	0-0
Led SDSU in Rebounding	0	0-0	3	3-0
Led SDSU in Assists	0	0-0	1	1-0
10+ Rebound Games	0	0-0	0	0-0

Consecutive Games	Current	Long
Consecutive Games Played	31	31*
Without Fouling Out	15	75
Scoring A Point	3	14
Double Figure Scoring	-	1
With At Least One Assist	2	4
Consecutive Starts	-	1
* 0 / / / /		

- Denotes an active stread

TOMAL CADEED STATISTICS

	<u>AIC CA</u>	<u>Reer Jiai</u>	121172															* - at l	Maryland
Year	G-GS	MinAvg.	FG-FGA	Pct.	3P-3PA	Pct.	FT-FTA	Pct.	OR	DR	Reb	Avg.	PF-D	AT	TO	BS	ST	Pts	Avg.
17-18*	26-1	230-8.8	20-31	.645	7-15	.467	10-17	.588	17	30	47	1.8	21-0	8	10	6	0	57	2.2
18-19*	20-1	71-3.6	4-9	.444	0-1	.000	0-1	.000	5	11	16	0.8	11-0	0	5	3	0	8	0.4
19-20*	16-0	54-3.4	8-11	.727	0-2	.000	2-4	.500	4	4	8	0.5	12-0	0	0	1	0	18	1.1
20-21	28-1	439-15.7	49-97	.505	5-23	.217	25-36	.694	40	53	93	3.3	74-1	17	22	12	17	128	4.6
<u>21-22</u>	1-0	17-17.0	1-3	.333	1-3	.333	1-2	.500	0	1	1	1.0	1-0	1	1	3	0	4	4.0
TOTAL	91-3	811-8.9	82-151	.543	13-44	.295	38-60	.633	66	99	165	1.8	119-1	26	38	25	17	215	2.4

Points Season Career

Rebounds Season Career

Assists Season Career 1 vs. San Jose State (2/8/21)

Field Goals Season Career

Field Goals Attempted Season Career 1 vs. Wyoming (1/28/21)

Three-Point Field Goals Season

Career

Three-Point FG Attempted Season

Career

Free Throws Season Career

Free Throws Attempted Season Career

<u>Steals</u> Season Career

Blocked Shots Season

Career

Minutes Played

Career 1:19 vs. San Jose State (2/8/21)

24 • TYLER BROUGHTON

GUARD • 6-4 • 190 • SOPHOMORE - SQ LADERA RANCH, CALIF. (TESORO HIGH)

2020-21 - Mountain West Scholar-Athlete, Academic All-Mountain West

Quick Hits

- A non-scholarship player who is in his second season as an Aztec.
- Twin brother Triston is a member of the San Diego State men's basketball team.
 A member of the 2019-20 practice squad, beloing the team to a 30-2 record, it
 - A member of the 2019-20 practice squad, helping the team to a 30-2 record, its 12th MW crown and as high as a No. 4 ranking before ending the season at No. 6.

As A Freshman (2020-21 Season)

- Made his career debut vs. St. Katherine (12/2).
- Had an assist vs. San Jose State (2/8)

<u>High School</u>

•

- As a high school senior (2018-19) led the team to the Sea View League (SVL) title averaging 12.0
 points and 5.0 assists (according to MaxPreps.com) and named the SVL's Most Valuable Player.
- Competed in CIF Southern Section playoffs in each of his two varsity seasons (2017-18 & 2018-19).
- Competed in the North-South Orange County All-Star basketball game in 2019.

	<u>2021</u>	-22 G	iami	E-BY-I	GAN	<u>ne sta</u>	TIST	ICS			
Opponent	GS	MP	FG	3FG	FT	O-D-R	PF	TP	A TO	s	B
UC RIVERSIDE		DNP									
at Brigham Young											
ARIZONA STATE											
UT ARLINGTON											
vs. Georgetown											
vs. USC/St. Joe's											
LONG BEACH STATE											
at Michigan											
CAL STATE FULLERTON											
vs. Saint Mary's											
UC SAN DIEGO											
SAN DIEGO CHRISTIAN											
at UNLV											
FRESNO STATE											
NEVADA											
at Wyoming											
at New Mexico											
UNLV											
BOISE STATE											
<u>at Utah State</u>											
NEW MEXICO											
at Colorado State											
at San Jose State											
AIR FORCE											
UTAH STATE											
at Fresno State											
at Boise State											
SAN JOSE STATE											
COLORADO STATE											
at Nevada											

MISCELLANEOUS STATS/SAN DIEGO STATE RECORD

2021-2	22 Season		Career	
Category	Games	SDSU W/L	Games	SDSU W/L
Double-Figure Scoring	0	0-0	0	0-0
15-Point Games	0	0-0	0	0-0
Led SDSU in Scoring	0	0-0	0	0-0
Led SDSU in Rebounding	0	0-0	0	0-0
Led SDSU in Assists	0	0-0	0	0-0
Multiple Three-Pointers	0	0-0	0	0-0
One Turnover or Less	0	0-0	4	4-0

Consecutive Games	Current	Long
Consecutive Games Played	-	3
Without Fouling Out	4	4*
Scoring A Point	-	
At Least One Three-Pointer	-	
One Turnover or Less	4	4*
* - Denotes an active streak		

TYLE	R BRO	UGHTON	CAREER S	STATIS	TICS														
Year	G-GS	MinAvg.	FG-FGA	Pct.	3P-3PA	Pct.	FT-FTA	Pct.	OR	DR	Reb	Avg.	PF-D	AT	TO	BS	ST	Pts	Avg.
20-21	4-0	3-0.8	0-1	.000	0-0	.000	0-0	.000	0	0	0	0.0	0-0	1	0	0	0	0	0.0
21-22																			

Points Season

Rebounds

<u>Assists</u> Season

Field Goals

Field Goals Attempted

Three-Point Field Goals Season

Three-Point FG Attempted Season

Free Throws Season

Free Throws Attempted Season

<u>Steals</u> Season

Blocked Shots Season

Minutes Played Season



25 • MAX WILSON

GUARD • 6-5 • 190 • FRESHMAN- HS RESTON, VA. (OAKTON HIGH)

Quick Hits

• A non-scholarship player who is in his first season as an Aztec.

<u>High School</u>

• A 2020 graduate of Oakton High School in Vienna, Va.

 As a senior at Oakton was an honorable mention All-Northern Virginia (NOVA), second-team All-6D North Region, second-team All-Sun Gazette performer and earned Glory Days Grill Tournament of Champions Most Valuable Player distinction.

• Selected to compete in the NOVA Challenge all-star game.

• Competed for Virginia Elite.

• In 2020-21, attended Deerfield (Mass.) Academy.

2021-22 GAME-BY-GAME STATISTICS

Opponent	GS	MP	FG	3FG	FT	O-D-R	PF	TP	A TO	S	B
UC RIVERSIDE		DNP									_
<u>at Brigham Young</u>											
ARIZONA STATE											
UT ARLINGTON											
vs. Georgetown											_
vs. USC/St. Joe's											_
LONG BEACH STATE											
<u>at Michigan</u>											_
CAL STATE FULLERTON											
<u>vs. Saint Mary's</u>											
UC SAN DIEGO											_
SAN DIEGO CHRISTIAN											
<u>at UNLV</u>											_
FRESNO STATE											
NEVADA											
at Wyoming											_
at New Mexico											
UNLV											
BOISE STATE at Utah State											
AT UTAN STATE											_
at Colorado State											—
at Colorado State at San Jose State											
AIR FORCE											-
UTAH STATE											_
at Fresno State											_
at Boise State											—
SAN JOSE STATE											_
COLORADO STATE											—
at Nevada											_
<u>ui itoruuu</u>											_

MISCELLANEOUS STATS/SAN DIEGO STATE RECORD

2021-	22 Season		Career	
Category	Games	SDSU W/L	Games	SDSU W/L
Double-Figure Scoring	0	0-0	0	0-0
15-Point Games	0	0-0	0	0-0
Led SDSU in Scoring	0	0-0	0	0-0
Led SDSU in Rebounding	0	0-0	0	0-0
Led SDSU in Assists	0	0-0	0	0-0
Multiple Three-Pointers	0	0-0	0	0-0
One Turnover or Less	0	0-0	4	4-0

Consecutive Games	Current	Long
Consecutive Games Played	-	
Without Fouling Out	-	
Scoring A Point	-	
At Least One Three-Pointer	-	-
One Turnover or Less	-	
* - Denotes an active streak		

WILS	ON CA	REER STA	TISTICS																
Year	G-GS	MinAvg.	FG-FGA	Pct.	3P-3PA	Pct.	FT-FTA	Pct.	OR	DR	Reb	Avg.	PF-D	AT	TO	BS	ST	Pts	Avg.
21-22	0-0	0-0.0	0-0	.000	0-0	.000	0-0	.000	0	0	0	0.0	0-0	0	0	0	0	0	0.0

Points

Season 8 vs. UC Riverside (11/9/21) Career 18 vs. Saint Mary's (12/22/20)

Rebounds

10 vs. UC Riverside (11/9/21) Season 15 at Arizona State (12/10/20) Career

<u>Assists</u>

2 vs. UC Riverside (11/9/21) Season Career 4 vs. San José State (3/2/19)

Field Goals

4 vs. UC Riverside (11/9/21) Season Career 8 vs. Saint Mary's (12/22/20)

Field Goals Attempted

4 vs. UC Riverside (11/9/21) Season 12 at Arizona State (12/10/20) Career

Three-Point Field Goals

Season Career

Three-Point FG Attempted

Season 2 at Arizona State (12/10/20) Career

Free Throws

Season Career 8 vs. Nevada (1/7/21)

Free Throws Attempted

Season	2 vs. UC Riverside (11/9/21
Career	10 vs. Nevada (1/7/21)

Steals

Season	1 vs. UC Riverside (11/9/21)
Career	3 vs. San Jose State (2/8/21)
	3 at Utah State (1/14/21)

Blocked Shots

Season	2 vs. UC Riverside (11/9/21)
Career	6 vs. Saint Mary's (12/22/20)

Minutes Played

24:20 vs. UC Riverside (11/9/21) Season Career 32 vs. Utah State (2/9/19)

NATHAN MENSAH

FORWARD • 6-10 • 230 • SENIOR - 3L

LABADI, ACCRA, GHANA (FINDLEY PREP (NEV.))

2020-21 - Honorable Mention All-Mountain West, Mountain West All-Defensive Team, Dr. Jim Malik Academic Achievement Award, Aztec Scholar-Athlete

2019-20 - Aztec Scholar-Athlete; 2018-19 - Aztec Scholar-Athlete

Quick Hits

• Enters the Brigham Young game with 102 career blocks (No. T-8 on the program's career list). • With 44 rebounds will become the seventh player in the Dutcher/Fisher era (since the start of the 1999-00 season) to score 500 points, grab 500 rebounds and block 100 shots as an Aztec.

Season Highlights

Scored eight points and led all rebounders with 10 boards in the season opener vs. UC Riverside • (11/9).

As A Junior (2020-21 Season)

MW Rankings: 3rd in blocks, 9th in offensive rebounds, 9th in rebounds, 14th in defensive rebounds NCAA Rankings: 64th in blocks, 97th in blocks per game, 170th in rebounds, 251st in offensive rebounds per game, 314th in rebounds per game, 333rd in double doubles

 Was one of three players in Div. I, to record at least 18 points, 13 rebounds and 6 blocks in a game and among them had the best shooting .889 (8-of-9 FGs) & free throw percentage 1.000 (2-of-2).

As A Sophomore (2019-20 Season)

- Due to an injury, was limited to competition in the first 13 games of the season, all starts. •
- Despite the limited number of games he played, his 22 blocks would have still ranked ninth in the • MW and extrapolated out to 32 games, he would have led the league with 54 blocks.

As A Freshman (2018-19 Season)

MW Rankings: 5th in blocks, 10th in offensive rebounds, 16th in rebounds.

• Made his collegiate debut against Arkansas-Pine Bluff.

187 rebounds and a team-leading 39 blocks rank eighth and fourth, respectively, in SDSU's Division I freshman record book.

2021-22 GAME-BY-GAME STATISTICS

(MENSE-ah)

Opponent	GS	MP	FG	3FG	FT	O-D-R	PF	TP	A	TO	s	В
UC RIVERSIDE	*	24	4-4	0-0	0-2	1-9-10	1	8	2	1	1	2
at Brigham Young												
ARIZONA STATE												
UT ARLINGTON												
vs. Georgetown												
vs. USC/St. Joe's												
LONG BEACH STATE												_
<u>at Michigan</u>												
CAL STATE FULLERTON												
vs. Saint Mary's												
UC SAN DIEGO												
SAN DIEGO CHRISTIAN												
at UNLV												
FRESNO STATE												
NEVADA												
at Wyoming												
at New Mexico												
UNLV												
BOISE STATE												
<u>at Utah State</u>												
NEW MEXICO												
at Colorado State												
<u>at San Jose State</u>												
AIR FORCE												
UTAH STATE												
at Fresno State												
at Boise State												
SAN JOSE STATE												
COLORADO STATE												
at Nevada												

MISCELLANEOUS STATS/SAN DIEGO STATE RECORD

2021-	22 Season		Career	
Category	Games	SDSU W/L	Games	SDSU W/L
Double-Figure Scoring	0	0-0	20	18-2
15-Point Games	0	0-0	5	5-0
Double-Doubles	0	0-0	5	5-0
10-Rebounding Games	1	1-0	10	10-0
Led SDSU in Scoring	0	0-0	3	2-1
Led SDSU in Rebounding	1	1-0	25	20-5
Led SDSU in Assists	1	1-0	1	1-0

42-15

One Turnover or Less 1 1-0 57

Consecutive Games	Current	Long
Double-Figure Scoring	-	4
Double-Figure Rebounding	1	2
Consecutive Games Played	29	47
Without Fouling Out	3	22
Scoring A Point	3	33
One Turnover or Less	10	15
* - Denotes an active streak		

IN THE SDSU RECORD BOOK

CAREER

Blocked Shots

No. T-9 - 100

rĸ	•	-	VI /4	IN I

Blocked shots No 4 - 39 Rebounds

No. 8 - 187

MENCAH CAREER STATISTICS

	<u> JAII (J</u>	ANLLN JIP																	
Year	G-GS	MinAvg.	FG-FGA	Pct.	3P-3PA	Pct.	FT-FTA	Pct.	OR	DR	Reb	Avg.	PF-D	AT	TO	BS	ST	Pts	Avg.
18-19	34-20	642-18.9	72-133	.541	0-0	.000	46-65	.708	80	107	187	5.5	94-4	20	22	39	9	190	5.6
19-20	13-13	263-20.2	37-60	.617	0-0	.000	16-25	.640	27	62	89	6.8	30-0	4	14	22	10	90	6.9
20-21	28-27	600-21.4	88-152	.579	0-3	.000	51-85	.600	56	114	170	6.1	75-2	16	32	39	16	227	8.1
21-22	1-1	25-25.0	4-4	1.000	0-0	.000	0-2	.000	1	9	10	10.0	1-0	2	1	2	1	8	8.0
TOTAL	76-61	1531-20.1	201-349	.576	0-3	.000	113-177	.638	164	292	456	6.0	200-6	42	69	102	36	515	6.8

Points Season

Rebounds

Season

Assists Season

Field Goals

Field Goals Attempted
Season

Three-Point Field Goals Season

Three-Point FG Attempted
Season

Free Throws Season

Free Throws Attempted Season

<u>Steals</u> Season

Blocked Shots Season

Minutes Played Season



32 • **DEREK MORHAR**

GUARD • 6-5 • 165 • REDSHIRT FRESHMAN - HS CALABASAS, CALIF. (CALABASAS HIGH)

(MORE-har)

2020-21 - Mountain West Scholar-Athlete, Academic All-Mountain West, Aztec Scholar-Athlete

Quick Hits

• A non-scholarship player who is in his second season as an Aztec.

<u>As a Freshman (2020-21 Season)</u>

• Utilized his redshirt season.

<u>High School</u>

 Earned high school team's Most Valuable Player as a senior, averaging 17.6 points and 5.5 rebounds, and was twice named the team's Most Improved Player (as a sophomore and a junior).

 A first-team All-Marmonte League performer and Ventura County Basketball Coaches Association all-county selection as a senior.

 Won the Marmonte League championship as a junior, with a 7-1 conference record and competed in the CIF Southern Section playoffs.

2021-22 GAME-BY-GAME STATISTICS

Opponent	GS	MP	FG	3FG	FT	O-D-R	PF	TP	A TO	s	В
UC RIVERSIDE		DNP									
at Brigham Young											
ARIZONA STATE											
UT ARLINGTON											_
vs. Georgetown											
<u>vs. USC/St. Joe's</u>											
LONG BEACH STATE											
<u>at Michigan</u>											
CAL STATE FULLERTON											_
<u>vs. Saint Mary's</u>											
UC SAN DIEGO											
SAN DIEGO CHRISTIAN											
at UNLV											
FRESNO STATE											_
NEVADA											
at Wyoming											
at New Mexico											
UNLV											
BOISE STATE											
<u>at Utah State</u>											
NEW MEXICO											
at Colorado State											
at San Jose State											
AIR FORCE											
UTAH STATE											
at Fresno State											
at Boise State											
SAN JOSE STATE											_
COLORADO STATE											
at Nevada											

MISCELLANEOUS STATS/SAN DIEGO STATE RECORD

2021-2	22 Season		Career	
Category	Games	SDSU W/L	Games	SDSU W/L
Double-Figure Scoring	0	0-0	0	0-0
15-Point Games	0	0-0	0	0-0
Led SDSU in Scoring	0	0-0	0	0-0
Led SDSU in Rebounding	0	0-0	0	0-0
Led SDSU in Assists	0	0-0	0	0-0
Multiple Three-Pointers	0	0-0	0	0-0
One Turnover or Less	0	0-0	0	0-0

Consecutive Games	Current	Long
Consocutivo Gamos Playod		•

Conseconve Guines Fluyeu	-	
Without Fouling Out	-	
Scoring A Point	-	
At Least One Three-Pointer	-	
One Turnover or Less	-	-

MOR	HAR C	AREER ST	ATISTICS																
Year 20-21	G-GS Redshirt	MinAvg.	FG-FGA	Pct.	3P-3PA	Pct.	FT-FTA	Pct.	OR	DR	Reb	Avg.	PF-D	AT	TO	BS	ST	Pts	Avg.
21-22	0-0	0-0.0	0-0	.000	0-0	.000	0-0	.000	0	0	0	0.0	0-0	0	0	0	0	0	0.0

Points

Denzoli		
Career	14 at Air Force (1/22/2	1)

Rebounds

Season Career 7 vs. UC Irvine (11/27/20)

Assists 6

eason	
areer	3 vs. Pepperdine (12/6/20)
	3 at UNLV (3/14/19)
	3 at Utah State (2/26/19)
	3 at Colorado State (2/12/19)

Field Goals

Season Career 5 at Air Force (1/22/21)

Field Goals Attempted

Season Career 9 vs. UCLA (11/25/20) 9 at BYU (11/9/19)

Three-Point Field Goals

Season Career

1 vs. Nevada (1/7/21) 1 vs. Pepperdine (12/6/20) 1 vs. UNLV (1/26/19) 1 vs. New Mexico (1/15/19) 1 vs. Brown (12/29/18)

Three-Point FG Attempted

- Season 3 vs. Pepperdine (12/6/20)
- Career

Free Throws

Season Career 4 at Air Force (1/22/21) 4 vs. UC Irvine (11/27/20) 4 vs. Brown (12/29/18)

Free Throws Attempted

Season 8 vs. UC Irvine (11/27/20) Career

Steals

Season

Career 4 at Colorado State (2/12/19)

Blocked Shots Seas

Caree

on		
er	2 vs. Nevada (1/9/20)	
	2 vs. Utah State (3/7/20)	
	2 at UNLV (3/14/19)	
	2 at Utah State (2/26/19)	
	2 vs. Air Force (1/30/19)	
	2 vs. CSUN (1/1/19)	

Minutes Played

Season	
Career	26 vs. Pepperdine (12/6/20) 26 at Utah State (2/26/19) 26 vs. Nevada (2/20/19)



Quick Hits

40 defensive).

As a Junior in 2020-21

from the line.

As a Sophomore in 2019-20

As a Freshman in 2018-19

boards per 40 minutes played.

rebounds than defensive boards (90 offensive, 89 defensive)

Limited to 20 games, including earning his first seven career starts.

A state title and a 28-1 record as a junior in high school.

reer-high five offensive boards vs. San Jose State (2/8).

Due to injury was limited to 22 games, all off the bench.

From the floor shot 50.0 percent (32-of-64).

•

•

•

•

•

•

•

•

•

• eaual.

•

•

•

•

33 • AGUEK AROP FORWARD • 6-6 • 220 • SENIOR - 3L

OMAHA, NEB. (OMAHA SOUTH HIGH)

Only Aztec in the last two years to grab more offensive than defensive rebounds (56 offensive,

Grabbed 56 offensive rebounds in 496 minutes in the last two seasons, an average of 4.5 offensive

For his Aztec career, spanning 73 games, is the only player on the roster who has more offensive

Named the 2016 Nebraska Gatorade Player of the Year after leading Omaha South Prep to a Class

In 9-of-20 games, totaled more offensive than defensive boards, including a season and ca-

Scored a career-high 14 points at Air Force (1/22) where he went 5-of-5 from the floor and 4-of-6

In 11-of-22 games he had either more offensive than defensive rebounds or the two stats were

In the final six games of the season went 12-of-17 (70.6 percent) from the floor with 12 rebounds,

Made his collegiate debut in the opener vs. Arkansas Pine-Bluff grabbing 2 boards in nine minutes.

For the second consecutive season grabbed more offensive (30) than defensive rebounds (16).

The only Aztec to record more offensive rebounds (26) than defensive boards (24).

seven on the offensive glass, four blocks and three steals in 12.4 minutes per game.

Had 83 rebounds in just 453 minutes during the season (7.3 rebounds per 40 minutes).

Had at least one offensive rebound in 10-of-11 games to finish the season.

(ah-GWUEK ah-ROPE)

2021-22 GAME-BY-GAME STATISTICS

Opponent	GS	MP	FG	3FG	FT	O-D-R	PF	ТР	A TO	s	в
UC RIVERSIDE		DNP			••						-
at Brigham Young											
ARIZONA STATE											
UT ARLINGTON											
vs. Georgetown											
vs. USC/St. Joe's											
LONG BEACH STATE											
at Michigan											_
CAL STATE FULLERTON											
<u>vs. Saint Mary's</u>											
UC SAN DIEGO											
SAN DIEGO CHRISTIAN											
at UNLV											
FRESNO STATE											
NEVADA											_
at Wyoming											
at New Mexico											
UNLV											
BOISE STATE											
at Utah State											
NEW MEXICO											
at Colorado State											
at San Jose State											
AIR FORCE											
UTAH STATE											
at Fresno State											
at Boise State											
SAN JOSE STATE											
COLORADO STATE											
<u>at Nevada</u>											

MISCELLANEOUS STATS/SAN DIEGO STATE RECORD

2021-	22 Season		Career	
Category	Games	SDSU W/L	Games	SDSU W/L
Double-Figure Scoring	0	0-0	4	3-1
15-Point Games	0	0-0	0	0-0
Led SDSU in Scoring	0	0-0	0	0-0
Led SDSU in Rebounding	0	0-0	2	1-1
Led SDSU in Assists	0	0-0	3	2-1
Multiple Steals	0	0-0	5	4-1
One Turnover or Less	0	0-0	59	44-15

12

Consecutive Games	Current	Long
Consecutive Games Played	5	17
Without Fouling Out	71	71*
Scoring A Point	1	16
One Turnover or Less	1	12

* - Denotes an active streak

AROP CAREER STATISTICS

ANVI		<u>.LN JIAIIJ</u>																	
Year	G-GS	MinAvg.	FG-FGA	Pct.	3P-3PA	Pct.	FT-FTA	Pct.	OR	DR	Reb	Avg.	PF-D	AT	TO	BS	ST	Pts	Avg.
18-19	31-0	453-14.6	37-83	.446	3-15	.200	19-31	.613	34	49	83	2.7	48-1	30	26	18	17	96	3.1
19-20	22-0	218-9.9	32-64	.500	0-6	.000	5-8	.625	26	24	50	2.3	23-0	8	13	5	8	69	3.1
20-21	20-7	278-13.9	33-68	.485	2-13	.154	15-31	.484	30	16	46	2.3	45-0	13	18	3	14	83	4.2
21-22	0-0	0-0.0	0-0	.000	0-0	.000	0-0	.000	0	0	0	0.0	0-0	0	0	0	0	0	0.0
TOTAL	73-7	949-13.0	102-215	.474	5-34	.147	39-70	.557	90	89	179	2.5	116-1	51	57	26	39	248	3.4

Points Season Career

Rebounds Season Career

<u>Assists</u> Season Career

Field Goals Season

Career

Field Goals Attempted Season Career

Three-Point Field Goals Season Career

Three-Point FG Attempted Season Career

Free Throws Season

Career

Free Throws Attempted

Season Career

<u>Steals</u> Season Career

Blocked Shots

Career

Minutes Played Season

Career 1:19 vs. San Jose State (2/8/21)



42 • TRISTON BROUGHTON

Opponent

UC RIVERSIDE

GUARD • 6-4 • 190 • SOPHOMORE - SQ LADERA RANCH, CALIF. (TESORO HIGH)

2020-21 - Mountain West Scholar-Athlete, Academic All-Mountain West

Quick Hits

- A non-scholarship player who is in his second season as an Aztec.
- Twin brother Tyler is a member of the San Diego State men's basketball team.
- A member of the 2019-20 practice squad, helping the team to a 30-2 record, its 12th MW crown and as high as a No. 4 ranking before ending the season at No. 6.

As A Freshman (2020-21 Season)

Made his career debut vs. St. Katherine (12/2).

<u>High School</u>

•

- Named an All-Sea View League performer as a sophomore, junior and senior.
- Helped lead the team to the Sea View League championship as a senior (2018-19) averaging 17.0 points, 6.0 rebounds and 4.0 assists per game.
 - Competed in the CIF Southern Section playoffs in each of his three varsity seasons.
- Member of the championship team at the 2018 So Cal Elite Gary Raya Classic where he earned all-tournament honors.
- A three-year team captain.

1	at Brigham Young
	ARIZONA STATE
	UT ARLINGTON
	vs. Georgetown
	vs. USC/St. Joe's
	LONG BEACH STATE
	at Michigan
	CAL STATE FULLERTON
	vs. Saint Mary's
	UC SAN DIEGO
•	SAN DIEGO CHRISTIAN
J	at UNLY
	FRESNO STATE
	NEVADA
J	at Wyoming
1	at New Mexico
	UNLV
	BOISE STATE
	at Utah State
	NEW MEXICO
	at Colorado State
	at San Jose State
	AIR FORCE
	UTAH STATE
	at Fresno State
	at Boise State
	SAN JOSE STATE
	COLORADO STATE
	at Nevada

MISCELLANEOUS STATS/SAN DIEGO STATE RECORD

2021-	22 Season		Career	
Category	Games	SDSU W/L	Games	SDSU W/L
Double-Figure Scoring	0	0-0	0	0-0
15-Point Games	0	0-0	0	0-0
Led SDSU in Scoring	0	0-0	0	0-0
Led SDSU in Rebounding	0	0-0	0	0-0
Led SDSU in Assists	0	0-0	0	0-0
Multiple Three-Pointers	0	0-0	0	0-0
One Turnover or Less	0	0-0	3	3-0

Consecutive Games	Current	Long
Consecutive Games Played	-	3
Without Fouling Out	4	4*
Scoring A Point	-	-
At Least One Three-Pointer	-	
One Turnover or Less	4	4*
* - Denotes an active streak		

TRISTON	BROUC	HTON	CAREER	STATIS	STICS	
				-		-

Year	G-GS	MinAvg.	FG-FGA	Pct.	3P-3PA	Pct.	FT-FTA	Pct.	OR	DR	Reb	Avg.	PF-D	AT	TO	BS	ST	Pts	Avg.
20-21	4-0	3-0.8	0-0	.000	0-0	.000	0-0	.000	0	0	0	0.0	0-0	0	0	0	0	0	0.0
21-22	0-0	0-0.0	0-0	.000	0-0	.000	0-0	.000	0	0	0	0.0	0-0	0	0	0	0	0	0.0
TOTAL	4-0	3-0.8	0-0	.000	0-0	.000	0-0	.000	0	0	0	0.0	0-0	0	0	0	0	0	0.0

2021-22 GAME-BY-GAME STATISTICS

FG 3FG FT O-D-R PF TP A TO S

GS MP



<u>GAME 1</u> San Diego State 66 UC Riverside 53

Nov. 9, 2021 | San Diego, Calif. Viejas Arena | Att: 11,729

SAN DIEGO — Matt Bradley led all scorers with 23 points and Trey Pulliam added 15 as the San Diego State men's basketball team defeated the UC Riverside Highlanders 66-53 to open the 2021-22 season on Tuesday night in Viejas Arena.

"Obviously, it's a very good Riverside team and we knew this would be a test,"Aztecs coach Brian Dutcher said. "We prepared hard for it. They were good, but our defense over the years has been good and it was good again tonight. We knew they had to make a lot of threes to beat us. They caught us in some help situations where they kicked it out. They're well coached and they're disciplined, and they play the right way. We had enough grit and toughness about us to be productive at both ends of the floor. I thought Trey Pulliam did a good job getting to his mid-range game and Matt Bradley attacked the paint well. We played downhill against them and we weren't just stuck on the perimeter. We were aggressive getting downhill to the basket and I thought that helped us."

Bradley's 23 points are the most for an Aztecs (1-0) in his debut since Jerome Habel scored 23 against California on Nov. 18, 2006. Bradley has scored in double figures in 14 straight games.

San Diego State's win over UC Riverside (0-1) was its 12th in as many tries and is the second longest active winning streak for the program against any opponent. It is also the 16th straight victory against an in-state opponent, the 20th straight against a Big West foe and the ninth consecutive season opening win.

The lead changed five times in the first 13 minutes, but a layup by Keshad Johnson with 6:55 to go in the half gave San Diego State a 22-20 lead, one it would not relinquish. The Aztecs used a 10-0 run late in the half to build a double-digit lead and took a 40-30 advantage into halftime.

UC Riverside got the lead down to four points three times in the second half before the Aztecs put the game away and won by 13.

Pulliam reached double figure scoring for the fifth time in the last six games and Nathan Mensah added eight points, 10 rebounds and a pair of blocks. He has 102 blocks in his career and is now tied with Billy White for No. 8 on the program's career blocked shots list.

San Diego State next travels to Brigham Young for a Friday matchup with the Cougars in Provo. The tip is scheduled for 7 p.m. MT.

UC Riverside	FG	3FG	FT	R	F	TP	A	то	s	В	MP
Moorman II *	4-11	1-6	0-1	5	4	9	2	1	2	0	33
McRae *	6-10	0-0	1-1	4	2	13	1	1	0	0	26
Pullin *	3-8	1-3	2-2	5	2	9	4	5	0	0	37
Cameron *	1-7	0-4	2-2	4	4	4	1	3	1	0	33
Pickett *	2-3	2-2	1-2	4	4	7	1	1	2	0	36
Mading	1-3	1-3	0-0	0	0	3	0	1	0	0	6
Tattersall	1-4	1-4	1-1	1	2	4	1	1	1	0	12
Martinez	2-5	0-0	0-0	3	2	4	0	2	0	0	14
Elkaz	0-0	0-0	0-0	0	1	0	0	0	0	0	3
TEAM			0					0			
Totals 20-51	6-22	7-9	26	21	53	12	15	6	0	0	200
San Diego St	nto FG	3FG	FT	R	F	TP	٨	τo	s	R	МР
San Diego Sta Johnson		3FG 0.1	FT 0-3	R	F	<u>TP</u>	A 0	TO 2	S	B	<u>MP</u>
Johnson *	2-4	0-1	0-3	2	2	4	0	2	S 1	0	18
Johnson *									1	_	
<u>Johnson *</u> <u>Mensah *</u> <u>Seiko *</u>	2-4 4-4	0-1 0-0	0-3 0-2	2	2	4 8	0 2	2 1	1	0	18 24
<u>Johnson *</u> <u>Mensah *</u> <u>Seiko *</u>	2-4 4-4 0-2	0-1 0-0 0-2	0-3 0-2 0-0	2 10 4	2	4 8 0	0 2 1	2 1 1	1 1 0	0 2 0	18 24 29
<u>Johnson *</u> <u>Mensah *</u> <u>Seiko *</u> <u>Bradley *</u>	2-4 4-4 0-2 8-13	0-1 0-0 0-2 0-0	0-3 0-2 0-0 7-9	2 10 4 2	2 1 1	4 8 0 23	0 2 1	2 1 1 3	1 1 0 1	0 2 0 1	18 24 29 33
<u>Johnson *</u> <u>Mensah *</u> <u>Seiko *</u> <u>Bradley *</u> <u>Pulliam *</u>	2-4 4-4 0-2 8-13 7-16	0-1 0-0 0-2 0-0 1-3	0-3 0-2 0-0 7-9 0-0	2 10 4 2 4	2 1 1 1 3	4 8 0 23 15	0 2 1 1 1	2 1 1 3 2	1 1 0 1 0	0 2 0 1 0	18 24 29 33 31
<u>Johnson *</u> <u>Mensah *</u> <u>Seiko *</u> <u>Bradley *</u> <u>Pulliam *</u> <u>Tomaic</u>	2-4 4-4 0-2 8-13 7-16 1-3	0-1 0-0 0-2 0-0 1-3 1-3	0-3 0-2 0-0 7-9 0-0 1-2	2 10 4 2 4 1	2 1 1 1 3 1	4 8 0 23 15 4	0 2 1 1 1 1	2 1 3 2 1	1 1 0 1 0	0 2 0 1 0 3	18 24 29 33 31 18
<u>Johnson</u> * <u>Mensah</u> * <u>Seiko</u> * <u>Bradley</u> * <u>Pulliam</u> * <u>Tomaic</u> Butler	2-4 4-4 0-2 8-13 7-16 1-3 0-1	0-1 0-0 0-2 0-0 1-3 1-3 0-0	0-3 0-2 0-0 7-9 0-0 1-2 5-6	2 10 4 2 4 1 1	2 1 1 3 1 3	4 8 0 23 15 4 5	0 2 1 1 1 1 1	2 1 3 2 1 2	1 1 0 1 0 0 0	0 2 0 1 0 3 0	18 24 29 33 31 18 16
Johnson * Mensah * Seiko * Bradley * Pulliam * Tomaic Butler Diabate	2-4 4-4 0-2 8-13 7-16 1-3 0-1 0-1	0-1 0-0 0-2 0-0 1-3 1-3 0-0 0-1	0-3 0-2 0-0 7-9 0-0 1-2 5-6 1-2	2 10 4 2 4 1 1 2	2 1 1 3 1 3 1	4 8 0 23 15 4 5 1	0 2 1 1 1 1 1 0	2 1 3 2 1 2 0	1 1 0 1 0 0 0 0	0 2 0 1 0 3 0 1	18 24 29 33 31 18 16 10
Johnson * Mensah * Seiko * Bradley * Pulliam * Tomaic Butler Diabate Baker-Mazara	2-4 4-4 0-2 8-13 7-16 1-3 0-1 0-1 1-4	0-1 0-0 0-2 0-0 1-3 1-3 0-0 0-1 0-1	0-3 0-2 0-0 7-9 0-0 1-2 5-6 1-2 4-5	2 10 4 2 4 1 1 1 2 6	2 1 1 3 1 3 1 0	4 8 0 23 15 4 5 1 6	0 2 1 1 1 1 1 0 0	2 1 3 2 1 2 0 0	1 0 1 0 0 0 0 0	0 2 0 1 0 3 0 1 1 1	18 24 29 33 31 18 16 10 10

Halftime: San Diego State 40, UC Riverside 30. FG%: San Diego State 46.9, UC Riverside 39.2. 3FG%: UC Riverside 27.3, San Diego State 18.2. FT%: UC Riverside 77.8, San Diego State 62.1. Officials: Tony Padilla, James Ford, Johnny Harrington. Technicals: none.

SAN DIEGO STATE SCHEDULE/RESULTS

Record: 1-0 (Home: 1-0, Away: 0-0, Neutral: 0-0) Mountain West: 0-0 (Home: 0-0, Away: 0-0)

	SDSU							San Diego State High		
Date	NR	Opponent	SDSU Result	W-L	Record	MW	Scorer	Rebounder	Assists	Attendance
<u>Nov. 9</u>	rv/	UC RIVERSIDE	W 66-53	W1	1-0		Bradley - 23	Mensah - 10	Mensah - 2	11,729
<u>Nov. 12</u>	rv/	at (rv/) Brigham Young								
<u>Nov. 18</u>		ARIZONA STATE								
<u>Nov. 22</u>		TEXAS ARLINGTON								
<u>Nov. 25</u>		#vs. Georgetown								
<u>Nov. 26</u>		#vs. Southern California/Saint J	oseph's							
<u>Nov. 30</u>		LONG BEACH STATE	-							
Dec. 4		at Michigan								
Dec. 8		CAL STATE FULLERTON								
Dec. 17		^vs. Saint Mary's								
Dec. 22		UC SAN DIEGO								
Dec. 28		SAN DIEGO CHRISTIAN								
Jan. 1		*at UNLV								
Jan. 4		*FRESNO STATE								
Jan. 8		*NEVADA								
Jan. 11		*at Wyoming								
Jan. 15		*at New Mexico								
Jan. 18		*UNLV								
Jan. 22		*BOISE STATE								
Jan. 25		*at Utah State								
Feb. 1		*NEW MEXICO								
Feb. 5		*at Colorado State								
Feb. 8		*at San Jose State								
Feb. 12		*AIR FORCE								
Feb. 15		*UTAH STATE								
Feb. 19		*at Fresno State								
Feb. 22		*at Boise State								
Feb. 26		*SAN JOSE STATE								
March 1		*COLORADO STATE								
March 5		*at Nevada								
March 9		+Mountain West First Round								
March 10		+Mountain West Quarterfinal								
March 11		+Mountain West Semifinal								
March 12		+Mountain West Championship								
mului IZ		TIMOOIIIUIII WESI CIUIIIPIOIISIIP								

Caps denotes home game. # - Paycom Wooden Legacy (Anaheim, Calif.). ^ - Footprint Center (Phoenix, Ariz.). * – Mountain West Game. + - Mountain West Men's Basketball Championship (Thomas & Mack Center; Las Vegas, Nevada). SDSU NR - San Diego State national ranking (Associated Press and USA Today coaches polls at game time). Time to the right of opponent name indicates time remaining on a game-winning shot. D - Indicates game played during the afternoon.

Record/Attendance Summary

-	G	Ŵ-L	Total	Average	High
Home	1	1-0	11,729	11,729	11,729 vs. UC Riverside (Nov. 9)
Mountain West	0	0-0	0	0	0
Away	0	0-0	0	0	0
Mountain West	0	0-0	0	0	0
Neutral	0	0-0	0	0	0
Total	1	1-0	11,729	11,729	11,729 vs. UC Riverside (Nov. 9)
Mountain West	0	0-0	0	0	0

Win/Loss Margin

	1	2	3	4	5	6	7	8	9	10	12	13	14	15	16	17	19	20	21	22	23	24	25	35	45	=<3	=<5	=<10	
Win												1																	
Loss																													

SEASON STATISTICS

Record: 1-0 (Home: 1-0, Away: 0-0, Neutral: 0-0)

							TOTAL			3-PTS						REBO	UNDS									
No.	Player	GP	GS	Min	Avg	FG	FGA	Pct	3FG	FGA	Pct	FT	FTA	Pct	Off	Def	Tot	Avg	PF	FO	A	TO	Blk	Stl	Pts	Avg
03	Matt Bradley	1	1	33	33.0	8	13	.615	0	0	.000	7	9	.778	1	1	2	2.0	1	0	1	3	1	1	23	23.0
04	Trey Pulliam	1	1	32	32.0	7	16	.438	1	3	.333	0	0	.000	1	3	4	4.0	3	0	1	2	0	0	15	15.0
<u>31</u>	Nathan Mensah	1	1	25	25.0	4	4	1.000	0	0	.000	0	2	.000	1	9	10	10.0	1	0	2	1	2	1	8	8.0
<u>20</u>	Chad Baker-Mazara	1	0	14	14.0	1	4	.250	0	1	.000	4	5	.800	0	6	6	6.0	0	0	0	0	1	0	6	6.0
05	Lamont Butler	1	0	16	16.0	0	1	.000	0	0	.000	5	6	.833	0	1	1	1.0	3	0	1	2	0	0	5	5.0
<u>23</u>	Joshua Tomaic	1	0	17	17.0	1	3	.333	1	3	.333	1	2	.500	0	1	1	1.0	1	0	1	1	3	0	4	4.0
00	JOHNSON, Keshad	1	1	17	17.0	2	4	.500	0	1	.000	0	3	.000	2	0	2	2.0	2	0	0	2	0	1	4	4.0
22	Tahirov Diabate	1	0	11	11.0	0	1	.000	0	1	.000	1	2	.500	0	2	2	2.0	1	0	0	0	1	0	1	1.0
02	Adam Seiko	1	1	29	29.0	0	2	.000	0	2	.000	0	0	.000	0	4	4	4.0	1	0	1	1	0	0	0	0.0
10	Keith Dinwiddie	1	0	6	6.0	0	1	.000	0	0	.000	0	0	.000	0	0	0	0.0	1	0	0	0	0	1	0	0.0
	Team														2	0	2	2.0	0			0			0	
<u>SAN</u>	DIEGO STATE	1				23	49	.469	2	11	.182	18	29	.621	7	27	34	34.0	14	0	7	12	8	4	66	66.0
OPP	ONENTS	1				20	51	.392	6	22	.273	7	9	.778	3	23	26	26.0	21	0	12	15	0	6	53	53.0

SCORE BY PERIODS:	1 st	2nd	Total
SAN DIEGO STATE	40	26	- 66
OPPONENTS	30	23	- 53

HOME/AWAY STATISTICS

Home: 1-0

						TOTAL			3-PTS						REBO	UNDS									
No.	Player	GP GS	Min	Avg	FG	FGA	Pct	3FG	FGA	Pct	FT	FTA	Pct	Off	Def	Tot	Avg	PF	FO	Α	TO	Blk	Stl	Pts	Avg
03	Matt Bradley	1 1	33	33.0	8	13	.615	0	0	.000	7	9	.778	1	1	2	2.0	1	0	1	3	1	1	23	23.0
04	Trey Pulliam	1 1	32	32.0	7	16	.438	1	3	.333	0	0	.000	1	3	4	4.0	3	0	1	2	0	0	15	15.0
31	Nathan Mensah	1 1	25	25.0	4	4	1.000	0	0	.000	0	2	.000	1	9	10	10.0	1	0	2	1	2	1	8	8.0
<u>20</u>	Chad Baker-Mazara	10	14	14.0	1	4	.250	0	1	.000	4	5	.800	0	6	6	6.0	0	0	0	0	1	0	6	6.0
<u>05</u>	Lamont Butler	1 0	16	16.0	0	1	.000	0	0	.000	5	6	.833	0	1	1	1.0	3	0	1	2	0	0	5	5.0
23	Joshua Tomaic	1 0	17	17.0	1	3	.333	1	3	.333	1	2	.500	0	1	1	1.0	1	0	1	1	3	0	4	4.0
00	JOHNSON, Keshad	11	17	17.0	2	4	.500	0	1	.000	0	3	.000	2	0	2	2.0	2	0	0	2	0	1	4	4.0
22	Tahirou Diabate	10	11	11.0	0	1	.000	0	1	.000	1	2	.500	0	2	2	2.0	1	0	0	0	1	0	1	1.0
<u>02</u>	Adam Seiko	1 1	29	29.0	0	2	.000	0	2	.000	0	0	.000	0	4	4	4.0	1	0	1	1	0	0	0	0.0
10	Keith Dinwiddie	10	6	6.0	0	1	.000	0	0	.000	0	0	.000	0	0	0	0.0	1	0	0	0	0	1	0	0.0
	Team													2	0	2	2.0	0			0			0	
<u>SAN</u>	DIEGO STATE	1			23	49	.469	2	11	.182	18	29	.621	7	27	34	34.0	14	0	7	12	8	4	66	66.0
OPP	ONENTS	1			20	51	.392	6	22	.273	7	9	.778	3	23	26	26.0	21	0	12	15	0	6	53	<u>53.0</u>

SCORE BY PERIODS:	1 st	2nd	Total
SAN DIEGO STATE	40	26	- 66
OPPONENTS	30	23	- 53

WIN/LOSS STATISTICS

Wins: 1

							TOTAL			3-PTS						REBO	UNDS									
No.	Player	GP	GS	Min	Avg	FG	FGA	Pct	3FG	FGA	Pct	FT	FTA	Pct	Off	Def	Tot	Avg	PF	FO	A	TO	Blk	Stl	Pts	Avg
03	Matt Bradley	1	1	33	33.0	8	13	.615	0	0	.000	7	9	.778	1	1	2	2.0	1	0	1	3	1	1	23	23.0
04	Trey Pulliam	1	1	32	32.0	7	16	.438	1	3	.333	0	0	.000	1	3	4	4.0	3	0	1	2	0	0	15	15.0
<u>31</u>	Nathan Mensah	1	1	25	25.0	4	4	1.000	0	0	.000	0	2	.000	1	9	10	10.0	1	0	2	1	2	1	8	8.0
<u>20</u>	Chad Baker-Mazara	1	0	14	14.0	1	4	.250	0	1	.000	4	5	.800	0	6	6	6.0	0	0	0	0	1	0	6	6.0
05	Lamont Butler	1	0	16	16.0	0	1	.000	0	0	.000	5	6	.833	0	1	1	1.0	3	0	1	2	0	0	5	5.0
<u>23</u>	Joshua Tomaic	1	0	17	17.0	1	3	.333	1	3	.333	1	2	.500	0	1	1	1.0	1	0	1	1	3	0	4	4.0
00	JOHNSON, Keshad	1	1	17	17.0	2	4	.500	0	1	.000	0	3	.000	2	0	2	2.0	2	0	0	2	0	1	4	4.0
22	Tahirov Diabate	1	0	11	11.0	0	1	.000	0	1	.000	1	2	.500	0	2	2	2.0	1	0	0	0	1	0	1	1.0
02	Adam Seiko	1	1	29	29.0	0	2	.000	0	2	.000	0	0	.000	0	4	4	4.0	1	0	1	1	0	0	0	0.0
10	Keith Dinwiddie	1	0	6	6.0	0	1	.000	0	0	.000	0	0	.000	0	0	0	0.0	1	0	0	0	0	1	0	0.0
	Team														2	0	2	2.0	0			0			0	
<u>SAN</u>	DIEGO STATE	1				23	49	.469	2	11	.182	18	29	.621	7	27	34	34.0	14	0	7	12	8	4	66	66.0
OPP	ONENTS	1				20	51	.392	6	22	.273	7	9	.778	3	23	26	26.0	21	0	12	15	0	6	53	53.0

SCORE BY PERIODS:	1 st	2nd	Total
SAN DIEGO STATE	40	26	- 66
OPPONENTS	30	23	- 53

Loses: 0

TEAM GAME-BY-GAME

Opponent	Site/Date	FG-FGA	Pct	3P-3PA	Pct	FT-FTA	Pct	Off-Def	Tot	PF	AT	TO	BS	ST	1 st-2nd	Pts
at SDSU	Н	23-49	.469	2-11	.182	18-29	.621	7-27	34	14	7	12	4	8	40-26	66
UC Riverside	11/25	20-51	.392	6-22	.273	7-9	.778	3-23	26	21	12	15	6	0	30-23	53

INDIVIDUAL GAME-BY-GAME (POINTS/REBOUNDS/ASSISTS)

	0	2	3	4	5	10	20	22	23	31
Opponent	Keshad Johnson	Adam Seiko	Matt Bradley	Trey Pulliam	Lamont Butler	Keith Dinwiddie	Chad Baker-Mazara	Tahirou Diabate	Joshua Tomaić	Nathan Mensah
UC RIVERSIDE	4/2/0	0/4/1	23/2/1	15/4/1	5/1/1	0/0/0	6/6/0	1/2/0	4/1/1	8/10/2
at (rv/) Brigham Young			,-, -		-, ., .	-, -, -	-, -, -	-, _, -		-,, -
ARIZONA STATE										
Texas Arlington										
vs. Georgetown										
vs. TBD										
LONG BEACH STATE										
at Michigan										
CAL STATE FULLERTON										
<u>vs. Saint Mary's</u>										
UC SAN DIEGO										
SAN DIEGO CHRISTIAN										
at UNLV*										
FRESNO STATE*										
NEVADA*										
at Wyoming*										
at New Mexico*										
UNLV*										
BOISE STATE*										
at Utah State*										
NEW MEXICO*										
at Colorado State*										
at San Jose State*										
AIR FORCE*										
UTAH STATE*										
at Fresno State*										
at Boise State*										
SAN JOSE STATE*										
COLORADO STATE*										
at Nevada*										

Red indicates players started. CD – Did Not Play-Coach's Decision. DND - Did Not Dress. DNT - Did Not Travel. INJ – Did Not Play-Injured. SUSP - Suspension. Caps denotes home game. # - Mott Athletics Center (San Luis Obispo, Calif.). * – Mountain West Game. `- Mountain West Men's Basketball Championship (Thomas & Mack Center; Las Vegas, Nevada).

STARTING LINEUPS

F	F	G	G	G	W-L	Record As SDSU Starter	Season	Career*
Johnson	Mensah	Seiko	Bradley	Pulliam	1-0	Matt Bradley	1-0	1-0
						Keshad Johnson	1-0	1-0
						Nathan Mensah	1-0	33-8
						Trey Pulliam	1-0	7-1
						Adam Seiko * - <i>Aztec career</i>	1-0	5-3

INDIVIDUAL SUPERLATIVES

Category	San Diego State	Opponent	
Points Scored	23, Matt Bradley vs. UC Riverside (11-9-21)	13, Callum McRae, UC Riverside (11-9-21)	
Field Goals	8, Matt Bradley vs. UC Riverside (11-9-21)	6, Callum McRae, UC Riverside (11-9-21)	
Field Goals Attempted	16, Trey Pulliam vs. UC Riverside (11-9-21)	11, J. P. Moorman II, UC Riverside (11-9-21)	
Highest FG Percentage (min. 5 made)	.615 (8-13), Matt Bradley vs. UC Riverside (11-9-21)	.600 (6-10), Callum McRae, UC Riverside (11-9-21)	
Highest FG Percentage (min. 10 made)			
3-Point Field Goals Made	1 - two times	2, Dominick Pickett, UC Riverside (11-9-21)	
3-Point Field Goals Attempted	3 - two times	6, J.P. Moorman II, UC Riverside (11-9-21)	
<u>3-Point Field Goal Percentage (min. 4 made)</u>			
3-Point Field Goal Percentage (min. 5 made)			
Free Throws	7, Matt Bradley vs. UC Riverside (11-9-21)	2 - two times	
Free Throws Attempted	9, Matt Bradley vs. UC Riverside (11-9-21)	2 - three times	
Free Throw Percentage (min. 7 made)	.778 (7-9), Matt Bradley vs. UC Riverside (11-9-21)		
Free Throw Percentage (min. 10 made)	•		
Offensive Rebounds	2, Keshad Johnson vs. UC Riverside (11-9-21)	1 - three times	
Defensive Rebounds	9, Nathan Mensah vs. UC Riverside (11-9-21)	5 - two times	
Total Rebounds	10, Nathan Mensah vs. UC Riverside (11-9-21)	5 - two times	
Assists	2, Nathan Mensah vs. UC Riverside (11-9-21)	4 - two times	
Blocked Shots	2, Nathan Mensah vs. UC Riversdie (11-9-21)		
Steals	1 - four times	2 - two times	
Minutes Played	33, Matt Bradley vs. UC Riverside (11-9-21)	37, Zyon Pullim, UC Riverside (11-9-21)	

TEAM SUPERLATIVES

SU Low UC Riverside (11-9-21) UC Riverside (11-9-21)	Category Points Scored Field Goals Field Goals Attempted FG Percentage 3-Point Field Goals Made	Opponent High 53, UC Riverside (11-9-21) 20, UC Riverside (11-9-21) 51, UC Riverside (11-9-21) .392, UC Riverside (11-9-21)	Opponent Low 53. UC Riverside (11-9-21) 20. UC Riverside (11-9-21) 51. UC Riverside (11-9-21) .392. UC Riverside (11-9-21)
UC Riverside (11-9-21) UC Riverside (11-9-21) 9, UC Riverside (11-9-21) JC Riverside (11-9-21)	Field Goals Field Goals Attempted FG Percentage 3-Point Field Goals Made	20, UC Riverside (11-9-21) 51, UC Riverside (11-9-21)	20, UC Riverside (11-9-21) 51, UC Riverside (11-9-21)
UC Riverside (11-9-21) 9, UC Riverside (11-9-21) JC Riverside (11-9-21)	Field Goals Attempted FG Percentage 3-Point Field Goals Made	51, UC Riverside (11-9-21)	51, UC Riverside (11-9-21)
9, UC Riverside (11-9-21) JC Riverside (11-9-21)	FG Percentage 3-Point Field Goals Made		
JC Riverside (11-9-21)	3-Point Field Goals Made	.392, UC Riverside (11-9-21)	.392, UC Riverside (11-9-21)
UC Riverside (11-9-21) 3		6, UC Riverside (11-9-21)	6, UC Riverside (11-9-21)
	-Point Field Goals Attempted	22, UC Riverside (11-9-21)	22, UC Riverside (11-9-21)
2, UC Riverside (11-9-21) 3	-Point Field Goal Percentage	.392, UC Riverside (11-9-21)	.392 UC Riverside (11-9-21)
UC Riverside (11-9-21)	Free Throws Made	7, UC Riverside (11-9-21)	7, UC Riverside (11-9-21)
UC Riverside (11-9-21)	Free Throws Attempted	9, UC Riverside (11-9-21)	9, UC Riverside (11-9-21)
1, UC Riverside (11-9-21)	Free Throw Percentage	.778, UC Riverside (11-9-21)	.778, UC Riverside (11-9-21)
JC Riverside (11-9-21)	Offensive Rebounds	3, UC Riverside (11-9-21)	3, UC Riverside (11-9-21)
UC Riverside (11-9-21)	Defensive Rebounds	23, UC Riverside (11-9-21)	23, UC Riverside (11-9-21)
UC Riverside (11-9-21)	Total Rebounds	26, UC Riverside (11-9-21)	26, UC Riverside (11-9-21)
UC Riverside (11-9-21)	Fouls	21, UC Riverside (11-9-21)	21, UC Riverside (11-9-21)
JC Riverside (11-9-21)	Fouled Out	0, UC Riverside (11-9-21)	0, UC Riverside (11-9-21)
JC Riverside (11-9-21)	Assists	12, UC Riverside (11-9-21)	12, UC Riverside (11-9-21)
UC Riverside (11-9-21)	Turnovers	15, UC Riverside (11-9-21)	15, UC Riverside (11-9-21)
JC Riverside (11-9-21)	Blocked Shots	0, UC Riverside (11-9-21)	0, UC Riverside (11-9-21)
JC Riverside (11-9-21)	Steals	6, UC Riverside (11-9-21)	6, UC Riverside (11-9-21)
(2nd), UC Riverside (11-9-21)	Points/Half	30 (1st), UC Riverside (11-9-21)	23 (2nd), UC Riverside (11-9-21)
7 (2nd), UC Riverside (11-9-21)	FG Percentage/Half	40.0 (1st), UC Riverside (11-9-21)	38.5 (2nd), UC Riverside (11-9-21)
JC Riverside (11-9-21)	Double-Figure Scorers	1, UC Riverside (11-9-21)	1, UC Riverside (11-9-21)
UC Riverside (11-9-21)	Rebound Margin		
3. UC Riverside (11-9-21)	Halftime Scorina Marain		
	UC Riverside (11-9-21) UC Riverside (11-9-21) L, UC Riverside (11-9-21) C Riverside (11-9-21) UC Riverside (11-9-21) UC Riverside (11-9-21) UC Riverside (11-9-21) C Riverside (11-9-21)	UC Riverside (11-9-21) Free Throws Made UC Riverside (11-9-21) Free Throw Percentage L, UC Riverside (11-9-21) Free Throw Percentage C Riverside (11-9-21) Offensive Rebounds UC Riverside (11-9-21) Defensive Rebounds UC Riverside (11-9-21) Total Rebounds UC Riverside (11-9-21) Fouls C Riverside (11-9-21) Fouls C Riverside (11-9-21) Fouled Out C Riverside (11-9-21) Blocked Shots C Riverside (11-9-21) Steals 2nd), UC Riverside (11-9-21) Points /Half '(2nd), UC Riverside (11-9-21) FG Percentage /Half C Riverside (11-9-21) FG Percentage /Half C Riverside (11-9-21) Fouls C Riverside (11-9-21) Points /Half '(2nd), UC Riverside (11-9-21) FG Percentage /Half C Riverside (11-9-21) FG Percentage /Half C Riverside (11-9-21) Rebound Margin	UC Riverside (11-9-21) Free Throws Made 7, UC Riverside (11-9-21) UC Riverside (11-9-21) Free Throws Attempted 9, UC Riverside (11-9-21) L, UC Riverside (11-9-21) Free Throw Percentage .778, UC Riverside (11-9-21) L, UC Riverside (11-9-21) Free Throws Rebounds 3, UC Riverside (11-9-21) C Riverside (11-9-21) Offensive Rebounds 23, UC Riverside (11-9-21) UC Riverside (11-9-21) Defensive Rebounds 23, UC Riverside (11-9-21) UC Riverside (11-9-21) Total Rebounds 26, UC Riverside (11-9-21) UC Riverside (11-9-21) Fouls 21, UC Riverside (11-9-21) C Riverside (11-9-21) Fouled Out 0, UC Riverside (11-9-21) C Riverside (11-9-21) Assists 12, UC Riverside (11-9-21) UC Riverside (11-9-21) Turnovers 15, UC Riverside (11-9-21) C Riverside (11-9-21) Blocked Shots 0, UC Riverside (11-9-21) C Riverside (11-9-21) Steals 6, UC Riverside (11-9-21) 2nd), UC Riverside (11-9-21) Points/Half 30 (1st), UC Riverside (11-9-21) (2nd), UC Riverside (11-9-21) FG Percentage/Half 40.0 (1st), UC Riverside (11-9-21)

BIGGEST LEADS/TIME IN LEAD/SPECIALTY STATISTICS

			SDSU Big	Opp Big		SDSU in	Opp in		Paint	Off TOs	2nd Ch.	Bench
Date	Opponent	SDSU Result	Lead	Lead Ties	LC	Lead	Lead	Tied	SD Opp	SD Opp	SD Opp	SD Opp

Caps denotes home game. ! - Game in which San Diego State never trailed in the second half. D - Game what was played during the day. # - Paycom Wooden Legacy. @ - Foothill Center (Phoenix, Ariz.). * - Mountain West Game. ` - Mountain West Men's Basketball Championship (Thomas & Mack Center; Las Vegas, Nevada).

LARGEST SAN DIEGO STATE RUNS (all runs of at least 10-0)

				SDSU First	Opponent	SDSU	SDSU	SDSU	Opp.	Opp.	Opp.	San Diego State
Date	Opponent	Run	H Time Elapsed	Scored	Scored	FGM-A	3FG-A	FTM-A	FGM-A	3FG-A	FTM-A	Points By:

Caps denotes home game. ! - Game in which San Diego State never trailed in the second half. D - Game what was played during the day. # - Paycom Wooden Legacy. @ - Foothill Center (Phoenix, Ariz.). * - Mountain West Game. ` - Mountain West Men's Basketball Championship (Thomas & Mack Center; Las Vegas, Nevada).

LEADS AND DEFICITS	SEASON	MOUNTAIN WEST GAME
SDSU Biggest Halftime Lead	13, vs. UC Riverside (11-9-21)	
SDSU Biggest Halftime Lead Lost	none	
SDSU Biggest Halftime Lead Lost in a Loss	none	
SDSU Biggest Halftime Deficit	none	
SDSU Biggest Halftime Deficit Overcome	none	
SDSU Biggest Halftime Deficit Overcome for Victory	none	
SDSU Biggest Lead	13, vs. UC Riverside (11-9-21)	
SDSU Biggest Lead Lost	3, vs. UC Riverside (11-9-21)	
SDSU Biggest Lead Lost in a Loss	none	
SDSU Biggest Deficit	5, vs. UC Riverside (11-9-21)	
SDSU Biggest Deficit Overcome	5, vs. UC Riverside (11-9-21)	
SDSU Biggest Deficit Overcome in a Victory	5, vs. UC Riverside (11-9-21)	

MISCELLANEOUS STATISTICS

	SDSU Team	Leader		Games With					Double-Doubles	
SEASON	Points	Rebounds	Assists	10+ Pts	20+Pts	30+Pts	10+Rebs	10+Ast	Point/Reb.	Point/Ast.
Cade Alger										
Aguek Arop										
Chad Baker-Mazara										
Jared Barnett										
Matt Bradley	1			1	1					
Triston Broughton										
Tyler Broughton										
Lamont Butler										
Tahirou Diabate										
Keith Dinwiddie Jr.										
Che Evans										
Demarshay Johnson Jr.										
Keshad Johnson										
Jaedon LeDee										
Nathan Mensah		1	1							
Derek Morhar										
Trey Pulliam				1			1			
Adam Seiko										
Joshua Tomaić										
Max Wilson										

	SDSU Team	Leader		Games With					Double-Doubles	
CAREER	Points	Rebounds	Assists	10+ Pts	20+Pts	30+Pts	10+Rebs	10+Ast	Point/Reb.	Point/Ast.
Cade Alger										
Aguek Arop		2	3	4						
Chad Baker-Mazara				5	2					
Jared Barnett										
Matt Bradley	1			72	24		3		3	
Triston Broughton										
Tyler Broughton										
Lamont Butler				5						
<u>Tahirou Diabate</u>				26	1		5		3	
Keith Dinwiddie Jr.				1						
Che Evans										
<u>Demarshay Johnson Jr.</u>										
Keshad Johnson										
Jaedon LeDee										
Nathan Mensah	2	20	1	12			9		5	
Derek Morhar										
Trey Pulliam		1	6	9						
Adam Seiko				3						
Joshua Tomaić			1	3						
<u>Max Wilson</u>										

TOP SCORING PERFORMANCES Matt Bradley vs. UC Riverside (11-9-21) .23 Trey Pulliam vs. UC Riverside (11-9-21) .15 TOP REBOUNDING PERFORMANCES	DUNKS Nathan Mensah TOTAL	Gm. High 2 2
Nathan Mensah vs. UC Riverside (11-9-21) .10 Chad Baker-Mazara vs. UC Riverside (11-9-21) .6 TOP ASSISTS PERFORMANCES .6 none	Matt Bradley vs. UC Riverside (11-9-21)	
TOP 3-POINT FG PERFORMANCES none TOP STEALS PERFORMANCES none GAMES MISSED none TOTAL	Nathan Mensah vs. UC Riverside (11-9-21) Chad Baker-Mazara vs. UC Riverside (11-9-21) TOP ASSISTS PERFORMANCES	
GAMES MISSED none TOTAL	TOP 3-POINT FG PERFORMANCES	
	GAMES MISSED none TOTAL	 0

#0 • KESHAD JOHNSON

	Season	Career
Points	4 vs. UC Riverside, 11-9-21	15 vs. Wyoming*, 1-30-21
Rebounds	2 vs. UC Riverside, 11-9-21	13 vs. San Jose State*, 2-8-21
Assists		3 at Air Force*, 1-24-21
Steals	1 vs. UC Riverside, 11-9-21	3 vs. TX Southern, 11-5-19
Blocked Shots		2 vs. Saint Mary's, 12-22-20
Minutes	17:44 vs. UC Riverside, 11-9-21	21:32 vs. Wyoming*, 1-30-21
10+ Scoring Games		2 times (2-0)
<u>10+ Rebounding Games</u>		2 times (2-0)

#2 • ADAM SEIKO

	Season	Career
Points		14 at Air Force*, 1-22-21
Rebounds	4 vs. UC Riverside, 11-9-21	5 - 3x; last: vs. Boise State*, 2-25-21
Assists	1 vs. UC Riverside, 11-9-21	5 - 2x; last: vs. San Jose State*, 2-8-21
Steals		3 vs. Jackson State, 11-27-18
Blocked Shots		1 at New Mexico*, 2-5-19
Minutes	28:48 vs. UC Riverside, 11-9-21	32:26 vs. Nevada*, 1-9-21
10+ Scoring Games	·	3 times (2-1)

#3 • MATT BRADLEY

	Season	Career
Points	23 vs. UC Riverside, 11-9-21	29 vs. Colorado (2-13-21)
Rebounds	2 vs. UC Riverside, 11-9-21	10 - 3x; last: at Arizona State (1-28-21)
Assists	1 vs. UC Riverside, 11-9-21	6 - 3x; last: vs. Stanford (3-10-21)
Steals	1 vs. UC Riverside, 11-9-21	4 vs. Colorado (2-13-21)
Minutes	33:13 vs. UC Riverside, 11-9-21	42 vs. Washington (1-11-20)
20+ Scoring Games	1 time (1-0)	24 times (10-14)
10+ Scoring Games	1 time (1-0)	72 times (26-46)

#4 • TREY PULLIAM

	Season	Career
Points	15 vs. UC Riverside, 11-9-21	18 - 3x; last: vs. Boise State*, 2-25-21
Rebounds	4 vs. UC Riverside, 11-9-21	5 - 6x; last: vs. San Jose State*, 2-10-21
Assists	1 vs. UC Riverside, 11-9-21	8 at UNLV*, 3-3-21
Steals	·	4 vs. St. Katherine, 12-2-20
Blocked Shots		1 - 2x; last: vs. Boise State*, 1-11-20
Minutes	31:19 vs. UC Riverside, 11-9-21	34:33 vs. Colorado State*, 1-2-21
10+ Scoring Games	1 times (1-0)	9 times (9-0)

#5 • LAMONT BUTLER

	Season	Career
Points	5 vs. UC Riverside, 11-9-21	13 - 2x; last: vs. Wyoming*, 1-28-21
Rebounds	1 vs. UC Riverside, 11-9-21	5 - 2x; last: vs. San Jose State*, 2-10-21
Assists	1 vs. UC Riverside, 11-9-21	6 vs. Wyoming*, 1-28-21
Steals		5 at Utah State*, 1-16-21
Blocked Shots		1 vs. Pepperdine, 12-6-20
Minutes	15:56 vs. UC Riverside, 11-9-21	25:38 at Air Force*, 1-22-21
10+ Scoring Games	- ·	5 times (4-1)

#10 • KEITH DINWIDDIE JR.

	Season	Career
Points		13 at Air Force*, 1-22-21
Rebounds		1 - 2x; last: at Air Force*, 1-22-21
Assists		2 at Air Force*, 1-22-21
Steals	1 vs. UC Riverside, 11-9-21	2 at Air Force*, 1-24-21
Blocked Shots		
Minutes	5:59 vs. UC Riverside, 11-9-21	16:27 vs. St. Katherine, 12-2-20
10+ Scoring Games		2 times (2-0)

#14 • CADE ALGER

	Season	Career	
Points		6 vs. Wyoming*, 1-30-21	
Rebounds		2 at Air Force*, 1-24-21	
Assists			
Steals			
Blocked Shots			
Minutos		A vs. Saint Katherine, 12-2-20	

#20 • CHAD BAKER-MAZARA

	Season	Career
Points	6 vs. UC Riverside, 11-9-21	23 at Fordham, 1-27-21
Rebounds	6 vs. UC Riverside, 11-9-21	6 - 2x; last: Rhode Island, 2-27-21
Assists		5 vs. Rhode Island, 1-20-21
Steals		3 - 3x; last: vs. Richmond, 3-4-21
Blocked Shots	1 vs. UC Riverside, 11-9-21	3, vs. Rhode Island, 2-27-21
Minutes	14:23 vs. UC Riverside, 11-9-21	34 vs. Rhode Island, 1-20-21
10+ Scoring Games		5 times (4-1)

#22 • TAHIROU DIABATE

	Season	Career
Points	1 vs. UC Riverside, 11-9-21	25 at Pepperdine, 1-25-20
Rebounds	2 vs. UC Riverside, 11-9-21	11 vs. Santa Clara, 2-15-18
Assists	·	2 - 2x; last: vs. Pacific, 1-16-20
Steals		4 vs. Ball State, 12-25-19
Blocked Shots	1 vs. UC Riverside, 11-9-21	4 - 2x; last: at Saint Mary's, 1-30-20
Minutes	10:20 vs. UC Riverside, 11-9-21	38 at Santa Clara, 1-6-18
20+ Scoring Games	-	1 time (0-1)
10+ Scoring Games		26 times (7-19)

#23 • JOSHUA TOMAIC

	Season	Career
Points	4 vs. UC Riverside, 11-9-21	12 vs. San Jose State*, 2-8-21
Rebounds	1 vs. UC Riverside, 11-9-21	8 vs. Catholic University+, 12-12-17
Assists	1 vs. UC Riverside, 11-9-21	3 vs. UC Irvine, 11-27-20
Steals	-	3 vs. Pepperdine, 12-6-20
Blocked Shots	3 vs. UC Riverside, 11-9-21	3 vs. UC Riverside, 11-9-21
Minutes	17:59 vs. UC Riverside, 11-9-21	25 vs. Minnesota+, 1-18-18
10+ Scoring Games		3 times (2-1)

#31 • NATHAN MENSAH

	Season	Career
D. t. t.		
Points	8 vs. UC Riverside, 11-9-21	18 vs. Saint Mary's, 12-22-20
Rebounds	10 vs. UC Riverside, 11-9-21	15 at Arizona State, 12-10-20
Assists	2 vs. UC Riverside, 11-9-21	4 vs. San José State*, 3-2-19
Steals	1 vs. UC Riverside, 11-9-21	3 - 2x: last: vs. San Jose State*, 2-8-21
Blocked Shots	2 vs. UC Riverside, 11-9-21	6 vs. Saint Mary's, 12-22-20
Minutes	24:20 vs. UC Riverside, 11-9-21	32 vs. Utah State*, 2-9-19
10+ Scoring Games		20 times (18-2)
10+ Rebounding Games	1 time (1-0)	10 times (10-0)
Double-Doubles		5 times (5-0)

#33 • AGUEK AROP

Season	Career
Points	14, at Air Force*, 1-22-21
Rebounds	7 vs. UC Irvine, 11-27-20
Assists	3 - 4x; last vs. Pepperdine, 12-6-20
Steals	4, at Colorado State*, 2-12-19
Blocked Shots	2 - 6x; last: vs. Nevada*, 1-9-21
Minutes	26 vs. (6/6) Nevada*, 2-20-19
10+ Scoring Games	4 times (3-1)

 * - Mountain West game; ^ - Mountain West Tournament game

MISCELLANEOUS STATISTICS

San Diego State's Record When...

Istem 14 55.4 Wun 10 6000 Hz 15.0 10.0		202 tenory Se
Jamp Part Isol State Isol State Isol Torong games and PL 45 in the IZ 2 more state and R 45 PK 45 million for the messing with IZ bing States. State [Inter] 1.9 CF1.4 More Isol States [Inter] States [In		• /
ended 167 Lost 1 Artes: low work 94 file bit 72 genes at morel dise. (47-201, Wesh free all bit free many sing bit 19-21) soring first 14 67-14 West 1 SSDI 11-14-48 in the 12-22 genes in which for scared first. Land 10-24, in the 12-penesis which the support low scare first. soring first 18 10-18 SSDI 11-15-16. Land 10-24, in the 12-penesis which the support low scare first. soling with 500 Left 1-0 10-19 Land 20-15. Land		
Uppend Score Tot. 39.17 Win 5 SDB 15 3 in its 12 and 10.14 4 in its 01.144 genues when during the fill card car cubits for 11.148. Institute of the fill 1.14 Kern 5 2001 6 3 3 in its 15 4 or its 15 and its 15 in its 15 and 15	16-7	utral
anding at the first first of the second seco	1-0 67-14 V	oring First
Initial Info 11.18 Let J State J Sci Let 2: the let S form scaling of the laft and C S2 shoe field scaling of the scaling of the laft and C S2 shoe field scaling of the laft and C S2 shoe field scaling of the laft and C S2 shoe field scaling of the laft and C S2 shoe field scaling of the laft and C S2 shoe field scaling of the laft and C S2 shoe field scaling of the laft and C S2 shoe field scaling of the laft and C S2 shoe field scaling of the laft and C S2 shoe field scaling of the laft and C S2 shoe field scaling of the laft and C S2 shoe field of the laft and C S2 shoe field scaling of the laft and C S2 shoe field scaling of the laft and C S2 shoe field scaling of the laft and C S2 shoe field scaling of the laft and C S2 shoe field scaling of the laft and C S2 shoe field scaling of the laft and C S2 shoe field scaling field scale scal	30-17 V	ponent Scores First
Internet 1-2 Wen Stoll & 5.5 in for 13 gumes that hows been field at helf anding with 500 Left 1-0 99.7 Wen 30 G af hit 352; 164 gumes winning steek capaged x, being 227-162; fact loss before 114 gumes winning steek, et UW (15-10); 35 gumes 15 hit with 500 Left 2-2 Locit S000 Left 2-2 Locit S000 Left 2-2 Locit S000 Left 2-2 Locit S000 Left 2-10 Locit S000 Left 2-10 Locit S000 Left 2-10 Locit S000 Left 2-10 Locit S000 Left Locit	1-0 84-11 W	ading at Half
Josef end 1-0 90-7 Wen 17 Wen 350 of 14 Style Let vince, Wrysning 12-1212 Inding with 500 left 422 Lot 1 5500 left and Lot vince, Wrysning 12-1212 In the train 500 left 422 Lot 1 5500 left and Lot vince, Wrysning 12-1221 In the train 500 left 42 Lot 1 5500 left and Lot vince, Wrysning 12-1221 In the train 500 left 42 Lot 1 5500 left and Lot vince, Wrysning 12-1221 ISI Ordershamk Opp. 1-0 67-9 Wen 19 5500 left and Lot vince, Wrysning 12-1221 ISI Ordershamk Opp. 1-0 16-12 Wan 19 Style 13-241 Isin los 17-274 left and month Isin los 17-274 left and Mrysning Hear Transmost ISI Ordershamk Opp. 1-0 16-1 Wan 19 Style 13-224 list list Isin los 12-224 list list Isin los 12-2274 list list Isin los 12-2274 ISI Ordershamk Opp. 1-0 16-1 Style 12-234 list list Isin los 12-2274 list list Isin los 12-2274 ISI Ordershamk Opp. 1-0 12-3 Style 12-2274 list list Isin los 12-2274 list list Isin los 12-2274 ISI Ordershamk Opp. 1-0 12-3 Style 12-2274 list list Isin los 12-2274 list list Isin los 12-2274		
Finding with 500 Left 422 Lot 1 S200 Left and 10 Juning Big during with 10 Juning 1.0	<u> </u>	d at Half
Index with SOU Left 3-2 Left SOU is 6-5 in far 11 centring. 10-witting 10-witting 4-4 SOU is 2-2 in far 12 with 14 end 200-35 in far 243 genes. SOU Outrebounds 26-7 Wen 19 SOU is 2-2 in far 2-1 in far 2-1 in far 2-2 in far 2-		ading with 5:00 Left
In Overrime 1-0 Win 4 SDU is 22 in the tot 24 in 0 ft tot loss at ff.mmma (12-17-14; Wen har dight 07 hans genes. SDU 0 chrohomed (pg. 1-4 67.4 Wen 19 SDU is 23-4 in the tot 27.9.4 is in the 12 / 400 / 51.1 in the 12 / 400 / 52.1 in the 12 / 400 / 51.1 in the 12 / 400 / 52.1 in the 12		
SSU Durnsbound: 1.4 6.7.9 Wen 1.9 SSU is 264 in its led 27, 88-16 in its led 27, 88-16 in its led 243 games. SSU is Durnshift Sever TD. 1.0 1.2 SSU is 264 in its led 27 and 65.51 in its led 171 games when contributing for turnoves, Lot wire, Subs 264 (2-5.71). Dag, Commits Fever TD. 2.7.1 SSU is 245.22 in its led 31 games when committing more turnoves, Lot wire, Subs 264 (2-5.71). Dag, Commits Fever TD. 2.7.2 Lot 1 SSU is 245.22 in its led 34 games when committing more turnoves, Lot wire, Subs 264 (2-5.71). Dag, Monet T Atmempts. 2.2.2 Lot 1 SSU is 25.51 in its led 31 games when committing more turnoves, Lot wire, Subs 164 (1-2.21). DSU Shots Better them Oge. 1.4 2.5.2 Won 13 SSU is 5.5.3 Lot 1.1 SSU is 5.5.3 DSU Shots Better them Oge. 1.4 2.5.2 Won 13 SSU is 5.5.3 Lot 1.1 SSU is 5.5.3 DSU Shots Better them Oge. 1.4 2.5.2 Won 13 SSU is 5.5.3 Lot 1.2 SSU is 5.5.3 DSU Shots Better them Oge. 1.4 SSU is 5.5.3 Lot 1.2 SSU is 5.5.3 Lot 1.2 Lot 1.2 Lot 1.2 Lot 1.2 Lot 1.2 Lot 1.2 <td< td=""><td></td><td></td></td<>		
258 Us Outcomes 264 U Lett 259 Us of 4.6 m is 6.4 m is 6.1 % and 1.1 7 genues when committing mere transvers. Studies (3.1 × 2.1) 258 Us commits freezer. TOs 2.1 8 Wen 5 254 V is 6.4 m is 6.4 % and 0.1 5 % is its 6.1 3 × 4.0 m is most of an onomitting freezer. Tors with a studies with strate (3.1 × 2.1 m). 259 User FI Attempts 1.0 4 2.4 Wen 7 Attempts 3.2 20 Lett 1.5 5 V is 5.5 1 m is 1.0 m 12 % genues in this category. Lest Nos: a Visual X-2.2 X VIII % State (1.1 + 2.1) 250 User FI Attempts 3.2 20 Lett 3.5 5 V is 5.5 1 m is hard 12 & genues in this category. Lest Nos: a VIII % State (1.1 + 2.1) 250 User Statement More State 3.7 1 Wen 2 S Yee A 2 m and the state (1.1 + 2.1) State Statement More State (1.1 + 2.1) 250 User Statement AS (2.0 Los SUII 1.1 State 2.4 + A 2 m and the state of 1.2 × 3.1 10 N state (3.1 × 2.1 × 3.1 N los 3.2 × 4.1 N state 3.2 × 4.1 × 1.1 N state 3.2 × 4.1 × 1.1 N state 3.2 × 4.1 × 1.1	1-0V	Overtime
SEQ Lombs 1-0 70-12 Won 1 SEQ List 42 win bit 40 and 115-19 in its 10 and 20 and 115-19	1-0 67-9 W	SU Outrebounds Opp.
Day, Committy 1.0 22.18 Wen 5 Style 16.45.2.0.1 Style FF Hamps 1.0 62.4 Wen 7 Style 15.3.1 In its dard 20 and 10.0.1 Intit dard 20 and 10.0.1 Style 15.4.1 Style 14.4.1 Style 14.4.1.1 Style1		
SDB Mere FI Attempts 1-0 62:6 Won 7 SDSL is 33-1 in its bed 32-0m2 (2012) genues in the company. Lust loss: at UbiA State (1-14-21) Dops, Mare FI Attempts 32:20 Jost 1 SDSL is 53-5 lin its bits 12.6 genues in this cotepapy. Lust with: vs. UbiA State (1-14-21) Dops, Shores Better than DOp. 1-0 87.5 Win 13 SDSL is 53-1 its bits 12.6 genues in this cotepapy. Take the start of 10-11 when the opponent base higher FG pt. Lot loss: at UbiA State (1-16-21). Dops, Shores Better 37.1 Won 15 SDSL is 53-10 its 15.0 loss 25.0 loss 25.00 loss 25.00 pt. (Letter USIC 23.2.2.0 loss 25.0		
Opp. Mare F Attempts S2-20 Lost 1 S051 is its feat 1 feat 25g quess in this category. Last wire, vs. Ubeh State [1-16-21]. S051 Stock Enter than Opp. 1-0 82-5 Won 13 S051 is 43-1 in the s152, 84-2 in the stock enter 100, 12-20 in the stock on turble State [1-16-21]. S051 Stock Enter than S050 1-42-6 1-1 S051 is 43-1 in the s152, 84-4 in the stock enter (12-2-18). Wen 35 stock there than on the S050. 2-1 Won 25 S051 Stock Enter 40-905 1-0 44-15 Won 25 Won 35 S050 is 13-32-201. Won 25 S050 is 30-32. Won 25 Won 35 S050 is 30-32. Won 4 Kon 4 Lost 1 S050 is 40-32. Mon 30 S050 is 40-32. Won 12 S050 is 40-32. Mon 12 S050 is 40-32. Mon 12 S050 is 40-32. Mon 12 Lost 1 S050 is 40-32. Lost 1 S050 is 40-32. Mon 12 Lost 1 S050 is 40-32. Mon 12 Lost 1 S050 is 40-32. Mon 12 Mon 13 Mon 12 <td></td> <td></td>		
Structure Structure <t< td=""><td></td><td></td></t<>		
Days. Shoots: 50: 14-26 Lost 1 SSD is 64.97-Airsc the start of 10-111 when the opponent how shore 50 subject F. Sert; Lost vinc UUW (3-2:1). SSD SU Shoots: 50:: non-2 STO gene win streets, compared to allowing 12-18.1. Wone 55 streight of thom when Streets (12-26-27). SSD SU Shoots: 50:: 1-0 44-15 Won 2 STO gene win streets, compared to allowing 23.9 speci. Construct (23-27). SSD SU Shoots: 50:: 1-0 44-15 Won 4 Lost 1 SSD SU Shoots: 50:: 1-0 44-15 SSD SU Shoots: 50:: 1-0 </td <td>32-20</td> <td>p. More FI Attempts</td>	32-20	p. More FI Attempts
SQR US notes SQR as Pattern 97-1 Won 2 70 - game win strekk snopped at Californis (12.8-18). Wos 8 Streight at home where for (2 > 20.0 p.ct. (last loss: UNU), 12.6-02). SQR US holds Schware 40-50%. 1.0 44-15 Loss March 2, 2010, 2010, 2018; 19:33 around 107.4 10 home. SQR US holds Schware 40-50%. 22.11 Lost 1 Lost 10.2 11.2 11.2 11.2 11.2 11.2 11.2 11.2		
SDSU Stock Barbeen 49-50%. 1-0. 44-15 Won 4 Sonce March 3, 2010, 505U is 139-24 when shooting 28.9 pt. or batter (since Jun 3), 2015; DSU is 104-8 since feb. 72, 2012, at home when shooting at 1 Dgn, Shoot Borker 2-11 Lost 1		
SDSU Shorts 40% or Less 16-15 Lost SDSU is 136-24 when shooting 38.9 pct. or better (since Jon. 31, 2015); SDSU is 106-8 since Feb. 22, 2012, at home when shooting at 1 Dop. Shoot S0% or Better Opp. Shoot S0% or Better 2.11 Lost Last win; at Air Force (1-22-21) Opp. Shoot S0% or Eass 1-0 62.4 Woo 9 SOSU is 136-24 with: state (1-16-21) SDSU Betch Outcores: Opp. 1-0 57.11 Won 1 SOSU is 36-3 in its category since the beginning of the 2010-11 sensor. Actes: ore 152.31 in lost 183 games. SDSU Sores: less: Then 60 1-9 Lost 1 SDSU is 24-3 in in its stat 51 games when scoring less than 60 points: Lost wit: vs. San Jose State (12-8-19) SDSU Sores: less: Then 60 1-9 Lost 3 SDSU is 24-3 in its its of 1 games when scoring between 60 points: Lost wit: vs. San Jose State (12-8-19) SDSU Sores: less: Then 60 1-9 Lost 3 SDSU is 24-3 in its its of 1 games when scoring 10 ² -19, Lost los: vs. Freson State (12-8-19) SDSU Sores: Between 60-39 2-5 Won 1 SDSU is 24-5 in its lost 39, points SDSU Sores: Between 70-79 1-0 Won 22 The Actes how won 27 strateging games when scoring between 60 sep yonits SDSU Sores: Between 70-79 1-0 Won 22 The Actes how won 27 strat		
Opp. Shorts 50% or Better 2.11 Lost 1 Last win: at Air Force (1-22.21) Opp. Shorts Between 40-50% 32-16 Won 4 Last Joss: at Utah Stote (1-14.21); Lost win: vs. Wyoming (3-11-21) Opp. Shorts Between 40-50% 32-16 Won 4 Last Joss: at Utah Stote (1-14.21); Lost win: vs. Wyoming (3-11-21) Opp. Shorts Between 405 or Loss: 1-0 63-4 Won 9 SDSU 14 94-31 in this cotegory since the beginning of the 2010-11 sesson; Actes: or 152-31 in Jos1 183 games. DSUS Bench Outscores SUSU 38-11 Lost 3 SDSU 15 24-37 in Its Jost 61 games; when scoring Jost 8-10-11 Stote Size Support 14-00 SDSU Scores Less Than 60 1-9 Lost 3 SDSU 15 24-37 in Its Jost 61 games; when scoring Jost 8-10-11 Stote Size Support 14-20 SDSU Scores Eleven R0-70 22-5 Won 12 SDSU 16 24-5 in Its Jost 71 games; and a 28-2 jinte 199-2000 when scoring 30+2 points SDSU Scores Eleven R0-79 1-0 Won 22 The Arteschner won 27 stright games when acoting the Batts SDSU 14 -14 and Size Size Size Size 10-10 SDSU 14 -14 and Size Size Size Size Size Size Size Size		
Opp. Shoets Between 40-50% 32-16 Won 4 Lest loss: at Uluh Stote (1-14-21); Lest winx: W, Young (3-11-21) Opp. Shoets 40% or Less 1-0 63.4 Won 9 SDSU is 41-1 in lost 42; 272.34 in lost 306 times the apponent hos 410 qut, or less; Lost loss: at Uluh Stote (1-16-21) SDSU Bench Outscores Opp. 1-0 57-11 Won 12 SDSU is 43-3 in its lost 39 and 124-35 in this category since the beginning of the 2010-11 secson. Actes one 152-31 in lost 183 games. SDSU Stores Less Than 60 1-9 Lost 3 SDSU is 43-45 in lost 31 games. Less them 60 qoints; Lest win: xs. Son Jose State (12-8-19) SDSU Stores Less Than 60 1-9 ZS-3 Won 1 SDSU is 43-5 in lost 39, 121-31 in its lost 118 games. Lest Jose: stores 124-92, 102-43 at home in lost 43 SDSU Stores Leaveen 70-79 32-5 Won 18 SDSU is 45-5 in lost 39, 121-31 in its lost 118 games. Lest Jose: stores State (23-9), 40-3 at home in lost 43 SDSU Stores Eleveen 80-89 75-3 Won 18 SDSU is 45-0 in lost 30, 200 stores Leaveen 70-79 Lost 30, 200 stores Leaveen 70-79 SDSU Stores Eleveen 80-89 1-0 Won 27 The Actes how won 28 stright games using between 80-49 points. SDSU Stores Eleveen 80-5 1-0 SDSU is 53-2 in lost 55 games in the category and 125-15 in hole store 0100+ points since the 1999	16-15	SU Shoots 40% or Less
Opp. Shoots 40% or Lass 1-0 63.4 Won 9 SDSU is 41-1 in lost 42, 727.24 in lost 306 times the opponent has shot 40 pct. or less; Last loss: at Uhoh State (1-16-21) SDSU Bench Outscores Opp. 1-0 57-11 Won 12 SDSU is 36-3 in its lost 39 and 184-35 in this category: since the beginning of the 2010-11 secon. Actess are 152-31 in lost 183 games. SDSU Starss Lass Then 60 1-9 Lost 3 SDSU is 42-37 in its lost 39 and 184-35 in this category: since the beginning of the 2010-11 secon. SDSU Starss Lass Then 60 1-0 25-14 Won 19 SDSU is 43-3 in its lost 39 and 184-35 in bits category: since the beginning of the 2010-11 secon. SDSU Starss Laces Between 70-79 1-0 25-4 Won 19 SDSU is 43-5 in bits 01 lag ammes when scring between 80-89 points. SDSU Starss Laces Between 70-79 1-0 Won 28 The Actes have won 22 straight games and or 38 2-2 into: 15-9 2000 when scring 90+ points. SDSU Starss Laces Between 70-79 1-0 Won 27 The Actes have won 22 straight games in the category and 17-2 -15 in the lost 190 games; Last 190 second lost lost category 23-00 when scring 90+ points. SDSU Is 30.1 Mon 2 Won 2 Won 2 SDSU Is 32-0 in its lost 35 games in the category 24-10 its. 15 games and bits otgory 72-10 its. The Stars at 24-00 its lost 24-00 its lost 24-00 its lost 24-00 its lost 24-00 its l	2-11	p. Shoots 50% or Better
SDSU Bench Dutscores Opp. 1-0 57-11 Won 12 SDSU is 36-3 in its lost 39 and 184-35 in this category since the beginning of the 2010-11 season Opp. Bench Dutscores SDSU 38-19 Lost 1 SDSU is 34-3 in its lost 31 games when scoring less than 60 points; Lost win: vs. San Jose State (12-8-19) SDSU Sores Steven 70-79 22-5 Won 1 SDSU is 24-37 in its lost 31 games when scoring less than 60 points; Lost win: vs. San Jose State (12-8-19) SDSU Sores Benveen 70-79 22-5 Won 1 SDSU is 44-37 in its lost 31 games when scoring less than 60 points; Lost win: vs. Freemo State (26-19); 40-3 at home in lost 43 SDSU Sores Benveen 70-79 22-5 Won 18 SDSU is 64-5 in its lost 31 games when scoring less fixe 199-2000 when scoring 90+ points SDSU Sores Benveen 70-79 1-0 Won 7 The Attests howe won 27 straight games of area 38.2 since 199-2000 when scoring 90+ points SDSU Sores 100+ 1-0 Won 7 The Attests howe won 27 straight games when readming thied less. SDSU is 4.9 in games where if has scored 100+ points since the 1999 Opp. Scores Less Than 50 9-0 Mon 7 Hastes howe won 27 straight games when readming thied less. Sored 100+ points since the 1999 Opp. Scores Less Than 50 9-0 Mon 7 Hastes area Mon 7 Opp. Scores Elseve	<u>32-16 V</u>	p. Shoots Between 40-50%
Opp. Bench Outscores SDSU 38-19 Lost 1 SDSU is 94-53 in this category since the beginning of the 2010-11 sesson SDSU Scores Less Than 60 1-9 Lost 3 SDSU is 94-33 in this category since the beginning of the 2010-11 sesson SDSU Scores Less Than 60 1-9 Lost 3 SDSU is 91-37 in its lost 61 games when scoring less than 60 points; Lost wir: vs. Son Jose State [12-8-19]. SDSU Scores Berween 70-79 32-5 Won 18 SDSU is 46-5 in its lost 51 games when scoring between 80-89 points SDSU Scores Berween 70-79 13-0 Won 27 The Actes hore won 28 straight games when reaching triple digits. SDSU is 4-0 in games where it hos scored 100+ points since the 1999 SDSU Scores Berween 70-79 13-0 Won 27 The Actes hore won 27 straight games when reaching triple digits. SDSU is 4-10 in games scored 100+ points since the 1999 Opp. Scores Berween 60-69 51-2 Won 8 SDSU is 52-3 in lost 65 d games in the category and 175-13 in the lost 190 games; Lost loss: ut Unt No 110+ 121-15 Opp. Scores Between 60-69 29-7 Won 4 SDSU is 12-1 in lost 13 games; 84-29 in it category issen in this category. 72-2 in lost 75 games games in the category. 72-2 in lost 75 some games Opp. Scores Between 80-99 1-10 Lost 4 SDSU is 12-1 in lost 13 games; 84-29 in the category sinct the game; 102-11. Som	<u>1-0 63-4 V</u>	p. Shoots 40% or Less
Opp. Bench Outscores SDSU 38-19 Lost 1 SDSU is 94-53 in this category since the beginning of the 2010-111 sesson SDSU Scores Less Than 60 1-9 Lost 3 SDSU is 62-37 in its lost 61 games, when scoring less than 60 points; Last win; vs. Son Jose State [12.8-19]. SDSU Scores Stewen 70-79 32-5 Won 13 SDSU is 16.37 in its lost 51 games, sch loss; vs. Syncase (3-19-21). SDSU Scores Stewen 70-79 32-5 Won 18 SDSU is 46-5 in its lost 51 games when scoring between 80-89 points SDSU Scores Stewen 70-79 13-0 Won 22 The Arbes have won 22 straight games when scoring between 80-89 points SDSU Scores Stewen 70-79 13-0 Won 22 The Arbes have won 22 straight games when reaching triple digits. SDSU is 4-0 in games, where it has scored 100+ points since the 1999 Opp. Scores Less Than 60 51-2 Won 8 SDSU is 52-2 in its lost 52 games in the category mol 72-14; vs. Wyo., 31-41-5; Lifte Rock, 11-21-15) Opp. Scores Between 60-69 9-0 Won 13 SDSU is 32-3 in its lost 52 in its lost 52 min its category is reace the score of 2010-11. Opp. Scores Between 70-79 15-9 Lost 1 SDSU is 31-3 in its lost 51 games is det 10 games; when allowing between 70-79 points Opp. Scores Between 80-69 1-10 Lost 1 SDSU is 31-	1.0 57.11 W	SII Rench Autocores Ann
SDSU Scores Art Least 60.8. Less Then 70 1-0 25.14 Won 1 SDSU is 81.32 in its bot 11 ⁶ games, Lost loss: vs. Syncarse (3:19-21) SDSU Scores Between 70-79 32.5 Won 19 SDSU is 4.5 in lost 51.2 games when scring Dirven 70-79. Lost loss: vs. Freseno State (3.6-19); 4.0-3 at home in lost 43 SDSU Scores Between 80.89 25.3 Won 1 SDSU is 4.5 in lost 51.2 games when scring Dirven 80.89 goints SDSU Scores Between 80.89 1-0 Won 27 The Aztes hove won 28 straight games and rea 38.2 gince 1999-2000 when scring 90-e points SDSU Scores Interveen 80.89 51.2 Won 8 SDSU is 5.3 2 in its lost 55 games in the category and 175-15 in the lost 190 games; Lost lost: at Utah State (1-14-21) SDSU Scores Between 90-9 1-0 Won 1 SDSU is 6.2 3 in lost 65 in this category (losses: at UW, 12-714; vs.Wo, 3-14-15; Little Rock, 11-21-15) Opp. Scores Between 90-9 1-0 43.2 Won 9 SDSU is 3-12 in lost 15 games in this category 7.123; In lost 75 home games. Opp. Scores Between 90-9 1-0 Lost 4 SDSU is 3-12 in lost 12 games in this category 7.29 in lost 75 home games. Opp. Scores Between 80-69 1-10 Lost 4 SDSU is 3-13 in lost 201-11. Opp. Scores Between 80-99 -3 Lost 4 SDSU is 3-15 since the beginn		
SDSU Scores Art Least 40.8. Less Then 70 1-0 25-14 Won 1 SDSU is 81-32 in its lest 11 ² games, Lost less, 'x, Spraces [3:19-21] SDSU Scores Between 70-79 32.5 Won 19 SDSU is 4.5 in lest 51 games, when scring Dirven 80-89 goins SDSU Scores Between 90-89 13-0 Won 28 The Aztes hove won 28 stright games and res 38-2 gince 1999-2000 when scring 90-e points SDSU Scores Between 90-89 13-0 Won 28 The Aztes hove won 28 stright games when reaching triple digits. SDSU is 4-0 in games where it hos scored 100+ points since the 1999 SDSU Scores Between 90-99 13-0 Won 27 The Aztes hove won 27 stright games when reaching triple digits. SDSU is 4-0 in games where it hos scored 100+ points since the 1999 Opp. Scores Less Than 60 51-2 Won 8 SDSU is 53-2 in its 10st 55 games in the category (152-51 in the lost 190 games; Lost lost: at Ulta Notat (1-14-21) Opp. Scores Between 50-59 1-0 43-2 Won 9 SDSU is 43-2 in its lost 45 games and 82 goins at 100 in lost 72 games in this category 7.32 in lost 75 home games. Opp. Scores Between 70-79 15-9 Lost 1 SDSU is 31-30 in its lost 45 games and 82 goins at 100-11. Opp. Scores Between 70-79 points Opp. Scores Between 70-79 0-3 Lost 3 SDSU is 3-15 sinc the beginning of the 2010-11 secon		
SDSU Scores Between 70-79 32.5 Won 19 SDSU is 34.5 in lack 39, 121.7 3 in its lack 13 quares when scoring 70-79. Lost loss: vs. Fresso State (3-6-19); 40-3 at home in last 43 SDSU Scores Between 90.69 25.3 Won 18 SDSU is 46.5 in its lack 51 quares when scoring between 80.89 points SDSU Scores Between 90.69 13.0 Won 27 The Actess have won 27 straight games when reaching triple digits. SDSU is 4-0 in games, where it has scored 100+ points since the 1999 Opp. Scores Less Than 60 51-2 Won 8 SDSU is 53.2 in its last 55 games in the category and 175-15 in the last 190 games; last loss: at Utah State (1-14-21) Dpp. Scores Less Than 50 9-0 Won 13 SDSU is 63.2 in its last 55 games in the category and 175-15 in the last 190 games; last lost 57 home games Opp. Scores Less Than 50 9-0 Won 13 SDSU is 63.2 in its last 51 games when lading the opponent to 60 points or less Opp. Scores Between 0.69 29-7 Won 4 SDSU is 23.1 in its lost 51 games; when lading the opponent to 60 points or less Opp. Scores Between 70.79 1.5 4 SDSU is 13.4 in the last 13 games lawes 10.1 lost 27.9 points Opp. Scores Between 70.79 1.5 4 SDSU is 31.3 in th its last 61 games. When lading the opponent 10 (20.1 lost 93.3 lost 13.2 lost 15.2 lost 90.3 lost 3 Opp. Scores Between 90-99 <t< td=""><td></td><td></td></t<>		
SDSU Scores Between 80-89 25.3 Won 18 SDSU is 46-5 in its lost 51 games when scoring between 80-89 points SDSU Scores Between 90-99 13.0 Won 28 The Artecs have won 27 straight games when reaching triple digits. SDSU is 40- in games where it has scored 100+ points since the 1999 Opp. Scores Less Than 60 51-2 Won 8 SDSU is 53.2 in its lost 55 games in the category and 175-15 in the lost 190 games; Lost loss: at Utah State (1-14-21) SDSU Scores Less Than 50 9-0 Won 13 SDSU is 62.3 in lost 65 in this category (losses: at UW, 127-14; vs. Wyo, 3-14-15; Little Rock, 11-21-15) Opp. Scores Less Than 50 9-0 Won 13 SDSU is 12.1 in lost 13 games; 84-29 in the category since the store of 2010+1. Opp. Scores Between 60-69 29-7 Won 4 SDSU is 12.1 in lost 31 games; 84-29 in the category since the store of 2010+1. Opp. Scores Between 70-79 15-9 Lost 1 SDSU is 31.3 units lost 61 games; when allowing between 70-79 points Opp. Scores Between 70-9 0-9 -0.3 Lost 3 SDSU is 12.2 in lost 52.5 in it lost 52.9 Opp. Scores Between 70-79 1-9 Lost 1 SDSU is 12.3 in lost 62.2 Mon 14 Opp. Scores Between 70-79 0-3 Lost 3 SDSU is 12.2 in lost 52.2 Mon 14 Opp. Scores Between 80-89		
SDSU Scores Between 90-99 13-0 Won 28 The Aztesc have won 28 straight games and are 38-2 since 1999-2000 when scoring 90+ points Opp. Scores 100+ 1-0 Won 27 The Aztesc have won 27 straight games when reaching triple digits. SDSU is 4-0 in games where it has scored 100+ points since the 1999 Opp. Scores Less Than 60 51-2 Won 8 SDSU is 53-2 in its lest 55 games in the category and 175-15 in the last 190 games; Last loss: at Utah State (1-14-21) Spore Scores Less Than 50 9-0 Won 13 SDSU is 62.3 in lost 56 in this category (Joses 100, Yu, Wy, Wo, 31-14.5). Utile 80, At, 11-21-15) Opp. Scores Less Than 50 9-0 Won 13 SDSU is 62.3 in lost 56 in this category (Joses 100, Yu, Wy, Wo, 31-4.5). Utile 80, At, 11-21-15) Opp. Scores Between 60-69 29-7 Won 4 SDSU is 13.10 in list 103 games; Bac 24-20 in the category since the stor of 2010-11. Opp. Scores Between 70-79 15-9 Lost 1 SDSU is 31.30 in list lost 61 games when lift work in the category. Opp. Scores Between 70-9 0-3 Lost 1 SDSU is 31.30 in list lost 10 games in this category. Opp. Scores Between 70-9 0-3 Lost 1 SDSU is 19-3 in list 22 and 76-51 in its lest 127 in the black uniforms; Last wort and nome: vs. UNU (2.22.20) Wearing Black 33-20 Won 4 SDSU is 19-3 in list 22 and 76-51 in its lest 127		
SDSU Scores 100+ 1-0 Won 27 The Aztecs have won 27 straight games when reaching triple digits. SDSU is 4-0 in games where it has scored 100+ points since the 1999 Opp. Scores Less Than 60 51-2 Won 8 SDSU is 53-2 in its lost 55 games in the category and 175-15 in the lost 190 games; Last loss: at Utah State (1-14-21) SDSU is 131-4 the lost 135 home games when follog the opponent to 60 points or less Opp. Scores Between 50-59 1-0 43-2 Won 9 SDSU is 63-2 in its lost 55 games and 83-10 in lost 93 games in this scategory. 73-2 in lost 75 home games Opp. Scores Between 50-59 1-0 43-2 Won 4 SDSU is 13-1 in lost 13 games; 84-29 in the category since the start of 2010-11. Opp. Scores Between 70-69 29-7 Won 4 SDSU is 3-13 in its lost 65 games when allowing between 70-79 points Opp. Scores Between 80-89 1-10 Lost 4 SDSU is 3-13 in its lost 61 games when lowing between 70-79 points Opp. Scores Between 80-99 0-3 Lost 3 SDSU is 19-3 in lost 22 and 76-51 in its lost 127 in the lost units category. Opp. Scores Between 80-99 0-3 Lost 3 SDSU is 19-3 in lost 22 and 76-51 in its lost 127 in the black uniforms; Lost worn at home: vs. UNIV (2-22-20) Wearing Alternate Black 33-20 Won 4 SDSU is 19-3 in lost 22 and 76-51 in its lost 127 in the lost 197.11; Lost worn; vs. Nevcda (1-18-20) Wearing Mitte		
SDSU is 131-4 the last 135 home games when holding the opponent to 60 points or less Opp. Scores Less Than 50 9-0 Won 13 SDSU is 131-4 the last 135 home games when holding the opponent to 60 points or less Opp. Scores Less Than 50 9-0 Won 13 SDSU is 121-1 in lost 13 linest 65 in this category. (15:ess; at UW, 12-7.14; vs., Wyo., 3-14-15; Little Rock, 11-21-15) Opp. Scores Between 60-69 29-7 Won 4 SDSU is 12-1 in lost 13 games; 84-29 in the category since the start of 2010-11. Opp. Scores Between 70-79 15-9 Lost 1 SDSU is 3-15 ince the beginning of the 2010-11 season in this category. Opp. Scores Between 80-89 1-10 Lost 3 SDSU is 19-3 in list 51 ds 14 games; 84-29 in the category by winning at TU (13-3-12) Opp. Scores Between 90-99 0-3 Lost 3 SDSU is 19-3 in last 22 and 76-51 in its last 127 in the black uniforms; Lost warn at home: vs. UNLY (2-22-20) Wearing Alternate Black 33-20 Won 4 SDSU is 19-3 in last 12 and 76-51 in its last 127 in the black uniforms; Lost warn at home: vs. UNLY (2-22-20) Wearing Ref 2-0 Won 3 Aztecs are 10-5 in this in last 12 in last 15 is 12 when wearing red since the start of 2010-11; Lost worn: vs. Nevada (1-18-20) Wearing Ref White 1-0 58-11 Won 1 29-92 in last 31; Lost wore on the rood at Fresno State (2-20-21); Lost meural: vs. Syracuse (
SDSU is 131-4 the last 135 home games when holding the opponent to 60 points or less Opp. Scores Less Than 50 9-0 Won 13 SDSU is 62-3 in last 65 in this category (losses; at UW, 12-7.14; vs., Wyo., 3-14-15; Little Rock, 11-21-15) Opp. Scores Between 60-69 29-7 Won 4 SDSU is 12.1 in last 13 games; 84-29 in the category since the start of 2010-11. Opp. Scores Between 60-69 29-7 Won 4 SDSU is 12.1 in last 13 games; 84-29 in the category since the start of 2010-11. Opp. Scores Between 70-79 15-9 Lost 1 SDSU is 3-15 ince the beginning of the 2010-11 season in this category. Opp. Scores Between 80-89 1-10 Lost 4 SDSU is 19-3 in last 27 lin the start opry. Opp. Scores Between 90-99 0-3 Lost 3 SDSU is 19-3 in last 22 and 76-51 in its last 127 in the black uniforms; Last warn at home: vs. UNLY (2-22-20) Wearing Alternate Black 33-20 Won 4 SDSU is 19-3 in last 22 and 76-51 in its last 127 in the black uniforms; Last warn at home: vs. UNLY (2-22-20) Wearing Red 2-0 Won 3 Aztecs are 17-5 in their is last 127 in the black uniforms; Last warn at home: vs. UNLY (2-22-20) Wearing Retro White 1-0 58-11 Won 1 29-22 in last 31 is last 42 when wearing red since the start of 2010-11; Last warn: vs. Nevada (1-18-20) Wearing Retro White 3-10 </td <td>51.0</td> <td>с I Т (о</td>	51.0	с I Т (о
Opp. Scores Less Than 509-0Won 13SDSU is 62-3 in last 65 in this category (losses: at UW, 12-7-14; vs. Wyo., 3-14-15; Little Rock, 11-21-15)Opp. Scores Between 60-6929-7Won 9SDSU is 43-2 in its last 45 games; and 83-10 in last 93 games; in this category; 73-2 in last 75 home gamesOpp. Scores Between 70-7915-9Lost 1SDSU is 13-13 in its last 61 games; Ma-29 in the category yince the start of 2010-11.Opp. Scores Between 70-7915-9Lost 1SDSU is 3-13 in its last 61 games; Ma-29 in the category winning at TCU (3-3-12)Opp. Scores Between 70-790-3Lost 3SDSU is 3-15 since the beginning of the 2010-11 season in this category.Opp. Scores Between 70-790-3Lost 3SDSU is 3-15 since the beginning of the 2010-11 season in this category.Opp. Scores Between 70-790-3Lost 3SDSU is 19-2 in last 122 and 76-51 in its last 102 winning at TCU (3-3-12)Opp. Scores Between 70-790-3Lost 9The Aztecs are 0-3 in this category since the 1999-2000 season.Wearing Black33-20Won 4SDSU is 19-3 in last 22 and 76-51 in its last 127 in the black uniforms; Lost worn at home: vs. UNLV (2-22-20)Wearing Alternate Black (Red Writing)13-1Won 3Aztecs are 1-5-in their last 22 when wearing red ince the start of 2010-11; Lost worn: vs. Newood (1-18-20)Wearing Ref2-0Won 129-2 in last 31; Last wore on the road at Fresno State (2-20-21); Last meutral: vs. Syracuse (3-19-21); 15-game win streak snapped vs. LWearing Refro White3-1Won 2Won 8. 2/3 Kansas in 2015-16; vs. Alaboma State, Wyoming, Air Force in 2016-17; vs. Georgia and California,	51-2 V	p. Scores Less Than 60
Opp. Scores Between 50-591-043.2Won 9SDSU is 43-2 in its last 45 games and 83-10 in last 93 games in this category; 73-2 in last 75 home gamesOpp. Scores Between 70-7915-9LostSDSU is 12-1 in last 13 games; 84-2 in its category since the start of 2010-11.Opp. Scores Between 80-891-10Lost 4SDSU is 3-15 since the beginning of the 2010-11 season in this category.Opp. Scores Between 90-990-3Lost 3SDSU si 3-15 since the beginning of the 2010-11 season in this category.Opp. Scores Between 90-990-3Lost 3SDSU si 3-15 since the beginning of the 2010-11 season in this category.Opp. Scores 100+Lost 9The Aztecs are 0-3 in this category since the 1999-2000 season.Wearing Black33-20Won 4SDSU is 19-3 in last 22 and 76-51 in its last 127 in the black uniforms; Last worn at home: vs. UNLV (2:22-20)Wearing Ref2-0Won 3Aztecs are 17-5 in their last 22 when wearing red since the start of 2010-11; Last worn: vs. Nevada (1-18-20)Wearing Ref2-0Won 3Aztecs are 17-5 in their last 22 when wearing red since the start of 2010-11; Last worn: vs. Nevada (1-18-20)Wearing Refro White1-058-11Won 129-2 in lost 3; Last wree on the road at reaso State (2:20-21); Last neutral: vs. Syncuse (3-19-21); 15-game win streak snapped vs. LWearing Refro White3-1Won 2Wore vs. USD and vs. No. 2/3 Kansas in 2015-16; vs. Alabama State, Wyoming, Air Force in 2016-17; vs. Georgia and California, USU, CWearing Retro White Shorts7-0Won 7Debuted vs. Colorado State (1-4-21)Wearing Retro White Shorts7-0 <td>9-0 W</td> <td>n Scores Less Than 50</td>	9-0 W	n Scores Less Than 50
Opp. Scores Between 60-69 29-7 Won 4 SDSU is 12-1 in last 13 games; 84-29 in the category since the start of 2010-11. Opp. Scores Between 70-79 15-9 Lost 1 SDSU is 31-3 in its lost 61 games when allowing between 70-79 points Opp. Scores Between 80-89 1-10 Lost 4 SDSU is 3-15 since the beginning of the 2010-11 season in this category. Opp. Scores Between 90-99 0-3 Lost 3 SDSU sonpped a 24-game losing streak in the category by winning at TCU (3-3-12) Opp. Scores Between 90-99 0-3 Lost 3 SDSU is 19-3 in last 22 and 76-51 in its last 127 in the black uniforms; Last worn at home: vs. UNLV (2-22-20) Wearing Black 33-20 Won 4 SDSU is 19-3 in last 22 and 76-51 in its last 127 in the black uniforms; Last worn at home: vs. UNLV (2-22-20) Wearing Red 2-0 Won 3 Aztecs are 17-5 in their last 22 when wearing red since the start of 2010-11; Last worn: vs. Nevada (1-18-20) Wearing Ref 2-0 Won 3 Aztecs are 17-5 in their last 22 when wearing red since the start of 2010-11; Last worn: vs. Nevada (1-18-20) Wearing Ref 3-1 Won 1 29-2 in last 31; Last wore on the road at Freson State (2-20-21); Last neutral: vs. Syracuse (3-19-21); J.5-game win streak snapped vs. L Wearing Retro White 3-1 Won 2 Wore vs. USD and vs. No. 2/3 Kanasa in 2015-16; vs. Alabama State, Wyoming, Air Force		
Opp. Scores Between 70-79 15-9 Lost 1 SDSU is 31-30 in its last 61 games when allowing between 70-79 points Opp. Scores Between 80-89 1-10 Lost 4 SDSU is 3-15 since the beginning of the 2010-11 season in this category. Opp. Scores Botween 90-99 0-3 Lost 3 SDSU soupped a 24-game losing streak in the category by winning at TCU (3-3-12) Opp. Scores 100+ Lost 9 The Aztecs are 0-3 in this category since the 1999-2000 season. Wearing Black 33-20 Won 4 SDSU is 19-3 in last 22 and 76-51 in its last 127 in the black uniforms; Last worn at home: vs. UNLV (2-22-20) Wearing Ref 33-20 Won 4 SDSU is 19-3 in last 22 and 76-51 in its last 127 in the black uniforms; Last worn at home: vs. UNLV (2-22-20) Wearing Ref 13-1 Won 3 Worn of Son Diego, vs. Creighton, at CSU, at USU, at WYO, at Fresso State, at UNUX at MAX at Boise State, vs. UNUX at NEV, at AS Wearing Retro White 1-0 58-11 Won 1 24-9; In last 31; Last wore on the road at Fresso State (2-20-21); Last worn: vs. Nevada (1-18-20) Wearing Camouflage Lost 1 SDSU lost 10 vs. No. 2/3 Kanasa in 2015-16; vs. Alabama State, Wyoming, Air Force in 2016-17; vs. Georgia and California, USU, C Wearing Retro White 3-1 Won 2 Uor vs. USD and vs. No. 2/3 Kanasa in 2015-16; vs. Alabama State, Wyoming, Air Force in 2016-17; vs. Georg		
Opp. Scores Between 90-99 0-3 Lost 3 SDSU snapped a 24-game losing streak in the category by winning at TCU (3-3-12) Opp. Scores 100+ Lost 9 The Aztecs are 0-3 in this category since the 1999-2000 season. Wearing Black 33-20 Won 4 SDSU is 19-3 in last 22 and 76-51 in its last 127 in the black uniforms; Last worn at home: vs. UNLV (2-22-20) Wearing Alternate Black (Red Writing) 13-1 Won 3 Worn at San Diego, vs. Creighton, at CSU, at USU, at WYO, at Fresno State, at UNLV, at UNM, at AFA at Boise State, vs. UNLV, at NEV, at AS Wearing Red 2-0 Won 3 Aztecs are 17-5 in their last 22 when wearing red since the start of 2010-11; Last worn: vs. Nevada (1-18-20) Wearing Retro White 1-0 58-11 Won 1 29-2 in last 31; Last wore on the road at Fresno State (2-20-21); Last neutral: vs. Syracuse (3-19-21); 15-game win streak snapped vs. L	15-9	
Opp. Scores 100+ Lost 9 The Aztecs are 0-3 in this category since the 1999-2000 season. Wearing Block 33-20 Won 4 SDSU is 19-3 in last 22 and 76-51 in its last 127 in the black uniforms; Last worn at home: vs. UNLV (2-22-20) Wearing Alternate Black (Red Writing) 13-1 Won 3 Worn at San Diego, vs. Creighton, at CSU, at USU, at WYO, at Fresno State, at UNLV, at UNM, at AFA at Boise State, vs. UNLV, at NEV, at AS Wearing Red 2-0 Won 3 Aztecs are 17-5 in their last 22 when wearing red since the start of 2010-11; Last worn: vs. Nevada (1-18-20) Wearing Retro White 1-0 58-11 Won 1 29-2 in last 31; Last wore on the road at Fresno State (2-20-21); Last neutral: vs. Syracuse (3-19-21); 15-game win streak snapped vs. L Wearing Retro White 3-1 Won 2 Wore vs. USD and vs. No. 2/3 Kansas in 2015-16; vs. Alabama State, Wyoming, Air Force in 2016-17; vs. Georgia and California, USU, C Wearing Retro White Shorts 7-0 Won 7 Debuted vs. Colorado State (1-4-21) Wearing Pewter Gray Won 2 Uniforms made its debut vs. USD (12-15-12); Also worn against UNLV (1-16-13), FS (2-9-13), BSU (3-13-13) Wearing Pewter Gray Won 7 Mode its debut vs. USD (12-15-12); Also worn against UNLV (1-16-13), FS (2-9-13), BSU (3-13-13) Wearing Pewter Gray Won 7		
Wearing Black 33-20 Won 4 SDSU is 19-3 in last 22 and 76-51 in its last 127 in the black uniforms; Last worn at home: vs. UNLV (2-22-20) Wearing Alternate Black (Red Writing) 13-1 Won 3 Worn at San Diego, vs. Creighton, at CSU, at USU, at WYO, at Fresno State, at UNLV, at UNM, at AFA at Boise State, vs. UNLV, at NEV, at AS Wearing Red 2-0 Won 3 Aztecs are 17-5 in their last 22 when wearing red since the start of 2010-11; Last worn: vs. Nevada (1-18-20) Wearing White 1-0 58-11 Won 1 29-2 in their last 32; Last wore on the road at Fresno State (2-20-21); Last neutral: vs. Syracuse (3-19-21); 15-game win streak snapped vs. L Wearing Retro White 3-1 Won 2 Wore vs. USD and vs. No. 2/3 Kansas in 2015-16; vs. Alabama State, Wyoming, Air Force in 2016-17; vs. Georgia and California, USU, C Wearing Retro White Shorts 7-0 Won 7 Debuted vs. Colorado State (1-4-21) Wearing Pewter Gray Won 2 Uniforms made its debut vs. USD (12-15-12); Also worn against UNLV (1-16-13), FS (2-9-13), BSU (3-13-13) Wearing Turquoise 4-0 Won 7 Made its debut vs. Bakersfield (11-20-14); Also vs. SD Christian (11-18-15), vs. Savannah St. (11-28-16), vs. McNeese (11-17-17), Jack Tennessee State (11-25-19), UC Irvine (11-27-20) On Monday 4-1 Won 3 Aztecs are 16-3 on Monday since the beginning of 2010-11. Last loss: vs. (1/1) Duke (11-19-18)		
Wearing Alternate Black (Red Writing) 13-1 Won 3 Worn at San Diego, vs. Creighton, at CSU, at USU, at WYO, at Fresno State, at UNLY, at UNM, at AFA at Boise State, vs. UNLY, at NEV, at AS Wearing Red 2-0 Won 3 Aztecs are 17-5 in their last 22 when wearing red since the start of 2010-11; Last worn: vs. Nevada (1-18-20) Wearing White 1-0 58-11 Won 1 29-2 in last 31; Last wore on the road at Fresno State (2-20-21); Last neutral: vs. Syracuse (3-19-21); 15-game win streak snapped vs. L Wearing Retro White 3-1 Won 2 Wore vs. USD and vs. No. 2/3 Kansas in 2015-16; vs. Alabama State, Wyoming, Air Force in 2016-17; vs. Georgia and California, USU, C Wearing Retro White Shorts 7-0 Won 7 Debuted vs. Colorado State (1-4-21) Wearing Camouflage Lost 1 SDSU lost to No. 9/9 Syracuse (11-11-12) Wearing Turquoise 4-0 Won 7 Made its debut vs. USD (12-15-12); Also worn against UNLV (1-16-13), FS (2-9-13), BSU (3-13-13) Wearing Turquoise 4-0 Won 7 Made its debut vs. Bakersfield (11-20-14); Also vs. SD Christian (11-18-15), vs. Savannah St. (11-28-16), vs. McNeese (11-17-17), Jack Tennessee State (11-25-19), UC Irvine (11-27-20) On Monday 4-1 Won 3 Aztecs are 16-3 on Monday since the beginning of 2010-11. Last loss: vs. (1/1) Duke (11-19-18) On Tuesday 1-0 7-5 <td< td=""><td></td><td>p. Scores 100+</td></td<>		p. Scores 100+
Wearing Red 2-0 Won 3 Azters are 17-5 in their lost 22 when wearing red since the start of 2010-11; Last worn: vs. Nevada (1-18-20) Wearing White 1-0 58-11 Won 1 29-2 in last 31; Last wore on the road at Fresno State (2-20-21); Last neutral: vs. Syracuse (3-19-21); 15-game win streak snapped vs. L Wearing Retro White 3-1 Won 2 Wore vs. USD and vs. No. 2/3 Kansos in 2015-16; vs. Alabama State, Wyoming, Air Force in 2016-17; vs. Georgia and California, USU, C Wearing Retro White Shorts 7-0 Won 7 Debuted vs. Colorado State (1-4-21) Wearing Retro Gray Lost 1 SDSU lost to No. 9/9 Syracuse (11-11-12) Wearing Pewter Gray Won 2 Uniforms made its debut vs. USD (12-15-12); Also worn against UNLV (1-16-13), FS (2-9-13), BSU (3-13-13) Wearing Turquoise 4-0 Won 7 Made its debut vs. USD (12-15-12); Also worn against UNLV (1-16-13), FS (2-9-13), BSU (3-13-13) Wearing Turquoise 4-0 Won 7 Made its debut vs. USD (12-15-12); Also worn against UNLV (1-16-13), FS (2-9-13), BSU (3-13-13) Wearing Turquoise 4-0 Won 7 Made its debut vs. Bakersfield (11-20-14); Also vs. SD Christian (11-18-15), vs. Savannah St. (11-28-16), vs. McNeese (11-17-17), Jack Tennessee State (11-25-19), UC Irvine (11-27-20) On Monday 1-0 7/-5 Won 7 SDSU is 49-12 in its last 61 games played	33-20 V	aring Black
Wearing White 1-0 58-11 Won 1 29-2 in last 31; Last wore on the road at Freino State (2-20-21); Last neutral: vs. Syracuse (3-19-21); 15-game win streak snapped vs. L Wearing Retro White 3-1 Won 2 Wore vs. USD and vs. No. 2/3 Kansas in 2015-16; vs. Alabama State, Wyoming, Air Force in 2016-17; vs. Georgia and California, USU, C Wearing Retro White Shorts 7-0 Won 7 Debuted vs. Colorado State (1-4-21) Wearing Retro White Shorts 7-0 Won 2 Uniforms mode its debut vs. USD (12-15-12); Also worn against UNLV (1-16-13), FS (2-9-13), BSU (3-13-13) Wearing Pewter Gray Won 2 Uniforms mode its debut vs. USD (12-15-12); Also worn against UNLV (1-16-13), FS (2-9-13), BSU (3-13-13) Wearing Turquoise 4-0 Won 7 Made its debut vs. Bok ersfield (11-20-14); Also vs. SD Christian (11-18-15), vs. Savannah St. (11-28-16), vs. McNeese (11-17-17), Jack Tennessee State (11-25-19), UC Irvine (11-27-20) On Monday 4-1 Won 3 Aztecs are 16-3 on Monday since the beginning of 2010-11. Last loss: vs. (1/1) Duke (11-19-18) On Tuesday 1-0 17-5 Won 7 SDSU is 34-9:12 in its last 61 games played on Tuesday. Last loss: at Utah State (2-26-19) On Mednesday 18-5 Won 11 SDSU is 33-9 in last 42 and 63-17 in its last 80 games played on Wednesday On Thursday 13-2 Won 4	13-1 V	Wearing Alternate Black (Red Writing)
Wearing Retro White 3-1 Won 2 Wore vs. USD and vs. No. 2/3 Kansas in 2015-16; vs. Alabama State, Wyoming, Air Force in 2016-17; vs. Georgia and California, USU, C Wearing Retro White Shorts 7-0 Won 7 Debuted vs. Colorado State (1-4-21) Wearing Camouflage Lost 1 SDSU lost to No. 9/9 Syracuse (11-11-12) Wearing Pewter Gray Won 2 Uniforms made its debut vs. USD (12-15-12); Also worn against UNLV (1-16-13), FS (2-9-13), BSU (3-13-13) Wearing Turquoise 4-0 Won 7 Made its debut vs. BAckersfield (11-20-14); Also vs. SD Christian (11-18-15), vs. Savannah St. (11-28-16), vs. McNeese (11-17-17), Jack Tennessee State (11-25-19), UC Irvine (11-27-20) On Monday 4-1 Won 3 Aztecs are 16-3 on Monday since the beginning of 2010-11. Last loss: vs. (1/1) Duke (11-19-18) On Tuesday 1-0 17-5 Won 7 SDSU is 49-12 in its last 61 games played on Tuesday. Last loss: vs. (1/1) Duke (11-19-18) On Wednesday 18-5 Won 11 SDSU is 33-9 in last 42 and 63-17 in its last 80 games played on Wednesday On Thursday 13-2 Won 4 Aztecs played just 37 Thursday games since the start of the 2010-11 season.		
Wearing Retro White Shorts 7-0 Won 7 Debuted vs. Colorado State (1-4-21) Wearing Camouflage Lost 1 SDSU lost to No. 9/9 Syracuse (11-11-12) Wearing Pewter Gray Won 2 Uniforms made its debut vs. USD (12-15-12); Also worn against UNLY (1-16-13), FS (2-9-13), BSU (3-13-13) Wearing Turquoise 4-0 Won 7 Mode its debut vs. Bakersfield (11-20-14); Also vs. SD Christian (11-18-15), vs. Savannah St. (11-28-16), vs. McNeese (11-17-17), Jack Tennessee State (11-25-19), UC Irvine (11-27-20) On Monday 4-1 Won 3 Aztecs are 16-3 on Monday since the beginning of 2010-11. Last loss: vs. (1/1) Duke (11-19-18) On Tuesday 1-0 17-5 Won 7 SDSU is 49-12 in its last 61 games played on Tuesday. Last loss: at Utah State (2-26-19) On Wednesday 18-5 Won 11 SDSU is 33-9 in last 42 and 63-17 in its last 80 games played on Wednesday On Thursday 13-2 Won 4 Aztecs played just 37 Thursday games since the start of the 2010-11 season.		
Wearing Camouflage Lost 1 SDSU lost to No. 9/9 Syracuse (11-11-12) Wearing Pewter Gray Won 2 Uniforms made its debut vs. USD (12-15-12); Also worn against UNLV (1-16-13), FS (2-9-13), BSU (3-13-13) Wearing Turquoise 4-0 Won 7 Mode its debut vs. Bakersfield (11-20-14); Also vs. SD Christian (11-18-15), vs. Savannah St. (11-28-16), vs. McNeese (11-17-17), Jack Tennessee State (11-25-19), UC Irvine (11-27-20) On Monday 4-1 Won 3 Aztecs are 16-3 on Monday since the beginning of 2010-11. Last loss: vs. (1/1) Duke (11-19-18) On Tuesday 1-0 17-5 Won 7 SDSU is 33-9 in last 42 and 63-17 in its last 80 games played on Wednesday On Hunsday 13-2 Won 4 Aztecs played just 37 Thursday games since the start of the 2010-11 season.		
Wearing Pewter Gray Won 2 Uniforms made its debut vs. USD (12-15-12); Also worn against UNLV (1-16-13), FS (2-9-13), BSU (3-13-13) Wearing Turquoise 4-0 Won 7 Made its debut vs. Bakersfield (11-20-14); Also vs. SD Christian (11-18-15), vs. Savannah St. (11-28-16), vs. McNeese (11-17-17), Jack Tennessee State (11-25-19), UC Irvine (11-27-20) On Monday 4-1 Won 3 Aztecs are 16-3 on Monday since the beginning of 2010-11. Last loss: vs. (1/1) Duke (11-19-18) On Tuesday 1-0 17-5 Won 7 SDSU is 49-12 in its last 61 games played on Tuesday. Last loss: at Utah State (2-26-19) On Wednesday 18-5 Won 11 SDSU is 33-9 in last 42 and 63-17 in its last 80 games played on Wednesday On Thursday 13-2 Won 4 Aztecs played just 37 Thursday games since the start of the 2010-11 season.		
Wearing Turquoise 4-0 Won 7 Made its debut vs. Bakersfield (11-20-14); Also vs. SD Christian (11-18-15), vs. Savannah St. (11-28-16), vs. McNeese (11-17-17), Jack Tennessee State (11-25-19), UC Irvine (11-27-20) On Monday 4-1 Won 3 Aztecs are 16-3 on Monday since the beginning of 2010-11. Last loss: vs. (1/1) Duke (11-19-18) On Tuesday 1-0 17-5 Won 7 SDSU is 49-12 in its last 61 games played on Tuesday. Last loss: at Utah State (2-26-19) On Wednesday 18-5 Won 11 SDSU is 33-9 in last 42 and 63-17 in its last 80 games played on Wednesday On Thursday 13-2 Won 4 Aztecs played just 37 Thursday games since the start of the 2010-11 season.		
Image: Constraint of the second sec		
On Tuesday 1-0 17-5 Won 7 SDSU is 49-12 in its last 61 games played on Tuesday. Last loss: at Utah State (2-26-19) On Wednesday 18-5 Won 11 SDSU is 33-9 in last 42 and 63-17 in its last 80 games played on Wednesday On Thursday 13-2 Won 4 Aztecs played just 37 Thursday games since the start of the 2010-11 season.		
On Tuesday 1-0 17-5 Won 7 SDSU is 49-12 in its last 61 games played on Tuesday. Last loss: at Utah State (2-26-19) On Wednesday 18-5 Won 11 SDSU is 33-9 in last 42 and 63-17 in its last 80 games played on Wednesday On Thursday 13-2 Won 4 Aztecs played just 37 Thursday games since the start of the 2010-11 season.	A_1 1	Monday
On Wednesday 18-5 Won 11 SDSU is 33-9 in last 42 and 63-17 in its last 80 games played on Wednesday On Thursday 13-2 Won 4 Aztecs played just 37 Thursday games since the start of the 2010-11 season.		
On Thursday 13-2 Won 4 Aztecs played just 37 Thursday games since the start of the 2010-11 season.		
		Friday
On Saturday 28-15 Won 4 SDSU is 82-39 in its last 121 games played on Saturday. Seven-game win streak snapped vs. UNLV (2-22-20)		
On Sunday 6-1 Won 6 The Azters have played only 27 Sunday games since the beginning of the 2010-11 campaign (19-8)	<u> </u>	Sunday
In November 1-0 21-4 Won 12 SDSU is 55-13 in November since the beginning of the 2010-11 campaign	1-0 21-4 W	November
In December 1-0 21-4 Woll 12 3030 is 53-13 in revenuer since ine beginning of the 2010-11 companying in the 2010-11 compan		
In January 24-10 Won 4 SDSU is 52-17 in last 69 and 68-21 in last 89 January games		
In February 24-5 Won 8 SDSU is 51-18 in its last 69 games played during the month		February
In March 13-6 Lost 1 The Aztecs are 59-23 in their last 82 March games	13-6	March