# IEGO STATE BASKETB

15 NCAA Tournament Appearances (8 times in last 12 years) • Record 14-Time Mountain West Conference Champion

Contacts: Mike May, Senior Associate AD of Communications and Media Relations (e-mail: mmay@sdsu.edu) • Richard Stern, Assistant Media Relations Director (e-mail: rstern@sdsu.edu)

#### LIVE COVERAGE

#### TV/Stream: CBS Sports Network

Rich Waltz (play-by-play) Bob Wenzel (analyst) Amanda Guerra (sidelines)



Jason Lewis (producer)

Aztec Radio Network: 101.5 KGB | XTRA 1360 | XM (Channel 382) | SiriusXMApp (Channel 972)

(pregame starts at 6 p.m. PT) Ted Letiner (play-by-play) Jon Schaeffer (pre-half-post)





Live Stats: GoAztecs.com

#### SCHEDULE / RESULTS

#### Record: 10-3 | Home: 7-0, Away: 1-2, Neutral: 2-1 MW Record: 2-0 | Home: 1-0, Away: 1-0

IATAA L	vecoi a	. Z-U	nome. 1-0, Away. 1-0	
<u>Date</u>	SDSU	Орр.	Opponent (TV/Stream)	Time/Results
<u>N.9</u>	rv/		UC RIVERSIDE (YurView)	W, 66-53
<u>N.12</u>	rv/	rv/	at Brigham Young (BYUtv)	L, 60-66
N.18			ARIZONA STATE (CBSSN)	W, 65-63
N.20			UT ARLINGTON (YurView)	W, 68-62
N.25			^vs. Georgetown (ESPN2)	W, 73-56
N.26		24/25	^vs. Southern California (ESPN2)	L, 43-58
N.30			LONG BEACH STATE (Stadium)	W, 72-47
D.4		24/24	at Michigan (CBS)	L, 58-72
D.8			CAL STATE FULLERTON (YurView)	
D.17			#vs. Saint Mary's (FloSports)	
D.22			UC SAN DIEGO (Stadium)	W, 78-57
D.28			SAN DIEGO CHRISTIAN (YurView)	Canceled
<u>J.1</u>			*at UNLV (CBS)	W, 66-55
<u>J.5</u>			*FRESNO STATE (FS1)	
<u>J.8</u>		20/19	*COLORADO STATE (CBS)	
			*at Wyoming (CBSSN)	
			*at New Mexico (CBSSN)	
J.22	rv/rv	/rv	*BOISE STATE (CBSSN)	6:30 p.m. PT
J.24			*UNLV (CBSSN)	6 p.m. PT
<u>J.26</u>			*at Utah State (FS1)	8:30 p.m. MT
<u>J.31</u>			*NEW MEXICO (FS1)	7 p.m. PT
F.4			*at Colorado State (FS1)	
<u>F.9</u>			*at San Jose State (CBSSN)	8 p.m. PT
<u>F.12</u>			*AIR FORCE (CBSSN)	
<u>F.15</u>			*UTAH STATE (CBSSN)	
<u>F.19</u>			*at Fresno State (CBSSN)	7 p.m. PT
F.22			*at Boise State (CBSSN)	8 p.m. MT
F.25			*SAN JOSE STATE (FS1)	8 p.m. PT
M.1			*TBD (CBSSN)	7:30 p.m. PT
M.5			*at Nevada (CBSSN)	7:30 p.m. PT
M.9			+MWT First Round (MWN)	
M.10			+MWT Quarterfinal (CBSSN)	
M.11			+MWT Semifinal (CBSSN)	TBA
			room et	

- Paycom Wooden Legacy (Anaheim, Calif.).

# - Jerry Colangelo Classic (Phoenix, Ariz.).

M.12

Mountain West Game. + - MW Tournament (Thomas & Mack Center, Las Veaas Nev.)

+MWT Championship (CBS)

#### GAME 14

### No. -/rv BOISE STATE BRONCOS (14-4, 5-0 MW) at No. rv/rv SAN DIEGO STATE AZTECS (10-3, 2-0 MW)

Sat., Jan. 22 • 6:35 p.m. PT/possible 5 mintue slide • Steve Fisher Court at Viejas Arena • San Diego, Calif.



#### **SAN DIEGO STATE**

Head Coach: Brian Dutcher Career Record: 106-34 (5th season) Record at San Diego State: Same Record vs. Boise State: 7-2



#### BOISE STATE

SERIES INFORMATION

Home (Vieigs Areng).....

Away (ExtraMile Arena) .. Neutral (Thomas & Mack Center)...

vs. Top 25 Boise State Team.....

MWC Era

**Head Coach:** Leon Rice Career Record: 231-141 (12th season) Record at Boise State: Same Record vs. SDSU: 7-16

Series: San Diego State leads, 17-7 / SDSU won 6 strt.

SDSU as Top 25 Team....10-1 (H: 5-1, A: 3-0, N: 2-0)

**Dutcher vs. Boise State...7-2** (H: 5-0, A: 1-2, N: 1-0)

... San Diego State leads. 16-7

#### **OFF THE TOP** (through games of Thursday, Jan. 20)

- San Diego State hits the hardwood for the first time in two weeks on Saturday for a showdown between two of the three undefeated league teams in the Mountain West Conference when the Aztecs (10-3, 2-0 MW) play host to Boise State (14-4;
- Viejas Arena opened prior to the 1997-98 season and has become one of the great homecourt advantages in all of college basketball. The program owns a 299-87 mark in the building and will go for its 300th victory on Saturday.
- Since Jan. 1, 2019, the Aztecs are 43-4 at home (91.5 percent), the nation's 10thbest record during that span.
- San Diego State has won a season-high five consecutive games with its last loss coming on Dec. 4 (undefeated in the last 49 days).
- Since Dec. 4, San Diego State leads the nation in fewest points allowed (54.0), opponent field goal percentage (34.5) and opponent effective field goal percentage (40.3).
- Saturday begins a stretch of three games in five days for the Aztecs. SDSU will host UNLY on Monday and play at Utah State on Wednesday. Beginning Saturday, SDSU will play as many games in the next five days as it has in the previous 35 days.
- SDSU has a number of win streaks on the line Saturday. Among them:
  - 5-game overall win streak (tied for the 20th-longest active streak nationally; tied for 2nd longest active in the Mountain West)
  - 16-game homecourt win streak (7th-longest active streak nationally; tied for 5th longest in school history)
  - 13-game Mountain West Conference win streak (2nd-longest streak in school history; SDSU record and MW record is 15 games)
  - 16-game win streak against Mountain West Conference opponents (includes three victories in the 2021 league tournament)
  - 6-game win streak against Boise State (longest win streak by either side in the 24-game series)
- San Diego State and Boise State are meeting for the 25th time in program history, with the Aztecs owning a 17-7 series lead. SDSU has won the last six games played between the teams, by an average margin of 11.7 points. The Aztecs have won the most recent meeting with every team in the Mountain West Conference.
- The Aztecs have held the Broncos to under 40 percent field goal shooting in each of the last three meetings. SDSU is 49-2 the last 51 times it has held its opponent to 40 percent or less from the floor.
- Once again this season San Diego State ranks among the nation's best in defense. The Aztecs are 5th in scoring defense (57.5), 2nd in effective field goal percentage (42.1), 6th in field goal percentage defense (37.2) and 12th in three-point field goal percentage defense (27.4). In addition, the Aztecs are 6th in Kenpom adjusted defensive efficiency (88.6).
- Through Wednesday, a Division I team had held its opponent to less than 30 percent from the field 38 times this year (since Jan. 1). San Diego State has done it twice (in both of its January games).
- In its last game, San Diego State snapped the nation's third-longest active win streak by defeating No. 20/19 Colorado State, 79-49. Saturday, the Aztecs face a Boise State team that has won 11 consecutive games, currently the third longest active streak in Division I.
- San Diego State has held consecutive opponents at UNLV and vs. No. 20/19 Colorado State to less than 30 percent field goal shooting. It is the first time the Aztecs have ever held consecutive Mountain West opponents below the 30 percent threshold and it is the first time it

#### **BEST OF THE BEST**

Below is a look at the best record since the start of the 2019-20 campaign.

Rk.	Team	W	L	Pct.
1.	Gonzaga	76	5	.938
2.	Baylor	70	8	.897
3.	San Diego State	63	10	.863
4.	Houston	67	14	.827
5.	Kansas	64	14	.821
6.	Belmont	66	15	.815
7.	Liberty	66	16	.805
8.	Stephen F. Austin	55	14	.797
9.	Loyola	61	18	.772
10.	New Mexico State	52	16	.765

#### SDSU-BOISE NUMBERS

Here is a look at numbers between San Diego State-Boise State during the Aztecs 6-game win streak.

Statistic	San Diego St	tate	Boise
Scoring	7	4.5	62.8
Field Goal Perc	entage 4	7.8	40.2
3-Point FG Per	centage 3	6.4	31.6
Free Throws Pe	rcentage 7	8.5	69.3
Rebounds	3	4.3	30.8
Turnovers Per	Game 1	1.7	14.3

#### **WIN STREAK NUMBERS**

Below is a look at San Diego State's numbers during its current five-game win streak (since Dec. 8).

Statistic	San Dieg	o State	Opponent
Scoring		69.6	54.0
Field Goal Perd	entage	44.7	34.5
3-Point FG Per	centage	44.3	27.7
Effective Field	Goal Pct.	50.7	40.3
Rebounds		38.8	30.8
Turnovers Per	Game	12.8	15.4

Red indicates San Diego State leads the nation in that category since Dec. 8.

## San Diego State Aztecs: 2021-22 Record: 10-3 (H: 7-0; A: 1-2; N: 2-1) 2-0 MW 14-Time MW Champions, 13 Postseason Berths in Last 15 Years

- SDSU has won at least 19 games in 16 straight seasons SDSU has advanced to the postseason in 13 of the last 15 seasons in which a champions was crowned (2006 NCAA, 2007-09 NIT, 2010-15 NCAA, 2016 NIT, 2018 NCAA, 2021 NCAA).
- SDSU has won 61 of last 64 gms. when leading at the half.
- SDSU has won its last 62 of 64 when having a higher FG pct. SDSU is 8th nationally in winning percentage (.756) since the

3FG FG

beginning of the 2009-10 season.

- Since its founding in 1999, no men's basketball program has won more Mountain West championships (regular-season and tournament) than San Diego State's 14.
- Since 2006, SDSU's 12 appearances in its conference championship game are the second most in Division I.
- SDSU's 17 MW wins in 2019-20 are the most in MW history.

Keshad Johnson Forward, 6-7, 210, Jr.-2L Oakland, Calif. (San Leandro HS)

PPG 3FG RPG ΔPG FG FT 2021-22 4.6 1.2 .556 1-12 6.9 576 MW 10.0 7.0 0.5 7-12 0-2 Career Highs: Pts: 15, vs. Wyoming (1-30-21) | Rebs: 13, vs. San Jose State (2-8-21) | Asts: 4, vs. UC San Diego (12-22-21)

MW Player of the Week (Jan. 3)...Has started all 13 games this season, after 42 game coming off the bench... Plays his game above the rim... Had CH 15 pts. vs. Wyo. (1-30-21), 13 rebs. vs. SJSU (2-8-21) & 4 assts. vs. UCSD (12-22-21)... In his last 11 games is shooting .582 (32-of-55) to avg. 7.5 pts w/ 4.7 boards & 1.4 assists... Rebs. have jumped from 3.6 in the last two yrs. to 4.6 this year... Has played in 55 career games (47-8).

Adam Seiko

(SAY-coe) Guard, 6-3, 210 Sr.-3L Boston, Mass. (Sierra Canyon HS (Calif.))

RPG 2021-22 5.9 2.6 1.0 .435 .429 4-5 MW 2-2 40 7.0 30 1-2 0-1 Career Highs: Pts: 14, at Air Force (1-22-21) | Rebs: 5, 3x last vs. Boise State (2-25-21) | Asts: 5, 2x last vs. SJSU (2-8-21)

Competed for the Ugandan NT in AfroBasket 2021 this summer & avg 13.0 pts, 3.4 rebs, 2.5 assts.... 41 treys in his last 32 RS gms... 19 career gms. w/multiple treys (16-3)... Made 10 straight 3s from CSUF (12-8) to UCSD (12-22) ... Made a CH six FTs in comeback win vs. Pepperdine (12-6-20)... Only 53 TOs in 1,564 career mins. (1 TO every 29.5 minutes)... 76.8 pct. of career FGs are threes (76-of-99)... Has a career 1.57:1 A/TO ratio.

**Matt Bradley** 

Guard, 6-4, 220, Sr.-TR San Bernardino, Calif. (Wasatch Academy/Cal)

PPG RPG ΔPG FG 2021-22 424 321 158 49 2.1 800 21.5 7.0 0.0 .429 6-13 7-8 Career Highs: Pts: 29, vs. Colorado (2-13-21) | Rebs: 10, 3x, last at Ariz. St. (1-28-21) | Asts: 6, 4x, last vs. UC San Diego (12-22-21)

On Wooden, Naismith & Jerry West Award Watch Lists... MW Preseason Newcomer of the <u>Year</u>... Scored in double figures in 32 of his last 35 games... 1,494 pts. in 98 career gms (1-of 12 players nationally to score at least 1,290 pts in the previous 3 yrs)... In 2020-21, <u>was 1-of-5 plrs in DI to avg 18.0 ppg, while shooting at least .455 overall, .364 from</u> distance, a minimum of .821 from the line, and grabbing 4.6 rebounds per game.

Trey Pulliam

Guard, 6-3, 180, Sr.-2L

(pull-EE-yum)

2021-22 9.9 3.0 3.9 .404 .385 .677 20 20 20 1-4 Career Highs: Pts: 18, 3x, vs. Boise State (2-25-21) | Rebs: 7, vs CS Fullerton (12-8-21) | Asts: 8, 2x, last vs. Georgetown (11-25-21)

PPG RPG APG 2020-21 HM All-MW... Has a major college record of 62-10 in his two+ years as an Aztec. Has 13 double-digit scoring efforts in last 23 games after posting 2 in his first 49 games. Last 23 gms.: 10.1 ppg, 3.0 rpg, 4.0 apg, 1.7 spg... Hit GW runner as time expired to lift SDSU past Nev (1-9-21)... First SDSU GW shot at the buzzer since Jamaal Franklin (3-8-12)... 1-of-3 player in DI w/at least 62 wins and 206 assists since the start of 2019-20

Lamont Butler

Guard. 6-2. 200. So.-1L Moreno Valley, Calif. (Riverside Poly HS) 2021-22 9.9 2.6 2.1 .433 9-20 18-24 11.0 3.0 2-2 MW 6.0 4-12 1-3 Career Highs: Pts: 16, vs. Georgetown (11-25-21) | Rebs: 6 vs. Colorado State (1-8-22) | Asts: 6, vs. Wyoming (1-28-21)

CH 16 points vs. Georgetown (11-25)... One double-digit scoring gms. in first 15 gms; 8 in last 21 (7.4 ppg) last season... 16 assists in last 6 ams... Scored in 23 of last 24 ams... Scored 13 points, CH five steals and played 25 minutes in game at USU (1-16-21)... Only SDSU player in the last 25 seasons to post a 13-5 game off the bench... 1st Aztec in the last 26 yrs w/a perfect shooting night (6-of-6 FG & 3-of-3 3FG vs. Georgetown) w/ those minimums.

## Keith Dinwiddie Jr.

Bryan, Texas (Consolidated HS /Navarro College)

Guard. 6-0. 185. So.-SQ Los Angeles, Calif. (Fairfax Senior HS)

RPG APG FG 2021-22 320 303 35 09 N 9 3-4 2020-21 3.5 1.0 1.5 2-8 2-3 1-2 Career Highs: Pts: 13, at Air Force (1-22-21) | Rebs: 2, 3x, last vs. Saint Mary's (12-17-21) | Asts: 2, at Air Force (1-22-21)

Among all DI players, his 30.7 pts./40 min. was 5th (min. 40 mins.) in 2020-21... Has a 3 in 11-of-23 appearances & multiple 3s in 5 of those 11... In games in which he as hit a three SDSU is 5-2... 19-of-13 gms w/ double digit minutes this year compared to 2-of-7 last year.. A class of 2020's top-50 shooting guards nationally (#47) by Rivals.com... As a senior earned co-POY for both the All-City Open Division & All-CIF LA City Section.

Demarshay Johnson Jr.

Forward, 6-9, 210, Fr.-HL Richmond, Calif. (Salesian College Prep)

3FG 2021-22 Career Highs: Pts: - | Rebs: - | Asts:

FG

**RPG** APG A three-star recruit according to Rivals and 247Sports, who also had him rated as the No. 27 center in the nation... Went 101-12 in high school, including a 37-0 mark in Tri-County Athletic League (TCAL) play... Won three TCAL championships and back-to-back (2017-18 & 2018-19) CIF North Coast Section Division III titles... As a sophomore earned honorable mention All-TCAL distinction as Salesian went 31-1, including 10-0 in league play.

Cade Alger

(AL-jer like Alger Hiss) Forward, 6-9, 190, So-SQ Ripon, Calif. (Ripon Christian HS/Seattle U)

APG 3FG **RPG** FG 2021-22 0.0 0.3 0.0 0-3 0-2 MW 0.0 10 0.0 Career Highs: Pts: 6, vs. Wyoming (1-30-21) | Rebs: 2, at Air Force (1-24-21) | Asts:

Had 13 pts. in last 6 gms of 2021-22 ... Scored his first career points on a dunk and subsequent free throw at Air Force (1-22-21)... Non-scholarship forward who spent 2019-20 as a redshirt at Seattle U... As a HS sr. avgd. 18.0 pts, 13.2 rebs & 3.0 assists & finished with more than 1,000-career points... Named a first-team Front Row Preps All-Region and CalHiSports.com All-State performer as well as D5 Scholar AoY following sr. campaign.

Chad Baker-Mazara

Guard. 6-7. 190. So.-TR Santo Domingo, D.R. (SPIRE Academy/Duquesne)

APG FG 3FG FT **PPG** RPG 2021-22 17-19 6-20 5.2 1.8 0.6 .393 12.5 3.5 1.0 9-14 2-5 5-6 Career Highs: Pts: 23, at Fordham (1-27-21) | Rebs: 6, 2x, last vs. UC Riverside (11-9-21) | Asts: 2, 4x, last vs. Colorado State (1-8-22)

FG

0-1

In the last 3 games (3-0) is averaging 10.3 pts (12-of-20 FG - .600), 2.3 rebs, 1.3 assists, steals and blocks in an 16.3 mins per game... In games in which he has at least one 3-pts, SDSU is 5-1... Matched CH w/6 rebs vs. UCR (11-9-21) & two assists vs UCSD (12-22-21)... Last year was 1-of-15 players nationally to avg. 15.6 pts, 4.7 rebs, 1.9 assists, 1.6 steals &1.4 blocks per 40 min. played, 1-of-4 to return this season and the only underclassman.

Tahirou Diabate (tuh-HERO dee-ah-BOT-aye) Forward, 6-9, 225, Sr.-TR

Bamako, Mali (Teikyo Nagaoka HS/Portland)

0.0 3.0 0.0 0-4 Career Highs: Pts: 29, at Pepperdine (1-25-20) | Rebs: 11 vs. Santa Clara (2-15-18) | Asts: 2, 2x, last vs. Pacific (1-16-20)

PPG RPG ΔPG

1.7 2.2 0.0 6-20

2021-22

Has appeared in the scoring column in 93-of-102 career games and 72 of the last 77 games in which he's played... 1-of-3 active players who in a min. of 100 games has shot 54.3 percent from the field, 37.5 percent from the bonus distance and grabbed at least 400 rebs... His .543 career FG% is the second highest on the team among players who have multiple DI seasons... Did not compete in 2020-21 after opting out of the season.

Joshua Tomaić

(toe-MY-itch) Forward, 6-9, 230, Sr.-1L Lanzarote, Spain (Canarias Academy/Maryland)

2021-22 2.3 1.7 0.4 9-24 4-14 6-11 MW 0.0 0.0 0.0 Career Highs: Pts: 12, vs. San Jose State (2-8-21) | Rebs: 8 vs. Catholic Univ. (12-12-17) | Asts: 3, vs. UC Irvine (11-27-20)

SH 9 pts., 4 rebs. vs. UTA (11/20)... Last 14 gms. of 2020-21: 5.1 ppg, 26-of-45 FGs (57.7 pct.)... Had more points (128) and rebs. (93) last season than the three previous combined 83 & 71, respectivley... Had 17 assists last season (zero in 71 minutes in 2019-20)... Career 52.3 pct. FG shooter... Prior to missing a game with medical concerns, had played in 42 straight gms. (40 for SDSU), after playing in 60 of his first 95 gms. at Maryland.

Nathan Mensah (MEN-suh) Forward, 6-10, 230, Sr.-3L Labadi, Accra, Ghana (Findlay Prep (Nev.))

2021-22 7.8 78 0.7 .453 1-3 500 MW 5.0 5.0 0.5 3-16 4-8 Career Highs: Pts: 19, vs. UC San Diego (12-22-21) | Rebs: 15, at Arizona St. (12-10-20) | Asts: 4, vs. San Jose St. (3-2-19)

APG

APG

Has a block in CH 20 strt. ams (40 total blocks)... No. 3 on SDSU career blocks list (131)... Has won 58 of 73 career starts (.795)... When he shoots at least .500, SDSU is 44-11 (.800)... 2020-21 HM All-MW & All-Defensive Team... Recorded 5th double-double w/ CH 18 pts., 13 rebs. & CH 6 blks. vs. SMC (12-22-20)... Only SDSU player in last 25 yrs. to have a game with 18-13-6 in those categories... Multiple blocks in 9 of last 10 games

Aguek Arop Forward, 6-6, 220, Sr.-3L (ah-GWUK ah-ROPE)

Omaha, Neb. (Omaha South HS)

2021-22 4.5 4.0 0.5 .475 2-6 5-13 9.5 8.0 1.5 8-16 0-2 3-7 Career Highs: Pts: 14, at Air Force (1-22-21) | Rebs: 8, 2x, last vs. Colorado St. (1-8-22) | Asts: 3, 5x, last vs. Colorado St. (1-8-22)

Last 7 gms. played: 37 pts. (5.3 ppg), 15-34 (.441) FGs, 32 rebs (15 off.) in 107 mins... Has more or equal offensive to defensive boards in 56 of 83 career gms... Last season, averaged 12.0 pts. and 6.6 rebs. per 40 minutes played... 76-of-136 rebs since 2019-20 are on off. glass... Avg. 4.3 offensive rebounds per 40 minutes last season... Multiple offensive rebounds in 15 of the last 30 games he has played... Has a 7-foot wingspan.

5th year Head Coach / 106-34 • 23rd season at SDSU / 33rd seasons overall

Only first year coach in the country to guide his team to the NCAA Tournament in 2017-18 season

- At least 21 victories in each of his first 4 seasons as HC. A member of all of SDSU's record 14 MW championships Helped Michigan to 3 NCAA national championship game
- appearances including the program's first national title in 1989. His teams are 89-6 when owning a higher FG pct.
  - His teams are 69-5 when the opponent shoots 40 pct. or less from the floor.
  - His teams are 61-8 at home & 34-3 in its last 37 hm games.

Date         Opponent (Television/Stream)         Note           N.3         ST. KATHERINE (exhibition)         W, 65-44         » SDSU is 3-0 vs. the Firebirds and have won 28 consecutive exhibition contest           N.9         UC RIVERSIDE (YurView)         W, 66-53         » San Diego State is 12-0 all-time; 8-0 in four matchups in Viejas and have an average margin of victory of 21.3 points in those games           N.12         at Brigham Young (@Yulv)         L, 60-66         » The Aztecs defeated the Cougars 76-71 in its previous game in Provo (11/9/19), but after this loss are just 4-30 all time at BYU           N.18         ARIZONA STATE (@SSNI)         W, 65-63         » ASU leads the series 18-12, incl. 2-1 in the last three in Viejas; the Aztecs won at ASU last season (80-68) when the Sun Devils were ranked No. 23           N.20         UT ARLINGTON (YurView)         W, 68-62         » This was the first meeting between these programs; SDSU is 3-3 at home against Sun Belt Conference teams
N.9 UC RIVERSIDE (YwView) W, 66-53 » San Diego State is 12-0 all-time; 8-0 in four matchups in Viejas and have an average margin of victory of 21.3 points in those games  N.12 at Brigham Young (BYUIN) L, 60-66 » The Aztecs defeated the Cougars 76-71 in its previous game in Provo (11/9/19), but after this loss are just 4-30 all time at BYU  N.18 ARIZONA STATE (CBSSN) W, 65-63 » ASU leads the series 18-12, incl. 2-1 in the last three in Viejas; the Aztecs won at ASU last season (80-68) when the Sun Devils were ranked No. 23
N.12 at Brigham Young (BYUN) L, 60-66 » The Aztecs defeated the Cougars 76-71 in its previous game in Provo (11/9/19), but after this loss are just 4-30 all time at BYU  N.18 ARIZONA STATE (CBSSN) W, 65-63 » ASU leads the series 18-12, incl. 2-1 in the last three in Viejas; the Aztecs won at ASU last season (80-68) when the Sun Devils were ranked No. 23
N.18 ARIZONA STATE (GBSSN) W, 65-63 » ASU leads the series 18-12, incl. 2-1 in the last three in Viejas; the Aztecs won at ASU last season (80-68) when the Sun Devils were ranked No. 23
N.20 UT ARLINGTON (YurView) W, 68-62 » This was the first meeting between these programs; SDSU is 3-3 at home against Sun Belt Conference teams
N.25 ^vs. Georgetown (ISPN2) W, 73-56 » San Diego State has evened the series, 1-1, and has won six straight vs. Big East opponents
N.26 ^vs. (24/25) Southern Calif. (ISPN2) L, 43-58 » USC leads the series 11-3, and snapped SDSU's two game winning streak against the Trojans
N.30 LONG BEACH STATE (Studium) W, 72-47 » The Aztecs have won 15 of the last 16 matchups, including the last seven straight; Overall SDSU has a 39-22 advantage in the all-time series
D.4 at (24/24) Michigan (CBS) L, 58-72 » The Aztecs are 0-1 against Michigan; Coach Dutcher recruited Coach Howard to Michigan & was on the bench for the team's 1989 national title
D.8 CAL STATE FULLERTON (Yarliew) W, 66-56 » San Diego State is 22-10 all-time against Cal State Fullerton; On its home floor, SDSU is 13-4 against the Titans
D.17 #vs. Saint Mary's (FloSports) W, 63-53 » The Aztecs have won 7 of the 13 all-time meetings & improve to 2-2 on a neutral court following back-to-back win in the last two seasons
D.22 UC SAN DIEGO (Stadium) W, 78-57 » SDSU improves 12-0 in the all-time series (all games played on the Aztecs home court); SDSU leads the series 1-0 as Division I opponents
D.28 SAN DIEGO CHRISTIAN (Yurliev) Canceled » Aztecs are 9-0 vs. San Diego Christian; SDSU has outscored SDCC 762-to-448 in the series, an average of 84.6-to-54.2 points per game.
J.1 *at UNLV (GBS) W, 62-55 » Aztecs are 18-2 in last 20 vs. UNLV (any location); SDSU 12-1 in its last 13 games vs. UNLV at Thomas & Mack Center
J.5 *FRESNO STATE (151) Postponed ** San Diego State snapped a three game slide at home to Fresno State in 2019-20, but is 7-3 in last 10 contests vs. the Bulldogs at Viejas
J.8 *(20/19) COLORADO STATE (GBS) W, 79-49 » SDSU's 30-pt win is its largest margin of victory against a top-25 opponent in program history. 19-4 vs. Colorado State all-time in Viejas Arena
J.12 *at Wyoming (CBSSN) Postponed » Will be the Aztecs' second game in Laramie since Dec. 27, 2017; 9-1 in last ten games vs. Cowboys regardless of location
J.15 *at New Mexico (CBSSIN) Postponed » The 28-point win (85-57 on 1-29-20) in its last game at New Mexico is SDSU's largest in The Pit in 42 all-time games (12-30 record at UNM)
J.22 *BOISE STATE (CBSSN) 6:30 p.m. PT *SDSU is 7-2 all-time at home against the Broncos & has won the last five in a row at Viejas Arena and the last six games regardless of location
J.24 *UNLV (CBSSN) 6 p.m. PT » SDSU had gone 342 days without a loss & had a 26-game win streak snapped the last time UNLV was in Viejas (2-22-20). SDSU is 6-1 in the last 7 in VA
1.26 *at Utah State (151) 8:30 p.m. MT » SDSU is 4-3 at USU in the MW era & last season handed SDSU back-to-back losses for the first time in 48 games (March 6 & 9, 2019)
J.31 *NEW MEXICO (151) 7 p.m. PT » The Aztecs 25.5 average margin of victory in 2019-20 is largest by any UNM opponent in at least 25 years; 6-1 in last seven vs. UNM at home
F.4 *at Colorado State (FS1) 7 p.m. MT SDSU is 11-4 in its last 15 at CSU. The last two times CSU lost by double digits in Moby Arena, it has been at the hands of the Aztecs
F.9 *at San Jose State (CRSSN) 8 p.m. PT » San Diego State's first game in San Jose since 2-2-19; Aztecs are 12-1 in the last 13 vs. SJSU including 5-1 on the Spartans court
F.12 *AIR FORCE (CBSSIN) 5 p.m. PT » SDSU is 33-6 vs. Air Force in games played in San Diego; Aztecs are 14-0 in Viejas against the Falcons since the 2005 season
F.15 *UTAH STATE ((BSSN) 7 p.m. PT » Aztecs overcame 10-pt. 2nd half deficit on 2-1-20; SDSU is 7-0 vs. Utah State at home since Aggies joined the league in '13-14
F.19 *at Fresno State (CBSSN) 7 p.m. PT » Dating back to 1941, SDSU is 24-33 in Fresno, but in the 12 games since the Save Mart Center opened the Aztecs are 8-4
F.22 *at Boise State (@SSN) 8 p.m. MT » SDSU broke a three-game winless streak in Boise on 2-16-20, its last trip to at ExtraMile Arena, and is 4-5 all-time in Boise
F.25 *SAN JOSE STATE (FS1) 8 p.m. PT » The Aztecs are 30-8 all-time vs. SJSU at home and 12-1 in their last 13, including nine in a row
M.1 *TBD (cossi) 7:30 p.m. PT »
M.5 *at Nevada (cessil) 7:30 p.m. PT » In its last appearance in Reno (W, 83-76 on 2-29-20), SDSU snapped UNR's 20-game home MW winning streak; Aztecs are 6-5 all-time in Reno
Mountain West Championship (Thomas & Mack Center; Las Vegas, Nev.)
M.9 First Round (MMN) » The Aztecs will be in search of their seventh Mountain West tournament championship.
M.10 Quarterfinal (CBSSN) San Diego State has won tourney titles in 2002, 2006, 2010, 2011, 2018, and 2021.

- M.11 Semifinal (CBSSN) » SDSU is 37-16 all-time at the MW Championship, representing the best overall record in league history.
- M.12 Championship (GBS) » San Diego State has won a Mountain West-high 14 conference crowns (regular season, tournament).
- ^ Payom Wooden Legacy, Anaheim Arena, Anaheim, Calif.; # Jerry Colangelo Classic, Footprint Center, Phoenix, Ariz.; \* Mountain West game. All times are local to the site. Games and times are subject to change.

has done it against two straight opponents regardless of conference affiliation since a three-game stretch Dec. 18-27, 2013.

- The Aztecs disposed of the No. 20 Rams, 79-49, to record the program's largest ever margin of victory over an AP Top 25 team. SDSU limited Colorado State to 12 field goals on 27.9 percent field goal shooting, and owned a +17-rebound margin in the game.
- This marked the Aztecs fifth straight home win against an AP Top 25 team, extending their school record.
- Senior forward Matt Bradley, who scored a game-high 26 points, the most by an Aztec player in a game this season, and added seven
  rebounds and two steals in the victory, was named Mountain West Conference Player of the Week Monday. SDSU's leading scorer this season
  reached double figures for a seventh straight game, team-high 11th time this season (SDSU is 10-1 in those games) and the 82nd time in
  his career.
- Sophomore guard Chad Baker-Mazara scored a season-high 14 points, with two rebounds, two blocked shots and two assists. He tied his
  season high for assists and blocked shots while posting his seventh career double-figure scoring game.
- After missing five consecutive games due to a wrist injury, sophomore guard Lamont Butler returned in a big way Saturday. Butler had 11
  points, six rebounds, four assists and three steals. It was his ninth double-figure scoring game of his career (SDSU is 8-1 in those games).
- Senior forward Aguek Arop had 10 points, tied his career-high with eight rebounds, tied his career-high with two blocked shots and two
  assists in 26 minutes. It was the first double-figure scoring game of the season and the fifth of Arop's career. He is averaging 9.5 points and
  8.0 rebounds off the bench in two Mountain West games.
- Junior forward Keshad Johnson, who earned Mountain West Player of the Week honors last week, had 10 points and three rebounds
  against the Rams. Johnson, who has 33 points, 21 rebounds, five assists and five blocked shots in his last three games, has scored in double
  figures in three straight games for the first time in his 55-game career. Prior to this stretch, he had never scored 10 or more points in
  consecutive games.
- SDSU head coach Brian Dutcher is in his fifth season as San Diego State's head coach and his 23rd season on the Aztec sidelines. In his four
  plus seasons as head coach, he has led the Aztecs to four conference titles, a 106-34 overall record and has already been named the national
  coach of the year and twice named Mountain West Conference Coach of the Year. Among first time head coaches who started in the 2017-18

### **MEDIA RELATIONS**

#### **MEDIA RELATIONS OFFICE**

Fowler Athletics Center 5302 55th Street, Suite 3014 San Diego, CA 92182 Office: 619.594.5547 Fax: 619.582.6541

#### MIKE MAY

Senior Associate A.D. of Communications and Media Relations Coaching Staff Interviews

E-Mail: mmay@sdsu.edu Office: 619.594.5547 Cell: 619.957.8372

#### RICHARD STERN

**Assistant Media Relations Director** 

Student-Athlete Interviews E-Mail: rstern@sdsu.edu Office: 619.594.5548 Cell: 408.318.8111

#### SERIES VS. BOISE STATE

Series: San Diego State leads, 17-7
Home: 9-2. Away: 4-5. Neutral: 4-0

Home (Viejas Arena)					
Away	Away (ExtraMile Arena)4-5 (4-5)				
			& Mack)		
			eam 10-1 (H: 5		
			tate Team		
MWC E			San Diego		
Dutcher			<b>State</b> 7-2 (H: 5		
Date	SD		Location		Score
D.16.76			San Diego (PG)	W	78-68
F.1.12	17		*San Diego (VA)	W	58-56
F.29.12	21		*Boise	W	66-53
M.8.12	18		^N-Las Vegas (QF) (d)	W	65-62
F.6.13			*San Diego (VA) (:02.8)	W	63-62
M.9.13 *Boise (d) L 65-69					65-69
M.13.13 ^N-Las Vegas (QF) W 73-6				73-67	
J.8.14	13		*San Diego (VA)	W	69-66
F.5.14	5		*Boise (:04.2)	W	67-65
F.8.15			*Boise (d)	L	46-61
F.28.15	24		*San Diego (VA)	L	46-56
J.16.16			*Boise	W	56-53
<u>F.27.16</u>			*San Diego (VA) (d)	L	63-66
J.7.17 *Boise L 68-78					68-78
M.9.17			^N-Las Vegas (QF)	W	87-68
J.13.18			*Boise	L	80-83
<u>F.27.18</u>			*San Diego (VA)	W	72-64
J.5.19			*Boise	L	64-88

d - day; PG - Peterson Gym, VA - Viejas Arena; QF - Quarterfinal; SF - Semifinal; \*conference game; ^- conference tournament; 0:00 - Time remaining when winning shot was made in the final 10 seconds; AP/USA Today Polls - National ranking at aame time.

<u>\*San Diego (VA)</u>

\*San Diego (VA)

^N-Las Vegas (SF)

\*San Diego (VA)

\*San Diego (VA)

\*Boise

W

W

W

W

W

ot-W

71-65

83-65

72-55

81-68

78-66

62-58

### POLLING ERROR

F.16.19

J.11.20 7

F.16.20 4

M.6.20 5

E25.21 22

F.27.21 22

The last five times San Diego State has faced an AP Top 25 team in Viejas Arena, the Aztecs have come away with a victory. Below is a list of those games.

Date	(Rk) Opponent	Result
D.21.17	(12) Gonzaga	W, 72-70
M.3.18	(21) Nevada	W, 79-74
M.20.19	(6) Nevada	W, 65-57
N.25.20	(22) UCLA	W, 73-58
J.20.22	(20) Colorado State	W. 79-49

season, Dutcher's 106 wins are the most and he is the only head coach in the group to reach triple-digit victories.

#### IT STARTS WITH DEFENSE

The Aztecs' calling card is defense. Entering the Boise State game...

- San Diego State is No. 3 in effective field goal percentage defense according to KenPom.
- San Diego State is No. 7 in adjusted defensive efficiency according to KenPom.
- San Diego State is No. 9 in 2-point percentage defense according to KenPom.
- San Diego State is No. 10 in 3-point percentage defense according to KenPom.
- San Diego State is ranked 5th in scoring defense (57.5 ppg), has held its opponents to 60 or fewer points 9 times and has allowed more than 66 points just once this season.
- San Diego State ranks 12th in the nation and No. 1 the Mountain West in 3-point field goal defense (.274) and held Long Beach State (11/30) without a three on 11 attempts.
- San Diego State's .372 field goal percentage defense is 7th in the nation & leads the Mountain West.
- San Diego State ranks 28th nationally & leads the Mountain West in blocked shots per game (5.2).
- San Diego State's 68 total blocked shots are 90th in the nation & No. 3 in the Mountain West.
- San Diego State ranks 72nd nationally and No. 1 in the Mountain West in steals per game (7.9).

#### STREAKS ON THE LINE FOR THE AZTECS ON SATURDAY

When the Aztecs play Boise State on Saturday here are the streaks that are on the line for SDSU:

- 16-game winning streak in games against Mountain West opponents.
- 16-game winning streak in Viejas Arena
- 13-game regular-season winning streak against Mountain West opposition.
- 6-game winning streak against Boise State.
- 5-game overall winning streak

#### **KEYS TO VICTORY**

San Diego State is 9-0 this season when leading at the half. (SDSU is 155-19 (.891) in the last 174)

San Diego State is 9-0 this season when leading with five minutes to play. (SDSU is 351-12 (.967) in the last 363)

San Diego State 8-3 this season when scoring first. (SDSU is 191-51. (.789) in the last 242)

San Diego State is 9-0 this season when it has outrebounded its opponent. (SDSU is 216-35 (.861) in the last 251)

San Diego State is 9-1 this season when it shoots a higher field goal percentage. (SDSU is 252-16 (.940) in the last 268)

San Diego State is 10-1 this season when it limits its opponent to a 40% or lower shooting percentage. (SDSU is 281-35 (.889) in the last 316)

San Diego State is 7-1 this season when it holds its opponent to under 60 points. (SDSU is 68-3 (.932) in the last 71)

San Diego State is 6-1 this season when it commits fewer turnovers than its opponent. (SDSU is 120-20 (.857) in the last 140)

#### **ALL-AMERICAN RECRUITS?**

San Diego State signees Elijah Saunders (Sunnyslope High; Phoenix, Ariz.) and Miles Byrd (Lincoln High; Stockton, Calif.) were both included on the initial list to compete in the 2022 McDonald's All-American Game.

Final roster of 24 boys,in an East vs. West format, will be announced on Jan. 25 on ESPN's "NBA Today" show, and the game will be played March 29 in Chicago's Wintrust Arena.

#### **AZTECS DON'T MISS A BEAT WITH DUTCHER**

Brian Dutcher has been on The Mesa for 23 seasons, 18 of them as the top man on San Diego State Hall of Fame Head Coach Steve Fisher's bench. In that time, he experienced 384 victories, 10 Mountain West titles and helped the Aztecs to 13 postseason tournaments, including 10 NCAA appearances and a pair of Sweet 16 berths (2011, 2014).

- Since his ascension to the top job prior to the 2017-18 season, he has captured four Mountain West crowns and guided his team to the championship game in the league tournament each year.
- In his inaugural campaign, in 2017-18, he was the only first-year Division I head coach to guide his team to the NCAA Tournament.
- He is the only head coach in program history to win at least 20 games in each of his first four seasons.
- His 96 wins in his first four seasons are a program record for victories in a coach's first four campaigns.
- His 106 wins to date are the most of any first-time head coach who started at his current institution at the start of the 2017-18 season, and he is one of two in that group who has reached triple digit wins (also: Bob Richey, Furman).

#### **MOUNTAIN WEST OPENERS**

Facing its 2021-22 Mountain West Conference opener in Las Vegas two Saturdays ago, here is some San Diego State Mountain West opener info:

- In its 23 openers to Mountain West play, the Aztecs have a 15-8 record.
- San Diego State is 8-3 when its league opener is on the road.
- San Diego State head coach Brian Dutcher is 2-3 in league openers, with four of those five games being played on the road.
- San Diego State and UNLV have played twice in a league opener, in 2011-12 in Viejas Arena and this season at the Thomas & Mack Center with both games resulting in an Aztecs victory.

#### **MOUNTAIN WEST HOME OPENERS**

With its 2021-22 Mountain West Conference home opening win on Saturday, here is some San Diego State Mountain West home opener info:

- In its 23 home openers to Mountain West play, the Aztecs have a 17-6 record.
- San Diego State is 12-1 in its first Mountain West home game when that game is not its first league game in a season.
- San Diego State head coach Brian Dutcher is 4-1 in league home openers, with his only loss being a 67-70 defeat to Colorado State on Inn. 2, 2021
- San Diego State and Colorado State have played five times in the Aztecs league home opener and SDSU is 4-1 in those games, 81-69 on
  Jan. 19, 2002, 83-75 on Jan. 4, 2006, 79-72 in overtime on Jan. 12, 2013, 67-70 on Jan. 2, 2021 and Saturday's 79-49 destruction
  of No. 20 Colorado State.

#### CALIFORNIA DREAMIN' FOR SDSU...CALIFORNIA NIGHTMARE FOR IN-STATE OPPONENTS

- San Diego State opened the 2021-22 season defeating in-state foe in UC Riverside and played six of its 11 non-conference games against California opponents, going 5-1 in those contests.
- Since the start of the Coach Dutcher/Fisher era (1999-2000), the Aztecs are 120-34 (.779) against 24 of the other 25 current Division I schools in California (SDSU has not played Cal Baptist). and have a winning record against all but four of those 24 apponents.
- In the last 92 home games against those same 24 opponents, and starting in 1999-2000, San Diego State is 81-11 (.880).
- In program history against the 24 schools, the Aztecs are 454-324 (.584) overall.

#### **SWEET HOME CALIFORNIA**

In the first 13 games of the campaign, from UC Riverside (11/9) to Colorado State (1/8), the Aztecs played nine contests in the state of California. Here is how important that is:

- Since the start of the 2010-11 season, San Diego State is 192-34 (.850) in games played in the state of California.
- Since the start of the 2010-11 season, San Diego State is 163-22 (.881) in games played in Viejas Arena.

#### **HOME COURT ADVANTAGE**

San Diego State has advanced to the NCAA tournament eight of the last 11 seasons in which a national championship has been crowned, and has an NIT national semifinalist appearance during that span as well. One reason for the success is that Viejas Arena is a very tough place for opponents. Since the start of the 2009-10 campaign, San Diego State has the seventh-highest winning percentage in the country, amassing a 177-23 home record, winning 88.5 percent of its home games during that span.

With the 2021-22 season underway, here are a few of the categories to keep an eye on:

- In its last 204 home games, San Diego State has compiled a 181-23 (.887) mark, including a 121-23 (.840) record against conference competition at Vieios Arena.
- Since the start of the 2012-13 campaign, the Aztecs are 133-19 (.874) at home, including a 72-10 (.878) record in conference home
  contests during that stretch.
- The Aztecs are 61-9 (.871) in their last 70 non-conference home games.

#### **MORE HOME COOKING**

- Following its 79-49 victory over No. 20 Colorado State Jan. 8, San Diego State is 34-3 (.919) at home in its last 37 games, with an average
  scoring margin of +15.4 points. Of the 37 home games, 26 were decided in the Aztecs' favor by at least nine points.
- The Aztecs are 32-3 (.914) in their 35 Mountain West Conference home games since Jan. 24, 2018.
- San Diego State is 41-4 (.911) in its last 45 home games dating back to Jan. 1, 2019.
- The Aztecs 11-game non-conference home court win streak, snapped on Dec. 18, 2020, by Brigham Young, is the seventh-longest in school
  history and longest since a 13-game win streak from Dec. 16, 2000 to Nov. 23, 2002.

#### **ROAD (AND NEUTRAL) WARRIORS**

With San Diego State playing its seventh road/neutral contest of the season, at Wyoming on Wednesday, here are some road and neutral site facts about SDSU:

- Since the start of the 2009-10 season, San Diego State's 89-54 (.622) record in road games is the eighth best in the nation.
- Since the start of the 2009-10 season, San Diego State's 142-80 (.640) record in road/neutral games is the eighth best in the nation.
- In 2019-20, the Aztecs' 16 road/neutral road wins were the most in the nation.

#### **LAST TIME OUT**

San Diego State 79, No. 20 Colorado State 49

Jan. 8, 2022 | Steve Fisher Court at Viejas Arena | San Diego, Calif. | Attn: 10,323

SAN DIEGO — San Diego State had just blown out previously undefeated No. 20 Colorado State when coach Brian Dutcher said the Aztecs are still trying to find their rhythm and that their best basketball is still ahead.

That's a scary thought, especially if the Aztecs continue to play defense like they did Saturday.

Matt Bradley scored 26 points and the short-handed Aztecs raced past the Rams 79-49 in a game that wasn't supposed to be played until March 1. Chad Baker-Mazara added 14 points for SDSU, (10-3, 2-0 Mountain West), which outscored the Rams 43-17 in the second half for its largest margin of victory ever against a ranked team.

Colorado State had been one of three undefeated teams left in Division I coming into Saturday. But the Rams were held to just 27.9% shooting from the field and were outrebounded 38-21. The Aztecs also blocked eight of the Rams' shots.

"It's just our culture," Dutcher said. "We just say from Day 1 when you get here, 'You're going to defend and rebound if you're going to play at San Diego State.' That's it. You have to defend and rebound. And we don't use being short-handed as an excuse. I tell them, 'I never worry about who I don't have. I've just got to get the ones I do have ready to play.'"

Isaigh Stevens had 19 and David Roddy 17 for Colorado State.

Lamont Butler, who returned from a broken wrist, had 11 for SDSU while Aguek Arop and Keshad Johnson had 10 apiece.

"When we score like that, I mean it is hard to beat us," Butler said. "Every game we're going to come out with a high defensive mentality. It's what we do. It's our culture. If we play together on the offensive end, it's going to be hard to beat us, for sure."

The Aztecs were scheduled to play Nevada on Saturday but the game was postponed due to COVID-19 issues with the Wolf Pack. The Rams (11-1, 1-1) were supposed to have played at Boise State on Friday night, but that game also was postponed due to COVID-19 concerns. The Mountain West adjusted the schedule on Wednesday and sent the Rams to San Diego.

Bradley, a senior transfer from California, came on strong late in the first half and stayed hot in the second half in his highest-scoring game of the season. He hit consecutive 3-pointers to help the Aztecs extend a four-point halftime lead to 40-34, and just a few minutes later made consecutive turnaround jumpers to push the lead to 49-36.

"Matt Bradley was sensational," Dutcher said. "He got to his spot and he was shooting contested shots over people, foul line, 3-pointers, mid-post. He was just going to work."

Bradley hit a 3-pointer to give SDSU a 19-12 lead with just more than nine minutes left in the first half. The Rams came back to tie it several times, the last at 30-30 on two free throws by Roddy with 2:03 left. Bradley then hit a jumper to put the Aztecs ahead and then had a layup right before the buzzer to give him 14 points at the break.

Baker-Mazara scored seven straight points late in the game — on consecutive dunks and then a 3-pointer. The first dunk was set up when

#### 300 WINS IN VIEJAS

With a win against Boise State on Saturday, San Diego State will have won its 300th game in Viejas Arena. Below are some historic dates for the Aztecs in Viejas Arena.

First Game	Nov. 17, 1997 vs. Brigham Young Brigham Young 73, San Diego State 59
First Win	Nov. 26, 1997 vs. Southwest Texas
	San Diego State 79, Southwest Texas 57
100th Victory	Dec. 17, 2007 vs. Navy
	San Diego State 86, Navy 76
200th Victory	Dec. 14, 2014 vs. San Diego San Diego State 57, San Diego 48

#### BEST HOME RECORDS

Below is a look at the best home records in the nation since the start of the 2009-10 campaign.

Rk.	Team	W	L	Pct.
_1.	Kansas	199	11	.948
2.	Gonzaga	186	13	.935
3.	Kentucky	199	17	.921
4.	Belmont	154	14	.917
5.	Duke	188	19	.908
6.	South Dakota State	154	17	.901
7.	San Diego State	177	23	.885
8.	Stephen F. Austin	167	22	.884
9.	Louisiana Tech	173	24	.878
10.	Wichita State	180	25	.878

#### 500, 500, 100 CLUB

Among players who have competed for the Aztecs in the Dutcher/ Fisher era, seven have scored at least 500 points, grabbed at least 500 rebounds and rejected at least 100 shots. (Listed by total blocks)

	Pts.	Rebs.	Blks.
Skylar Spencer (2013-16)	548	652	303
Nathan Mensah (2019-Present)	608	547	131
Malcolm Thomas (2010-11)	792	561	127
Malik Pope (2015-18)	1,111	636	113
Aerick Sanders (2001-04)	806	686	105
Billy White (2008-11)	1,294	614	102
Marcelo Correa (1997-01)	762	522	100

#### **ELITE LEADERS**

Now in his fifth season, head coach Brian Dutcher has led the Aztecs to 106 wins, the most by any SDSU coach in his first four-plus campaigns in the 101 seasons of men's basketball on The Mesa.

Since the start of the 2017-18 season only two first time head coach who were hired that year, have amassed at least 100 victories:

#### 1. Brian Dutcher, San Diego State (106)

2. Bob Richey, Furman (102)

#### BEST COMBINED FB & BB WINNING %

Below is a list of the top-10 combined Division I football & basketball winning percentages since the Fall of 2010.

	<u>vv</u>	<u>L</u>	<u>ra.</u>
Ohio State	414	138	.750
San Diego State	400	142	.738
Oregon	406	154	.725
Michigan State	396	157	.716
Wisconsin	395	161	.710
Cincinnati	381	156	.709
Duke	384	166	.698
Kentucky	390	170	.696
Louisville	376	168	.691
Michigan	379	170	.690

### 2021-22 MW STANDINGS (through Jan.20, 2022)

Conference			Ove	Overall		
W	L	Pct.	W	L	Pct	
5	0	1.000	14	4	.778	
3	0	1.000	14	2	.875	
2	0	1.000	10	3	.769	
4	1	.800	14	1	.933	
3	1	.750	13	4	.765	
2	2	.500	8	7	.533	
2	3	.400	9	7	.563	
2	3	.400	10	8	.556	
1	5	.167	10	9	.526	
0	4	.000	7	9	.438	
0	5	.000	7	11	.389	
	W 5 3 2 4 3 2 2 1 0 0	W L 5 0 3 0 2 0 4 1 3 1 2 2 2 3 2 3 1 5 0 4	W         L         Pct.           5         0         1.000           3         0         1.000           2         0         1.000           4         1         .800           3         1         .750           2         2         .500           2         3         .400           2         3         .400           1         5         .167           0         4         .000	W         L         Pct.         W           5         0         1.000         14           3         0         1.000         14           2         0         1.000         10           4         1         .800         14           3         1         .750         13           2         2         .500         8           2         3         .400         9           2         3         .400         10           1         5         .167         10           0         4         .000         7	W         L         Pct.         W         L           5         0         1.000         14         4           3         0         1.000         14         2           2         0         1.000         10         3           4         1         .800         14         1           3         1         .750         13         4           2         2         .500         8         7           2         3         .400         9         7           2         3         .400         10         8           1         5         .167         10         9           0         4         .000         7         9	

#### SERIES HISTORY VS. MOUNTAIN WEST

#### vs. CURRENT MEMBERSHIP

vs. MW: 398-304 (H: 233-89, A: 131-195, N: 34-20) Streak: W16 (last: J.8.22 vs. No. 20 Colorado State)

	All-Time	MWC	
School	W-L	W-L	Streak
Air Force	61-24	31-14	Won 5
Boise State	17-7	16-7	Won 6
Colorado State	47-42	35-15	Won 2
Fresno State	66-56	12-8	Won 4
Nevada	22-6	17-3	Won 6
New Mexico	42-48	25-22	Won 2
San Jose State	43-35	13-1	Won 7
UNLV	39-37	35-20	Won 2
Utah State	14-8	14-5	Won 1
Wyoming	47-41	29-17	Won 7
TOTALS	398-304	227-112	Won 16

#### 2021-22 MW PLAYERS OF THE WEEK

Player of the Week	
Nov. 15	Justin Bean, Sr., F, Utah State
Nov. 22	Justin Bean, Sr., F, Utah State
Nov. 29	A.J. Walker, Sr., G, Air Force
Dec. 6	Graham Ike, So., F, Wyoming
Dec. 13	David Roddy, Jr., F, Colorado State
Dec. 20	Grant Sherfield, Jr., G, Nevada
Dec. 27	Hunter Maldonado, Sr., G, Wyoming
Jan. 3	Keshad Johnson, Jr., F, San Diego State
Jan. 10	Matt Bradley, Sr., G, San Diego State
Jan. 17	Orlando Robinson, Jr., F, Fresno State

#### Freshman of the Week

Nov. 15	Alvaro Cardenas, G, San Jose State
Nov. 22	Ethan Taylor, G, Air Force
Nov. 29	Ethan Taylor, G, Air Force
Dec. 6	Ethan Taylor, G, Air Force
Dec. 13	Tyson Degenhart, F, Boise State
Dec. 20	Tyson Degenhart, F, Boise State
Dec. 27	Tyson Degenhart, F, Boise State
Jan. 3	Jake Heidbreder, G, Air Force
Jan. 10	MJ Amey Jr., G, San Jose State
	Ethan Taylor, G, Air Force

#### STAY CONNECTED

- ► Athletics Website: gogztecs.com
- ► Twitter: @GoAztecs / @Aztec\_MBB
- ► Facebook: facebook.com/goaztecs
- ► Instagram: @goaztecs
- ► YouTube: youtube.com/goaztecscom

Butler came flying in to block a 3-pointer by John Tonje and the second one came after Baker-Mazara's steal.

#### RIG PICTUR

<u>Colorado State</u>: The Rams appeared to be at close to full strength. They have been ranked in the AP Top 25 for four straight weeks, a first in school history. The last time they were in the AP poll was late December 2014.

<u>San Diego State:</u> Butler returned after missing five games with a broken left wrist. But Adam Seiko and Joshua Tomaic, regulars in the rotation, were among several members of the SDSU program who missed the game due to the COVID-19 protocol (including walk-ons and managers).

"Coach always says, regardless of who's here, as long as we've got five dudes we're going to get the job done," Bradley said. "We had more than five, and with the group we had, we definitely dialed in. We knew we were counted out in this game and we trusted each other and we counted on each other and competed. I'm really happy for our guys."

#### **SERIES HISTORY VS. BOISE STATE**

- This is the 25th meeting between Boise State and San Diego State with the Aztecs owning a 17-7 advantage in the series.
- Since 2012, when Boise State joined the Mountain West, San Diego State has won 9 of the 11 regular season meetings (9-2) in Viejas
  Arena, including that last five in a row.
- The first meeting, a 78-68 Aztecs win in Peterson Gym, came on Dec. 12, 1976 and the programs didn't get back together until 36 years later when they were Mountain West Conference opponents, on Feb. 1, 2012.
- Brian Dutcher has been on the Aztec sideline for the last nine games against the Broncos and is 7-2 against Boise State.
- Nine of the 11 meetings in San Diego have been decided by 10 points or less, the exceptions being an 83-65 Aztecs win on Jan. 11, 2020 & an 78-66 victory on Feb. 27, 2021.
- These programs have met 11 times when SDSU has been ranked in the AP top-25, regardless of location, and the Aztecs are 10-1.
- Joshua Tomaic has averaged 7.0 points and 3.5 rebounds in two games vs. Boise State. Nathan Mensah averages 6.8 points and 5.3 rebounds and 1.3 blocks in four games against the Broncos.
- All-time series meetings against Boise State can be found in the column on page four. Career stats of current San Diego State student-athletes against the Broncos are located below.

Player	Record	GP	GS	MinAvg.	FG-A	Pct.	3FG-A	Pct.	FT-A	Pct.	OR	DR	TR	RPG	Ast.	T0	Blk.	Stl.	Pts.	PPG
Joshua Tomaic	2-0	2	1	39-19.5	6-9	.667	1-3	.333	1-2	.500	6	1	7	3.5	0	4	2	0	14	7.0
Nathan Mensah	3-1	4	2	84-21.0	12-21	.571	0-0	.000	3-6	.500	8	13	21	5.3	0	0	5	3	27	6.8
Trey Pulliam	5-0	5	2	109-21.8	12-31	.387	2-5	.400	2-3	.667	1	12	13	2.6	11	6	1	6	28	5.6
Tahirou Diabate	0-2	2	1	26-13.0	3-4	.750	0-0	.000	2-3	.667	2	6	8	4.0	0	3	0	1	8	4.0
Lamont Butler	2-0	2	0	24-12.0	2-7	.286	0-2	.000	3-4	.750	0	4	4	2.0	4	5	0	0	7	3.5
Keshad Johnsor	1 3-0	3	0	30-10.0	2-3	.667	0-0	.000	0-1	.000	2	3	5	1.7	1	1	0	2	4	1.3
Aguek Arop	6-1	7	0	70-10.0	4-13	.308	0-2	.000	0-0	.000	5	5	10	1.4	2	4	2	1	8	1.1
Adam Seiko	6-1	7	0	114-16.3	2-12	.167	0-10	.000	2-2	1.000	2	5	7	1.0	3	4	0	3	6	0.9
Jared Barnett	1-0	1	0	2-2.0	0-0	.000	0-0	.000	0-0	.000	0	0	0	0.0	0	0	0	0	0	0.0

#### LAST TIME VS. BOISE STATE

No. 22 San Diego State 62, Boise State 58

Feb. 27, 2021 | Steve Fisher Court at Viejas Arena | San Diego, Calif. | Attn: 0

SAN DIEGO - Matt Mitchell hit two free throws with 3.3 seconds left and fellow senior Jordan Schakel made four free throws in the final 8.7 seconds for San Diego State, which beat Boise State 62-58 Saturday for its 10th straight victory.

Schakel finished with 17 points, and Mitchell had eight points, eight rebounds and four steals.

Sweeping the two-game series against the Broncos means the Aztecs (19-4, 13-3 Mountain West) can repeat as regular-season conference champions if they win at UNLY on Wednesday night.

BSU (18-6, 14-5) came into the series with a half-game lead. On Tuesday, the Mountain West awarded San Diego State a pair of forfeit victories over New Mexico. Those games do not count in SDSU's overall or formal conference record, but will count for seeding and conference championship implications.

Broncos star Derrick Alston Jr. had a miserable game, scoring just seven points — 11 under his average — on 2-of-12 shooting. He went 1 for 9 from 3-point range.

Schakel came up big despite being in foul trouble for most of the game. He drew his second foul midway through the first half, his third early in the second half and then his fourth with 4:17 to go.

Boise State got within one point several times in the closing minutes, including after 3-pointers from Devonaire Doutrive and Marcus Shaver Jr.

But the Broncos could never get the lead and had to foul. Schakel made two free throws with 8.7 seconds to go and two more with 5.8 seconds left, sandwiched around two free throws by Doutrive.

Doutrive made the second of two free throws with 3.8 seconds left before Mitchell sealed it with two more foul shots.

Schakel also had two clutch 3-pointers on consecutive possessions midway through the second half.

After the Broncos closed to 38-36 on two free throws by Emmanuel Akot, Schakel hit a long shot from the left wing and then hit one from the right corner before tumbling out of bounds.

Senior Terrell Gomez scored SDSU's first seven points of the second half, including a 3-pointer, for a 31-24 lead.

Shaver and Doutrive scored 13 apiece for BSU. Mladen Armus had 10 points and 12 rebounds.

On Thursday night, SDSU blew a 17-point lead before winning 78-66 in overtime.

#### BIG PICTURE

Boise State: The Broncos are 8-58 all-time against Top 25 opponents, including 3-33 under coach Leon Rice. One of those victories came at Vieias Arena on Feb. 28, 2015, 56-46 against No. 24 SDSU.

San Diego State: The Aztecs held a private ceremony for its seniors after practice on Friday and those five players started Saturday. Joining Mitchell and Schakel were Gomez, Trey Pulliam and Joshua Tomaic. The NCAA will grant everyone an extra year of eligibility, but Mitchell, who toyed with entering the NBA draft last before returning, almost certainly won't be back.

#### SAN DIEGO STATE VS. THE MOUNTAIN WEST CONFERENCE

San Diego State is 398-304 vs. current members of the Big West Conference and has won 16-straight matchups against its conference
opponents.

- On its home floor, the Aztecs have a 233-89 record against the Mountain West and have won its last 10 games against the league and have an average margin of victory of 17.6 points per game in those contests.
- The Aztecs are 94-92 away from home against members of the Mountain West since the start of the 1999-00 season. Of those 94 victories, 48 have come by 10 or more points, including 8 of the last 11.
- Overall San Diego State has won 56.7 percent (398-304) of its games against the current Mountain West teams (H: 233-89, A: 131-195, N: 34-20).

#### **PLAYER TIDBITS**

#### Senior Guard Matt Bradley

Overall: 15.8 points, 4.9 rebounds, 2.1 assists, 42.4 FG%

**Preseason Mountain West Newcomer of the Year** 

Mountain West Player of the Week (Jan. 10)

Two-time second-team All-Pac-12 (2019-20 & 2020-21)

- In 2020-21, was 1-of-5 players in Division I to average 18.0 points per game, while shooting at least .455 from the field, .364 from the bonus distance, a minimum of .821 from the line, and grabbing 4.6 rebounds per game.
- 1,292 pts. in 85 career games entering 2021-22 (1-of-12 players nationally to score at least 1,290 points in the last three seasons) & left Cal as the No. 21 career scorer.
- Among active Division I players, ranks No. 43 in points per game (15.2), No. 46 in free throws (339), & No. 62 in total points (1,494).
- Included on the Preseason Wooden, Naismith & Jerry West Shooting Guard Award watch lists.
- Led the Aztecs w/23 points vs. UC Riverside (11/9) the most in an Aztec debut since Jerome Habel scored 23 points vs. California on Nov. 18, 2006.
- In 3 road games this season is averaging 15.7 points, 4.7 rebounds, 1.3 assists and 1.3 steals in 29.7 minutes.
- In 7 career games (6-1) against Mountain West opponents, five of which came while at Cal, has averaged 17.6 points (39-of-82 FG, .476; 16-of-34 3FG, .471 & 29-of-34 FT, .853), with 4.6 rebounds, 1.3 assists & 1.0 steals.
- In the last 62 games (25-37 record) has reached double figures 58 times, including 11 times (10-1) in 13 games as an Aztec.
- One of two active guards in Division I, whose first collegiate season was in 2018-19, to have at least 1,494 points, 436 rebounds and shot
   .433 from the floor and at least .392 from 3-point distance for his career (also: Tevin Brown at Murray State). But he is the only player
   to do it in less than 100 games.

#### Senior Guard Trey Pulliam

Overall: 9.9points, 3.0 rebounds, 3.9 assists, 1.3 steals, 40.4 FG%

2020-21 Honorable Mention All-Mountain West (media)

- In his last 23 games, has averaged 10.1 points, 4.0 assists, 3.0 rebounds compared to 4.0 points, 2.3 assists and 2.3 rebounds in his first 49 games as an Aztec.
- Can play both point and shooting quard & scores from all three levels.
- In 42 career games vs. Mountain West competition (37-5) is averaging 5.5 points on 43.0 percent shooting (95-of-221) with 2.5 rebounds, 2.6 assists and 1.0 steals.
- His combined 30 points vs. Cal State Fullerton (12/8) & Saint Mary's (12/17) is the highest two-game output of his major college career.
- At the start of this season, among players who began their DI career in 2019-20 and are still competing, his 53 victories and .883 winning
  percentage (53-7) in his first two seasons rank 2nd in the NCAA and his 159 assists are tops among the group.
- Equaled a major college career-bests with 8 assists vs. Georgetown (11/25) and 7 rebounds vs. Cal State Fullerton (12/8).
- In games in which he has at least 3 assists, the Aztecs are 30-4 (.88.2) since the start of 2019-20.
- Missed the first game of his Aztecs career at UNLV (1/1), snapping a 71-game streak, which included 39 straight starts.
- For his career (72 games) has a 2.15:1 assist-to-turnover ratio.
- 13 of his 15-career double figure scoring games have come in the last 23 contests.
- In 2019-20 scored a career-high 18 points on 6-of-6 shooting from the floor at UNLV (1/26), becoming the fifth player in the Dutcher/ Fisher era, and first since Zylan Cheatham (vs. Savannah State, 11-28-16), to score at least 18 points without missing a shot from the field (previous four players: Cheatham, Aerick Sanders, Kyle Spain and Billy White).

#### Sophomore Guard Lamont Butler

#### **Paycom Wooden Legacy All-Tournament Team**

Overall: 9.9 points, 2.6 rebounds, 2.1 assists, 2.3 steals, 43.3 FG%

- Appeared in the first 35 games of his college career, including two starts in 2020-21 and five games this year before an injury vs. Long Beach State shelved him for 40 days/5 games.
- In 3 career games against Wyoming, has averaged 10.7 points, 3.7 assists and 2.0 rebounds, while shooting 11-of-19 FG (.579), 4-of-7 from 3GF (.571) & 6-of-10 (.600) from the line.
- Dished out a career-high 6 assists vs. Wyoming (1/28/21).
- Scored a career-best 16 points (6-of-6 FG & 3-of-3 3FG) vs. Georgetown (11/25) in the semifinal of the Paycom Wooden Legacy (the
  first SDSU player in 26 seasons to post a perfect night shooting from the field with at least six field goal attempts and at least three
  3--point field goal attempts).
- Was the only freshman to appear in all 28 games last year & earned his first two starts at Air Force (1/22/21 & 1/24/21), and this
  season has played in all seven games, including earning a starting assignment in each of the last five contests.
- His 13 points at Utah State (1/16/21) are the most by a San Diego State true freshman since Matt Mitchell scored 17 points at Air Force on Feb. 21, 2018.
- Combine his 13 pts & 5 steals at Utah State (1/16/21) and he is just the third San Diego State true freshman to have at least that many
  points and steals in a game since the start of the 1996-97 season (Kyle Spain & Richie Williams in 2005-06).
- Is the first Aztec true freshman to start back-to-back games (1/22/21 & 1/24/21 vs. Air Force) since Nathan Mensah on March 15 & 16 in the 2018-19 season and is just the third freshman in the last four-plus seasons to start a game for SDSU (Matt Mitchell & Nathan March)
- Is the only player to compile at least 13 points & 5 five rebounds off the bench (at Utah State on 1/16/21) for SDSU, regardless of class,
  in the last 25 years.
- Passed NBA Hall of Famer Reggie Miller as Riverside Poly High School's all-time leading scorer with more than 1,800-career points, shooting .432 (642-of-1,485) from the floor, with 559 assists and 271 steals.
- The team is 29-7 in games in which he has played, and is 7-1 in his starts, where he is averaging 9.9 points, 3.3 rebounds & 2.8 assists.

### AZTEC COACHING STAFF

#### **HEAD COACH**

#### **BRIAN DUTCHER**

- 5th season as head coach (106-34 record, 55-18 MW)
- 23rd year at SDSU
- 1989 NCAA champion
- 3 NCAA title game appearances
- 18 NCAA tournament appearances
- 14-time Mountain West champion
- 2020 USA Today National Coach of the Year
- 2020 & 2021 MW Coach of the Year (coaches & media)
- 2020 & 2021 NABC District 17 Coach of the Year
- 2020 USBWA District IX Coach of the Year

#### **ASSISTANT COACH**

#### **DAVE VELASQUEZ**

- 9th season as assistant coach (211-72 record, 110-35 MW)
- 20th season at San Diego State, 9th as AC
- Started as a student manager in 2002-03, then head manager, walk-on, scholarship athlete, director of player development and now AC

#### **ASSISTANT COACH**

#### **CHRIS ACKER**

- 3rd season as assistant coach (63-10 record, 33-4 MW)
- 7th year as a Division I AC
- Was 92-9 in six years as HC at Citrus College in Los Angeles
- Won a state title w/ Citrus College in 2008
- Played professionally in both internationally and domestically

#### **ASSISTANT COACH**

#### **JAYDEE LUSTER**

- 1st season as assistant coach (10-3 record, 2-0 MW)
- 6th season as a Division I AC

#### AP APPEARANCES (since 2010-11)

California schools ranked by total number of appearances.

Rk.	Team	No.
1.	San Diego State	88
2.	UCLA	59
3.	Saint Mary's	39
4.	USC	27
5.	California	11

#### 30-WIN SEASONS IN CALIFORNIA (since 2010-11)

California schools that have compiled 30 win seasons since the start of the 2010-11 campaign.

#### San Diego State (3)

34-3 (2010-11) 31-5 (2013-14)

30-2 (2019-20)

Saint Mary's (1) 30-6 (2017-18)

UCLA (1)

31-5 (2016-17)

## AZTECS IN THE MOUNTAIN WEST (through games of Jan. 20)

IEAM KANKINGS
Scoring Offense (No. 10)
Scoring Defense (No. 2)57.5/g
Scoring Margin (No. 5)+8.15/g
Field Goal Percentage (No. 11)
Field Goal Percentage Defense (No. 1)
Three-Point Field Goal Percentage (No. 8)
Three-Point Field Goal Percentage Defense (No. 1)
Free Throw Percentage (No. 9)
Rebounding Offense (No. 3)
Rebounding Defense (No. 7)
Rebounding Margin (No. 3)+2.6/g
Offensive Rebounds per Game (No. 2)10.8/g
Defensive Rebounds per Game (No. 6)
Assists (No. 11)11.5/g
Assist-to-Turnover Ratio (No. 10)
<u>Turnover Margin (No. 4)</u> +1.5/g
Steals (No. 1)
Blocked Shots (No. 1)
PLAYER RANKINGS

Matt Bradley (Guard)	
Free Throw Percentage (No. 5)	800
Scoring (No. 11)	15.8/g
Steals (No. 12)	
Field Goal Percentage (No. 11)	424
Rebounding (No. 20)	4.9/q

Aguek Arop (Forward)

<u>watnan wensan (rorwara)</u>	
Blocked Shots (No. 1)	2.4/q
Rebounding (No. 6)	7.8/a
Offensive Rebounds (No. 6)	
Defensive Rebounds (No. 8)	
·	, ,
<u>Trey Pulliam (Guard)</u>	
A * T D .* /N //	1 0 1 1

Markey Managh (Carringal)

<u>Trey Pulliam (Guard)</u>	
Assist-to-Turnover Ratio (No. 6)	
Steals (No. T-8)	
Assists (No. 9)	

#### 2020-21 MW PRESEASON AWARDS

#### **Preseason All-Conference Team**

Steals (No. 7)

Offensive Rebounds (No. 8)

David Roddy, Jr., F, Colorado State Isaiah Stevens, Jr., G, Colorado State Orlando Robinson, Jr., F, Fresno State Grant Sherfield, Jr., g, Nevada Bryce Hamilton, Sr., G, UNLY

#### Preseason Player of the Year

Grant Sherfield, Jr., g, Nevada

Preseason Newcomer of the Year

Matt Bradley, Sr., G, San Diego State

Preseason Freshman of the Year

Keshon Gilbert, G. UNLV

#### 2021-22 MW PREDICTED ORDER OF FINISH

Place	Team	Points (1st place votes)
1.	Colorado State	207 (11)
2.	San Diego State	201 (7)
3.	Nevada	189 (2)
4.	Boise State	147
5.	Utah State	127
6.	Fresno State	119
7.	UNLV	109
8.	New Mexico	79
	Wyoming	79
10.	San Jose State	40
11.	Air Force	23

#### Senior Forward Nathan Mensah

Overall: 7.8 points, 7.8 rebounds, 2.4 blocks, 45.3 FG%

2020-21 Honorable Mention All-Mountain West (coaches & media)

2020-21 Mountain West All-Defensive Team

- Enters the Boise State game No. 3 on the program's career blocks list with 131 & is No. 39 and No. 46 among active D1 players in total blocks and blocks per game (1.49), respectively.
- One of two players in the nation, who in 13 games or less have blocked at least 31 shots, have a field goal percentage of at least .453,
  and have at least one made 3-pointer (also: Clifton Moore of La Salle). If you add in 100 rebounds to the equation, he is the only player
  in the nation to have those stats.
- Against Long Beach State grabbed 11 rebounds without scoring a point. He is the only Aztec, since the start of the 1996-97 season, to
  grab double digit rebounds in a game but not appear in the scoring column.
- His 1.49 blocks per game for his career is the fourth highest among Aztecs who have at least 100 rejections in their career and is higher than San Diego State Hall of Fame inductee Michael Cage (1.05).
- Has at least one blocked shot (40 total) in 20 straight games, the longest of 3 double-digit streaks of his career & has at least one block
  in 23 of his last 24 contests.
- Has recorded multiple blocks in nine of the last 10 games, a total of 38 times in his career and the Aztecs are 30-8 in those games.
- With 11 rebounds vs. Long Beach State (11/30) became the seventh player in the Dutcher/Fisher era (since the start of the 1999-00 season) to score 500 points, grab 500 rebounds and block 100 shots as an Aztec.
- Established a career-best w/ 19 points (9-of-12 FGs) vs. UC San Diego (12/22).
- In 2020-21, was one of three players in Division I to record at least 18 points, 13 rebounds and 6 blocks in a game and among them had
  the best shooting .889 (8-of-9 FGs) & free throw percentage 1.000 (2-of-2).
- In his career when he grabs double digit boards, the Aztecs are 12-0.
- In the last five games, is averaging 8.0 points, 8.2 rebounds, 2.6 blocks and 1.2 steals.
- Has blocked at least one shot in MW action in 34-of-45 games & has multiple shots blocked in 16 of those 34, including matching his
  career-high in a MW game 4 at UNLV (1/1).

#### Junior Forward Keshad Johnson

. 1.4/g

Overall: 6.9 points, 4.6 rebounds, 1.2 assists, 55.6 FG%

Mountain West Player of the Week (Jan. 3)

- In his last four games, is averaging 9.8 pts on 15-of-23 FG (.652), 1-of-4 3FG (.250) & 8-of-14 FT (.571), and 5.8 rebounds, 1.0 blocks, 1.3 assists & 0.8 steals.
- In 18 games as a freshman, played double digit minutes three times. In the last two seasons (39 games), has done it 31 times, including
  in 26 of the last 27 games.
- In his career, when he has at least 4 rebounds in a game the Aztecs are 17-3, and he averages 6.5 points, 6.2 rebounds and 1.1 assists
  in those games.
- When he grabs multiple offensive boards in a game, including the Aztecs 79-49 win over No. 20 Colorado State, he averages 5.8 points, 5.8 rebounds, and SDSU is 13-3 in those games.
- In three road games in 2021-22, he averages 6.0 pts, 8.0 rebs. & 0.7 blocks.
- Leads the team in dunks (15), including a single-game team high 4 vs. Long Beach State (11/30).
- Has broken into the starting lineup this year with an opening tip nod in each of the team's first 13 contests.
- Has played in 30 consecutive games, the longest streak of his collegiate career.

#### Senior Guard Adam Seiko

Overall: 5.9 points, 2.6 rebounds, 1.0 assists, 0.7 steals, 43.5 FG%

- 76-of-99 career buckets (76.8 percent) have been from distance and 204-of-249 shots (81.9 percent) have come from beyond the
  three-point line
- Entering 2021-22 has averaged 1.5:1 assist-to-turnover ratio and 1.48 turnovers per 40 minutes played.
- In 5 games competing for the Ugandan National Team in AfroBasket 2021, averaged 13.0 points (.488 FG%, .469 3FG% & 1.000 FT%), 3.4 rebounds, 2.5 assists & 1.2 steals.
- His 4-of-4 shooting from beyond the arc vs. Saint Mary's (12/17) marks the ninth time in the Dutcher/Fisher era that an SDSU player has been perfect from three-point range, minimum four attempts, in a game.
- From Cal State Fullerton (12/8) to UC San Diego (12/22), he knocked down 10 consecutive 3-pointers.
- Has 19 career games with multiple 3-pointers & the Aztecs are 16-3 in those games and have won 9 straight.
- Has committed one or fewer turnovers in 87-of-97 (89.7 percent) career games and he has two or fewer turnovers in 96 career games.
- For his career, he averages 1.3 turnovers per 40 minutes played & has a better than 1.57:1 assist to turnover ratio.
- San Diego State is 36-10 in games in which Seiko has at least one 3-pointer and is 34-7 when he shoots at least 50.0 percent from the field.
- Missed two games (vs. Southern California & Long Beach State) due to a leg injury. It was the first time in his 97-game career that he has
  missed consecutive games.

#### MATT BRADLEY NAMED MOUNTAIN WEST PLAYER OF THE WEEK

**SAN DIEGO** — San Diego State guard Matt Bradley has been named the Mountain West Player of the Week for the week ending on Jan. 9. The announcement was made from the league office in Colorado Springs, Colo., on Monday morning.

In dismantling the previously unbeaten and 20th-ranked Colorado State Rams, 79-49, Bradley scored a game and season-high 26 points, pulled down seven rebounds and had a pair of steals in 31:47 of court action.

The San Bernardino, Calif., native was 10-of-17 (.588) from the field, including 4-of-6 (.667) from the bonus distance, and 2-of-2 from the line. His 10 field goals and four 3-pointers are season-bests, and his two steals matched his season best. His 26 points were just three off his career high. Bradley scored in double figures for the seventh straight game and the 11th time this season.

The senior guard's first two points came on a pair of free throws just over two minutes into the game, but he then missed three of his first four field goal attempts, including a 3-pointer. He made his second bucket, a layup with 6:34 to play before intermission to give SDSU a 24-22 lead, and over his succeeding 22:10 went 8-of-12 (.667) from the floor, including 4-of-5 (.800) from distance.

With less than two minutes to play in the first half, his jumper in the lane put San Diego State up 32-30, a lead that the Aztecs would lever relinquish.

He missed his first field goal attempt of the second half, but on the ensuing two possessions, banged home a pair of 3-pointers to extend SDSU's lead to nine, 43-34. He scored twice more, on a pair of jumpers as the route was on.

The 30-point victory is the largest against an opponent ranked in the AP Top 25 in program history. SDSU improved to 7-3 against ranked Mountain West teams, and in its last two games held its opponents, both Mountain West teams, to less than 30.0 percent shooting.

This is Bradley's first Mountain West Player of the Week honor, the third conference player of the week distinction of his collegiate career,

having won two Pac-12 Player of the Week awards while he was at California, and the second for an Aztec in as many weeks.

#### KESHAD JOHNSON NAMED MOUNTAIN WEST PLAYER OF THE WEEK

SAN DIEGO — San Diego State's Keshad Johnson has been named the Mountain West Conference's Player of the Week for the week ending on Jan. 2. The announcement was made from the league office in Colorado Sprinas. Colo.. on Monday morning.

In winning its conference opener on Saturday, 62-55 over UNLV at Thomas & Mack Center in Las Vegas, he scored 10 points, grabbed 11 rebounds and had a block to help improve the Aztecs record to 9-3 on the year and 1-0 in league games.

Johnson's 11 boards led the team and are a season high, and his three offensive rebounds matches his season best. The three offensive boards, all pulled down in the first half, were turned into seven of the Aztecs 16 second chance points in the game.

Four of those 16 points were scored by the Oakland, Calif., native himself. His first two offensive rebounds led to both the Aztecs first bucket of the game, a Matt Bradley 3-pointer, and a Johnson putback with 1:01 to play in the first half to push SDSU's advantage to six points, 35-29.

The first of Johnson's 10 points came on a pair of free throws w/ 5:14 left in the first half and tied the game at 25-25. From there San Diego State trailed just once more in the game. In the contest, he shot .500 from the floor (4-of-8), knocked down 2-of-3 from the line, and committed just one turnover in 30 minutes of game action.

Johnson predominantly covered UNLV's Bryce Hamilton when he was on the floor and held the 44.0 percent shooter to just 31.5 percent and more than three points below his season average of 18.6 points per outing. For the game, the Aztecs limited the Runnin' Rebels to just 29.7 percent shooting, a season-low for UNLV which came into the game hitting 42.6 percent from the floor.

This is the first Mountain West weekly award of the season for an Aztec this season, and the first of Johnson's career.

#### BRADLEY INCLUDED ON WOODEN, NAISMITH & JERRY WEST AWARD WATCH LISTS

Senior Matt Bradley has been included on three of the most prestigious watch lists in college basketball.

On Monday it was revealed that he is one of 50 players to be included on the Naismith National Player of the Year watch list.

On Tuesday he was named one of the early favorites to earn the 2022 John R. Wooden Award Men's Player of the Year and is the first Aztecs to garner the honors recognition since Malachi Flynn appeared on the national ballot in 2020.

In 2020-21, his third and final season competing for California, Bradley was 1-of-5 players in Division I to average 18.0 point per game, while shooting at least 45.5 percent from the floor, 36.4 percent from distance, a minimum of 82.1 percent from the line, and grab 4.6 rebounds per game. Except for his rebounding average, those other statistics would have all ranked the top-5 in the Mountain West last year. In addition, the San Bernardino, Calif., native, was one of 23 players in a Power-5 conference to shoot at least 45.5 percent overall and 36.4 percent from the bonus distance in 2020-21 and would have been the only player in the Mountain West to compile those stats last season.

A 2020-21 second-team All-Pac12 performer, he scored in double figures in 21 of the 22 games in which he appeared, finishing with 15+ points 15 times, and 20+ points 11 times, including a career-high 29 points vs. Colorado (2/13). His 11 20+ point games ranked No. 2 in the Pac-12 in 2020-21.

Over a three-year, 85 game career with the Bears, he scored 1,292 points and left California as the program's No. 21 career scorer. The 2021-22 Mountain West Preseason Newcomer of the Year is one of 12 players nationally to score at least 1,290 points in the last three seasons. Bradley is the only player in the Mountain West conference to be included on the watch list.

Just under two weeks prior, Bradley was included on the Naismith Memorial Basketball Hall of Fame's initial watch list for the Jerry West Shooting Guard of the Year Award, the most prestigious individual honor a collegiate shooting guard can earn.

#### **AZTECS INK TWO 4-STAR PROSPECTS**

**SAN DIEGO** — One of the most exciting days of the year is National Signing Day and fans of San Diego State men's basketball have a lot to be excited about. The Aztecs have inked a pair of 4-start recruits in **Elijah Saunders** and **Miles Byrd**. Head men's basketball coach Brian Dutcher made the announcement on Wednesday afternoon.

Saunders is a 6-8, 220-pound forward who will graduate from Sunnyslope High School in Phoenix, Ariz., this year. He is a 4-star recruit, nationally ranked No. 115 at his position and No. 23 at power forward and No. 8 in Arizona according to 247Sports, who has a big body and is equally comfortable down on the block as well as beyond the 3-point line. Saunders can run the floor, has a quick release, and scores with his back to the basket as well as off the bounce. He has shown the ability to attack closeouts, handle the ball, & finish thru contact.

As a junior, the No. 145 ranked recruit in the nation, according to Rivals, averaged 15.7 points, 6.5 rebounds, and 2.0 assists in 22 games according to Maxpreps. Sunnyslope finished the season on an 11-game winning streak and were 21-1 overall on its way to the 2021 Arizona Interscholastic Association (AIA) Conference 6A Boys Basketball State Championship and were ranked No. 4 in the state. Saunders was named to The Arizona Republic All-Arizona team.

In 2019-20, Saunders sophomore season, Sunnyslope was 23-6, including 9-3 in 5A League action. The team finished the year ranked No. 11 in the state. In his freshman year, Saunders played at Rancho Solano Prep in Scottsdale, Ariz., and averaged 5.8 points and 3.6 rebounds. Saunders chose San Diego State over 24 other offers, including Miami, Notre Dame, South Carolina, St. John's and Virginia, as well as Mountain West programs UNLY, New Mexico, Nevada, Fresno State and San Jose State.

Byrd is a 6-7, 185-pound shooting guard who will graduate this year from Lincoln High School in Stockton, Calif. A four-star prospect, according to 247 Sports, Byrd is nationally rated as the No. 162 recruit, the No. 20 shooting guard and No. 15 in California. The lefty is the prototypical Aztec shooting guard.

He averaged a team-leading 19.0 points, 3.5 steals and 2.2 blocks in an eight-game COVID-19 shortened 2020-21 season. His 5.7 rebounds and 3.5 assists ranked second on the squad.

In a 28-game sophomore campaign his numbers were 12.3 points, 6.4 rebounds, 2.8 assists, 2.4 steals per game. Per 32 minutes played, he averaged 17.8 points, 9.3 rebounds, 4.0 assists, and 3.2 steals. Lincoln posted a 25-4 overall record, including 10-2 in Tri-City Athletic League play and competed in the CIF-Sac Joaquin Section 2020 Division I Boys Basketball Championship. Combined he shot better than 40 percent from the floor over the last two seasons.

His father, Calvin Byrd, is a former college basketball player and coach, most recently working at The University of the Pacific in Stockton.

Byrd chose the Aztecs over ten other programs, including Washington, California, Stanford, Villanova, Saint Mary's, and Minnesota, as well as Mountain West programs Colorado State, New Mexico, and San Jose State.

#### AZTECS IN THE ASSOCIATION IN 2021-22

#### Kawhi Leonard - Los Angeles Clippers

2011 NBA Draft - San Antonio Spurs (Round 1, Pick 15)

Games	Pts	Reb.	Ast.	FG%	3FG%	FT%	eFG%
576	19.2	6.4	2.9	49.3	38.4	85.8	54.7

NBA Champion - 2014, '19

NBA Finals MVP - 2014, '19

All-NBA First Team - 2016, '17, '21

All-NBA Second Team - 2019, '20

NBA Defensive Player of the Year - 2015, '16

NBA All-Defensive First Team - 2015, '16, '17

NBA All-Defensive Second Team - 2014, '19, '20, '21

NBA All-Star - 2016, '17, '19, '20, '21

NBA All-Star MVP - 2020 NBA Finalist - 2013, '14, '19

NBA All-Rookie First Team - 2012

#### Jalen McDaniels - Charolotte Hornets

2019 NBA Draft - Charlotte Hornets (Round 2, Pick 52)

Games	Pts	Reb.	Ast.	FG%	3FG%	FT%	eFG%
101	6.8	37	11	47 8	35.3	70 9	54 7

#### Malachi Flynn - Toronto Raptors

2020 NBA Draft - Totonto Raptors (Round 1, Pick 29)

Games	Pts	Reb.	Ast.	FG%	3FG%	FT%	eFG%
74	5.8	1.9	2.2	36.9	31.1	77.8	44.6

#### <u>Jordan Schakel - Washington Wizards</u>

2021 NBA Draft - Washington Wizards (Free Agent Signing)

Games	Pts	Reb.	Ast.	FG%	3FG%	FT%	eFG%
2	0.0	1.5	0.0	0.00	0.00	-	0.00

### 2021-22 PLAYER HONORS

### Matt Bradley

Preseason Mountain West Newcomer of the Year Mountain West Player of the Week (Jan. 10)

Jerry West Shooting Guard Award Preseason Watch List John R. Wooden Award Preseason Watch List Naismith Trophy Preseason Watch List

No. 24 among returning players in 2021-22

-Andy Katz (360 Podcast)

Preseason First-team All-Mountain West

No. 10 Impact Transfer (nationally)

-Jon Rothstein

#### Chad Baker-Mazara

No. 10 Under the Radar Transfer (nationally)
-Jon Rothstein

## Lamont Butler

All-Tournament Team - Paycom Wooden Legacy

#### **Keshad Johnson**

Mountain West Player of the Week (Jan. 3)

#### Nathan Mensah

No. 5 Breakout Player (nationally)

-Jon Rothstein

Purple - denotes Mountain West honors (pre & in-season)

Black - denotes preseason honors Red - denotes other in-season honors

### **AZTECS NATIONALLY IN 2021-22**

#### **TEAM RANKINGS**

Scoring Defense (No. 5)	57.5/g
Field Goal Percentage Defense (No. 7)	372
3-Point Field Goals Percentage Defense (No. 12)	274
Fewest Turnovers (No. 18)	163
Fewest Fouls (No. 22)	
Blockled Shots per Game (No. 28)	5.2
W/L Percentage (No. 47)	769
Steals per Game (No. 72)	
Scoring Margin (No. 93)	+8.2
PLAYER RANKINGS	
Aguek Arop (Forward)	
Offensive Rebounds per Game (No. 299)	2.0
Steals per Game (no. 325)	
•	
Matt Bradley (Guard)	
Free Throw Percentage (No. 153)	800
Points per Game (No. 162)	15.8
Field Goal Percentage (No. 265)	
Free Throws Made (No. 301)	44
Nathan Mensah (Forward)	
Blocked Shots per Game (No. 33)	2 38
Blocked Shots (No. 48)	
Rebounds per Game (No. 95)	
Defensive Rebounds per Game (No. 132)	
Offensive Rebounds per Game (No. 150)	
Rebounds (No. 329)	
, , , , , , , , , , , , , , , , , , , ,	
Trey Pulliam (Guard)	
Assists per Game (No. 151)	3.9
Assist-to-Turnover Ratio (No. 153)	1.81:1
Minutes per Game (No. 252)	32:17

### AZTECS PREDICTED TO FINISH SECOND IN PRESEASON MEDIA POLL

- San Diego State has won a Mountain West-record 14 titles in men's basketball (eight regular season & six tournament), six more than any
  other Mountain West program, and despite that winning both the regular season and tournament crowns last season, has been predicted
  to finish in second by a poll of the media that regularly cover the conference.
- SDSU has been predicted to finish either first or second in the Mountain West media's preseason poll in each of the last eight years. It is also
  the 13th time in the last 17 years that San Diego State has been picked first or second in the Mountain West's preseason poll. The Aztecs
  have garnered at least one first-place vote in the preseason poll in seven of the last eight years.
- Complete Mountain West media preseason predicted order of finish is located in the column on page 6.

#### WHAT HAPPENS IN LAS VEGAS...IS USUALLY GOOD FOR SAN DIEGO STATE

- With its 62-55 win at UNLV (1/1), San Diego State has a 39-37 lead in the all-time series with the Runnin' Rebels. At one time, the Aztecs
  trailed 26-6 in the series, but is 33-11 in the last 44 meetings between the teams.
- Since the start of the 2008-09 campaign, San Diego State has 36 victories at Thomas & Mack Center. That is the most victories by any
  school in the nation in any venue in which they have not played a home game during that span. In second place is Villanova in Madison
  Square Garden with 31 victories.
- San Diego State is 12-1 in its last 13 games at UNLV (games played at Thomas & Mack Center).
- San Diego State is 18-2 in the last 20 games played between the Aztecs and Rebels.
- Brian Dutcher has been on the sidelines for 35 of San Diego State's 39 victories in the series. While Dutcher has been on the Aztec sidelines
  for the 35 series wins, the victories have come against 10 different UNLV head coaches (Bill Bayno, Max Good, Charlie Spoonhour, Jay
  Spoonhour, Lon Kruger, Dave Rice, Todd Simon, Marvin Menzies, T.J. Otzelberger and Kevin Kruger)

### 2021-22 SAN DIEGO STATE ALPHABETICAL ROSTER

Most R	Most Recent Division I Season													
No.	Name	Pos.	Ht.	Wt.	Yr.	Exp.	PPG	RPG	APG	Hometown (High School/Previous School)				
14	Cade Alger	F	6-9	190	So.	SQ	1.6	0.3	0.0	Ripon, Calif. (Ripon Christian High/Seattle University)				
33	Aguek Arop	F	6-6	220	Sr.	3L	4.2	2.3	0.7	Omaha, Neb. (Omaha South High)				
20	Chad Baker-Mazara	^ G	6-7	190	So.	TR	9.5	2.9	1.1	Santo Domingo, Dominican Republic (SPIRE Academy (Ohio)/Duquesne)				
21	Jared Barnett	G	6-1	145	Jr.	SQ	0.5	0.3	0.5	Los Angeles, Calif. (Westchester High)				
3	Matt Bradley^	G	6-4	220	Sr.	TR	18.0	4.6	1.7	San Bernardino, Calif. (Wasatch (Utah) Academy/California)				
42	Triston Broughton	G	6-4	190	So.	SQ	0.0	0.0	0.0	Ladera Ranch, Calif. (Tesoro High)				
24	Tyler Broughton	G	6-4	190	So.	SQ	0.0	0.0	0.3	Ladera Ranch, Calif. (Tesoro High)				
5	Lamont Butler	G	6-0	200	So.	1L	4.3	1.7	1.5	Moreno Valley, Calif. (Riverside Poly High)				
22	Tahirou Diabate^	F	6-9	225	*Sr.	TR	9.6	5.1	0.4	Bamako, Mali (Teikyo Nagaoka High (Niigate, Japan)/Portland)				
10	Keith Dinwiddie Jr.	G	6-0	185	So.	SQ	5.1	0.3	0.4	Los Angeles, Calif. (Fairfax Senior High)				
11_	Demarshay Johnson J	r. G	6-10	210	Fr.	HS				Richmond, Calif. (Salesian College Prep)				
0	Keshad Johnson	F	6-7	210	Jr.	2L	4.0	2.8	0.5	Oakland, Calif. (San Leandro High)				
13	Jaedon LeDee^+	F	6-9	240	Sr.	TR	5.8	3.9	0.3	Houston, Texas (The Kindaid School/TCU)				
31	Nathan Mensah	F	6-10	230	Sr.	3L	8.1	5.9	0.5	Labadi, Accra, Ghana (Findlay Prep (Nev.))				
4	Trey Pulliam	G	6-3	180	*Sr.	2L	7.3	2.4	2.7	Bryan, Texas (Consolidated High/Navarro College)				
2	Adam Seiko	G	6-3	210	Sr.	3L	4.2	1.3	0.8	Boston, Mass. (Sierra Canyon High (Calif.))				
23	Joshua Tomaić	F	6-9	230	*Sr.	1L	4.6	3.3	0.6	Lanzarote, Spain (Canarias Academy/University of Maryland)				
25	Max Wilson	G	6-5	190	Fr.	HS				Vienna, Va. (Oakton High)				

<sup>^ -</sup> Stats from the final full season at his previous Division I institution. \* - utilizing the extra ye

#### 2021-22 SAN DIEGO STATE NUMERICAL ROSTER

Most R	lost Recent Division I Season													
No.	Name	Pos.	Ht.	Wt.	Yr.	Exp.	PPG	RPG	APG	Hometown (High School/Previous School)				
0	Keshad Johnson	F	6-7	210	Jr.	2L	4.0	2.8	0.5	Oakland, Calif. (San Leandro High)				
2	Adam Seiko	G	6-3	210	Sr.	3L	4.2	1.3	0.8	Boston, Mass. (Sierra Canyon High (Calif.))				
3	Matt Bradley^	G	6-4	220	Sr.	TR	18.0	4.6	1.7	San Bernardino, Calif. (Wasatch (Utah) Academy/California)				
4	Trey Pulliam	G	6-3	180	*Sr.	2L	7.3	2.4	2.7	Byron, Texas (Consolidated High/Navarro College)				
5	Lamont Butler	G	6-0	200	So.	1L	4.3	1.7	1.5	Moreno Valley, Calif. (Riverside Poly High)				
10	Keith Dinwiddie	G	6-0	185	So.	SQ	5.1	0.3	0.4	Los Angeles, Calif. (Fairfax Senior High)				
11	Demarshay Johnson J	r. G	6-10	210	Fr.	HS				Richmond, Calif. (Salesian College Prep)				
13	Jaedon LeDee^+	F	6-9	240	Sr.	TR	5.8	3.9	0.3	Houston, Texas (The Kindaid School/TCU)				
14	Cade Alger	F	6-9	190	So.	SQ	1.6	0.3	0.0	Ripon, Calif. (Ripon Christian High/Seattle University)				
20	Chad Baker-Mazara	\ G	6-7	190	So.	TR	9.5	2.9	1.1	Santo Domingo, Dominican Republic (SPIRE Academy (Ohio)/Duquesne)				
21	Jared Barnett	G	6-1	145	Jr.	SQ	0.5	0.3	0.5	Los Angeles, Calif. (Westchester High)				
22	Tahirou Diabate^	F	6-9	225	*Sr.	TR	9.6	5.1	0.4	Bamako, Mali (Teikyo Nagaoka High (Niigate, Japan)/Portland)				
23	Joshua Tomaić	F	6-9	230	*Sr.	1L	4.6	3.3	0.6	Lanzarote, Spain (Canarias Academy/University of Maryland)				
24	Tyler Broughton	G	6-4	190	So.	SQ	0.0	0.0	0.3	Ladera Ranch, Calif. (Tesoro High)				
25	Max Wilson	G	6-5	190	Fr.	HS				Vienna, Va. (Oakton High)				
31	Nathan Mensah	F	6-10	230	Sr.	3L	8.1	5.9	0.5	Labadi, Accra, Ghana (Findlay Prep (Nev.))				
33	Aguek Arop	F	6-6	220	Sr.	3L	4.2	2.3	0.7	Omaha, Neb. (Omaha South High)				
42	Triston Broughton	G	6-4	190	So.	SQ	0.0	0.0	0.0	Ladera Ranch, Calif. (Tesoro High)				

<sup>^ -</sup> Stats from the final full season at his previous Division I institution. \* - utilizing the extra year of eligibility offered by the NCAA due to COVID-19. + - Will sit out the 2021-22 season due to NCAA transfer rules

Head Coach:

Brian Dutcher (Minnesota, 1982), Fifth Season (23rd Season Overall at SDSU)

Assistant Coaches:

David Velasquez (San Diego State, 2007), Ninth Season (20th Season Overall at SDSU)

David Velasquez (San Diego State, 2007), Ninth Season (20th Season Overall at SDS) Chris Acker (Chaminade, 2004), Third Season (Third Season Overall at SDSU)

JayDee Luster (Wyoming, 2011) First Season (First Season Overall at SDSU)
Mark Fisher (Michigan, 2001), Ninth Season (20th Season Overall at SDSU)
Matt Soria (San Diego State, 2002), 15th Season (22nd Season Overall at SDSU)
JD Pollock (Kennesaw State, 2009), Fifth Season (Fifth Season Overall at SDSU)

Michael Sohikish (San Diego State, 2019) Second Season (Sixth Season Overall at SDSU)

Assistant A.D. - Director of Operations: Director of Player Development: Graduate Assistant:

## **PRONOUNCIATIONS**


**Assistant to the Head Coach:** 

**Keshad** Johnson Nathan **Mensah** Cade Alger Triston & Tyler Broughton Adam **Seiko** AL-jer (like Alger Hiss) BROUGHT-in KEY-shawd MENSE-ah SAY-coe Aguek Arop Tahirou Diabate **Trey Pulliam** Jaedon LeDee Joshua Tomaić uh-GWUK uh-ROPE Tah-HERO DEE-uh-BOT-aye JAY-den tray pull-EE-um toe-MY-itch

<sup>\* -</sup> utilizing the extra year of eligibility offered by the NCAA due to COVID-19. + - Will sit out the 2021-22 season due to NCAA transfer rules

# SDSU BROADCAST ROSTER

Boise State vs. San Diego State | Steve Fisher Court at Viejas Arena | San Diego, Calif. | Jan. 22, 2022



# 0 **Keshad Johnson** 

Forward 6-7. 210. Junior - 2L Oakland, Calif. San Leandro High

PPG: **6.9** RPG: **4.6** APG: **2.0** FG%: 55.6 3FG: 8.3 FT%: 57.6



Adam Seiko

Guard 6-3. 210. Senior - 3L Boston, Mass. Sierra Canyon High (Calif.)

PPG: **5.9** RPG: **2.6** APG: **1.0** FG%: 43.5 3FG%: 42.9 FT%: 80.0



#3 Matt Bradley

Guard 6-4, 220, Senior - TR San Bernardino, Calif. Wasatch Academy/California

PPG: 15.8 RPG: 4.9 APG: 2.1 FG%: 42.4 3FG%: 32.1 FT%: 80.0



Trey Pulliam

Guard 6-3, 180, Senior - 2L Bryan, Texas Consolidated High/Navarro College PPG: **9.9** RPG: **3.0** APG: **3.9** FG%: **40.4** 3FG%: **38.5** FT%: **67.7** 



# 5 **Lamont Butler** 

Guard 6-2, 200, Sophomore - 1L Moreno Valley, Calif. Riverside Poly High

PPG: **9.9** RPG: **2.6** APG: **2.1** FG%: **43.3** 3FG%: **45.0** FT%: **75.0** 



# 10 Keith Dinwiddie Jr.

Guard 6-0, 185, Sophomore - SQ Los Angeles, Calif. Fairfax Senior High

PPG: 3.5 RPG: 0.9 APG: 0.5 FG%: **32.0** 3FG%: **30.3** FT%: **75.0** 



#11 Demarshay Johnson Jr.

6-9, 210, Freshman - HS Richmond, Calif. Salesian College Prep

- RPG: - APG: FG%: - 3FG%: - FT%:



# 14 Cade Alaer

Forward 6-9, 190, Sophomore - SQ Ripon, Calif. Ripon Christian High/Seattle U

PPG: 0.0 RPG: 0.3 APG: 0.0 FG%: **00.0** 3FG%: **00.0** FT%:



# 20 Chad Baker-Mazara

6-7, 190, Sophomore - TR Santo Domingo, Dominican Republic SPIRE Academy/Duquesne

PPG: **5.2** RPG: **1.8** APG: **0.6** FG%: **39.3** 3FG%: **30.0** FT%: **89.5** 



# 21 Jared Barnett

Guard 6-1, 165, Junior - SQ Los Angeles, Calif. Westchester High

PPG: 0.0 RPG: 0.2 APG: 0.0 FG%: **00.0** 3FG%: - FT%:



# 22 Tahirou Diabate

Forward 6-9, 225, Senior - TR Bamako, Mali Teikyo Nagaoka High/Portland

PPG: 1.7 RPG: 2.2 APG: 0.0 FG%: **30.0** 3FG%: **00.0** FT%: **50.0** 



# 23 Joshua Tomaić

Forward 6-9, 230, Senior - 1L Lanzarote, Canary Islands, Spain Canarias Academy/Maryland

PPG: 2.3 RPG: 1.7 APG: 0.4 FG%: 37.5 3FG%: 28.6 FT%: 54.5



#31 Nathan Mensah

Forward 6-10, 230, Senior - 3L Labadi, Accra, Ghana Findley Prep (Nev.)

PPG: **7.8** RPG: **7.8** APG: **0.7** FG%: **45.3** 3FG%: **33.3** FT%: **50.0** 



# 33 Aguek Arop

Forward 6-6, 220, Senior - 3L Omaha, Neb. Omaha South High

PPG: 4.5 RPG: 4.0 APG: 0.5 FG%: **47.5** 3FG%: **33.3** FT%: **38.5** 



Head Coach

## **Brian Dutcher**

5th season (106-34, 55-18 MW) USA Today National Coach of the Year 2x NABC Divison I District 17 Coach of the Year IISRWA District IX Couch of the Year 2x MW Coach of the Year Naismith Coach of the Year Finalist



Assistant Coach

Dave Velasquez

9th season (211-72, 110-35 MW) Defensive emphasis

20th season overall at SDSU In 2002-03 was a student manager, then head manager, walk-on, scholarship athlete, director of player development and



Assistant Coach

Chris Acker 3rd season (63-10, 33-4 MW)

Offensive emphasis 7th season as a Division 1 AC In 6 seasons as HC at Citrus College (92-9), and led Citrus to a California state title in



Assistant Coach

JayDee Luster 1st season (10-3, 2-0 MW)

Recruiting emphasis 6th season as a Division I AC



## **BRIAN DUTCHER**

Head Coach
Fifth Season ● 23rd Season Overall at SDSU ● Minnesota, 1982

Brian Dutcher enters his fifth season as San Diego State head coach after four years in which he led the Aztecs to four Mountain West title games, its conference-record 11th, 12th, 13th and 14th Mountain West crowns and two NCAA tournament bids. He is the only coach in the 100-year history of San Diego State men's basketball to win at least 20 games in each of his first four seasons at the helm of the program.

In the COVID-affected season of 2020-21, the Aztecs were once again the cream of the Mountain West crop posting a 23-5 record, including a 14-3 mark in league play. San Diego State won the league's regular season and tournament crowns to earn an automatic bid to the NCAA tournament, where it was a 6-seed. For the second straight year, Dutcher was named Coach of the Year of both the Mountain West and NABC Division I District 17.

The Aztecs opened the season with a win over No. 22 UCLA and just over two weeks later won at No. 23 Arizona State. The team reached the Mountain West title game for the fourth straight season and earned a measure of revenge in the championship game, defeating Utah State, 68-57, the team that had knocked them off in the previous two league title games.

In 2019-20 his squad ripped off a program-record 26 straight wins to open the season and peaked, for eight weeks, at a No. 4 ranking in both the Associated Press and USA Today Coaches top-25 polls, before finishing the regular season at No. 6. The Aztecs went 30-2 on the year, including 17-1 in Mountain West play and Dutcher earned USA Today National Coach of the Year, Mountain West Coach of the Year (in both the coaches and media polls), National Association of Basketball Coaches (NABC) Division I District 17 Coach of the Year and United States Basketball Writers Association (USBWA) District IX Coach of the Year. In addition, he was one of five finalists for the 2020 Werner Ladder Naismith Men's College Coach of the Year Award.

In program history, his team's 30 wins in 2019-20 are the third most in a season and its two defeats are the fewest. SDSU's 17 wins in conference play are the most in program history, and its one loss is the fewest in the Aztecs' Division I era and equals the fewest since 1926-27, when it moved from junior college competition to the National Association of Intercollegiate Athletics (NAIA). San Diego State opened the 2019-20 league slate with a 15-game winning streak which set a new Mountain West record.

Led by junior guard and consensus All-American Malachi Flynn, the team won the Continental Tires Las Vegas Invitational with a blow out victory over Creighton and a 16-point comeback win against lowa in the championship game. A month later, the Aztecs handed Utah a 28-point drubbing in the Basketball Hall of Fame Classic three days after the Utes defeated then No. 6 Kentucky.

In addition to Flynn, forwards Matt Mitchell and Yanni Wetzell and guard KJ Feagin, were recognized by the MW in its postseason awards as well as numerous national outlets.

With the expected return for the postseason of forward Nathan Mensah, who had been sidelined for the final 19 games of the year, San Diego State was poised for a deep run in the NCAA Tournament. The Aztecs were projected to be either a No. 1 or No. 2 seed and some felt were a Final Four team, but the coronavirus pandemic put an end to the postseason and fans were left to wonder what could have been.

In 2017-18, his inaugural season as Aztecs head coach, Dutcher was the only Division I head coach to guide his team to the NCAA Tournament after going 22-10 in the regular season, including winning the 2018 Mountain West Tournament championship.

Dutcher, who took the helm of the program following Steve Fisher's retirement announcement on April 11, 2017, was on The Mesa for all 18 of Fisher's seasons. He held the title of associate head coach/head coach in waiting for the six years prior to his ascension to the top job and is the 15th head coach in the program's history.

Over the course of his 21 years at San Diego State, Dutcher has helped the Aztecs reach the postseason 14 times, including nine trips to the NCAA tournament, win a conference-best 12 Mountain West titles and record 15 seasons of at least 20 victories

Since 2008-09, Dutcher and SDSU twice advanced to the NCAA Sweet 16 (2011, 2014) and NIT semifinal round (2009, 2016), won at least 25 games eight times and captured nine MW championships (six regular season, three tournament).

Dutcher arrived at San Diego State shortly after Fisher was hired on March 26, 1999. In his first year in "America's Finest City," the Aztecs won only five games, but improved upon their win total from the season before. After that, San Diego State posted a 14-14 record in 2000-01, before winning the 2002 MW Championship, earning an NCAA tournament bid, and finishing with a 21-12 record. The 2002-03 campaign saw SDSU receive an NIT invitation, which culminated in the program's first Division I postseason victory.

After helping attract the program's first McDonald's All-American to the 2002-03 squad, Dutcher assisted in securing the signatures of future starters and all-league performers Brandon Heath and Marcus Slaughter. The duo started their first two seasons on The Mesa, leading to the 2005-06 campaign that produced the school's first MW regular-season and tournament title sweep.

The Aztecs advanced to the NCAA tournament and ultimately won a then-school-record 24 games. That appearance led to a string of 10 consecutive postseason berths.

From the 2006-07 campaign through 2008-09, San Diego State registered 20 or more wins and went to three straight NITs. In 2009, the Aztecs advanced to the NIT semifinals and broke the previous school record with 26 victories. That run to the 2009 NIT semifinals was a springboard to the most successful run in SDSU basketball history. Led by future NBA first-round draft pick and two-time NBA champion Kawhi Leonard, the 2009-10 Aztecs won the MW Championship, advanced to the NCAA tournament and fell four points shy of moving on to the second round before finishing with a 25-9 record.

The NCAA experience from the 2009-10 squad proved fruitful in 2010-11, when it returned all five starters, including Leonard, and freshman Jamaal Franklin, who would turn out to be a future MW Player of the Year and NBA draft selection. With Dutcher on staff, SDSU won its first 20 games of the year, shared the MW regular-season title,

and captured the MW tournament crown. The Aztecs moved on to the NCAA tournament as a No. 2 seed and won the program's first Division I NCAA tournament game. San Diego State, which was ranked as high as No. 4 and received first-place votes at one point in the season, advanced to the Sweet 16 and fell to the eventual national champion, finishing with a school-record 34 wins, a mark that still stands today. The Aztecs' also found themselves in the final top-25 polls, ranking sixth in the AP and 11th in the USA Today Coaches Poll. Five months after SDSU's record-setting 2010-11 campaian. the University elevated Dutcher to associate head coach/head coach in waiting.

In his first season with his new title, Dutcher and the Aztecs advanced to the 2012 NCAA fournament as an at-large team and recorded 26 wins. The next season, San Diego State was again an at-large selection to the NCAA tournament, moved on to the round of 32 for the second time in three years and finished with 23 victories.

Another NCAA Sweet 16 run was in the cards in Dutcher's third season as the head coach in waiting. The Aztecs opened the campaign by winning 21 of their first 22 games, including 20 in a row at one point, and were led by seniors Xavier Thames, who would become an NBA draft pick, and Josh Davis. SDSU won the program's second outright Mountain West regular-season title and later swept through two games in Spokane, Washington, to secure its second Sweet 16 appearance in four seasons. San Diego State compiled 31 wins and finished the season ranked 13th in the AP and 12th in the Coaches after rising to as high as fifth nationally in both polls.

The 2014-15 campaign saw the Aztecs spend their fifth straight season in the top 25. In the process of winning 27 games, San Diego State grabbed its second straight MW regular-season crown and earned an at-large invitation to the NCAA tournament where they defeated St. John's in the round of 64. One season later, the Aztecs found themselves in the NIT after winning the MW by three games with a 16-2 record. Nevertheless, San Diego State won three games and qualified for the NIT national semifinals, eventually logging 28 victories.

SDSU completed the 2016-17 slate with a 19-14 record despite experiencing a rash of injuries. The 2016 Hawaiian Airlines Diamond Head Classic champions entered 2017-18 as one of 12 teams to have won at least 19 games in 12 consecutive seasons, which was a sign of things to come in Dutcher's first year.

Dutcher's first roster as head coach featured a pair of seniors that had won multiple Mountain West titles and owned NCAA tournament experience in Trey Kell and Malik Pope.

Prior to coming to SDSU, Dutcher spent 10 seasons on Steve Fisher's bench at Michigan, where the program reached the postseason each year and participated in the NCAA Tournament eight times, including three trips to the Final Four and the championship game including a national championship in 1989.

### Brian Dutcher Year-By-Year (Division I Only)

32-Season Career Totals

		Ove	rall	Conte	erence	
Year	School (Position)	W-L	Pct.	W-L	Pct.	Postseason/Championships
10 Seasor	ns at Michigan (AC)	233-98	.704	111-67	.624	8 NCAAs, 10 Postseason Appearances, NCAA Champion (1989), NCAA Runner Un (1992-93)

						1, , , , ,
		Ove	rall	Confe	rence	
Year	School (Position)	W-L	Pct.	W-L	Pct.	Postseason/Championships
1999-00	SDSU (Asst. HC)	5-23	.179	0-14	.000	
2000-01	SDSU (Asst. HC)	14-14	.500	4-10	.286	
2001-02	SDSU (Asst. HC)	21-12	.636	7-7	.500	NCAA 1st round; MW Tournament
2002-03	SDSU (Asst. HC)	16-14	.533	6-8	.429	NIT second round
2003-04	SDSU (Asst. HC)	14-16	.467	5-9	.357	
2004-05	SDSU (Asst. HC)	11-18	.379	4-10	.286	
2005-06	SDSU (Asst. HC)	24-9	.727	13-3	.813	NCAA 1st Round; MW RS, Tournament
2006-07	SDSU (Asst. HC)	22-11	.667	10-6	.625	NIT 2nd Round
2007-08	SDSU (Asst. HC)	20-13	.606	9-7	.563	NIT 1st Round
2008-09	SDSU (Asst. HC)	26-10	.722	11-5	.688	NIT Semifinals
2009-10	SDSU (Asst. HC)	25-9	.735	11-5	.688	NCAA 1st Round; MW Tournament
2010-11	SDSU (Asst. HC)	34-3	.919	14-2	.875	NCAA Sweet 16; MW RS, Tournament
2011-12	SDSU (HCIW)	26-8	.765	10-4	.714	NCAA 2nd Round; MW RS
2012-13	SDSU (HCIW)	23-11	.676	9-7	.563	NCAA 3rd Round
2013-14	SDSU (HCIW)	31-5	.861	16-2	.889	NCAA Sweet 16; MW RS
2014-15	SDSU (HCIW)	27-9	.750	14-4	.778	NCAA 3rd Round; MW Co-RS
2015-16	SDSU (HCIW)	28-10	.737	16-2	.889	NIT Semifinals; MW RS
2016-17	SDSU (HCIW)	19-14	.576	9-9	.500	
2017-18	SDSU (HC)	22-11	.667	11-7	.611	NCAA 1st Round; MW Tournament
2018-19	SDSU (HC)	21-13	.617	11-7	.611	
2019-20	SDSU (HC)	30-2	.966	17-1	.944	MW Regular Season (postseason canceled)
2020-21	SDSU (HC)	23-5	.821	14-3	.824	NCAA 1st Round, MW RS & Tournament
2021-22	SDSU (HC)	10-3	.769	2-0	1.000	
4+ Seasons	as HC	106-34	.757	55-18	.753	
22 Season at SDSU		493-243	.670	223-132	.628	10 NCAAs, 15 Postseason Appearances
		Ove			rence	
		W-L	Pct.	W-L	Pct.	Postseason

334-199 .627

18 NCAAs, 25 Postseason Appearances

Points

Season 13 vs. UC San Diego (12/22/21) Career 15 vs. Wyoming (1/30/21)

Rebounds

Season 11 at UNLV (1/1/22) Career 13 vs. San Jose State (2/8/21)

**Assists** 

Season 4 vs. UC San Diego (12/22/21) Career 4 vs. UC San Diego (12/22/21)

Field Goals

Season 6 vs. UC San Diego (12/22/21) Career 6 vs. UC San Diego (12/22/21) 6 vs. Wyoming (1/30/21)

Field Goals Attempted

Season 8 at UNLV (1/1/22) 8 vs. UC San Diego (12/22/21) Career 12 vs. Texas Southern (11/5/19)

**Three-Point Field Goals** 

Season 1 vs. UC San Diego (12/22/21) Career 3 vs. UC Irvine (11/27/20)

Three-Point FG Attempted

eason 2 at UNLV (1/1/22)
2 vs. UC San Diego (12/22/21)
2 at Michigan (12/4/21)
2 vs. Arizona State (11/18/21) 1)

7 vs. Texas Southern (11/5/19)

Free Throws

Career

 Season
 4 vs. Colorado State (1/8/22)

 4 vs. UT Arlington (11/20/21)

 Career
 4 vs. Colorado State (1/8/22)

 4 vs. UT Arlington (11/20/21)

Free Throws Attempted

Season 6 vs. Colorado State (1/8/22) Career 6 vs. Colorado State (1/8/22)

<u>Steals</u>

Season 2 vs. Saint Mary's (12/17/21) 2 vs. Long Beach State (11/30/21) Career 3 vs. Texas Southern (11/5/19)

Blocked Shot

Geason 3 vs. UC San Diego (12/22/21) Career 3 vs. UC San Diego (12/22/21)

Minutes Played

Season 30:24 vs. Saint Mary's (12/17/21) Career 30:24 vs. Saint Mary's (12/17/21)



# 0 • KESHAD JOHNSON

FORWARD • 6-7 • 210 • JUNIOR - 2L OAKLAND, CALIF. (SAN LEANDRO HIGH)

2021-22 - Mountain West Player of the Week (Jan. 3)

#### **Quick Hits**

- In 2020-21, averaged 11.8 pts., 10.7 rebs., 2.0 assists, 1.6 blocks per 40 minutes played.
- Has earned a starting role in his junior campaign.
- A tremendous leaper whose game is played above the rim.
- A four-star prospect (ESPN) and one of the top-25 high school players in the state of California in his senior season.

#### **Season Highlights**

- Made the first start of his career vs. UC Riverside (11/9), his 43rd game as an Aztec.
- Grabbed a season-best 6 rebounds at Brigham Young (11/12).
- Enjoyed his best college game with 10 pts (4-of-6 FG), 2 asst, 1 steal & 1 block vs. Arizona State (11/18)
- Led the team w/7 rebs & recorded career-highs in minutes (25:10), assists (4) and free throws (4) vs. UT Arlington (11/20)
- Against Georgetown (11/25) scored 8 pts & combined w/ his 18 points in the previous two
  games, it marked the second highest three game scoring stretch of his career. (He scored 29
  points in the three games between Jan. 28-to-Feb. 8 in the 2020-21 season).
- Produced season bests w/ two steals and four field goals vs. Long Beach State (11/30).
- Equaled a season-best w/7 boards at Michigan (12/4).
- Played a career-high 30:24 vs. Saint Mary's (12/17).
- Set career-bests in FGs (6), assists (4), FTs (4) & blocks (3) vs. UC San Diego (12/22) as well as scoring a season-high 13 pts.
- Name Mountain West Player of the Week for his 10-point & 11-rebound double double at UNLY (1/1)...it is the first double double of his collegiate career.
- Reached double digit points for the third straight game, 10 pts vs. Colorado St. (1/8).

#### Trendina

- In his last four games, is averaging 9.8 pts on 15-of-23 FG (.652), 1-of-4 3FG (.250) & 8-of-14 FT (.571), and 5.8 rebounds, 1.0 blocks, 1.3 assists & 0.8 steals.
- In three road games in 2021-22, he averages 6.0 pts, 8.0 rebs. & 0.7 blocks.
- Leads the team with 15 dunks including a single-game high 4 vs. Long Beach State (11/30).
- Has played in 30 consecutive games, the longest streak of his collegiate career.
- When he grabs multiple offensive boards in a game, including the Aztecs 79-49 win over No. 20 Coloraod State, he averages 5.8 points, 5.8 rebounds, and SDSU is 13-3 in those games.
- 13 starts this year are his first as an Aztec.
- In his career, when he has at least 4 rebounds in a game the Aztecs are 17-3, and he averages 6.5
  points, 6.2 rebounds and 1.1 assists in those games.

## (KEY-shawd)

Opponent	GS	MP	FG	3FG	FT	O-D-R	PF	TP	Α	TO	S	В
UC RIVERSIDE	*	18	2-4	0-1	0-3	2-0-2	2	4	0	2	1	0
at Brigham Young	*	19	1-4	0-1	1-2	2-4-6	1	3	0	3	0	0
ARIZONA STATE	*	23	4-6	0-2	2-2	1-2-3	3	10	2	_1_	1	_1
UT ARLINGTON	*	25	2-4	0-0	4-4	2-5-7	2	8	3	0	0	_1
vs. Georgetown	*	20	3-4	0-0	2-3	0-4-4	2	8	0	1	0	0
vs. Southern California	*	22	1-3	0-1	1-3	1-2-3	1	3	1	0	0	0
LONG BEACH STATE	*	18	4-6	0-0	0-0	0-3-3	4	8	1	_1_	2	0
at Michigan	*	22	2-6	0-2	12	3-4-7	0	5	0	_1_	0	_1
CAL STATE FULLERTON	*	16	1-3	0-1	0-0	0-2-2	4	2	3	2	1	_1
vs. Saint Mary's	*	30	2-3	0-0	2-3	0-2-2	0	6	0	1	2	0
UC SAN DIEGO	*	27	6-8	1-2	0-2	1-6-7	0	13	4	1	0	3
SAN DIEGO CHRISTIAN	Ca	nceled										
at UNLV	*	30	4-8	0-1	2-3	3-8-11	3	10	0	_1_	0	_1
FRESNO STATE	Po	stponed										
COLORADO STATE	*	27	3-4	0-0	4-6	2-1-3	2	10	1	2	1	1
at Wyoming	Po	stponed										
at New Mexico	Po	stponed										
BOISE STATE												
UNLV												
at Utah State												
NEW MEXICO												
at Colorado State												
at San Jose State												
AIR FORCE												
UTAH STATE												
at Fresno State												
at Boise State												
SAN JOSE STATE												
TBD												
at Nevada												

MISCELLANEOUS :	51A15/5A	N DIEGO STATE	: KECOKD	
2021-	22 Season Games	SDSU W/L	Career Games	SDSU W/L
Double-Figure Scoring	Junies	4-0	Guilles	6-0
15-Point Games	0	0-0	1	1-0
Double-Figure Rebounding	1	1-0	3	3-0
Led SDSU in Scoring	0	0-0	0	0-0
Led SDSU in Rebounding	3	2-1	7	5-2
Led SDSU in Assists	1	1-0	1	1-0
Multiple Steals	2	2-0	5	5-0
One Turnover or Less	9	7-2	48	41-7

Current	Lor
30	30
21	2
3	:
-	2
	30 21 3

<sup>\* -</sup> Denotes an active streak

IUHI	<b>ILUNI</b>	CADEED	STATISTICS
ш	M 21 11M	LAKFFR	JIAIIJIII J

JUIII	<u> 13011 (</u>	<u>ANLLN JI</u>	AIIJIICJ	)															
Year	G-GS	MinAvg.	FG-FGA	Pct.	3P-3PA	Pct.	FT-FTA	Pct.	OR	DR	Reb	Avg.	PF-D	AT	TO	BS	ST	Pts	Avg.
19-20	18-0	107-5.9	12-34	.353	4-18	.222	6-16	.375	12	18	30	1.7	12-0	4	8	1	5	34	1.9
20-21	24-0	321-13.4	33-73	.452	7-21	.333	22-40	.550	25	61	86	3.6	26-1	16	12	13	6	95	4.0
21-22	13-13	295-22.7	35-63	.556	1-12	.083	19-33	.576	17	43	60	4.6	24-0	15	16	9	8	90	6.9
ΤΟΤΔΙ	55-13	723-13.1	80-170	.471	12-51	.235	47-89	.528	54	122	176	3.2	62-1	35	36	23	19	219	4.0

**Points** 

12 vs. Saint Mary's (12/17/21) Season 14 at Air Force (1/22/21) Career

Rebounds

7 at UNLV (1/1/22) Season Career 7 at UNLV (1/1/22)

**Assists** 

3 at UNLV (1/1/22) Season 5 vs. San Jose State (2/8/21) Career 5 at Air Force (1/22/21)

Field Goals

4 vs. UC San Diego (12/22/21) 4 vs. Saint Mary's (12/17/21) 4 vs. Cal State Fullerton (12/8/21) 5 at Air Force (1/22/21) Career

Field Goals Attempted

10 vs. UC San Diego (12/22/21) 10 vs. UC San Diego (12/22/21)

**Three-Point Field Goals** 

4 vs. Saint Mary's (12/17/21) Season Career 4 vs. Saint Mary's (12/17/21) 4 at Air Force (1/22/21) 4 vs. Colorado State (1/2/21)

Three-Point FG Attempted

6 vs. UC San Diego (12/22/21) Career 6 vs. UC San Diego (12/22/21) 6 at Air Force (1/22/21) 6 vs. Colorado State (1/2/21)

**Free Throws** 

2 at UNLV (1/1/22) 2 vs. UT Arlington (11/20/21) 6 vs. Pepperdine (12/6/20)

Free Throws Attempted

2 at UNLV (1/1/22) Season 2 vs. UT Arlington (11/20/21) 8 vs. Pepperdine (12/6/20)

Steals

2 vs. Cal State Fullerton (12/8/21) Season Career 3 vs. Jackson State (11/27/18)

**Blocked Shots** 

Season

Career 1 at New Mexico (2/5/19) 1 at San Jose State (2/2/19)

**Minutes Played** 

38:06 at UNLV (1/1/22) Season 38:06 at UNLV (1/1/22)



# 2 ● ADAM SEIKO

Opponent UC RIVERSIDE

at Brigham Young

ARIZONA STATE

UT ARLINGTON

vs. Georgetown

at Michigan

nt IINIV

vs. Saint Mary's UC SAN DIEGO

FRESNO STATE

at Wyoming

BOISE STATE

at Utah State

NEW MEXICO

at Colorado State

at San Jose State AIR FORCE

**UTAH STATE** 

at Fresno State

SAN JOSE STATE TBD

Double-Figure Scoring

Led SDSU in Scoring

Led SDSII in Assists

One Turnover or Less

**Multiple Steals** 

Led SDSU in Rebounding

15-Point Games

UNLV

at New Mexico

COLORADO STAT

vs. Southern California

LONG BEACH STATE

CAL STATE FULLERTON

SAN DIEGO CHRISTIAN

GUARD • 6-3 • 210 • SENIOR - 3L BOSTON, MASS. (SIERRA CANYON HIGH (CALIF.)) (SAY-coe)

0

12

Caree

0-0

0-0

0-0

2-1

7-1

2021-22 GAME-BY-GAME STATISTICS

0-2 0-2 0-0

0-4 0-3 2-2

2-2 1-1 0-0

4-4 4-4 0-1

INJ

INJ

32

Canceled

Postponed

Postponed

**Postponed** 

INJ

30 4-10

MISCELLANEOUS STATS/SAN DIEGO STATE RECORD

SDSU W/I

0-0

0-0

1-0

2-7 1-5 0-0 0-3-3

2-4 2-4 0-0 0-1-1

MP FG 3FG FT O-D-R PF TP

1-5 1-5 0-0 1-1-2 0

38 1-2 0-1 2-2 0-7-7 2 4 3

3-4 0-0 4-6

3-6 0-0

0-1-1

0-2-2

1-2-3

0-2-2

1-0-1

#### **Quick Hits**

- One of the team's top on-ball defenders.
- Can play both point and shooting guard.
- After redshirting in 2017-18, has appeared in 98-of-104 games.
- 76-of-99 career buckets (76.8 percent) have been from distance and 204-of-249 shots (81.9 percent) have come from beyond the three-point line.
- Entering 2021-22 has averaged 1.5:1 assist-to-turnover ratio and 1.48 turnovers per 40 minutes played.
- In 5 games, averaged 13.0 points (.488 FG%, .469 3FG% & 1.000 FT%), 3.4 rebounds, 2.5 assists & 1.2 steals while competing for the Ugandan National Team in AfroBasket 2021.
- His 4-of-4 shooting from beyond the arc vs. Saint Mary's (12/17) marks the ninth time in the Dutcher/Fisher era that an SDSU player has been perfect from three-point range, minimum four attempts, in a game.

#### Season Highlights

- Grabbed four rebounds in the season opener vs. UC Riverside (11/9).
- Scored his first points (5) of the season at Brigham Young (11/12).
- Made a pair of threes and totaled a season-best 6 points vs. Arizona State (11/18).
- Logged a season-high 32:20 at Michigan (12/4).
- Scored a season-best 11 pts vs. Cal State Fullerton (12/8) & added season-highs in buckets (4), 3-pointers (3), steals (2) and assists (1).
- Scored a season-high 12 points on 4-of-4 shooting from the bonus distance vs. Saint Mary's
- Hit his first three 3-pointers against UC San Diego (12/22) and went on to score in double figures for the third straight game, the longest such streak in his career.
- Played a career-high 38:06 at UNLV (1/1) as the team's point guard, not his normal position.

#### As a Junior in 2020-21

- Appeared in 27 games and earned the first start of his career vs. Colorado State (1/2).
- Averaged career-bests of 4.2 points and 2.0 rebounds in 20.1 minutes per game.
- Set career-highs with 14 pts and five assists at Air Force (1/22).
- Hit a career-high 26 3-pointers & had seven games in which he hit multiple threes.

#### As a Sophomore in 2019-20

- Appeared in 29 games off the bench, including a career-high 23 straight from Nov. 22-to-Feb. 22.
- A team high 71.4 percent of his field goals were from the bonus distance (20-of-28).
- Opened the season with 22 straight games with one turnover of less.

#### As a Redshirt Freshman in 2018-19

- Made his collegiate debut vs. Arkansas-Pine Bluff on Nov. 6, 2018, scoring two points in 11 minutes.
- Played at least 10 minutes in 22-of-32 games in which he appeared.
- Scored 13 points off the bench, a 4.3 point average, in the three games (most points off the bench for SDSU) at the Maui Jim Maui Invitational (MJMI), including going 3-for-5 (.600) from

- three-point range.

Consecutive Games	Current	Long
Consecutive Games Played	5	36
Scoring A Point	9	9*
One Turnover or Less	-	22
At least One Three-Pointer	-	5
* - Denotes an active streak		

2021-22 Season

#### As a Freshman (2017-18)

Utilized his redshirt season.

#### **Trending**

- Made 10 consecutive 3-pointers from the Cal State Fullerton game to the UC San Diego contest.
- Has committed one or fewer turnovers in 87-of-98 (88.8 percent) career games and he has two or fewer turnovers in 97 career games.
- Has 19 career games with multiple 3-pointers & the Aztecs are 16-3 in those games and have won 6 straight.
- For his career, he averages 1.4 turnovers per 40 minutes played & has a better than 1.57:1 assist to turnover ratio.
- His 4-of-4 shooting from beyond the arc vs. Saint Mary's (12/17) marks the ninth time in the Dutcher/Fisher era that an SDSU player has been perfect from three-point range, minimum four attempts, in a game.
- San Diego State is 36-10 (.782) in games in which Seiko has at least one 3-pointer and is 35-7 (.833) when he shoots at least 50.0 percent from the field.
- Missed two games (vs. Southern California & Long Beach State) due to a leg injury. It is the only time in his 98-game career that he has missed consecutive games.
- Scored in double figures in the three games from Cal State Fullerton to UC San Diego, the longest such streak of his collegiate career.

### CEIVO CADEED CTATICTICS

IN THE SDSU RECORD BOOK

SINGLE SEASON

**Victories** No. 29 - 27 (2019-20)

<b>JEII</b> I/	U CAR	CER DIAIIS	11(2																
Year	G-GS	MinAvg.	FG-FGA	Pct.	3P-3PA	Pct.	FT-FTA	Pct.	OR	DR	Reb	Avg.	PF-D	AT	TO	BS	ST	Pts	Avg.
18-19	32-0	389-12.2	17-40	.425	14-33	.424	21-28	.750	3	28	31	1.0	27-0	20	19	1	9	69	2.2
19-20	29-0	359-12.4	28-65	.431	20-54	.370	7-9	.778	4	26	30	1.0	27-0	16	10	0	10	83	2.9
20-21	27-7	542-20.1	34-98	.347	27-82	.329	18-23	.783	6	48	54	2.0	39-0	37	19	0	15	113	4.2
21-22	10-7	274-27.4	20-46	.435	15-35	.429	4-5	.800	3	23	26	2.6	9-0	10	5	0	7	59	5.9
TOTAL	09_1/	1 564-16 0	00_2/10	308	76-204	272	50-65	760	16	125	1/11	1/	102-0	6.5	52	1	// 1	22/	2 2

Points

Season 26 vs. Colorado State (1/8/22) Career 29 vs. Colorado (2/13/21)\*

#### Rebounds

Season Career

8 vs. Arizona State (11/18/21) 10 at Arizona State (1/28/21)\* 10 vs. Washington State (1/9/20)\* 10 at Arizona State (2/24/19)\*

#### **Assists**

Season Career

6 vs. UC San Diego (12/22/21) 6 vs. UC San Diego (12/22/21) 6 vs. Stanford (3/10/21)\* 6 vs. Washington State (3/2/19)\* 6 vs. Stanford (2/3/19)\*

#### Field Goals

Season 10 vs. Colorado State (1/8/22) Career 10 vs. Colorado State (1/8/22) 10 vs. Washington State (1/9/20)\*

Field Goals Attompted

Field Goals Attempted

eason 18 at UNLV (1/1/22) 18 vs. Cal State Fullerton (12/8/21) areer 21 vs. Arizona State (12/3/20)\*

#### **Three-Point Field Goals**

Season 4 vs. Colorado State (1/8/22)
Career 5 vs. Stanford (2/4/21)\*
5 at Arizona (1/30/21)\*
5 vs. Colorado (2/27/20)\*
5 vs. Pepperdine (11/5/19)\*
5 at Arizona State (2/24/19)\*

#### **Three-Point FG Attempted**

Season 7 at UNLV (1/1/22) Career 9 vs. Arizona State (12/3/20)\* 9 at UCLA (1/19/20)\*

#### **Free Throws**

Season 7 vs. UT Arlington (11/20/21) 7 vs. UC Riverside (11/9/21) Career 11 vs. Texas (11/22/19)\*

#### Free Throws Attempted

Season 10 vs. Arizona State (11/18/21)
Career 11 at Washington (2/20/21)\*
11 at Arizona State (1/28/21)\*
11 at Oregon State (1/25/20)\*
11 vs. Harvard (12/29/19)\*
11 vs. Texas (11/22/19)\*

#### Steals

Season 2 vs. Colorado State (1/8/22) 2 at UNLV (1/1/22) 2 vs. UC San Diego (12/22/21) 2 vs. Saint Mary's (12/17/21) 2 at Michigan (12/4/21) 2 vs. Arizona State (11/18/21) Career 4 vs. Colorado (3/13/19)\*

#### **Blocked Shots**

Season 1 vs. Georgetown (11/25/21) 1 vs. UC Riverside (11/9/21) Career 2 vs. San Francisco (12/5/18)\*

2 at Saint Mary's (12/1/18)\*

#### Minutes Played

Season 36:11 vs. Saint Mary's (12/17/21) Career 42 vs. Washington (2/27/20)\*

\*-at California

# 3 ● MATT BRADLEY



GUARD ● 6-4 ● 220 ● SENIOR - TR SAN BERNARDINO, CALIF. (WASATCH ACADEMY (UTAH)/CALIFORNIA)

2021-22 - Mountain West Player of the Week (Jan. 10)

2020-21 - Second-Team All-Pac-12

2019-20 - Second-Team All-Pac-12, two-time Pac-12 Player of the Week

#### Rankings (through the games of Jan. 20)

- NCAA No. 153 Free Throw Percentage (.800), No. 162 Points per Game (15.8), No. 265 -Field Goal Percentage (.424), No. 301 - Free Throws Made (44)
- <u>MW</u> No. 5 Free Throw Percentage (.800), No. 11 Scoring (15.7/g), No. 11 Field Goal Percentage (.424), No. 12 - Steals (1.2/q); No. 20 - Rebounds (4.9/q)

#### **Quick Hits**

- In 2020-21, was 1-of-5 players in Division I to average 18.0 points per game, while shooting at least .455 from the field, .364 from the bonus distance, a minimum of .821 from the line, and grabbing 4.6 rebounds per game.
- 1,292 pts. in 85 career games entering 2021-22 (1-of 12 players nationally to score at least 1,290 points in the last three seasons) & left Cal as the No. 21 career scorer.
- Included on the Preseason Wooden, Naismith & Jerry West Shooting Guard Award watch lists.
- A physical nightmare to guard...too strong for most guards and fast for most forwards.
- Among active Division I players, ranks No. 43 in points per game (15.2), No. 46 in free throws (339), & No. 62 in total points (1,494).

#### Season Highlights

- Led the Aztecs w/23 points vs. UC Riverside (11/9) the most in an Aztec debut since Jerome Habel scored 23 points vs. California on Nov. 18, 2006.
- vs. UC Riverside, did not attempt a 3-pointer in a game for just the 10th time in his college career
  and just the second time since his freshman year (2018-19).
- Grabbed a season high 8 rebounds vs. Arizona State (11/18).
- Matched a season-best with 7 FTs and hit his first two 3-pointers vs. UT Arlington (11/20).
- Matched season bests w/ 3 assists & 1 block vs. Georgetown (11/25).
- Had 10 of the Aztecs first 12 points vs. Long Beach State (11/30).
- Had back-to-back 22 point efforts (at Michigan 12/4 & vs. Cal State Fullerton 12/8).
- Played a season-high 36:11 vs. Saint Mary's (12/17).
- Matched his career-best w/ 6 assists vs. UC San Diego (12/22).
- Led SDSU w/ a season-best 26 points vs. No. 20 Colorado State

#### As a Junior at California (2020-21 Season)

<u>Pac-12 Rankings:</u> No. 3 in scoring, No. 8 in free throw percentage, No. 9 in 3-point field goals, No. 24 in 3-point field goal percentage

NCAA Rankings (top-200): No. 66 in points per game, No. 78 in free throws, No. 114 in free throw percentage, No. 115 in free throw attempts, No. 145 in points, No. 198 in field goal percentage

#### As a Sophomore at California (2019-20 Season)

<u>Pac-12 Rankings:</u> No. 2 in free throw percentage, No. 5 in scoring, No. 7 in 3-point field goals, No. 8 in minutes, No. 10 in 3-point field goal percentage

NCAA Rankings (top-200): No. 81 in points, No. 84 in free throws, No. 98 in points per game, No. 115 in field goal attempts, No. 144 in field goals, No. 161 in free throw attempts, No. 162 in minutes, No. 169 in 3-point field goals, No. 195 in field goal percentage

#### As a Freshman at California (2018-19 Season)

<u>Pac-12 Rankings:</u> No. 1 in 3-point field goal percentage, No. 10 in free throw percentage

#### Trending

- In 3 road games this season is averaging 15.7 points, 4.7 rebounds, 1.3 assists and 1.3 steals in 29.7 minutes.
- In 7 career games (6-1) against Mountain West opponents, five of which came while at Cal, has averaged 17.6 points (39-of-82 FG, .476; 16-of-34 3FG, .471 & 29-of-34 FT, .853), with 4.6 rebounds, 1.3 assists & 1.0 steals.
  - In the last 62 games (25-37 record) has reached double figures 58 times, including 11 times (10-1) in 13 games as an Aztec.
- One of two active guards in Division I, whose first collegiate season was in 2018-19, to have at least 1,494 points, 436 rebounds and shot .433 from the floor and at least .392 from 3-point distance for his career (also: Tevin Brown at Murray State). But he is the only player to do it in less than 100 games.
- Hit the first 3-pointers of the season vs. UT Arlington (11/20); that halted a streak of three consecutive games without at least one made shot from the bonus distance, the longest
  of his career.

#### 2021-22 GAME-BY-GAME STATISTICS MP FG 3FG FT O-D-R PF TP A TO Opponent UC RIVERSIDE 33 8-13 0-0 7-9 1-1-2 1 23 at Brigham Young 23 4-11 0-2 0-0 2-1-3 ARIZONA STATE 30 3-11 0-4 6-10 1-7-8 3 12 UT ARLINGTON 3-9 2-5 7-7 1-5-6 3 15 2 18 31 7-16 1-5 3-5 0-7-7 vs. Georgetown vs. Southern California 1-7 0-4 0-4-4 4 12 2 LONG BEACH STATE 25 4-8 1-2 3-4 0-7-7 33 9-16 2-5 2-3 at Michiaan 0-4-4 3 22 2 CAL STATE FULLERTON 35 8-18 2-4 4-4 1 22 3 2 1 1-1-2 vs. Saint Mary's UC SAN DIEGO 0-3 4-4 36 5-14 31 5-12 3-6 0-0 1-4-5 1 13 SAN DIEGO CHRISTIAN Canceled 34 5-18 2-7 5-6 4-3-7 3 17 0 1 FRESNO STATE 32 10-17 4-6 2-2 1-6-7 2 26 0 COLORADO STAT at Wyoming Postponed BOISE STATE UNLV at Utah State **NEW MEXICO** at Colorado State at San Jose State AIR FORCE **UTAH STATE** at Fresno State at Boise State SAN JOSE STATE TBD at Nevado

MISCELLANEOUS STATS/CAL & SAN DIEGO STATE RECORD	

2021-	22 Season		Career	
Category	Games	SDSU W/L	Games	SDSU/Cal W/L
Double-Figure Scoring	11	10-1	82	35-47
15-Point Games	7	6-1	50	24-26
Led SDSU in Scoring	7	6-1	52	21-31
Led SDSU in Rebounding	1	1-0	14	6-8
Led SDSU in Assists	4	2-2	19	9-10
Multiple Three-Pointers	6	5-1	54	23-31
One Turnover or Less	3	2-1	33	10-23

Consecutive Games	Current	Long
Consecutive Games Played	26	70
Without Fouling Out	13	24
Scoring A Point	79	79*
At Least One Three-Pointer	3	20

<sup>\* -</sup> Denotes an active streak

BRAD	<u>) LEY C</u>	<u>AREER STA</u>	<u> ATISTICS</u>														*	- at Californ	ia
Year	G-GS	MinAvg.	FG-FGA	Pct.	3P-3PA	Pct.	FT-FTA	Pct.	OR	DR	Reb	Avg.	PF-D	ΑT	TO	BS	ST	Pts	Avg.
18-19*	31-19	880-28.0	108-263	.412	50-106	.472	68-86	.763	28	84	112	3.4	84-3	63	58	11	27	334	10.8
19-20*	32-30	1065-33.2	181-414	.437	66-172	.384	131-151	.868	22	136	158	4.9	89-3	49	75	7	15	559	17.5
20-21*	22-19	666-30.2	130-286	.455	40-110	.364	96-117	.821	23	79	102	4.6	59-2	37	61	4	8	396	18.0
21-22	13-13	401-30.8	72-170	.424	17-53	.321	44-55	.800	13	51	64	4.9	31-0	27	33	2	15	205	15.8
TOTAL	98-81	3,010-30.7	491-1,133	.433	173-441	.392	339-409	.829	86	350	436	4.4	263-8	176	227	24	65	1,494	15.2

#### Points

Season 16 vs. Long Beach State (11/30/21)
Career 18 vs. Boise State (2/25/21)
18 at Fresno State (2/18/21)
18 at UNIV (1/26/20)

#### Rebounds

Season 7 vs. Cal State Fullerton (12/8/21) Career 7 vs. Cal State Fullerton (12/8/21)

#### **Assists**

Season 8 vs. Georgetown (11/25/21) Career 8 vs. Georgetown (11/25/21) 8 at UNLV (3/3/21)

#### **Field Goals**

Season 7 vs. Long Beach State (11/30/21)
7 vs. UC Riverside (11/9/21)
Career 8 at Fresno State (2/18/21)

#### Field Goals Attempted

Season 16 vs. UC Riverside (11/9/21) Career 16 vs. UC Riverside (11/9/21)

#### **Three-Point Field Goals**

Season 2 vs. UT Arlington (11/20/21)
Career 2 vs. UT Arlington (11/20/21)
2 vs. Boise State (2/25/21)
2 at Fresno State (2/18/21)
2 at UNLV (1/26/20)

#### Three-Point FG Attempted

Season 6 at Brigham Young (11/12/21) Career 6 at Brigham Young (11/12/21)

#### Free Throws

Season 5 vs. UT Arlington (11/20/21) Career 5 vs. UT Arlington (11/20/21)

#### **Free Throws Attempted**

Season 5 vs. UT Arlington (11/20/21) Career 6 at UNLV (1/26/20)

#### **Steals**

Season 4 vs. Cal State Fullerton (12/8/21)
Career 4 vs. Cal State Fullerton (12/8/21)
4 vs. St. Katherine (12/2/20)

## Blocked Shots Season 1 vs. Cal State Fullerton (12/8/21)

1 vs. Georgetown (11/25/21)
Career 1 vs. Cal State Fullerton (12/8/21)
1 vs. Georgetown (11/25/21)
1 vs. Boise State (1/11/20)
1 vs. San Diego Christian (12/18/19)

#### Minutes Played

Season 37:29 at Michigan (12/4/21) Career 37:29 at Michigan (12/4/21)

# 4 • TREY PULLIAM

GUARD ● 6-3 ● 180 ● SENIOR - 2L BRYAN, TEXAS (CONSOLIDATED HIGH/NAVARRO COLLEGE)

2020-21 - Honorable Mention All-Mountain West

Rankings (through the games of Jan. 20)

- NCAA No. 151 Assists per Game (3.9), No. 153 Assists-to-Turnover Ratio (1.81:1), No. 252
   Minutes per Game (32:17) No. 151 Assists per Game (3.9)
- MW No. 6 Assist-to-Turnover Ratio (1.81:1), No. 8 Steals (1.3/g), No. 9 Assists (3.9/g), No. 12 - Minutes (32.3/a)

#### **Quick Hits**

- Can play both point and shooting guard & scores from all three levels.
- At the start of the 2021-22 season, among players who began their DI career in 2019-20 and are still competing, his 53 victories and .883 winning percentage (53-7) in his first two seasons rank 2nd in the NCAA and his 159 assists are tops among the group.
- Competed at Navarro College (Corsicana, Texas) for two seasons where he averaged 11.6 points,
   4.9 assists and 3.6 rebounds in 58 games.
- Reached the NJCAA Division I Region XIV championship game in 2018-19.
- Finished his Navarro career ranked second in assists (283), fifth in steals (101) and 11th in scoring (671).

#### Season Highlights

- Scored 15 pts in the season opener vs. UC Riverside (11/9).
- In a career-high 35:55, he scored 12 points at Brigham Young (11/2) and it was the first time in his major college career the team lost when he reached double digits (8-1).
- Snatched a career-best six rebs. vs. Arizona State (11/18).
- Against UT Arlington (11/20) was 5-of-5 from the line, the first time in his major college career
  he had been perfect from the line w/ more than two attempts in a game & the 5 makes are a
  career-high.
- Recorded a season-high 16 points on 7-of-9 from the field, including 1-of-1 from the bonus distance and 1-of-2 from the line.
- Played a career-high 37:29 at Michigan (12/4).
- Grabbed a career-best 7 boards vs. Cal State Fullerton (12/8).
- Totaled 15 points each in the two games against vs. Cal State Fullerton (12/8) & Saint Mary's (12/17).
- Led the team with 7 assists vs. UC San Diego (12/22).

#### As a Senior (2020-21)

MW Rankings: 1st in assist-to-turnover ratio, 5th in steals, 6th in assists

NCAA Rankings: 43rd assist-to-turnover ratio, 102nd in steals, 117th in assists, 220th in assists per game, 225th in steals per game

#### As a Junior (2019-20)

- Made his major college debut vs. Texas Southern (11/5).
- Appeared in all 32 games as a reserve; one of six players who appeared in every contest.
- Scored a season-high 18 points on 6-of-6 shooting from the floor at UNIV (1/26), becoming the
  fifth player in the Dutcher/Fisher era, and first since Zylan Cheatham (vs. Savannah State, 1128-16), to score at least 18 points without missed a shot from the field (previous four players:
  Cheatham, Aerick Sanders, Kyle Spain and Billy White).

2	2021-	22 (	SAME	-BY-	GAM	ie stai	rist	ICS				
Opponent	GS	MP	FG	3FG	FT	O-D-R	PF	TP	Α	TO	S	В
UC RIVERSIDE	*	31	7-16	1-3	0-0	1-3-4	3	15	1	2	0	0
at Brigham Young	*	36	5-14	1-6	1-2	0-3-3	3	12	4	0	0	0
ARIZONA STATE	*	31	1-5	0-1	2-4	0-6-6	3	4	4	1	1	0
UT ARLINGTON	*	31	2-6	2-2	5-5	0-1-1	4	11	2	1	1	0
vs. Georgetown	*	35	3-9	1-3	0-2	0-1-1	2	7	8	1	3	_1
vs. Southern California	*	34	4-10	1-2	2-4	0-3-3	4	11	1	3	1	0
LONG BEACH STATE	*	24	7-9	1-1	1-2	0-1-1	2	16	5	2	2	0
at Michigan	*	37	2-9	0-2	3-4	1-4-5	4	7	2	2	2	0
CAL STATE FULLERTON	*	37	5-10	1-3	4-4	0-7-7	2	15	3	5	4	_1
vs. Saint Mary's	*	36	6-11	1-1	2-2	0-1-1	3	15	6	4	1	0
UC SAN DIEGO	*	33	1-6	1-2	1-2	0-2-2	2	4	7	2	1	0
SAN DIEGO CHRISTIAN	Ca	nceled										
at UNLV		INJ										
FRESNO STATE	Pos	stponed										
COLORADO STATE	*	23	1-4	0-0	0-0	0-2-2	4	2	4	3	0	0
at Wyoming	Po	stponed										_
at New Mexico	Pos	stponed										_
BOISE STATE												
UNLV												
at Utah State												
NEW MEXICO												_
at Colorado State												_
at San Jose State												
AIR FORCE												
UTAH STATE												_
at Fresno State												_
at Boise State												_
SAN JOSE STATE												
TBD												
at Nevada												

(tray pull-EE-yum)

MISCELLANEOUS STATS/SAN DIEGO STATE RECORD											
2021- Category	22 Season Games	SDSU W/L	Career Games	SDSU W/L							
Double-Figure Scoring	7	5-2	15	13-2							
15-Point Games	4	4-0	8	8-0							
Led SDSU in Scoring Led SDSU in Rebounding	3	2-1 0-1	3 1	3-1 0-1							
Led SDSU in Assists	9	7-2	29	22-7							
Multiple Steals One Turnover or Less	3	3-0 3-2	17 48	15-2 40-8							

	Consecutive Games	Current	Lon
	Consecutive Games Played	1	71
е	Scoring A Point	26	26
_	One Turnover or Less	-	

<sup>\* -</sup> Denotes an active streak

#### <u>Trending</u>

- For his career (72 games) has a 2.15:1 assist-to-turnover ratio.
- His 30 points in the two games vs. Cal State Fullerton & Saint Mary's, is the highest two-game output of his major college career.
- In his last 23 games, has averaged 10.1 points, 4.0 assists, 3.0 rebounds compared to 4.0 points, 2.3 assists and 2.3 rebounds in his first 49 games as an Aztec.
- 13 of his 15 career double figure scoring games have come in the last 23 contests.
- In 42 career games vs. Mountain West competition (37-5) is averaging 5.5 points, on 43.0 percent shooting (95-of-221) with 2.5 rebounds, 2.6 assists and 1.0 steals.
- When he reaches double figure scoring, SDSU is 13-2 in his Aztec career.
- In his SDSU career, when he totals at least four assists in a game, the Aztecs are 19-4.
- Has played 30+ minutes in 10-of-12 games this year, including six in a row to start the season.
- Missed the first game of his Aztecs career at UNLV (1/1), snapping a 71-game streak, which included 39 straight starts.

#### IN THE SDSU RECORD BOOK

#### SINGLE SEASON

Vict<u>ories</u>

No. 11 - 30 (2019-20)

#### **PULLIAM CAREER STATISTICS**

IOLL	IAIII C	ANLLN JIF	11131163																
Year	G-GS	MinAvg.	FG-FGA	Pct.	3P-3PA	Pct.	FT-FTA	Pct.	OR	DR	Reb	Avg.	PF-D	AT	TO	BS	ST	Pts	Avg.
19-20	32-0	561-17.5	43-98	.439	7-21	.333	14-22	.636	12	48	60	1.9	42-1	60	28	2	19	107	3.3
20-21	28-28	730-26.1	85-207	.411	13-48	.271	20-30	.667	15	70	85	3.0	55-0	99	42	0	39	203	7.3
21-22	12-12	388-32.3	44-109	.404	10-26	.385	21-31	.677	2	34	36	3.0	36-0	47	26	2	16	119	9.9
TOTAL	72-40	1.679-23.3	172-414	.415	30-95	.316	55-83	.663	29	152	181	2.5	133-1	206	96	4	74	429	6.0

#### Points

Season 16 vs. Georgetown (11/25/21) Career 16 vs. Georgetown (11/25/21)

#### Rebounds

Season 6 vs. Colorado State (1/8/22) Career 6 vs. Colorado State (1/8/22)

#### **Assists**

Season 3 vs. Colorado State (1/8/22) 3 vs. Long Beach State (11/30/21) 3 vs. Georgetown (11/25/21) 3 vs. UT Atlinaton (11/20/21)

> 3 vs. Arizona State (11/18/21) 6 vs. Wyoming (1/28/21)

#### Field Goals

Career

Season 6 vs. Georgetown (11/25/21) Career 6 vs. Georgetown (11/25/21) 6 at Utah State (1/16/21)

**Field Goals Attempted** 

Season 14 vs. Southern California (11/26/21) Career 10 vs. Arizona State (11/18/21)

#### **Three-Point Field Goals**

Season 3 vs. Georgetown (11/25/21) Career 3 vs. Georgetown (11/25/21)

**Three-Point FG Attempted** 

Season 6 vs. Arizona State (11/18/21) Career 6 vs. Arizona State (11/18/21)

#### Free Throws

Season 5 vs. UC Riverside (11/9/12) Career 5 vs. UC Riverside (11/9/12) 5 vs. Nevada (3/12/21)

#### Free Throws Attempted

Season 6 vs. Arizona State (11/18/21) 6 vs. UC Riverside (11/9/12) Career 7 vs. Nevada (3/12/21) 7 at Fresno State (2/20/21)

#### Steals

Season 4 vs. Colorado State (1/8/22) Career 5 at Utah State (1/16/21)

#### **Blocked Shots**

#### Minutes Played

Season 34:50 vs. Southern California (11/26/21)
Career 30:00 vs. UT Arlington (11/20/21)



# 5 • LAMONT BUTLER

GUARD ◆ 6-2 ◆ 200 ◆ SOPHOMORE - 1L MORENO VALLEY, CALIF. (RIVERSIDE POLY HIGH)

2020-21 - Mountain West Scholar-Athlete, Academic All-Mountain West

2021-22 - Paycom Wooden Legacy All-Tournament Team

#### **Quick Hits**

- A physical point guard, who is equally comfortable getting to the rim, shooting from midrange or dishing the ball to his teammates.
- Rated a four-star recruit by ESPN and three-star talent by Rivals.com and 247Sports.com.
- Named one of the class of 2020's top-50 point guards nationally by ESPN (No. 30).
- Passed NBA Hall of Famer Reggie Miller as Poly's all-time leading scorer with more than 1,800-career points, shooting .432 (642-of-1,485) from the floor, with 559 assists and 271 steals.
- Earned inclusion on the Paycom Wooden Legacy all-tournament team where he averaged 12.5 points, 2.5 rebounds, 2.0 assists & had a 4.0:1 assist to turnover ratio.

#### Season Highlights

- Equaled a career-high 5 FTs in the season-opener vs. UC Riverside (11/9).
- Scored a career-best 14 points vs. Arizona State (11/18), including a career-high 2 threes & 5 FTs in 28:50.
- Played a career-high 30:00 & led the team w/ 3 steals vs. UT Arlington (11/20).
- Scored a career-best 16 points (6-of-6 FG & 3-of-3 3FG) vs. Georgetown in the semifinal of the Paycom Wooden Legacy (the first SDSU player in 26 seasons to post a perfect night shooting from the field with at least six field goal attempts and at least three three-point field goal attempts)
- Against Long Beach State reached double figure scoring for the third time this year (3-0) & eighth time as an Aztec (7-1).
- Returned to action vs. No. 20 Colorado State (1/8) after a 40 day/5 game stretch due to a
  fractured wrist & finished with a career-high 6 rebounds and added 11 points.

#### As a Freshman (2020-21 Season)

- Is the only player to compile at least 13 points & five steals off the bench (at Utah State on 1/16) for SDSU, regardless of class, in the last 25 years.
- Combine his 13 pts & 5 steals at Utah State & he is just the third San Diego State true freshman
  to have at least that many points and steals in a game since the start of the 1996-97 season
  (Kyle Spain & Richie Williams in 2005-06).
- Was the first Aztec true freshman to start back-to-back games since Nathan Mensah on March 15 & 16, 2019 and is just the third freshman in the previous four seasons to start a game for SDSU (Matt Mitchell & Nathan Mensah).

#### Trending

- In the Wooden Legacy, shot .500 from the field (10-of-20), including .667 (4-of-6) from the bonus distance, while averaging 12.5 points, 2.5 rebounds, 2.0 assists and 2.0 steals.
- Appeared in the first 35 games of his college career, including two starts in 2020-21 and five games this year before an injury vs. Long Beach State shelved him for 40 days/5 games.
- The team is 29-7 in games in which he has played, and is 7-1 in his starts, where he is averaging 9.9 points, 3.3 rebounds & 2.8 assists.
- In 3 career games against Wyoming, has averaged 10.7 points, 3.7 assists and 2.0 rebounds, while shooting 11-of-19 FG (.579), 4-of-7 from 3GF (.571) & 6-of-10 (.600) from the line.
- Dished out a career-high 6 assists vs. Wyoming (1/28/21).

2021-22 GAME-BY-GAME STATISTICS												
Opponent	GS	MP	FG	3FG	FT	O-D-R	PF	TP	Α	TO	s	В
UC RIVERSIDE		16	0-1	0-0	5-6	0-1-1	3	5	1	2	0	0
at Brigham Young		13	2-5	0-1	0-1	0-1-1	5	4	0	2	2	0
ARIZONA STATE	*	29	4-10	2-6	4-6	0-3-3	2	14	3	3	2	0
UT ARLINGTON	*	30	3-7	1-2	2-3	0-4-4	2	9	3	5	3	0
vs. Georgetown	*	20	6-6	3-3	1-2	0-2-2	4	16	3	1	3	0
vs. Southern California	*	35	4-14	1-3	0-0	0-3-3	1	9	1	0	1	0
LONG BEACH STATE	*	25	3-5	1-2	4-4	0-1-1	_1_	_11_	3	3	3	_1
at Michigan		INJ										
CAL STATE FULLERTON		INJ										
vs. Saint Mary's		INJ										
UC SAN DIEGO		INJ										
SAN DIEGO CHRISTIAN	Ca	nceled										
at UNLV		INJ										
FRESNO STATE		stponed										
COLORADO STATE	*	28	4-12	1-3	2-2	1-5-6	3	11	3	2	4	_1
at Wyoming	Po	stponed										
at New Mexico	Po	stponed										
BOISE STATE												
UNLV												
at Utah State												
NEW MEXICO												
at Colorado State												
at San Jose State												
AIR FORCE												
UTAH STATE												
at Fresno State												
at Boise State												
SAN JOSE STATE												
TBD												
at Nevada												_

MISCELLANEOUS STATS/SDSU RECORD												
2021-2	22 Season Games	SDSU W/L	Career Games	SDSU W/L								
Double-Figure Scoring	4	4-0	9	8-1								
Led SDSU in Scoring	1	1-0	1	1-0								
Led SDSU in Rebounding	0	0-0	0	0-0								
Led SDSU in Assists	1	1-0	5	5-0								
Multiple Three-Pointers	2	2-0	3	3-0								
One Turnover or Less	2	1-1	23	20-3								
Consecutive Games	Current	Long										
Consecutive Games Played	1	35*										
Scoring A Point	12	12*										

One Turnover or Less

#### **BUTLER CAREER STATISTICS**

POIL		KEEK SIMI	131143																
Year	G-GS	MinAvg.	FG-FGA	Pct.	3P-3PA	Pct.	FT-FTA	Pct.	OR	DR	Reb	Avg.	PF-D	AT	TO	BS	ST	Pts	Avg.
20-21	28-2	347-12.4	40-101	.396	9-31	.290	32-48	.667	5	43	48	1.7	49-1	43	35	1	24	121	4.3
21-22	8-6	197-24.6	26-60	.433	9-20	.450	18-24	.750	1	20	21	2.6	21-1	17	18	2	18	79	9.9
TOTAL	36-8	544-15.1	66-161	.410	18-51	.353	50-72	.694	6	63	69	1.9	70-2	60	53	3	42	200	5.6

#### **Points**

Season 12 vs. Long Beach State (11/30/21) Career 13 at Air Force (1/22/21)

#### Rebounds

Season 2 at UNLV (1/1/22)

2 vs. Saint Mary's (12/17/21) 2 at Michigan (12/4/21) 2 vs. Long Beach State (11/30/21)

2 vs. UT Arlington (11/20/21)
Career 2 at UNLV (1/1/22)

2 vs. Saint Mary's (12/17/21) 2 at Michigan (12/4/21) 2 vs. Long Beach State (11/30/21) 2 vs. UT Arlington (11/20/21)

#### Assists

Season 2 at UNLV (1/1/22) Career 2 at UNLV (1/1/22) 2 at Air Force (1/22/21)

#### **Field Goals**

Season 4 vs. Long Beach State (11/30/21)
Career 5 at Air Force (1/22/21)

#### **Field Goals Attempted**

Season 9 vs. Long Beach State (11/30/21)
Career 9 vs. Long Beach State (11/30/21)
9 at Air Force (1/22/21)

9 vs. St. Katherine (12/2/20)

#### Three-Point Field Goals

eason 2 vs. Colorado State (1/8/22) 2 at Michigan (12/4/21) 2 vs. Long Beach State (11/30/21)

Career 4 vs. St. Katherine (12/2/20)

#### Three-Point FG Attempted

Season 7 vs. Long Beach State (11/30/21)
Career 8 vs. St. Katherine (12/2/20)

#### **Free Throws**

Season 2 vs. Long Beach State (11/30/21)
Career 2 vs. Long Beach State (11/30/21)

#### Free Throws Attempted

Season 2 at UNLV (1/1/22)

2 vs. Long Beach State (11/30/21)
Career 2 at UNLV (1/1/22)

2 at UNLV (1/1/22) 2 vs. Long Beach State (11/30/21)

#### **Steals**

eason 1 at Michigan (12/4/21)

1 vs. Long Beach State (11/30/21) 1 at Brigham Young (11/12/21) 1 vs. UC Riverside (11/9/21)

Career 2 at Air Force (1/24/21)

### Blocked Shots

Season Career

#### Minutes Played

Season 21:03 vs. Long Beach State (11/30/21) Career 21:03 vs. Long Beach State (11/30/21)



# 10 • KEITH DINWIDDIE JR.

GUARD ● 6-0 ● 185 ● SOPHOMORE - SQ LOS ANGELES, CALIF. (FAIRFAX SENIOR HIGH)

#### **Quick Hits**

- A shooting guard who can provide instant offense off the bench.
- Named a three-star recruit and one of the class of 2020's top-50 shooting guards nationally (No. 47) by Rivals.com.
- As a HS senior, he earned Western League Most Valuable Player honors as well as co-Player of the Year for both the All-City Open Division & All-CIF LA City Section.
- In two varsity seasons, as a junior and senior, his team went 53-8 overall, including 22-0 in Western League action which resulted in back-to-back league championships.
- As a junior, led his team to the Los Angeles City Section Open Division championship, the No. 5
  ranking in the state and No. 22 in the nation.

#### Season Highlights

- Played 6 mins in the season opener vs. UC Riverside (11/9) and had one steal.
- Scored his first bucket of the campaign, a 3-pointer, at Brigham Young (11/12).
- Grabbed a career-high 2 rebounds vs. UT Arlington (11/20).
- Scored a season-high 12 points, one off his career best, vs. Long Beach State (11/30).
- Hit multiple 3-pointers in back-to-back games (vs. Long Beach State & at Michigan) for just the second time in his college career. (two in each game).
- Matched his career-best with two rebounds vs. Saint Mary's (12/17).
- Equaled his career-high with two assists at UNLV (1/1) where he also got his first career start.
- Vs. No. 20 Colorado State (1/8), sank multipe 3-pointers (3rd time this season).

#### As A Freshman (2020-21 Season)

- Made his college debut vs. UC Irvine (11/27) & knocked down two 3-ptrs in just over a minute
- Averaged 0.818 points per minutes played, which was tops on the squad.
- Averaged 32.7 points per 40 minutes played.

#### Trendina

- For his career 69.0 percent of his buckets are from the bonus distance (20-of-29) and 69.6
  percent of his shots (55-of-79) are from downtown.
- His .448 field goal & .455 3-point field goal percentages were the highest among SDSU's scholarship freshmen last season.
- Has appeared in 13 consecutive games to open the season, and including the NCAA tournament last year, has appeared in 14 straight games, a career-high.
- Has played double figure minutes in eight of the last 10 games, including a run of five straight and a career-high 21:03 vs. Long Beach State (11/30).
- Per 40 minutes played, is averaging 15.9 points, 2.7 rebounds, 2.0 assists and 1.2 steals in 20
- In six games in which he has hit multiple 3-pointers during his career, the Aztecs are 5-1.
- In 5 career games against MW competition (5-0), is averaging 4.4 points with 5-of-8 made FGs coming from the bonus distance, with 1.2 assists and 0.6 rebounds.

4	ZUZ 1-2	ע עע	AMI	C-D I-	UAN	IE SIA	וכוו	IC				
Opponent	GS	MP	FG	3FG	FT	O-D-R	PF	TP	Α	TO	s	В
UC RIVERSIDE		6	0-1	0-0	0-0	0-0-0	1	0	0	0	1	0
at Brigham Young		11	1-4	1-4	0-0	0-0-0	0	3	1	0	1	0
ARIZONA STATE		4	1-1	0-0	0-0	0-0-0	0	2	0	1	0	0
UT ARLINGTON		12	1-3	1-2	0-0	0-2-2	0	3	0	0	0	0
vs. Georgetown		18	1-3	1-1	0-0	0-0-0	2	3	0	1	0	0
vs. Southern California		20	0-5	0-4	0-0	0-0-0	2	0	1	1	0	0
LONG BEACH STATE		21	4-9	2-7	2-2	0-2-2	1	12	1	1	1	0
at Michigan		14	3-8	2-6	0-0	0-2-2	2	8	0	1	1	0
CAL STATE FULLERTON		5	0-1	0-1	0-0	0-1-1	2	0	0	1	0	0
vs. Saint Mary's		8	1-4	0-0	0-0	0-2-2	1	2	0	0	0	0
UC SAN DIEGO		16	2-3	1-2	0-0	0-1-1	1	5	1	1	0	0
SAN DIEGO CHRISTIAN	Cano											
at UNLV	*	15	0-5	0-3	1-2	0-2-2	1	1	2	0	0	0
FRESNO STATE	Post	poned										_
COLORADO STATE		10	2-3	2-3	0-0	0-0-0	1	6	1	0	0	0
at Wyoming	Post	poned										
at New Mexico	Post	poned										_
BOISE STATE												_
UNLV												
at Utah State												
NEW MEXICO												
at Colorado State												_
at San Jose State												_
AIR FORCE												_
<u>UTAH STATE</u>												
at Fresno State												
at Boise State												_
SAN JOSE STATE												
TBD												_
at Nevada												

2021-22 GAME-RY-GAME STATISTICS

#### MISCELLANEOUS STATS/SDSU RECORD

2021-	·22 Season		Career	
Category	Games	SDSU W/L	Games	SDSU W/L
Double-Figure Scoring	1	1-0	3	3-0
Led SDSU in Scoring	0	0-0	0	0-0
Led SDSU in Rebounding	0	0-0	0	0-0
Led SDSU in Assists	0	0-0	0	0-0
Multiple Three-Pointers	3	2-1	6	5-1
One Turnover or Less	13	10-3	20	16-4

(	Consecutive Games	Current	Lon
(	Consecutive Games Played	14	14
	Scoring A Point	4	4
Ī	One Turnover or Less	20	20

\* - Denotes an active streak

#### DINWIDDIE IR CARFER STATISTICS

	IIVVIL	JIV. CHILL	LIX JIAII	31163															
Year	G-GS	MinAvg.	FG-FGA	Pct.	3P-3PA	Pct.	FT-FTA	Pct.	OR	DR	Reb	Avg.	PF-D	AT	TO	BS	ST	Pts	Avg.
20-21	7-0	44-6.3	13-29	.448	10-22	.455	0-0	.000	1	1	2	0.3	1-0	3	1	0	2	36	5.1
21-22	13-1	159-12.2	16-50	.320	10-33	.303	3-4	.750	0	12	12	0.9	14-0	7	7	0	4	45	3.5
TOTAL	20-1	203-10.2	29-79	.367	20-55	.364	3-4	.750	1	13	14	0.7	15-0	10	8	0	6	81	4.1

## SEASON/CAREER HIGHS Season Career Rebounds Season Career **Assists** Season Career **Field Goals** Career **Field Goals Attempted** Season **Three-Point Field Goals** Season Career **Three-Point FG Attempted** Career Free Throws Season Career **Free Throws Attempted** Season Career <u>Steals</u> Season Career **Blocked Shots** Season Career

Minutes Played Season Career



# 11 • DEMARSHAY JOHNSON JR.

FORWARD ● 6-9 ● 225 ● FRESHMAN - HS RICHMOND, CALIF. (SALESIAN COLLEGE PREP)

#### **Quick Hits**

- A 2021 graduate of Salesian College Prep in Richmond, Calif.
- A three-star recruit according to Rivals and 247Sports, who also had him rated as the No. 27
  center in the nation.
- In four seasons, he helped his team to a 101-12 record, including a 37-0 mark in Tri-County Athletic League (TCAL) play.
- The program won three TCAL championships and back-to-back (2017-18 & 2018-19) CIF North Coast Section Division III titles.
- As a sophomore earned honorable mention All-TCAL distinction as Salesian went 31-1, including 10-0 in league play.
- As a junior (2019-20) Salesian posted a 25-7 record, were TCAL champions with a 10-0 mark, and reached the semifinals of the CIF North Coast Section Open Division playoffs.
- In each of his first three years, Salesian finished the season nationally ranked No. 16 (2017-18),
   No. 14 (2018-19) and No. 31 (2019-20) according to maxpreps.com.

	ZUZ 1-ZZ U	AIVI	C-D I-	UAIV	IE SIA	III)	IIC			
Opponent	GS MP	FG	3FG	FT	O-D-R	PF	TP	A TO	S	В
UC RIVERSIDE	DNP									_
at Brigham Young	DNP									_
ARIZONA STATE	DNP									_
UT ARLINGTON	DNP									_
vs. Georgetown	DND									
vs. Southern California	DND									
LONG BEACH STATE	DNP									
at Michigan	DND									_
CAL STATE FULLERTON	DNP									_
vs. Saint Mary's	DNP									
UC SAN DIEGO	DNP									
SAN DIEGO CHRISTIAN	Canceled									_
at UNLV	DNT									_
FRESNO STATE	Postponed									_
COLORADO STATE	INJ									
at Wyoming	Postponed									_
at New Mexico	Postponed									_
BOISE STATE										_
UNLV										
at Utah State										_
NEW MEXICO										_
at Colorado State										_
at San Jose State										_
AIR FORCE										_
UTAH STATE										_
at Fresno State										_
at Boise State										_
SAN JOSE STATE										_
TBD										_
at Nevada										_

2021-22 GAME-RY-GAME STATISTICS

MISCELLANEOUS	STATS/SA	N DIEGO STA	TE RECORD	
2021- Category	22 Season Games	SDSU W/L	Career Games	SDSU W/L
Double-Figure Scoring	0	0-0	0	0-0
15-Point Games	0	0-0	0	0-0
20-Point Games	0	0-0	0	0-0
Led SDSU in Scoring Led SDSU in Rebounding	0	0-0 0-0	0	0-0 0-0
Led SDSU in Assists	0	0-0	0	0-0
Multiple Steals	0	0-0	0	0-0
One Turnover or Less	0	0-0	0	0-0

Consecutive Games	Current	Long
Double-Figure Scoring	-	
Consecutive Games Played	-	
Without Fouling Out	-	
With A Steal	-	
One Turnover or Less		

<sup>\* -</sup> Denotes an active streak

#### JOHNSON JR. CAREER STATISTICS

		1110 41111																	
Year	G-GS	MinAvg.	FG-FGA	Pct.	3P-3PA	Pct.	FT-FTA	Pct.	OR	DR	Reb	Avg.	PF-D	AT	TO	BS	ST	Pts	Avg.
21-22	0-0	0-0.0	0-0	.000	0-0	.000	0-0	.000	0	0	0	0.0	0-0	0	0	0	0	0	0.0

Points

Season Career

6 vs. Wyoming (1/30/21)

Rebounds

Season 1 vs. Colorado State (1/8/22) Career 2 at Air Force (1/24/21)

<u>Assists</u>

Season Career

**Field Goals** 

Season

Career 2 vs. Wyoming (1/30/21) 2 at Air Force (1/24/21)

Field Goals Attempted

Season 3 vs. Long Beach State (11/30/21)
Career 3 vs. Long Beach State (11/30/21)

3 at Air Force (1/24/21)

**Three-Point Field Goals** 

Season Career

**Three-Point FG Attempted** 

Concon

Career 2 vs. Long Beach State (11/30/21)

Free Throws

Season

Career 2 vs. Wyoming (1/30/21)

Free Throws Attempted

Season

Career 2 vs. Wyoming (1/30/21) 2 at Air Force (1/24/21)

Steals

Season 1 vs. Long Beach State (11/30/21)

1 vs. Georgetown (11/25/21) Career 1 vs. Long Beach State (11/30/21)

1 vs. Georgetown (11/25/21)

Blocked Shots

Season Career

TOTAL

12-0

24-2.0

**Minutes Played** 

Season 2:53 vs. Long Beach State (11/30/21) Career 3:44 vs. St. Katherine (12/2/20)



# 14 • CADE ALGER

FORWARD • 6-9 • 190 • SOPHOMORE - SQ RIPON, CALIF. (RIPON CHRISTIAN HIGH/SEATTLE U)

2020-21 - Academic All-Mountain West

#### **Quick Hits**

A non-scholarship player in his second season and has 12 appearances as an Aztec.

#### Season Highlights

- Made his season debut vs. Georgetown (11/25) and picked up the first steal of his career.
- Played a season-best 2:53 vs. Long Beach State (11/30), where he matched his career-high with three shots

#### As a Sophomore (2021-22 Season)

Made his season debut vs. Georgetown (11/25) where he picked up the first steal of his career.

### As a Redshirt Freshman (2020-21 Season)

- Made his collegiate debut vs. UC Irvine (11/27).
- Saw a season-high 3:44 of action vs. St. Katherine (12/2).
- Recorded his first collegiate points at Air Force (1/22).
- Scored four points and grabbed the first two rebounds of his career at Air Force (1/24).
- Went 2-of-2 from the floor & the line against Wyoming (1/30) to set a career-high w/6 pts.
- Scored in back-to-back games (at Air Force 1/22 & 1/24) for the first time in his college career.
- Five consecutive appearances (Jan. 22 at Air Force-to-Feb. 8 vs. San Jose State) are a career-high.

#### As a Freshman at Seattle U (2019-20 Season)

Utilized his redshirt season.

#### **High School**

- A graduate of Ripon (Calif.) Christian High School.
- As a senior averaged 18.0 points, 13.2 rebounds and 3.0 assists (according to MaxPreps.com) and finished his career with more than 1.000 points.
- Led his team to a 20-11 record, 10-2 in Trans Valley League (TVL) play, and a berth in the CIF state tournament in 2018-19 and a two-time first-team All-TVL selection.
- In his senior year (2018-19) was named a first-team Front Row Preps All-Region and CalHiSports.
   com All-State performer as well as D5 Scholar Athlete of the Year.
- As a junior, led the team to the CIF Sac-Joaquin Division 6 Section championship, was named Modesto Bee All-District Team and earned the CIF Sac-Joaquin Sportsmanship Award.

	2021-22 G	AMI	E-BY-	GAN	NE STA	TIST	ICS				
Opponent	GS MP	FG	3FG	FT	O-D-R	PF	TP	Α	то	S	В
UC RIVERSIDE	DNP										
at Brigham Young	DNP										
ARIZONA STATE	DNP										
UT ARLINGTON	DNP										
vs. Georgetown	1	0-0	0-0	0-0	0-0-0	0	0	0	0	1	0
vs. Southern California	DNP										
LONG BEACH STATE	3	0-3	0-2	0-0	0-0-0	1	0	0	0	1	0
at Michigan	DNP										
CAL STATE FULLERTON	DNP										
vs. Saint Mary's	DNP										
UC SAN DIEGO	1	0-0	0-0	0-0	0-0-0	0	0	0	_1_	0	0
SAN DIEGO CHRISTIAN	Canceled										
at UNLV	DNP										
FRESNO STATE	Postponed										
COLORADO STATE	2	0-0	0-0	0-0	0-1-1	0	0	0	0	0	0
at Wyoming	Postponed										
at New Mexico	Postponed										
BOISE STATE											
UNLV											
at Utah State											
NEW MEXICO											
at Colorado State											
at San Jose State											
AIR FORCE											
UTAH STATE											
at Fresno State											
at Boise State											
SAN JOSE STATE											
TBD											
at Nevada											

(AL-jer)

MISCELLANEOUS	STATS/SA	N DIEGO STAT	E RECORD	
	21 Season	CDCII W /I	Career	CDCII W /I
Category	Games	SDSU W/L	Games	SDSU W/L
Double-Figure Scoring	0	0-0	0	0-0
15-Point Games	0	0-0	0	0-0
Led SDSU in Scoring	0	0-0	0	0-0
Led SDSU in Rebounding	0	0-0	0	0-0
Led SDSU in Assists	0	0-0	0	0-0
Multiple Three-Pointers	0	0-0	0	0-0
One Turnover or Less	4	4-0	12	11-1
Consecutive Games	Current	Long		
Consecutive Games Played	1	5		
Without Fouling Out	12	12*		
Scoring A Point	-	2		
At Least One Three-Pointer	-	-		
One Turnover or Less	12	12*		

2

13

1.1

\* - Denotes an active streak

0.3

2-0

ALGE	<u>:K CAK</u>	<u>EEK SIAII</u>	<u> 21172                                 </u>																
Year	G-GS	MinAvg.	FG-FGA	Pct.	3P-3PA	Pct.	FT-FTA	Pct.	OR	DR	Reb	Avg.	PF-D	AT	TO	BS	ST	Pts	Avg.
20-21	8-0	17-2.1	5-6	.833	0-0	.000	3-5	.600	2	0	2	0.3	1-0	0	1	0	0	13	1.6
21-22	4-0	7-1.8	0-3	.000	0-2	.000	0-0	.000	0	1	1	0.3	1-0	0	1	0	2	0	0.0

.600

.000

3-5

.556

#### Points

Season 14 vs. Colorado State (1/8/22) Career 23 at Fordham (1/27/21)\*

#### Rebounds

Season 6 vs. UC Riverside (11/9/21) 6 vs. UC Riverside (11/9/21) 6 vs. Rhode Island (2/27/21)\*

#### **Assists**

Season 2 vs. Colorado State (1/8/22) 2 vs. UC San Diego (12/22/21) 2 vs. Cal State Fullerton (12/8/21)

Career 5 vs. Rhode Island (2/27/21)\*

#### **Field Goals**

Season 5 at UNLV (1/1/22) Career 8 at Fordham (1/27/21)\*

#### Field Goals Attempted

Season 8 vs. Colorado State (1/8/22) Career 15 at Fordham (1/27/21)\*

#### **Three-Point Field Goals**

Season 1 vs. Colorado State (1/8/22) 1 at UNLV (1/1/22) 1 vs. Saint Mary's (12/17/21)

1 vs. Cal State Fullerton (12/8/21) 1 at Michigan (12/4/21)

1 vs. Long Beach State (11/30/21) 7 at Fordham (1/27/21)\*

#### **Three-Point FG Attempted**

Season 4 vs. Colorado State (1/8/22)) Career 11 at Fordham (1/27/21)\*

#### **Free Throws**

Season 5 vs. Colorado State (1/8/22) Career 8 vs. Rhode Island (2/27/21)\*

#### Free Throws Attempted

Season 6 vs. Colorado State (1/8/22) Career 9 vs. Rhode Island (2/27/21)\*

#### <u>Steals</u>

Career

Season 2 vs. UC San Diego (12/22/21) Career 3 vs. Richmond (3/4/21)\*

#### **Blocked Shots**

Season 2 vs. Colorado State (1/8/22) 2 at UNLV (1/1/22)

> 2 vs. Long Beach State (11/30/21) 3 vs. Rhode Island (2/27/21)\*

#### **Minutes Played**

Season 20:41 vs. Colorado State (1/8/22) Career 34 vs. Rhode Island (2/27/21)\*

\* - at Duquesne



# 20 • CHAD BAKER-MAZARA

GUARD ● 6-7 ● 190 ● SOPHOMORE - TR SANTO DOMINGO, DOMINICAN REPUBLIC (SPIRE ACADEMY (OHIO)/DUQUESNE)

#### **Quick Hits**

- One of 15 players nationally to average 15.6 points, 4.7 rebounds, 1.9 assists, 1.6 steals and 1.4 blocks per 40 minutes played, 1-of-4 to return this season and the only underclassman in the group.
- His 41.7 percent from the bonus distance last year was the second highest for a freshman in Duquesne history, led the team, and would have ranked No. 4 on SDSU's Division I freshman
- One of two players in the nation last year to go at least 5-of-5 from distance, dish out at least five assists and nab at least three steals in a game. Baker-Mazara did it against Rhode Island (1/20/21)
- Is believed to be the first Aztecs basketball player to hail from the Dominican Republic.

#### Season Highlights

- Made his Aztec debut vs. UC Riverside (11/9) where he equaled his career-best w/ 6 rebs.
- Against UT Arlington (11/20), picked up his first assist as an Aztec.
- Recorded season-bests in points (7), 3-pointers (1), minutes (18) & blocks (2) vs. Long Beach State (11/30)
- Matched his season bests w/7 points & one 3-pointer at Michigan (12/4).
- Set season-highs in FGs (3) & assists (2) vs. UC San Diego (12/22).
- Notched a season-high with 11 points at UNLV (1/1) where he was 5-of-6 from the floor, including going 1-of-1 from thet bonus distance.
- Set new season-best w/ 14 points vs. No. 20 Colorado State (1/8).

#### As a Freshman at Duquesne (2020-21 Season)

A-10 Rankings: 3rd in 3-point field goal percentage. 11th in blocked shots NCAA Rankings: 268 in blocked shots per game

#### Trending

- In 39 minutes or less of time on the floor since Jan. 1, he is the only player in the nation to average 12.5 points while shooting at least 64.3 percent from the floor & 40.0 percent from the bonus distance and to have blocked 4 shots.
- Has scored 54 of his 67 points (.806) on the season in the last seven contests and is the best 7-game output as an Aztec.
- Has appeared in the scoring column in 25 of his 28 career games, including 11 of 13 games as an Aztec.
- In 9 career road games averages 8.4 points & 2.4 rebound while shooting 28-of-64 (.438) from the field, 14-of-33 (.424) from beyond the arc and 6-of-9 (.667) from the line.
- In 16 career games in which he has made at least one 3-pointer his team is 12-4, including 5-1
  as an Aztec, and in those games he is shooting .525 from the bonus distance (31-of-59).
- Has a 3-pointer in six of his last seven contests and is shooting .462 (6-of-13) from beyond the
  arc in those games.
- In his first two MW games, is averaging 12.5 points, 3.5 boards, 2.0 blocks and 1.0 assists and steals, while shooting 9-of-14 FG (.643), 2-of-5 3FG (.400) & 5-of-6 FT (.833).
- Has reached double digit scoring in the last two games, the first two times of his Aztecs career.

Opponent   GS   MP   FG   SFG   FT   O-D-R   PF   TP   A TO   S
at Brigham Young         7         1-5         0-2         0-0         0-1-1         2         2         0         1         0           ARIZONIA STATE         11         1-4         0-1         2-2         1-1-2         1         4         0         0         1           UT ARLINGTON         10         0-3         0-1         2-2         0-0-0         2         2         1         1         0
ARIZONA STATE 11 1-4 0-1 2-2 1-1-2 1 4 0 0 1 1 UT ARLINGTON 10 0-3 0-1 2-2 0-0-0 2 2 1 1 0 0 vs. Georgetown 6 0-1 0-0 0-0 0-1-1 0 0 0 0 0 0 1 UNG BEACH STATE 18 2-7 1-3 2-2 0-2-2 0 7 1 1 1 0 0 0 0 0 1 UNG BEACH STATE 18 2-7 1-3 2-2 0-2-2 0 7 1 1 1 1 0 1 Michigan 8 2-4 1-2 2-2 0-1-1 1 7 0 0 0 0 0 0 1 0 0 0 0 0 0 0 0 0 0
UT ARLINGTON         10         0.3         0.1         2.2         0.0         0         2         2         1         1         0           vs. Georgetown         6         0.1         0.0         0.0         0.1.1         0
vs. Georgetown         6         0-1         0-0         0-0         0-1-1         0         0         0         0           vs. Southern California         6         0-1         0-1         0-0         0-0-0         1         0
vs. Southern California         6         0-1         0-1         0-0         0-0-0         1         0         0         0           LONG BEACH STATE         18         2-7         1-3         2-2         0-2-2         0         7         1         1         1           at Michigan         8         2-4         1-2         2-2         0-1-1         1         7         0         0         0           AL STATE PULLERTON         13         2-5         1-2         0-0         0-3-3         1         5         2         1         0           vs. Saint Mary's         8         1-2         1-1         0-0         0-1-1         2         3         0         0
LONG BEACH STATE         18         2-7         1-3         2-2         0-2-2         0         7         1         1           at Michigan         8         2-4         1-2         2-2         0-1-1         1         7         0         0           GAL STATE FULLERTON         13         2-5         1-2         0-0         0-3-3         1         5         2         1         0           x- Saint Mory's         8         1-2         1-1         0-0         0-1-1         2         3         0         0
at Michigan 8 2-4 1-2 2-2 0-1-1 1 7 0 0 0 0 CAL STATE FULLERTON 13 2-5 1-2 0-0 0-3-3 1 5 2 1 0 vs. Saint Mary's 8 1-2 1-1 0-0 0-1-1 2 3 0 0 0
CAL STATE FULLERTON         13         2-5         1-2         0-0         0-3-3         1         5         2         1         0           vs. Saint Mary's         8         1-2         1-1         0-0         0-1-1         2         3         0         0         0
vs. Saint Mary's 8 1-2 1-1 0-0 0-1-1 2 3 0 0 0
UC SAN DIEGO 10 3-6 0-1 0-0 0-0-0 0 6 2 0 2
SAN DIEGO CHRISTIAN Canceled
at UNLV 18 5-6 1-1 0-0 0-5-5 2 11 0 3 1
FRESNO STATE Postponed
COLORADO STATE 21 4-8 1-4 5-6 2-0-2 2 14 2 1 1
at Wyoming Postponed
at New Mexico Postponed
BOISE STATE
UNLV
at Utah State
NEW MEXICO
at Colorado State
at San Jose State
AIR FORCE
<u>UTAH STATE</u>
at Fresno State
at Boise State
SAN JOSE STATE
TBD
at Nevada

2021-22 GAME-RY-GAME STATISTICS

(MUH-zar-uh)

### MISCELLANEOUS STATS/SAN DIEGO STATE & DUQUESNE RECORD

2021-	22 Season		Career	
Category	Games	SDSU W/L	Games	SDSU & DU W/L
Double-Figure Scoring	2	2-0	7	6-1
15-Point Games	0	0-0	4	4-0
Led SDSU in Scoring	0	0-0	3	3-0
Led SDSU in Rebounding	0	0-0	0	0-0
Led SDSU in Assists	0	0-0	1_	1-0
Multiple Three-Pointers	0	0-0	6	4-2
One Turnover or Less	11	8-3	23	13-10

Consecutive Games	Current	Lon
Consecutive Games Played	16	16
Without Fouling Out	15	15
Scoring A Point	7	1
At Least One Three-Pointer	2	
One Turnover or Less	1	1

\* - Denotes an active streak

BAKE	R-MA	ZARA CAR	REER STAT	<u> </u>	5												*-	at Duquesi	ne
Year	G-GS	MinAvg.	FG-FGA	Pct.	3P-3PA	Pct.	FT-FTA	Pct.	OR	DR	Reb	Avg.	PF-D	AT	TO	BS	ST	Pts	Avg.
20-21*	15-13	366-24.4	46-105	.438	25-60	.417	26-32	.813	10	33	43	2.9	45-4	17	13	13	15	143	9.5
21-22	13-0	149-11.5	22-56	.393	6-20	.300	17-19	.895	3	21	24	1.8	14-0	8	8	9	6	67	5.2
TOTAL	20_12	516-19 /	68-161	122	21_20	200	12-51	9/12	12	5.4	67	2.4	50_/	25	21	22	21	210	7.5

#### Points

Season

Career 2 vs. San Jose State (2/8/21)

2 vs. Texas Southern (11/5/19)

#### Rebounds

Season 1 vs. Colorado State (1/8/22) Career 1 vs. Colorado State (1/8/22)

1 vs. San Jose State (2/8/21) 1 vs. UC Irvine (11/27/20)

Assists

Season Career

1 vs. Wyoming (1/30/21) 1 at Air Force (1/22/21)

1 vs. St. Katherine (12/2/20) 1 vs. New Mexico (2/11/20)

1 vs. Cal Poly (12/28/19)

#### **Field Goals**

Season

reer 1 vs. San Jose State (2/8/21) 1 vs. Wyoming (1/28/21)

1 vs. Texas Southern (11/5/19)

Field Goals Attempted

Season 1 vs. Long Beach State (11/30/21)

1 vs. Georgetown (11/25/21)
Career 2 vs. San Diego Christian (12/18/19)

2 vs. Texas Southern (11/5/19)

#### **Three-Point Field Goals**

Season Career

#### **Three-Point FG Attempted**

Season

Career 1 vs. San Diego Christian (12/18/19)

#### Free Throws

Season

Career 1 vs. Cal Poly (12/28/19)

#### **Free Throws Attempted**

Season

Career 2 vs. Cal Poly (12/28/19)

#### <u>Steals</u>

Season

Career 1 vs. San Jose State (2/8/21) 1 vs. Wyoming (1/30/21) 1 at Air Force (1/22/21) 1 vs. Texas Southern (11/5/19)

### **Blocked Shots**

Season

**Minutes Played** 

Season 2:53 vs. Long Beach State (11/30/21) Career 4 vs. San Diego Christian (12/18/19)



# 21 • JARED BARNETT

GUARD ● 6-1 ● 145 ● JUNIOR - SQ PLAYA VISTA, CALIF. (WESTCHESTER HIGH)

2020-21 - Mountain West Scholar-Athlete, Academic All-Mountain West

#### **Quick Hits**

A non-scholarship player who has appeared in 23 games in two-plus seasons as an Aztec.

#### Sanson Hinhlinhts

- Made his season debut vs. Georgetown (11/25) and attempted his first shot of the campaign.
- Played a season-best 2:53 vs. Long Beach State (11/30).

#### As a Junior (2021-22 Season)

• Made his season debut vs. Georgetown (11/25) where he attempted his first shot of the campaign.

#### As A Sophomore (2020-21 Season)

- Made his season debut vs. UC Irvine (11/27) and grabbed his first collegiate rebound.
- In a season-high 3:44 vs. St. Katherine (12/2) picked up his first assist and attempted his first shot of the season.
- Scored vs. Wyoming (1/28) & vs. San Jose State (2/8).

#### As A Freshman (2019-20 Season)

- Made his collegiate debut vs. Texas Southern (11/5).
- Bucket came vs. Texas Southern where he also picked up his steal.

#### Hiah Schoo

- A 2019 graduate of Westchester High School in Los Angeles, Calif.
- Earned second-team All-Western League honors as a senior after averaging 13.0 points, 6.0 assists and 3.0 rebounds per game.

Opponent G UC RIVERSIDE at Brigham Young ARIZONA STATE UT ARLINGTON	DNP DNP DNP DNP	FG	3FG	FT	O-D-R	PF	TP	٨	TO	s	_
at Brigham Young ARIZONA STATE UT ARLINGTON	DNP DNP								IU	<u> </u>	В
ARIZONA STATE UT ARLINGTON	DNP										_
UT ARLINGTON											
	DNP										
											_
vs. Georgetown	1	0-1	0-0	0-0	0-0-0	0	0	0	0	0	0
vs. Southern California	DNP										_
LONG BEACH STATE	3	0-1	0-0	0-0	0-0-0	0	0	0	0	0	0
at Michigan	DNP										_
CAL STATE FULLERTON	DNP										_
vs. Saint Mary's	DNT										
UC SAN DIEGO	2	0-0	0-0	0-0	0-0-0	0	0	0	0	0	0
SAN DIEGO CHRISTIAN	Canceled										_
at UNLV	2	0-0	0-0	0-0	0-0-0	0	0	0	1	0	0
FRESNO STATE	Postponed										_
COLORADO STATE	. 2	0-0	0-0	0-0	0-1-1	0	0	0	0	0	0
at Wyoming	Postponed										_
at New Mexico	Postponed										
BOISE STATE											
UNLV											
at Utah State											
NEW MEXICO											
at Colorado State											
at San Jose State											
AIR FORCE											
UTAH STATE											
at Fresno State											
at Boise State											
SAN JOSE STATE											
TBD											
at Nevada											

MISCELLANEOUS STATS/SAN DIEGO STATE RECORD										
	1 Season	CDCII W /I	Career	CDCII W /I						
Category	Games	SDSU W/L	Games	SDSU W/L						
Double-Figure Scoring	0	0-0	0	0-0						
15-Point Games	0	0-0	0	0-0						
Led SDSU in Scoring	0	0-0	0	0-0						
Led SDSU in Rebounding	0	0-0	0	0-0						
Led SDSU in Assists	0	0-0	0	0-0						
			-							
Multiple Three-Pointers	0	0-0	0	0-0						
One Turnover or Less	5	5-0	23	22-1						
Consecutive Games	Current	Long								
Consecutive Games Played	3	5								
Without Fouling Out	23	23*								
Scoring A Point		1								
At Least One Three-Pointer	-	<u> </u>								
One Turnover or Less	23	23*								

#### BARNETT CAREER STATISTICS

PAINI	APII A	AILEEL SIF	11121165																
Year	G-GS	MinAvg.	FG-FGA	Pct.	3P-3PA	Pct.	FT-FTA	Pct.	OR	DR	Reb	Avg.	PF-D	AT	TO	BS	ST	Pts	Avg.
19-20	10-0	16-1.6	1-6	.167	0-1	.000	1-2	.500	0	0	0	0.0	5-0	2	2	0	1	3	0.3
20-21	8-0	17-2.1	2-3	.667	0-0	.000	0-0	.000	0	2	2	0.3	1-0	4	3	0	3	4	0.5
21-22	5-0	10-2.0	0-2	.000	0-0	.000	0-0	.000	0	1	1	0.2	0-0	0	1	0	0	0	0.0
TOTAL	23-0	43-19	3-11	273	0-1	000	1-2	500	0	3	3	0.1	6-0	6	6	0	4	7	0.3

Points

Season 8 vs. Georgetown (11/25/21)
Career 25 at Pepperdine (1/25/20)\*

Rebounds

Season 4 at UNLV (1/1/22)

4 vs. Long Beach State (11/30/21)
Career 11 vs. Santa Clara (2/15/18)\*

<u>Assists</u>

Season Career

2 vs. Pacific (1/16/20)\* 2 vs. Grambling (12/15/18)\*

**Field Goals** 

Season 4 vs. Georgetown (11/25/21) Career 9 at Pepperdine (1/25/20)\* 9 vs. Maine (11/16/19)\*

Field Goals Attempted

Season 7 vs. Georgetown (11/25/21) Career 12 at Pepperdine (1/25/20)\*

#### **Three-Point Field Goals**

Season

Career 1 at San Francisco (2/27/20)\* 1 at Pepperdine (1/25/20)\* 1 vs. Pepperdine (2/1/18)\*

**Three-Point FG Attempted** 

Season 1 vs. UC Riverside (11/9/21) Career 1 vs. UC Riverside (11/9/21) 1 vs. Santa Clara (3/5/20)\* 1 at San Francisco (2/27/20)\* 1 at Pepperdine (1/25/20)\* 1 vs. Pepperdine (2/1/18)\*

1 at San Diego (1/18/18)\* 1 vs. Oklahoma (11/24/17)\* 1 vs. Walla Walla (11/14/17)\*

**Free Throws** 

Season 1 vs. Long Beach State (11/30/21)
1 at Brigham Young (11/12/21)
1 vs. UC Riverside (11/9/21)
Career 6 at Pepperdine (1/25/20)\*
6 at San Diego (2/21/19)\*

Free Throws Attempted

Season 2 vs. Long Beach State (11/30/21)
2 at Brigham Young (11/12/21)
2 vs. UC Riverside (11/9/21)
Career 12 vs. Florida A&M (12/16/19)\*

**Steals** 

Season

Career 4 vs. Ball State (12/25/19)\*

**Blocked Shots** 

Season 1 vs. Colorado State (1/8/22) 1 vs. UC San Diego (12/22/21) 1 vs. Long Beach State (11/30/21) 1 vs. UC Riverside (11/9/21) Career 4 at Saint Mary's (1/30/20)\* 4 at Santa Clara (1/6/18)\*

Minutes Played

Season 11:19 vs. Georgetown (11/25/21)
Career 38 at Santa Clara (1/6/18)\*

\* - at Portland

# 22 • TAHIROU DIABATE

FORWARD • 6-9 • 225 • SENIOR - TR (tuh-HERO DEE-uh-BOT-aye)
BAMAKO, MALI (TEIKYO NAGAOKA HIGH (NIIGATA, JAPAN)/PORTLAND)

#### **Quick Hits**

- A transfer who is immediately available and has one year of eligibility remaining.
- Opted out of the 2020-21 season.
- Has appeared in the scoring column in 93-of-102 career games & 66 of the last 71 games in which he has competed
- Speaks five languages: Bambara (native language of Mali), English, French, Spanish and Japanese.

#### Season Highlights

- Made his Aztec debut vs. UC Riverside (11/9) with a block, two boards and one point.
- Versus Georgetown (11/25), had his best outing as an Aztec with 8 pts (4-of-7 FG) & 3 rebs (2 on the offensive glass) in 11 mins.
- Grabbed a season-high four rebounds vs. Long Beach State (11/30).
- Equaled his season-best with four rebounds at UNLV (1/1).

#### As A Senior at Portland (2020-21 Season)

Did not compete.

#### As A Junior at Portland (2019-20 Season)

WCC Rankings: No. 7 in offensive rebounds, No. 8 in blocks, No. 17 in rebounds

- A starter in all 31 games in which he appeared.
- Shot .500+ in 23 games, including a streak of 15 games from: at San Jose State (11/10)-to-vs. San Francisco (1/4).
- Led the team in offensive boards and ranked No. 2 in FG%, blocks, rebounds, defensive boards, FTA, FTM & FGM.

#### As A Sophomore at Portland (2018-19 Season)

WCC Rankings: No. 13 in blocks

- Led the team with a .544 FG% and ranked No. 2 in offensive rebounds & blocks.
- Ranked in the top-5 on the squad in steals, rebounds, points, FGA, FGM, FTM.

#### As A Freshman at Portland (2017-18 Season)

WCC Rankings: No. T-11 in blocks

- Made his collegiate debut vs. Portland State (11/11).
- Reached double figure scoring eight times, including a season-high 19 points vs. Pepperdine (2/1).

#### Trendina

- In 6 career games against Mountain West opposition (4-2) is averaging 3.7 points (9-of-17 FG, .529) and 3.3 rebounds.
- Did not play from Dec. 4 (at Michigan) to Dec. 17 (vs. Saint Mary's), a span of three games. It's
  the first time in his collegiate career that he had missed consecutive games.
- One of two active 6-9 or taller players who began their collegiate career in 2017-18 to have a
  career field goal percentage of at least .543, 3-point percentage of at least .375 and a minimum
  of 400 rebounds. (also: Theo John of Duke)

	ZUZ 1-ZZ (	AM	F-R1-	GAN	IE SIA	1121	IC				
Opponent	GS MP	FG	3FG	FT	O-D-R	PF	TP	Α .	TO	S	В
UC RIVERSIDE	10	0-1	0-1	1-2	0-2-2	1	1	0	0	0	1
at Brigham Young	10	0-1	0-0	1-2	0-3-3	- 1	1	0	0	0	0
ARIZONA STATE	4	0-2	0-0	0-0	0-0-0	-1	0	0	0	0	0
UT ARLINGTON	DNP										_
vs. Georgetown	11	4-7	0-0	0-0	2-1-3	2	8	0	1	0	0
vs. Southern California	3	0-0	0-0	0-0	0-1-1	_1_	0	0	1	0	0
LONG BEACH STATE	10	1-4	0-0	1-2	2-2-4	_1_	3	0	0	0	_1
at Michigan	INJ										_
CAL STATE FULLERTON	INJ										_
vs. Saint Mary's	DNP										_
UC SAN DIEGO	5_	1-1	0-0	0-0	1-0-1	0	2	0	0	0	_1
SAN DIEGO CHRISTIAN	Canceled									_	_
at UNLV	5	0-4	0-0	0-0	2-2-4	0	0	0	0	0	0
FRESNO STATE	Postponed										_
COLORADO STATE	8	0-0	0-0	0-0	0-2-2	4	0	0	0	0	_1
at Wyoming	Postponed										_
at New Mexico	Postponed										_
BOISE STATE											_
UNLV											_
at Utah State											_
NEW MEXICO											_
at Colorado State											_
at San Jose State											_
AIR FORCE											_
UTAH STATE											_
at Fresno State at Boise State								_	_	_	_
SAN JOSE STATE											_
									_	_	—
TBD at Nevada								_	_	_	_
ui nevuuu											_

2021 22 CAME DV CAME STATISTICS

## MISCELLANEOUS STATS/PORTLAND & SAN DIEGO STATE RECORD

2021	-22 Season		Career	
Category	Games	SDSU W/L	Games	SDSU & UP W/L
Double-Figure Scoring	0	0-0	26	7-19
15-Point Games	0	0-0	7	2-5
Led SDSU in Scoring	0	0-0	8	1-7
Led SDSU in Rebounding	0	0-0	20	4-16
Led SDSU in Assists	0	0-1	1	0-1
Multiple Three-Pointers	0	0-0	0	0-0
One Turnover or Less	9	7-2	58	25-33

Consecutive Games	Current	Lone
Consecutive Games Played	3	7
Without Fouling Out	9	28
Scoring A Point	-	3.
At Least One Three-Pointer	-	
One Turnover or Less	9	9

<sup>\* -</sup> Denotes an active streak

DIAB	<b>ATE CA</b>	REER STA	TISTICS															* - at Po	ortland_
Year	G-GS	MinAvg.	FG-FGA	Pct.	3P-3PA	Pct.	FT-FTA	Pct.	OR	DR	Reb	Avg.	PF-D	AT	TO	BS	ST	Pts	Avg.
17-18*	30-22	593-19.8	80-142	.563	1-4	.250	30-57	.526	43	82	125	4.2	73-2	4	34	24	19	191	6.4
18-19*	32-17	443-13.8	74-136	.544	0-0	.000	33-65	.508	32	70	102	3.2	85-2	4	45	24	17	181	5.7
19-20*	31-31	635-20.5	118-214	.551	2-3	.667	61-107	.570	55	102	157	5.1	93-5	13	62	25	19	299	9.6
21-22	9-0	63-7.0	6-20	.300	0-1	.000	3-6	.500	7	13	20	2.2	11-0	0	2	4	0	15	1.7
TOTAL	102-70	1 735-17 0	278-512	5/12	3-8	375	127-225	540	127	267	404	4.0	262-0	21	1/12	77	55	686	6.7

#### SFASON/CARFFR HIGHS

9 vs. UT Arlington (11/20/21) Season 12 vs. San Jose State (2/8/21)

#### Rebounds

4 vs. Cal State Fullerton (12/8/21)

4 vs. UT Arlington (11/20/21)

8 vs. Catholic University (12/12/17)\* Career

**Assists** 

1 vs. UC San Diego (12/22/21) Season 1 vs. Cal State Fullerton (12/8/21)

1 at Michigan (12/4/21) 1 vs. Southern California (11/26/21)

1 vs. UC Riverside (11/9/21) 3 vs. UC Irvine (11/27/20)

#### Field Goals

2 vs. Cal State Fullerton (12/8/21) 2 vs. UT Arlington (11/20/21)

5 vs. Pepperdine (12/6/20)

#### Field Goals Attempted

5 vs. Cal State Fullerton (12/8/21) Career 7 at Utah State (1/16/21)

Three-Point Field Goals 1 vs. Saint Mary's (12/17/21) 1 vs. Cal State Fullerton (12/8/21) 1 vs. Arizona State (11/18/21) 1 vs. UC Riverside (11/9/21)

Career 1 vs. Cal State Fullerton (12/8/21) 1 vs. Arizona State (11/18/21)

1 vs. UC Riverside (11/9/21) 1 vs. Boise State (2/25/21) 1 vs. San Jose State (2/10/21)

1 vs. Colorado State (1/4/21) 1 vs. Brigham Young (12/18/20)

1 vs. UC Irvine (11/27/20) 1 - seven times at Maryland

### Three-Point FG Attempted

3 vs. Cal State Fullerton (12/8/21) 3 vs. Georgetown (11/25/21) 3 vs. UC Riverside (11/9/21) Career 3 vs. Cal State Fullerton (12/8/21) 3 vs. Georgetown (11/25/21) 3 vs. UC Riverside (11/9/21) 3 vs. Boise State (2/25/21) 3 at Utah State (1/14/21) 3 vs. UC Irvine (11/27/20)

#### Free Throws

5 vs. UT Arlington (11/20/21) Season Career 8 vs. San Jose State (2/8/21)

#### Free Throws Attempted

6 vs. UT Arlington (11/20/21) Season Career 10 vs. San Jose State (2/8/21)

#### **Steals**

1 vs. Cal State Fullerton (12/8/21) Season 3 vs. Pepperdine (12/6/20) Career

#### **Blocked Shots**

3 vs. UC Riverside (11/9/21) Season 3 vs. UC Riverside (11/9/21) Career

#### Minutes Played

29:20 vs. Cal State Fullerton (12/8/21) Season 29:20 vs. Cal State Fullerton (12/8/21) Career

\*-at Maryland

# 23 • JOSHUA TOMAIC

FORWARD • 6-9 • 230 • SENIOR - 1L LANZAROTE, CANARY ISLANDS, SPAIN (CANARIAS ACADEMY/MARYLAND)

UC RIVERSIDE

at Brigham Young

ARIZONA STATE

UT ARLINGTON

vs. Georgetown

at Michigan

vs. Southern California

LONG BEACH STATE

CAL STATE FULLERTON

SAN DIEGO CHRISTIAN

vs. Saint Mary's

UC SAN DIEGO

FRESNO STATE

at Wyoming

BOISE STATE

at Utah State

NEW MEXICO

at Colorado State

at San Jose State

UTAH STATE

at Fresno State

at Boise State

at Nevada

SAN JOSE STATE

UNLV

COLORADO STATE

2020-21 - Mountain West Scholar-Athlete, Academic All-Mountain West, Aztec Scholar-Athlete

#### **Quick Hits**

- Is reported to be the first Canarian to compete for an NCAA collegiate basketball program.
- Speaks Spanish, English, German and Croatian.
  - Has a 7-1 wing span and can play with his back to the basket, step out and hit from long range as well as run the floor.
  - In his first 28 games at SDSU had 128 pts. versus 83 total points in 62 appearances in his three seasons at Maryland and, through his first 24 games as an Aztec had more than doubled his highest single-season point total (57 pts as a freshman in 26 games).

#### **Season Highlights**

- Set a career-high with three blocks in the season opener vs. UC Riverside (11/9).
- At Brigham Young (11/12), grabbed a season-best three rebounds.
- Was 5-of-6 from the line, scored 9 points and grabbed 4 boards, all season-bests vs. UT Arlington
- Logged a career-high 29:20 vs. Cal State Fullerton (12/8).
- Hit a 3-pointer in back-to-back games (Cal State Fullerton & vs. Saint Marv's), trailing only a three-game streak at Maryland from 1/11/18-to-1/18/18.

#### As a Senior (2020-21 Season)

- Made Aztec debut vs. No. 22/21 UCLA (11/25) & in 15 minutes grabbed 3 rebs, had one assist and one steal along with 9 pts.
- Set a career-best with 12 points vs. San Jose State (2/8), including going 8-of-10 from the line and equaled his season-high with 7 rebounds.
- .505 FG percentage ranked No. 2 on the team among those with at least double-digit FG attempts.

#### As a Junior at Maryland (2019-20 Season)

- Appeared in 16 games, all off the bench.
- Shot .727 (8-of-11) from the floor.
- Scored eight of his 18 points on the season (44.4 percent) in the final three games of the year.
- Played a key role in helping Maryland win a share of the 2020 Big Ten RS championship.

#### As A Sophomore at Maryland (2018-19 Season)

- Appeared in 21 games with one starting assignment, vs. Radford.
- Grabbed a season-high five boards vs. North Carolina A&T, which included a season-best two on the offensive glass.

#### As A Redshirt Freshman at Maryland (2017-18 Season)

- Appeared in 26 games with one start coming at Indiana.
- Totaled four games with five or more rebounds, including a career-best eight vs. Catholic University.
- In three games, vs. Catholic University, Iowa and Wisconsin, ripped down a season and career-high three offensive rebounds.

#### As A Freshman at Maryland (2016-17 Season)

- Utilized his redshirt season.
- Represented Spain in the 2017 FIBA Americas U19 Championships in Cairo, Egypt.

## MISCELLANEOUS STATS/MARYLAND & SAN DIEGO STATE RECORD

2021-22 GAME-BY-GAME STATISTICS

1-3 1-3 1-2 0-1-1

0-1 0-0

1-1 0-0

2-2 0-0 5-6

0-3 0-3 0-0

0-3 0-1 0-0

1-2 0-0 0-1

1-3 0-2

1-1 0-0 0-0 1-2-3

0-0 0-0 0-0 0-0-0

FG 3FG

0-1

0-1 0-1 0-0

1-1 1-1 0-0

16

12

8

INJ

Postponed

Canceled

FT O-D-R

0-3-3

1-0-1

3-1-4

0-1-1

0-0-0

1-0-1

1-1-2

0-0-0

(toe-MY-itch)

2021-	22 Season		Career	
Category	Games	SDSU W/L	Games	UM & SDSU W/L
Double-Figure Scoring	0	0-0	3	2-1
15+ Point Games	0	0-0	0	0-0
Led SDSU in Scoring	0	0-0	0	0-0
Led SDSU in Rebounding	0	0-0	3	3-0
Led SDSU in Assists	0	0-0	1	1-0
10+ Rebound Games	0	0-0	0	0-0

	Consecutive Games	Current	Lone
1	Consecutive Games Played	42	42
	Without Fouling Out	25	7:
	Scoring A Point	-	14
	Double Figure Scoring	-	
	With At Least One Assist	-	
	Consecutive Starts	-	

<sup>· -</sup> Denotes an active streak

- Had appeared in a career-high 42 consecutive games, dating from the last two games of his Maryland career in 2019-20 to the UNLV game (1/1). The streak was snapped in the Aztecs victory over No. 20 Colorado State (1/8).
- Is the only player on the roster to have competed in multiple NCAA tournaments (in 2018-19 at Maryland and 2020-21 with San Diego State).
- In games in which he has grabbed a minimum of 4 rebounds, his team is 17-4 & he is averaging 6.0 points on 44-of-69 shooting (.638) in those contests.
- In his last eight games against Power Conference teams, has a 6-2 record.

TOMAIC CAREER STATISTICS  *- at Mary															<u>Naryland</u>				
Year	G-GS	MinAvg.	FG-FGA	Pct.	3P-3PA	Pct.	FT-FTA	Pct.	OR	DR	Reb	Avg.	PF-D	AT	TO	BS	ST	Pts	Avg.
17-18*	26-1	230-8.8	20-31	.645	7-15	.467	10-17	.588	17	30	47	1.8	21-0	8	10	6	0	57	2.2
18-19*	20-1	71-3.6	4-9	.444	0-1	.000	0-1	.000	5	11	16	0.8	10-0	0	5	3	0	8	0.4
19-20*	16-0	71-4.4	8-11	.727	0-2	.000	2-4	.500	4	4	8	0.5	12-0	0	0	1	0	18	1.1
20-21	28-1	443-15.8	49-97	.505	5-23	.217	25-36	.694	40	53	93	3.3	74-1	17	22	12	17	128	4.6
21-22	12-0	175-14.6	9-24	.375	4-14	.286	6-11	.545	9	11	20	1.8	12-0	5	8	7	2	28	2.3
TOTAL	102-3	990-9.7	90-172	.523	16-55	.291	43-69	.623	75	109	184	1.8	131-1	30	45	29	19	239	2.3

Points
Season
Career

#### Rebounds

Season 1 vs. UC San Diego (12/22/21) 1 vs. Long Beach State (11/30/21) Career 1 vs. UC San Diego (12/22/21)

1 vs. Long Beach State (11/30/21)

#### <u>Assists</u>

Season

Career 1 vs. San Jose State (2/8/21)

#### Field Goals

Season Career

Field Goals Attempted

Season Career

1 vs. Wyoming (1/28/21)

#### **Three-Point Field Goals**

Season Career

**Three-Point FG Attempted** 

Season Career

Free Throws

Season Career

**Free Throws Attempted** 

Season Career

Steals Season

Career

**Blocked Shots** 

Season Career

Minutes Played

Season 1:51 vs. Long Beach State (11/30/21)
Career 1:51 vs. Long Beach State (11/30/21)



# 24 • TYLER BROUGHTON

GUARD ◆ 6-4 ◆ 190 ◆ SOPHOMORE - SQ LADERA RANCH, CALIF. (TESORO HIGH)

2020-21 - Mountain West Scholar-Athlete, Academic All-Mountain West

#### **Quick Hits**

- A non-scholarship player who is in his second season and has six appearances as an Aztec.
- Twin brother Triston is a member of the San Diego State men's basketball team.
- A member of the 2019-20 practice squad, helping the team to a 30-2 record, its 12th MW crown and as high as a No. 4 ranking before ending the season at No. 6.

#### Season Highlights

- Made his season debut vs. Long Beach State (11/30) and grabbed the first rebound of his career
  in a career-best 1:51 of action.
- Grabed an offensive rebounds vs. UC San Diego (12/22), his second of the season and his career.

#### As A Freshman (2020-21 Season)

- Made his career debut vs. St. Katherine (12/2).
- Had an assist vs. San Jose State (2/8)

#### **High School**

- As a high school senior (2018-19) led the team to the Sea View League (SVL) title averaging 12.0
  points and 5.0 assists (according to MaxPreps.com) and named the SVL's Most Valuable Player.
- Competed in CIF Southern Section playoffs in each of his two varsity seasons (2017-18 & 2018-19).
- Competed in the North-South Orange County All-Star basketball game in 2019.

	2021-22 G	AM	E-BY-	GAN	NE STA	IISI	ICS				J
Opponent	GS MP	FG	3FG	FT	O-D-R	PF	TP	Α	TO	s	В
UC RIVERSIDE	DNP										_
at Brigham Young	DNT										
ARIZONA STATE	DNP										
UT ARLINGTON	DNP										
vs. Georgetown	DNT										_
vs. Southern California	DNT										
LONG BEACH STATE	2	0-0	0-0	0-0	1-0-1	0	0	0	1	0	0
at Michigan	DNT										
CAL STATE FULLERTON	DNP										
vs. Saint Mary's	DNT										_
UC SAN DIEGO	11	0-0	0-0	0-0	1-0-1	0	0	0	0	0	0
SAN DIEGO CHRISTIAN	Canceled										
at UNLV	DNT										
FRESNO STATE	Postponed										_
COLORADO STATE	INJ										_
at Wyoming	Postponed										_
at New Mexico	Postponed										
BOISE STATE											_
UNLV											_
at Utah State											_
NEW MEXICO											
at Colorado State											
at San Jose State											_
AIR FORCE											_
UTAH STATE											_
at Fresno State											_
at Boise State											_
SAN JOSE STATE											_
TBD											_
at Nevada											_


MISCELLANEOUS STATS/SAN DIEGO STATE RECORD													
2021-2	22 Season		Career										
Category	Games	SDSU W/L	Games	SDSU W/L									
Double-Figure Scoring	0	0-0	0	0-0									
15-Point Games	0	0-0	0	0-0									
Led SDSU in Scoring	0	0-0	0	0-0									
Led SDSU in Rebounding	0	0-0	0	0-0									
Led SDSU in Assists	0	0-0	0	0-0									
Multiple Three-Pointers	0	0-0	0	0-0									
One Turnover or Less	2	2-0	6	6-0									
Consecutive Games	Current	Long											
Consecutive Games Played	1	3											
Without Fouling Out	6	6*											
Scoring A Point	-	<u>-</u>											
At Least One Three-Pointer													
One Turnover or Less	6	6*											
* - Denotes an active streak													

\* - Denotes an active strea

#### TYLER BROUGHTON CAREER STATISTICS

IILE	<u>n dru</u>	<u> </u>	CAREER 3	<u>CHAIIC</u>	1162														
Year	G-GS	MinAvg.	FG-FGA	Pct.	3P-3PA	Pct.	FT-FTA	Pct.	OR	DR	Reb	Avg.	PF-D	AT	TO	BS	ST	Pts	Avg.
20-21	4-0	3-0.8	0-1	.000	0-0	.000	0-0	.000	0	0	0	0.0	0-0	1	0	0	0	0	0.0
21-22	2-0	3-1.5	0-0	.000	0-0	.000	0-0	.000	2	0	2	1.0	0-0	0	1	0	0	0	0.0
TOTAL	6-0	6-1.0	0-1	.000	0-0	.000	0-0	.000	2	0	2	0.3	0-0	1	1	0	0	0	0.0

## SEASON/CAREER HIGHS Rebounds Season **Assists** Season Field Goals Season Field Goals Attempted **Three-Point Field Goals Three-Point FG Attempted** Free Throws Season **Free Throws Attempted Steals Blocked Shots** Season Minutes Played



# 25 • MAX WILSON

GUARD ● 6-5 ● 190 ● FRESHMAN- HS RESTON, VA. (OAKTON HIGH)

#### **Quick Hits**

A non-scholarship player who is in his first season as an Aztec.

#### Hiah School

- A 2020 graduate of Oakton High School in Vienna, Va.
- As a senior at Oakton was an honorable mention All-Northern Virginia (NOVA), second-team All-6D North Region, second-team All-Sun Gazette performer and earned Glory Days Grill Tournament of Champions Most Valuable Player distinction.
- · Selected to compete in the NOVA Challenge all-star game.
- Competed for Virginia Elite.
- In 2020-21, attended Deerfield (Mass.) Academy.

7	2021-22 G	AMI	-BY-	GAN	NE STA	TIST	ICS				
Opponent	GS MP	FG	3FG	FT	O-D-R	PF	TP	Α	TO	s	E
UC RIVERSIDE	DNP										
at Brigham Young	DNT										
ARIZONA STATE	DNP										
UT ARLINGTON	DNP										
vs. Georgetown	DNT										
vs. Southern California	DNT										
LONG BEACH STATE	DNP										
at Michigan	DNT										
CAL STATE FULLERTON	DNP										
vs. Saint Mary's	DNT										
UC SAN DIEGO	DNP										
SAN DIEGO CHRISTIAN	Canceled										
at UNLV	DNT										
FRESNO STATE	Postponed										
COLORADO STATE	DND										
at Wyoming	Postponed										
at New Mexico	Postponed										
BOISE STATE											
UNLV											
at Utah State											
NEW MEXICO											
at Colorado State											
at San Jose State											
AIR FORCE											
UTAH STATE											
at Fresno State											
at Boise State											
SAN JOSE STATE											
TBD											
at Nevada											

MISCELLANEOUS	STATS/SA	N DIEGO STAT	TE RECORD	
2021-	22 Season		Career	
Category	Games	SDSU W/L	Games	SDSU W/L
Double-Figure Scoring	0	0-0	0	0-0
15-Point Games	0	0-0	0	0-0
Led SDSU in Scoring	0	0-0	0	0-0
Led SDSU in Rebounding	0	0-0	0	0-0
Led SDSU in Assists	0	0-0	0	0-0
Multiple Three-Pointers	0	0-0	0	0-0
One Turnover or Less	0	0-0	4	4-0
Consecutive Games	Current	Long		
Consecutive Games Played	-			
Without Fouling Out	-	-		
Scoring A Point	-	-		
At Least One Three-Pointer				
One Turnover or Less				
* - Denotes an active streak				

TTIES	VII V	MEEN SIA																	
Year	G-GS	MinAvg.	FG-FGA	Pct.	3P-3PA	Pct.	FT-FTA	Pct.	OR	DR	Reb	Avg.	PF-D	AT	TO	BS	ST	Pts	Avg.
21-22	0-0	0-0.0	0-0	.000	0-0	.000	0-0	.000	0	0	0	0.0	0-0	0	0	0	0	0	0.0

Points

Season 19 vs. UC San Diego (12/22/21) Career 19 vs. UC San Diego (12/22/21)

Rebounds

Season 13 vs. Saint Mary's (12/17/21) Career 15 at Arizona State (12/10/20)

**Assists** 

Season 2 vs. Cal State Fullerton (12/8/21)
2 vs. Long Beach State (11/30/21)
2 vs. UC Riverside (11/9/21)
Career 4 vs. San José State (3/2/19)

**Field Goals** 

Season 9 vs. UC San Diego (12/22/21) Career 9 vs. UC San Diego (12/22/21)

Field Goals Attempted

Season 14 at UNLV (1/1/22) Career 14 at UNLV (1/1/22)

Three-Point Field Goals

Season 1 vs. Arizona State (11/18/21) Career 1 vs. Arizona State (11/18/21)

**Three-Point FG Attempted** 

Season 1 at Michigan (12/4/21) 1 vs. Long Beach State (11/30/21) 1 vs. Arizona State (11/18/21) Career 2 at Arizona State (12/10/20)

Free Throws

Season 6 at Brigham Young (11/12/21) Career 8 vs. Nevada (1/7/21)

Free Throws Attempted

Season 12 at Brigham Young (11/12/21) Career 10 vs. Nevada (1/7/21)

<u>Steals</u>

Season 2 vs. Colorado State (1/8/22) 2 vs. Saint Mary's (12/17/21) 2 vs. Cal State Fullerton (12/8/21) 2 vs. Long Beach State (11/30/21) 3 vs. San Jose State (2/8/21) 3 at Utah State (1/14/21)

**Blocked Shots** 

Season 4 at UNLV (1/1/22) 4 vs. Georgetown (11/25/21) Career 6 vs. Saint Mary's (12/22/20)

Minutes Played

CAREER

**Blocked Shots** 

No. 3 - 131

**FRESHMAN** 

No 4 - 39

Rebounds

No. 8 - 187

**Blocked Shots** 

Season 31:41 vs. Cal State Fullerton (12/8/21) Career 32 vs. Utah State (2/9/19)

IN THE SDSU RECORD BOOK



# 31 • NATHAN MENSAH

FORWARD • 6-10 • 230 • SENIOR - 3L

LABADI, ACCRA, GHANA (FINDLEY PREP (NEV.))
2020-21 - Honorable Mention All-Mountain West, Mountain West All-Defensive Team, Dr. Jim Malik Academic Achievement Award,
Aztec Scholar-Athlete

2019-20 - Aztec Scholar-Athlete; 2018-19 - Aztec Scholar-Athlete

Rankings (through the games of Jan. 20)

- NCÃA No. 33 Blocks per Game (2.4), No. 48 Total Blocks (31), No. 95 Rebounds per Game (7.8), No. 132 - Defensive Rebounds per Game (5.3), No. 150 - Offensive Rebounds per Game (2.5), No. 329 - Total Rebounds (101)
- MW No. 1 Blocks (2.4/g), No. 6 Rebounds (7.8/g), No. 8 Defensive Rebounds (5.3/g), No. 6 - Offensive Rebounds (2.5/q)

#### **Quick Hits**

- With 11 rebounds vs. Long Beach State (11/30) became the seventh player in the Dutcher/Fisher
  era (since the start of the 1999-00 season) to score 500 points, grab 500 rebounds and block 100
  shots as an Aztec.
- Enters the Wyoming game No. 3 on the program's career blocks list with 131. Is No. 39 and No. 46
  among active D1 players in total blocks and blocks per game (1.49), respectivley.
- Against Long Beach State grabbed 11 rebounds without scoring a point. He is the only Aztec, since
  the start of the 1996-97 season, to grab double-digit rebounds in a game but not appear in the
  scoring column.
- At UNLY (1/1), defensively, according to Synergy Sports, did not allow a point, with his defensive assignment going 0-for-6 from the field in 28:43 of action.

#### **Season Highlights**

- Scored eight points and led all rebounders with 10 boards in the season opener vs. UC Riverside (11/9)
- Led the team, and equaled his career-high with 18 points at Brigham Young (11/12).
- Was a rebound shy of a double double (10 pts, 9 rebs) vs. Arizona State (11/18).
- In two games in the Paycom Wooden Legacy averaged 6.0 pts, 6.5 rebounds, 3.5 blocks & 1.0 at Nevada steals in 25 mins per game and shot .455 from the floor.
- Had seven blocks in two games (50 minutes played) in the Paycom Wooden Legacy, an average of 5.6 blocks per 40 minutes played.
- Snatched a then season-best 11 rebounds vs. Long Beach State (11/30).
- Pulled down a season-high 13 boards vs. Saint Mary's (12/17).
- Set a career-best with 19 points vs. UC San Diego (12/22) where he sank a single-game high 9 FGs.

#### As A Junior (2020-21 Season)

<u>MW Rankings:</u> 3rd in blocks, 9th in offensive rebounds, 9th in rebounds, 14th in defensive rebounds <u>NCAA Rankings:</u> 64th in blocks, 97th in blocks per game, 170th in rebounds, 251st in offensive rebounds per game, 314th in rebounds per game, 333rd in double doubles

Was one of three players in Div. I to record at least 18 points, 13 rebounds and 6 blocks in a game
(vs. Saint Mary's, 12/22) and among them had the best shooting .889 (8-of-9 FGs) & free throw
percentage 1.000 (2-of-2).

#### As A Sophomore (2019-20 Season)

- Due to an injury, was limited to competition in the first 13 games of the season, all starts.
- Despite the limited number of games he played, his 22 blocks would have still ranked ninth in the MW and extrapolated out to 32 games, he would have led the league with 54 blocks.

### As A Freshman (2018-19 Season)

MW Rankings: 5th in blocks, 10th in offensive rebounds, 16th in rebounds.

- Made his collegiate debut against Arkansas-Pine Bluff.
- 187 rebounds and a team-leading 39 blocks rank eighth and fourth, respectively, in SDSU's Division I freshman record book.

#### **Trending**

- One of two players in the nation, who in 13 games or less have blocked at least 31 shots, have a field goal percentage of at least .453, and have at least one made 3-pointer (also: Clifton Moore of La Salle). If you add in 100 rebounds to the equasion, he is the only player in the nation to have those stats.
- Has at least one blocked shot (40 total) in 20 straight games, the longest of 3 double-digit streaks of his career & has at least one block in 23 of his last 24 contests.
- His 1.49 blocks per game for his career is the fourth highest among Aztecs who have at least 100 rejections in their career and is higher than San Diego State Hall of Fame inductee Michael Cage (1.05).
- Has recorded multiple blocks in nine of the last 10 games for a total of 27 swats in that time (2.7 blocks per contest).
- Has blocked at least one shot in MW action in 34-of-45 games & has multiple shots blocked in 16 of those 34, including matching his career-high in a MW game 4 at UNLV (1/1).
- In the last five games, is averaging 8.0 points, 8.2 rebounds, 2.6 blocks and 1.2 steals.

#### 2021-22 GAME-BY-GAME STATISTICS FG 3FG FT O-D-R PF Opponent UC RIVERSIDE 0-0 0-2 1-9-10 at Brigham Young 6-7 0-0 6-12 4-4-8 ARIZONA STATE 30 3-5 1-1 3-4 2-7-9 10 3-8 0-0 3-5 UT ARLINGTON 2-2-4 21 vs. Georgetown 1-5 0-0 2-2 vs. Southern California LONG BEACH STATE 27 4-6 0-0 0-3 1-6-7 22 0-3 0-1 0-0 2-9-11 2-5 0-1 0-0 1-4-5 at Michigan CAL STATE FULLERTON 2-5 0-0 2-4 5-4-9 vs. Saint Mary's 30 2-10 0-0 1-2 5-8-13 26 9-12 0-0 1-2 2-7-9 UC SAN DIEGO SAN DIEGO CHRISTIAN at UNLV 29 3-14 0-0 4-8 5-2-7 2 10 FRESNO STATE Postponed COLORADO STATE 23 0-2 0-0 0-0 0-3-3 at Wyoming Postponed at New Mexico Postponed **BOISE STATE** at Utah State NEW MEXICO at Colorado State at San Jose State AIR FORCE UTAH STATE at Fresno State SAN JOSE STATE

(MENSE-ah)

## MISCELLANEOUS STATS/SAN DIEGO STATE RECORD

2021-	22 Season		Career	
Category	Games	SDSU W/L	Games	SDSU W/L
Double-Figure Scoring	4	3-1	24	21-3
15-Point Games	2	1-1	7	6-1
Double-Doubles	0	0-0	5	5-0
10-Rebounding Games	3	3-0	12	12-0
Led SDSU in Scoring	2	1-1	5	3-2
Led SDSU in Rebounding	8	6-2	32	25-7
Led SDSU in Assists	1	1-0	1	1-0
One Turnover or Less	6	5.1	62	46-16

Consecutive Games	Current	Long
Double-Figure Scoring	-	4
Double-Figure Rebounding	-	2
Consecutive Games Played	41	47
Without Fouling Out	14	22
Scoring A Point	-	33
One Turnover or Less	3	15

<sup>\* -</sup> Denotes an active streak

WENCVH	CAREER	CTATICTICS

WFN	<u>SAH (/</u>	<u>AKEEK SIA</u>	<u> </u>																
Year	G-GS	MinAvg.	FG-FGA	Pct.	3P-3PA	Pct.	FT-FTA	Pct.	OR	DR	Reb	Avg.	PF-D	ΑT	TO	BS	ST	Pts	Avg.
18-19	34-20	642-18.9	72-133	.541	0-0	.000	46-65	.708	80	107	187	5.5	94-4	20	22	39	9	190	5.6
19-20	13-13	263-20.2	37-60	.617	0-0	.000	16-25	.640	27	62	89	6.8	30-0	4	14	22	10	90	6.9
20-21	28-27	600-21.4	88-152	.579	0-3	.000	51-85	.600	56	114	170	6.1	75-2	16	32	39	16	227	8.1
21-22	13-13	336-25.8	39-86	.453	1-3	.333	22-44	.500	32	69	101	7.8	31-0	9	23	31	- 11	101	7.8
TOTAL	88-73	1,842-20.9	236-431	.548	1-6	.167	135-219	.616	195	352	547	6.2	230-6	49	91	131	46	608	6.9

10 vs. Colorado State (1/8/22) 14 at Air Force (1/22/21) Career

#### Rebounds

8 vs. Colorado State (1/8/22) 8 at UNLV (1/1/22) 8 vs. Colorado State (1/8/22)

8 at UNLV (1/1/22)

#### **Assists**

3 vs. Colorado State (1/8/22) nozna? Career 3 vs. Colorado State (1/8/22) 3 vs. Pepperdine (12/6/20) 3 at UNLV (3/14/19) 3 at Utah State (2/26/19)

3 at Colorado State (2/12/19)

#### Field Goals

Caree

4 vs. Colorado State (1/8/22) 4 at UNLV (1/1/22)

4 vs. Southern California (11/26/21) 5 at Air Force (1/22/21)

#### Field Goals Attempted

8 vs. Colorado State (1/8/22)

8 at UNLV (1/1/22) 9 vs. UCLA (11/25/20) Career 9 at Brigham Young (11/9/19)

#### **Three-Point Field Goals**

1 vs. Long Beach State (11/30/21) 1 vs. Southern California (11/26/21) Career

1 vs. Long Beach State (11/30/21) 1 vs. Southern California (11/26/21)

1 vs. Nevada (1/7/21) 1 vs. Pepperdine (12/6/20)

1 vs. UNLV (1/26/19) 1 vs. New Mexico (1/15/19) 1 vs. Brown (12/29/18)

#### Three-Point FG Attempted

2 vs. Long Beach State (11/30/21) Career 3 vs. Pepperdine (12/6/20)

#### Free Throws

2 vs. Colorado State (1/8/22) Season Career 4 at Air Force (1/22/21) 4 vs. UC Irvine (11/27/20) 4 vs. Brown (12/29/18)

#### **Free Throws Attempted**

4 vs. Colorado State (1/8/22) Season Career 8 vs. UC Irvine (11/27/20)

#### Steals

4 at UNLV (1/1/22) Season Career 4 at UNLV (1/1/22) 4 at Colorado State (2/12/19)

#### **Blocked Shots**

2 vs. Colorado State (1/8/22) Season 2 vs. Colorado State (1/8/22) 2 vs. Nevada (1/9/20) 2 vs. Utah State (3/7/20) 2 at UNLV (3/14/19) 2 at Utah State (2/26/19) 2 vs. Air Force (1/30/19) 2 vs. CSUN (1/1/19)

Minutes Played

26:23 vs. Colorado State (1/8/22) Season 26:23 vs. Colorado State (1/8/22)



# 33 • AGUEK AROP

FORWARD • 6-6 • 220 • SENIOR - 3L OMAHA, NEB. (OMAHA SOUTH HIGH)

(ah-GWUK ah-ROPE)

#### Rankings (through the games of Jan. 20)

- NCAA No. 299 Offensive Rebounds per Game (2.0), No. 325 Steals per Game (1.4)
- MW No. 7 Steals (1.4/q), No. 8 Offensive Rebounds (2.0/q)

#### **Quick Hits**

- Only Aztec in the last two years (2019-20 & 2020-21) to grab more offensive than defensive rebounds (56 offensive, 40 defensive).
- Grabbed 56 offensive rebounds in 496 minutes in the last two seasons, an average of 4.5 offensive boards per 40 minutes played.
- For his career, has more offensive (110) than defensive rebounds (109).
- Named the 2016 Nebraska Gatorade Player of the Year after leading Omaha South Prep to a Class A state title and a 28-1 record as a junior in high school.

#### **Season Highlights**

- Made his season debut at Brigham Young (11/12) where he was 2-of-2 from the field (4 pts), grabbed three boards, had two steals and an assist.
- In the Paycom Wooden Legacy averaged 6.5 pts. 4.5 rebs. & 1.5 steals in 17.5 minutes & shot .600 from the floor, incl. his first 3-pointer in the last 15 appearances.
- Played a season-high 22:06 at UNLV (1/1), grabbed a career-high 8 rebs & matched a career-high 4 stenls

#### As a Junior in 2020-21

- Limited to 20 games, including earning his first seven career starts.
- In 9-of-20 games, totaled more offensive than defensive boards, including a season and career-high five offensive boards vs. San Jose State (2/8).
- For the second consecutive season grabbed more offensive (30) than defensive rebounds (16).
- Scored a career-high 14 points at Air Force (1/22) where he went 5-of-5 from the floor and 4-of-6 from the line.

#### As a Sophomore in 2019-20

- Due to injury was limited to 22 games, all off the bench.
- From the floor shot 50.0 percent (32-of-64).
- The only Aztec to record more offensive rebounds (26) than defensive boards (24).
- In 11-of-22 games he had either more offensive than defensive rebounds or the two stats were equal.
- In the final six games of the season went 12-of-17 (70.6 percent) from the floor with 12 rebounds. seven on the offensive glass, four blocks and three steals in 12.4 minutes per game.

#### As a Freshman in 2018-19

- Made his collegiate debut in the opener vs. Arkansas Pine-Bluff grabbing 2 boards in nine minutes.
- Had at least one offensive rebound in 10-of-11 games to finish the season.
- Had 83 rebounds in just 453 minutes during the season (7.3 rebounds per 40 minutes).

#### **Trending**

- In two MW games this year, is averaging 9.5 points, 8.0 rebounds, 2.5steals, 1.5 assists & 1.0 blocks in 24 mintes per game.
- In his last seven games has gone 15-of-34 (.441) from the field, including 2-of-4 (.500) from the bonus distance, grabbed 32 rebounds, 15 on the offensive glass, and totaled 11
  - In 50-of-83 career games, his defensive boards are fewer than or equal to his offensive rebounds.
- When he totals more offensive than defensive boards in a game (28 times), SDSU is 23-5 and in games where his offensive rebounds are greater than or equal his defensive numbers (55 times) SDSU is 42-13.

#### Opponent UC RIVERSIDE 0-0 ARIZONA STATE 0-1 0-1 0-0 UT ARLINGTON DNP 2-3 0-0 0-3 2-1-3 vs. Georgetown 14 vs. Southern California 1-1 0-0 3-3-6 LONG BEACH STATE 1-3 1-9 0-0 1-0-1 0 at Michigan 11 0-0 0-0 CAL STATE FULLERTON vs. Saint Mary's 1-5 0-0 1-2 3-2-5 UC SAN DIEGO 1-2 0-0 1-1 0-0-0 3 0 SAN DIEGO CHRISTIAN Canceled 22 4-8 0-1 1-3 2-6-8 3 at UNLV 9 0 FRESNO STATE **Postponed** 26 4-8 0-1 2-4 5-3-8 2 10 3 COLORADO STATI Postponed at Wyoming at New Mexico BOISE STATE UNLV at Utah State NEW MEXICO at Colorado State at San Jose State AIR FORCE **UTAH STATE** at Fresno State at Boise State SAN JOSE STATE TBD at Nevada

2021-22 GAME-BY-GAME STATISTICS

#### MISCELLANEOUS STATS/SAN DIEGO STATE RECORD 2021-22 Season Caree Category Double-Figure Scoring SDSU W/I SDSU W/L 1-0 15-Point Games 0-0 0-0 Led SDSU in Scoring 0-0 0-0 Led SDSU in Rebounding 1-0 2-1 Multiple Steals One Turnover or Less

Consecutive Games	Current	Long
Consecutive Games Played	4	17
Without Fouling Out	80	80*
Scoring A Point	7	16
One Turnover or Less	-	12

<sup>\* -</sup> Denotes an active streak

#### AROP CARFER STATISTICS

AILOI	CAIL	LLN JIAIIJ	1103																
Year	G-GS	MinAvg.	FG-FGA	Pct.	3P-3PA	Pct.	FT-FTA	Pct.	OR	DR	Reb	Avg.	PF-D	ΑT	TO	BS	ST	Pts	Avg.
18-19	31-0	453-14.6	37-83	.446	3-15	.200	19-31	.613	34	49	83	2.7	48-1	30	26	18	17	96	3.1
19-20	22-0	218-9.9	32-64	.500	0-6	.000	5-8	.625	26	24	50	2.3	23-0	8	13	5	8	69	3.1
20-21	20-7	278-13.9	33-68	.485	2-13	.154	15-31	.484	30	16	46	2.3	45-0	13	18	3	14	83	4.2
21-22	10-0	142-14.2	19-40	.475	2-6	.333	5-13	.385	20	20	40	4.0	16-0	5	10	2	14	45	4.5
TOTAL	22-7	1 001-13 1	121-255	475	7-40	175	44-63	520	110	100	210	26	122-1	56	67	20	52	202	2.5

### SEASON/CAREER HIGHS Season Career Rebounds Season Career **Assists** Season Career **Field Goals** Season Career Field Goals Attempted 1 vs. Long Beach State (11/30/21) Season 1 vs. Long Beach State (11/30/21) Career **Three-Point Field Goals** Career **Three-Point FG Attempted** Season Career **Free Throws** Career **Free Throws Attempted** Season Career Steals Season Career **Blocked Shots** Season Career Minutes Played 1:15 vs. Long Beach State (11/30/21)

1:15 vs. Long Beach State (11/30/21)



# **42** • TRISTON BROUGHTON

GUARD ◆ 6-4 ◆ 190 ◆ SOPHOMORE - SQ LADERA RANCH, CALIF. (TESORO HIGH)

2020-21 - Mountain West Scholar-Athlete, Academic All-Mountain West

#### **Quick Hits**

- A non-scholarship player who is in his second season and has five appearances as an Aztec.
- Twin brother Tyler is a member of the San Diego State men's basketball team.
- A member of the 2019-20 practice squad, helping the team to a 30-2 record, its 12th MW crown and as high as a No. 4 ranking before ending the season at No. 6.

#### As A Freshman (2020-21 Season)

• Made his career debut vs. St. Katherine (12/2).

#### **High School**

- Named an All-Sea View League performer as a sophomore, junior and senior.
- Helped lead the team to the Sea View League championship as a senior (2018-19) averaging 17.0
  points, 6.0 rebounds and 4.0 assists per game.
- Competed in the CIF Southern Section playoffs in each of his three varsity seasons.
- Member of the championship team at the 2018 So Cal Elite Gary Raya Classic where he earned all-tournament honors.
- · A three-year team captain.

	2021-22 G	AMI	F-R J-	GAN	VE 219	1121	IC				
Opponent	GS MP	FG	3FG	FT	O-D-R	PF	TP	Α	TO	s	В
UC RIVERSIDE	DNP										
at Brigham Young	DNT										
ARIZONA STATE	DNP										
UT ARLINGTON	DNP										_
vs. Georgetown	DNT										_
vs. Southern California	DNT										_
LONG BEACH STATE	2	0-1	0-0	0-0	0-0-0	1	0	0	0	0	0
at Michigan	DNT										
CAL STATE FULLERTON	DNP										_
vs. Saint Mary's	DNT										_
UC SAN DIEGO	DNP										_
SAN DIEGO CHRISTIAN	Canceled										_
at UNLV	DNT										_
FRESNO STATE	Postponed										_
COLORADO STATE	INJ										_
at Wyoming	Postponed										_
at New Mexico	Postponed										_
BOISE STATE											
UNLV											_
at Utah State											_
NEW MEXICO											_
at Colorado State											_
at San Jose State											_
AIR FORCE UTAH STATE								_	_	_	_
at Fresno State									_	_	—
at Boise State									_	_	_
SAN JOSE STATE									_	_	_
TBD									_	_	_
at Nevada											_
ui nevuuu								_	_	_	_

2021 22 CAME BY CAME STATISTICS

MISCELLANEOUS	STATS/SA	IN DIEGO STAT	TE RECORD	
2021-2	22 Season		Career	
Category	Games	SDSU W/L	Games	SDSU W/L
Double-Figure Scoring	0	0-0	0	0-0
15-Point Games	0	0-0	0	0-0
Led SDSU in Scoring	0	0-0	0	0-0
Led SDSU in Rebounding	0	0-0	0	0-0
Led SDSU in Assists	0	0-0	0	0-0
Multiple Three-Pointers	0	0-0	0	0-0
One Turnover or Less	1	1-0	4	4-0
Consecutive Games	Current	Long		
Consecutive Games Played	1	3		
Without Fouling Out	5	5*		
Scoring A Point		<u>-</u>		
At Least One Three-Pointer		<u>-</u>		
One Turnover or Less	5	5*		

\* - Denotes an active streak

#### TRISTON BROUGHTON CAREER STATISTICS

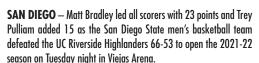
11/19	I VII DI	10001110	II GUILEE	II SIM	1101145														
Year	G-GS	MinAvg.	FG-FGA	Pct.	3P-3PA	Pct.	FT-FTA	Pct.	OR	DR	Reb	Avg.	PF-D	AT	TO	BS	ST	Pts	Avg.
20-21	4-0	3-0.8	0-0	.000	0-0	.000	0-0	.000	0	0	0	0.0	0-0	0	0	0	0	0	0.0
21-22	1-0	2-2.0	0-1	.000	0-0	.000	0-0	.000	0	0	0	0.0	1-0	0	0	0	0	0	0.0
TOTAL	5-0	5-1.0	0-1	.000	0-0	.000	0-0	.000	0	0	0	0.0	1-0	0	0	0	0	0	0.0



## GAME 1

## San Diego State 66 UC Riverside 53

Nov. 9, 2021 | San Diego, Calif. Vieias Arena | Att: 11.729



"Obviously, it's a very good Riverside team and we knew this would be a test,"Aztecs coach Brian Dutcher said. "We prepared hard for it. They were good, but our defense over the years has been good and it was good again tonight. We knew they had to make a lot of threes to beat us. They caught us in some help situations where they kicked it out. They're well coached and they're disciplined, and they play the right way. We had enough grit and toughness about us to be productive at both ends of the floor. I thought Trey Pulliam did a good job getting to his mid-range game and Matt Bradley attacked the paint well. We played downhill against them and we weren't just stuck on the perimeter. We were aggressive getting downhill to the basket and I thought that helped us."

Bradley's 23 points are the most for an Aztecs (1-0) in his debut since Jerome Habel scored 23 against California on Nov. 18, 2006. Bradley has scored in double figures in 14 straight games.

San Diego State's win over UC Riverside (0-1) was its 12th in as many tries and is the second longest active winning streak for the program against any opponent. It is also the 16th straight victory against an in-state opponent, the 20th straight against a Big West foe and the ninth consecutive season opening win.

The lead changed five times in the first 13 minutes, but a layup by Keshad Johnson with 6:55 to go in the half gave San Diego State a 22-20 lead, one it would not relinquish. The Aztecs used a 10-0 run late in the half to build a double-digit lead and took a 40-30 advantage into halftime.

UC Riverside got the lead down to four points three times in the second half before the Aztecs put the game away and won by 13.

Pulliam reached double figure scoring for the fifth time in the last six games and Nathan Mensah added eight points, 10 rebounds and a pair of blocks. He has 102 blocks in his career and is now tied with Billy White for No. 8 on the program's career blocked shots list.

San Diego State next travels to Brigham Young for a Friday matchup with the Cougars in Provo. The tip is scheduled for 7 p.m. MT.

UC Riverside	FG	3FG	FT	R	F	TP	Α	TO	S	В	MP
Moorman II *	4-11	1-6	0-1	5	4	9	2	1	2	0	33
McRae *	6-10	0-0	1-1	4	2	13	1	1	0	0	26
Pullin *	3-8	1-3	2-2	5	2	9	4	5	0	0	37
Cameron *	1-7	0-4	2-2	4	4	4	1	3	1	0	33
Pickett *	2-3	2-2	1-2	4	4	7	_1_	1_	2	0	36
Mading	1-3	1-3	0-0	0	0	3	0	_1_	0	0	6
Tattersall	1-4	1-4	1-1	_1_	2	4	1	_1_	1	0	12
Martinez	2-5	0-0	0-0	3	2	4	0	2	0	0	14
Elkaz	0-0	0-0	0-0	0	1	0	0	0	0	0	3
TEAM			0					0			
Totals 20-51	6-22	7-9	26	21	53	12	15	6	0	0	200
San Diego St	ate FG	3FG	FT	R	F	TP	Α	TO	S	В	MP
San Diego St Johnson *		<b>3FG</b> 0-1	FT 0-3	2 2	<b>F</b> 2	<u>TP</u> 4	<b>A</b>	<b>TO</b> 2	<b>S</b>	<b>B</b>	MP 18
	2-4										
Johnson *	2-4 4-4	0-1	0-3	2	2	4	0	2	1	0	18
Johnson * Mensah *	2-4 4-4 0-2	0-1 0-0	0-3 0-2	2	2	4 8	0 2	2	1	0	18 24
Johnson * Mensah * Seiko *	2-4 4-4 0-2 8-13	0-1 0-0 0-2	0-3 0-2 0-0	2 10 4	2 1	4 8 0	0 2 1	2 1 1	1 1 0	0 2 0 1	18 24 29
Johnson         *           Mensah         *           Seiko         *           Bradley         *	2-4 4-4 0-2 8-13	0-1 0-0 0-2 0-0	0-3 0-2 0-0 7-9	2 10 4 2	1 1	4 8 0 23	0 2 1	2 1 1 3	1 0 1	0 2 0	18 24 29 33
Johnson	2-4 4-4 0-2 8-13 7-16	0-1 0-0 0-2 0-0 1-3	0-3 0-2 0-0 7-9 0-0	2 10 4 2 4	1 1 1 3	4 8 0 23 15	0 2 1 1	2 1 1 3 2	1 1 0 1	0 2 0 1	18 24 29 33 31
Johnson * Mensah * Seiko * Bradley * Pulliam * Tomaic	2-4 4-4 0-2 8-13 7-16 1-3	0-1 0-0 0-2 0-0 1-3 1-3	0-3 0-2 0-0 7-9 0-0 1-2	2 10 4 2 4	2 1 1 1 3	4 8 0 23 15 4	0 2 1 1 1	2 1 1 3 2	1 1 0 1 0	0 2 0 1 0 3	18 24 29 33 31 18
Johnson * Mensah * Seiko * Bradley * Pulliam * Tomaic Butler	2-4 4-4 0-2 8-13 7-16 1-3 0-1	0-1 0-0 0-2 0-0 1-3 1-3 0-0	0-3 0-2 0-0 7-9 0-0 1-2 5-6	2 10 4 2 4 1	2 1 1 1 3 1 3	4 8 0 23 15 4 5	0 2 1 1 1 1	2 1 3 2 1 2	1 1 0 1 0 0	0 2 0 1 0 3	18 24 29 33 31 18 16
Johnson	2-4 4-4 0-2 8-13 7-16 1-3 0-1	0-1 0-0 0-2 0-0 1-3 1-3 0-0	0-3 0-2 0-0 7-9 0-0 1-2 5-6 1-2	2 10 4 2 4 1 1	2 1 1 3 1 3	4 8 0 23 15 4 5	0 2 1 1 1 1 1 0	2 1 1 3 2 1 2 0	1 0 1 0 0 0	0 2 0 1 0 3 0	18 24 29 33 31 18 16
Johnson * Mensah * Seiko * Bradley * Pulliam * Tomaic Butler Diabate Baker-Mazara	2-4 4-4 0-2 8-13 7-16 1-3 0-1 0-1 1-4	0-1 0-0 0-2 0-0 1-3 1-3 0-0 0-1	0-3 0-2 0-0 7-9 0-0 1-2 5-6 1-2 4-5	2 10 4 2 4 1 1 2 6	2 1 1 3 1 3	4 8 0 23 15 4 5 1	0 2 1 1 1 1 1 0	2 1 1 3 2 1 2 0	1 0 1 0 0 0 0	0 2 0 1 0 3 0	18 24 29 33 31 18 16 10

Halftime: San Diego State 40, UC Riverside 30. FG%: San Diego State 46.9, UC Riverside 39.2. 3FG%: UC Riverside 27.3, San Diego State 18.2. FT%: UC Riverside 77.8, San Diego State 62.1 Officials: Tony Padilla. James Ford. Johnny Harrinaton. Technicals: none.



## GAME 2

## Brigham Young 66 San Diego State 60

Nov. 12, 2021 | Provo, Utah Marriott Center | Att.: 16,470

PROVO, Utah -- Aztec senior Nathan Mensah tied a career-high with 18 points and eight rebounds and classmate Trey Pulliam added 12 points and four assists but it was not enough as Brigham Young defeated San Diego State 66-60 on Friday evening.

"Well, obviously this is a major road game played in second game of the year," Aztec head coach Brian Dutcher said. "And I knew we weren't playing up to what we're going to be down this down the road, but I thought we competed hard enough to keep ourselves in the game and give ourselves a chance to win. We have to execute better at times. But I liked our grit. I liked our fight, like the way we got on the ball after loose balls, got on the floor, dove after it, and competed at a high level. Obviously, the keys of the game were trying to contain Barcello. He made the big basket at the end and to keep Lohner off the glass and he had the big tip and at the end. So we worked hard all game to prevent those things, but at the end those are the two players that made the plays that kind of sealed the victory for them."

In a closely contested game in which neither team led by more than six points, sophomore Keith Dinwiddie Jr. connected on a three-point field goal to give the Aztecs a 54-53 lead with 6:19 to play. It was San Diego State's final lead of th evening.

Brigham Young responded with an 8-2 run. Alex Barcello, who scored a team-high 17 points, scored six points during that spurt that put the Cougars up 61-56.

The Aztecs cut the deficit to three points on two occasions but was unable to draw any closer.

#### **NATHAN CAN'T MISS**

As previously mentioned, Nathan Mensah tied a career-high with 18 points on the strength of 6-of-7 shooting from the field. The senior is now 10-for-11 from the floor in his two games this season. He went 4-for-4 from the field in the season opener against UC Riverside.

#### **DEFENSE RULES**

San Diego State limited Brigham Young to 38.6 percent field goal shooting. It marked just the second time in the last 43 games (41-2) that the Aztecs have lost when limiting the opposition to 40 percent or less from the field.

San Diego Sta	te FG	3FG	FT	R	F	TP	Α	TO	S	В	MP
Johnson *	1-4	0-1	1-2	6	1	3	0	3	0	0	19
Mensah *	6-7	0-0	6-12	8	4	18	0	2	0	1	23
Seiko *	2-7	1-5	0-0	3	1_	5	_1_	0	1_	0	30
Bradley *	4-11	0-2	0-0	3	3	8	2	2	0	0	23
Pulliam *	5-14	1-6	1-2	3	3	12	4	0	0	0	36
Butler	2-5	0-1	0-1	1	5	4	0	2	2	0	13
Baker-Mazara	1-5	0-2	0-0	- 1	2	2	0	1	0	0	7
Tomaic	0-1	0-1	0-0	3	0	0	0	0	0	0	15
Diabate	0-1	0-0	1-2	3	1	1	0	0	0	0	10
Arop	2-2	0-0	0-0	3	3	4	1	0	2	0	12
Dinwiddie Jr.	1-4	1-4	0-0	0	0	3	1	0	1	0	11
TEAM				4				1			
Totals	24-61	3-22	9-19	38	23	60	9	11	6	1	200
ioiais	24-0 I	3-77	7-17	30	23	UU	7		U		200
ioiuis	24-01	3-22	7-17	30	23	00	,	"	٠	•	200
Brigham Youn		3-22 3FG	7-17 FT	JO R	23 F	TP	A	TO	s	B	<u>MP</u>
									-	-	
Brigham Youn	g FG	3FG	FT	R	F	TP	A	TO	s	В	MP
Brigham Youn George *	g FG	<b>3FG</b> 0-1	FT 2-4	<b>R</b>	F 1	<u>TP</u>	<b>A</b>	<b>TO</b>	<b>S</b>	<b>B</b>	MP 17
Brigham Youn George * Lohner *	g FG 1-3 3-12	3FG 0-1 0-4	FT 2-4 1-2	R 3 8	F 1 4	<b>TP</b> 4	A 1 0	<b>TO</b>	<b>S</b> 0	<b>B</b> 2	MP 17 31
Brigham Youn George * Lohner * Baxter *	g FG 1-3 3-12 3-4	3FG 0-1 0-4 0-0	FT 2-4 1-2 0-0	R 3 8 4	F 1 4 2	TP 4 7 6	A 1 0	TO 1 2 0	\$ 0 0	<b>B</b> 2 0 1	MP 17 31 10
Brigham Youn George * Lohner * Baxter * Lucas *	g FG 1-3 3-12 3-4 2-12	3FG 0-1 0-4 0-0 1-3	FT 2-4 1-2 0-0 8-8	R 3 8 4 3	F 1 4 2	TP 4 7 6 13	A 1 0 1 5	1 2 0	\$ 0 0 0	B 2 0 1 0	MP 17 31 10 32
Brigham Youn George * Lohner * Baxter * Lucas * Barcello *	g FG 1-3 3-12 3-4 2-12 6-10	3FG 0-1 0-4 0-0 1-3 3-5	FT 2-4 1-2 0-0 8-8 2-2	R 3 8 4 3	F 1 4 2 1	TP 4 7 6 13	A 1 0 1 5	TO 1 2 0 1 3	\$ 0 0 0	B 2 0 1 0 0 0	MP 17 31 10 32 34
Brigham Youn George * Lohner * Baxter * Lucas * Barcello * Knight	g FG 1-3 3-12 3-4 2-12 6-10 3-7	3FG 0-1 0-4 0-0 1-3 3-5 0-2	FT 2-4 1-2 0-0 8-8 2-2 2-4	R 3 8 4 3 2 6	F 1 4 2 1 1	TP 4 7 6 13 17 8	A 1 0 1 5 3 0	10 1 2 0 1 3	S 0 0 0 0	B 2 0 1 0 0	MP 17 31 10 32 34 24
Brigham Youn George * Lohner * Baxter * Lucas * Barcello * Knight Traore	g FG 1-3 3-12 3-4 2-12 6-10 3-7 4-6	3FG 0-1 0-4 0-0 1-3 3-5 0-2 0-0	FT 2-4 1-2 0-0 8-8 2-2 2-4 1-1	R 3 8 4 3 2 6	F 1 4 2 1 1 1 3	TP 4 7 6 13 17 8 9	A 1 0 1 5 3 0	TO 1 2 0 1 3 1 0	\$ 0 0 0 0 1	B 2 0 1 0 0	MP 17 31 10 32 34 24 27
Brigham Youn George * Lohner * Baxter * Lucas * Barcello * Knight Traore Knell	g FG 1-3 3-12 3-4 2-12 6-10 3-7 4-6 0-3	3FG 0-1 0-4 0-0 1-3 3-5 0-2 0-0 0-3	FT 2-4 1-2 0-0 8-8 2-2 2-4 1-1 0-0	R 3 8 4 3 2 6 8	F 1 4 2 1 1 1 3 3	TP 4 7 6 13 17 8 9 0	A 1 0 1 5 3 0 2	10 2 0 1 3 1 0	\$ 0 0 0 0 1 0	B 2 0 1 0 0 1 0	MP 17 31 10 32 34 24 27
Brigham Youn George * Lohner * Baxter * Lucas * Barcello * Knight Traore Knell Johnson	g FG 1-3 3-12 3-4 2-12 6-10 3-7 4-6 0-3 0-0	3FG 0-1 0-4 0-0 1-3 3-5 0-2 0-0 0-3 0-0	FT 2-4 1-2 0-0 8-8 2-2 2-4 1-1 0-0 2-2	R 3 8 4 3 2 6 8 2	F 1 4 2 1 1 1 3 3	TP 4 7 6 13 17 8 9 0 2	A 1 0 1 5 3 0 2 0	TO 1 2 0 1 3 1 0 1 1 1	\$ 0 0 0 0 1 0 0	B 2 0 1 0 0 1 0 0	MP 17 31 10 32 34 24 27 14 7

Halftime: Brigham Young 32, San Diego State 30. FG%: San Diego State 39.3, Brigham Young 38.6. 3FG%: Brigham Young 22.2, San Diego State 13.6. FT%: Brigham Young 78.3, San Diego State 47.4. Officials: David Hall, Eric Curry, Larry Spaulding. Technicals: none.



# GAME 3 San Diego State 65 Arizona State 63

Nov. 18, 2021 | San Diego, Calif. Viejas Arena | Att.: 12,414

SAN DIEGO — Trey Pulliam made a go-ahead floater in the lane with 1:05 left and San Diego State held off Arizona State 65-63 Thursday night.

"All right. Good game. That's my statement," Aztec head coach Brian Dutcher said. "No, no, it was a hard-fought game. You know, I don't know if either team played up to what the coaches think their potential is, but both teams played hard and they competed at a high level. Sometimes that's enough and it was tonight. We competed and fought and toughed out a win. So we have lessons to learn, we'll get better, but it's an exciting way in front of a fantastic crowd. I forget what this crowd is like when you miss it for a whole year and then to get into the building and have this kind of Aztec support, I don't think anyone in the country has it like this. It was fantastic. You think the back-toback games, we had at BYU 20,000 and 12,000 plus here tonight. That's the kind of atmosphere any kid dreams to play in front of and you know, our team had it back-to-back games."

Lamont Butler scored 14 points for SDSU (2-1), which beat the Sun Devils (2-2) for the second straight year. Matt Bradley scored 12 and Keshad Johnson and Nathan Mensah had 10 each for the Aztecs.

Pulliam's floater gave the Aztecs a 64-63 lead.

ASU missed three 3-pointers in the final 16 seconds, including a desperation shot by Jamiya Neal with three seconds left, after Bradley made one of two free throws.

Marreon Jackson scored 16 and Kimani Lawrence had 14 points and 12 rebounds for ASU.

Arizona State took a 39-30 lead early in the second half before SDSU used a 12-0 run to take the lead. Butler and Adam Seiko had 3-pointers and Mensah a slam dunk after rebounding a missed free throw by Butler.

ASU worked the lead back to four before SDSU came back on 3-pointers by Butler and Seiko. ASU's last lead was 63-61 on Jackson's jumper with 1:43 left.

Both teams shot poorly. SDSU shot 39.2% while ASU shot 37.3%. ASU made only 6 of 28 3-pointers (21.4%) while SDSU made 6 of 21 (28.6%).

ASU led 30-28 at halftime.

Arizona State	FG.	3FG	FT	R	F	TP	Α	TO	S	В	MP
Graham *	3-8	0-2	0-4	4	4	6	_1_	2	0	2	26
Lawrence *	7-10	0-0	0-0	12	2	14	3	2	0	_1_	33
Horne *	3-8	1-5	2-2	_1_	4	9	0	2	0	0	25
Muhammad *	2-8	2-5	3-3	1	2	9	0	0	2	0	30
Jackson *	5-18	2-12	4-5	7	1	16	7	2	3	0	35
<u>Heath</u>	1-5	1-3	2-2	_1_	2	5	0	2	1	0	14
Gaffney	0-0	0-0	0-0	_1_	4	0	_1_	_1_	2	_1_	19
Neal	1-2	0-1	2-2	_1_	_1_	4	_1_	0	0	0	17
Boakye	0-0	0-0	0-0	1	0	0	0	0	0	0	2
TEAM				2				0			
Totals	22-59	6-28	13-18	31	20	63	13	11	8	4	200
San Diego Sto	ate FG	3FG	FT	R	F	TP	Α	TO.	S	В	MP
Johnson *	4-6	0-2	2-2	3	3	10	2	1	1	1	23
Mensah *	3-5	1-1	3-4	9	2	10	_1_	1	0	_1_	30
Bradley *	3-5 3-11	1-1 0-4	3-4 6-10	9 8	3	10 12	<u>i</u>	1	2	0	30
mensan				8	3						
Bradley * Pulliam * Butler *	3-11	0-4	6-10	8	3	12	<u>i</u>	i	2	Ö	30
Bradley * Pulliam *	3-11 1-5	0-4 0-1	6-10 2-4	8	3	12 4	1 4	1	2	0	30 31
Bradley * Pulliam * Butler *	3-11 1-5 4-10	0-4 0-1 2-6	6-10 2-4 4-6 0-0 0-0	8 6 3 1	3 3 2 1	12 4 14 6 3	1 4 3 0	1 1 3 0	2 1 2 1 0	0 0	30 31 29 22 11
Bradley * Pulliam * Butler * Seiko	3-11 1-5 4-10 2-4	0-4 0-1 2-6 2-4	6-10 2-4 4-6 0-0	8 6 3	3 3 2	12 4 14 6	1 4 3 0	1 3 0	2 1 2 1	0 0 0	30 31 29 22
# Pulliam * Butler * Seiko  Tomaic	3-11 1-5 4-10 2-4 1-2	0-4 0-1 2-6 2-4 1-1	6-10 2-4 4-6 0-0 0-0	8 6 3 1	3 3 2 1	12 4 14 6 3	1 4 3 0	1 1 3 0	2 1 2 1 0	0 0 0 0	30 31 29 22 11
Bradley * Pulliam * Butler * Seiko Tomaic Baker-Mazara	3-11 1-5 4-10 2-4 1-2 1-4	0-4 0-1 2-6 2-4 1-1 0-1	6-10 2-4 4-6 0-0 0-0 2-2	8 6 3 1 1 2	3 3 2 1 1	12 4 14 6 3 4	1 4 3 0 0	1 1 3 0 1 0	2 1 2 1 0	0 0 0 0 0	30 31 29 22 11 11
Bradley * Pulliam * Butler * Seiko Tomaic Baker-Mazara Diabate	3-11 1-5 4-10 2-4 1-2 1-4 0-2	0-4 0-1 2-6 2-4 1-1 0-1 0-0	6-10 2-4 4-6 0-0 0-0 2-2 0-0	8 6 3 1 1 2 0	3 3 2 1 1 1 0	12 4 14 6 3 4 0	1 4 3 0 0 0	1 1 3 0 1 0	2 1 2 1 0 1	0 0 0 0 0 0	30 31 29 22 11 11 4
Bradley * Pulliam * Butler * Seiko Tomaic Baker-Mazara Diabate Dinwiddie Jr.	3-11 1-5 4-10 2-4 1-2 1-4 0-2 1-1	0-4 0-1 2-6 2-4 1-1 0-1 0-0	6-10 2-4 4-6 0-0 0-0 2-2 0-0 0-0	8 6 3 1 1 2 0	3 3 2 1 1 0 0	12 4 14 6 3 4 0	1 4 3 0 0 0 0	1 1 3 0 1 0	2 1 2 1 0 1 0	0 0 0 0 0 0	30 31 29 22 11 11 4 3
Bradley * Pulliam * Butler * Seiko Tomaic Baker-Mazara Diabate Dinwiddie Jr. Arop	3-11 1-5 4-10 2-4 1-2 1-4 0-2 1-1	0-4 0-1 2-6 2-4 1-1 0-1 0-0	6-10 2-4 4-6 0-0 0-0 2-2 0-0 0-0	8 6 3 1 1 2 0 0	3 3 2 1 1 0 0	12 4 14 6 3 4 0	1 4 3 0 0 0 0	1 1 3 0 1 0 0	2 1 2 1 0 1 0	0 0 0 0 0 0	30 31 29 22 11 11 4 3

Halftime: Arizona State 30, San Diego State 28. FG%: San Diego State 39.2, Arizona State 37.3.
3FG%: San Diego State 28.6, Arizona State 21.4. FT%: Arizona State 72.2, San Diego State
67.9. Officials: Randy McCall. Chris Rastatter. Mike Reed. Technicals: Bradley (San Diego State).



## **GAME 4**

## San Diego State 68 UT Arlington 62

Nov. 20, 2021 | San Diego, Calif. Viejas Arena | Att.: 11,903

SAN DIEGO -- Senior Matt Bradley had 15 points and six rebounds and senior Trey Pulliam added 11 points as San Diego State defeated UT Arlington, 68-62, at Viejas Arena on Saturday night.

"We did everything we had to do to try to get them ready to play tonight," Aztec head coach Brian Dutcher said. "It's the first time in a long time where we've actually played live (at shootaround), because I didn't think they were engaged enough and mentally ready to play and that's on me. That's my job as the head coach. One of my job's is to get them ready to play and the other is to put them in a position to win and I have to do a better job of both. I always say it's better to learn in a win rather than a defeat, and that's what we did. We have a lot of lessons to learn."

The Aztecs (3-1) connected on 30-of-34 free throw attempts in the contest. The 30 makes were the most since March 1, 2006 and the 88.2 percent from the line on at least 30 attempts was its highest in the last 26 seasons.

The Mavs (1-4) kept the game close throughout, with San Diego State never building an advantage greater than 10 points.

The game was tied at 46 with 8:38 to play, when the Aztecs went on a 9-0 run. Nathan Mensah and Bradley combined for three free throws and Lamont Butler followed with a three-pointer in transition and Bradley capped the run with a trey of his own.

"We've just got to pay respects to Texas Arlington," senior guard Matt Bradley said. "They came in here and really battled. It was a battle from the start to the end and, I think it took certain plays for us to wake up. They were crashing the glass hard, something we've been working on throughout the season. And I think we've just got to continue to keep our mental (state) right, and just get better every day."

For the fourth game this season, San Diego State held its opponent to under 70 points, and less than 40 percent shooting from the floor. The Aztecs are 65-5 in the Dutcher era (since the start of the 2017-18 season) when they limit the opponents to less than 40 percent shooting and are 31-8 when they hold an opponent to between 60-69 points.

#### THE NOTE

San Diego State is now 35-1 the last 36 times it has attempted more free throws than its opponent.

					_	_					_	
UT Arling		FG	3FG	FT	R	F	TP	A_	TO_	S	В	MP
<u>Ehiogu</u>	*	0-3	0-0	0-0	_1_	4	0	0	1_	0	4	20
Young Jr.	*	0-6	0-1	0-0	10	0	0	3	1_	2	0	26
Levi	*	2-8	0-0	1-4	4	2	5	4	2	2	0	32
Azore	*	5-16	0-2	5-7	2	5	15	0	4	1	0	37
Castro	*	7-15	3-7	0-0	5	1	17	2	3	1	1	35
Wilson		2-2	0-0	0-0	2	5	4	0	- 1	0	0	12
Hoiberg		3-6	2-3	0-0	2	2	8	1	0	0	0	19
Elame		5-8	0-1	1-2	3	4	-11	0	- 1	0	0	- 11
Rojas		1-1	0-0	0-0	0	3	2	0	0	0	0	8
TEAM					5				0			
Totals		25-65	5-14	7-13	34	26	62	10	13	56	5	200
San Diego	Sta	te FG	3FG	FT	R	F	TP	A	TO	s	В	MP
San Diego Johnson	Sta *	te FG 2-4	<b>3FG</b> 0-0	FT 4-4	<b>R</b> 7	<u>F</u> 2	<u>TP</u>	A 3	<b>TO</b>	<b>S</b>	<u>B</u>	
												25
Johnson	*	2-4	0-0	4-4	7	2	8	3	0	0	1	25 21
Johnson Mensah	*	2-4 3-8	0-0 0-0	4-4 3-5	7 4	2	8 9	3	0 5	0	1	25 21 33
Johnson Mensah Bradley	*	2-4 3-8 3-9	0-0 0-0 2-5	4-4 3-5 7-7	7 4 6	3 3	8 9 15	3 1 3	0 5 2	0 0	1 3 0	25 21 33 31
Johnson Mensah Bradley Pulliam	* * *	2-4 3-8 3-9 2-6	0-0 0-0 2-5 2-2	4-4 3-5 7-7 5-5	7 4 6	2 3 3 4	8 9 15 11	3 1 3 2	0 5 2 1	0 0 0	1 3 0	25 21 33 31 30
Johnson Mensah Bradley Pulliam Butler	* * * * *	2-4 3-8 3-9 2-6 3-7	0-0 0-0 2-5 2-2 1-2	4-4 3-5 7-7 5-5 2-3	7 4 6 1 4	2 3 3 4 2	8 9 15 11 9	3 1 3 2 3	0 5 2 1 5	0 0 0 1 3	1 3 0 0	25 21 33 31
Johnson Mensah Bradley Pulliam Butler Seiko	* * * * *	2-4 3-8 3-9 2-6 3-7 0-4	0-0 0-0 2-5 2-2 1-2 0-3	4-4 3-5 7-7 5-5 2-3 2-2	7 4 6 1 4	2 3 3 4 2	8 9 15 11 9	3 1 3 2 3 0	0 5 2 1 5	0 0 0 1 3	1 3 0 0 0	25 21 33 31 30 16 10
Johnson Mensah Bradley Pulliam Butler Seiko Baker-Mazi	*     *     *     *     *	2-4 3-8 3-9 2-6 3-7 0-4 0-3 2-2	0-0 0-0 2-5 2-2 1-2 0-3 0-1 0-0	4-4 3-5 7-7 5-5 2-3 2-2 2-2 5-6	7 4 6 1 4 1 0	2 3 3 4 2 0	8 9 15 11 9 2	3 1 3 2 3 0	0 5 2 1 5 0	0 0 0 1 3 0	1 3 0 0 0	25 21 33 31 30 16 10 22
Johnson Mensah Bradley Pulliam Butler Seiko Baker-Mazi	*     *     *     *     *	2-4 3-8 3-9 2-6 3-7 0-4 0-3	0-0 0-0 2-5 2-2 1-2 0-3 0-1	4-4 3-5 7-7 5-5 2-3 2-2 2-2	7 4 6 1 4 1 0 4	2 3 3 4 2 0 2	8 9 15 11 9 2 2 9	3 1 3 2 3 0 1	0 5 2 1 5 0 1 3	0 0 0 1 3 0 0	1 3 0 0 0 0	25 21 33 31 30 16 10

Halftime: San Diego State 31, UT Arlington 28. FG%: UT Arlington 38.5, San Diego State 34.8. 3FG%: San Diego State 40.0, UT Arlington 35.7. FT%: San Diego State 88.2, UT Arlington 53.8. Officials: Tony Padilla, Glen Mayberry, Shawn Lehigh. Technicals: Johnson, Mensah (San Diego State); Wilson (UT Arlington).



## GAME 5

## San Diego State 73 Georgetown 56

Nov. 25, 2021 | Anaheim, Calif. Anaheim Arena | Att.: 1.402

ANAHEIM, Calif. — Matt Bradley scored 18 points, Lamont Butler added a career-high 16 and the San Diego State Aztecs used a 15-to-1 second half run to pull away from the Georgetown Hoyas and give head coach Brian Dutcher the 100th victory of his career in a 73-56 win in the semifinal game of the Paycom Wooden Legacy in Anaheim Arena.

Coach Dutcher reached the milestone in his 132nd game leading the Aztecs. In comparison, Aztec Hall of Fame coach Steve Fisher reached 100 victories at San Diego State in his 205th game on the Mesa.

San Diego State (4-1) shot a season-high 48.3 percent (29-of-60) from the floor which included seven three pointers. Butler was perfect from the field going 6-of-6, including three 3-pointers. He is the first Aztec in 26 seasons to be perfect from the field, sinking at least six field goals, three from the bonus distance.

The game went back and forth for the first 15 minutes. But tied at 28-28 and 4:07 to go before the intermission, the Aztecs went on a 12-4 run to close the half and take a 40-32 lead into the break. Four players contributed to the run with the last five coming from Adam Seiko, who hit a three at the buzzer. SDSU shot 54.8 percent in the first 20 minutes and had 12 assists on 17 made buckets.

The second half saw SDSU open with a 14-7 spurt to increase the advantage to 15 points, 54-39 with 15:14 to play. Butler contributed 10 points in the run. The game looked to be in hand, but the Hoyas made a run over the following five and a half minutes and cut the lead to 57-53 with 9:39 to play.

However, from there the vaunted Aztec defense took over. San Diego State did not surrender a field goal for the remainder of the game. The Hoyas (2-2) missed seven shots, SDSU forced them into seven turnovers and used a 15-1 run to blow the game open, en route to the 17-point victory.

San Diego State will play for the championship of the Paycom Wooden Legacy on Friday, Nov. 26 against Southern California. Tip is scheduled for 8:30 p.m. and the game will be broadcast on ESPN2.

Georgetown	FG	3FG	FT	R	F	TP	Α	TO	S	В	MP
Ighoefe *	0-2	0-0	0-0	7	2	0	0	2	0	3	17
Mohammed *	8-12	1-4	3-5	4	2	20	0	1	1	0	32
Harris *	8-17	1-6	2-2	2	3	19	3	4	2	0	35
Rice *	Z-9	2-7	2-3	4	2	8	0	0	0	1	29
Carey *	0-7	0-2	4-4	9	1	4	3	2	1	0	32
Wilson	0-0	0-0	0-1	1	0	0	0	0	0	0	7
Billingsley	1-2	0-0	1-2	1	5	3	0	0	0	0	12
Riley	0-2	0-1	0-0	1	0	0	0	0	0	0	9
Mutombo	1-4	0-0	0-1	4	1	2	0	1	0	2	13
Beard	0-0	0-0	0-0	1	0	0	0	1	0	0	4
Holloway	0-2	0-0	0-0	1	5	0	0	3	1_	0	9
<u>Clark</u>	0-0	0-0	0-0	_1_	0	0	0	_1_	0	0	1
TEAM				2				0			
Totals	20-57	4-20	12-18	38	21	56	6	15	5	6	200
San Diego Si	ate FG	3FG	FT	R	F	TP	Α	TO	s	В	MP
San Diego St Johnson *		<b>3FG</b> 0-0	FT 2-3	<b>R</b>	<b>F</b> 2	<u>TP</u>	<b>A</b>	<b>TO</b>	<b>S</b>	<b>B</b>	<u>MP</u> 20
	3-4										
Johnson *	3-4 1-5	0-0	2-3	4	2	8	0	1	0	0	20
Johnson * Mensah *	3-4 1-5 7-16	0-0 0-0	2-3 2-2	4	2	8	0	1 2	0	0 4	20 23
Johnson * Mensah * Bradley *	3-4 1-5 7-16 3-9 6-6	0-0 0-0 1-5 1-3 3-3	2-3 2-2 3-5 0-2 1-2	4 6 7 1 2	2 2 2 2 4	8 4 18 7 16	0 0 3 8 3	1 2 4 1	0 1 0 3 3	0 4 1 1 0	20 23 31
Johnson * Mensah * Bradley * Pulliam *	3-4 1-5 7-16 3-9	0-0 0-0 1-5 1-3	2-3 2-2 3-5 0-2	4 6 7 1	2 2 2 2	8 4 18 7	0 0 3 8	1 2 4 1	0 1 0 3	0 4 1	20 23 31 35
Johnson * Mensah * Bradley * Pulliam * Butler * Tomaic Seiko	3-4 1-5 7-16 3-9 6-6 0-3 2-2	0-0 0-0 1-5 1-3 3-3 0-3	2-3 2-2 3-5 0-2 1-2	4 6 7 1 2	2 2 2 2 4 0	8 4 18 7 16 0 5	0 0 3 8 3 0	1 2 4 1	0 1 0 3 3 0	0 4 1 1 0	20 23 31 35 20
Johnson * Mensah * Bradley * Pulliam * Butler * Tomaic Seiko Dinwiddie Jr.	3-4 1-5 7-16 3-9 6-6 0-3 2-2 1-3	0-0 0-0 1-5 1-3 3-3 0-3 1-1	2-3 2-2 3-5 0-2 1-2 0-0 0-0	4 6 7 1 2 1 2	2 2 2 2 4 0	8 4 18 7 16 0 5	0 0 3 8 3 0 0	1 2 4 1 1 0 0	0 1 0 3 3 0	0 4 1 1 0 1 0	20 23 31 35 20 10 10
Johnson * Mensah * Bradley * Pulliam * Butler * Tomaic Seiko	3-4 1-5 7-16 3-9 6-6 0-3 2-2 1-3 4-7	0-0 0-0 1-5 1-3 3-3 0-3	2-3 2-2 3-5 0-2 1-2 0-0 0-0	4 6 7 1 2 1 2 0 3	2 2 2 2 4 0 1 2	8 4 18 7 16 0 5 3	0 0 3 8 3 0 0 0	1 2 4 1 1 0 0	0 1 0 3 3 0 1	0 4 1 1 0 1 0 0	20 23 31 35 20 10
Johnson * Mensah * Bradley * Pulliam * Butler * Tomaic Seiko Dinwiddie Jr.	3-4 1-5 7-16 3-9 6-6 0-3 2-2 1-3 4-7 0-1	0-0 0-0 1-5 1-3 3-3 0-3 1-1	2-3 2-2 3-5 0-2 1-2 0-0 0-0 0-0 0-0	4 6 7 1 2 1 2 0 3	2 2 2 4 0 1 2 2	8 4 18 7 16 0 5 3 8	0 0 3 8 3 0 0 0	1 2 4 1 1 0 0	0 1 0 3 3 0 1 0 0	0 4 1 1 0 1 0	20 23 31 35 20 10 10 18 11 6
Johnson * Mensah * Bradley * Pulliam * Butler * Tomaic Seiko Dinwiddie Jr. Diabate	3-4 1-5 7-16 3-9 6-6 0-3 2-2 1-3 4-7 0-1 2-3	0-0 0-0 1-5 1-3 3-3 0-3 1-1 1-1 0-0	2-3 2-2 3-5 0-2 1-2 0-0 0-0 0-0	4 6 7 1 2 1 2 0 3 1 3	2 2 2 4 0 1 2 2 0	8 4 18 7 16 0 5 3 8 0 4	0 0 3 8 3 0 0 0 0	1 2 4 1 1 0 0 1 1 1 0	0 1 0 3 3 0 1	0 4 1 1 0 1 0 0 0	20 23 31 35 20 10 10 18
Johnson * Mensah * Bradley * Pulliam * Butler * Tomaic Seiko Dinwiddie Jr. Diabate Baker-Mazara	3-4 1-5 7-16 3-9 6-6 0-3 2-2 1-3 4-7 0-1 2-3 0-0	0-0 0-0 1-5 1-3 3-3 0-3 1-1 1-1 0-0 0-0 0-0	2-3 2-2 3-5 0-2 1-2 0-0 0-0 0-0 0-0	4 6 7 1 2 1 2 0 3 1 3	2 2 2 2 4 0 1 2 2 0 0	8 4 18 7 16 0 5 3 8 0 4	0 0 3 8 3 0 0 0 0 0	1 2 4 1 1 0 0 0 1 1 1 0	0 1 0 3 3 0 1 0 0 0	0 4 1 1 0 1 0 0 0 0	20 23 31 35 20 10 10 18 11 6
Johnson * Mensah * Bradley * Pulliam * Butler * Tomaic Seiko Dinwiddie Jr. Diabate Baker-Mazara Arop	3-4 1-5 7-16 3-9 6-6 0-3 2-2 1-3 4-7 0-1 2-3	0-0 0-0 1-5 1-3 3-3 0-3 1-1 1-1 0-0 0-0	2-3 2-2 3-5 0-2 1-2 0-0 0-0 0-0 0-0 0-0	4 6 7 1 2 1 2 0 3 1 3 0 0	2 2 2 4 0 1 2 2 0	8 4 18 7 16 0 5 3 8 0 4	0 0 3 8 3 0 0 0 0	1 2 4 1 1 0 0 1 1 0 0 1 0	0 1 0 3 3 0 1 0 0	0 4 1 1 0 1 0 0 0	20 23 31 35 20 10 10 18 11 6
Johnson * Mensah * Bradley * Pulliam * Butler * Tomaic Seiko Dinwiddie Jr. Diabate Baker-Mazara Arop Alger	3-4 1-5 7-16 3-9 6-6 0-3 2-2 1-3 4-7 0-1 2-3 0-0	0-0 0-0 1-5 1-3 3-3 0-3 1-1 1-1 0-0 0-0 0-0	2-3 2-2 3-5 0-2 1-2 0-0 0-0 0-0 0-0 0-0 0-3	4 6 7 1 2 1 2 0 3 1 3	2 2 2 2 4 0 1 2 2 0 0	8 4 18 7 16 0 5 3 8 0 4	0 0 3 8 3 0 0 0 0 0	1 2 4 1 1 0 0 0 1 1 1 0	0 1 0 3 3 0 1 0 0 0	0 4 1 1 0 1 0 0 0 0	20 23 31 35 20 10 10 18 11 6

Halftime: San Diego State 40, Georgetown 32. FG%: San Diego State 48.3, Georgetown 35.1.
3FG%: San Diego State 43.8, Georgetown 20.0. FT%: Georgetown 66.7, San Diego State 47.1.
Officials: Pat Driscoll, Darron George, Deron White. Technicals: none.



## GAME 6

## No. 24 Southern California 58 San Diego State 43

Nov. 26, 2021 | Anaheim, Calif Anaheim Arena | Att.: 2.890

ANAHEIM, Calif. - Trey Pulliam scored 11 points, while Lamont Butler and Aguek Arop each had nine, but the No. 24 Southern California Trojans, were able to limit the San Diego State Aztecs to 32.1 percent shooting and defeated SDSU 58-43 in the championship game of the Paycom Wooden Legacy on Friday night.

"It was a defensive struggle in the first half, no question about that," Aztec head coach Brian Dutcher said. "The only separation we gave them was that we missed three one-on-ones in a row and they had a basket right before the half, which gave them a little lead. I tried to encourage the team, a seven-point game at halftime is nothing in college basketball. But we let them come out and get a run on us early in the second half and they built a 15-point lead. We fought, cut it back to eight, but they're a good defensive team, they played good defense on us."

Isaiah Mobley scored 18 points and had 12 rebounds, Drew Peterson added 16 points and Chevez Goodwin finished with 10 as the Trojans improved to 6-0. They held the Aztecs to just 15 points in the first half.

San Diego State (4-2) was held to its lowest-scoring opening half since 14 points against Air Force on Jan. 12, 2019.

The Aztecs had just one first-half assist on six made baskets, and seven total assists in the game. San Diego State also lost the rebounding battle, with USC pulling down 49 to SDSU's 33.

Both teams struggled to score before halftime, but the Trojans went on an 8-0 run in the final 5:29 to lead 22-15 at the break. San Diego State shot just 23.1% from the field in the first half, while USC was not much better at 33.3%.

USC started the second half on a 10-2 run to take a 32-17 lead with 15:56 remaining in the game. The Aztecs didn't reach the 20-point mark until a 3-pointer by Aguek Arop with 15:03 to play.

Boogie Ellis, who started the game leading USC in scoring at 17.0 points per game, was held to just two points on 1-of-6 shooting.

#### **BIG PICTURE**

San Diego State: A three-game winning streak against Top 25 teams came to an end for the Aztecs, who face Long Beach State at home Tuesday before a trip to Ann Arbor to face No. 20 Michigan on Dec. 4.. San Diego State had a 10-2 record in neutral-site games before losing Friday.

Southern California FG 3FG FT R F TP A TO S

Goodwin 3	5-6	0-0	0-4	5	2	10	0	1	0	2	19
Mobley 3	7-19	1-5	3-8	12	2	18	1	0	1	2	37
Ellis *	1-6	0-2	0-2	4	3	2	0	1	0	0	35
Peterson 3	6-10	1-2	3-3	6	3	16	3	3	2	1	36
Anderson 3	3-8	2-3	0-0	6	_1_	8	4	1	1	0	30
Agbonkpolo	1-3	0-1	0-0	_1_	_1_	2	0	2	0	_1_	12
Morgan	1-3	0-0	0-0	8	2	2	_1_	0	0	_1_	20
Dixon-Waters	0-2	0-1	0-1	3	2	0	1	0	0	0	10
TEAM				4				0			
Totals	24-57	4-14	6-18	49	16	58	10	8	4	7	200
San Diego S	tate FG	3FG	FT	R	F	TP	Α	TO	S	В	MP
Johnson <sup>*</sup>	1-3	0-1	1-3	3	1	3	1	0	0	0	22
Mensah	4-6	0-1 0-0	1-3 0-3	<u>3</u> 7	2	8	0	0	0 1	3	22 27
Mensah Bradley	4-6			7							27 24
Mensah *	4-6 1-7	0-0	0-3	7	2	8	0	0	1	3	27
Mensah Bradley	4-6 1-7 4-10	0-0 0-4	0-3 1-1	7	2	8	0	0	0	3	27 24
Mensah  Bradley  Pulliam	4-6 1-7 4-10	0-0 0-4 1-2	0-3 1-1 2-4	7 4 3	2	8 3 11	0	0 1 3	0	3 0 0	27 24 34
Mensah * Bradley * Pulliam * Butler *	4-6 1-7 4-10 4-14	0-0 0-4 1-2 1-3	0-3 1-1 2-4 0-0	7 4 3	2 4 4	8 3 11 9	0 2 1	0 1 3 0	1 0 1	3 0 0	27 24 34 35
Mensah 3 Bradley 3 Pulliam 3 Butler 3 Dinwiddie Jr.	4-6 1-7 4-10 4-14 0-5	0-0 0-4 1-2 1-3 0-4	0-3 1-1 2-4 0-0 0-0	7 4 3 3 0	2 4 4 1 2	8 3 11 9	0 2 1 1	0 1 3 0	1 0 1 1 0	3 0 0 0	27 24 34 35 20
Mensah Bradley Pulliam Butler Dinwiddie Jr. Arop	4-6 1-7 4-10 4-14 0-5 4-7 0-0	0-0 0-4 1-2 1-3 0-4 1-1	0-3 1-1 2-4 0-0 0-0 0-0	7 4 3 3 0 6	2 4 4 1 2 4	8 3 11 9 0 9	0 2 1 1 1 0	0 1 3 0	1 0 1 1 0 2	3 0 0 0 0	27 24 34 35 20 21
Mensah Bradley Pulliam Butler Dinwiddie Jr. Arop Diabate	4-6 1-7 4-10 4-14 0-5 4-7 0-0	0-0 0-4 1-2 1-3 0-4 1-1 0-0	0-3 1-1 2-4 0-0 0-0 0-0 0-0	7 4 3 3 0 6	2 4 4 1 2 4	8 3 11 9 0 9	0 2 1 1 0 0	0 1 3 0 1 0	1 0 1 1 0 2	3 0 0 0 0	27 24 34 35 20 21
Mensah  Bradley  Pulliam  Butler  Dinwiddie Jr.  Arop  Diabate  Baker-Mazara	4-6 1-7 4-10 4-14 0-5 4-7 0-0 0-1	0-0 0-4 1-2 1-3 0-4 1-1 0-0	0-3 1-1 2-4 0-0 0-0 0-0 0-0 0-0	7 4 3 3 0 6 1	2 4 4 1 2 4 1	8 3 11 9 0 9	0 2 1 1 1 0 0	0 1 3 0 1 0	1 0 1 1 0 2 0	3 0 0 0 0 0	27 24 34 35 20 21 3

Halftime: Southern California 22, San Diego State 15. FG%: Southern California 42.1, San Diego State 32.1. 3FG%: Southern California 28.6, San Diego State 17.6. FT%: San Diego State 36.4, Southern California 33.3. Officials: Larry Spaulding, Deron White, Chris Rastatter. Technicals:



## GAME 7

## San Diego State 72 Long Beach State 47

Nov. 30, 2021 | San Diego, Calif. Viejas Arena | Att.: 11,917

SAN DIEGO - Trey Pulliam scored 16 points, including the first four in an 18-2 run in the first half that gave San Diego State control en route to a 72-47 win against Long Beach State on Tuesday night at Vieias Arena.

"It was nice to have a little breathing room today," Aztecs head coach Brian Dutcher said. "We created a lead, maintained it, built on it, so we weren't playing in a nail-biter like we've played in the last couple of games. It was good to get out on the break; we worked hard on that. I told the guys if we got stops and rebounds, we'd have the opportunity to run. We've been getting stops, but we haven't been rebounding. We did a little better job of rebounding until the very end, and that allowed us to get out on the fast break."

Matt Bradley had 12 points and Keith Dinwiddie scored 12 off the bench for SDSU (5-2), which beat Long Beach State (2-5) for the seventh straight time and the 15th time in 16 games. Lamont Butler scored 11.

Colin Slater led Long Beach State with eight points.

The Aztecs bounced back from a rough performance in a 58-43 loss to No. 20 Southern California on Friday night in the title game of the Wooden Legacy in Anaheim.

San Diego State will play at No. 24 Michigan on Saturday. It will be coach Brian Dutcher's first time back at Crisler Center since he was on the staffs of Bill Frieder and Steve Fisher from the 1988-89 season until Fisher was fired before the 1997-98 season. Dutcher had a hand in recruiting the Fab Five, including Juwan Howard, who is in his third season as Michigan's coach.

Dutcher followed Fisher to SDSU in 1999 and was elevated to head coach after Fisher retired following the 2016-17 season.

The Aztecs trailed 13-12 when they went on an 18-2 run to take control. Pulliam scored the first four points of the run, on a reverse layup off a turnover and a floater after Lamont Butler stole the ball.

Butler and Chad Baker-Mazara made 3-pointers and Keshad Johnson had a windmill slam dunk to make it 28-15. Dinwiddie made two free throws to finish the run.

Long Beach Stat	e FG	3FG	FT	R	F	TP	Α	TO	S	В	MP
Roberts *	2-5	0-0	1-3	6	0	5	0	2	0	0	20
Cobb *	1-2	0-1	2-2	4	0	4	0	1	0	0	20
Murray *	3-13	0-1	0-0	_1_	0	6	2	3	_1_	0	26
Jones *	3-9	0-4	0-0	4	2	6	0	3	1_	1	24
Traore *	3-5	0-0	0-4	7	4	6	1	_1_	0	_1_	20
Hampton	1-5	0-1	3-5	4	2	5	0	4	1	0	19
Scott	1-1	0-0	0-0	1	3	2	1	0	0	0	11
Slater	3-8	0-2	2-2	1	1	8	0	3	0	0	21
Mansel	1-2	0-0	0-2	1	1	2	2	0	0	0	12
Rotegaard	0-1	0-1	1-2	_1_	_1_	_1_	0	0	0	0	9
Neal	0-3	0-1	2-2	1	1	2	0	1	1	0	11
Rhoden	0-0	0-0	0-0	0	0	0	0	1	0	0	4
Yan	0-1	0-0	0-0	_1_	0	0	0	0	0	0	4
TEAM				4				0			
Totals	18-55	0-11	11-22	36	15	47	6	19	4	2	200
San Diego St	nte FG	3FG	FT	R	F	TP	Δ	TO	s	В	MP
San Diego St		3FG 0-0	FT 0-0	R 3	<b>F</b>	<u>TP</u>	A 1	<b>TO</b>	<b>S</b>	<b>B</b>	MP 18
Johnson *	4-6	0-0	FT 0-0 0-0	3	<b>F</b> 4	<b>TP</b> 8	1	<b>TO</b>	\$ 2 2	<b>B</b> 0	18
Johnson * Mensah *	4-6 0-3	0-0 0-1	0-0		4	8	1 2	1	2	0	18 22
Johnson * Mensah * Bradley *	4-6	0-0	0-0 0-0	3 11	4	8 0 12	1	1 2	2	0	18 22 25
Johnson * Mensah * Bradley *	4-6 0-3 4-8	0-0 0-1 1-2	0-0 0-0 3-4	3 11 7	4 4	8	1 2 2	1 2 3	2 2 1	0 0	18 22 25 24
Johnson         *           Mensah         *           Bradley         *           Pulliam         *	4-6 0-3 4-8 7-9	0-0 0-1 1-2 1-1	0-0 0-0 3-4 1-2	3 11 7 1	4 4 2	8 0 12 16	1 2 2 5	1 2 3 2	2 2 1 2	0 0 0	18 22 25
Johnson * Mensah * Bradley * Pulliam * Butler *	4-6 0-3 4-8 7-9 3-5	0-0 0-1 1-2 1-1 1-2	0-0 0-0 3-4 1-2 4-4	3 11 7 1	4 4 4 2	8 0 12 16	1 2 2 5 3	1 2 3 2 3	2 2 1 2 3	0 0 0 0	18 22 25 24 25
Johnson   *     Mensah   *	4-6 0-3 4-8 7-9 3-5 0-1	0-0 0-1 1-2 1-1 1-2 0-0	0-0 0-0 3-4 1-2 4-4 0-0	3 11 7 1 1	4 4 4 2 1 2	8 0 12 16 11 0	1 2 2 5 3 0	1 2 3 2 3 0	2 2 1 2 3 0	0 0 0 0 1 2	18 22 25 24 25 17
Johnson * Mensah * Bradley * Pulliam * Butler * Tomaic Dinwiddie	4-6 0-3 4-8 7-9 3-5 0-1 4-9	0-0 0-1 1-2 1-1 1-2 0-0 2-7	0-0 0-0 3-4 1-2 4-4 0-0 2-2	3 11 7 1 1 1 2	4 4 4 2 1 2	8 0 12 16 11 0	1 2 2 5 3 0	1 2 3 2 3 0 1	2 2 1 2 3 0	0 0 0 0 1 2	18 22 25 24 25 17 21
Johnson * Mensah * Bradley * Pulliam * Butler * Tomaic Dinwiddie Diabate	4-6 0-3 4-8 7-9 3-5 0-1 4-9 1-4	0-0 0-1 1-2 1-1 1-2 0-0 2-7 0-0	0-0 0-0 3-4 1-2 4-4 0-0 2-2 1-2	3 11 7 1 1 1 2 4	4 4 4 2 1 2 1	8 0 12 16 11 0 12 3	1 2 2 5 3 0 1	1 2 3 2 3 0 1	2 2 1 2 3 0 1	0 0 0 0 1 2 0	18 22 25 24 25 17 21
Johnson * Mensah * Bradley * Pulliam * Butler * Tomaic Dinwiddie Diabate Baker-Mazara	4-6 0-3 4-8 7-9 3-5 0-1 4-9 1-4 2-7	0-0 0-1 1-2 1-1 1-2 0-0 2-7 0-0 1-3	0-0 0-0 3-4 1-2 4-4 0-0 2-2 1-2 2-2	3 11 7 1 1 1 2 4	4 4 4 2 1 2 1 1 0	8 0 12 16 11 0 12 3	1 2 2 5 3 0 1 0	1 2 3 2 3 0 1 0	2 2 1 2 3 0 1 0	0 0 0 0 1 2 0	18 22 25 24 25 17 21 10
Johnson * Mensah * Bradley * Pulliam * Butler * Tomaic Dinwiddie Diabate Baker-Mazara Arop	4-6 0-3 4-8 7-9 3-5 0-1 4-9 1-4 2-7 1-3	0-0 0-1 1-2 1-1 1-2 0-0 2-7 0-0 1-3 1-2	0-0 0-0 3-4 1-2 4-4 0-0 2-2 1-2 2-2 0-0	3 11 7 1 1 1 2 4 2	4 4 4 2 1 2 1 0	8 0 12 16 11 0 12 3 7	1 2 2 5 3 0 1 0	1 2 3 2 3 0 1 0	2 2 1 2 3 0 1 0	0 0 0 0 1 2 0 1 2	18 22 25 24 25 17 21 10 18
Johnson * Mensah * Bradley * Pulliam * Butler * Tomaic Dinwiddie Diabate Baker-Mazara Arop Alger	4-6 0-3 4-8 7-9 3-5 0-1 4-9 1-4 2-7 1-3 0-3	0-0 0-1 1-2 1-1 1-2 0-0 2-7 0-0 1-3 1-2 0-2	0-0 0-0 3-4 1-2 4-4 0-0 2-2 1-2 2-2 0-0	3 11 7 1 1 2 4 2 1	4 4 4 2 1 2 1 0 1	8 0 12 16 11 0 12 3 7	1 2 2 5 3 0 1 0 1 0	1 2 3 2 3 0 1 0 1 0	2 2 1 2 3 0 1 0 1 0	0 0 0 0 1 2 0 1 2 0	18 22 25 24 25 17 21 10 18 10 3
Johnson * Mensah * Bradley * Pulliam * Butler * Tomaic Dinwiddie Diabate Baker-Mazara Arop Alger Barnett	4-6 0-3 4-8 7-9 3-5 0-1 4-9 1-4 2-7 1-3 0-3	0-0 0-1 1-2 1-1 1-2 0-0 2-7 0-0 1-3 1-2 0-2	0-0 0-0 3-4 1-2 4-4 0-0 2-2 1-2 2-2 0-0 0-0	3 11 7 1 1 1 2 4 2 1 0	4 4 4 2 1 2 1 1 0 1 1	8 0 12 16 11 0 12 3 7 3 0	1 2 2 5 3 0 1 0 1 0 0	1 2 3 2 3 0 1 0 1 0 0	2 2 1 2 3 0 1 0 1 0	0 0 0 0 1 2 0 1 2 0 0	18 22 25 24 25 17 21 10 18 10 3
Johnson * Mensah * Bradley * Pulliam * Butler * Tomaic Dinwiddie Diabate Baker-Mazara Arop Alger Branett Broughton, Ty.	4-6 0-3 4-8 7-9 3-5 0-1 4-9 1-4 2-7 1-3 0-3 0-0	0-0 0-1 1-2 1-1 1-2 0-0 2-7 0-0 1-3 1-2 0-2 0-0	0-0 0-0 3-4 1-2 4-4 0-0 2-2 1-2 2-2 0-0 0-0 0-0	3 11 7 1 1 2 4 2 1 0 0	4 4 4 2 1 2 1 1 0 1 1 0	8 0 12 16 11 0 12 3 7 3 0 0	1 2 2 5 3 0 1 0 1 0 0 0	1 2 3 2 3 0 1 0 1 0 0 0	2 2 1 2 3 0 1 0 1 0 1 0	0 0 0 0 1 2 0 1 2 0 0	18 22 25 24 25 17 21 10 18 10 3 3

Halftime: San Diego State 35, Long Beach State 21. FG%: San Diego State 43.3, Long Beach State 32.7. 3FG%: San Diego State 33.3, Long Beach State 00.0. FT%: San Diego State 81.3, Long Beach State 50.0 Officials: Gregory Nixon, Shawn Lehigh, Nate Harris. Technicals: none.



## **GAME 8**

## No. 24 Michigan 72 San Diego State 58

Dec. 4, 2021 | Ann Arbor, Mich Crisler Center | Att.: 12.523

**ANN ARBOR, Mich.** - Matt Bradley scored 22 points, one of his season high, but it wasn't enough in San Diego State's 72-58 loss at No. 24 Michigan on Saturday afternoon in the Crisler Center.

"I've challenged this team," Aztecs head coach Brian Dutcher said. "I've given us a really difficult schedule. We set a game plan. Michigan had been struggling from three; they were shooting I think 29 percent for the year. (Michigan center Hunter) Dickinson had made one three all year and people basically weren't guarding him. And to his credit, he stepped up and made three today. They (average) five as a team. I think they hit 11 today...11-for-20. So when you run into a team that shoots that high percentage from three, especially in their home gym, it's hard to get a win."

Aztec senior forward Nathan Mensah had two blocks and moved into a tie with San Diego State Hall of Famer Michael Cage for fourth place on the program's career blocks list with 118.

Dickinson had 23 points and 14 rebounds, freshman Caleb Houstan scored a season-high 17 points for the Wolverines.

The Wolverines (5-3) led by just two points at halftime, coming off a 21-point loss at North Carolina. They bounced back and pulled away with a 17-2 run to take a 64-45 lead.

The Aztecs (5-3) were led by Bradley's 22 points and Keshad Johnson had seven rebounds to lead SDSU.

"We played a solid first half," Dutcher said. "We wore down. Trey (Pulliam) wore down. All the things we put on the board; win the free throw battle, we led that at half (and) won that for the game. Win the rebounding war. We were up two rebounds in the first half, and I think they outrebounded us by three. So, we had some keys to the game. Taking away the three was not one of them. That was intentional. Obviously, we rolled the dice, and they made a lot of threes today and that always wins college games. I don't think we give up more than five a game when we concentrate on that. We had a different set of thoughts about this game. We're going to give them some threes, and to their credit they stepped up and made them."

#### FAMILIAR FACE

San Diego State coach Brian Dutcher helped recruit Michigan coach Juwan Howard to play for the Wolverines three decades ago when he was an assistant under Steve Fisher. Dutcher 10 seasons as an assistant at Michigan from 1988-89 through 1997-98. He succeeded Fisher at San Diego State in 2017.

San Diego	State	FG	3FG	FT	R	F	TP	Α	TO	S	В	MP
Johnson	*	2-6	0-2	1-2	7	0	5	0	- 1	0	- 1	22
Mensah	*	2-5	0-1	0-0	5	2	4	0	2	0	2	26
Seiko	*	1-5	1-5	0-0	2	0	3	1	1	1	0	32
Bradley	*	9-16	2-5	2-3	4	3	22	2	5	2	0	33
Pulliam	*	2-9	0-2	3-4	5	4	7	2	2	2	0	37
Dinwiddie Jr.		3-8	2-6	0-0	2	2	8	0	_1_	_1_	0	14
Tomaic		1-2	0-0	0-1	2	1	2	1	1	0	1	16
Arop		0-1	0-0	0-0	4	0	0	0	1	0	0	11
Baker-Mazar	α	2-4	1-2	2-2	1	1	7	0	0	0	0	8
TEAM					1				2			
Totals	2	2-56	6-23	8-12	33	13	58	6	16	6	4	200
Michigan		FG	3FG	FT	R	F	TP	Α	TO	S	В	MP
Diabate	*	1-3	0-0	0-0	0	0	2	0	1_	0	1	7
Dickinson	* ]	0-16	3-3	0-0	14	3	23	3	0	3	1	39
Jones	*	2-4	0-1	0-0	_1_	3	4	_1_	_1_	0	0	17
Houstan	*	6-10	4-5	1-2	5	2	14	1	2	2	0	35
Brooks	*	3-11	2-6	2-3	4	2	10	5	3	3	1	39
Johns Jr.		1-2	1-2	0-0	0	1	3	0	1_	0	0	14
Collins		3-7	0-0	2-6	4	2	8	3	1_	_1_	0	24
Williams II		2-5	1-2	0-0	6	_1_	5	0	2	0	0	21
Jackson		0-2	0-1	0-0	0	0	0	0	0	0	0	3
TEAM					2				2			

Halftime: Michigan 36, San Diego State 34. FG%: Michigan 46.7, San Diego State 39.3. 3FG%: Michigan 55.0, San Diego State 26.1. FT%: San Diego State 66.7, Michigan 45.5. Officials: Kelly Pfeifer, Lewis Garrison, Deldre Carr. Technicals: none.



# GAME 9 San Diego State 66 Cal State Fullerton 56

Dec. 8, 2021 | San Diego, Calif. Vieigs Arena | Att.: 11.823

SAN DIEGO - Three Aztecs scored in double figures and the San Diego State men's basketball team hit a season-best eight three pointers in a 66-56 victory over the Cal State Fullerton Titans on Wednesday night in Viejas Arena.

"I know I've said this before and I'm going say it again. 'It's hard to win a college basketball game,'" Aztec head coach Brian Dutcher said. "I don't care where you're playing, who you're playing, it's hard to win a game. And to our credit, we found a way to win. Everybody deals with adversity. You know, not having Lamont (Butler); Tairou (Daibate) is out; AG (Aguek Arop), he couldn't go. At pregame meal today, Josh (Tomaic) said he didn't think he could play because his hip was bothering him. He missed two days of practice and just went to walk-through today and he found a way to gut it out and give us valuable minutes when Keshad got in foul trouble. So, can we play better? 100 percent we can play better. But did we play good enough to win tonight? Yes, we did. And so, I'm happy with that."

Matt Bradley led the offensive charge with his second consecutive game with 22 points. He also chipped in with a share of the team lead with three assists and added two rebounds and a steal. Trey Pulliam finished with 15 points, career-bests with seven boards and four steals as well as three assists and a block. Adam Seiko with 11 points, his first double digit scoring effort of the year and chipped in with three rebounds, two steals and an assist.

Leading by a point, 52-51 with 3:57 to play, Bradley took over. He made the second and third of three straight buckets from the San Bernardino native, and he then assisted on a Seiko 3-pointer to give San Diego State (6-3) a six-point cushion which it pushed to double digits by the final horn.

The Aztecs limited the Cal State Fullerton (4-5) to 38.9 percent shooting in the game; the sixth time in eight games this season SDSU has held its opponent to less than 40 percent from the floor. San Diego State equaled a season-best with 15 assists and used those on 24 made baskets.

Both its 11 steals and 16 turnovers forced are the second most in a game this year by the Aztecs and led to 21 points for San Diego State.

The Titan offense was led by Tray Maddox Jr.'s 15 points and Vincent Lee topped the squad with seven rebounds.

Cal State Fulle	rton FG	3FG	FT	R	F	TP	Α	TO	S	В	MP
Lee *	3-4	0-0	1-2	7	2	7	1	1	0	0	35
Anosike *	4-9	0-1	1-2	6	4	9	3	4	1	0	34
Maddox Jr., T *	6-14	3-8	0-0	0	4	15	1	2	1	0	29
Milstead *	1-4	0-2	2-2	0	4	4	3	2	1	0	17
San Antonio *	1-3	1-2	0-0	2	0	3	1	1	1	0	20
Wrightsell Jr.	0-5	0-3	2-2	4	2	2	0	5	1	0	26
Maddox Jr., D	4-8	3-5	0-0	3	3	11	1	0	1	0	22
Doumbia	0-1	0-1	0-0	0	0	0	0	1	1	0	6
Laku	1-1	0-0	0-0	0	0	2	0	0	0	0	5
Harris	1-5	0-0	1-2	2	0	3	0	0	1	0	6
TEAM				5				0			
Totals	21-54	7-22	7-10	29	19	56	10	16	8	0	200
San Diego St	ate FG	3FG	FT	R	F	TP	Α	TO	s	В	MP
Johnson *	1-3	0-1	0-0	2	4	2	3	2	1	1	16
Mensah *	2-5	0-0	2-4	9	1	6	2	4	2	3	32
Seiko *	4-6	3-4	0-0	3	0	-11	_1_	0	2	0	35
Bradley *	8-18	2-4	4-4	2	1	22	3	2	1	0	35
Pulliam *	5-10	1-3	4-4	7	2	15	3	5	4	1	37
Tomaic	2-5	1-3	0-2	4	1	5	1	1	1	0	29
Dinwiddie	0-1	0-1	0-0	1	2	0	0	1	0	0	5
Baker-Mazara	2-5	1-2	0-0	3	-1	5	2	- 1	0	0	13
TEAM				2				0			
Totals	24-53	8-18	10-14	33	12	66	15	16	11	5	200

Halftime: San Diego State 32, Cal State Fullerton 22. FG%: San Diego State 45.3, Cal State Fullerton 38.9. 3FG%: San Diego State 44.4, Cal State Fullerton 31.8. FT%: San Diego State 71.4, Cal State Fullerton 70.0 Officials: Mike Scyphers, Frank Harvey III, Casey McCellan. Technicals: Annual State Fullerton 70.0 Officials: Mike Scyphers, Frank Harvey III, Casey McCellan.



# GAME 10 San Diego State 63 Saint Mary's 53

Dec. 17, 2021 | Phoenix, Ariz. Footpring Center | Att.: 1,500

PHOENIX — Senior guard Trey Pulliam was one of three Aztecs in double figures and for the eighth time in 10 games San Diego State's men's basketball team limited its opponent to under 40 percent shooting in a 63-53 victory over the Saint Mary's Gaels at the Footprint Center.

Pulliam led all scorers with 15 points on 6-of-11 shooting from the field, including going 1-of-1 from the bonus distance and was 2-of-2 from the line. In addition, he totaled a game-high six assists and had a steal. Matt Bradley recorded 14 points to go along with two assists, two rebounds and two steals and Adam Seiko equaled a career-best four 3-pointers on four attempts and finished with a season-high 12 points.

Leading 26-25 at the half, San Diego State (7-3) came out in the second half and built an 11-point advantage, 46-35 with 14:23 to play. It looked like SDSU would run away with the game, but Saint Mary's (10-3) had other ideas.

The Gaels went on a 13-3 run over the next seven minutes to slice the Aztecs' lead to a single point, 49-48 with 7:33 to go.

SDSU then sank five free throws followed by a Seiko three to push its advantage back to nine points. Saint Mary's then hit five unanswered points to cut its deficit to four, 57-53 with 2:49 left. From there Bradley hit a layup, and Pulliam added two free throws and another layup to secure the 63-53 victory.

Senior Forward Nathan Mensah dominated on the defensive end finishing with 13 rebounds, five points and three blocks. In two games against Saint Mary's, in the last two years, Mensah scored 23 points, grabbed 26 rebounds and blocked nine shots.

San Diego State returns to action on Wednesday, Dec. 22, when it hosts UC San Diego in Viejas Arena.

San Diego St	ate FG	3FG	FT	R	F	TP	Α	TO	S	В	MP
Johnson *	2-3	0-0	2-3	2	0	6	0	1	2	0	30
Mensah *	2-10	0-0	1-2	13	3	5	0	2	2	3	30
Seiko *	4-4	4-4	0-1	2	2	13	1	1	0	0	32
Bradley *	5-14	0-3	4-4	2	1	14	2	3	2	0	36
Pulliam *	6-11	1-1	2-2	1	3	15	6	4	1	0	37
Dinwiddie Jr.	1-4	0-0	0-0	2	_1_	2	0	0	0	0	8
Tomaic	1-1	1-1	0-0	0	3	3	0	1_	1	0	8
Arop	1-5	0-0	1-2	5	1	3	1	2	2	0	11
Baker-Mazara	1-2	1-1	0-0	1	2	3	0	0	0	0	8
TEAM				7				0			
Totals	23-54	7-10	10-14	35	16	63	10	14	10	3	200
Saint Mary's		3FG	FT	R	F	TP	A	TO	s	В	MP
Tass *	4-7	<b>3FG</b> 0-0	<b>FT</b> 4-4	4	3	12	2	<b>TO</b>	0	<b>B</b>	MP 29
Tass * Bowen *	4-7 1-4			4 8	3	12 3	2		0 2		MP 29 38
Tass *	4-7 1-4	0-0	4-4	4	3	12	2	4	0	3	MP 29
Tass * Bowen *	4-7 1-4 2-6	0-0 1-2	4-4 0-0	4 8	3	12 3	2	4 0	0 2	3	MP 29 38
Tass *  Bowen *  Johnson *	4-7 1-4 2-6 6-14	0-0 1-2 0-0	4-4 0-0 0-2	4 8 7	3 0 4	12 3 4	2 2 0	4 0 1	0 2 0	3 0 0	MP 29 38 23
Tass *  Bowen *  Johnson *  Kuhse *	4-7 1-4 2-6 6-14	0-0 1-2 0-0 1-3	4-4 0-0 0-2 0-0	4 8 7 3	3 0 4 3	12 3 4 13	2 2 0 2	4 0 1 2	0 2 0	3 0 0	MP 29 38 23 31
Tass * Bowen * Johnson * Kuhse * Ducas *	4-7 1-4 2-6 6-14 1-6	0-0 1-2 0-0 1-3 1-5	4-4 0-0 0-2 0-0 2-2	4 8 7 3 6	3 0 4 3	12 3 4 13 5	2 2 0 2 0	4 0 1 2	0 2 0 0	3 0 0 0	MP 29 38 23 31 29
Tass	4-7 1-4 2-6 6-14 1-6 0-4	0-0 1-2 0-0 1-3 1-5 0-3	4-4 0-0 0-2 0-0 2-2 2-4	4 8 7 3 6	3 0 4 3 3	12 3 4 13 5	2 2 0 2 0 0	4 0 1 2 1 4	0 2 0 0 0	3 0 0 0 0	MP 29 38 23 31 29
Tass *  Bowen *  Johnson *  Kuhse *  Ducas *  Fotu  Marciulionis	4-7 1-4 2-6 6-14 1-6 0-4 4-9	0-0 1-2 0-0 1-3 1-5 0-3 1-5	4-4 0-0 0-2 0-0 2-2 2-4 0-0	4 8 7 3 6 1 2	3 0 4 3 3 1 3	12 3 4 13 5 2	2 0 2 0 0 0	4 0 1 2 1 4	0 2 0 0 0 0 0 4	3 0 0 0 0 0	MP 29 38 23 31 29 12 26
Tass *  Bowen *  Johnson *  Kuhse *  Ducas *  Fotu Marciulionis  Mullins	4-7 1-4 2-6 6-14 1-6 0-4 4-9 1-2	0-0 1-2 0-0 1-3 1-5 0-3 1-5	4-4 0-0 0-2 0-0 2-2 2-4 0-0 2-2	4 8 7 3 6 1 2	3 0 4 3 3 1 3	12 3 4 13 5 2 9	2 2 0 2 0 0 0	4 0 1 2 1 4 1 0	0 2 0 0 0 0 4 1	3 0 0 0 0 0	MP 29 38 23 31 29 12 26

Halftime: San Diego State 26, Saint Mary's 25. FG%: San Diego State 42.6, Saint Mary's 36.5. 3FG%: San Diego State 70.0, Saint Mary's 25.0. FT%: San Diego State 71.4, Saint Mary's 71.4. Officials: Keith Kimble, DJ Carstensen, Rob Riley. Technicals: none.



## GAME 11

## San Diego State 78 UC San Diego 57

Dec. 22, 2021 | San Diego, Calif. Viejas Arena | Att.: 10,912

SAN DIEGO — Four Aztecs scored in double figures led by Nathan Mensah's career-high 19 points as the San Diego State men's basketball team cruised to a 78-57 victory over the UC San Diego Tritons 78-57 on Wednesday night at Vieias Arena.

"We shot the ball very well," Aztec head coach Brain Dutcher said. "I think it's the third or fourth game in a row where we really shot the three well. When we do that, we're a lot more dangerous. It opens everything up. Nathan Mensah was good around the basket today. He had the same looks against Saint Mary's and couldn't get them to fall. But to his credit, he kept his confidence up."

Mensah scored the game's first bucket, six of the team's first 10 points and finished the night 9-of-12 from the floor and 1-of-2 from the line. He added a game-high nine rebounds and blocked two shots. It was the 18th consecutive game the Accra, Ghana native has had at least one blocked shot and the eighth straight with multiple blocked shots.

In the first 20 minutes, San Diego State (8-3) hit 19-of-33 field goals for a season-best 57.6 percent for the half and finished the game shooting 54.1 percent (33-of-61), also a season high.

The Aztecs had 23 assists on 33 made baskets and hit a season-high nine 3-pointers. They outrebounded the Tritons 33-to-29, including 8-to-7 on the offensive glass and had a 7-to-2 advantage in second-chance points. SDSU forced 18 UCSD turnovers which they converted into 21 points.

SDSU used a 10-0 run in the first half to turn a seven-point game, 33-26 with 4:07 to go before halftime into a 17-point advantage with just under a 1:30 to go before intermission and took a 15 point, 45-30 lead into the break.

The Aztecs maintained its double-digit lead throughout the second half, with UC San Diego (6-5) get as close as 10 points with just under 12 minutes to play, but SDSU then went on a 14-0 run to blow the game open and cruised to the 21-point victory.

Joining Mensah in double figures were Keshad Johnson with 13 points on 6-of-8 from the field, including 1-of-2 from distance. He added seven rebounds, four assists and a career-best with three blocks. Matt Bradley also finished with 13 points, five rebounds, six assists and two steals. Adam Seiko wound up with 11 points, two assists, a steal.

UC San Diego

FG

OC 3011 Diego	ru e	JIU.	rı_		r_	IF	A_	10		D_	INL
Rocak *	4-15	0-1	2-2	6	2	10	2	4	0	0	27
Nwaokorie *	4-6	1-3	0-0	4	5	9	0	4	1	0	21
Pope *	2-5	1-1	5-5	4	0	10	0	1	0	1	31
Killingsworth *	2-5	0-2	0-0	6	2	4	2	2	0	0	32
Roquemore *	1-4	0-2	1-1	- 1	- 1	3	4	2	1	0	32
Kosakowski	6-9	6-9	0-1	1	0	18	0	3	0	0	26
Gray	0-1	0-0	0-0	0	0	0	2	0	0	0	13
Vulikic	1-6	1-4	0-0	0	1	3	2	0	0	0	16
Pearson Jr.	0-0	0-0	0-0	0	0	0	0	0	_1_	0	1
DeGraaf	0-0	0-0	0-0	0	0	0	_1_	0	0	0	1
TEAM				7				2			
Totals	20-51	9-22	8-9	29	11	57	13	18	3	1	200
San Diego St	ate FG	3FG	FT	R	F	TP	Α	TO	S	В	MP
Johnson *	6-8	1-2	0-2	7	0	13	4	1	0	3	27
Mensah *	9-12	0-0	1-2	9	1	19	0	0	0	2	26
Seiko *	4-10	3-6	0-0	1	1	-11	2	0	1_	0	30
Bradley *	5-12	3-6	0-0	5	1	13	6	3	2	0	31
Pulliam *	1-6	1-2	1-1	2	2	4	7	2	1_	0	33
Dinwiddie Jr.	2-3	1-2	0-0	1	1	5	1	1	0	0	16
Baker-Mazara	3-6	0-1	0-0	0	0	6	2	0	2	0	10
Tomaic	1-1	0-0	0-0	3	0	2	1	0	0	0	12
Arop	1-2	0-0	1-1	0	2	3	0	1	2	0	8
<u>Diabate</u>	1-1	0-0	0-0	1	0	2	0	0	0	1	5
Barnett	0-0	0-0	0-0	0	0	0	0	0	0	0	2
Alger	0-0	0-0	0-0	0	0	0	0	_1_	0	0	1
Broughton, Ty.	0-0	0-0	0-0	1	0	0	0	0	0	0	1
TEAM				3				0			
Totals	33-61	9-19	3-7	33	8	78	23	9	8	6	200

Halftime: San Diego State 45, UC San Diego 30. FG%: San Diego State 54.1, UC San Diego 39.2. 3FG%: San Diego State 47.4, UC San Diego 40.9. FT%: UC San Diego 88.9, San Diego State 42.9. Officials: Eric Curry, Scott Brown, Ryan Holmes. Technicals: none.



## **GAME 12**

## San Diego State 62 UNLV 55

Jan. 1, 2022 | Las Vegas, Nev. Thomas & Mack Center | Att.: 5,082

LAS VEGAS - Matt Bradley had 17 points and seven rebounds and Keshad Johnson recorded his first career double double, 10 points and 11 rebounds, to carry San Diego State to a 62-55 win over UNLV on Saturday in each program's Mountain West Conference opener. The victory was San Diego State's 15th-straight against Mountain West Conference opponents and its 12th win against UNLV in Thomas & Mack Center in its last 13 tries.

San Diego State (9-3, 1-0) earned its fourth consecutive victory. Chad Baker added 11 points. Nathan Mensah had 10 points, seven rebounds and four blocks to move in to third place on the program's career blocked shots list. He has 130 rejections in his Aztecs career.

The Aztecs held UNLV to 29.7 percent field goal shooting. That is the lowest for the Runnin' Rebels since they shot 29.0 percent against No. 14 North Carolina on Nov. 30, 2020 (neutral site game). The last time they were held to this percentage or lower at Thomas & Mack Center was Jan. 4, 2017, against Boise State

Trailing by as many as seven points, 20-13, midway through the first half, SDSU used a 22-12 run in the final nine minutes to take a three-point, 35-32 advantage into the intermission.

The San Diego State defense limited UNLV to 23 points in the second half, a season low for the team, and built a 10-point lead with just over half a minute to play before earning the seven point victory.

SDSU dominated the paint, outscoring UNLV 30-16 and it outrebounded the Runnin' Rebels, 55-42. For the Aztecs, it enjoyed season highs in offensive rebounds (19), defensive rebounds (36), total rebounds (55) and rebound margin (+13).

Donovan Williams had 16 points and three blocks for the Runnin' Rebels (8-6, 0-1), whose four-game win streak ended. Bryce Hamilton added 15 points. Royce Hamm Jr. had 14 rebounds.

San Diego State won the game despite being with out two starting guards in Trey Pulliam and Lamont Butler. The pair are averaging 20.3 of the team's 64.5 points per game.

#### THE BIG NOTE

Brian Dutcher has been on the SDSU sidelines for 35 of SDSU's 39 victories in the series. Those 35 wins have come against 10 different UNLV head coaches (Bill Bayno, Max Good, Charlie Spoonhour, Jay Spoonhour, Lon Kruger, Dave Rice, Todd Simon, Marvin Menzies, T.J. Otzelberger and Kevin Kruger).

San Diego	Sto	ate FG	3FG	FT	R	F	TP	Α	TO	S	В	MP
Johnson	*	4-8	0-2	2-3	11	3	10	0	1	0	1	30
Mensah	*	3-14	0-0	4-8	7	2	10	1	1	0	4	29
Seiko	*	1-2	0-1	2-2	7	2	4	3	2	0	0	38
Bradley	*	5-18	2-7	5-6	7	3	17	0	1	2	0	34
Dinwiddie J	r. *	0-5	0-3	1-2	2	_1_	_1_	2	0	0	0	15
Baker-Maza	ıra	5-6	1-1	0-0	5	2	11	0	3	1	2	18
Arop		4-8	0-1	1-3	8	3	9	0	1	4	0	22
Tomaic		0-0	0-0	0-0	0	2	0	0	0	0	0	8
Barnett		0-0	0-0	0-0	0	0	0	0	_1_	0	0	2
Diabate		0-4	0-0	0-0	4	0	0	0	0	0	0	5
TEAM					4				0			
Totals		22-65	3-15	15-24	55	18	62	6	10	7	7	200
UNLV		FG	3FG	FT	R	F	TP	Α	то	s	В	MP
	*	<b>FG</b> 5-13	<b>3FG</b>	<b>FT</b> 5-9	<u>R</u>		<b>TP</b>	<b>A</b> 1	<b>TO</b>	<b>S</b>	<b>B</b>	<u>MP</u> 26
UNLV Williams Hamm Jr.	*											26
Williams	_	5-13	1-1	5-9	4	2	16	1	1	0	3	
Williams Hamm Jr.	*	5-13 2-5	1-1 0-1	5-9 1-3	14	2	16 5	1	1 2	0	3	26 22
Williams Hamm Jr. McCabe	*	5-13 2-5 1-8	1-1 0-1 1-5	5-9 1-3 0-0	14	2 5 3	16 5 3	1 1 5	1 2 3	0 0	3 0 0	26 22 36
Williams Hamm Jr. McCabe Hamilton	*	5-13 2-5 1-8 6-19	1-1 0-1 1-5 3-11	5-9 1-3 0-0 0-0	14 1 1 3	2 5 3 2	16 5 3 15	1 5 3	1 2 3 3	0 0 0 0	3 0 0	26 22 36 37
Williams Hamm Jr. McCabe Hamilton Baker Iwuakor	*	5-13 2-5 1-8 6-19 2-6	1-1 0-1 1-5 3-11 1-5	5-9 1-3 0-0 0-0 2-2	14 1 1 3	2 5 3 2	16 5 3 15 7	1 1 5 3 2	1 2 3 3	0 0 0 0 0	3 0 0 0	26 22 36 37 26
Williams Hamm Jr. McCabe Hamilton Baker	*	5-13 2-5 1-8 6-19 2-6 0-1	1-1 0-1 1-5 3-11 1-5 0-0	5-9 1-3 0-0 0-0 2-2 0-0	4 14 1 3 1 4	2 5 3 2 1 4	16 5 3 15 7	1 1 5 3 2	1 2 3 3 1 0	0 0 0 0 0	3 0 0 0 0 0	26 22 36 37 26 13 21
Williams Hamm Jr. McCabe Hamilton Baker Iwuakor Nuga	*	5-13 2-5 1-8 6-19 2-6 0-1 3-9	1-1 0-1 1-5 3-11 1-5 0-0 1-5	5-9 1-3 0-0 0-0 2-2 0-0 0-0	4 14 1 3 1 4 5	2 5 3 2 1 4 2	16 5 3 15 7 0	1 1 5 3 2 0	1 2 3 3 1 0	0 0 0 0 0 1	3 0 0 0 0 0	26 22 36 37 26 13
Williams Hamm Jr. McCabe Hamilton Baker Iwuakor Nuga Muoka	*	5-13 2-5 1-8 6-19 2-6 0-1 3-9 0-2	1-1 0-1 1-5 3-11 1-5 0-0 1-5	5-9 1-3 0-0 0-0 2-2 0-0 0-0	4 14 1 3 1 4 5	2 5 3 2 1 4 2	16 5 3 15 7 0 7	1 1 5 3 2 0 0	1 2 3 3 1 0	0 0 0 0 1 1 1	3 0 0 0 0 2 0 2	26 22 36 37 26 13 21

Halftime: San Diego State 35, UNLV 32. FG%: San Diego State 33.8, UNLV 29.7. 3FG%: UNLV 25.0, San Diego State 20.0. FT%: San Diego State 62.5, UNLV 62.5. Officials: Eric Curry, Gergory Nixon, Rob Kueneman. Technicals: none.



# GAME 13 San Diego State 79 No. 20 Colorado State 49

Jan. 8, 2022 | San Diego, Calif. Viejas Arena | Att.: 10,323

SAN DIEGO - Matt Bradley scored 26 points and San Diego State handed No. 20 Colorado State its first loss of the season, 79-49 Saturday in a game that wasn't supposed to be played until March 1.

Chad Baker-Mazara added 14 points for SDSU, (10-3, 2-0 Mountain West), which outscored the Rams 43-17 in the second half for its largest victory margin ever against a ranked team. Colorado State had been one of three undefeated teams left in Division I coming into Saturday.

The Aztecs originally were scheduled to play Nevada on Saturday but that game was postponed due to COVID-19 issues with the Wolf Pack. The Rams (11-1, 1-1) were supposed to have played at Boise State on Friday night, but that game was postponed due to COVID-19 concerns with the Broncos. The Mountain West adjusted the schedule on Wednesday and sent the Rams to San Diego.

Isaiah Stevens had 19 and David Roddy 17 for Colorado State. Lamont Butler, who returned from a broken wrist, had 11 for SDSU while Aguek Arop had 10.

SDSU held the Rams to just 27.9% shooting from the field.

Bradley, a transfer from California, came on strong late in the first half and stayed hot in the second half in his highest-scoring game of the year. He hit consecutive 3-pointers to help SDSU push a four-point halftime lead to 40-34, and just a few minutes later made consecutive turnaround jumpers to push the lead to 49-36.

Bradley hit a 3-pointer to give SDSU a 19-12 lead with just more than nine minutes left. The Rams came back to tie it several times, the last at 30-30 on two free throws by Roddy with 2:03 left. Bradley then hit a jumper to put the Aztecs ahead and then had a layup right before the buzzer to give him 14 points at the break.

Baker-Mazara scored seven straight points late in the game, on consecutive dunks and then a 3-pointer. The first dunk was set up when Butler blocked a 3-pointer by John Tonje and the second one came after Baker-Mazara's steal.

#### **BIG PICTURE**

San Diego State: Butler returned after missing five games with a broken left wrist. But Adam Seiko and Joshua Tomaic, regulars in the rotation, were among several members of the SDSU program who missed the game due to the COVID-19 protocol.

Colorado 2	tate	16	316		<u> </u>	t_	<u> </u>	A_	10		в	MP
Thomas	*	0-4	0-2	0-0	0	2	0	1	1_	2	2	20
Roddy	*	4-9	1-3	8-10	4	3	17	1	5	1	2	33
Thistlewood	*	0-1	0-1	0-0	_1_	3	0	0	0	0	0	11
Moore	*	1-3	0-2	0-0	3	2	2	0	_1_	1	0	22
Stevens	*	5-11	2-5	7-7	3	2	19	0	2	_1_	0	36
Tonje		2-7	0-4	4-5	0	2	8	0	2	0	0	20
Moors		0-0	0-0	1-2	2	1	1	1	2	1	0	7
Jacobs		0-5	0-2	2-2	3	3	2	0	2	2	_1_	24
Lake		0-2	0-1	0-0	0	_1_	0	0	1_	0	0	12
Rivera		0-0	0-0	0-0	0	0	0	2	0	_1_	0	13
Baylor		0-1	0-0	0-0	0	0	0	0	0	0	0	2
TEAM					5				1			
Totals	1	2-43	3-20	22-26	21	19	49	5	17	9	5	200
San Diego	Stat	e FG	3FG	FT	R	F	TP	Α	TO	S	В	MP
San Diego Johnson	Stat *	e <b>FG</b> 3-4	<b>3FG</b> 0-0	FT 4-6	<b>R</b> 3	<b>F</b> 2	<b>TP</b>	<b>A</b>	<b>TO</b> 2	<b>S</b>	<u>В</u>	MP 27
<u>Johnson</u>	*	3-4	0-0	4-6	3	2	10	1	2	1	1	27
Johnson Mensah	*	3-4 0-2	0-0 0-0	4-6 0-0	3	2	10	1 0	2 1	1 2	1	27 23
Johnson Mensah Bradley	*	3-4 0-2 10-17	0-0 0-0 4-6	4-6 0-0 2-2	3 3 7	2 4 2	10 0 26	1 0 0	2 1 3	1 2 2	1 0	27 23 32
Johnson Mensah Bradley Pulliam	* * * * * *	3-4 0-2 10-17 1-4	0-0 0-0 4-6 0-0	4-6 0-0 2-2 0-0	3 3 7 2 6 2	2 4 2 4 3 2	10 0 26 2 11	1 0 0 4 3 2	2 1 3 3	1 2 2 0 4	1 1 0	27 23 32 23
Johnson Mensah Bradley Pulliam Butler	* * * * * *	3-4 0-2 10-17 1-4 4-12 4-8 0-0	0-0 0-0 4-6 0-0 1-3	4-6 0-0 2-2 0-0 2-2	3 3 7 2 6 2 2	2 4 2 4 3 2 4	10 0 26 2 11 14 0	1 0 0 4 3 2	2 1 3 3 2 1	1 2 2 0 4	1 1 0 0 1 2	27 23 32 23 28 21 8
Johnson Mensah Bradley Pulliam Butler Baker-Mazar Diabate Arop	* * * * * * * * *	3-4 0-2 10-17 1-4 4-12 4-8 0-0 4-8	0-0 0-0 4-6 0-0 1-3 1-4 0-0	4-6 0-0 2-2 0-0 2-2 5-6	3 3 7 2 6 2 2 8	2 4 2 4 3 2 4 2	10 0 26 2 11 14 0	1 0 0 4 3 2	2 1 3 3 2 1 0 2	1 2 2 0 4 1 0	1 0 0 1 2 1 2	27 23 32 23 28 21 8 26
Johnson Mensah Bradley Pulliam Butler Baker-Mazar Diabate	* * * * * * * * *	3-4 0-2 10-17 1-4 4-12 4-8 0-0	0-0 0-0 4-6 0-0 1-3 1-4 0-0	4-6 0-0 2-2 0-0 2-2 5-6 0-0	3 3 7 2 6 2 2	2 4 2 4 3 2 4	10 0 26 2 11 14 0	1 0 0 4 3 2	2 1 3 3 2 1	1 2 2 0 4 1	1 1 0 0 1 2	27 23 32 23 28 21 8
Johnson Mensah Bradley Pulliam Butler Baker-Mazar Diabate Arop	* * * * * * * * *	3-4 0-2 10-17 1-4 4-12 4-8 0-0 4-8	0-0 0-0 4-6 0-0 1-3 1-4 0-0	4-6 0-0 2-2 0-0 2-2 5-6 0-0 2-4	3 3 7 2 6 2 2 8	2 4 2 4 3 2 4 2	10 0 26 2 11 14 0	1 0 0 4 3 2 0	2 1 3 3 2 1 0 2	1 2 2 0 4 1 0	1 0 0 1 2 1 2	27 23 32 23 28 21 8 26
Johnson Mensah Bradley Pulliam Butler Baker-Mazai Diabate Arop Dinwiddie Jr. Alger Barnett	* * * * * * * * *	3-4 0-2 10-17 1-4 4-12 4-8 0-0 4-8 2-3	0-0 0-0 4-6 0-0 1-3 1-4 0-0 0-1 2-3	4-6 0-0 2-2 0-0 2-2 5-6 0-0 2-4 0-0	3 3 7 2 6 2 2 8 0	2 4 2 4 3 2 4 2 1	10 0 26 2 11 14 0 10	1 0 0 4 3 2 0 3	2 1 3 3 2 1 0 2	1 2 2 0 4 1 0	1 0 0 1 2 1 2	27 23 32 23 28 21 8 26
Johnson Mensah Bradley Pulliam Butler Baker-Mazai Diabate Arop Dinwiddie Jr. Alger Barnett TEAM	* * * * * * * * *	3-4 0-2 10-17 1-4 4-12 4-8 0-0 4-8 2-3 0-0	0-0 0-0 4-6 0-0 1-3 1-4 0-0 0-1 2-3 0-0	4-6 0-0 2-2 0-0 2-2 5-6 0-0 2-4 0-0	3 3 7 2 6 2 2 8 0	2 4 2 4 3 2 4 2 1	10 0 26 2 11 14 0 10 6	1 0 0 4 3 2 0 3 1	2 1 3 3 2 1 0 2 0 0 0	1 2 2 0 4 1 0 1	1 1 0 0 1 2 1 2 0 0	27 23 32 23 28 21 8 26 10
Johnson Mensah Bradley Pulliam Butler Baker-Mazai Diabate Arop Dinwiddie Jr. Alger Barnett	* * * * * * * * * * * * * * * * * * * *	3-4 0-2 10-17 1-4 4-12 4-8 0-0 4-8 2-3 0-0	0-0 0-0 4-6 0-0 1-3 1-4 0-0 0-1 2-3 0-0	4-6 0-0 2-2 0-0 2-2 5-6 0-0 2-4 0-0	3 3 7 2 6 2 2 8 0	2 4 2 4 3 2 4 2 1	10 0 26 2 11 14 0 10 6	1 0 0 4 3 2 0 3 1	2 1 3 3 2 1 0 2 0 0	1 2 2 0 4 1 0 1	1 0 0 1 2 1 2 0	27 23 32 23 28 21 8 26 10

## SAN DIEGO STATE SCHEDULE/RESULTS

Record: 10-3 (Home: 7-0, Away: 1-2, Neutral: 2-1) / 2 games lost due to COVID-19

Mountain West: 2-0 (Home: 1-0, Away: 1-0) / 1 game lost due to COVID-19

	SDSU								San Diego State High		
Date	NR	Opponent	SDSU	Result	W-L	Record	MW	Scorer	Rebounder	Assists	Attendance
Nov. 9	rv/	UC RIVERSIDE	W	66-53	W1	1-0		Bradley - 23	Mensah - 10	Mensah - 2	11,729
Nov. 12	rv/	at (rv/) Brigham Young	L	60-66	LI	1-1		Mensah - 18	Mensah - 8	Pulliam - 4	16,470
Nov. 18		ARIZONA STATE	W	65-63	W1	2-1		Butler - 14	Mensah - 9	Pulliam - 4	12,414 (c)
Nov. 22		TEXAS ARLINGTON	W	68-62	W2	3-1		Bradley - 15	Johnson - 7	Johnson, Bradley, Butler - 3	11,903
Nov. 25		#vs. Georgetown	W	73-56	W3	4-1		Bradley - 18	Bradley - 7	Pulliam - 8	1,402
Nov. 26		#vs. (24/25) Southern California	L	43-58	L1	4-2		Pulliam - 11	Mensah - 7	Bradley - 2	2,890
Nov. 30		LONG BEACH STATE	W	72-47	W1	5-2		Pulliam - 16	Mensah - 11	Pulliam - 5	11,917
Dec. 4		at (24/24) Michigan (D)	L	58-72	LI	5-3		Bradley - 22	Johnson - 7	Bradley, Pulliam - 2	12,523
Dec. 8		CAL STATE FULLERTON	W	66-56	W1	6-3		Bradley - 22	Mensah - 9	Bradley, Johnson, Pulliam - 3	11,823
Dec. 17		^vs. (/rv) Saint Mary's	W	63-53	W2	7-3		Pulliam - 15	Mensah - 13	Pulliam - 6	1,500
Dec. 22		UC SAN DIEGO	W	78-57	W3	8-3		Mensah - 19	Mensah - 9	Pulliam - 7	10,912
Dec. 28		SAN DIEGO CHRISTIAN		Canceled	- due to COVID	-19-related cor	ncerns within	the San Diego Christian	men's basketball program		•
Jan. 1		*at UNLY (D)	W	62-55	W4	9-3	1-0	Bradley - 17	Johnson - 11	Seiko - 3	5,082
Jan. 4		*FRESNO STATE		Postpone	d - due to COVI	D-19-related o	oncerns withi	n the Fresno State men's	basketball program		.,
Jan. 8		*(20/19) COLORADO STATE	W	79-49	W5	1-3	2-0	Bradley - 26	Arop - 8	Pulliam - 4	10,323
Jan. 11		*at Wyoming				D-19-related o	oncerns withi	n the Wyoming men's bo			
Jan. 15		*at New Mexico							en's basketball program		
Jan. 22	rv/rv	*BOISE STATE									
Jan. 24		*UNLY									
Jan. 26		*at Utah State									
Jan. 31		*NEW MEXICO									
Feb. 4		*at Colorado State									
Feb. 9		*at San Jose State									
Feb. 12		*AIR FORCE									
Feb. 15		*UTAH STATE									
Feb. 19		*at Fresno State									
Feb. 22		*at Boise State									
Feb. 25		*SAN JOSE STATE									
March 1		*TBD									
March 5		*at Nevada									
March 9		+Mountain West First Round									
March 10		+Mountain West Quarterfinal									
March 11		+Mountain West Semifinal									
March 12		+Mountain West Championship									
	homa aama	# - Paycom Wooden Leaguy (Angheim (	alif ) ^ -	Footprint Conto	(Phooniv Ariz )	* — Mountain	Wort Camo	Mountain West Men's	Rackathall Championship (Thom	ans & Mark Center: Las Venas Nevado	a) SDSII NP. Sar

Caps denotes home game. # - Paycom Wooden Legacy (Analheim, Calif.). ^ - Footprint Center (Phoenix, Ariz.). \* — Mountain West Game. + - Mountain West Men's Basketball Championship (Thomas & Mack Center; Las Vegas, Nevada). SDSU NR - San Diego State national ranking (Associated Press and USA Today coaches polls at game time). Time to the right of opponent name indicates time remaining on a game-winning shot. D - Indicates game played during the afternoon.

## **Record/Attendance Summary**

	G	W-L	Total	Average	High
Home	7	7-0	81,021	11,574	12,414 vs. Arizona State (Nov. 18)
Mountain West	1	1-0	10,323	10,323	10,323 vs. Colorado State (Jan. 8)
Away	3	1-2	35,015	11,672	16,470 at Brigham Young (Nov. 12)
Mountain West	1	1-0	5,082	5,082	5,082 at UNLV (Jan. 1)
Neutral	3	2-1	5,792	1,931	2,890 vs. Southern Califrnia (Nov. 26)
Total	13	10-3	120,828	9,294	16,470 at Brigham Young (Nov. 12)
Mountain West	2	2-0	15,405	7,703	10,323 vs. Colorado State (Jan. 8)

Win/	LOSS	Mar	gın																									
	1	2	3_	4	5	6	7	8	9	10	11	12	13	14	15	16	17	19	20	21	22	23	24	25	30	=<3	=<5	=<10
Win		1				1	1			2			1				1			1				1	1	1	1	5
Loss						1								- 1	1													1

## **SEASON STATISTICS**

Record: 10-3 (Home: 7-0, Away: 1-2, Neutral: 2-1) / 2 games lost due to COVID-19

						TOTAL			3-PTS						REBO	UNDS									
No.	Player	GP GS	Min	Avg	FG	FGA	Pct	3FG	FGA	Pct	FT	FTA	Pct	Off	Def	Tot	Avg	PF	FO	Α	TO	Blk	Stl	Pts	Avg
03	BRADLEY, Matt	13 13	401	30.8	72	170	.424	17	53	.321	44	55	.800	13	51	64	4.9	31	0	27	33	2	15	205	15.8
04	PULLIAM, Trey	12 12	388	32.3	44	109	.404	10	26	.385	21	31	.677	2	34	36	3.0	36	0	47	26	2	16	119	9.9
05	BUTLER, Lamont	8 6	197	24.6	26	60	.433	9	20	.450	18	24	.750	1	20	21	2.6	21	1	17	18	2	18	79	9.9
31	MENSAH, Nathan	13 13	336	25.8	39	86	.453	1	3	.333	22	44	.500	32	69	101	7.8	31	0	9	23	31	11	101	7.8
00	JOHNSON, Keshad	13 13	295	22.7	35	63	.556	1	12	.083	19	33	.576	17	43	60	4.6	24	0	15	16	9	8	90	6.9
02	SEIKO, Adam	10 7	274	27.4	20	46	.435	15	35	.429	4	5	.800	3	23	26	2.6	9	0	10	5	0	7	59	5.9
20	BAKER-MAZARA, Chad	13 0	149	11.5	22	56	.393	6	20	.300	17	19	.895	3	21	24	1.8	14	0	8	8	9	6	67	5.2
33	AROP, Aguek	10 0	142	14.2	19	40	.475	2	6	.333	5	13	.385	20	20	40	4.0	16	0	5	10	2	14	45	4.5
10	DINWIDDIE JR., Keith	13 1	159	12.2	16	50	.320	10	33	.303	3	4	.750	0	12	12	0.9	14	0	7	7	0	4	45	3.5
23	TOMAIC, Joshua	12 0	174	14.5	9	24	.375	4	14	.286	6	11	.545	9	- 11	20	1.7	14	0	5	8	7	2	28	2.3
22	DIABATE, Tahirou	9 0	63	7.0	6	20	.300	0	1	.000	3	6	.500	7	13	20	2.2	-11	0	0	2	4	0	15	1.7
14	ALGER, Cade	4 0	7	1.8	0	3	.000	0	2	.000	0	0	.000	0	1	1	0.3	1	0	0	1	0	2	0	0.0
21	BARNETT, Jared	5 0	10	2.0	0	2	.000	0	0	.000	0	0	.000	0	1	1	0.2	0	0	0	1	0	0	0	0.0
24	BROUGHTON, Tyler	2 0	3	1.5	0	0	.000	0	0	.000	0	0	.000	2	0	2	1.0	0	0	0	1	0	0	0	0.0
42	BROUGHTON, Triston	1 0	2	2.0	0	1	.000	0	0	.000	0	0	.000	0	0	0	0.0	1	0	0	0	0	0	0	0.0
	TEAM.													31	21	52	4.0	0			4			0	
SAN	DIEGO STATE	13			308	730	.422	75	225	.333	162	245	.661	140	340	480	36.9	223	1	150	163	68	103	853	65.6
<u>OPP</u>	ONENTS	13			270	725	.372	71	259	.274	136	207	.657	138	308	446	34.3	238	6	128	182	47	74	747	<u>57.5</u>

 SCORE BY PERIODS:
 1st
 2nd
 Total

 SAN DIEGO STATE
 427
 426
 -853

 OPPONENTS
 372
 375
 -747

Mountain West: 2-0 (Home: 1-0, Away: 1-0) / 1 game lost due to COVID-19

							TOTAL			3-PTS						REBO	UNDS									
No.	Player	GP	GS	Min	Avg	FG	FGA	Pct	3FG	FGA	Pct	FT	FTA	Pct	Off	Def	Tot	Avg	PF	FO	Α	TO	Blk	Stl	Pts	Avg
03	BRADLEY, Matt	2	2	65	32.5	15	35	.429	6	13	.462	7	8	.875	5	9	14	7.0	5	0	0	4	0	4	43	21.5
20	BAKER-MAZARA, Chad	2	0	39	19.5	9	14	.643	2	5	.400	5	6	.833	2	5	7	3.5	4	0	2	4	4	2	25	12.5
05	BUTLER, Lamont	1	1	29	29.0	4	12	.333	1	3	.333	2	2	1.000	1	5	6	6.0	3	0	3	2	1	4	11	11.0
00	JOHNSON, Keshad	2	2	57	28.5	7	12	.583	0	2	.000	6	9	.667	5	9	14	7.0	5	0	1	3	2	1	20	10.0
33	AROP, Aguek	2	0	48	24.0	8	16	.500	0	2	.000	3	7	.429	7	9	16	8.0	5	0	3	3	2	5	19	9.5
31	MENSAH, Nathan	2	2	51	25.5	3	16	.188	0	0	.000	4	8	.500	5	5	10	5.0	6	0	1	2	5	2	10	5.0
02	SEIKO, Adam	1	1	38	38.0	1	2	.500	0	1	.000	2	2	1.000	0	7	7	7.0	2	0	3	2	0	0	4	4.0
10	DINWIDDIE Jr., Keith	2	1	24	12.0	2	8	.250	2	6	.333	1	2	.500	0	2	2	1.0	2	0	3	0	0	0	7	3.5
04	PULLIAM, Trey	1	1	23	23.0	1	4	.250	0	0	.000	0	0	.000	0	2	2	2.0	4	0	4	3	0	0	2	2.0
14	ALGER, Cade	1	0	2	2.0	0	0	.000	0	0	.000	0	0	.000	0	1	1_	1.0	0	0	0	0	0	0	0	0.0
22	DIABATE, Tahirou	2	0	- 11	5.5	0	4	.000	0	0	.000	0	0	.000	2	4	6	3.0	4	0	0	0	1	0	0	0.0
21	BARNETT, Jared	2	0	4	2.0	0	0	.000	0	0	.000	0	0	.000	0	1	1	0.5	0	0	0	1	0	0	0	0.0
23	TOMAIC, Joshua	1	0	9	9.0	0	0	.000	0	0	.000	0	0	.000	0	0	0	0.0	2	0	0	0	0	0	0	0.0
	TEAM														6	1	7	3.5	0			1			0	
SAN	DIEGO STATE	2				50	123	.407	- 11	32	.344	30	44	.682	33	60	93	46.5	42	0	20	25	15	18	141	70.5
OPP	ONENTS	2				31	107	.290	10	48	.208	32	42	.762	21	42	63	31.5	40	1	17	29	12	13	104	52.0

 SCORE BY PERIODS:
 1st
 2nd
 Total

 SAN DIEGO STATE
 71
 70
 - 141

 OPPONENTS
 64
 40
 - 104

## **HOME/AWAY STATISTICS**

Home: 7-0

			TOTAL 3-PTS													REBO	UNDS									
No.	Player	GP	GS	Min	Avg	FG	FGA	Pct	3FG	FGA	Pct	FT	FTA	Pct	Off	Def	Tot	Avg	PF	FO	Α	TO	Blk	Stl	Pts	Avg
03	BRADLEY, Matt	7	7	220	31.4	41	88	.466	12	27	.444	29	36	.806	6	31	37	5.3	15	0	16	17	1	9	123	17.6
05	BUTLER, Lamont	5	4	129	25.8	14	35	.400	5	13	.385	17	21	.810	1	14	15	3.0	11	0	13	15	2	12	50	10.0
04	PULLIAM, Trey	7	7	210	30.0	24	56	.429	6	12	.500	13	17	.765	1	22	23	3.3	20	0	26	16	1	9	67	9.6
00	JOHNSON, Keshad	7	7	153	21.9	22	35	.629	1	6	.167	10	17	.588	8	19	27	3.9	17	0	14	9	7	6	55	7.9
31	MENSAH, Nathan	7	7	179	25.6	21	39	.538	1	2	.500	9	17	.529	14	41	55	7.9	16	0	8	14	14	7	52	7.4
20	BAKER-MAZARA, Chad	7	0	96	13.7	13	37	.351	3	13	.231	15	17	.882	3	12	15	2.1	6	0	8	4	7	5	44	6.3
02	SEIKO, Adam	5	3	131	26.2	10	26	.385	8	19	.421	2	2	1.000	2	8	10	2.0	3	0	4	1	0	4	30	6.0
10	DINWIDDIE JR., Keith	7	0	71	10.1	10	21	.476	6	15	.400	2	2	1.000	0	6	6	0.9	6	0	3	4	0	2	28	4.0
33	AROP, Aguek	4	0	49	12.3	6	14	.429	1	4	.250	3	5	.600	8	3	- 11	2.8	5	0	3	5	2	3	16	4.0
23	TOMAIC, Joshua	6	0	108	18.0	7	14	.500	3	8	.375	6	10	.600	8	6	14	2.3	7	0	3	6	5	1	23	3.8
22	DIABATE, Tahirou	5	0	36	7.2	2	8	.250	0	1	.000	2	4	.500	3	6	9	1.8	7	0	0	0	4	0	6	1.2
14	ALGER, Cade	3	0	6	2.0	0	3	.000	0	2	.000	0	0	.000	0	1	1	0.3	1	0	0	1	0	1	0	0.0
21	BARNETT, Jared	3	0	7	2.3	0	1	.000	0	0	.000	0	0	.000	0	1	1	0.3	0	0	0	0	0	0	0	0.0
24	BROUGHTON, Tyler	2	0	3	1.5	0	0	.000	0	0	.000	0	0	.000	2	0	2	1.0	0	0	0	1	0	0	0	0.0
42	BROUGHTON, Triston	1	0	2	2.0	0	1	.000	0	0	.000	0	0	.000	0	0	0	0.0	1	0	0	0	0	0	0	0.0
	TEAM														- 11	10	21	3.0	0			1			0	
SAN	DIEGO STATE	7				170	378	.450	46	122	.377	108	148	.730	67	180	247	35.3	115	0	98	94	43	59	494	<u>70.6</u>
<u>OPP</u>	ONENTS	7				138	378	.365	36	139	.259	75	107	.701	64	142	206	29.4	131	3	69	109	17	44	387	<u>55.3</u>

 SCORE BY PERIODS:
 1st
 2nd
 Total

 SAN DIEGO STATE
 247
 247
 - 494

 OPPONENTS
 193
 194
 - 387

Away/Neutral: 3-3 (Away: 1-2, Neutral: 2-1)

						TOTAL			3-PTS						REBO	UNDS									
No.	Player	GP GS	Min	Avg	FG	FGA	Pct	3FG	FGA	Pct	FT	FTA	Pct	Off	Def	Tot	Avg	PF	FO	Α	TO	Blk	Stl	Pts	Avg
03	BRADLEY, Matt	6 6	181	30.2	31	82	.378	5	26	.192	15	19	.789	7	20	27	4.5	16	0	11	16	1	6	82	13.7
04	PULLIAM, Trey	5 5	178	35.6	20	53	.377	4	14	.286	8	14	.571	1	12	13	2.6	16	0	21	10	1	7	52	10.4
31	MENSAH, Nathan	6 6	157	26.2	18	47	.383	0	1	.000	13	27	.481	18	28	46	7.7	15	0	1	9	17	4	49	8.2
00	JOHNSON, Keshad	6 6	142	23.7	13	28	.464	0	6	.000	9	16	.563	9	24	33	5.5	7	0	1	7	2	2	35	5.8
05	BUTLER, Lamont	3 2	68	22.7	12	25	.480	4	7	.571	1	3	.333	0	6	6	2.0	10	1	4	3	0	6	29	9.7
02	SEIKO, Adam	5 4	143	28.6	10	20	.500	7	16	.438	2	3	.667	1	15	16	3.2	6	0	6	4	0	3	29	5.8
33	AROP, Aguek	6 0	93	15.5	13	26	.500	1	2	.500	2	8	.250	12	17	29	4.8	-11	0	2	5	0	11	29	4.8
20	BAKER-MAZARA, Chad	6 0	53	8.8	9	19	.474	3	7	.429	2	2	1.000	0	9	9	1.5	8	0	0	4	2	1	23	3.8
10	DINWIDDIE Jr., Keith	6 1	88	14.7	6	29	.207	4	18	.222	1	2	.500	0	6	6	1.0	8	0	4	3	0	2	17	2.8
24	DIABATE, Tahirou	4 0	27	6.8	4	12	.333	0	0	.000	1	2	.500	4	7	- 11	2.8	4	0	0	2	0	0	9	2.3
23	TOMAIC, Joshua	6 0	66	11.0	2	10	.200	1	6	.167	0	1	.000	1	5	6	1.0	7	0	2	2	2	1	5	0.8
14	ALGER, Cade	1 0	1	1.0	0	0	.000	0	0	.000	0	0	.000	0	0	0	0.0	0	0	0	0	0	1	0	0.0
21	BARNETT, Jared	2 0	3	1.5	0	1	.000	0	0	.000	0	0	.000	0	0	0	0.0	0	0	0	1	0	0	0	0.0
	TEAM													20	- 11	31	5.2	0			3			0	
SAN	DIEGO STATE	6			138	352	.392	29	103	.282	54	97	.557	73	160	233	38.8	108	1	52	69	25	44	359	59.8
OPP	ONENTS	6			132	347	.380	35	120	.292	61	100	.610	74	166	240	40.0	107	3	59	73	30	30	360	60.0

 SCORE BY PERIODS:
 1st
 2nd
 Total

 SAN DIEGO STATE
 180
 179
 - 359

 OPPONENTS
 179
 181
 - 360

## WIN/LOSS STATISTICS

## Wins: 10

						TOTAL			3-PTS						REBO	UNDS									
No.	Player	GP GS	Min	Avg	FG	FGA	Pct	3FG	FGA	Pct	FT	FTA	Pct	Off	Def	Tot	Avg	PF	FO	Α	TO	Blk	Stl	Pts	Avg
03	BRADLEY, Matt	10 10	320	32.0	58	136	.426	15	42	.357	41	51	.804	11	42	53	5.3	21	0	21	25	2	13	172	17.2
05	BUTLER, Lamont	6 5	149	24.8	20	41	.488	8	16	.500	18	23	.783	1	16	17	2.8	15	0	16	16	2	15	66	11.0
04	PULLIAM, Trey	9 9	281	31.2	33	76	.434	8	16	.500	15	21	.714	1	24	25	2.8	25	0	40	21	2	13	89	9.9
00	JOHNSON, Keshad	10 10	233	23.3	31	50	.620	1	8	.125	16	26	.615	11	33	44	4.4	22	0	14	12	8	8	79	7.9
31	MENSAH, Nathan	10 10	260	26.0	27	68	.397	1	2	.500	16	29	.552	26	55	81	8.1	23	0	9	19	25	10	71	7.1
02	SEIKO, Adam	8 5	211	26.4	17	34	.500	13	25	.520	4	5	.800	2	19	21	2.6	8	0	8	4	0	5	51	6.4
20	BAKER-MAZARA, Chad	10 (	128	12.8	19	46	.413	5	15	.333	15	17	.882	3	19	22	2.2	10	0	8	7	9	6	58	5.8
33	AROP, Aguek	7 (	97	13.9	13	30	.433	1	5	.200	5	13	.385	15	12	27	3.9	9	0	4	9	2	10	32	4.6
10	DINWIDDIE JR., Keith	10 1	113	11.3	12	33	.364	7	19	.368	3	4	.750	0	10	10	1.0	10	0	5	5	0	2	34	3.4
23	TOMAIC, Joshua	9 (	135	15.0	8	18	.444	4	12	.333	6	10	.600	8	7	15	1.7	12	0	3	7	6	2	26	2.9
22	DIABATE, Tahirou	7 (	51	7.3	6	19	.316	0	1	.000	2	4	.500	7	9	16	2.3	9	0	0	1	4	0	14	2.0
14	ALGER, Cade	4 (	7	1.8	0	3	.000	0	2	.000	0	0	.000	0	1	1	0.3	1	0	0	1	0	2	0	0.0
21	BARNETT, Jared	5 (	10	2.0	0	2	.000	0	0	.000	0	0	.000	0	1	1	0.2	0	0	0	1	0	0	0	0.0
24	BROUGHTON, Tyler	2 (	3	1.5	0	0	.000	0	0	.000	0	0	.000	2	0	2	1.0	0	0	0	1	0	0	0	0.0
42	BROUGHTON, Triston	1 (	2	2.0	0	1	.000	0	0	.000	0	0	.000	0	0	0	0.0	1	0	0	0	0	0	0	0.0
	TEAM													21	20	41	4.1	0			1			0	
SAN	DIEGO STATE	10			244	557	.438	63	163	.387	141	203	.695	108	268	376	37.6	166	0	128	130	60	86	692	69.2
<u>OPP</u>	ONENTS	10			196	551	.356	52	207	.251	107	155	.690	100	219	319	31.9	190	6	93	150	33	60	551	<u>55.1</u>

 SCORE BY PERIODS:
 1st
 2nd
 Total

 SAN DIEGO STATE
 348
 344
 - 692

 OPPONENTS
 282
 269
 - 551

## Loses: 3

							TOTAL			3-PTS						REBO	UNDS									
No.	Player	GP	GS	Min	Avg	FG	FGA	Pct	3FG	FGA	Pct	FT	FTA	Pct	Off	Def	Tot	Avg	PF	FO	Α	TO	Blk	Stl	Pts	Avg
03	BRADLEY, Matt	3	3	81	27.0	14	34	.412	2	- 11	.182	3	4	.750	2	9	11	3.7	10	0	6	8	0	2	33	11.0
04	PULLIAM, Trey	3	3	107	35.7	- 11	33	.333	2	10	.200	6	10	.600	1	10	11	3.7	11	0	7	5	0	3	30	10.0
31	MENSAH, Nathan	3	3	76	25.3	12	18	.667	0	1	.000	6	15	.400	6	14	20	6.7	8	0	0	4	6	1	30	10.0
05	BUTLER, Lamont	2	1	48	24.0	6	19	.316	1	4	.250	0	1	.000	0	4	4	2.0	6	1	1	2	0	3	13	6.5
33	AROP, Aguek	3	0	45	15.0	6	10	.600	1	1	1.000	0	0	.000	5	8	13	4.3	7	0	1	1	0	4	13	4.3
02	SEIKO, Adam	2	2	63	31.5	3	12	.250	2	10	.200	0	0	.000	1	4	5	2.5	1	0	2	1	0	2	8	4.0
10	DINWIDDIE Jr., Keith	3	0	46	15.3	4	17	.235	3	14	.214	0	0	.000	0	2	2	0.7	4	0	2	2	0	2	11	3.7
00	JOHNSON, Keshad	3	3	62	20.7	4	13	.308	0	4	.000	3	7	.429	6	10	16	5.3	2	0	1	4	1	0	11	3.7
20	BAKER-MAZARA, Chad	3	0	21	7.0	3	10	.300	1	5	.200	2	2	1.000	0	2	2	0.7	4	0	0	1	0	0	9	3.0
23	TOMAIC, Joshua	3	0	39	13.0	1	6	.167	0	2	.000	0	1_	.000	1	4	5	1.7	2	0	2	1	1	0	2	0.7
24	DIABATE, Tahirou	2	0	12	6.0	0	1	.000	0	0	.000	1	2	.500	0	4	4	2.0	2	0	0	1	0	0	1	0.5
	TEAM														10	1	11	3.7	0			3			0	
SAN	DIEGO STATE	3				64	173	.370	12	62	.194	21	42	.500	32	72	104	34.7	57	1	22	33	8	17	161	53.7
OPP	ONENTS	3				74	174	.425	19	52	.365	29	52	.558	38	89	127	42.3	48	0	35	32	14	14	196	65.3

 SCORE BY PERIODS:
 1st
 2nd
 Total

 SAN DIEGO STATE
 79
 82
 - 161

 OPPONENTS
 90
 106
 - 196

## PAYCOM WOODEN LEGACY

Record: 1-1

							TOTAL			3-PTS						REBO	UNDS									
No.	Player	GP (	S I	Win	Avg	FG	FGA	Pct	3FG	FGA	Pct	FT	FTA	Pct	Off	Def	Tot	Avg	PF	FO	Α	TO	Blk	Stl	Pts	Avg
05	BUTLER, Lamont	2	2	55	27.5	10	20	.500	4	6	.667	1	2	.500	0	5	5	2.5	5	0	4	1	0	4	25	12.5
03	BRADLEY, Matt	2	2	56	28.0	8	23	.348	1	9	.111	4	6	.667	0	11	11	5.5	6	0	5	5	1	0	21	10.5
04	PULLIAM, Trey	2	2	69	34.5	7	19	.368	2	5	.400	2	6	.333	0	4	4	2.0	6	0	9	4	1	4	18	9.0
33	AROP, Aguek	2	0	35	17.5	6	10	.600	1	1	1.000	0	3	.000	5	4	9	4.5	4	0	0	1	0	3	13	6.5
31	MENSAH, Nathan	2	2	50	25.0	5	11_	.455	0	0	.000	2	5	.400	3	10	13	6.5	4	0	0	2	7	2	12	6.0
00	JOHNSON, Keshad	2	2	42	21.0	4	7	.571	0	1	.000	3	6	.500	1	6	7	3.5	3	0	1	1	0	0	11	5.5
02	SEIKO, Adam	1	0	10	10.0	2	2	1.000	1	1	1.000	0	0	.000	0	2	2	2.0	1	0	0	0	0	1	5	5.0
22	DIABATE, Tahirou	2	0	13	6.5	4	7	.571	0	0	.000	0	0	.000	2	2	4	2.0	3	0	0	2	0	0	8	4.0
10	DINWIDDIE, Keith	2	0	38	19.0	1	8	.125	1	5	.200	0	0	.000	0	0	0	0.0	4	0	1	2	0	0	3	1.5
23	TOMAIC, Joshua	2	0	18	9.0	0	6	.000	0	4	.000	0	0	.000	0	1	1	0.5	1	0	1	0	1	0	0	0.0
21	BARNETT, Jared	1	0	1	1.0	0	1	.000	0	0	.000	0	0	.000	0	0	0	0.0	0	0	0	0	0	0	0	0.0
14	ALGER, Cade	1	0	1	1.0	0	0	.000	0	0	.000	0	0	.000	0	0	0	0.0	0	0	0	0	0	1	0	0.0
20	BAKER-MAZARA, Chad	2	0	12	6.0	0	2	.000	0	1	.000	0	0	.000	0	1	1	0.5	1	0	0	0	0	0	0	0.0
	TEAM														10	5	15	7.5	0			0			0	
SAN	DIEGO STATE	2				47	116	.405	10	33	.303	12	28	.429	21	51	72	36.0	38	0	21	18	10	15	116	58.0
OPP	ONENTS	2				44	114	.386	8	34	.235	18	36	.500	27	60	87	43.5	37	2	16	23	13	9	114	57.0

 SCORE BY PERIODS:
 1st
 2nd
 Total

 SAN DIEGO STATE
 55
 61
 - 116

 OPPONENTS
 54
 60
 - 114

## **JERRY COLANGELO CLASSIC**

**Record: 1-0** (Neutral: 1-0)

						TOTAL			3-PTS						REBO	UNDS									
No.	Player	GP GS	Min	Avg	FG	FGA	Pct	3FG	FGA	Pct	FT	FTA	Pct	Off	Def	Tot	Avg	PF	FO	Α	TO	Blk	Stl	Pts	Avg
04	PULLIAM, Trey	1 1	36	36.0	6	- 11	.545	1	1	1.000	2	2	1.000	0	1	1	1.0	3	0	6	4	0	1	15	15.0
03	BRADLEY, Matt	1 1	36	36.0	5	14	.357	0	3	.000	4	4	1.000	1	1	2	2.0	1	0	2	3	0	2	14	14.0
02	SEIKO, Adam	1 1	32	32.0	4	4	1.000	4	4	1.000	0	1	.000	0	2	2	2.0	2	0	1	1	0	0	12	12.0
00	JOHNSON, Keshad	1 1	30	30.0	2	3	.667	0	0	.000	2	3	.667	0	2	2	2.0	0	0	0	1	0	2	6	6.0
31	MENSAH, Nathan	1 1	29	29.0	2	10	.200	0	0	.000	1	2	.500	5	8	13	13.0	3	0	0	2	3	2	5	5.0
23	TOMAIC, Joshua	1 0	8	8.0	1	1	1.000	1_	1_	1.000	0	0	.000	0	0	0	0.0	3	0	0	1_	0	1	3	3.0
33	AROP, Aguek	1 0	12	12.0	1	5	.200	0	0	.000	1	2	.500	3	2	5	5.0	1	0	1	2	0	2	3	3.0
20	BAKER-MAZARA, Chad	1 0	8	8.0	1	2	.500	1	1	1.000	0	0	.000	0	1	1	1.0	2	0	0	0	0	0	3	3.0
10	DINWIDDIE Jr., Keith	1 0	9	9.0	1	4	.250	0	0	.000	0	0	.000	0	2	2	2.0	1	0	0	0	0	0	2	2.0
	TEAM													2	5	7	7.0	0			0			0	
SAN	DIEGO STATE	1			23	54	.426	7	10	.700	10	14	.714	- 11	24	35	35.0	16	0	10	14	3	10	63	63.0
<u>OPP</u>	ONENTS	1			19	52	.365	5	20	.250	10	14	.714	10	23	33	33.0	17	0	6	14	3	7	53	53.0

 SCORE BY PERIODS:
 1st
 2nd
 Total

 SAN DIEGO STATE
 26
 37
 -63

 OPPONENTS
 25
 28
 -53

## 2021-22 STATISTICS

## **TEAM GAME-BY-GAME**

Opponent	Site/Date	FG-FGA	Pct	3P-3PA	Pct	FT-FTA	Pct	Off-Def	Tot	PF	AT	TO	ST	BS	1st-2nd	Pts
at SDSU UC Riverside	H 11/25	23-49 20-51	.469 .392	2-11 6-22	.182 .273	18-29 7-9	.621 .778	7-27 3-23	34 26	14 21	7 12	12 15	8	4	40-26 30-23	66 53
(rv/) SDSU	A	26-61	.393	3-22	.136	9-19	.474	13-25	38	23	9	11	6	1	30-30	60
at (rv/) Brigham Young	11/12	22-57	.386	4-18	.222	18-23	.783	13-29	42	18	12	11	1	4	32-34	66
at SDSU	H	20-51	.392	6-21	.286	19-28	.679	10-27	37	17	11	11	8	3	28-37	65
Arizona State	11/18	22-59	.373	6-28	.214	13-18	.722	9-22	31	20	13	11		4	30-33	63
at SDSU	H	16-46	.348	6-15	.400	30-34	.882	11-23	34	18	13	17	4	5	31-37	68
UT Arlington	11/20	25-65	.385	5-14	.357	7-13	.538	17-17	34	26	10	13	6	5	28-34	62
SDSU	N	29-60	.483	7-16	.438	8-17	.471	11-28	39	17	14	12	10	7	40-33	73
vs. Georgetown	11/25	20-57	.351	4-20	.200	11-18	.667	12-26	38	21	6	15	5	6	32-24	56
SDSU	N	18-56	.321	3-17	.176	4-11	.364	10-23	33	21	7	6	5	3	15-28	43
vs. (24/25) Southern California	11/26	24-57	.421	4-14	.286	6-18	.333	15-34	49	16	10	8	4	7	22-36	58
at SDSU	H	26-60	.443	7-21	.333	13-16	.831	8-30	38	22	15	14	13	8	35-37	72
Long Beach State	11/30	18-55	.327	0-11	.000	11-22	.500	11-25	36	15	6	19	4	2	21-26	47
SDSU	A	22-56	.393	6-23	.261	8-12	.667	9-24	33	13	6	16	6	4	34-24	58
at (24/24) Michigan	12/4	28-60	.467	11-20	.550	5-11	.455	10-26	36	14	13	13	9	3	36-36	72
at SDSU	H	24-53	.453	8-18	.444	10-14	.714	9-24	33	12	15	16	11	5	32-34	66
Cal State Fullerton	12/8	21-54	.389	7-22	.318	7-10	.700	10-19	29	19	10	16	8	0	22-34	56
SDSU	N	23-54	.426	7-10	.700	10-14	.714	11-24	35	16	10	14	10	3	26-37	63
vs. (/rv) Saint Mary's	12/17	19-52	.365	2-50	.250	10-14	.714	10-23	33	17	6	14	3	3	25-28	53
at SDSU	H	33-61	.541	9-19	.474	3-7	.429	8-25	33	8	23	9	8	6	45-33	78
UC San Diego	12/22	20-51	.392	9-22	.409	8-9	.889	7-22	29	11	13	18		1	30-27	57
SDSU	A	22-65	.338	3-15	.200	15-24	.625	19-36	55	18	6	10	7	7	35-27	62
at UNLV	1/1	19-64	.297	7-28	.250	10-16	.625	14-28	42	21	12	12	4	7	32-23	55
at SDSU	H	28-58	.483	8-17	.471	15-20	.750	14-24	38	24	14	15	11	8	36-43	79
(20/19) Colorado State	1/8	12-43	.279	3-20	.150	22-26	.846	7-14	21	19	5	17	9	5	32-17	49

## INDIVIDUAL GAME-BY-GAME (POINTS/REBOUNDS/ASSISTS)

	0 Keshad	2 Adam	3 Matt	4 Trey	5 Lamont	10 Keith	14 Cade	20 Chad	21 Jared	22 Tahirov	23 Joshua	24 Tyler	31 Nathan	33 Aguek	42 Triston	
Opponent	Johnson	Seiko	Bradley	Pulliam	Butler	Dinwiddie	Alger	Baker-Mazara	Barnett	Diabate	Tomaić	Broughton	Mensah	Arop	Broughton	
UC RIVERSIDE	4/2/0	0/4/1	23/2/1	15/4/1	5/1/1	0/0/0	CD	6/6/0	CD	1/2/0	4/1/1	CD	8/10/2	CD	CD	
at (rv/) Brigham Young	3/6/0	5/3/1	8/3/2	12/3/4	4/1/0	3/0/1	CD	2/1/0	CD	1/3/0	0/3/0	DNT	18/8/0	4/3/1	DNT	
ARIZONA STATE	10/3/2	6/1/0	12/8/1	4/6/4	14/3/3	2/0/0	CD	4/2/0	CD	0/0/0	3/1/0	CD	10/9/1	0/2/0	CD	
UT ARLINGTON	8/7/3	2/1/0	15/6/3	11/1/2	9/4/3	3/2/0	CD	2/0/1	CD	CD	9/4/0	CD	9/4/1	CD	CD	
vs. Georgetown#	8/4/0	5/2/0	18/7/3	7/1/8	16/2/3	3/0/0	0/0/0	0/1/0	0/0/0	8/3/0	0/1/0	DNT	4/6/0	4/3/0	DNT	
vs. (24/25) Southern California#	3/3/1	INJ	3/4/2	11/3/1	9/3/1	0/0/1	CD	0/0/0	CD	0/1/0	0/0/1	DNT	8/7/0	9/6/0	DNT	
LONG BEACH STATE	8/3/1	INJ	12/7/2	16/1/5	11/1/3	12/2/1	0/0/0	7/2/1	0/0/0	3/4/0	0/1/0	0/1/0	0/11/2	3/1/0	0/0/0	
at (24/24) Michigan	5/7/0	3/2/1	22/4/2	7/5/2	INJ	8/2/0	CD	7/1/0	CD	INJ	2/2/1	DNT	4/5/0	0/4/0	DNT	
CAL STATE FULLERTON	2/2/3	11/3/1	22/2/3	15/7/3	INJ	0/1/0	CD	5/3/2	CD	INJ	5/4/1	CD	6/9/2	INJ	CD	
vs. (/rv) Saint Mary's^	6/2/0	12/2/1	14/2/2	15/1/6	INJ	2/2/0	CD	3/1/0	DNT	CD	3/0/0	DNT	5/13/0	3/5/1	DNT	
UC SAN DIEGO	13/7/4	11/1/2	13/5/6	4/2/7	INJ	5/1/1	0/0/0	6/0/2	0/0/0	2/1/0	2/3/1	0/1/0	19/9/0	3/0/0	CD	
SAN DIEGO CHRISTIAN			Cance	led - due to	COVID-19-	related conce	rns within	the San Diego	Christian	men's baske	tball progr	am				
at UNLY*	10/11/0	4/7/3	17/7/0	INJ	INJ	1/2/2	CD	11/5/0	0/0/0	0/4/0	0/0/0	CD	10/7/1	9/8/0	CD	
FRESNO STATE*			Postp	oned - due t	o COVID-19	7-related cond	erns with	in the Fresno S	tate men's	basketball <sub>I</sub>	orogram					
(20/19) COLORADO STATE*	10/3/1	INJ	26/7/0	2/2/4	11/6/3	6/0/1	0/1/0	14/2/2	0/1/0	0/2/0	INJ	INJ	0/3/0	10/8/3	INJ	
at Wyoming*	·		Postp	oned - due t	o COVID-19	)-related cond	erns with	in the Wyomin	g men's bo	sketball pro	gram	·		·	·	
at New Mexico*			Postp	oned - due 1	o COVID-19	)-related cond	erns with	in the San Dieg	10 State m	en's basketb	all progran	n				

 ${\rm BOISE~STATE}^*$ 

UNLV\*

at Utah State\* NEW MEXICO\*

at Colorado State\*

at San Jose State\*

AIR FORCE\*

UTAH STATE\*

at Fresno State\* at Boise State\*

SAN JOSE STATE\*

TBD\*

at Nevada\*

Red indicates players started. CD — Did Not Play-Coach's Decision. DND - Did Not Dress. DNT - Did Not Travel. INJ — Did Not Play-Injured. SUSP - Suspension. Caps denotes home game. # - Anaheim Arena (Anaheim, Calif.). ^ - Footprint Center, (Phoenix, Ariz.). \* - Mountain West Game. ` - Mountain West Men's Basketball Championship (Thomas & Mack Center; Las Vegas, Nevada).

## **STARTING LINEUPS**

F	F	G	G	G	W-L	Record As SDSU Starter	Season	Career*
Johnson	Mensah	Seiko	Bradley	Pulliam	4-2	Matt Bradley	10-3	10-3
Johnson	Mensah	Butler	Bradley	Pulliam	5-1	Lamont Butler	5-1	7-1
Johnson	Mensah	Seiko	Bradley	Dinwiddie Jr.	1-0	Keith Dinwiddie Jr.	1-0	1-0
						Keshad Johnson	10-3	10-3
						Nathan Mensah	10-3	61-15
						Trey Pulliam	9-3	32-8
						Adam Seiko	5-2	9-5

<sup>\* -</sup> Aztec career

## **INDIVIDUAL SUPERLATIVES**

Category	San Diego State	Opponent
Points Scored	26, Matt Bradley vs. Colorado State (1-8-22)	23, Hunter Dickinson, Michigan (12-4-21)
Field Goals	10, Matt Bradley vs. Colorado State (1-8-22)	10, Hunter Dickinson, Michigan (12-4-21)
Field Goals Attempted	18, Matt Bradley at UNLV (1-1-22), vs. Cal State Fullerton (12-8-21)	19, Bryce Hamilton, UNLV (1-1-22); Isaiah Mobley, USC (11-26-21)
Highest FG Percentage (min. 5 made)	.857 (6-7), Nathan Mensah at Brigham Young (11-12-21)	.700 (7-10), Kimani Lawrence, Arizona State (11-18-21)
Highest FG Percentage (min. 10 made)	.588 (10-17), Matt Bradley vs. Colorado State (1-8-22)	.625 (10-16), Hunter Dickinson, Michigan (12-4-21)
3-Point Field Goals Made	4 - two times last Matt Bradley vs. Colorado State (1-8-22)	6, Jake Kosakowski, UC San Diego (12-22-21)
3-Point Field Goals Attempted	7, Matt Bradley at UNLV (1-1-22); Keith Dinwiddie Jr. vs. LBSU (11-30-21)	12, Marreon Jackson, Arizona State (11-18-21)
3-Point Field Goal Percentage (min. 4 made)	100.0 (4-4), Adam Seiko vs. Saint Mary's (12-17-21)	.800 (4-5) Caleb Houstan, Michigan (12-4-21)
3-Point Field Goal Percentage (min. 5 made)		.667 (6-9) Jake Kosakowski, UC San Diego (12-22-21)
Free Throws	7, Matt Bradley two times, last: vs. UT Arlington (11-20-21)	8 - two times, last David Roddy, Colorado State (1-8-22)
Free Throws Attempted	12, Nathan Mensah at Brigham Young (11-12-21)	10, David Roddy, Colorado State (1-8-22)
Free Throw Percentage (min. 7 made)	100.0 (7-7), Matt Bradley vs. UT Arlington (11-20-21)	100.0 (8-8), Te'Jon Lucas, Brigham Young (11-12-21); (7-7) Isaiah Stevens, Colorado State (1-8-22)
Free Throw Percentage (min. 10 made)		
Offensive Rebounds	5 - four times; last Aguek Arop vs. Colorado State (1-8-22)	5 - three times; last: Montez Young Jr., UT Arlington (11-20-21)
Defensive Rebounds	9 - two times; last Nahan Mensah vs. Long Beach State (11-30-21)	9, Isaiah Mobley, Southern California (11-26-21)
Total Rebounds	13, Nathan Mensah vs. Saint Mary's (12-17-21)	12 - three times; last:Royce Hamm Jr., UNLV (1-1-22)
Assists	8, Trey Pulliam vs. Georgetown (11-25-21)	7, Marreon Jackson, Arizona State (11-18-21)
Blocked Shots	4, Nathan Mensah at UNLV (1-1-22), vs. Georgetown (11-25-21)	4, Kaodirichi Alobundu-Ehiogu, UT Arlington (11-20-21)
Steals	4, - three times, last Lamont Butler vs. Colorado State (1-8-22)	4, Augustas Marciulionis, Saint Mary's (12-17-21)
Minutes Played	38:06, Adam Seiko at UNLV (1-1-22)	39:07, Hunter Dickinson, Michigan (12-4-21)

## **TEAM SUPERLATIVES**

SDSU High	SDSU Low	Catomoru	Opponent High	Onnoment Leve
79, Colorado State (1-8-22)	43, vs. Southern California (11-26-21)	Category Points Scored	72, at Michigan (12-4-21)	Opponent Low 47, Long Beach State (11-30-21)
		Field Goals		
33, UC San Diego (12-22-21)	16, UT Arlington (11-20-21)		28, at Michigan (12-4-21)	12, Colorado State (1-8-22)
65, at UNLV (1-1-22)	46, UT Arlington (11-20-21)	Field Goals Attempted	65, UT Arlington (11-20-21)	43, Colorado State (1-8-22)
.541, UC San Diego (12-22-21)	.338, at UNLV (1-1-22)	FG Percentage	.467, at Michigan (12-4-21)	.279, Colorado State (1-8-22)
9, UC San Diego (12-22-21)	2, UC Riverside (11-9-21)	3-Point Field Goals Made	11, at Michigan (12-4-21)	O, Long Beach State (11-30-21)
23, Michigan (12-4-21)	10, vs. Saint Mary's (12-17-21)	3-Point Field Goals Attempted	28, two times; last: at UNLV (1-1-22)	11, Long Beach State (11-30-21)
.700, vs. Saint Mary's (12-17-21)	.136, at Brigham Young (11-12-21)	3-Point Field Goal Percentage	.550, at Michigan (12-4-21)	.000, Long Beach State (11-30-21)
30, UT Arlington (11-20-21)	3, UC San Diego (12-22-21)	Free Throws Made	22, Colorado State (1-8-22)	5, at Michigan (12-4-21)
34, UT Arlington (11-20-21)	7, UC San Diego (12-22-21)	Free Throws Attempted	20, Colorado State (1-8-22)	9 - two times; last, UC San Diego (12-22-21)
.882, UT Arlington (11-20-21)	.364, Southern California (11-26-21)	Free Throw Percentage	.889, UC San Diego (12-22-21)	.333, vs. Southern California (11-26-21)
19, at UNLV (1-1-22)	7, UC Riverside (11-9-21)	Offensive Rebounds	17, UT Arlington (11-20-21)	3, UC Riverside (11-9-21)
36, at UNLV (1-1-22)	23 - two times; last, Southern California (11-26-21	) Defensive Rebounds	34, vs. Southern California (11-26-21)	14, Colorado State (1-8-22)
55, at UNLV (1-1-22)	33 - four times; last, UC San Diego (12-22-21)	) Total Rebounds	49, vs. Southern California (11-26-21)	21, Colorado State (1-8-22)
24, Colorado State (1-8-22)	8, UC San Diego (12-22-21)	Fouls	26, UT Arlington (11-20-21)	11, UC San Diego (12-22-21)
1, Brigham Young (11-12-21)	0 - 11 times; last: at UNLV (1-1-22)	Fouled Out	2 - two times; last, Georgetown (11-25-21)	0 - nine times; last: Colorado State (1-8-22)
23, UC San Diego (12-22-21)	6 - 2times; last: at UNLV (1-1-22)	Assists	13 - three times; last, UC San Diego (12-22-21)	5, Colorado State (1-8-22)
17, UT Arlington (11-20-21)	6, vs. Southern California (11-26-21)	Turnovers	19, Long Beach State (11-30-21)	8, at Southern California (11-26-21)
8 - three times; last, Colorado State (1-8-22)	1, at Brigham Young (11-12-21)	Blocked Shots	7 - two times; last: at UNLV (1-1-22)	0, two times; last: CSUF (12-8-21)
13, Long Beach State (11-30-21)	4 - two times; last, UT Arlington (11-20-21)	Steals	9, at Michigan (12-4-21)	1, at Brigham Young (11-12-21)
45 (1st), UC San Diego (12-22-21)	15 (1st), vs. Southern California (11-26-21)	Points/Half	36 - three times; last: (2nd), at Michigan (12-4-21)	17 (2nd), Colorado State (1-8-22)
.576 (1st), UC San Diego (12-22-21)	.231 (1st), vs. Southern California (11-26-21)	FG Percentage/Half	.519 (2nd), vs. Southern California (11-26-21)	.238 (2nd), Colorado State (1-8-22)
5, Colorado State (1-8-22))	1 - two times; last, at Michigan (12-4-21)	Double-Figure Scorers	3 - four times; last, UC San Diego (12-22-21)	0, Long Beach State (11-30-21)
+17, Colorado State (1-8-22)	-16, vs. Southern California (11-26-21)	Rebound Margin	+16, vs. Southern California (11-26-21)	-17, Colorado State (1-8-22)
+15, UC San Diego (12-22-21)	-7, vs. Southern California (11-26-21)	Halftime Scoring Margin	+7, vs. Southern California (11-26-21)	-15, UC San Diego (12-22-21)

LEADS AND DESIGITS

## **BIGGEST LEADS/TIME IN LEAD/SPECIALTY STATISTICS**

				SDSU Big	Opp Big			SDSU in	Opp in		Po	iint	Off	TO <sub>s</sub>	2nd	Ch.	Ве	nch
Date	Opponent	SDS	SU Result	Lead	Lead	Ties	LC	Lead	Lead	Tied	SD	Орр	SD	Орр	SD	Орр	SD	Орр
Nov. 9	UC RIVERSIDE	W	66-53	13	5	5	6	! 30:29	5:49	3:42	24	22	17	11	12	5	16	11
Nov. 12	at Brigham Young	L	60-66	3	6	10	5	4:02	27:28	8:30	28	32	8	13	10	17	14	19
Nov. 18	ARIZONA STATE	W	65-63	7	9	6	10	23:48	13:06	3:06	28	24	17	8	7	16	15	9
Nov. 20	UT ARLINGTON	W	68-62	10	5	4	2	! 31:10	6:41	2:09	16	28	14	20	11	13	16	25
Nov. 25	vs. Georgetown#	W	73-56	18	4	6	4	! 29:03	5:17	5:40	32	22	18	8	14	10	20	5
Nov. 26	vs. Southern California#	L	43-58	6	17	1	3	11:28	27:58	0:34	26	32	6	6	7	18	9	4
Nov. 30	LONG BEACH STATE	W	72-47	28	1	4	6	! 36:08	2:50	1:02	24	32	11	11	10	10	25	20
Dec. 4	at Michigan (D)	L	58-72	3	21	3	7	5:12	31:03	3:45	22	30	10	15	7	12	17	16
Dec. 8	CAL STATE FULLERTON	W	66-56	14	0	3	0	! 38:30	0:00	1:30	22	20	21	9	5	6	10	18
Dec. 17	vs. Saint Mary's@	W	63-53	11	5	8	5	! 27:12	6:42	6:06	30	28	7	14	12	- 11	11	16
Dec. 22	UC SAN DIEGO	W	78-57	27	0	0	0	! 39:40	0:00	0:20	36	22	21	11	7	2	18	21
Jan. 1	at UNLV* (D)	W	62-55	10	7	3	5	23:05	15:23	1:32	30	16	10	5	16	5	20	9
Jan. 8	COLORADO STATE* (D)	W	79-49	30	3	6	6	! 30:24	3:42	5:54	34	14	22	9	15	8	30	11

Caps denotes home game. ! - Game in which San Diego State never trailed in the second half. D - Game what was played during the day. # - Paycom Wooden Legacy. @ - Footprint Center (Phoenix, Ariz.). \* — Mountain West Game. ` - Mountain West Men's Basketball Championship (Thomas & Mack Center; Las Vegas, Nevada).

## LARGEST SAN DIEGO STATE RUNS (all runs of at least 10-0)

CEACON

Date	Opponent	Run	H Tim	ne Elapsed	SDSU First Scored	Opponent Scored	SDSU FGM-A	SDSU 3FG-A	SDSU FTM-A	Opp. FGM-A	Opp. 3FG-A	Opp. FTM-A	San Diego State Points By:
Nov. 18	ARIZONA STATE	12-0	2nd	3:43	16:32	12:49	4-5	2-2	2-4	0-4	0-1	0-0	Butler 6, Seiko 3, Mensah 2, Pulliam 1
Nov. 25	vs. Georgetown#	10-0	2nd	1:45	16:43	14:58	4-6	2-2	0-0	0-1	0-0	0-0	Butler 8, Arop 2
Nov. 30	LONG BEACH STATE	11-0	1 st	6:48	13:28	6:40	4-11	1-4	2-2	0-7	0-2	0-0	Pulliam 4, Butler 3, Dinwiddie Jr. 2,
													Baker-Mazara 2
Dec. 17	vs. Saint Mary's@	11-0	1 st	5:12	13:50	8:38	5-11	1-1	0-0	0-5	0-3	0-2	Tomaic, 3, Arop 2, Dinwiddie Jr. 2,
													Mensah 2, Pulliam 2
Dec. 22	UC SAN DIEGO	10-0	1 st	3:02	4:07	1:05	4-6	1-1	1-1	0-2	0-1	0-0	Bradley 3, Mensah 3, Johnson 2,
													Tomaic 2
Dec. 22	UC SAN DIEGO	14-0	2nd	7:53	11:36	3:43	5-12	2-5	2-4	0-6	0-0	0-0	Bradley 5, Pulliam 4, Arop 3, Mensah 2
Jan. 8	COLORADO STATE* (D)	10-0	2nd	4:57	18:02	13:05	4-4	2-2	0-0	0-4	0-4	0-0	Bradley 8, Butler 2
Jan. 8	COLORADO STATE* (D)	14-0	2nd	4:16	4:16	N/A	5-7	2-2	2-2	0-4	0-3	0-0	Baker-Mazara 7, Dinwiddie 3, Bradley 2,
													Johnson 2

Caps denotes home game. D - Game what was played during the day. # - Paycom Wooden Legacy. @ - Footprint Center (Phoenix, Ariz.). \* — Mountain West Game. ` - Mountain West Men's Basketball Championship (Thomas & Mack Center; Las Vegas, Nevada).

LEADS AND DEFICITS	JEAJUN	MOUNIAIN WEST GAME	
SDSU Biggest Halftime Lead	15, vs. UC San Diego (12-22-21)	4, vs. Colorado State (1-8-22)	
SDSU Biggest Halftime Lead Lost	none	none	
SDSU Biggest Halftime Lead Lost in a Loss	none	none	
SDSU Biggest Halftime Deficit	7, vs. Southern California (11-26-21)	none	
SDSU Biggest Halftime Deficit Overcome	2, vs. Arizona State (11-18-21)	none	
SDSU Biggest Halftime Deficit Overcome for Victory	2, vs. Arizona State (11-18-21)	none	
SDSU Biggest Lead	30, vs. Colorado State (1-8-22)	30, vs. Colorado State (1-8-22)	
SDSU Biggest Lead Lost	7, vs. Arizona State (11-18-21)	none	
SDSU Biggest Lead Lost in a Loss	6, vs. Southern California (11-26-21)	none	
SDSU Biggest Deficit	21, at Michigan (12-4-21)	7, at UNLV (1-1-22)	
SDSU Biggest Deficit Overcome	9, vs. Arizona State (11-18-21)	7 at UNLV (1-1-22)	
SDSU Biggest Deficit Overcome in a Victory	9, vs. Arizona State (11-18-21)	7 at UNLV (1-1-22)	

MOUNTAIN WEST GAME

## **MISCELLANEOUS STATISTICS**

	SDSU Team	Leader		Games With					- Double-Doubles	
SEASON	Points	Rebounds	Assists	10+ Pts	20+Pts	30+Pts	10+Rebs	10+Ast	Point/Reb.	Point/Ast.
Cade Alger										
Aguek Arop		1								
Chad Baker-Mazara				2						_
Jared Barnett										
Matt Bradley	7	1	4	11	4					
Triston Broughton										
Tyler Broughton										
Lamont Butler	1		1	4						
Tahirou Diabate										_
Keith Dinwiddie Jr.				1						
Demarshay Johnson Jr.										
Keshad Johnson		3	2	4			1		1	
Jaedon LeDee										
Nathan Mensah	2	8	1	4			3			
Trey Pulliam	3		9	7						
Adam Seiko			1	3						
Joshua Tomaić										
Max Wilson										

CAREER	SDSU Team Leader		Games With					Double-Doubles-		
CAREER	Points	Rebounds	Assists	10+ Pts	20+Pts	30+Pts	10+Rebs	10+Ast	Point/Reb.	Point/Ast.
Cade Alger										
Aguek Arop		3	3	4						
Chad Baker-Mazara				7	2					
Jared Barnett										
Matt Bradley	7	1	4	82	27		3		3	
Triston Broughton										
Tyler Broughton										
Lamont Butler	1		1	9						
Tahirou Diabate				26	1		5		3	
Keith Dinwiddie Jr.				2						
Demarshay Johnson Jr.										
Keshad Johnson		3	2	6			1		1	_
Jaedon LeDee										
Nathan Mensah	3	27	1	24			12		5	
Trey Pulliam	3	1	29	15						
Adam Seiko			1	6						
Joshua Tomaić			1	3						
May Wilcon										

## **SEASON BESTS**

DUNKS	Season	Gm. High
Keshad Johnson	15	4
Nathan Mensah		2
Chad Baker-Mazara		2
Aguek Arop		2
Tahirou Diabate		3
Lamont Butler		2
Matt Bradley		_
TOTAL	37	1 5
TOTAL	07	•
TOP SCORING PERFORMANCES		
Matt Bradley vs. Colorado State* (1-8-22)		26
Matt Bradley vs. UC Riverside (11-9-21)		23
Matt Bradley vs. Cal State Fulleron (12-8-21)		22
Matt Bradley at Michigan (12-4-21)		
Nathan Mensah vs. UC San Diego (12-22-21)		19
Matt Bradley vs. Georgetown (22-25-21)		18
Nathan Mensah at Brigham Young (11-12-21)		18
Matt Bradley at UNLV* (1-1-22)		17
Trey Pulliam vs. Long Beach State (11-30-21)		16
Lamont Butler vs. Georgetown (11-25-21)		16
Trey Pulliam vs. Saint Mary's (12-17-21)		15
Trey Pulliam vs. Cal State Fulleron (12-8-21)		15
Matt Bradley vs. UT Arlington (11-20-21)		15
Trey Pulliam vs. UC Riverside (11-9-21)		
Chad Baker-Mazara vs. Colorado State* (1-8-22)		
Matt Bradley vs. Saint Mary's (12-17-21)		
Lamont Butler vs. Arizona State (11-18-21)		
Matt Bradley vs. UC San Diego (12-22-21)		
,		

Matt Bradley vs. Long Beach State (11-30-21)12	
Keith Dinwiddie Jr. vs.Long Beach State (11-30-21)12	
Matt Bradley vs. Arizona State (11-18-21)	
Trey Pulliam at Brigham Young (11-12-21)	
TOP REBOUNDING PERFORMANCES	
Nathan Mensah vs. Saint Mary's (12-17-21)13	
Keshad Johnson at UNLV* (1-1-22)11	
Nathan Mensah vs. Long Beach State (11-30-21)11	
Nathan Mensah vs. UC Riverside (11-9-21)10	
Nathan Mensah vs. UC San Diego (12-22-21)9	
Nathan Mensah vs. Cal State Fulleron (12-8-21)9	
Nathan Mensah vs. Arizona State (11-18-21)9	
Aguek Arop vs. Colorado State* (1-8-22)8	
Aguek Arop at UNLV* (1-1-22)8	
Matt Bradley at Arizona State (11-18-21)8	
Nathan Mensah at Brigham Young (11-12-21)8	
TOP ASSISTS PERFORMANCES	
Trey Pulliam vs. Georgetown (11-25-21)8	
Trey Pulliam vs. UC San Diego (12-22-21)7	
Matt Bradley vs. UC San Diego (12-22-21)6	
Trey Pulliam vs. Saint Mary's (12-17-21)6	
Trey Pulliam vs. Long Beach State (11-30-21)5	
TOP 3-POINT FG PERFORMANCES	
Matt Bradley vs. Colorado State* (1-8-22)4	

..13

Keshad Johnson vs. UC San Diego (12-22-21)...

Adam Seiko vs. Saint Mary's (12-17-21).

Adam Seiko vs. Saint Mary's (12-17-21)       4         Matt Bradley vs. UC San Diego (12-22-21)       3         Adam Seiko vs. UC San Diego (12-22-21)       3         Adam Seiko vs. Cal State Fulleron (12-8-21)       3
Lamont Butler vs. Georgetown (11-25-21)
TOP STEALS PERFORMANCES
Lamont Butler vs. Colorado State*(1-8-22)4
Aguek Arop at UNLV* (1-1-22)4
Trey Pulliam vs. Cal State Fulleron (12-8-21)4
Lamont Butler vs. Long Beach State (11-30-21)3
Trey Pulliam vs. Georgetown (11-25-21)3
Lamont Butler vs. Georgetown (11-25-21)3
Lamont Butler vs. UT Arlington (11-20-21)3
GAMES MISSED
Lamont Butler5
Tahirou Diabate2
Adam Seiko3
Aguek Arop1
Jared Barnett1
Trey Pulliam
Joshua Tomaic1
TOTAL 14
* - conference game. ^ - conference tournament game. red - career high

#### **#0 • KESHAD JOHNSON**

	Season	Career
Points	13 vs. UC San Diego, 12-22-21	15 vs. Wyoming*, 1-30-21
Rebounds	11 at UNLV*, 1-1-22	13 vs. San Jose State*, 2-8-21
Assists	4 vs. UC San Diego, 12-22-21	4 vs. UC San Diego, 12-22-21
Steals	2 - 2x; last: vs. Saint Mary's, 12-17-21	3 vs. Texas Southern, 11-5-19
Blocked Shots	1 - 6x; last: vs. Colorado St.*, 1-8-22	2 vs. Saint Mary's, 12-22-20
Minutes	30:24 vs. Saint Mary's, 12-17-21	30:24 vs. Saint Mary's, 12-17-21
10+ Scoring Games	4 times (4-0)	6 times (6-0)
10+ Rebounding Games	1 time (1-0)	3 times (3-0)
Double-Doubles	1 time (1-0)	1 time (1-0)

#### #2 • ADAM SEIKO

	Season	Career
Points	12 vs. Saint Mary's, 12-17-21	14 at Air Force*, 1-22-21
Rebounds	7 at UNLV*, 1-1-22	7 at UNLV*, 1-1-22
Assists	3 at UNLV*, 1-1-22	5 - 2x; last: vs. San Jose State*, 2-8-21
Steals	2 vs. Cal State Fullerton, 12-8-21	3 vs. Jackson State, 11-27-18
Blocked Shots		1 at New Mexico*, 2-5-19
Minutes	38:06 at UNLV*, 1-1-22	38:06 at UNLV*, 1-1-22
10+ Scoring Games	3 times (3-0)	6 times (5-1)

#### **#3 • MATT BRADLEY**

	Season	Career
Points	26 vs. Colorado State*, 1-8-22	29 vs. Colorado~, 2-13-21
Rebounds	8 vs. Arizona State, 11-18-21	10 - 3x; last at Arizona State~, 1-28-21
Assists	6 vs. UC San Diego, 12-22-21	6 - 4x; last: vs. UC San Diego, 12-22-21
Steals	2 - 6x, last: vs. Colorado St.*, 1-8-22	4 vs. Colorado~, 2-13-21
Blocked Shots	1 - 2x; last vs. Georgetown, 11-25-21	2 - 2x; last: vs. San Francisco~, 12-5-18
Minutes	36:11 vs. Saint Mary's, 12-17-21	42 vs. Washington~, 1-11-20
20+ Scoring Games	4 times (3-1)	27 times (12-15)
10+ Scoring Games	11 times (10-1)	82 times (35-47)

#### #4 • TREY PULLIAM

	Season	Career
Points	16 vs. Long Beach State, 11-30-21	18 - 3x; last vs. Boise State*, 2-25-21
Rebounds	7 vs. Cal State Fullerton, 12-8-21	7 vs. Cal State Fullerton, 12-8-21
Assists	8 vs. Georgetown, 11-25-21	8 - 2x; last vs. Georgetown, 11-25-21
Steals	4 vs. Cal State Fullerton, 12-8-21	4 - 2x; last vs. Cal State Fullerton, 12-8-21
Blocked Shots	1 - 2x; last vs. CSUF, 12-8-21	1 - 3x; last vs. Georgetown, 11-25-21
Minutes	37:25 at Michigan, 12-4-21	37:25 at Michigan, 12-4-21
10+ Scoring Games	7 times (5-2)	15 times (13-2)

#### #5 • LAMONT BUTLER

	Season	Career
Points	16 vs. Georgetown, 11-25-21	16 vs. Georgetown, 11-25-21
Rebounds	6 vs. Colorado State*, 1-8-22	6 vs. Colorado State*, 1-8-22
Assists	3 - 3x; last vs. Colorado State*, 1-8-22	6 vs. Wyoming*, 1-28-21
Steals	4 vs. Colorado State*, 1-8-22	5 at Utah State*, 1-16-21
Blocked Shots	1 - 2x, last vs. Colorado State*, 1-8-22	1 - 2x; last vs. Long Beach State, 11-30-21
Minutes	34:50 vs. Southern California, 11-26-21	34:50 vs. Southern California, 11-26-21
10+ Scoring Games	4 times (4-0)	9 times (8-1)

#### #10 • KEITH DINWIDDIE JR.

	Season	Career
Points	12 vs. Long Beach State, 11-30-21	13 at Air Force*, 1-22-21
Rebounds	2 - 5x; last: at UNLV*, 1-1-22	2 - 5x; last: at UNLV*, 1-1-22
Assists	2 at UNLV*, 1-1-22	2 - 2x; last: at UNLV*, 1-1-22
Steals	1 - 4x; last at Michigan, 12-4-21	2 at Air Force*, 1-24-21
Blocked Shots	_	
Minutes	21:03 vs. Long Beach State, 11-30-21	21:03 vs. Long Beach State, 11-30-21
10+ Scoring Games	1 time (1-0)	3 times (3-0)

#### #14 • CADE ALGER

	Season	Career
Points		6 vs. Wyoming*, 1-30-21
Rebounds	1 vs. Colorado State*, 1-8-22	2 at Air Force*, 1-24-21
Assists		
Steals	1 vs. Long Beach State, 11-30-21	1 vs. Long Beach State, 11-30-21
Blocked Shots	·	•
Minutes	2:53 vs. Long Beach State, 11-30-21	4 vs. Saint Katherine, 12-2-20

### #20 • CHAD BAKER-MAZARA

	Season	Career
Points	14 vs. Colorado State*, 1-8-22	23 at Fordham#, 1-27-21
Rebounds	6 vs. UC Riverside, 11-9-21	6 - 2x; last vs. UC Riverside, 11-9-21
Assists	2 - 3x; last vs. Colorado St.*, 1-8-22	5 vs. Rhode Island#, 1-20-21
Steals	2 vs. UC San Diego, 12-22-21	3 - 3x; last vs. Richmond#, 3-4-21
Blocked Shots	2 - 3x; last: vs. Colorado St.*, 1-8-22	3 vs. Rhode Island#, 2-27-21
Minutes	20:41 vs. Colorado St.*, 1-8-22	34 vs. Rhode Island#, 1-20-21
10+ Scoring Games	2 times (2-0)	7 times (6-1)

#### #21 • JARED BARNETT

	Season	Career
Points		2 - 3x; last vs. San Jose State*, 2-8-21
Rebounds	1 vs. Colorado State*, 1-8-22	1 - 3x; last vs. Colorado St.*, 1-8-22
Assists		1 - 6x; last vs. Syracuse, 3-19-21
Steals		1 - 4x; last vs. San Jose State*, 2-8-21
Blocked Shots		
Minutes	2:53 vs. Long Beach State, 11-30-21	4 - 3x; last: at Air Force*, 1-22-21
10+ Scoring Games		·

#### **#22 • TAHIROU DIABATE**

	Season	Career
Points	8 vs. Georgetown, 11-25-21	25 at Pepperdine@, 1-25-20
Rebounds	4; 2x; last: at UNLV*, 1-1-22	11 vs. Santa Clara@, 2-15-18
Assists		2 - 2x; last vs. Pacific@, 1-16-20
Steals		4 vs. Ball State@, 12-25-19
Blocked Shots	1 - 4x; last vs. Colorado St.*, 1-8-22	4 - 2x; last at Saint Mary's@, 1-30-20
Minutes	11:19 vs. Georgetown, 11-25-21	38 at Santa Clara@, 1-6-18
20+ Scoring Games		1 time (0-1)
10+ Scoring Games		26 times (7-19)
Double-Doubles		3 times (0-3)

#### #23 • JOSHUA TOMAIC

	Season	Career
Points	9 vs. UT Arlington, 11-20-21	12 vs. San Jose State*, 2-8-21
Rebounds	4 - 2x; last vs. CSUF, 12-8-21	8 vs. Catholic University+, 12-12-17
Assists	1 - 4x; last vs. UC San Diego, 12-22-21	3 vs. UC Irvine, 11-27-20
Steals	1 - 2x; last vs. Saint Mary's, 12-17-21	3 vs. Pepperdine, 12-6-20
Blocked Shots	3 vs. UC Riverside, 11-9-21	3 vs. UC Riverside, 11-9-21
Minutes	29:20 vs. Cal State Fullerton, 12-8-21	29:20 vs. Cal State Fullerton, 12-8-21
10+ Scoring Games		3 times (2-1)

#### #31 • NATHAN MENSAH

	Season	Career
Points	19 vs. UC San Diego, 12-22-21	19 vs. UC San Diego, 12-22-21
Rebounds	13 vs. Saint Mary's, 12-17-21	15 at Arizona State, 12-10-20
Assists	2 - 3x; last vs. CSUF, 12-8-21	4 vs. San José State*, 3-2-19
Steals	2 - 4x; last vs. Colorado State*, 1-8-22	3 - 2x; last vs. San Jose State*, 2-8-21
Blocked Shots	4; 2x; last: at UNLV*, 1-1-22	6 vs. Saint Mary's, 12-22-20
Minutes	31:41 vs. Cal State Fullerton, 12-8-21	32 vs. Utah State*, 2-9-19
10+ Scoring Games	4 times (3-1)	24 times (21-3)
10+ Rebounding Games	3 times (3-0)	12 times (12-0)
Double-Doubles		5 times (5-0)

### #33 • AGUEK AROP

	Season	Career
Points	10 vs. Colorado State*, 1-8-22	14, at Air Force*, 1-22-21
Rebounds	8 - 2x; last vs. Colorado State*, 1-8-22	8 - 2x; last vs. Colorado State*, 1-8-22
Assists	3 vs. Colorado State*, 1-8-22	3 - 5x; last vs. Colorado State*, 1-8-22
Steals	4 at UNLV*, 1-1-22	4 - 2x; last: at UNLV*, 1-1-22
Blocked Shots	2 vs. Colorado State*, 1-8-22	2 - 7x; last vs. Colorado State*, 1-8-22
Minutes	26:23 vs. Colorado State*, 1-8-22	26:23 vs. Colorado State*, 1-8-22
10+ Scoring Games	1 time (1-0)	5 times (4-1)

\* - Mountain West game; ^ - Mountain West Tournament game; + - at Maryland; # - at Duquesne; @ - at Portland; ~ - at California.

## **MISCELLANEOUS STATISTICS**

San Diego State's Record When...

	2021-22	Dutcher	SDSU	
Category	Season	Era	Streak	Note
Home	7-0	60-8	Won 16	SDSU is 34-3 in its last 37 and 43-4 in its last 47 home games
Away	1-2	27-18	Won 1	SDSU is 19-4 in its last 23 road games and 82-47 in its last 129 road games; Aztecs are 79-37 in last 116 road games vs. non-AP top 25 teams.
Neutral	2-1	18-8	Won 1	Aztecs have won 51 of the last 76 games at neutral sites (51-26); Won three of last six meetings with AP Top 25 teams
Scoring First	8-3	74-17	Won 3	SDSU is 191-51 in its last 242 games in which it has scored first. Last loss: at Michigan (12-4-21)
Opponent Scores First	2-0	32-17	Won 7	SDSU is 21-5 in its last 26 and 103-43 in its last 146 games in which the opponent has scored first
Leading at Half Trailing at Half	9-0 1-3	92-11 12-21	Won 23 Lost 2	SDSU is 61-3 in its last 64 and 155-19 in its last 174 games when ahead at half; Last loss: at Utah State (1-16-21); 128-7 in last 135 at home when leading at half SDSU is 17-32 the last 49 times trailing at the half and 43-61 since the start of '10-11
Tied at Half		1-2	Won 1	SDSU is 8-5 in last 13 games that have been tied at half
Leading with 5:00 Left Trailing with 5:00 Left	9-0 1-2	98-7 5-24	Won 25 Lost 2	Won 351 of last 363; 164-game winning streak snapped vs. Boise (2-27-16); Last loss before 164-game winning streak: at UW (1-9-10); 35-game streak snapped vs. CSU (1-2-21)  SDSU is 12-67 in its last 79: Last win: vs. Arizona State (11-18-21)
Tied with 5:00 Left	0-1	3-3	Lost 2	SDSU is 6-6 in last 12 outings
In Overtime		1-0	Won 4	SDSU is 22-2 in its last 24 in OT; Last loss: at Cincinnati (12-17-14); Won last eight OT home games
SDSU Outrebounds Opp.	9-0	75-9	Won 27	SDSU is 44-1 in its last 45, 106-16 in its last 122 and 216-35 in its last 251 games
SDSU is Outrebounded	0-3	26-24	Lost 4	SDSU is 16-9 in its last 25 and 66-54 in its last 120 games when outrebounded; Last win: vs. Utah State (3-13-21)
SDSU Commits Fewer TOs	6-1	75-13	Won 4	SDSU is 47-7 in its last 54 and 120-20 in its last 140 when committing fewer turnovers. Last loss: vs. Southern California (11-26-21)
Opp. Commits Fewer TOs	1-1	22-19	Lost 1	SDSU is 85-53 in its last 138 games when committing more turnovers; Last win: vs. UT Arlington (11-20-21)
SDSU More FT Attempts	5-1	66-7	Won 2	SDSU is 37-2 in its last 39 and 204-32 in its last 236 games in the category. Last loss: at Michigan (12-4-21)
Opp. More FT Attempts	4-2	36-22	Won 3	SDSU is 79-53 in its last 132 games in this category. Last win: vs. Colorado State (1-8-22)
SDSU Shoots Better than Opp.	9-1	90-6	Won 8	SDSU is 62-2 in last 64; 92-6 in last 98; 252-16 in last 268 with higher FG pct. Last loss: at Brigham Young (11-12-21)
Opp. Shoots Better than SDSU	1-2	15-28	Lost 2	SDSU is 49-76 since the start of '10-11 when the opponent has a higher FG pct.; Last win: vs. UT Arlington (11-20-21)
SDSU Shoots 50% or Better	1-0	38-1	Won 26	70-game win streak snapped at California (12-8-18). Won 85 straight at home when FG pct. >= 50.0 pct. (last loss: UNLV, 1-26-02)
SDSU Shoots Between 40-50% SDSU Shoots 40% or Less	6-0 3-3	49-15 19-18	Won 11 Won 1	Since March 3, 2010, SDSU is 144-33 overall and 77-10 at home SDSU is 142-26 when shooting 38.9 pct. or better (since Jan. 31, 2015); SDSU is 110-8 since Feb. 22, 2012, at home when shooting at least 38.9 pct.
3D30 3110013 40/0 01 Less	J-3	17-10	WOILI	30.0 is 142-20 which shooting 30.7 pct. of belief (since 3diff, 30.7), 30.0 is 110-0 since (eb. 22, 2012, at notice which shooting at least 30.7 pct.
Opp. Shoots 50% or Better		2-11	Lost 1	Last win: at Air Force (1-22-21)
Opp. Shoots Between 40-50%	0-2	32-18	Lost 2	Last loss: at Michigan (12-4-21); Last win: vs. Wyoming (3-11-21)
Opp. Shoots 40% or Less Opp. Shoots 35% or Less	9-1 3-0	71-5	Won 8 Won 35	SDSU is 49-2 in last 51; 280-35 in last 315 times the opponent has shot 40 pct. or less; Last loss: at Brigham Young (11-12-21)  Last loss in the category was at Colorado State (2-25-17); SDSU has won 31 straight in Viejas in this category dating back to 12-18-15 (Grand Canyon)
орр. эпоота ээлл от сеза	J-0		WOILDD	Lust loss in the curegory was at colorado state (2-25-17), 5050 has won 31 straight in Hejus in his caregory duming back to 12-10-15 (ordina carryon)
SDSU Bench Outscores Opp.	6-2	62-13	Won 2	SDSU is 41-5 in its last 46 and 189-37 in this category since the beginning of the 2010-11 season; Aztecs are 157-33 in last 190 games
Opp. Bench Outscores SDSU	4-1	42-20	Won 4	SDSU is 98-54 in this category since the beginning of the 2010-11 season
SDSU Scores Less Than 60	0-2	1-11	Lost 5	SDSU is 24-39 in its last 63 games when scoring less than 60 points; Last win: vs. San Jose State (12-8-19)
SDSU Scores At Least 60 & Less Than 7		30-15	Won 5	SDSU is 86-38 in its last 124 games. Last loss: at Brigham Young (11-12-21); SDSU has won 23 straight games when scoring at least 65 points and 56-1 since March 15, 2019
SDSU Scores Between 70-79	4-0	36-5	Won 23	SDSU is 38-5 in last 43, 125-13 in its last 138 when scoring 70-79. Last loss: vs. Fresno State (3-6-19); 43-3 at home in last 46
SDSU Scores Between 80-89		25-3	Won 18	SDSU is 46-5 in its last 51 games when scoring between 80-89 points
SDSU Scores Between 90-99 SDSU Scores 100+		13-0 1-0	Won 28 Won 27	The Aztecs have won 28 straight games and are 38-2 since 1999-2000 when scoring 90+ points  The Aztecs have won 27 straight games when reaching triple digits. SDSU is 4-0 in games where it has scored 100+ points since the 1999-2000 season.
ארסס ארסופי וויסט ארסס ארסס ארסס ארסס ארסס ארסס ארסס אר		1-0	WUII 27	The Aziers have won 27 Strugin games when reading hiple argus. 3030 is 4-0 in games where it has scored 100+ points since the 1777-2000 season.
Opp. Scores Less Than 60	7-1	58-3	Won 6	SDSU is 68-3 in its last 71 games in the category; Last loss: vs. Southern California (11-26-21)
				SDSU has won 48 straight home games when holding its opponent to 60 or fewer points; SDSU is 127-3 the last 130 home games when holding the opponent to 60 points or less
Opp. Scores Less Than 50 Opp. Scores Between 50-59	2-0 4-1	11-0 46-3	Won 15 Won 2	SDSU is 64-3 in last 67 in this category (losses: at UW, 12-7-14; vs. Wyo., 3-14-15; Little Rock, 11-21-15) SDSU is 46-3 in its last 49 games and 86-11 in last 97 games in this category; 74-2 in last 76 home games
Opp. Scores Between 60-69	2-1	31-8	Won 2	SDSU is 14-2 in last 16 games; 86-30 in the category since the start of 2010-11.
Opp. Scores Between 70-79	1-0	15-10	Lost 2	SDSU is 31-31 in its last 62 games when allowing between 70-79 points
Opp. Scores Between 80-89		1-10	Lost 4	SDSU is 3-15 since the beginning of the 2010-11 season in this category.
Opp. Scores Between 90-99		0-3	Lost 3	SDSU snapped a 24-game losing streak in the category by winning at TCU (3-3-12)
Opp. Scores 100+			Lost 9	The Aztecs are 0-3 in this category since the 1999-2000 season.
Wearing Black	2-2	35-22	Won 2	SDSU is 21-5 in last 27 and 78-53 in its last 131 in the black uniforms; Last worn at home: vs. UNLV (2-22-20)
Wearing Alternate Black (Red Writ	ting) 1-2	14-3	Won 1	Worn at San Diego, vs. Creighton, at CSU, at USU, at WYO, at Fresno State, at UNLY, at UNM, at AFA at Boise State, vs. UNLY, at NEV, at ASU, vs. SMC
Wearing Red Wearing White	7-1	2-0 64-12	Won 3 Won 4	Aztecs are 17-5 in their last 22 when wearing red since the start of 2010-11; Last worn: vs. Nevada (1-18-20)  35-3 in last 38; Last worn on the road at Fresno State (2-20-21); Last neutral: vs. Southern California (11-26-21); 15-game win streak ended vs. Utah State (3-7-20)
Wearing Retro White	7-1	3-1	Won 2	Wore vs. USD and vs. No. 2/3 Kansas in 2015-16; vs. Alabama State, Wyoming, Air Force in 2016-17; vs. Georgia and California, USU, CSU in 2017-18
Wearing Retro White Shorts		7-0	Won 7	Debuted vs. Colorado State (1-4-21)
Wearing Camouflage			Lost 1	SDSU lost to No. 9/9 Syracuse (11-11-12)
Wearing Pewter Gray Wearing Turquoise	1-0	5-0	Won 2 Won 8	Uniforms made its debut vs. USD (12-15-12); Also worn against UNLV (1-16-13), FS (2-9-13), BSU (3-13-13)  Made its debut vs. Bakersfield (11-20-14); Also vs. SD Christian (11-18-15), vs. Savannah St. (11-28-16), vs. McNeese (11-17-17), Jackson St. (11-27-18),
wearing torquoise	1-0	3-0	WUII O	Tennessee State (11-25-19), UC Irvine (11-27-20), UT Arlington (11-20-21)
On Monday		4-1	Won 3	Aztecs are 16-3 on Monday since the beginning of 2010-11. Last loss: vs. (1/1) Duke (11-19-18)
On Tuesday	2-0	18-5	Won 8	SDSU is 50-12 in its last 62 games played on Tuesday. Last loss: at Utah State (2-26-19)
On Wednesday On Thursday	2-0 2-0	20-5 15-2	Won 13 Won 6	SDSU is 35-9 in last 44 and 65-17 in its last 82 games played on Wednesday  Aztecs played just 39 Thursday games since the start of the 2010-11 season.
On Friday	1-2	12-4	Won 1	SDSU is 34-9 in its last 43 games played on the day
On Saturday	3-1	31-16	Won 2	SDSU is 85-40 in its last 125 games played on Saturday. Seven-game win streak snapped vs. UNLV (2-22-20)
On Sunday		6-1	Won 6	The Aztecs have played only 27 Sunday games since the beginning of the 2010-11 campaign (19-8)
In November	5-2	25-6	Won 1	SDSU is 59-15 in November since the beginning of the 2010-11 campaign
In December	3-1	18-7	Won 3	The Aztecs are 62-16 in their last 78 games played in December. Last loss: at Michigan (12-4-21)
In January	2-0	26-10	Won 6	SDSU is 54-17 in last 71 and 70-21 in last 91 January games
In February In March		24-5 13-6	Won 8 Lost 1	SDSU is 51-18 in its last 69 games played during the month The Aztecs are 59-23 in their last 82 March games
III MUI UI		13-0	LUSI I	THE MTIERS RIE 33-73 III HIGH INDI AT MAICH ÂRINGS