IEGO STATE BASKETB

15 NCAA Tournament Appearances (8 times in last 12 years) • Record 14-Time Mountain West Conference Champion

Contacts: Mike May, Senior Associate AD of Communications and Media Relations (e-mail: mmay@sdsu.edu) • Richard Stern, Assistant Media Relations Director (e-mail: rstern@sdsu.edu)

LIVE COVERAGE

TV/Stream: CBS

John Sadak (play-by-play) Jim Spanarkel (analyst) Kimani Morales (producer)



Aztec Radio Network: 101.5 KGB | XTRA 1360

(pregame starts at 12:30 p.m. PT) Ted Letiner (play-by-play) Jon Schaeffer (pre-half-post)





Live Stats: GoAztecs.com

SCHEDULE / RESULTS

Record: 9-3 | Home: 6-0, Away: 1-2, Neutral: 2-1 MW Record: 1-0 | Home: 0-0, Away: 1-0

Date	SDSU	Орр.	Opponent (TV/Stream)	Time/Results
<u>N.9</u>	rv/		UC RIVERSIDE (YurView)	W, 66-53
<u>N.12</u>	rv/	rv/	at Brigham Young (BYUtv)	L, 60-66
<u>N.18</u>			ARIZONA STATE (CBSSN)	W, 65-63
N.20			UT ARLINGTON (YurView)	W, 68-62
N.25			^vs. Georgetown (ESPN2)	W, 73-56
N.26		24/25	^vs. Southern California (ESPN2)	L, 43-58
N.30			LONG BEACH STATE (Stadium)	W, 72-47
D.4		24/24	at Michigan (CBS)	L, 58-72
D.8			CAL STATE FULLERTON (YurView)	W, 66-56
D.17		/rv	#vs. Saint Mary's (FloSports)	W, 63-53
D.22			UC SAN DIEGO (Stadium)	W, 78-57
D.28			SAN DIEGO CHRISTIAN (YurView)	Canceled
J.1			*at UNLV (CBS)	W, 66-55
J.5			*FRESNO STATE (FS1)	Postponed
J.8		20/19		
<u>J.12</u>			*at Wyoming (CBSSN)	8 p.m. MT
<u>J.15</u>			*at New Mexico (CBSSN)	7 p.m. MT
<u>J.18</u>			*UNLV (CBSSN)	6 p.m. PT
<u>J.22</u>			*BOISE STATE (CBSSN)	6:30 p.m. PT
J.26			*at Utah State (FS1)	
J.31			*NEW MEXICO (FS1)	7 p.m. PT
<u>F.4</u>			*at Colorado State (FS1)	7 p.m. MT
F.9			*at San Jose State (CBSSN)	8 p.m. PT
F.12			*AIR FORCE (CBSSN)	5 p.m. PT
F.15			*UTAH STATE (CBSSN)	7 p.m. PT
F.19			*at Fresno State (CBSSN)	7 p.m. PT
F.22			*at Boise State (CBSSN)	8 p.m. MT
F.25			*SAN JOSE STATE (FS1)	8 p.m. PT
M.1			*TBD (CBSSN)	7:30 p.m. PT
M.5			*at Nevada (CBSSN)	7:30 p.m. PT
M.9			+MWT First Round (MWN)	TBA
M.10			+MWT Quarterfinal (CBSSN)	TBA
<u>M.11</u>			+MWT Semifinal (CBSSN)	TBA
M.12			+MWT Championship (CBS)	TBA
			naheim, Calif.). enix, Ariz.).	

- Jerry Colangelo Classic (Phoenix, Ariz.).

+ - MW Tournament (Thomas & Mack Center, Las Veaas Nev.) Mountain West Game.

GAME 13 | MOUNTAIN WEST CONFERENCE HOME OPENER | WHITEOUT

No. 20/19 COLORADO STATE RAMS (11-0, 1-0 MW) of SAN DIEGO STATE AZTECS (9-3, 1-0 MW)

Sat., Jan. 8 • 1:10 p.m. PT (tip with a possible 5 minute slide) • Steve Fisher Court at Viejas Arena • San Diego, Calif...



SAN DIEGO STATE

Head Coach: Brian Dutcher Career Record: 105-34 (5th season) Record at San Diego State: Same Record vs. CSU: 6-1



COLORADO STATE

SERIES INFORMATION

Home (Vieias Arena)......

Away (Moby Arena) ..

Dutcher vs. CSU.

Series: San Diego State leads, 46-42

Neutral (Thomas & Mack Center)...

SDSU as Top 25 Team.....8-1 (H: 5-0, A: 2-1, N: 1-0)

vs. Top 25 CSU Team0-1 (H: 0-0, A: 0-0, N: 0-0)

MWC Era (SDSU)......San Diego State leads, 34-15

Head Coach: Niko Medved Career Record: 142-127 (9th season) Record at CSU: 63-40 (4th season) Record vs. SDSU: 1-4

. 14-26 (14-26)

.6-1 (H: 3-1, A: 3-0)

....4-2 (3-2)

OFF THE TOP (through games of Wednesday, Jan. 5)

- San Diego State, the two-time defending Mountain West Conference regular-season champion, faces No. 20/19 Colorado State, the preseason favorite to claim this season's crown, in its Mountain West Conference home opener on Saturday.
- The Aztecs learned they would face the Rams on Wednesday afternoon, after SD-SU's original opponent, Nevada, had COVID-19 issues. Colorado State's original opponent, Boise State, had a similar situation.
- Due to a pair of cancellations due to COVID-19 issues inside the opposition program, this will be just the second game in 17 days for San Diego State.
- The Aztecs enter Saturday having won 15 consecutive games against Mountain West Conference opponents (includes tournament) and 12 consecutive regular-season conference games. The 12-game league win streak is three shy of the school record of 15 started on Dec. 4, 2019 and snapped on Feb. 22, 2020.
- San Diego State has won a season-high four consecutive games overall.
- San Diego State has won 15 consecutive home games. That is the seventh-longest homecourt win streak in school history and is the 11th longest active streak nationally.
- San Diego State has won three of its last five games (3-2) against teams that were ranked in the AP Top 25 at the time of the game.
- San Diego State has won its last four home games against AP Top 25 teams. That is a school record. San Diego State has won its last 10 home games against teams that were ranked in the AP Top 25 Poll, but outside the top seven.
- Since the start of the 2017-18 campaign, San Diego State is 7-6 against AP Top 25 teams at game time (regardless of location). The Aztecs are one of just 13 programs nationally that has a winning record against AP Top 25 teams during that span (min. 13 games played). Of those 13 programs, only San Diego State and Gonzaga reside in a "non-power" conference.
- On Saturday, San Diego State's last home loss will be 371 days ago (Jan. 2, 2021), when Colorado State rallied from a 26-point deficit to claim its fourth all-time victory in Viejas (2000, 2003, 2017, 2021).
- San Diego State leads the all-time series with Colorado State, 46-42. SDSU has enjoyed an advantage of late, winning six of the last seven (6-1, under Brian Dutcher) and 29 of the last 37 (29-8).
- San Diego State has won its most recent encounter with every Mountain West Conference opponent.
- Once again this season San Diego State ranks among the nation's best in defense. The Aztecs are 12th in scoring defense (58.2), 18th in field goal percentage defense (37.8) and 31st in three-point field goal percentage defense (28.5). In addition, the Aztecs are 6th in Kenpom adjusted defensive efficiency (88.4) and 9th in effective field goal percentage (42.8).
- Last Saturday, despite playing without its second (Trey Pulliam, medical concern) and third (Lamont Butler, wrist) leading scorers, San Diego State traveled to Las Vegas and disposed of UNLV, 62-55. Remarkably, San Diego State improved to 12-1 in its last 13 road games at UNLY. Despite shooting a season low 33.8 percent from the field, the Aztecs limited UNLY to 29.7 percent field goal shooting (its lowest in 14 months) and SDSU posted a season best +13 rebound margin (55-42).
- Junior forward Keshad Johnson, who earned Mountain West Player of the Week honors on Monday, recorded the first double-double of his career with 10 points and a season-high 11 rebounds. Johnson, who has 23 points, 18 rebounds, four assists and four blocked shots in

POLLING ERROR

The last four times San Diego State has faced an AP Top 25 team at Viejas Arena, it has come away with a victory. Below is a look at those games.

(Rk) Opponent	Result
(12) Gonzaga	W, 72-70
(21) Nevada	W, 79-74
(6) Nevada	W, 65-57
(22) UCLA	W, 73-58
	(12) Gonzaga (21) Nevada (6) Nevada

BEST OF THE BEST

Below is a look at the best record since the start of the 2019-20 campaign.

Rk.	Team	W	L	Pct.
1.	Gonzaga	73	5	.936
2.	Baylor	68	6	.919
3.	San Diego State	62	10	.861
4.	Kansas	61	13	.824
5.	Houston	64	14	.821
6.	Belmont	62	14	.816
7.	Stephen F. Austin	52	12	.813
8.	Liberty	63	16	.797
9.	Southern California	59	17	.776
10	Brigham Young	56	18	757

56 18 .757

Lovola

WIN STREAK NUMBERS

Below is a look at San Diego State's numbers during its current four-game win streak.

Statistic	San Diego State	Opponent
Scoring	67.3	55.3
Field Goal Percentage	43.8	35.7
3-Point FG Percentage	43.5	30.4
Free Throws Made/Gan	ne 9.5	8.8
Rebounds	39.0	33.3
Turnovers Per Game	12.3	15.0

Since Dec. 8 (the start of SDSU's winning streak), among the 274 teams that have played at least four games, SDSU ranks 7th in points allowed per game and 9th in defensive field goal percentage.

San Diego State Aztecs: 2021-22 Record: 9-3 (H: 6-0; A: 1-2; N: 2-1) 1-0 MW 14-Time MW Champions, 13 Postseason Berths in Last 15 Years

- SDSU has won at least 19 games in 16 straight seasons SDSU has advanced to the postseason in 13 of the last 15 seasons in which a champions was crowned (2006 NCAA, 2007-09 NIT, 2010-15 NCAA, 2016 NIT, 2018 NCAA, 2021 NCAA).
- SDSU has won 60 of last 63 gms. when leading at the half.
- SDSU has won its last 61 of 63 when having a higher FG pct. SDSU is 8th nationally in winning percentage (.755) since the

beginning of the 2009-10 season.

- Since its founding in 1999, no men's basketball program has won more Mountain West championships (regular-season and tournament) than San Diego State's 14.
- Since 2006, SDSU's 12 appearances in its conference championship game are the second most in Division I.
- SDSU's 17 MW wins in 2019-20 are the most in MW history.

Vachad Jahusan		PPG	RPG	APG	FG	3FG	FT
Keshad Johnson	2021-22	6.7	4.8	1.2	.542	1-12	.556
(KEY-shawd)	MW	10.0	11.0	0.0	4-8	0-2	2-3
Forward, 6-7, 210, Jr2L	Career Hi	ghs: Pts	: 15 , vs.	Wyoming	g (1-30-2	1) <u>Rebs:</u>	13, vs.
Oakland, Calif. (San Leandro HS)	San Jose St						

3FG FG

Reigning MW Player of the Week (Jan. 3)...Has started all 12 games this season, after 42 games coming off the bench... Plays his game above the rim... Had CH 15 pts. vs. Wyo. (1-30-21), 13 rebs. vs. SJSU (2-8-21) & 4 assts. vs. UCSD (12-22-21)... In his last 10 games is shooting .569 (29-of-51) to avg. 7.3 pts w/ 4.9 boards & 1.4 assists... Rebs. have jumped from 3.6 in the last two yrs. to 4.8 this year... Played in 54 career gms. (46-8).

Adam Seiko

(SAY-coe) Guard, 6-3, 210 Sr.-3L Boston, Mass. (Sierra Canyon HS (Calif.))

PPG RPG APG FG 3FG FT 2021-22 5.9 2.6 1.0 .435 .429 4-5 MW 40 7.0 30 1-2 0-1 2-2 Career Highs: Pts: 14, at Air Force (1-22-21) | Rebs: 5, 3x last vs. Boise State (2-25-21) | Asts: 5, 2x last vs. SJSU (2-8-21)

Competed for the Ugandan NT in AfroBasket 2021 this summer & avg 13.0 pts, 3.4 rebs, 2.5 assts.... 41 trevs in his last 32 RS ams... 19 career ams. w/multiple trevs (16-3)... Made 10 straight 3s from CSUF (12-8) to UCSD (12-22) ... Made a CH six FTs in comeback win vs. Pepperdine (12-6-20)... Only 53 TOs in 1,564 career mins. (1 TO every 29.5 minutes)... 77.6 pct. of career FGs are threes (76-of-98)... Has a career 1.56:1 A/TO ratio.

Matt Bradley

Guard, 6-4, 220, Sr.-TR San Bernardino, Calif. (Wasatch Academy/Cal)

Bryan, Texas (Consolidated HS /Navarro College)

PPG RPG ΔPG FG 2021-22 405 277 792 149 48 2.3 17.0 7.0 0-0 5-18 2-7 Career Highs: Pts: 29, vs. Colorado (2-13-21) | Rebs: 10, 3x, last at Ariz. St. (1-28-21) | Asts: 6, 4x, last vs. UC San Diego (12-22-21)

On Wooden, Naismith & Jerry West Award Watch Lists... MW Preseason Newcomer of the <u>Year</u>... Scored in double figures in 31 of his last 34 games... 1,451 pts. in 96 career gms (1-of 12 players nationally to score at least 1,290 pts in the previous 3 yrs)... In 2020-21, <u>was 1-of-5 plrs in DI to avg 18.0 ppg, while shooting at least .455 overall, .364 from</u> distance, a minimum of .821 from the line, and grabbing 4.6 rebounds per game.

Trey Pulliam

(pull-EE-yum) Guard, 6-3, 180, Sr.-2L

2021-22 10.6 3.1 3.9 .410 .385 .690 0.0 0.0 0.0 Career Highs: Pts: 18, 3x, vs. Boise State (2-25-21) | Rebs: 7, vs CS Fullerton (12-8-21) | <u>Asts:</u> 8, 2x, last vs. Georgetown (11-25-21)

PPG RPG APG

2020-21 HM All-MW... Has a major college record of 60-10 in his two+ years as an Aztec. Has 13 double-digit scoring efforts in last 21 games after posting 2 in his first 49 games. Last 22 gms. : 10.5 ppg, 3.0 rpg, 4.0 apg, 1.8 spg... Hit GW runner as time expired to lift SDSU past Nev (1-9-21)... First SDSU GW shot at the buzzer since Jamaal Franklin (3-8-12)... Only player in DI w/ at least 61 wins and 202 assists since the start of 2019-20

Lamont Butler

Guard, 6-2, 200, So.-1L Moreno Valley, Calif. (Riverside Poly HS) 2021-22 9.7 2.1 2.0 .458 8-17 16-22 0.0 0.0 0.0 MW Career Highs: Pts: 16, vs. Georgetown (11-25-21) | Rebs: 5 2x, last vs. San Jose State (2-10-21) | Asts: 6, vs. Wyoming (1-28-21)

CH 16 points vs. Georgetown (11-25)... No double-digit scoring gms. in first 12 gms; 7 in last 20 (7.1 ppg) last season... 41 assists in last 19 ams... Scored in 22 of last 23 ams... Scored 13 points, CH five steals and played 25 minutes in game at USU (1-16-21)... Only SDSU player in the last 25 seasons to post a 13-5 game off the bench... 1st Aztec in the last 26 yrs w/ a perfect shooting night (6-of-6 FG & 3-of-3 3FG vs. Georgetown) w/ those minimums.

Keith Dinwiddie Jr.

Guard. 6-0. 185. So.-SQ Los Angeles, Calif. (Fairfax Senior HS)

RPG APG 2021-22 298 3.1 10 0.5 267 3-4 2020-21 1.0 2.0 2.0 0-5 0-3 1-2 Career Highs: Pts: 13, at Air Force (1-22-21) | Rebs: 2, 3x last vs. Saint Mary's (12-17-21) | Asts: 2, at Air Force (1-22-21)

Among all DI players, his 30.7 pts./40 min. was 5th (min. 40 mins.) in 2020-21... Has a 3 in 10-of-19 appearances & multiple 3s in 5 of those 10... 7 of-12 gms w/ double digit minutes this year compared to 2-of-7 last year. A class of 2020's top-50 shooting guards nationally (#47) by Rivals.com... As a senior earned co-POY for both the All-City Open Division & All-CIF LA City Section... As a junior, led team to LA City Section Open Div. title.

Demarshay Johnson Jr.

Forward, 6-9, 210, Fr.-HL Richmond, Calif. (Salesian College Prep)

RPG APG FG 3FG 2021-22 Career Highs: Pts: - | Rebs: - | Asts:

A three-star recruit according to Rivals and 247Sports, who also had him rated as the No. 27 center in the nation... Went 101-12 in high school, including a 37-0 mark in Tri-County Athletic League (TCAL) play... Won three TCAL championships and back-to-back (2017-18 & 2018-19) CIF North Coast Section Division III titles... As a sophomore earned honorable mention All-TCAL distinction as Salesian went 31-1, including 10-0 in league play.

Cade Alger

(AL-jer like Alger Hiss) Forward, 6-9, 190, So-SQ Ripon, Calif. (Ripon Christian HS/Seattle U)

RPG APG 3FG FG 2021-22 0.0 0.0 0.0 0-3 0-2 MW 0.0 0.0 0.0 Career Highs: Pts: 6, vs. Wyoming (1-30-21) | Rebs: 2, at Air Force (1-24-21) | Asts:

Had 13 pts. in last 6 gms of 2021-22 ... Scored his first career points on a dunk and subsequent free throw at Air Force (1-22-21)... Non-scholarship forward who spent 2019-20 as a redshirt at Seattle U... As a HS sr. avgd. 18.0 pts, 13.2 rebs & 3.0 assists & finished with more than 1,000-career points... Named a first-team Front Row Preps All-Region and CalHiSports.com All-State performer as well as D5 Scholar AoY following sr. campaign.

Chad Baker-Mazara

Guard. 6-7. 190. So.-TR Santo Domingo, D.R. (SPIRE Academy/Duquesne)

APG FG 3FG FT **PPG** RPG 2021-22 12-13 4.4 1.8 0.5 .375 5-16 11.0 5.0 0.0 5-6 1-1 Career Highs: Pts: 23, at Fordham (1-27-21) | Rebs: 6, 2x, last vs UC Riverside (11-9-21) | Asts: 2, 3x, last vs. UC San Diego (12-22-21)

FG

Matched CH w/6 rebs vs. UCR (11-9-21) & two assists vs UCSD (12-22-21)... Last season was 1-of-15 players nationally to avg. 15.6 pts, 4.7 rebs, 1.9 assists, 1.6 steals and 1.4 blocks per 40 minutes played, 1-of-4 to return this season and the only underclassman... 1-of-2 players in 2020-21 to go at least 5-of-5 from distance, dish out at least five assists and nab at least three steals in a game (vs. Rhode Island - 1-20-21).

Tahirou Diabate

(tuh-HERO dee-ah-BOT-aye) Forward, 6-9, 225, Sr.-TR Bamako, Mali (Teikyo Nagaoka HS/Portland)

2021-22 2.3 0.0 6-20 1.9 0-1 0.0 4.0 0.0 0-4 Career Highs: Pts: 29, at Pepperdine (1-25-20) | Rebs: 11 vs. Santa Clara (2-15-18) | Asts: 2, 2x, last vs. Pacific (1-16-20)

RPG ΔPG

PPG

Has appeared in the scoring column in 93-of-101 career games and 72 of the last 76 games in which he's played... 1-of-4 active players who in a min. of 100 games has shot 54.3 percent from the field, 37.5 percent from the bonus distance and grabbed at least 400 rebs... His .543 career FG% is the second highest on the team among players who have multiple DI seasons... Did not compete in 2020-21 after opting out of the season.

Joshua Tomaić

(toe-MY-itch) Forward, 6-9, 230, Sr.-1L Lanzarote, Spain (Canarias Academy/Maryland)

2021-22 2.3 1.7 0.4 9-24 4-14 6-11 MW 0.0 0.0 0.0 Career Highs: Pts: 12, vs. San Jose State (2-8-21) | Rebs: 8 vs. Catholic Univ. (12-12-17) | Asts: 3, vs. UC Irvine (11-27-20)

SH 9 pts., 4 rebs. vs. UTA (11/20)... Last 14 gms. of 2020-21: 5.1 ppg, 26-of-45 FGs (57.7 pct.)... Had more points (128) and rebs. (93) last season than the three previous combined 83 & 71, respectivley... Had 17 assists last season (zero in 71 minutes in 2019-20)... Career 52.3 pct. FG shooter... Has played in 42 straight gms. (40 for SDSU), after playing in 60 of his first 95 ams. at Maryland.

Nathan Mensah (MEN-suh) Forward, 6-10, 230, Sr.-3L Labadi, Accra, Ghana (Findlay Prep (Nev.))

2021-22 8.4 8 2 0.8 464 1-3 500 MW 10.0 7.0 1.0 3-14 4-8 Career Highs: Pts: 19, vs. UC San Diego (12-22-21) | Rebs: 15, at Arizona St. (12-10-20) | Asts: 4, vs. San Jose St. (3-2-19)

APG

APG

Has a block in CH 19 strt. gms (39 total blocks)... No. 3 on SDSU career blocks list (130).. Has won 57 of 72 career starts (.792)... When he shoots at least .500, SDSU is 44-11 (.800)... 2020-21 HM All-MW & All-Defensive Team... Recorded 5th double-double with CH 18 pts., 13 rebs. & CH 6 blks. vs. SMC (12-22-20)... Only SDSU player in last 25 <u>seasons to have a game with 18-13-6 in those categories</u>... Multiple blocks in last 9 games.

Aguek Arop Forward, 6-6, 220, Sr.-3L (ah-GWUK ah-ROPE)

Omaha, Neb. (Omaha South HS)

2021-22 3.9 3.6 0.2 .469 90 8.0 0.0 4-8 Career Highs: Pts: 14, at Air Force (1-22-21) | Rebs: 7, vs. UC Irvine (11-27-20) | Asts: 3, 4x, last vs. Pepperdine (12-6-20)

Last 6 gms. played: 27 pts. (4.5 ppg), 11-26 (.423) FGs, 24 rebs (10 off.) in 81 mins.. Has more or equal offensive to defensive boards in 55 of 82 career gms... Last season, averaged 12.0 pts. and 6.6 rebs. per 40 minutes played... 71-of-126 rebs since 2019-20 are on off. glass... Avg. 4.3 offensive rebounds per 40 minutes last season... Multiple offensive rebounds in 14 of the last 29 games he has played... Has a 7-foot wingspan.

5th year Head Coach / 105-34 • 23rd season at SDSU / 33rd seasons overall

Only first year coach in the country to guide his team to the NCAA Tournament in 2017-18 season

2-5 3-9

0-1 1-3

- At least 21 victories in each of his first 4 seasons as HC. A member of all of SDSU's record 14 MW championships
- Helped Michigan to 3 NCAA national championship game
- appearances including the program's first national title in 1989.
 - His teams are 88-6 when owning a higher FG pct.
 - His teams are 68-5 when the opponent shoots 40 pct. or less from the floor.
- His teams are 60-8 at home & 33-3 in its last 36 hm games.

SCH	EDULE/RESULTS		
Date	Opponent (Television/Strea	m)	Note
<u>N.3</u>	ST. KATHERINE (exhibition)	W, 65-44	» SDSU is 3-0 vs. the Firebirds and have won 28 consecutive exhibition contest
N.9	UC RIVERSIDE (YurView)	W, 66-53	» San Diego State is 12-0 all-time; 8-0 in four matchups in Viejas and have an average margin of victory of 21.3 points in those games
<u>N.12</u>	at Brigham Young (BYUtv)	L, 60-66	» The Aztecs defeated the Cougars 76-71 in its previous game in Provo (11/9/19), but after this loss are just 4-30 all time at BYU
N.18	ARIZONA STATE (CBSSN)	W, 65-63	» ASU leads the series 18-12, incl. 2-1 in the last thre3e in Viejas; the Aztecs won at ASU last season (80-68) when the Sun Devils were ranked No. 23
N.20	UT ARLINGTON (YurView)	W, 68-62	» This was the first meeting between these programs; SDSU is 3-3 at home against Sun Belt Conference teams
N.25	^vs. Georgetown (ESPN2)	W, 73-56	» San Diego State has evened the series, 1-1, and has won six straight vs. Big East opponents
N.26	^vs. (24/25) Southern Calif. (ESP	N2) L, 43-58	» USC leads the series 11-3, and snapped SDSU's two game winning streak against the Trojans
N.30	LONG BEACH STATE (Stadium)	W, 72-47	» The Aztecs have won 15 of the last 16 matchups, including the last seven straight; Overall SDSU has a 39-22 advantage in the all-time series
<u>D.4</u>	at (24/24) Michigan (CBS)	L, 58-72	» The Aztecs are 0-1 against Michigan; Coach Dutcher recruited Coach Howard to Michigan & was on the bench for the team's 1989 national title
D.8	CAL STATE FULLERTON (YurView)	W, 66-56	» San Diego State is 22-10 all-time against Cal State Fullerton; On its home floor, SDSU is 13-4 against the Titans
D.17	#vs. Saint Mary's (FloSports)	W, 63-53	» The Aztecs have won 7 of the 13 all-time meetings & improve to 2-2 on a neutral court following back-to-back win in the last two seasons
D.22	UC SAN DIEGO (Stadium)	W, 78-57	» SDSU improves 12-0 in the all-time series (all games played on the Aztecs home court); SDSU leads the series 1-0 as Division I opponents
D.28	SAN DIEGO CHRISTIAN (YurView)	Canceled	» Aztecs are 9-0 vs. San Diego Christian; SDSU has outscored SDCC 762-to-448 in the series, an average of 84.6-to-54.2 points per game.
<u>J.1</u>	*at UNLV (CBS)	W, 62-55	» Aztecs are 18-2 in last 20 vs. UNLV (any location); SDSU 12-1 in its last 13 games vs. UNLV at Thomas & Mack Center
<u>J.5</u>	*FRESNO STATE (FS1)	Postponed	» San Diego State snapped a three game slide at home to Fresno State in 2019-20, but is 7-3 in last 10 contests vs. the Bulldogs at Viejas
J.8	*(20/19) COLORADO STATE (CBS)	1 p.m. PT	» SDSU has won six of the last seven meetings; 18-4 vs. Colorado State all-time in Viejas Arena
<u>J.12</u>	*at Wyoming (CBSSN)	8 p.m. MT	» Will be the Aztecs' second game in Laramie since Dec. 27, 2017; 9-1 in last ten games vs. Cowboys regardless of location
<u>J.15</u>	*at New Mexico (CBSSN)	7 p.m. MT	» The 28-point win (85-57 on 1-29-20) in its last game at New Mexico is SDSU's largest in The Pit in 42 all-time games (12-30 record at UNM)
<u>J.18</u>	*UNLV (CBSSN)	6 p.m. PT	» SDSU had gone 342 days without a loss & had a 26-game win streak snapped the last time UNLV was in Viejas (2-22-20). SDSU is 6-1 in the last 7 in VA
J.22	*BOISE STATE (CBSSN)	6:30 p.m. PT	» San Diego State is 7-2 all-time at home against the Broncos & has won the last five in a row at Viejas Arena
<u>J.26</u>	*at Utah State (FS1)	9 p.m. MT	» SDSU is 4-3 at USU in the MW era & last season handed SDSU back-to-back losses for the first time in 48 games (March 6 & 9, 2019)
<u>J.31</u>	*NEW MEXICO (FS1)	7 p.m. PT	» The Aztecs 25.5 average margin of victory in 2019-20 is largest by any UNM opponent in at least 25 years; 6-1 in last seven vs. UNM at home
F.4	*at Colorado State (FS1)	7 p.m. MT	» SDSU is 11-4 in its last 15 at CSU. The last two times CSU lost by double digits in Moby Arena, it has been at the hands of the Aztecs
<u>F.9</u>	*at San Jose State (CBSSN)	8 p.m. PT	» San Diego State's first game in San Jose since 2-2-19; Aztecs are 12-1 in the last 13 vs. SJSU including 5-1 on the Spartans court
F.12	*AIR FORCE (CBSSN)	5 p.m. PT	» SDSU is 33-6 vs. Air Force in games played in San Diego; Aztecs are 14-0 in Viejas against the Falcons since the 2005 season
F.15	*UTAH STATE (CBSSN)	7 p.m. PT	» Aztecs overcame 10-pt. 2nd half deficit on 2-1-20; SDSU is 7-0 vs. Utah State at home since Aggies joined the league in '13-14
<u>F.19</u>	*at Fresno State (CBSSN)	7 p.m. PT	» Dating back to 1941, SDSU is 24-33 in Fresno, but in the 12 games since the Save Mart Center opened the Aztecs are 8-4
F.22	*at Boise State (CBSSN)	8 p.m. MT	» SDSU broke a three-game winless streak in Boise on 2-16-20, its last trip to at ExtraMile Arena, and is 4-5 all-time in Boise
F.25	*SAN JOSE STATE (FS1)	8 p.m. PT	» The Aztecs are 30-8 all-time vs. SJSU at home and 12-1 in their last 13, including nine in a row
M.1	*TBD (CBSSN)	7:30 p.m. PT	»
M.5	*at Nevada (CBSSN)	7:30 p.m. PT	» In its last appearance in Reno (W, 83-76 on 2-29-20), SDSU snapped UNR's 20-game home MW winning streak; Aztecs are 6-5 all-time in Reno
Mounta	iin West Championship (Thoma	s & Mack Center	; Las Vegas, Nev.)
<u>M.9</u>	First Round (MWN) » The Azte	cs will be in search	of their seventh Mountain West tournament championship.
<u>M.10</u>	Quarterfinal (CBSSN) » San Dieg	o State has won tou	rney titles in 2002, 2006, 2010, 2011, 2018, and 2021.
<u>M.11</u>	Semifinal (CBSSN) » SDSU is 3	37-16 all-time at th	e MW Championship, representing the best overall record in league history.

- M.12 Championship (CBS) » San Diego State has won a Mountain West-high 14 conference crowns (regular season, tournament).
- ^ Payom Wooden Legacy, Anaheim Arena, Anaheim, Calif.; # Jerry Colangelo Classic, Footprint Center, Phoenix, Ariz.; * Mountain West game. All times are local to the site. Games and times are subject to change.

his last two games, has scored in double figures in consecutive games for the first time in his 54-game career.

- Senior forward Matt Bradley scored a game-high 17 points and added seven rebounds and two steals in the victory. SDSU's leading scorer
 this season reached double figures for a team-high 10th time this season and the 81st time in his career. He has scored 10 or more points
 in six consecutive games.
- Senior forward Nathan Mensah had 10 points, seven rebounds and matched a season-high with four blocked shots. <u>Defensively, according</u>
 to Synergy Sports, Mensah did not allow a point with his defensive assignment going 0-for-6 from the field in 28:43 of action.
- With two starting guards out, senior guard Adam Seiko stepped up and played the best game of his career to date. He was in the game for 38:06. Not only was it a career-high, but it was the most minutes played by an Aztec in a game this season. In addition to four points and seven rebounds, he dished out a team-high three assists. It marked the first time in his 98-game career that he has led the team in assists.
- Senior forward Aguek Arop had nine points, eight rebounds and four steals in 22 minutes of action. He matched his season-high for points and set career-bests for rebounds and steals (tied).
- San Diego State hopes to get sophomore guard Lamont Butler back Saturday. He has missed the last five games with a wrist injury. Butler,
 who had 11 points, three assists and three steals in the Long Beach State, prior to exiting the game with the injury, is averaging 9.7 points
 (3rd on the team), 2.1 rebounds and 2.0 assists.
- Senior guard Trey Pulliam missed last Saturday's game against the Rebels due to a "medical concern" is probable for Saturday. He has been
 sensational this season, averaging 10.6 points, 3.9 rebounds, 3.1 rebounds while logging 33.1 minutes per game.
- Brian Dutcher is in his fifth season as San Diego State's head coach and his 23rd season on the Aztec sidelines. In his four plus seasons
 as head coach, he has led the Aztecs to four conference titles, a 105-34 overall record and has already been named the national coach of
 the year and twice named Mountain West Conference Coach of the Year. Among first time head coaches who started in the 2017-18 season,
 Dutcher's 105 wins are the most and he is the only head coach in the group to reach triple-digit victories.

MEDIA RELATIONS

MEDIA RELATIONS OFFICE

Fowler Athletics Center 5302 55th Street, Suite 3014 San Diego, CA 92182 Office: 619.594.5547 Fax: 619.582.6541

MIKE MAY

Senior Associate A.D. of Communications and Media Relations

Coaching Staff Interviews E-Mail: mmay@sdsu.edu Office: 619.594.5547 Cell: 619.957.8372

RICHARD STERN

Assistant Media Relations Director

Student-Athlete Interviews E-Mail: rstern@sdsu.edu Office: 619.594.5548 Cell: 408.318.8111

SERIES VS. COLORADO STATE

	OLORADO STATE		
	o State leads, 46-42		14/10 4
Home (Viejas A	rena)	28-	14 (18-4)
Noutral (Thom	rena) as & Mack)	14-2	.0 (14-20) Δ_2 (3_2)
SDSII as Ton 2	5 Team 8-1 (H	· 5-0 Δ· 2-	.1 N·1-0)
vs. Top 25 CSU	Team 0-1 (H	: 0-0, A: 0-	1, N: 0-0)
MWC Era	San Dieg	go State lea	ıds, 34-15
Dutcher vs. CS	U	<u>6-1 (H: 3</u>	-1, A: 3-0)
Date SD CS	Location		Score
D.30.61	San Diego (PG) (57-72
J.13.79	*Fort Collins	L	76-82
F.9.79 J.3.80	*San Diego (SA) *San Diego (SA)	W W	90-83 86-71
F.2.80	*Fort Collins	VV L	66-68
J.5.81	*San Diego (SA)	W	78-66
F.5.81	*Fort Collins	W	53-51
J.23.82	*Fort Collins	W	57-50
M.4.82	*San Diego (SA)	W	68-62
J.27.83	*San Diego (PG)	W	59-45
F.28.83	*Fort Collins	<u>L</u>	55-70
F.4.84	*Fort Collins	L	63-68
F.29.84 F.7.85	*San Diego (PG) *San Diego (SA)	L_ W	59-61 75-72
F.23.85	*Fort Collins	L	72-78
J.4.86	*San Diego (SA)	W	72-56
J.30.86	*Fort Collins	L	72-75
J.10.87	*Fort Collins	L	79-84
<u>F.5.87</u>	*San Diego (SA)	L	62-64
J.22.88	*Fort Collins	Ļ	54-78
M.3.88	*San Diego (SA)	L_ W	59-76
J.5.89 F.2.89	*San Diego (SA) *Fort Collins	W L	62-57 47-67
F.18.90	*San Diego (SA)	L	57-64
M.3.90	*Fort Collins	į	45-62
J.12.91	*Fort Collins	Ī	51-61
<u>F.14.91</u>	*San Diego (SA)	L	50-67
J.30.92	*Fort Collins	. L	63-76
F.22.92	*San Diego (SA)		66-74
J.9.93	*Fort Collins (d)	(-1) L	67-82
<u>F.27.93</u> J.8.94	*San Diego (PG) *San Diego (PG)	(d) <u>L</u> L	78-79 60-74
F.24.94	*Fort Collins	į	83-98
J.4.95	*Fort Collins	Ī	64-80
M.4.95	*San Diego (PG)	W	75-58
J.2.96	*San Diego (SA)	W	87-67
<u>F.29.96</u>	*Fort Collins	L	74-87
J.18.97	*San Diego (PG)	ot-L	90-93
<u>F.13.97</u>	*Fort Collins	<u>L</u>	74-87
J.27.00 <u>F.12.00</u>	*Fort Collins *San Diego (CA)	L	67-75 46-74
F.5.01	*Fort Collins	L	56-77
M.3.01	*San Diego (CA)	W	78-73
J.19.02	*San Diego (CA)	W	81-69
F.16.02	*Fort Collins	W	75-63
F.1.03	*San Diego (CA)	L	69-72
M.3.03	*Fort Collins	L	89-102
J.24.04	*Fort Collins	2ot-L	82-92
F.23.04	*San Diego (CA)	W	72-64
J.24.05 <u>F.19.05</u>	*San Diego (CA) *Fort Collins	W ot-L	84-77 88-93
J.4.06	*San Diego (CA)	UI-L	83-75
F.4.06	*Fort Collins	W	85-81
M.9.06	^N-Denver (QF)	W	64-52
J.13.07	*San Diego (CA)	(d) W	81-76

IT STARTS WITH DEFENSE

The Aztecs' calling card is defense. Entering the Colorado State game...

- San Diego State is No. 8 in adjusted defensive efficiency according to KenPom.
- San Diego State is No. 10 in effective field goal percentage defense according to KenPom.
- San Diego State is No. 13 in 2-point percentage defense according to KenPom.
- San Diego State is No. 27 in 3-point percentage defense according to KenPom.
- San Diego State is ranked 13th in scoring defense (58.2 ppg), has held its opponents to 60 or fewer points 8 times and has allowed
 more than 66 points just once this season.
- San Diego State ranks 30th in the nation and No. 3 the Mountain West in 3-point field goal defense (.285) and held Long Beach State (11/30) without a three on 11 attempts.
- San Diego State's .378 field goal percentage defense is 17th in the nation & leads the Mountain West.
- San Diego State ranks 38th nationally & 2nd in the Mountain West in blocked shots per game (5.0).
- San Diego State's 60 total blocked shots are 60th in the nation & the third most in the Mountain West.

KESHAD JOHNSON NAMED MOUNTAIN WEST PLAYER OF THE WEEK

SAN DIEGO — San Diego State's Keshad Johnson has been named the Mountain West Conference's Player of the Week for the week ending on Jan. 2. The announcement was made from the league office in Colorado Springs, Colo., on Monday morning.

In winning its conference opener on Saturday, 62-55 over UNLV at Thomas & Mack Center in Las Vegas, he scored 10 points, grabbed 11 rebounds and had a block to help improve the Aztecs record to 9-3 on the year and 1-0 in league games.

Johnson's 11 boards led the team and are a season high, and his three offensive rebounds matches his season best. The three offensive boards, all pulled down in the first half, were turned into seven of the Aztecs 16 second chance points in the game.

Four of those 16 points were scored by the Oakland, Calif., native himself. His first two offensive rebounds led to both the Aztecs first bucket of the game, a Matt Bradley 3-pointer, and a Johnson putback with 1:01 to play in the first half to push SDSU's advantage to six points. 35-29.

The first of Johnson's 10 points came on a pair of free throws w/ 5:14 left in the first half and tied the game at 25-25. From there San Diego State trailed just once more in the game. In the contest, he shot .500 from the floor (4-of-8), knocked down 2-of-3 from the line, and committed just one turnover in 30 minutes of game action.

Johnson predominantly covered UNLV's Bryce Hamilton when he was on the floor and held the 44.0 percent shooter to just 31.5 percent and more than three points below his season average of 18.6 points per outing. For the game, the Aztecs limited the Runnin' Rebels to just 29.7 percent shooting, a season-low for UNLV which came into the game hitting 42.6 percent from the floor.

This is the first Mountain West weekly award of the season for an Aztec this season, and the first of Johnson's career.

STREAKS ON THE LINE FOR THE AZTECS ON SATURDAY

When the Aztecs play Colorado State on Saturday here are the streaks that are on the line for SDSU:

- 15-game winning streak in games against Mountain West opponents.
- 15-game home winning streak (last loss: 67-70 vs. Colorado State on Jan. 2, 2021)
- 12-game regular-season winning streak against Mountain West opposition.
- 4-game overall winning streak
- 4-game winning streak in games played in the Pacific Time Zone.

KEYS TO VICTORY

San Diego State is 8-0 this season when leading at the half. (SDSU is 154-19 (.890) in the last 173)

San Diego State is 8-0 this season when leading with five minutes to play. (SDSU is 350-12 (.967) in the last 362)

San Diego State 7-3 this season when scoring first. (SDSU is 190-51. (.788) in the last 241)

San Diego State is 8-0 this season when it has outrebounded its opponent. (SDSU is 215-35 (.860) in the last 250)

San Diego State is 8-1 this season when it shoots a higher field goal percentage. (SDSU is 251-16 (.944) in the last 266)

San Diego State is 9-1 this season when it limits its opponent to a 40% or lower shooting percentage. (SDSU is 280-35 (.889) in the last 315)

San Diego State is 6-1 this season when it holds its opponent to under 60 points. (SDSU is 67-3 (.957) in the last 70)

San Diego State is 5-1 this season when it commits fewer turnovers than its opponent. (SDSU is 119-20 (.856) in the last 139)

San Diego State is 6-0 this season in home games and has won 15 straight. (SDSU is 42-4 (.913) in its last 46)

AZTECS DON'T MISS A BEAT WITH DUTCHER

Brian Dutcher has been on The Mesa for 23 seasons, 18 of them as the top man on San Diego State Hall of Fame Head Coach Steve Fisher's bench. In that time, he experienced 384 victories, 10 Mountain West titles and helped the Aztecs to 13 postseason tournaments, including 10 NCAA appearances and a pair of Sweet 16 berths (2011, 2014).

- Since his ascension to the top job prior to the 2017-18 season, he has captured four Mountain West crowns and guided his team to the championship game in the league tournament each year.
- In his inaugural campaign, in 2017-18, he was the only first-year Division I head coach to guide his team to the NCAA Tournament.
- He is the only head coach in program history to win at least 20 games in each of his first four seasons.
- His 96 wins in his first four seasons are a program record for victories in a coach's first four campaigns.
- His 105 wins to date are the most of any first-time head coach who started at his current institution at the start of the 2017-18 season, and he is the only one in that group who has reached triple digit wins.

MOUNTAIN WEST OPENERS

Facing its 2021-22 Mountain West Conference opener in Las Vegas last Saturday, here is some San Diego State Mountain West opener info:

- In its 23 openers to Mountain West play, the Aztecs have a 15-8 record.
- San Diego State is 8-3 when its league opener is on the road.
- San Diego State head coach Brian Dutcher is 2-3 in league openers, with four of those five games being played on the road.
- San Diego State and UNLV have played twice in a league opener, in 2011-12 in Viejas Arena and this season at the Thomas & Mack Center
 with both games resulting in an Aztecs victory.

MOUNTAIN WEST HOME OPENERS

With its 2021-22 Mountain West Conference home opener on Saturday, here is some San Diego State Mountain West home opener info:

- In its 22 home openers to Mountain West play, the Aztecs have a 16-6 record.
- San Diego State is 11-1 in its first Mountain West home game when that game is not its first league game in a season.
- San Diego State head coach Brian Dutcher is 3-1 in legage home openers, with his only loss being a 67-70 defeat on Jan. 2, 2021.
- San Diego State and Colorado State have played four times in the Aztecs league home opener and SDSU is 3-1 in those games, 81-69 on Jan. 19, 2002, 83-75 on Jan. 4, 2006, 79-72 in overtime on Jan. 12, 2013 & 67-70 on Jan. 2, 2021.

CALIFORNIA DREAMIN' FOR SDSU...CALIFORNIA NIGHTMARE FOR IN-STATE OPPONENTS

- San Diego State opened the 2021-22 season defeating in-state foe in UC Riverside and played six of its 11 non-conference games against California opponents, going 5-1 in those contests.
- Since the start of the Coach Dutcher/Fisher era (1999-2000), the Aztecs are 120-34 (.779) against 24 of the other 25 current Division I schools in California (SDSU has not played Cal Baptist), and have a winning record against all but four of those 24 opponents.
- In the last 92 home games against those same 24 opponents, and starting in 1999-2000, San Diego State is 81-11 (.880).
- In program history against the 24 schools, the Aztecs are 454-324 (.584) overall.

SWEET HOME CALIFORNIA

In the first 12 games of the campaign, from UC Riverside (11/9) to UC San Diego (12/22), the Aztecs played eight contests in the state of California. Here is how important that is:

- Since the start of the 2010-11 season, San Diego State is 191-34 (.849) in games played in the state of California.
- Since the start of the 2010-11 season, San Diego State is 162-22 (.880) in games played in Viejas Arena.

HOME COURT ADVANTAGE

San Diego State has advanced to the NCAA tournament eight of the last 11 seasons in which a national championship has been crowned, and has an NIT national semifinalist appearance during that span as well. One reason for the success is that Viejas Arena is a very tough place for opponents. Since the start of the 2009-10 campaign, San Diego State has the ninth-highest winning percentage in the country, amassing a 175-23 home record, winning 88.4 percent of its home games during that span.

With the 2021-22 season underway, here are a few of the categories to keep an eye on:

- In its last 203 home games, San Diego State has compiled a 180-23 (.887) mark, including a 136-42 (.764) record against conference competition at Viejas Arena.
- Since the start of the 2012-13 campaign, the Aztecs are 131-19 (.873) at home, including a 71-10 (.877) record in conference home
 contests during that stretch.
- The Aztecs are 60-7 (.896) in their last 67 non-conference home games.

MORE HOME COOKING

- Following the UC San Diego victory on Dec. 22, San Diego State is 33-3 (.917) at home in its last 36 games, with an average scoring margin
 of +14.9 points. Of the 36 home games, 25 were decided in the Aztecs' favor by at least nine points.
- The Aztecs are 31-3 (.912) in their 34 Mountain West Conference home games since Jan. 24, 2018.
- San Diego State is 40-4 (.909) in its last 44 home games dating back to Jan. 1, 2019.
- The Aztecs 11-game non-conference home court win streak, snapped on Dec. 18, 2020, by Brigham Young, is the seventh-longest in school
 history and longest since a 13-game win streak from Dec. 16, 2000 to Nov. 23, 2002.

ROAD (AND NEUTRAL) WARRIORS

With San Diego State playing its sixth road/neutral contest of the season, at UNLV on Saturday, here are some road and neutral site facts about SDSU:

- Since the start of the 2009-10 season, San Diego State's 89-54 (.622) record in road games is the eighth best in the nation.
- Since the start of the 2009-10 season, San Diego State's 142-80 (.640) record in road/neutral games is the eighth best in the nation.
- In 2019-20, the Aztecs' 16 road/neutral road wins were the most in the nation.

LAST TIME OUT

San Diego State 62, UNLV 55

Jan. 1, 2022 | Thomas & Mack Center | Las Vegas, Nev. | Attn: 5,082

LAS VEGAS - Matt Bradley had 17 points and seven rebounds and Keshad Johnson recorded his first career double double, 10 points and 11 rebounds, to carry San Diego State to a 62-55 win over UNLV on Saturday in each program's Mountain West Conference opener. The victory was San Diego State's 15th-straight against Mountain West Conference opponents and its 12th win against UNLV in Thomas & Mack Center in its last 13 tries.

San Diego State (9-3, 1-0) earned its fourth consecutive victory. Chad Baker added 11 points. Nathan Mensah had 10 points, seven rebounds and four blocks to move in to third place on the program's career blocked shots list. He has 130 rejections in his Aztecs career.

The Aztecs held UNLV to 29.7 percent field goal shooting. That is the lowest for the Runnin' Rebels since they shot 29.0 percent against No. 14 North Carolina on Nov. 30, 2020 (neutral site game). The last time they were held to this percentage or lower at Thomas & Mack Center was Jan. 4, 2017, against Boise State

Trailing by as many as seven points, 20-13, midway through the first half, SDSU used a 22-12 run in the final nine minutes to take a three-point, 35-32 advantage into the intermission.

The San Diego State defense limited UNIV to 23 points in the second half, a season low for the team, and built a 10-point lead with just over half a minute to play before earning the seven point victory.

SDSU dominated the paint, outscoring UNIV 30-16 and it outrebounded the Runnin' Rebels, 55-42. For the Aztecs, it enjoyed season highs in offensive rebounds (19), defensive rebounds (36), total rebounds (55) and rebound margin (+13).

Donovan Williams had 16 points and three blocks for the Runnin' Rebels (8-6, 0-1), whose four-game win streak ended. Bryce Hamilton added 15 points. Royce Hamm Jr. had 14 rebounds.

San Diego State won the game despite being with out two starting guards in Trey Pulliam and Lamont Butler. The pair are averaging 20.3 of the team's 64.5 points per game.

M.8.07 ^N-Las Vegas (QF) L 64	-66 1-69 3-82 5-62
	3-82
1 29 08 *Fort Collins (-20 9) W 83	
	-62
	<u> 1-02</u>
	3-59
	<u> </u>
	-52
	3-55
	<u>2-71</u>
	-54
M.5.11 9 *San Diego (VA) W 66	<u>-48</u>
)-77
	-66
	<u> 1-69</u>
J.12.13 16 *San Diego (VA) ot-W 79	-72
F.13.13 24 *Fort Collins L 60	<u> 1-66</u>
J.1.14 21 *Fort Collins W 71	-61
F.1.14 5 *San Diego (VA) (d) W 65	<u>5-56</u>
J.24.15 *Fort Collins L 73	3-79
F.14.15 *San Diego (VA) W 72	2-63
	<u>-43</u>
J.13.16 *Fort Collins W 69	-62
F.2.16 *San Diego (VA) W 69	<u>-67</u>
J.28.17 *San Diego (:03.8) (VA) (d)L 77	-78
F.25.17 *Fort Collins (:04.1) L 55	5-56
M.10.17	<u> </u>
J.2.18 *Fort Collins W 77	-68
J.24.18 *San Diego (VA) W 97	<u>-78</u>
F.12.19 *Fort Collins W 71	-60
	-57
	<u>-60</u>
J.2.21 *San Diego (VA) L 67	-70
	<u> 8-65</u>

d - day; PG - Peterson Gym, SA - Sports Arena; CA - Cox Arena, VA - Viejas Arena; KI - San Diego Kiwanis Christmas Tournament; QF - Quarterfinal; SF - Semifinal; * - conference game; ^ - conference fournament; 0:00 - Time remaining when winning shot was made in the final 10 seconds; AP/USA Today Polls - National ranking at aame time.

500-500-100 CLUE

Among players who have competed for the Aztecs in the Dutcher/ Fisher era, seven have scored at least 500 points, grabbed at least 500 rebounds and rejected at least 100 shots. (Listed by total blocks)

<u>Pts.</u>	<u>Rebs.</u>	<u>Blks.</u>
548	652	303
608	544	130
792	561	127
1,111	636	113
806	686	105
1,294	614	102
762	522	100
	548 608 792 1,111 806 1,294	548 652 608 544 792 561 1,111 636 806 686 1,294 614

ELITE LEADERS

Now in his fifth season, head coach Brian Dutcher has led the Aztecs to 105 wins, the most by any SDSU coach in his first four-plus campaigns in the 101 seasons of men's basketball on The Mesa.

Since the start of the 2017-18 season only one first time head coach who was hired that year, has amassed at least 100 victories:

- 1. Brian Dutcher, San Diego State (105)
- 2. Bob Richey, Furman (99)

2021-22 MW STANDINGS (through Jan. 5, 2022)

	Conference			Ove	Overall		
	W	L	Pct.	W	L Pct		
Colorado State (20/19)	1	0	1.000	11	0 1.000		
San Diego State	1	0	1.000	9	3 .750		
Boise State	1_	0	1.000	10	4 .714		
<u>Nevada</u>	1	0	1.000	7	5 .583		
Air Force	1	1	.500	8	5 .615		
Wyoming	0	0	.000	11	2 .846		
San Jose State	0	0	.000	6	5 .545		
Fresno State	0	1	.000	10	4 .714		
Utah State	0	1	.000	9	5 .643		
UNLV	0	1	.000	8	6 .571		
New Mexico	0	1	.000	7	7 .500		

SERIES HISTORY VS. MOUNTAIN WEST

vs. CURRENT MEMBERSHIP

vs. MW: 397-304 (H: 232-89, A: 131-195, N: 34-20) Streak: W15 (last: J.1.22 at UNLV)

	All-Time	MWC	
School	W-L	W-L	Streak
Air Force	61-24	31-14	Won 5
Boise State	17-7	16-7	Won 6
Colorado State	46-42	34-15	Won 1
Fresno State	66-56	12-8	Won 4
Nevada	22-6	17-3	Won 6
New Mexico	42-48	25-22	Won 2
San Jose State	43-35	13-1	Won 7
UNLV	39-37	35-20	Won 2
Utah State	14-8	14-5	Won 1
Wyoming	47-41	29-17	Won 7
TOTALS	397-304	226-112	Won 15

2021-22 MW PLAYERS OF THE WEEK

Player of the Week	
Nov. 15	Justin Bean, Sr., F, Utah State
Nov. 22	Justin Bean, Sr., F, Utah State
Nov. 29	A.J. Walker, Sr., G, Air Force
Dec. 6	Graham Ike, So., F, Wyoming
Dec. 13	David Roddy, Jr., F, Colorado State
Dec. 20	Grant Sherfield, Jr., G, Nevada
Dec. 27	Hunter Maldonado, Sr., G, Wyoming
Ian 2	Keshad Johnson Jr E San Diego State

Freshman of the Week

Nov. 15	Alvaro Cardenas, G, San Jose State
	Ethan Taylor, G, Air Force
Nov. 29	Ethan Taylor, G, Air Force
Dec. 6	Ethan Taylor, G, Air Force
Dec. 13	Tyson Degenhart, F, Boise State
	Tyson Degenhart, F, Boise State
	Tyson Degenhart, F, Boise State
Jan. 3	Jake Heidbreder, G, Air Force

2021-22 MW PREDICTED ORDER OF FINISH

<u>Place</u>	leam	Points (1st place votes)
1.	Colorado State	207 (11)
2.	San Diego State	201 (7)
3.	Nevada	189 (2)
4.	Boise State	147
5.	Utah State	127
6.	Fresno State	119
7.	UNLV	109
8.	New Mexico	79
	Wyoming	79
10.	San Jose State	40
11.	Air Force	23

THE BIG NOTE

Brian Dutcher has been on the SDSU sidelines for 35 of SDSU's 39 victories in the series. Those 35 wins have come against 10 different UNLY head coaches (Bill Bayno, Max Good, Charlie Spoonhour, Jay Spoonhour, Lon Kruger, Dave Rice, Todd Simon, Marvin Menzies, T.J. Otzelberger and Kevin Kruger).

SERIES HISTORY VS. COLORADO STATE

- This is the 89th meeting between Colorado State and San Diego State with the Aztecs owning a 46-42 advantage in the all-time series, including a 34-15 in the Mountain West ear. The Aztecs once trailed the series, 29-12, (SDSU is 34-13 since that time) and the last time the series was last tied was in 2017-18 (41-41).
- The Aztecs are 28-14 at home against the Rams, including 18-4 in Viejas Arena, and have a 15-2 home record against CSU since the start of the 2002-03 season.
- SDSU has won 24 of the last 31 versus the Rams and 26 of the last 32 regular-season matchups.
- San Diego State's two longest winning streaks against Colorado State are a nine-game run from Jan. 29, 2008 to March 5, 2011 & a
 five-game streak which started on Jan. 2. 2018 and was snapped on Jan. 2. 2021.
- 17 of the last 21 meetings between the teams have been decided by 11 points or less (the outliers came in 2015 in Las Vegas when the
 game was decided by 13 points, SDSU's 19-point win at home in 2017-18, the Aztecs 22-point victory on Dec. 4, 2019, and a 13-point
 triumph on Jan. 4, 2021).
- SDSU has held Colorado State below 50 percent from the field in each of the last 31 encounters (CSU shot 50.9 percent on March 8, 2007)
- When SDSU shot 55.6 percent from the field on Jan. 24, 2018, 51.9 percent Feb. 12, 2019 and 55.8 percent on Jan. 4, 2021, it
 marked the only times either team shot 50 percent or better from the field in any of the last 24 meetings.
- In 29 of the last 31 meetings (24 of which have been won by SDSU), the Aztecs have held Colorado State to 40.7 percent from the field (685-of-1,683).
- San Diego State has nine turnovers or less in 13 of the last 22 meetings (217 total; 9.9 tpg).
- The Aztecs have hosted Colorado State four times in its Mountain West home opener and is 3-1 in those games. (81-69 on Jan. 19, 2002, 83-75 on Jan. 4, 2006, 79-72 in overtime on Jan. 12, 2013 & 67-70 on Jan. 2, 2021).
- All-time series meetings against Colorado State can be found in the columns on page four and five. Career stats of current San Diego State student-athletes against the Rams are located below.

Player	Record	GP	GS	MinAvg.	FG-A	Pct.	3FG-A	Pct.	FT-A	Pct.	OR	DR	TR	RPG	Ast.	TO	Blk.	Stl.	Pts.	PPG
Nathan Mensah	3-1	4	4	95-23.8	10-14	.714	0-0	.000	5-11	.455	9	15	24	6.0	4	2	7	0	25	6.3
Adam Seiko	3-1	4	2	78-19.5	7-18	.389	7-17	.412	2-2	1.000	0	6	6	1.5	9	6	0	1	23	5.8
Joshua Tomaic	1-1	2	0	32-16.0	3-5	.600	1-1	1.000	1-2	.500	2	4	6	3.0	- 1	- 1	1	1	8	4.0
Trey Pulliam	3-1	4	2	101-25.3	5-14	.357	1-3	.333	2-3	.667	1	10	11	2.8	14	3	0	3	13	3.3
Aguek Arop	4-0	4	0	39-9.8	5-11	.455	0-2	.000	2-4	.500	-1	3	4	1.0	3	5	1	6	12	3.0
Lamont Butler	1-1	2	0	15-7.5	2-5	.400	0-1	.000	0-0	.000	0	1	1	0.5	1	1	0	1	4	2.0
Keshad Johnson	0-1	1	0	5-5.0	0-1	.000	0-1	.000	0-2	.000	0	1	1	1.0	0	1	1	0	1	0.0

LAST TIME VS. COLORADO STATE

San Diego State 78, Colorado State 65

Jan. 4, 2021 | Steve Fisher Court at Viejas Arena | San Diego, Calif. | Attn: 0

SAN DIEGO - Jordan Schakel hit 8-of-11 3-pointers and scored a career-high 28 points as San Diego State rolled past Colorado State 78-65 on Monday night.

The Aztecs have now gone 45 consecutive games without suffering consecutive losses. That is the fourth-longest active streak in the nation. In addition, San Diego State snaps a two-game homecourt losing streak and now has gone 249 consecutive home games without suffering a three-game homecourt losing streak (dating back to Feb. 12, 26 and 28, 2005).

"Good bounce back victory for us today," Aztec coach Brian Dutcher said. "You know, we felt that we had an opportunity to win the first game in the series. They made the plays down the stretch; we didn't. Today, we got off to another fantastic start. We maintained the lead at halftime. In the second half, they made a run. They're a good team. But we kept our wits about us. We continued to play hard and got a good victory, our first conference win in the season. And now I told them the same thing I did after we lost our first game, we have a quick turnaround. We have to have an NBA mentality. Enjoy this for tonight, but we have to go to work tomorrow because we play on Thursday."

In this one the Rams trailed by 29, 42-13, late in the first half and had a 14-0 run early in the second half but never got closer than 14 points until scoring the final basket of the game.

Terrell Gomez had 13 points for San Diego State (7-2, 1-1 Mountain West Conference). Matt Mitchell added 12 points. Nathan Mensah had 11 points.

"They are a terrific team," Rams coach Nico Medved said. "Even though it was an emphasis, the way we handled the ball was not good. We turned it over 12 times in the first half and I think they had 22 points on live ball turnovers. So, when they are scoring out of our offense, that makes it really difficult. That was a huge key. And overall, our defensive intensity was not what it needed to be. They got into a rhythm again and I do not think our hands were very active. They did a good job with their screening action and we did not communicate very well. They had us running around, we lost shooters and they made us pay. We came out in the second half and I think we played with a lot more force defensively and we started taking care of the ball."

David Roddy and John Tonje had 15 points for the Rams (6-2, 3-1), whose four-game win streak was broken. Isaiah Stevens had 11 points. SDSU is 6-1 in its last seven games against Colorado State, 10-5 in its last 15, and 29-8 in its last 37 contests against the Rams.

The Aztecs snapped Colorado State's four-game winning streak and kept the Rams from sweeping the season series for what would have been just the second time in the last 18 seasons. SDSU has 10 season sweeps during that span.

SAN DIEGO STATE VS. THE MOUNTAIN WEST CONFERENCE

- San Diego State is 397-304 vs. current members of the Big West Conference and has won 14-straight matchups against its conference
 opponents.
- On its home floor, the Aztecs have a 232-89 record against the Mountain West and have won its last nine games against the league and have an average margin of victory of 16.2 points per game in those contests.
- The Aztecs are 94-92 away from home against members of the Mountain West since the start of the 1999-00 season. Of those 94 victories, 48 have come by 10 or more points, including 8 of the last 11.

 Overall San Diego State has won 56.6 percent (397-304) of its games against the current Mountain West teams (H: 232-89, A: 131-195, N: 34-20).

PLAYER TIDBITS

Senior Guard Matt Bradley

Overall: 14.9 points, 4.8 rebounds, 2.3 assists, 40.5 FG%

Preseason Mountain West Newcomer of the Year

Two-time second-team All-Pac-12 (2019-20 & 2020-21)

- In 2020-21, was 1-of-5 players in Division I to average 18.0 points per game, while shooting at least .455 from the field, .364 from the bonus distance, a minimum of .821 from the line, and grabbing 4.6 rebounds per game.
- 1,292 pts. in 85 career games entering 2021-22 (1-of-12 players nationally to score at least 1,290 points in the last three seasons) & left Cal as the No. 21 career scorer.
- Among active Division I players, ranks No. 44 in points per game (15.2), No. 46 in free throws (337), & No. 67 in total points (1,468).
- Included on the Preseason Wooden, Naismith & Jerry West Shooting Guard Award watch lists.
- Led the Aztecs w/23 points vs. UC Riverside (11/9) the most in an Aztec debut since Jerome Habel scored 23 points vs. California on Nov. 18. 2006.
- In 6 home games (6-0) this season is averaging 16.2 points, 5.0 rebounds, 2.7 assists and 1.1 steals in 31.2 minutes.
- In 6 career games (5-1) against Mountain West opponents, five of which came while at Cal, has averaged 16.2 points (29-of-65 FG, .446; 12-of-28 3FG, .429 & 27-of-32 FT, .844), with 4.2 rebounds, 1.5 assists & 0.9 steals.
- In the last 61 games (24-37 record) has reached double figures 57 times, including 10 times (9-1) in 12 games as an Aztec.
- One of two active guards in Division I, whose first collegiate season was in 2018-19, to have at least 1,468 points, 429 rebounds and shot
 .431 from the floor and at least .389 from 3-point distance for his career (also: Tevin Brown at Murray State).

Senior Guard Trey Pulliam

Overall: 10.6 points, 3.1 rebounds, 4.0 assists, 1.5 steals, 41.0FG%

2020-21 Honorable Mention All-Mountain West (media)

- In his last 22 games, has averaged 10.5 points, 4.0 assists, 3.0 rebounds compared to 4.0 points, 2.3 assists and 2.3 rebounds in his first 49 games as an Aztec.
- Can play both point and shooting guard & scores from all three levels.
- In 22 career games vs. Mountain West competition, is averaging 7.2 points, on 42.5 percent shooting (68-of-160) with 3.0 rebounds, 3.4 assists and 1.4 steals.
- His combined 30 points vs. Cal State Fullerton (12/8) & Saint Mary's (12/17) is the highest two-game output of his major college career.
- At the start of this season, among players who began their DI career in 2019-20 and are still competing, his 53 victories and .883 winning
 percentage (53-7) in his first two seasons rank 2nd in the NCAA and his 159 assists are tops among the group.
- Equaled a major college career-bests with 8 assists vs. Georgetown (11/25) and 7 rebounds vs. Cal State Fullerton (12/8).
- In games in which he has at least 3 assists, the Aztecs are 29-4 (.879) since the start of 2019-20.
- Missed the first game of his Aztecs career at UNLV (1/1), snapping a 71-game streak, which included 39 straight starts.
- For his career (71 games) has a 2.17:1 assist-to-turnover ratio.
- 13 of his 15-career double figure scoring games have come in the last 22 contests.
- In 2019-20 scored a career-high 18 points on 6-of-6 shooting from the floor at UNLV (1/26), becoming the fifth player in the Dutcher/ Fisher era, and first since Zylan Cheatham (vs. Savannah State, 11-28-16), to score at least 18 points without missing a shot from the field (previous four players: Cheatham, Aerick Sanders, Kyle Spain and Billy White).

Sophomore Guard Lamont Butler

Paycom Wooden Legacy All-Tournament Team

Overall: 9.7 points, 2.1 rebounds, 2.0 assists, 2.0 steals, 45.8 FG%

- Scored a career-best 16 points (6-of-6 FG & 3-of-3 3FG) vs. Georgetown (11/25) in the semifinal of the Paycom Wooden Legacy (the
 first SDSU player in 26 seasons to post a perfect night shooting from the field with at least six field goal attempts and at least three
 3--point field goal attempts).
- Was the only freshman to appear in all 28 games last year & earned his first two starts at Air Force (1/22/21 & 1/24/21), and this
 season has played in all seven games, including earning a starting assignment in each of the last five contests.
- His 13 points at Utah State (1/16/21) are the most by a San Diego State true freshman since Matt Mitchell scored 17 points at Air Force on Feb. 21, 2018.
- Combine his 13 pts & 5 steals at Utah State (1/16/21) and he is just the third San Diego State true freshman to have at least that many
 points and steals in a game since the start of the 1996-97 season (Kyle Spain & Richie Williams in 2005-06).
- Is the first Aztec true freshman to start back-to-back games (1/22/21 & 1/24/21 vs. Air Force) since Nathan Mensah on Match 15 & 16 in the 2018-19 season and is just the third freshman in the last four-plus seasons to start a game for SDSU (Matt Mitchell & Nathan Mensah).
- Is the only player to compile at least 13 points & 5 five rebounds off the bench (at Utah State on 1/16/21) for SDSU, regardless of class,
 in the last 25 years.
- Passed NBA Hall of Famer Reggie Miller as Riverside Poly High School's all-time leading scorer with more than 1,800-career points, shooting .432 (642-of-1,485) from the floor, with 559 assists and 271 steals.
- The team is 28-7 in games in which he has played, and is 6-1 in his starts, where he is averaging 9.7 points, 2.9 rebounds & 2.7 assists.

Senior Forward Nathan Mensah

Overall: 8.4 points, 8.2 rebounds, 2.5 blocks, 46.4 FG%

2020-21 Honorable Mention All-Mountain West (coaches & media)

2020-21 Mountain West All-Defensive Team

- Enters the Colorado State game No. 3 on the program's career blocks list with 130 & is No. 38 and No. 46 among active D1 players in total blocks and blocks per game (1.49), respectivley.
- One of three players in the nation, who in 12 games or less has blocked at least 30 shots, has a field goal percentage of at least .464, and grabbed at least 98 rebounds and if you add in one made 3-pointer, he is the only player in the nation to have those stats.
- Against Long Beach State grabbed 11 rebounds without scoring a point. He is the only Aztec, since the start of the 1996-97 season, to
 grab double digit rebounds in a game but not appear in the scoring column.

AZTEC COACHING STAFF

HEAD COACH

BRIAN DUTCHER

- 5th season as head coach (105-34 record, 54-18 MW)
- 23rd year at SDSU
- 1989 NCAA champion
- 3 NCAA title game appearances
- 18 NCAA tournament appearances
- 14-time Mountain West champion
- 2020 USA Today National Coach of the Year
- 2020 & 2021 MW Coach of the Year (coaches & media)
- 2020 & 2021 NABC District 17 Coach of the Year
- 2020 USBWA District IX Coach of the Year

ASSISTANT COACH

DAVE VELASQUEZ

- 9th season as assistant coach (210-72 record, 109-35 MW)
- 20th season at San Diego State, 9th as AC
- Started as a student manager in 2002-03, then head manager, walk-on, scholarship athlete, director of player development and now AC

ASSISTANT COACH

CHRIS ACKER

- 3rd season as assistant coach (62-10 record, 32-4 MW)
- 7th year as a Division I AC
- Was 92-9 in six years as HC at Citrus College in Los Angeles
- Won a state title w/ Citrus College in 2008
- · Played professionally in both internationally and domestically

ASSISTANT COACH

JAYDEE LUSTER

- 1st season as assistant coach (9-3 record, 1-0 MW)
- 6th season as a Division I AC

AP APPEARANCES (since 2010-11)

California schools ranked by total number of appearances.

Rk.	Team	No.
1.	San Diego State	88
2.	UCLA	56
3.	Saint Mary's	39
4.	USC	24
5.	California	11

30-WIN SEASONS IN CALIFORNIA (since 2010-11)

California schools that have compiled 30 win seasons since the start of the 2010-11 campaign.

San Diego State (3)

34-3 (2010-11)

31-5 (2013-14) 30-2 (2019-20)

Saint Marv's (1)

Saint Mary S (1)

30-6 (2017-18)

UCLA(1)

31-5 (2016-17)

STAY CONNECTED

- ► Athletics Website: goaztecs.com
- ► Twitter: @GoAztecs / @Aztec MBB
- ► Facebook: facebook.com/goaztecs
- ► Instagram: @goaztecs
- ► YouTube: youtube.com/goaztecscom

AZTECS IN THE MOUNTAIN WEST (through games of Jan. 5)

TEAM RANKINGS

Cassing Offense (No. 10)
Scoring Offense (No. 10)
Scoring Defense (No. 2)
Scoring Margin (No. 6)+6.3/g
Field Goal Percentage (No. 10)
Field Goal Percentage Defense (No. 1)
Three-Point Field Goal Percentage (No. 9)
Three-Point Field Goal Percentage Defense (No. 3)
Free Throw Percentage (No. 10)
Rebounding Offense (No. 3)
Rebounding Defense (No. 7)
Rebounding Margin (No. 7)+1.4/g
Offensive Rebounds per Game (No. 3)
Defensive Rebounds per Game (No. 5)
Assists (No. 11)
Assist-to-Turnover Ratio (No. 10)
Turnover Margin (No. 5) +1.4/g Steals (No. 1) 7.7/g
Steals (No. 1)
Blocked Shots (No. 2)
DI AVED DANIVINCE

PLAYER RANKINGS

Aguek Arop (Forward)

Steals (No. 9)	1.44/a
Offensive Rebounds (No. 11)	
	. 0
Matt Bradley (Guard)	

Free Throw Percentage (No. 6)	792
Scoring (No. 13)	
Field Goal Percentage (No. 14)	405

Nathan Mensah (Forward)

Trev Pulliam (Guard)

Assist-to-Turnover Ratio (No. 6)	1.87:1
Steals (No. 8)	
Assists (No. 8)	3.91/a
Minutes (No. 9)	33 2/n
minoros (110: 77	00.12/ g

2020-21 MW PRESEASON AWARDS

Preseason All-Conference Team

David Roddy, Jr., F, Colorado State Isaiah Stevens, Jr., G, Colorado State Orlando Robinson, Jr., F, Fresno State Grant Sherfield, Jr., g, Nevada Bryce Hamilton, Sr., G, UNLV

Preseason Player of the Year

Grant Sherfield, Jr., g, Nevada

Preseason Newcomer of the Year Matt Bradley, Sr., G, San Diego State

Preseason Freshman of the Year

Keshon Gilbert, G. UNLV

- Among active Division I players ranks No. 45 in blocked shot average (1.47) and No. 41 in total blocks (126).
- His 1.49 blocks per game for his career is the fourth highest among Aztecs who have at least 100 rejections in their career and is higher than San Diego State Hall of Fame inductee Michael Cage (1.05).
- Has at least one blocked shot (39 total) in 19 straight games, the longest of 3 double-digit streaks of his career & has at least one block in 22 of his last 23 contests.
- Has blocked multiple shots in each of the last nine games, a total of 38 times in his career and the Aztecs are 30-8 in those games.
- With 11 rebounds vs. Long Beach State (11/30) became the seventh player in the Dutcher/Fisher era (since the start of the 1999-00 season) to score 500 points, grab 500 rebounds and block 100 shots as an Aztec.
- Established a career-best w/ 19 points (9-of-12 FGs) vs. UC San Diego (12/22).
- In 2020-21, was one of three players in Division I to record at least 18 points, 13 rebounds and 6 blocks in a game and among them had the best shooting .889 (8-of-9 FGs) & free throw percentage 1.000 (2-of-2).
- In his career when he grabs double digit boards, the Aztecs are 12-0.
- In the last four games, is averaging 10.0 points, 9.5 rebounds, 3.0 blocks and 1.0 steals.

Junior Forward Keshad Johnson

Overall: 6.7 points, 4.8 rebounds, 1.2 assists, 54.2 FG%

Mountain West Player of the Week (Jan. 3)

- In his last 10 games he has shot 29-of-51 FG (.569), 14-of-22 (.636) FT and averaged 7.3 points & 4.9 rebs. in 23.3 mins. per outing.
- In 18 games as a freshman, played double digit minutes three times. In the last two seasons (39 games), has done it 31 times, including
- In 12 career Mountain West home games (11-1 record) he is shooting .483 percent (14-of-29) with 3 blocks, 5 assists, 2 steals and is averaging 3.0 points & 2.7 rebounds per game.
- In 28 career home games (26-2 record) he is shooting 48.0 percent (48-of-100) with 12 blocks, 25 assists, 11 steals and is averaging 4.5 points & 3.2 rebounds per game.
- In six home games in 2021-22 (6-0), he averages 7.5 pts. 4.0 rebs., 2.1 assists, 1.0 blocks & nearly 1.0 steals, while shooting 61.3 percent (19-of-31) from the field.
- Leads the team in dunks (14), including a single-game team high 4 vs. Long Beach State (11/30).
- Has broken into the starting lineup this year with an opening tip nod in each of the team's first 12 contests.
- Has played in 29 consecutive games, the longest streak of his collegiate career.

Senior Guard Adam Seiko

Overall: 5.9 points, 2.6 rebounds, 1.0 assists, 0.7 steals, 43.5 FG%

- 76-of-99 career buckets (76.8 percent) have been from distance and 204-of-249 shots (81.9 percent) have come from beyond the three-point line.
- Entering 2021-22 has averaged 1.5:1 assist-to-turnover ratio and 1.48 turnovers per 40 minutes played.
- In 5 games competing for the Ugandan National Team in AfroBasket 2021, averaged 13.0 points (.488 FG%, .469 3FG% & 1.000 FT%), 3.4 rebounds, 2.5 assists & 1.2 steals.
- His 4-of-4 shooting from beyond the arc vs. Saint Mary's (12/17) marks the ninth time in the Dutcher/Fisher era that an SDSU player has been perfect from three-point range, minimum four attempts, in a game.
- From Cal State Fullerton (12/8) to UC San Diego (12/22), he knocked down 10 consecutive 3-pointers.
- Has 19 career games with multiple 3-pointers & the Aztecs are 16-3 in those games and have won 9 straight.
- Has committed one or fewer turnovers in 87-of-97 (89.7 percent) career games and he has two or fewer turnovers in 96 career games.
- For his career, he averages 1.3 turnovers per 40 minutes played & has a better than 1.57:1 assist to turnover ratio.
- San Diego State is 36-10 in games in which Seiko has at least one 3-pointer and is 34-7 when he shoots at least 50.0 percent from the field.
- Missed two games (vs. Southern California & Long Beach State) due to a leg injury. It was the first time in his 97-game career that he has missed consecutive games.

BRADLEY INCLUDED ON WOODEN, NAISMITH & JERRY WEST AWARD WATCH LISTS

Senior Matt Bradley has been included on three of the most prestigious watch lists in college basketball.

On Monday it was revealed that he is one of 50 players to be included on the Naismith National Player of the Year watch list.

On Tuesday he was named one of the early favorites to earn the 2022 John R. Wooden Award Men's Player of the Year and is the first Aztecs to garner the honors recognition since Malachi Flynn appeared on the national ballot in 2020.

In 2020-21, his third and final season competing for California, Bradley was 1-of-5 players in Division I to average 18.0 point per game, while shooting at least 45.5 percent from the floor, 36.4 percent from distance, a minimum of 82.1 percent from the line, and grab 4.6 rebounds per game. Except for his rebounding average, those other statistics would have all ranked the top-5 in the Mountain West last year. In addition, the San Bernardino, Calif., native, was one of 23 players in a Power-5 conference to shoot at least 45.5 percent overall and 36.4 percent from the bonus distance in 2020-21 and would have been the only player in the Mountain West to compile those stats last season.

A 2020-21 second-team All-Pac12 performer, he scored in double figures in 21 of the 22 games in which he appeared, finishing with 15+ points 15 times, and 20+ points 11 times, including a career-high 29 points vs. Colorado (2/13). His 11 20+ point games ranked No. 2 in the Pac-12 in 2020-21.

Over a three-year, 85 game career with the Bears, he scored 1,292 points and left California as the program's No. 21 career scorer. The 2021-22 Mountain West Preseason Newcomer of the Year is one of 12 players nationally to score at least 1,290 points in the last three seasons. Bradley is the only player in the Mountain West conference to be included on the watch list.

Just under two weeks ago, Bradley was included on the Naismith Memorial Basketball Hall of Fame's initial watch list for the Jerry West Shooting Guard of the Year Award, the most prestigious individual honor a collegiate shooting guard can earn.

AZTECS INK TWO 4-STAR PROSPECTS

SAN DIEGO — One of the most exciting days of the year is National Signing Day and fans of San Diego State men's basketball have a lot to be excited about. The Aztecs have inked a pair of 4-start recruits in Elijah Saunders and Miles Byrd. Head men's basketball coach Brian Dutcher made the announcement on Wednesday afternoon.

Saunders is a 6-8, 220-pound forward who will graduate from Sunnyslope High School in Phoenix, Ariz., this year. He is a 4-star recruit, nationally ranked No. 115 at his position and No. 23 at power forward and No. 8 in Arizona according to 247Sports, who has a big body and is equally comfortable down on the block as well as beyond the 3-point line. Saunders can run the floor, has a quick release, and scores with his back to the basket as well as off the bounce. He has shown the ability to attack closeouts, handle the ball, & finish thru contact.

As a junior, the No. 145 ranked recruit in the nation, according to Rivals, averaged 15.7 points, 6.5 rebounds, and 2.0 assists in 22 games according to Maxpreps. Sunnyslope finished the season on an 11-game winning streak and were 21-1 overall on its way to the 2021 Arizona Interscholastic Association (AIA) Conference 6A Boys Basketball State Championship and were ranked No. 4 in the state. Saunders was named to The Arizona Republic All-Arizona team.

In 2019-20, Saunders sophomore season, Sunnyslope was 23-6, including 9-3 in 5A League action. The team finished the year ranked No. 11 in the state. In his freshman year, Saunders played at Rancho Solano Prep in Scottsdale, Ariz., and averaged 5.8 points and 3.6 rebounds. Saunders chose San Diego State over 24 other offers, including Miami, Notre Dame, South Carolina, St. John's and Virginia, as well as Mountain West programs UNLY, New Mexico, Nevada, Fresno State and San Jose State.

Byrd is a 6-7, 185-pound shooting guard who will graduate this year from Lincoln High School in Stockton, Calif. A four-star prospect, according to 247 Sports, Byrd is nationally rated as the No. 162 recruit, the No. 20 shooting guard and No. 15 in California. The lefty is the prototypical Aztec shooting quard.

He averaged a team-leading 19.0 points, 3.5 steals and 2.2 blocks in an eight-game COVID-19 shortened 2020-21 season. His 5.7 rebounds and 3.5 assists ranked second on the sauad.

In a 28-game sophomore campaign his numbers were 12.3 points, 6.4 rebounds, 2.8 assists, 2.4 steals per game. Per 32 minutes played, he averaged 17.8 points, 9.3 rebounds, 4.0 assists, and 3.2 steals. Lincoln posted a 25-4 overall record, including 10-2 in Tri-City Athletic League play and competed in the CIF-Sac Joaquin Section 2020 Division I Boys Basketball Championship. Combined he shot better than 40 percent from the floor over the last two seasons.

His father, Calvin Byrd, is a former college basketball player and coach, most recently working at The University of the Pacific in Stockton. Byrd chose the Aztecs over ten other programs, including Washington, California, Stanford, Villanova, Saint Mary's, and Minnesota, as well as Mountain West programs Colorado State, New Mexico, and San Jose State.

AZTECS PREDICTED TO FINISH SECOND IN PRESEASON MEDIA POLL

- San Diego State has won a Mountain West-record 14 titles in men's basketball (eight regular season & six tournament), six more than any other Mountain West program, and despite that winning both the regular season and tournament crowns last season, has been predicted to finish in second by a poll of the media that regularly cover the conference.
- SDSU has been predicted to finish either first or second in the Mountain West media's preseason poll in each of the last eight years. It is also the 13th time in the last 17 years that San Diego State has been picked first or second in the Mountain West's preseason poll. The Aztecs have garnered at least one first-place vote in the preseason poll in seven of the last eight years.
- Complete Mountain West media preseason predicted order of finish is located in the column on page 6.

WHAT HAPPENS IN LAS VEGAS...IS USUALLY GOOD FOR SAN DIEGO STATE

- With its 62-55 win at UNLV (1/1). San Diego State has a 39-37 lead in the all-time series with the Runnin' Rebels. At one time, the Aztecs trailed 26-6 in the series, but is 33-11 in the last 44 meetings between the teams.
- Since the start of the 2008-09 campaign, San Diego State has 36 victories at Thomas & Mack Center. That is the most victories by any school in the nation in any venue in which they have not played a home game during that span. In second place is Villanova in Madison Square Garden with 31 victories.
- San Diego State is 12-1 in its last 13 games at UNLV (games played at Thomas & Mack Center).
- San Diego State is 18-2 in the last 20 games played between the Aztecs and Rebels.
- Brian Dutcher has been on the sidelines for 35 of San Diego State's 39 victories in the series. While Dutcher has been on the Aztec sidelines for the 35 series wins, the victories have come against 10 different UNLY head coaches (Bill Bayno, Max Good, Charlie Spoonhour, Jay Spoonhour, Lon Kruger, Dave Rice, Todd Simon, Marvin Menzies, T.J. Otzelberger and Kevin Kruger)

AZTECS IN THE ASSOCIATION

Kawhi Leonard - Los Angeles Clippers

2011 NBA Draft - San Antonio Spurs (Round 1, Pick 15)

Games	Pts	Reb.	Ast.	FG%	3FG%	FT%	eFG%
576	19.2	6.4	2.9	49.3	38.4	85.8	54.7

NBA Champion - 2014, '19

NBA Finals MVP - 2014, '19

All-NBA First Team - 2016. '17. '21

All-NBA Second Team - 2019, '20

NBA Defensive Player of the Year - 2015, '16 NBA All-Defensive First Team - 2015, '16, '17

NBA All-Defensive Second Team - 2014, '19, '20, '21

NBA All-Star - 2016, '17, '19, '20, '21

NBA All-Star MVP - 2020 NBA Finalist - 2013, '14, '19

NBA All-Rookie First Team - 2012

Jalen McDaniels - Charolotte Hornets

2019 NBA Draft - Charlotte Hornets (Round 2, Pick 52)

Games	Pts	Reb.	Ast.	FG%	3FG%	FT%	eFG%
95	6.9	3.7	1.1	49.0	36.7	70.5	56.1

Malachi Flynn - Toronto Raptors

2020 NBA Draft - Totonto Raptors (Round 1, Pick 29)

Games	Pts	Reb.	Ast.	FG%	3FG%	FT%	eFG%
72	6.0	2.0	2.3	36.9	31.1	77.8	44.6

<u>Jordan Schakel - Washington Wizards</u>

2021 NBA Draft - Washington Wizards (Free Agent Signing)

Games	Pts	Reb.	Ast.	FG%	3FG%	FT%	eFG%
2	0.0	1.5	0.0	0.00	0.00	-	0.00

2021-22 SAN DIEGO STATE ALPHABETICAL ROSTER

Most R	Recent Division I Sec	Ison								
No.	Name	Pos.	Ht.	Wt.	Yr.	Exp.	PPG	RPG	APG	Hometown (High School/Previous School)
14	Cade Alger	F	6-9	190	So.	SQ	1.6	0.3	0.0	Ripon, Calif. (Ripon Christian High/Seattle University)
33	Aguek Arop	F	6-6	220	Sr.	3L	4.2	2.3	0.7	Omaha, Neb. (Omaha South High)
20	Chad Baker-Mazara	^ G	6-7	190	So.	TR	9.5	2.9	1.1	Santo Domingo, Dominican Republic (SPIRE Academy (Ohio)/Duquesne)
21	Jared Barnett	G	6-1	145	Jr.	SQ	0.5	0.3	0.5	Los Angeles, Calif. (Westchester High)
3	Matt Bradley^	G	6-4	220	Sr.	TR	18.0	4.6	1.7	San Bernardino, Calif. (Wasatch (Utah) Academy/California)
42	Triston Broughton	G	6-4	190	So.	SQ	0.0	0.0	0.0	Ladera Ranch, Calif. (Tesoro High)
24	Tyler Broughton	G	6-4	190	So.	SQ	0.0	0.0	0.3	Ladera Ranch, Calif. (Tesoro High)
5	Lamont Butler	G	6-0	200	So.	1L	4.3	1.7	1.5	Moreno Valley, Calif. (Riverside Poly High)
22	Tahirou Diabate^	F	6-9	225	*Sr.	TR	9.6	5.1	0.4	Bamako, Mali (Teikyo Nagaoka High (Niigate, Japan)/Portland)
10	Keith Dinwiddie Jr.	G	6-0	185	So.	SQ	5.1	0.3	0.4	Los Angeles, Calif. (Fairfax Senior High)
11_	Demarshay Johnson J	r. G	6-10	210	Fr.	HS				Richmond, Calif. (Salesian College Prep)
0	Keshad Johnson	F	6-7	210	Jr.	2L	4.0	2.8	0.5	Oakland, Calif. (San Leandro High)
13	Jaedon LeDee^+	F	6-9	240	Sr.	TR	5.8	3.9	0.3	Houston, Texas (The Kindaid School/TCU)
31	Nathan Mensah	F	6-10	230	Sr.	3L	8.1	5.9	0.5	Labadi, Accra, Ghana (Findlay Prep (Nev.))
4	Trey Pulliam	G	6-3	180	*Sr.	2L	7.3	2.4	2.7	Bryan, Texas (Consolidated High/Navarro College)
2	Adam Seiko	G	6-3	210	Sr.	3L	4.2	1.3	0.8	Boston, Mass. (Sierra Canyon High (Calif.))
23	Joshua Tomaić	F	6-9	230	*Sr.	1L	4.6	3.3	0.6	Lanzarote, Spain (Canarias Academy/University of Maryland)
25	Max Wilson	G	6-5	190	Fr.	HS				Vienna, Va. (Oakton High)

^{^ -} Stats from the final full season at his previous Division I institution. * - utilizing the extra ye

2021-22 SAN DIEGO STATE NUMERICAL ROSTER

Most R	ecent Division I Sec	Ison								
No.	Name	Pos.	Ht.	Wt.	Yr.	Exp.	PPG	RPG	APG	Hometown (High School/Previous School)
0	Keshad Johnson	F	6-7	210	Jr.	2L	4.0	2.8	0.5	Oakland, Calif. (San Leandro High)
2	Adam Seiko	G	6-3	210	Sr.	3L	4.2	1.3	0.8	Boston, Mass. (Sierra Canyon High (Calif.))
3	Matt Bradley^	G	6-4	220	Sr.	TR	18.0	4.6	1.7	San Bernardino, Calif. (Wasatch (Utah) Academy/California)
4	Trey Pulliam	G	6-3	180	*Sr.	2L	7.3	2.4	2.7	Byron, Texas (Consolidated High/Navarro College)
5	Lamont Butler	G	6-0	200	So.	1L	4.3	1.7	1.5	Moreno Valley, Calif. (Riverside Poly High)
10	Keith Dinwiddie	G	6-0	185	So.	SQ	5.1	0.3	0.4	Los Angeles, Calif. (Fairfax Senior High)
11	Demarshay Johnson J	r. G	6-10	210	Fr.	HS				Richmond, Calif. (Salesian College Prep)
13	Jaedon LeDee^+	F	6-9	240	Sr.	TR	5.8	3.9	0.3	Houston, Texas (The Kindaid School/TCU)
14	Cade Alger	F	6-9	190	So.	SQ	1.6	0.3	0.0	Ripon, Calif. (Ripon Christian High/Seattle University)
20	Chad Baker-Mazara	\ G	6-7	190	So.	TR	9.5	2.9	1.1	Santo Domingo, Dominican Republic (SPIRE Academy (Ohio)/Duquesne)
21	Jared Barnett	G	6-1	145	Jr.	SQ	0.5	0.3	0.5	Los Angeles, Calif. (Westchester High)
22	Tahirou Diabate^	F	6-9	225	*Sr.	TR	9.6	5.1	0.4	Bamako, Mali (Teikyo Nagaoka High (Niigate, Japan)/Portland)
23	Joshua Tomaić	F	6-9	230	*Sr.	1L	4.6	3.3	0.6	Lanzarote, Spain (Canarias Academy/University of Maryland)
24	Tyler Broughton	G	6-4	190	So.	SQ	0.0	0.0	0.3	Ladera Ranch, Calif. (Tesoro High)
25	Max Wilson	G	6-5	190	Fr.	HS				Vienna, Va. (Oakton High)
31	Nathan Mensah	F	6-10	230	Sr.	3L	8.1	5.9	0.5	Labadi, Accra, Ghana (Findlay Prep (Nev.))
33	Aguek Arop	F	6-6	220	Sr.	3L	4.2	2.3	0.7	Omaha, Neb. (Omaha South High)
42	Triston Broughton	G	6-4	190	So.	SQ	0.0	0.0	0.0	Ladera Ranch, Calif. (Tesoro High)

^{^ -} Stats from the final full season at his previous Division I institution. * - utilizing the extra year of eligibility offered by the NCAA due to COVID-19. + - Will sit out the 2021-22 season due to NCAA transfer rules

Head Coach:

Brian Dutcher (Minnesota, 1982), Fifth Season (23rd Season Overall at SDSU)

Assistant Coaches:

David Velasquez (San Diego State, 2007), Ninth Season (20th Season Overall at SDSU)

David Velasquez (San Diego State, 2007), Ninth Season (20th Season Overall at SDS) Chris Acker (Chaminade, 2004), Third Season (Third Season Overall at SDSU)

JayDee Luster (Wyoming, 2011) First Season (First Season Overall at SDSU)
Mark Fisher (Michigan, 2001), Ninth Season (20th Season Overall at SDSU)
Matt Soria (San Diego State, 2002), 15th Season (22nd Season Overall at SDSU)
JD Pollock (Kennesaw State, 2009), Fifth Season (Fifth Season Overall at SDSU)

Michael Sohikish (San Diego State, 2019) Second Season (Sixth Season Overall at SDSU)

Assistant A.D. - Director of Operations: Director of Player Development: Graduate Assistant:

PRONOUNCIATIONS


Assistant to the Head Coach:

Keshad Johnson Nathan **Mensah** Cade Alger Triston & Tyler Broughton Adam **Seiko** AL-jer (like Alger Hiss) BROUGHT-in KEY-shawd MENSE-ah SAY-coe Aguek Arop Tahirou Diabate **Trey Pulliam** Jaedon LeDee Joshua Tomaić uh-GWUK uh-ROPE Tah-HERO DEE-uh-BOT-aye JAY-den tray pull-EE-um toe-MY-itch

^{* -} utilizing the extra year of eligibility offered by the NCAA due to COVID-19. + - Will sit out the 2021-22 season due to NCAA transfer rules

SDSU BROADCAST ROSTER

Colorado State vs. San Diego State | Steve Fisher Court at Vioejas Arena | San Diego, Calif. | Jan. 8, 2022



0 **Keshad Johnson**

Forward 6-7. 210. Junior - 2L Oakland, Calif. San Leandro High

PPG: **6.7** RPG: **4.8** APG: **1.2** FG%: 54.2 3FG: 8.3 FT%: 55.6



Adam Seiko

Guard 6-3. 210. Senior - 3L Boston, Mass. Sierra Canyon High (Calif.)

PPG: **5.9** RPG: **2.6** APG: **1.0** FG%: 43.5 3FG%: 42.9 FT%: 80.0



#3 Matt Bradley

Guard 6-4, 220, Senior - TR San Bernardino, Calif. Wasatch Academy/California

PPG: 14.9 RPG: 4.8 APG: 2.3 FG%: 40.5 3FG%: 27.7 FT%: 79.2



Trey Pulliam

Guard 6-3, 180, Senior - 2L Bryan, Texas Consolidated High/Navarro College PPG: 10.6 RPG: 3.1 APG: 3.9 FG%: 41.0 3FG%: 38.5 FT%: 67.7



5 **Lamont Butler**

Guard 6-2, 200, Sophomore - 1L Moreno Valley, Calif. Riverside Poly High

PPG: 9.7 RPG: 2.1 APG: 2.0 FG%: **45.8** 3FG%: **47.1** FT%: **72.7**



10 Keith Dinwiddie Jr.

Guard 6-0, 185, Sophomore - SQ Los Angeles, Calif. Fairfax Senior High

PPG: 3.3 RPG: 1.0 APG: 0.5 FG%: **29.8** 3FG%: **26.7** FT%: **75.0**



11 Demarshay Johnson Jr.

6-9, 210, Freshman - HS Richmond, Calif. Salesian College Prep

- RPG: - APG: FG%: - 3FG%: - FT%:



14 Cade Alaer

Forward 6-9, 190, Sophomore - SQ Ripon, Calif. Ripon Christian High/Seattle U

PPG: 0.0 RPG: 0.0 APG: 0.0 FG%: **00.0** 3FG%: **00.0** FT%:



20 Chad Baker-Mazara

6-7, 190, Sophomore - TR Santo Domingo, Dominican Republic SPIRE Academy/Duquesne

PPG: **4.4** RPG: **1.8** APG: **0.5** FG%: **37.5** 3FG%: **31.3** FT%: **92.3**



21 Jared Barnett

Guard 6-1, 165, Junior - SQ Los Angeles, Calif. Westchester High

PPG: 0.0 RPG: 0.0 APG: 0.0 FG%: **00.0** 3FG%: - FT%:



22 Tahirou Diabate

Forward 6-9, 225, Senior - TR Bamako, Mali Teikyo Nagaoka High/Portland

PPG: 1.9 RPG: 2.3 APG: 0.0 FG%: 30.0 3FG%: 00.0 FT%: 50.0



23 Joshua Tomaić

Forward 6-9, 230, Senior - 1L Lanzarote, Canary Islands, Spain Canarias Academy/Maryland

PPG: 2.3 RPG: 1.7 APG: 0.4 FG%: 37.5 3FG%: 28.6 FT%: 54.5



#31 Nathan Mensah

Forward 6-10, 230, Senior - 3L Labadi, Accra, Ghana Findley Prep (Nev.)

PPG: **8.4** RPG: **8.2** APG: **0.8** FG%: **46.4** 3FG%: **33.3** FT%: **50.0**



33 Aguek Arop

Forward 6-6, 220, Senior - 3L Omaha, Neb. Omaha South High

PPG: **3.9** RPG: **3.6** APG: **0.2** FG%: 46.9 3FG%: 40.0 FT%: 33.3



Head Coach

Brian Dutcher

5th season (105-34, 54-18 MW) USA Today National Coach of the Year 2x NABC Divison I District 17 Coach of the Year IISRWA District IX Couch of the Year 2x MW Coach of the Year Naismith Coach of the Year Finalist



Assistant Coach

Dave Velasquez

9th season (210-72, 109-35 MW) Defensive emphasis

20th season overall at SDSU In 2002-03 was a student manager, then head manager, walk-on, scholarship athlete, director of player development and



Assistant Coach

Chris Acker 3rd season (62-10, 32-4 MW)

Offensive emphasis 7th season as a Division 1 AC In 6 seasons as HC at Citrus College (92-9), and led Citrus to a California state title in



Assistant Coach

JayDee Luster 1st season (9-3, 1-0 MW) Recruiting emphasis

6th season as a Division I AC



BRIAN DUTCHER

Head Coach Fifth Season ● 23rd Season Overall at SDSU ● Minnesota, 1982

Brian Dutcher enters his fifth season as San Diego State head coach after four years in which he led the Aztecs to four Mountain West title games, its conference-record 11th, 12th, 13th and 14th Mountain West crowns and two NCAA tournament bids. He is the only coach in the 100-year history of San Diego State men's basketball to win at least 20 games in each of his first four seasons at the helm of the program.

In the COVID-affected season of 2020-21, the Aztecs were once again the cream of the Mountain West crop posting a 23-5 record, including a 14-3 mark in league play. San Diego State won the league's regular season and tournament crowns to earn an automatic bid to the NCAA tournament, where it was a 6-seed. For the second straight year, Dutcher was named Coach of the Year of both the Mountain West and NABC Division I District 17.

The Aztecs opened the season with a win over No. 22 UCLA and just over two weeks later won at No. 23 Arizona State. The team reached the Mountain West title game for the fourth straight season and earned a measure of revenge in the championship game, defeating Utah State, 68-57, the team that had knocked them off in the previous two league title games.

In 2019-20 his squad ripped off a program-record 26 straight wins to open the season and peaked, for eight weeks, at a No. 4 ranking in both the Associated Press and USA Today Coaches top-25 polls, before finishing the regular season at No. 6. The Aztecs went 30-2 on the year, including 17-1 in Mountain West play and Dutcher earned USA Today National Coach of the Year, Mountain West Coach of the Year (in both the coaches and media polls), National Association of Basketball Coaches (NABC) Division I District 17 Coach of the Year and United States Basketball Writers Association (USBWA) District IX Coach of the Year. In addition, he was one of five finalists for the 2020 Werner Ladder Naismith Men's College Coach of the Year Award.

In program history, his team's 30 wins in 2019-20 are the third most in a season and its two defeats are the fewest. SDSU's 17 wins in conference play are the most in program history, and its one loss is the fewest in the Aztecs' Division I era and equals the fewest since 1926-27, when it moved from junior college competition to the National Association of Intercollegiate Athletics (NAIA). San Diego State opened the 2019-20 league slate with a 15-game winning streak which set a new Mountain West record.

Led by junior guard and consensus All-American Malachi Flynn, the team won the Continental Tires Las Vegas Invitational with a blow out victory over Creighton and a 16-point comeback win against lowa in the championship game. A month later, the Aztecs handed Utah a 28-point drubbing in the Basketball Hall of Fame Classic three days after the Utes defeated then No. 6 Kentucky.

In addition to Flynn, forwards Matt Mitchell and Yanni Wetzell and guard KJ Feagin, were recognized by the MW in its postseason awards as well as numerous national outlets.

With the expected return for the postseason of forward Nathan Mensah, who had been sidelined for the final 19 games of the year, San Diego State was poised for a deep run in the NCAA Tournament. The Aztecs were projected to be either a No. 1 or No. 2 seed and some felt were a Final Four team, but the coronavirus pandemic put an end to the postseason and fans were left to wonder what could have been.

In 2017-18, his inaugural season as Aztecs head coach, Dutcher was the only Division I head coach to guide his team to the NCAA Tournament after going 22-10 in the regular season, including winning the 2018 Mountain West Tournament championship.

Dutcher, who took the helm of the program following Steve Fisher's retirement announcement on April 11, 2017, was on The Mesa for all 18 of Fisher's seasons. He held the title of associate head coach/head coach in waiting for the six years prior to his ascension to the top job and is the 15th head coach in the program's history.

Over the course of his 21 years at San Diego State, Dutcher has helped the Aztecs reach the postseason 14 times, including nine trips to the NCAA tournament, win a conference-best 12 Mountain West titles and record 15 seasons of at least 20 victories.

Since 2008-09, Dutcher and SDSU twice advanced to the NCAA Sweet 16 (2011, 2014) and NIT semifinal round (2009, 2016), won at least 25 games eight times and captured nine MW championships (six regular season, three tournament).

Dutcher arrived at San Diego State shortly after Fisher was hired on March 26, 1999. In his first year in "America's Finest City," the Aztecs won only five games, but improved upon their win total from the season before. After that, San Diego State posted a 14-14 record in 2000-01, before winning the 2002 MW Championship, earning an NCAA tournament bid, and finishing with a 21-12 record. The 2002-03 campaign saw SDSU receive an NIT invitation, which culminated in the program's first Division I postseason victory.

After helping attract the program's first McDonald's All-American to the 2002-03 squad, Dutcher assisted in securing the signatures of future starters and all-league performers Brandon Heath and Marcus Slaughter. The duo started their first two seasons on The Mesa, leading to the 2005-06 campaign that produced the school's first MW regular-season and tournament title sweep.

The Aztecs advanced to the NCAA tournament and ultimately won a then-school-record 24 games. That appearance led to a string of 10 consecutive postseason berths.

From the 2006-07 campaign through 2008-09, San Diego State registered 20 or more wins and went to three straight NITs. In 2009, the Aztecs advanced to the NIT semifinals and broke the previous school record with 26 victories. That run to the 2009 NIT semifinals was a springboard to the most successful run in SDSU basketball history. Led by future NBA first-round draft pick and two-time NBA champion Kawhi Leonard, the 2009-10 Aztecs won the MW Championship, advanced to the NCAA tournament and fell four points shy of moving on to the second round before finishing with a 25-9 record.

The NCAA experience from the 2009-10 squad proved fruitful in 2010-11, when it returned all five starters, including Leonard, and freshman Jamaal Franklin, who would turn out to be a future MW Player of the Year and NBA draft selection. With Dutcher on staff, SDSU won its first 20 games of the year, shared the MW regular-season title,

and captured the MW tournament crown. The Aztecs moved on to the NCAA tournament as a No. 2 seed and won the program's first Division I NCAA tournament game. San Diego State, which was ranked as high as No. 4 and received first-place votes at one point in the season, advanced to the Sweet 16 and fell to the eventual national champion, finishing with a school-record 34 wins, a mark that still stands today. The Aztecs' also found themselves in the final top-25 polls, ranking sixth in the AP and 11th in the USA Today Coaches Poll. Five months after SDSU's record-setting 2010-11 campaian. the University elevated Dutcher to associate head coach/head coach in waiting.

In his first season with his new title, Dutcher and the Aztecs advanced to the 2012 NCAA fournament as an at-large team and recorded 26 wins. The next season, San Diego State was again an at-large selection to the NCAA tournament, moved on to the round of 32 for the second time in three years and finished with 23 victories.

Another NCAA Sweet 16 run was in the cards in Dutcher's third season as the head coach in waiting. The Aztecs opened the campaign by winning 21 of their first 22 games, including 20 in a row at one point, and were led by seniors Xavier Thames, who would become an NBA draft pick, and Josh Davis. SDSU won the program's second outright Mountain West regular-season title and later swept through two games in Spokane, Washington, to secure its second Sweet 16 appearance in four seasons. San Diego State compiled 31 wins and finished the season ranked 13th in the AP and 12th in the Coaches after rising to as high as fifth nationally in both polls.

The 2014-15 campaign saw the Aztecs spend their fifth straight season in the top 25. In the process of winning 27 games, San Diego State grabbed its second straight MW regular-season crown and earned an at-large invitation to the NCAA tournament where they defeated St. John's in the round of 64. One season later, the Aztecs found themselves in the NIT after winning the MW by three games with a 16-2 record. Nevertheless, San Diego State won three games and qualified for the NIT national semifinals, eventually logging 28 victories.

SDSU completed the 2016-17 slate with a 19-14 record despite experiencing a rash of injuries. The 2016 Hawaiian Airlines Diamond Head Classic champions entered 2017-18 as one of 12 teams to have won at least 19 games in 12 consecutive seasons, which was a sign of things to come in Dutcher's first year.

Dutcher's first roster as head coach featured a pair of seniors that had won multiple Mountain West titles and owned NCAA tournament experience in Trey Kell and Malik Pope.

Prior to coming to SDSU, Dutcher spent 10 seasons on Steve Fisher's bench at Michigan, where the program reached the postseason each year and participated in the NCAA Tournament eight times, including three trips to the Final Four and the championship game including a national championship in 1989.

Brian Dutcher Year-By-Year (Division I Only)

	Overall Conterence		erence			
Year	School (Position)	W-L	Pct.	W-L	Pct.	Postseason/Championships
10 Seasons	at Michigan (AC)	233-98	.704	111-67	.624	8 NCAAs, 10 Postseason Appearances, NCAA Champion (1989), NCAA Runner Un (1992-93)

						• • • • •
		Ove	rall	Confe	erence	
Year	School (Position)	W-L	Pct.	W-L	Pct.	Postseason/Championships
1999-00	SDSU (Asst. HC)	5-23	.179	0-14	.000	
2000-01	SDSU (Asst. HC)	14-14	.500	4-10	.286	
2001-02	SDSU (Asst. HC)	21-12	.636	7-7	.500	NCAA 1st round; MW Tournament
2002-03	SDSU (Asst. HC)	16-14	.533	6-8	.429	NIT second round
2003-04	SDSU (Asst. HC)	14-16	.467	5-9	.357	
2004-05	SDSU (Asst. HC)	11-18	.379	4-10	.286	
2005-06	SDSU (Asst. HC)	24-9	.727	13-3	.813	NCAA 1st Round; MW RS, Tournament
2006-07	SDSU (Asst. HC)	22-11	.667	10-6	.625	NIT 2nd Round
2007-08	SDSU (Asst. HC)	20-13	.606	9-7	.563	NIT 1st Round
2008-09	SDSU (Asst. HC)	26-10	.722	11-5	.688	NIT Semifinals
2009-10	SDSU (Asst. HC)	25-9	.735	11-5	.688	NCAA 1st Round; MW Tournament
2010-11	SDSU (Asst. HC)	34-3	.919	14-2	.875	NCAA Sweet 16; MW RS, Tournament
2011-12	SDSU (HCIW)	26-8	.765	10-4	.714	NCAA 2nd Round; MW RS
2012-13	SDSU (HCIW)	23-11	.676	9-7	.563	NCAA 3rd Round
2013-14	SDSU (HCIW)	31-5	.861	16-2	.889	NCAA Sweet 16; MW RS
2014-15	SDSU (HCIW)	27-9	.750	14-4	.778	NCAA 3rd Round; MW Co-RS
2015-16	SDSU (HCIW)	28-10	.737	16-2	.889	NIT Semifinals; MW RS
2016-17	SDSU (HCIW)	19-14	.576	9-9	.500	
2017-18	SDSU (HC)	22-11	.667	11-7	.611	NCAA 1st Round; MW Tournament
2018-19	SDSU (HC)	21-13	.617	11-7	.611	
2019-20	SDSU (HC)	30-2	.966	17-1	.944	MW Regular Season (postseason canceled)
2020-21	SDSU (HC)	23-5	.821	14-3	.824	NCAA 1st Round, MW RS & Tournament
2021-22	SDSU (HC)	9-3	.750	1-0	1.000	
4+ Seasons	as HC	105-34	.755	54-18	.750	
22 Season a	nt SDSU	492-243	.669	222-132	.627	10 NCAAs, 15 Postseason Appearances
		Ove	rall	Conference		
		W-L	Pct.	W-L	Pct.	Postseason

333-199 .626

18 NCAAs, 25 Postseason Appearances

724-341 680

32-Season Career Totals

Points

Season 13 vs. UC San Diego (12/22/21) Career 15 vs. Wyoming (1/30/21)

Rebounds

Season 11 at UNLV (1/1/22) Career 13 vs. San Jose State (2/8/21)

Assists

Season 4 vs. UC San Diego (12/22/21) Career 4 vs. UC San Diego (12/22/21)

Field Goals

Season 6 vs. UC San Diego (12/22/21) Career 6 vs. UC San Diego (12/22/21) 6 vs. Wyoming (1/30/21)

Field Goals Attempted

Season 8 at UNLV (1/1/22) 8 vs. UC San Diego (12/22/21) Career 12 vs. Texas Southern (11/5/19)

Three-Point Field Goals

Season 1 vs. UC San Diego (12/22/21) Career 3 vs. UC Irvine (11/27/20)

Three-Point FG Attempted

eason 2 at UNLV (1/1/22) 2 vs. UC San Diego (12/22/21) 2 at Michigan (12/4/21) 2 vs. Arizona State (11/18/21) 1)

Career 7 vs. Texas Southern (11/5/19)

rree Inrows

Season 4 vs. UT Arlington (11/20/21) Career 4 vs. UT Arlington (11/20/21)

Free Throws Attempted

Season 4 vs. UT Arlington (11/20/21)
Career 5 vs. Pepperdine (12/6/20)

Steals

Season 2 vs. Saint Mary's (12/17/21) 2 vs. Long Beach State (11/30/21) Career 3 vs. Texas Southern (11/5/19)

Blocked Shots

Season 3 vs. UC San Diego (12/22/21) Career 3 vs. UC San Diego (12/22/21)

Minutes Played

Season 30:24 vs. Saint Mary's (12/17/21)
Career 30:24 vs. Saint Mary's (12/17/21)



0 • KESHAD JOHNSON

FORWARD • 6-7 • 210 • JUNIOR - 2L OAKLAND, CALIF. (SAN LEANDRO HIGH)

2021-22 - Mountain West Player of the Week (Jan. 3)

Rankings (through the games of Jan. 5)

NCAA - No. 295 - Double Doubles (1)

A......

- In 2020-21, averaged 11.8 pts., 10.7 rebs., 2.0 assists, 1.6 blocks per 40 minutes played.
- Has earned a starting role in his junior campaign.
- A tremendous leaper whose game is played above the rim.
- A four-star prospect (ESPN) and one of the top-25 high school players in the state of California in his senior season.

Season Highlights

- Made the first start of his career vs. UC Riverside (11/9), his 43rd game as an Aztec.
- Grabbed a season-best 6 rebounds at Brigham Young (11/12).
- Enjoyed his best college game with 10 pts (4-of-6 FG), 2 asst, 1 steal & 1 block vs. Arizona State (11/18)
- Led the team w/7 rebs & recorded career-highs in minutes (25:10), assists (4) and free throws (4) vs. UT Arlington (11/20)
- Against Georgetown (11/25) scored 8 pts & combined w/ his 18 points in the previous two
 games, it marked the second highest three game scoring stretch of his career. (He scored 29
 points in the three games between Jan. 28-to-Feb. 8 in the 2020-21 season).
- Produced season bests w/ two steals and four field goals vs. Long Beach State (11/30).
- Equaled a season-best w/7 boards at Michigan (12/4).
- Played a career-high 30:24 vs. Saint Mary's (12/17).
- Set career-bests in FGs (6), assists (4), FTs (4) & blocks (3) vs. UC San Diego (12/22) as well as scoring a season-high 13 pts.
- Name Mountain West Player of the Week for his 10-point & 11-rebound double double at UNLY (1/1)...it is the first double double of his collegiate career.

Trending

- In 28 career home games (26-2 record) he is shooting 48.0 percent (48-of-100) with 12 blocks, 25 assists, 11 steals and is averaging 4.5 points & 3.2 rebounds per game.
- In six home games in 2021-22 (6-0), he averages 7.5 pts, 4.0 rebs., 2.1 assists, 1.0 blocks & nearly 1.0 steals, while shooting 61.3 percent (19-of-31) from the field.
- Leads the team with 14 dunks including a single-game high 4 vs. Long Beach State (11/30).
- Has played in 29 consecutive games, the longest streak of his collegiate career.
- 12 starts this year are his first as an Aztec.
- Progressively increased his statistics in each of his three seasons.

	2021	-22 G	AMI	-BY-	GAN	NE STA	TIST	ICS				
Opponent	GS	MP	FG	3FG	FT	O-D-R	PF	TP	Α	TO	s	В
UC RIVERSIDE	*	18	2-4	0-1	0-3	2-0-2	2	4	0	2	1	0
at Brigham Young	*	19	1-4	0-1	1-2	2-4-6	1	3	0	3	0	0
ARIZONA STATE	*	23	4-6	0-2	2-2	1-2-3	3	10	2	1	1	1
UT ARLINGTON	*	25	2-4	0-0	4-4	2-5-7	2	8	3	0	0	_1
vs. Georgetown	*	20	3-4	0-0	2-3	0-4-4	2	8	0	1	0	0
vs. Southern California	*	22	1-3	0-1	1-3	1-2-3	1	3	1	0	0	0
LONG BEACH STATE	*	18	4-6	0-0	0-0	0-3-3	4	8	1	1	2	0
at Michigan	*	22	2-6	0-2	12	3-4-7	0	5	0	1	0	1
CAL STATE FULLERTON	*	16	1-3	0-1	0-0	0-2-2	4	2	3	2	1	_1
vs. Saint Mary's	*	30	2-3	0-0	2-3	0-2-2	0	6	0	1	2	0
UC SAN DIEGO	*	27	6-8	1-2	0-2	1-6-7	0	13	4	1	0	3
SAN DIEGO CHRISTIAN		inceled										
at UNLV	*	30	4-8	0-1	2-3	3-8-11	3	10	0	1	0	1
FRESNO STATE	Po	stponed										
COLORADO STATE												
at Wyoming												
at New Mexico												
UNLV												
BOISE STATE												
at Utah State												
NEW MEXICO												
at Colorado State												
at San Jose State												
AIR FORCE												
UTAH STATE												
at Fresno State												
at Boise State												
SAN JOSE STATE												
TBD												
at Nevada												

(KEY-shawd)

West I With the	CTATC /CA	N DIFOO CTATE	PECODO	
MISCELLANEOUS S		N DIEGO STATE		
2021-2 Category	22 Season Games	SDSU W/L	Career Games	SDSU W/L
Double-Figure Scoring	3	3-0	5	5-0
15-Point Games	0	0-0	1	1-0
Double-Figure Rebounding	1	1-0	3	3-0
Led SDSU in Scoring	0	0-0	0	0-0
Led SDSU in Rebounding	3	2-1	7	5-2
Led SDSU in Assists	1	1-0	1	1-0
Multiple Steals	2	2-0	5	5-0
One Turnover or Less	9	7-9	48	41.7

Consecutive Games	Current	Long
Consecutive Games Played	29	29*
Scoring A Point	20	20*
One Turnover or Less	3	27

* - Denotes an active streak

IUMING	ON CAD	EED CT	ATISTICS
IUDINO	UN LAK	FFK 31	

JUNI	1 PIUCE	<u> Ancer Ji</u>	AHOHC)															
Year	G-GS	MinAvg.	FG-FGA	Pct.	3P-3PA	Pct.	FT-FTA	Pct.	OR	DR	Reb	Avg.	PF-D	AT	TO	BS	ST	Pts	Avg.
19-20	18-0	107-5.9	12-34	.353	4-18	.222	6-16	.375	12	18	30	1.7	12-0	4	8	1	5	34	1.9
20-21	24-0	321-13.4	33-73	.452	7-21	.333	22-40	.550	25	61	86	3.6	26-1	16	12	13	6	95	4.0
21-22	12-12	268-22.3	32-59	.542	1-12	.083	15-27	.556	15	42	57	4.8	22-0	14	14	8	7	80	6.7
TOTAL	54-12	696-12.9	77-166	.464	12-51	.235	43-83	.518	52	121	173	3.2	60-1	34	34	22	18	209	3.9

Points

12 vs. Saint Mary's (12/17/21) Season 14 at Air Force (1/22/21) Career

Rebounds

7 at UNLV (1/1/22) Season Career 7 at UNLV (1/1/22)

Assists

3 at UNLV (1/1/22) Season 5 vs. San Jose State (2/8/21) Career 5 at Air Force (1/22/21)

Field Goals

4 vs. UC San Diego (12/22/21) 4 vs. Saint Mary's (12/17/21) 4 vs. Cal State Fullerton (12/8/21) 5 at Air Force (1/22/21) Career

Field Goals Attempted

10 vs. UC San Diego (12/22/21) 10 vs. UC San Diego (12/22/21)

Three-Point Field Goals

4 vs. Saint Mary's (12/17/21) Season Career 4 vs. Saint Mary's (12/17/21) 4 at Air Force (1/22/21) 4 vs. Colorado State (1/2/21)

Three-Point FG Attempted

6 vs. UC San Diego (12/22/21) Career 6 vs. UC San Diego (12/22/21) 6 at Air Force (1/22/21) 6 vs. Colorado State (1/2/21)

Free Throws

2 at UNLV (1/1/22) 2 vs. UT Arlington (11/20/21) 6 vs. Pepperdine (12/6/20)

Free Throws Attempted

2 at UNLV (1/1/22) Season 2 vs. UT Arlington (11/20/21) 8 vs. Pepperdine (12/6/20)

Steals

2 vs. Cal State Fullerton (12/8/21) Season Career 3 vs. Jackson State (11/27/18)

Blocked Shots

Season

Career 1 at New Mexico (2/5/19) 1 at San Jose State (2/2/19)

Minutes Played

38:06 at UNLV (1/1/22) Season 38:06 at UNLV (1/1/22)



2 ● ADAM SEIKO

GUARD • 6-3 • 210 • SENIOR - 3L BOSTON, MASS. (SIERRA CANYON HIGH (CALIF.)) (SAY-coe)

Quick Hits

- One of the team's top on-ball defenders.
- Can play both point and shooting guard.
- After redshirting in 2017-18, has appeared in 98-of-104 games.
- 76-of-99 career buckets (76.8 percent) have been from distance and 204-of-249 shots (81.9 percent) have come from beyond the three-point line.
- Entering 2021-22 has averaged 1.5:1 assist-to-turnover ratio and 1.48 turnovers per 40 minutes played.
- In 5 games, averaged 13.0 points (.488 FG%, .469 3FG% & 1.000 FT%), 3.4 rebounds, 2.5 assists & 1.2 steals while competing for the Ugandan National Team in AfroBasket 2021.
- His 4-of-4 shooting from beyond the arc vs. Saint Mary's (12/17) marks the ninth time in the Dutcher/Fisher era that an SDSU player has been perfect from three-point range, minimum four attempts, in a game.

Season Highlights

- Grabbed four rebounds in the season opener vs. UC Riverside (11/9).
- Scored his first points (5) of the season at Brigham Young (11/12).
- Made a pair of threes and totaled a season-best 6 points vs. Arizona State (11/18).
- Logged a season-high 32:20 at Michigan (12/4).
- Scored a season-best 11 pts vs. Cal State Fullerton (12/8) & added season-highs in buckets (4), 3-pointers (3), steals (2) and assists (1).
- Scored a season-high 12 points on 4-of-4 shooting from the bonus distance vs. Saint Mary's
- Hit his first three 3-pointers against UC San Diego (12/22) and went on to score in double figures for the third straight game, the longest such streak in his career.
- Played a career-high 38:06 at UNLV (1/1) as the team's point guard, not his normal position.

As a Junior in 2020-21

- Appeared in 27 games and earned the first start of his career vs. Colorado State (1/2).
- Averaged career-bests of 4.2 points and 2.0 rebounds in 20.1 minutes per game.
- Set career-highs with 14 pts and five assists at Air Force (1/22).
- Hit a career-high 26 3-pointers & had seven games in which he hit multiple threes.

As a Sophomore in 2019-20

- Appeared in 29 games off the bench, including a career-high 23 straight from Nov. 22-to-Feb. 22.
- A team high 71.4 percent of his field goals were from the bonus distance (20-of-28).
- Opened the season with 22 straight games with one turnover of less.

As a Redshirt Freshman in 2018-19

- Made his collegiate debut vs. Arkansas-Pine Bluff on Nov. 6, 2018, scoring two points in 11 minutes.
- Played at least 10 minutes in 22-of-32 games in which he appeared.
- Scored 13 points off the bench, a 4.3 point average, in the three games (most points off the bench for SDSU) at the Maui Jim Maui Invitational (MJMI), including going 3-for-5 (.600) from three-point range.

	2021-	-22 (jΑΜΙ	-RA-	GAN	VF 21A	1121	177				
Opponent	GS	MP	FG	3FG	FT	O-D-R	PF	TP	Α	TO	S	В
UC RIVERSIDE	*	29	0-2	0-2	0-0	0-4-4	1	0	1	1	0	0
at Brigham Young	*	30	2-7	1-5	0-0	0-3-3	1	5	1	0	1	(
ARIZONA STATE		22	2-4	2-4	0-0	0-1-1	1	6	0	0	1	(
UT ARLINGTON		16	0-4	0-3	2-2	0-1-1	0	2	0	0	0	0
vs. Georgetown		10	2-2	1-1	0-0	0-2-2	_1_	5	0	0	1	(
vs. Southern California		INJ										
LONG BEACH STATE		INJ										
at Michigan	*	32	1-5	1-5	0-0	1-1-2	0	3	1	1	1	0
CAL STATE FULLERTON	*	35	4-6	3-4	0-0	1-2-3	0	11	1	0	2	0
vs. Saint Mary's	*	32	4-4	4-4	0-1	0-2-2	2	12	_1_	1	0	0
UC SAN DIEGO	*	30	4-10	3-6	0-0	1-0-1	1	11	2	0	1	0
SAN DIEGO CHRISTIAN	Ca	nceled										
at UNLV	*	38	1-2	0-1	2-2	0-7-7	2	4	3	2	0	(
FRESNO STATE	Po	stponed										
COLORADO STATE												
at Wyoming												
at New Mexico												
UNLV												
BOISE STATE												
at Utah State												
NEW MEXICO												
at Colorado State												
at San Jose State												
AIR FORCE												
UTAH STATE												
at Fresno State												
at Boise State												
SAN JOSE STATE												
TBD												
at Nevada												

OOOL OO CALLE DV CALLE CTATICTICS

MISCELLANEOUS STATS/SAN DIEGO STATE RECORD 2021-22 Season Caree SDSU W/I Double-Figure Scoring 15-Point Games 0-0 0-0 Led SDSU in Scoring 0-0 0-0 Led SDSU in Rebounding 0-0 Led SDSII in Assists **Multiple Steals** 1-0 7-1 One Turnover or Less 7-2

Consecutive Games	Current	Long
Consecutive Games Played	5	36
Scoring A Point	9	9*
One Turnover or Less	-	22
At least One Three-Pointer	-	5
* Donotos an activo etroak		

IN THE SDSU RECORD BOOK

SINGLE SEASON

Victories

No. 29 - 27 (2019-20)

As a Freshman (2017-18) Utilized his redshirt season.

Trending

- Made 10 consecutive 3-pointers from the Cal State Fullerton game to the UC San Diego contest. Has committed one or fewer turnovers in 87-of-98 (88.8 percent) career games and he has two or fewer turnovers in 97 career games.
- Has 19 career games with multiple 3-pointers & the Aztecs are 16-3 in those games and have won 6 straight.
- For his career, he averages 1.4 turnovers per 40 minutes played & has a better than 1.57:1 assist to turnover ratio.
- His 4-of-4 shooting from beyond the arc vs. Saint Mary's (12/17) marks the ninth time in the Dutcher/Fisher era that an SDSU player has been perfect from three-point range, minimum four attempts, in a game.
- San Diego State is 36-10 (.782) in games in which Seiko has at least one 3-pointer and is 35-7 (.833) when he shoots at least 50.0 percent from the field.
- Missed two games (vs. Southern California & Long Beach State) due to a leg injury. It is the only time in his 98-game career that he has missed consecutive games.
- Scored in double figures in the three games from Cal State Fullerton to UC San Diego, the longest such streak of his collegiate career.

SEIKO CAREER STATISTICS

SEIII.	o anii	FEIV AIVIII	,,,,,,,,,,,,,,,,,,,,,,,,,,,,,,,,,,,,,,,																
Year	G-GS	MinAvg.	FG-FGA	Pct.	3P-3PA	Pct.	FT-FTA	Pct.	OR	DR	Reb	Avg.	PF-D	AT	TO	BS	ST	Pts	Avg.
18-19	32-0	389-12.2	17-40	.425	14-33	.424	21-28	.750	3	28	31	1.0	27-0	20	19	1	9	69	2.2
19-20	29-0	359-12.4	28-65	.431	20-54	.370	7-9	.778	4	26	30	1.0	27-0	16	10	0	10	83	2.9
20-21	27-7	542-20.1	34-98	.347	27-82	.329	18-23	.783	6	48	54	2.0	39-0	37	19	0	15	113	4.2
21-22	10-7	274-27.4	20-46	.435	15-35	.429	4-5	.800	3	23	26	2.6	9-0	10	5	0	7	59	5.9
TOTAL	98-14	1,564-16.0	99-249	.398	76-204	.373	50-65	.769	16	125	141	1.4	102-0	83	53	1	41	324	3.3

Points

Season 23 vs. UC Riverside (11/9/21) Career 29 vs. Colorado (2/13/21)*

Rebounds

Season 8 vs. Arizo

8 vs. Arizona State (11/18/21) 10 at Arizona State (1/28/21)* 10 vs. Washington State (1/9/20)* 10 at Arizona State (2/24/19)*

Assists

Season 6 vs. UC San Diego (12/22/21)
Career 6 vs. UC San Diego (12/22/21)
6 vs. Stanford (2/10/21)*

6 vs. UC San Diego (12/22/21) 6 vs. Stanford (3/10/21)* 6 vs. Washington State (3/2/19)* 6 vs. Stanford (2/3/19)*

Field Goals

Season 9 at Michigan (12/4/21) Career 10 vs. Washington State (1/9/20)*

Field Goals Attempted

Season 18 at UNLV (1/1/22)

18 vs. Cal State Fullerton (12/8/21) 21 vs. Arizona State (12/3/20)*

_ _

Three-Point Field Goals

Three-Point FG Attempted

Season 7 at UNLV (1/1/22)
Career 9 vs. Arizona State (12/3/20)*
9 at UCLA (1/19/20)*

Free Throws

Season 7 vs. UT Arlington (11/20/21) 7 vs. UC Riverside (11/9/21) Career 11 vs. Texas (11/22/19)*

Free Throws Attempted

Season 10 vs. Arizona State (11/18/21)
Career 11 at Washington (2/20/21)*
11 at Arizona State (1/28/21)*

11 at Arizona State (1/28/21)*
11 at Oregon State (11/25/20)*
11 vs Harvard (12/29/19)*
11 vs. Texas (11/22/19)*

Steals

Season 2 at UNLV (1/1/22) 2 vs. UC San Diego (12/22/21) 2 vs. Saint Mary's (12/17/21) 2 at Michigan (12/4/21) 2 vs. Arizona State (11/18/21) 4 vs. Colorado (3/13/19)*

Blocked Shots

Season 1 vs. Georgetown (11/25/21) 1 vs. UC Riverside (11/9/21) Career 2 vs. San Francisco (12/5/18)* 2 at Saint Mary's (12/1/18)*

Minutes Played

Season 36:11 vs. Saint Mary's (12/17/21)
Career 42 vs. Washington (2/27/20)*

DDADLEV CADEED CTATICTICS

*-at California

3 ● MATT BRADLEY

GUARD ● 6-4 ● 220 ● SENIOR - TR SAN BERNARDINO, CALIF. (WASATCH ACADEMY (UTAH)/CALIFORNIA)

2020-21 - Second-Team All-Pac-12

2019-20 - Second-Team All-Pac-12, two-time Pac-12 Player of the Week

Rankings (through the games of Jan. 5)

- NCÃA No. 165 Free Throws Made (42), No. 174 Free Throw Percentage (.792), No. 206 -Free Throw Attempts (53), No. 220 - Total Field Goal Attempts (153), No. 221 - Points per game (14.9), No. 298 - Field Goal Percentage (.405), No. 319 - Total Points (179)
- MW No. 6 Free Throw Percentage (.792), No. 13 Scoring (14.9/g), No. 14 Field Goal Percentage (.405)

Quick Hits

- In 2020-21, was 1-of-5 players in Division I to average 18.0 points per game, while shooting at least .455 from the field, .364 from the bonus distance, a minimum of .821 from the line, and grabbing 4.6 rebounds per game.
- 1,292 pts. in 85 career games entering 2021-22 (1-of 12 players nationally to score at least 1,290 points in the last three seasons) & left Cal as the No. 21 career scorer.
- Included on the Wooden, Naismith & Jerry West Shooting Guard Award watch lists.
- A physical nightmare to guard...too strong for most guards and fast for most forwards.
- Among active Division I players, ranks No. 44 in points per game (15.2), No. 46 in free throws (337), & No. 67 in total points (1,468).

Season Highlights

- Led the Aztecs w/23 points vs. UC Riverside (11/9) the most in an Aztec debut since Jerome Habel scored 23 points vs. California on Nov. 18, 2006.
- vs. UC Riverside, did not attempt a 3-pointer in a game for just the 10th time in his college career and just the second time since his freshman year (2018-19).
- Grabbed a season high 8 rebounds vs. Arizona State (11/18).
- Matched a season-best with 7 FTs and hit his first two 3-pointers vs. UT Arlington (11/20).
- Matched season bests w/ 3 assists & 1 block vs. Georgetown (11/25).
- Had 10 of the Aztecs first 12 points vs. Long Beach State (11/30).
- Had back-to-back 22 point efforts (at Michigan 12/4 & vs. Cal State Fullerton 12/8).
- Played a season-high 36:11 vs. Saint Mary's (12/17).
- Matched his career-best w/ 6 assists vs. UC San Diego (12/22).

As a Junior at California (2020-21 Season)

<u>Pac-12 Rankings:</u> No. 3 in scoring, No. 8 in free throw percentage, No. 9 in 3-point field goals, No. 24 in 3-point field goal percentage

NCAA Rankings (top-200): No. 66 in points per game, No. 78 in free throws, No. 114 in free throw percentage, No. 115 in free throw attempts, No. 145 in points, No. 198 in field goal percentage

As a Sophomore at California (2019-20 Season)

<u>Pac-12 Rankings:</u> No. 2 in free throw percentage, No. 5 in scoring, No. 7 in 3-point field goals, No. 8 in minutes, No. 10 in 3-point field goal percentage

NCAA Rankings (top-200): No. 81 in points, No. 84 in free throws, No. 98 in points per game, No. 115 in field goal attempts, No. 144 in field goals, No. 161 in free throw attempts, No. 162 in minutes, No. 169 in 3-point field goals, No. 195 in field goal percentage

	ZUZ 1 -	22 (AMI	C-D I-	UAM	E SIAI	IJП	C				
Opponent	GS	MP	FG	3FG	FT	O-D-R	PF	TP	Α	TO	S	В
UC RIVERSIDE	*	33	8-13	0-0	7-9	1-1-2	1	23	1	3	1	_1
at Brigham Young	*	23	4-11	0-2	0-0	2-1-3	3	8	2	2	0	0
ARIZONA STATE	*	30	3-11	0-4	6-10	1-7-8	3	12	1	1	2	0
UT ARLINGTON	*	33	3-9	2-5	7-7	1-5-6	3	15	3	2	0	0
vs. Georgetown	*	31	7-16	1-5	3-5	0-7-7	2	18	3	4	0	_1
vs. Southern California	*	24	1-7	0-4	1-1	0-4-4	4	3	2	1	0	0
LONG BEACH STATE	*	25	4-8	1-2	3-4	0-7-7	4	12	2	3	1	0
at Michigan	*	33	9-16	2-5	2-3	0-4-4	3	22	2	5	2	0
CAL STATE FULLERTON	*	35	8-18	2-4	4-4	1-1-2	1	22	3	2	1	0
vs. Saint Mary's	*	36	5-14	0-3	4-4	1-1-2	_1_	14	2	3	2	0
UC SAN DIEGO	*	31	5-12	3-6	0-0	1-4-5	_1_	13	6	3	2	0
SAN DIEGO CHRISTIAN		nceled										_
at UNLV	*	34	5-18	2-7	5-6	4-3-7	3	17	0	1	2	0
FRESNO STATE	Pos	stponed										
COLORADO STATE												_
at Wyoming												
at New Mexico												
UNLV												_
BOISE STATE												_
at Utah State												_
NEW MEXICO												_
at Colorado State												_
at San Jose State												
AIR FORCE												_
UTAH STATE												_
at Fresno State												_
at Boise State												_
SAN JOSE STATE												
TBD												
at Nevada												_

2021 22 CAME BY CAME STATISTICS

MISCELLANEOUS STATS/CAL & SAN DIEGO STATE RECORD

2021-2	Career			
Category	Games	SDSU W/L	Games	SDSU/Cal W/L
Double-Figure Scoring	10	9-1	81	34-47
15-Point Games	6	5-1	49	23-26
Led SDSU in Scoring	6	5-1	51	20-31
Led SDSU in Rebounding	1	1-0	14	6-8
Led SDSU in Assists	4	2-2	19	9-10
Multiple Three-Pointers	5	4-1	53	22-31
One Turnover or Less	3	2-1	33	10-23

Consecutive Games	Current	Long
Consecutive Games Played	25	70
Without Fouling Out	12	24
Scoring A Point	78	78*
At Least One Three-Pointer	2	20

As a Freshman at California (2018-19 Season)

<u>Pac-12 Rankings:</u> No. 1 in 3-point field goal percentage, No. 10 in free throw percentage

Trending

- In 6 home games (6-0) this season is averaging 16.2 points, 5.0 rebounds, 2.7 assists and 1.1 steals in 31.2 minutes.
- In 6 career games (5-1) against Mountain West opponents, five of which came while at Cal, has averaged 16.2 points (29-of-65 FG, .446; 12-of-28 3FG, .429 & 27-of-32 FT, .844), with 4.2 rebounds, 1.5 assists & 0.9 steals.
- In the last 61 games (24-37 record) has reached double figures 57 times, including 10 times (9-1) in 12 games as an Aztec.
- One of two active guards in Division I, whose first collegiate season was in 2018-19, to have at least 1,468 points, 429 rebounds and shot .431 from the floor and at least .389 from 3-point distance for his career (also: Tevin Brown at Murray State).
- Hit the first 3-pointers of the season vs. UT Arlington (11/20); that halted a streak of three consecutive games without at least one made shot from the bonus distance, the longest of his career.

RKAL	<u> JLET C</u>	<u>AKEEK SIA</u>	<u> 41121162</u>														*	- at Califori	nia <u> </u>	
Year	G-GS	MinAvg.	FG-FGA	Pct.	3P-3PA	Pct.	FT-FTA	Pct.	OR	DR	Reb	Avg.	PF-D	ΑT	TO	BS	ST	Pts	Avg.	
18-19*	31-19	880-28.0	108-263	.412	50-106	.472	68-86	.763	28	84	112	3.4	84-3	63	58	11	27	334	10.8	
19-20*	32-30	1065-33.2	181-414	.437	66-172	.384	131-151	.868	22	136	158	4.9	89-3	49	75	7	15	559	17.5	
20-21*	22-19	666-30.2	130-286	.455	40-110	.364	96-117	.821	23	79	102	4.6	59-2	37	61	4	8	396	18.0	
21-22	12-12	367-30.6	62-153	.405	13-47	.277	42-53	.792	12	45	57	4.8	9-0	27	30	2	13	162	14.7	
ΤΟΤΔΙ	97-80	2.978-30.7	481-1116	.431	169-435	.389	337-407	.828	85	344	429	4.4	261-8	176	224	24	63	1.468	15.1	

16 vs. Long Beach State (11/30/21) Season 18 vs. Boise State (2/25/21) 18 at Fresno State (2/18/21) 18 at UNLV (1/26/20)

Rebounds

7 vs. Cal State Fullerton (12/8/21) Season Career 7 vs. Cal State Fullerton (12/8/21)

Assists

8 vs. Georgetown (11/25/21) Season Career 8 vs. Georgetown (11/25/21)

8 at UNLV (3/3/21)

Field Goals

7 vs. Long Beach State (11/30/21) Season 7 vs. UC Riverside (11/9/21) 8 at Fresno State (2/18/21)

Field Goals Attempted

16 vs. UC Riverside (11/9/21) Season Career 16 vs. UC Riverside (11/9/21)

Three-Point Field Goals

2 vs. UT Arlington (11/20/21) Season Career 2 vs. UT Arlington (11/20/21) 2 vs. Boise State (2/25/21) 2 at Fresno State (2/18/21) 2 at UNLV (1/26/20)

Three-Point FG Attempted

6 at Brigham Young (11/12/21) Season Career 6 at Brigham Young (11/12/21)

Free Throws

5 vs. UT Arlington (11/20/21) 5 vs. UT Arlington (11/20/21)

Free Throws Attempted

5 vs. UT Arlington (11/20/21) Season Career 6 at UNLV (1/26/20)

Steals

4 vs. Cal State Fullerton (12/8/21) Season Career 4 vs. Cal State Fullerton (12/8/21) 4 vs. St. Katherine (12/2/20)

Blocked Shots

1 vs. Georgetown (11/25/21) 1 vs. Cal State Fullerton (12/8/21) Career 1 vs. Georgetown (11/25/21) 1 vs. Boise State (1/11/20)

1 vs. San Diego Christian (12/18/19)

1 vs. Cal State Fullerton (12/8/21)

Minutes Played

37:29 at Michigan (12/4/21) Season Career 37:29 at Michigan (12/4/21)

TREY PULLIAM

GUARD • 6-3 • 180 • SENIOR - 2L BRYAN, TEXAS (CONSOLIDATED HIGH/NAVARRO COLLEGE) (tray pull-EE-yum)

2020-21 - Honorable Mention All-Mountain West

Rankings (through the games of Jan. 5)

- NCAA No. 145- Assists-to-Turnover Ratio (1.87:1), No. 154 Minutes per Game (33:10), No. 158 - Assists per Game (3.9), No. 248 - Total Assists (43), No. 306 - Steals per Game (1.5)
- MW No. 6 Assist-to-Turnover Ratio (1.87:1), No. 8 Steals (1.45/g), No. 8 Assists (3.91/g), No. 9 - Minutes (33.2/g)

Quick Hits

- Can play both point and shooting guard & scores from all three levels.
- At the start of the 2021-22 season, among players who began their DI career in 2019-20 and are still competing, his 53 victories and .883 winning percentage (53-7) in his first two seasons rank 2nd in the NCAA and his 159 assists are tops among the group.
- Competed at Navarro College (Corsicana, Texas) for two seasons where he averaged 11.6 points, 4.9 assists and 3.6 rebounds in 58 games.
- Reached the NJCAA Division I Region XIV championship game in 2018-19.
- Finished his Navarro career ranked second in assists (283), fifth in steals (101) and 11th in scoring (671).

Season Highlights

- Scored 15 pts in the season opener vs. UC Riverside (11/9).
- In a career-high 35:55, he scored 12 points at Brigham Young (11/2) and it was the first time in his major college career the team lost when he reached double digits (8-1).
- Snatched a career-best six rebs. vs. Arizona State (11/18).
- Against UT Arlington (11/20) was 5-of-5 from the line, the first time in his major college career he had been perfect from the line w/ more than two attempts in a game & the 5 makes are a
- Recorded a season-high 16 points on 7-of-9 from the field, including 1-of-1 from the bonus distance and 1-of-2 from the line.
- Played a career-high 37:29 at Michigan (12/4).
- Grabbed a career-best 7 boards vs. Cal State Fullerton (12/8).
- Totaled 15 points each in the two games against vs. Cal State Fullerton (12/8) & Saint Mary's (12/17).
- Led the team with 7 assists vs. UC San Diego (12/22).

As a Senior (2020-21)

MW Rankings: 1st in assist-to-turnover ratio, 5th in steals, 6th in assists

NCAA Rankings: 43rd assist-to-turnover ratio, 102nd in steals, 117th in assists, 220th in assists per game, 225th in steals per game

As a Junior (2019-20)

- Made his major college debut vs. Texas Southern (11/5).
- Appeared in all 32 games as a reserve; one of six players who appeared in every contest.
- Scored a season-high 18 points on 6-of-6 shooting from the floor at UNLV (1/26), becoming the fifth player in the Dutcher/Fisher era, and first since Zylan Cheatham (vs. Savannah State, 11-28-16), to score at least 18 points without missed a shot from the field (previous four players: Cheatham, Aerick Sanders, Kyle Spain and Billy White).

7	2021-	22 (SAME	-BY-	GAM	ie stai	IST	ICS				
Opponent	GS	MP	FG	3FG	FT	O-D-R	PF	TP	Α	TO	S	В
UC RIVERSIDE	*	31	7-16	1-3	0-0	1-3-4	3	15	1	2	0	0
at Brigham Young	*	36	5-14	1-6	1-2	0-3-3	3	12	4	0	0	0
ARIZONA STATE	*	31	1-5	0-1	2-4	0-6-6	3	4	4	1	1	0
UT ARLINGTON	*	31	2-6	2-2	5-5	0-1-1	4	-11	2	1	1	0
vs. Georgetown	*	35	3-9	1-3	0-2	0-1-1	2	7_	8	_1_	3	_1
vs. Southern California	*	34	4-10	1-2	2-4	0-3-3	4	11	1	3	1	0
LONG BEACH STATE	*	24	7-9	1-1	1-2	0-1-1	2	16	5	2	2	0
at Michigan	*	37	2-9	0-2	3-4	1-4-5	4	7	2	2	2	0
CAL STATE FULLERTON	*	37	5-10	1-3	4-4	0-7-7	2	15	3	5	4	_1
vs. Saint Mary's	*	36	6-11	1-1	2-2	0-1-1	3	15	6	4	1	0
UC SAN DIEGO	*	33	1-6	1-2	1-2	0-2-2	2	4	7	2	1	0
SAN DIEGO CHRISTIAN	Car	nceled										_
at UNLV		INJ										
FRESNO STATE	Pos	stponed										
COLORADO STATE												_
at Wyoming												_
at New Mexico												
UNLV												
BOISE STATE												
at Utah State												_
NEW MEXICO												_
at Colorado State												
at San Jose State												
AIR FORCE												_
UTAH STATE												_
at Fresno State												_
at Boise State												
SAN JOSE STATE												
TBD												_
at Nevada												

MISCELLANEOUS STATS/SAN DIEGO STATE RECORD								
2021- ategory	22 Season Games	SDSU W/L	Career Games	SDSU W/L				
ouble-Figure Scoring	7	5-2	15	13-2				
5-Point Games	4	4-0	8	8-0				
ed SDSU in Scoring ed SDSU in Rebounding	3 0 8	2-1 0-1 6-7	3 1 28	3-1 0-1 21-7				
ultiple Steals ne Turnover or Less	3 4	3-0 3-2	17 48	15-2 40-8				
ategory ouble-Figure Scoring 5-Point Games and SDSU in Scoring and SDSU in Rebounding and SDSU in Assists ultiple Steals		5-2 4-0 2-1 0-1 6-2 3-0	Games 15 8 3 1 28	SI				

Consecutive Games	Current	Long
Consecutive Games Played	71	71*
Scoring A Point	25	25*
One Turnover or Less	-	8

Trending

- For his career (71 games) has a 2.17:1 assist-to-turnover ratio.
- His 30 points in the two games vs. Cal State Fullerton & Saint Mary's, is the highest two-game output of his major college career.
- In his last 22 games, has averaged 10.5 points, 4.0 assists, 3.0 rebounds compared to 4.0 points, 2.3 assists and 2.3 rebounds in his first 49 games as an Aztec.
- 13 of his 15 career double figure scoring games have come in the last 22 contests.
- Has played in every game of his major college career and has started in each of the last 39 games.
- In 22 career games vs. Mountain West competition is averaging 7.2 points, on 42.5 percent shooting (68-of-160) with 3.0 rebounds, 3.4 assists and 1.4 steals.
- When he reaches double figure scoring, SDSU is 13-2 in his Aztec career.
- In his SDSU career, when he totals at least four assists in a game, the Aztecs are 18-4.
- Has played 30+ minutes in 10-of-11 games this year, including six in a row to start the season.
- Missed the first game of his Aztecs career at UNLV (1/1), snapping a 71-game streak, which included 39 straight starts.

IN THE SDSU RECORD BOOK

SINGLE SEASON

Victories

No. 11 - 30 (2019-20)

DITITION CAREED STATISTICS

IULL	IAM C	<u>ANLLN JIF</u>	<u> </u>																
Year	G-GS	MinAvg.	FG-FGA	Pct.	3P-3PA	Pct.	FT-FTA	Pct.	OR	DR	Reb	Avg.	PF-D	AT	TO	BS	ST	Pts	Avg.
19-20	32-0	561-17.5	43-98	.439	7-21	.333	14-22	.636	12	48	60	1.9	42-1	60	28	2	19	107	3.3
20-21	28-28	730-26.1	85-207	.411	13-48	.271	20-30	.667	15	70	85	3.0	55-0	99	42	0	39	203	7.3
21-22	11-11	365-33.2	43-105	.410	10-26	.385	21-31	.677	2	32	34	3.1	32-0	43	23	2	16	117	10.6
TOTAL	71-39	1,656-23.3	171-410	.417	30-95	.316	55-83	.663	29	150	179	2.5	129-1	202	93	4	74	427	6.0

Points

Season 16 vs. Georgetown (11/25/21) Career 16 vs. Georgetown (11/25/21)

Rebounds

Season 4 vs. UT Arlington (11/20/21)
Career 5 vs. San Jose State (2/10/21)
5 vs. San Jose State (2/8/21)

<u>Assists</u>

ason 3 vs. Long Beach State (11/30/21) 3 vs. Georgetown (11/25/21) 3 vs. UT Arlington (11/20/21)

3 vs. Arizona State (11/18/21)
Career 6 vs. Wyoming (1/28/21)

Field Goals

Season 6 vs. Georgetown (11/25/21) Career 6 vs. Georgetown (11/25/21) 6 at Utah State (1/16/21)

Field Goals Attempted

Season 14 vs. Southern California (11/26/21) Career 10 vs. Arizona State (11/18/21)

Three-Point Field Goals

Season 3 vs. Georgetown (11/25/21)
Career 3 vs. Georgetown (11/25/21)

Three-Point FG Attempted

Season 6 vs. Arizona State (11/18/21) Career 6 vs. Arizona State (11/18/21)

Free Throws

Season 5 vs. UC Riverside (11/9/12) Career 5 vs. UC Riverside (11/9/12) 5 vs. Nevada (3/12/21)

Free Throws Attempted

Season 6 vs. Arizona State (11/18/21) 6 vs. UC Riverside (11/9/12) Career 7 vs. Nevada (3/12/21) 7 at Fresno State (2/20/21)

Steals

Season 3 vs. Long Beach State (11/30/21) 3 vs. Georgetown (11/25/21) 3 vs. UT Arlington (11/20/21) Career 5 at Utah State (1/16/21)

Blocked Shots

Season 1 vs. Long Beach State (11/30/21)
Career 1 vs. Long Beach State (11/30/21)
1 vs. Pepperdine (12/6/20)

Minutes Played

Season 34:50 vs. Southern California (11/26/21) Career 30:00 vs. UT Arlington (11/20/21)



5 • LAMONT BUTLER

GUARD ◆ 6-2 ◆ 200 ◆ SOPHOMORE - 1L MORENO VALLEY, CALIF. (RIVERSIDE POLY HIGH)

2020-21 - Mountain West Scholar-Athlete, Academic All-Mountain West

2021-22 - Paycom Wooden Legacy All-Tournament Team

Quick Hits

- A physical point guard, who is equally comfortable getting to the rim, shooting from midrange or dishing the ball to his teammates.
- Rated a four-star recruit by ESPN and three-star talent by Rivals.com and 247Sports.com.
- Named one of the class of 2020's top-50 point guards nationally by ESPN (No. 30).
- Passed NBA Hall of Famer Reggie Miller as Poly's all-time leading scorer with more than 1,800-career points, shooting .432 (642-of-1,485) from the floor, with 559 assists and 271 steals.
- Earned inclusion on the Paycom Wooden Legacy all-tournament team where he averaged 12.5
 points, 2.5 rebounds, 2.0 assists & had a 4.0:1 assist to turnover ratio.

Season Highlights

- Equaled a career-high 5 FTs in the season-opener vs. UC Riverside (11/9).
- Scored a career-best 14 points vs. Arizona State (11/18), including a career-high 2 threes & 5 FTs in 28:50.
- Played a career-high 30:00 & led the team w/ 3 steals vs. UT Arlington (11/20).
- Scored a career-best 16 points (6-of-6 FG & 3-of-3 3FG) vs. Georgetown in the semifinal of the
 Paycom Wooden Legacy (the first SDSU player in 26 seasons to post a perfect night shooting
 from the field with at least six field goal attempts and at least three three-point field goal
 attempts).
- Against Long Beach State reached double figure scoring for the third time this year (3-0) &
 eighth time as an Aztec (7-1).

As a Freshman (2020-21 Season)

- Is the only player to compile at least 13 points & five steals off the bench (at Utah State on 1/16) for SDSU, regardless of class, in the last 25 years.
- Combine his 13 pts & 5 steals at Utah State & he is just the third San Diego State true freshman
 to have at least that many points and steals in a game since the start of the 1996-97 season
 (Kyle Spain & Richie Williams in 2005-06).
- Was the first Aztec true freshman to start back-to-back games since Nathan Mensah on March 15 & 16, 2019 and is just the third freshman in the previous four seasons to start a game for SDSU (Matt Mitchell & Nathan Mensah).

Trending

- In the Wooden Legacy, shot .500 from the field (10-of-20), including .667 (4-of-6) from the bonus distance, while averaging 12.5 points, 2.5 rebounds, 2.0 assists and 2.0 steals.
- Appeared in the first 35 games of his college career, including two starts in 2020-21 and five games this year before an injury vs. Long Beach State shelved him.
- The team is 28-7 in games in which he has played, and is 6-1 in his starts, where he is averaging 9.7 points, 2.9 rebounds & 2.7 assists.
- Has missed the last 5 games with a fractured wrist, the longest stretch of his college career.

	UZI	-	JAM	-וע-	UAII	IF 21A	וכוו	iC)				
Opponent	GS	MP	FG	3FG	FT	O-D-R	PF	TP	A		S	В
UC RIVERSIDE		16	0-1	0-0	5-6	0-1-1	3	5	1	2	0	(
at Brigham Young		13	2-5	0-1	0-1	0-1-1	5	4	0	2	2	0
ARIZONA STATE	*	29	4-10	2-6	4-6	0-3-3	2	14	3	3	2	0
UT ARLINGTON	*	30	3-7	1-2	2-3	0-4-4	2	9	3	5	3	0
vs. Georgetown	*	20	6-6	3-3	1-2	0-2-2	4	16	3	_1_	3	0
vs. Southern California	*	35	4-14	1-3	0-0	0-3-3	1	9	1	0	1	0
LONG BEACH STATE	*	25	3-5	1-2	4-4	0-1-1	_1_	11	3	3	3	_1
at Michigan		INJ										
CAL STATE FULLERTON		INJ										
vs. Saint Mary's		INJ										
UC SAN DIEGO		INJ										
SAN DIEGO CHRISTIAN	Ca	nceled										
at UNLV		INJ										
FRESNO STATE	Po	stponed										
COLORADO STATE												
at Wyoming												
at New Mexico												
UNLV												
BOISE STATE												
at Utah State												
NEW MEXICO												
at Colorado State												
at San Jose State												
AIR FORCE												
UTAH STATE												
at Fresno State												
at Boise State												
SAN JOSE STATE												
TBD												
at Nevada												

2021 22 CAME DV CAME STATISTICS

MISCELLANEOUS STATS/SDSU RECORD

2021-				
Category	Games	SDSU W/L	Games	SDSU W/L
Double-Figure Scoring	3	3-0	8	7-1
Led SDSU in Scoring	1	1-0	1	1-0
Led SDSU in Rebounding	0	0-0	0	0-0
Led SDSU in Assists	1	1-0	5	5-0
Multiple Three-Pointers	2	2-0	3	3-0
One Turnover or Less	2	1-1	23	20-3

Consecutive Games	Current	Lone
Consecutive Games Played	35	35
Scoring A Point	11	11
One Turnover or Less	-	

* - Denotes an active streak

RIITIFR CARFFR STATISTICS

Year	G-GS	MinAvg.	FG-FGA	Pct.	3P-3PA	Pct.	FT-FTA	Pct.	OR	DR	Reb	Avg.	PF-D	AT	TO	BS	ST	Pts	Avg.
20-21	28-2	347-12.4	40-101	.396	9-31	.290	32-48	.667	5	43	48	1.7	49-1	43	35	1	24	121	4.3
21-22	7-5	168-24.0	22-48	.458	8-17	.471	16-22	.727	0	15	15	2.1	18-1	14	16	1	14	68	9.7
TOTAL	35-7	515-14.7	62-149	.416	17-48	.354	48-70	.686	5	58	63	1.8	67-2	57	51	2	38	189	5.4

Points

Season 12 vs. Long Beach State (11/30/21) Career 13 at Air Force (1/22/21)

Rebounds

Season 2 at UNLV (1/1/22)
2 vs. Saint Mary's (12/17/21)
2 at Michigan (12/4/21)
2 vs. Long Beach State (11/30/21)
2 vs. UT Arlington (11/20/21)
Career 2 at UNLV (1/1/22)

2 vs. Saint Mary's (12/17/21) 2 at Michigan (12/4/21) 2 vs. Long Beach State (11/30/21) 2 vs. UT Arlington (11/20/21)

Assists

Season 2 at UNLV (1/1/22) Career 2 at UNLV (1/1/22) 2 at Air Force (1/22/21)

Field Goals

Season 4 vs. Long Beach State (11/30/21)
Career 5 at Air Force (1/22/21)

Field Goals Attempted

Season 9 vs. Long Beach State (11/30/21)
Career 9 vs. Long Beach State (11/30/21)
9 at Air Force (1/22/21)

9 vs. St. Katherine (12/2/20)

Three-Point Field Goals
Season 2 at Michigan (12/4/21)

2 vs. Long Beach State (11/30/21)
Career 4 vs. St. Katherine (12/2/20)

Three-Point FG Attempted

Season 7 vs. Long Beach State (11/30/21)
Career 8 vs. St. Katherine (12/2/20)

Free Throws

Season 2 vs. Long Beach State (11/30/21)
Career 2 vs. Long Beach State (11/30/21)

Free Throws Attempted

Season 2 at UNLV (1/1/22)

2 vs. Long Beach State (11/30/21) Career 2 at UNLV (1/1/22)

2 vs. Long Beach State (11/30/21)

<u>Steals</u>

eason 1 at Michigan (12/4/21) 1 vs. Long Beach State (11/30/21) 1 at Brigham Young (11/12/21) 1 vs. UC Riverside (11/9/21)

Career 2 at Air Force (1/24/21)

Blocked Shots

Season Career

Minutes Played

| Season | 21:03 vs. Long Beach State (11/30/21) | Career | 21:03 vs. Long Beach State (11/30/21) |



10 • KEITH DINWIDDIE JR.

GUARD ● 6-0 ● 185 ● SOPHOMORE - SQ LOS ANGELES, CALIF. (FAIRFAX SENIOR HIGH)

Quick Hits

- A shooting guard who can provide instant offense off the bench.
- Named a three-star recruit and one of the class of 2020's top-50 shooting guards nationally (No. 47) by Rivals.com.
- As a HS senior, he earned Western League Most Valuable Player honors as well as co-Player of the Year for both the All-City Open Division & All-CIF LA City Section.
- In two varsity seasons, as a junior and senior, his team went 53-8 overall, including 22-0 in Western League action which resulted in back-to-back league championships.
- As a junior, led his team to the Los Angeles City Section Open Division championship, the No. 5
 ranking in the state and No. 22 in the nation.

Season Highlights

- Played 6 mins in the season opener vs. UC Riverside (11/9) and had one steal.
- Scored his first bucket of the campaign, a 3-pointer, at Brigham Young (11/12).
- Grabbed a career-high 2 rebounds vs. UT Arlington (11/20).
- Scored a season-high 12 points, one off his career best, vs. Long Beach State (11/30).
- Hit multiple 3-pointers in back-to-back games (vs. Long Beach State & at Michigan) for just the second time in his college career. (two in each game).
- Matched his career-best with two rebounds vs. Saint Mary's (12/17).
- Equaled his career-high with two assists at UNLV (1/1) where he also got his first career start.

As A Freshman (2020-21 Season)

- Made his college debut vs. UC Irvine (11/27) & knocked down two 3-ptrs in just over a minute
- Averaged 0.818 points per minutes played, which was tops on the squad.
- Averaged 32.7 points per 40 minutes played.

Trending

- For his career 66.7 percent of his buckets are from the bonus distance (18-of-27) and 69.0
 percent of his shots (52-of-76) are from downtown.
- His .448 field goal & .455 3-point field goal percentages were the highest among scholarship freshmen last season.
- Has appeared in 12 consecutive games to open the season, and including the NCAA tournament last year, has appeared in 13 straight games, a career-high.
- Has played double figure minutes in seven of the last nine games, including a run of five straight and a career-high 21:03 vs. Long Beach State (11/30).
- Per 40 minutes played, is averaging 15.5 points, 2.9 rebounds and 1.9 assists and 1.2 steals in 19 career games.
- In five games in which he has hit multiple 3-pointers during his career, the Aztecs are 4-1.

	LVLI		/ till		07 III	IL JIA						
Opponent	GS	MP	FG	3FG	FT	O-D-R	PF	TP	Α	TO	S	В
UC RIVERSIDE		6	0-1	0-0	0-0	0-0-0	1	0	0	0	1	0
at Brigham Young		- 11	1-4	1-4	0-0	0-0-0	0	3	1	0	1	0
ARIZONA STATE		4	1-1	0-0	0-0	0-0-0	0	2	0	1	0	0
UT ARLINGTON		12	1-3	1-2	0-0	0-2-2	0	3	0	0	0	0
vs. Georgetown		18	1-3	1-1	0-0	0-0-0	2	3	0	1	0	0
vs. Southern California		20	0-5	0-4	0-0	0-0-0	2	0	1	1	0	0
LONG BEACH STATE		21	4-9	2-7	2-2	0-2-2	1	12	1	1	1	0
at Michigan		14	3-8	2-6	0-0	0-2-2	2	8	0	1	1	0
CAL STATE FULLERTON		5	0-1	0-1	0-0	0-1-1	2	0	0	1	0	0
vs. Saint Mary's		8	1-4	0-0	0-0	0-2-2	1	2	0	0	0	0
UC SAN DIEGO		16	2-3	1-2	0-0	0-1-1	1	5	1	1	0	0
SAN DIEGO CHRISTIAN		nceled										
at UNLV	*	15	0-5	0-3	1-2	0-2-2	1	1	2	0	0	0
FRESNO STATE	Po	stponed										
COLORADO STATE												
at Wyoming												
at New Mexico												
UNLV												_
BOISE STATE												_
at Utah State												
NEW MEXICO												
at Colorado State												
at San Jose State												_
AIR FORCE												
UTAH STATE												
at Fresno State												
at Boise State												_
SAN JOSE STATE												_
TBD												
at Nevada												_

2021-22 GAME-BY-GAME STATISTICS

MISCELLANEOUS STATS/SDSU RECORD

2021-	·22 Season		Career	
Category	Games	SDSU W/L	Games	SDSU W/L
Double-Figure Scoring	1	1-0	3	3-0
Led SDSU in Scoring	0	0-0	0	0-0
Led SDSU in Rebounding	0	0-0	0	0-0
Led SDSU in Assists	0	0-0	0	0-0
Multiple Three-Pointers	2	1-1	5	4-1
One Turnover or Less	12	9-3	19	15-4

Consecutive Games	Current	Lone
Consecutive Games Played	13	13
Scoring A Point	3	
One Turnover or Less	13	13

* - Denotes an active streak

DINWIDDIE IR. CAREER STATISTICS

P1111	110016	AIV. AUIVE	FIX AIVII	91149															
Year	G-GS	MinAvg.	FG-FGA	Pct.	3P-3PA	Pct.	FT-FTA	Pct.	OR	DR	Reb	Avg.	PF-D	AT	TO	BS	ST	Pts	Avg.
20-21	7-0	44-6.3	13-29	.448	10-22	.455	0-0	.000	1	1	2	0.3	1-0	3	1	0	2	36	5.1
21-22	12-1	150-12.5	14-47	.298	8-30	.267	3-4	.750	0	12	12	1.0	13-0	6	7	0	4	39	3.3
TOTAL	19-1	194-10.2	27-76	.355	18-52	.346	3-4	.750	1	13	14	0.7	14-0	9	8	0	6	75	3.9

SEASON/CAREER HIGHS Season Career Rebounds Season Career **Assists** Season Career **Field Goals** Career **Field Goals Attempted** Season **Three-Point Field Goals** Season Career **Three-Point FG Attempted** Career Free Throws Season Career **Free Throws Attempted** Season Career <u>Steals</u> Season Career **Blocked Shots** Season Career

Minutes Played Season Career



11 • DEMARSHAY JOHNSON JR.

FORWARD • 6-9 • 225 • FRESHMAN - HS RICHMOND, CALIF. (SALESIAN COLLEGE PREP)

Quick Hits

- A 2021 graduate of Salesian College Prep in Richmond, Calif.
- A three-star recruit according to Rivals and 247Sports, who also had him rated as the No. 27
 center in the nation.
- In four seasons, he helped his team to a 101-12 record, including a 37-0 mark in Tri-County Athletic League (TCAL) play.
- The program won three TCAL championships and back-to-back (2017-18 & 2018-19) CIF North Coast Section Division III titles.
- As a sophomore earned honorable mention All-TCAL distinction as Salesian went 31-1, including 10-0 in league play.
- As a junior (2019-20) Salesian posted a 25-7 record, were TCAL champions with a 10-0 mark, and reached the semifinals of the CIF North Coast Section Open Division playoffs.
- In each of his first three years, Salesian finished the season nationally ranked No. 16 (2017-18),
 No. 14 (2018-19) and No. 31 (2019-20) according to maxpreps.com.

	2021-22 G	AMI	E-BY-	GAN	IE STA	TIST	ICS			
Opponent	GS MP	FG	3FG	FT	O-D-R	PF	TP	A TO	S	В
UC RIVERSIDE	DNP									
at Brigham Young	DNP									
ARIZONA STATE	DNP									_
UT ARLINGTON	DNP									_
vs. Georgetown	DND									
vs. Southern California	DND									
LONG BEACH STATE	DNP									
at Michigan	DND									_
CAL STATE FULLERTON	DNP									_
vs. Saint Mary's	DNP									
UC SAN DIEGO	DNP									
SAN DIEGO CHRISTIAN	Canceled									
at UNLV	DNT									_
FRESNO STATE	Postponed									_
COLORADO STATE										
at Wyoming										
at New Mexico										_
UNLV										_
BOISE STATE										_
at Utah State										
NEW MEXICO										_
at Colorado State										_
at San Jose State										_
AIR FORCE										_
UTAH STATE										_
at Fresno State										_
at Boise State										_
SAN JOSE STATE										_
TBD										_
at Nevada										

MISCELLANEOUS STATS/SAN DIEGO STATE RECORD													
2021-	22 Season		Career										
Category	Games	SDSU W/L	Games	SDSU W/L									
Double-Figure Scoring	0	0-0	0	0-0									
15-Point Games	0	0-0	0	0-0									
20-Point Games	0	0-0	0	0-0									
Led SDSU in Scoring	0	0-0	0	0-0									
Led SDSU in Rebounding	0	0-0	0	0-0									
Led SDSU in Assists	0	0-0	0	0-0									
Multiple Steals	0	0-0	0	0-0									
One Turnover or Less	0	0-0	0	0-0									

Consecutive Games	Current	Long
Double-Figure Scoring	-	
Consecutive Games Played	-	
Without Fouling Out	-	
With A Steal	-	
One Turnover or Less	-	

^{* -} Denotes an active streak

JOHNSON JR. CAREER STATISTICS

		,,,,,,,,,,,,,,,,,,,,,,,,,,,,,,,,,,,,,,,																	
Year	G-GS	MinAvg.	FG-FGA	Pct.	3P-3PA	Pct.	FT-FTA	Pct.	OR	DR	Reb	Avg.	PF-D	AT	TO	BS	ST	Pts	Avg.
21-22	0-0	0-0.0	0-0	.000	0-0	.000	0-0	.000	0	0	0	0.0	0-0	0	0	0	0	0	0.0

Points

Season Career

6 vs. Wyoming (1/30/21)

Rebounds

Season

Career 2 at Air Force (1/24/21)

<u>Assists</u>

Season Career

Field Goals

Season

Career 2 vs. Wyoming (1/30/21)

2 at Air Force (1/24/21)

Field Goals Attempted

Season 3 vs. Long Beach State (11/30/21)
Career 3 vs. Long Beach State (11/30/21)
3 at Air Force (1/24/21)

Three-Point Field Goals

Season Career

Three-Point FG Attempted

Concon

Career 2 vs. Long Beach State (11/30/21)

Free Throws

Season

Career 2 vs. Wyoming (1/30/21)

Free Throws Attempted

Season

Career 2 vs. Wyoming (1/30/21) 2 at Air Force (1/24/21)

Steals

Season

Season 1 vs. Long Beach State (11/30/21)

1 vs. Georgetown (11/25/21) Career 1 vs. Long Beach State (11/30/21)

1 vs. Georgetown (11/25/21)

Blocked Shots

Career

Minutes Played

Season 2:53 vs. Long Beach State (11/30/21)
Career 3:44 vs. St. Katherine (12/2/20)



14 • CADE ALGER

FORWARD • 6-9 • 190 • SOPHOMORE - SQ RIPON, CALIF. (RIPON CHRISTIAN HIGH/SEATTLE U)

2020-21 - Academic All-Mountain West

Quick Hits

A non-scholarship player in his second season and has 11 appearances as an Aztec.

Season Highlights

- Made his season debut vs. Georgetown (11/25) and picked up the first steal of his career.
- Played a season-best 2:53 vs. Long Beach State (11/30), where he matched his career-high with three shots

As a Sophomore (2021-22 Season)

• Made his season debut vs. Georgetown (11/25) where he picked up the first steal of his career.

As a Redshirt Freshman (2020-21 Season)

- Made his collegiate debut vs. UC Irvine (11/27).
- Saw a season-high 3:44 of action vs. St. Katherine (12/2).
- Recorded his first collegiate points at Air Force (1/22).
- Scored four points and grabbed the first two rebounds of his career at Air Force (1/24).
- Went 2-of-2 from the floor & the line against Wyoming (1/30) to set a career-high w/6 pts.
- Scored in back-to-back games (at Air Force 1/22 & 1/24) for the first time in his college career.
- Five consecutive appearances (Jan. 22 at Air Force-to-Feb. 8 vs. San Jose State) are a career-high.

As a Freshman at Seattle U (2019-20 Season)

Utilized his redshirt season.

High School

- A graduate of Ripon (Calif.) Christian High School.
- As a senior averaged 18.0 points, 13.2 rebounds and 3.0 assists (according to MaxPreps.com) and finished his career with more than 1.000 points.
- Led his team to a 20-11 record, 10-2 in Trans Valley League (TVL) play, and a berth in the CIF state tournament in 2018-19 and a two-time first-team All-TVL selection.
- In his senior year (2018-19) was named a first-team Front Row Preps All-Region and CalHiSports.
 com All-State performer as well as D5 Scholar Athlete of the Year.
- As a junior, led the team to the CIF Sac-Joaquin Division 6 Section championship, was named Modesto Bee All-District Team and earned the CIF Sac-Joaquin Sportsmanship Award.

2021-22 GAME-BY-GAME STATISTICS Opponent GS MP FG 3FG FT O-D-R PF TP A TO S B													
Opponent	GS MP	FG	3FG	FT	O-D-R	PF	TP	A	TO	S	В		
UC RIVERSIDE	DNP												
at Brigham Young	DNP												
ARIZONA STATE	DNP												
UT ARLINGTON	DNP												
vs. Georgetown	1	0-0	0-0	0-0	0-0-0	0	0	0	0	1	0		
vs. Southern California	DNP												
LONG BEACH STATE	3	0-3	0-2	0-0	0-0-0	1	0	0	0	1	0		
at Michigan	DNP												
CAL STATE FULLERTON	DNP												
vs. Saint Mary's	DNP												
UC SAN DIEGO	11	0-0	0-0	0-0	0-0-0	0	0	0	1	0	0		
SAN DIEGO CHRISTIAN	Canceled												
at UNLV	DNP												
FRESNO STATE	Postponed												
COLORADO STATE													
at Wyoming													
at New Mexico													
UNLV													
BOISE STATE													
at Utah State													
NEW MEXICO													
at Colorado State													
at San Jose State													
AIR FORCE													
UTAH STATE													
at Fresno State													
at Boise State													
SAN JOSE STATE													
TBD													
at Nevada													

OCCUPANT DV CAME CTATICTICS

(AL-jer)

MISCELLANEOUS STATS/SAN DIEGO STATE RECORD 2020-21 Season Career SDSU W/I Double-Figure Scoring 0-0 0-0 15-Point Games 0-0 0-0 Led SDSU in Scoring 0-0 0-0 Led SDSU in Rebounding 0-0 0-0 Led SDSU in Assists 0-0 0-0 **Multiple Three-Pointers** 0-0 0-0 10-1 One Turnover or Less 3-0 **Consecutive Games** Long Consecutive Games Played Without Fouling Out 11* Scoring A Point

11*

11

VEAFIL AUTER AIVIDAILE	A	L G	ER	CAREER	STATIST	<u>ICS</u>
------------------------	---	------------	----	--------	----------------	------------

ALVE	II AUII	FFIX SIAII	<u> </u>																
Year	G-GS	MinAvg.	FG-FGA	Pct.	3P-3PA	Pct.	FT-FTA	Pct.	OR	DR	Reb	Avg.	PF-D	ΑT	TO	BS	ST	Pts	Avg.
20-21	8-0	17-2.1	5-6	.833	0-0	.000	3-5	.600	2	0	2	0.3	1-0	0	1	0	0	13	1.6
21-22	3-0	5-1.7	0-3	.000	0-2	.000	0-0	.000	0	0	0	0.0	1-0	0	1	0	2	0	0.0
TOTAL	11-0	22-2.0	5-9	.556	0-2	.000	3-5	.600	2	0	2	0.2	2-0	0	2	0	2	13	1.2

At Least One Three-Pointer
One Turnover or Less
* - Denotes an active streak

Season 11 at UNLV (1/1/22) 23 at Fordham (1/27/21)* Career

Rebounds

6 vs. UC Riverside (11/9/21) Season Career 6 vs. UC Riverside (11/9/21)

6 vs. Rhode Island (2/27/21)*

Assists Season

2 vs. UC San Diego (12/22/21) 2 vs. Cal State Fullerton (12/8/21)

5 vs. Rhode Island (2/27/21)*

Field Goals

5 at UNLV (1/1/22) Season Career 8 at Fordham (1/27/21)*

Field Goals Attempted

7 vs. Long Beach State (11/30/21) 15 at Fordham (1/27/21)*

Three-Point Field Goals

1 at UNLV (1/1/22) 1 vs. Saint Mary's (12/17/21) 1 vs. Cal State Fullerton (12/8/21)

1 at Michigan (12/4/21) 1 vs. Long Beach State (11/30/21)

7 at Fordham (1/27/21)* Career

Three-Point FG Attempted

3 vs. Long Beach State (11/30/21) Career 11 at Fordham (1/27/21)*

Free Throws

4 vs. UC Riverside (11/9/21) Season 8 vs. Rhode Island (2/27/21)*

Free Throws Attempted

5 vs. UC Riverside (11/9/21) Season 9 vs. Rhode Island (2/27/21)* Career

<u>Steals</u>

2 vs. UC San Diego (12/22/21) Career 3 vs. Richmond (3/4/21)*

Blocked Shots

2 at UNLV (1/1/22)

2 vs. Long Beach State (11/30/21) 3 vs. Rhode Island (2/27/21)*

Minutes Played

18:19 vs. Long Beach State (11/30/21) Season 34 vs. Rhode Island (2/27/21)* Career

* - at Duquesne



20 ● CHAD BAKER-MAZAR

GUARD • 6-7 • 190 • SOPHOMORE - TR SANTO DOMINGO, DOMINICAN REPUBLIC (SPIRE ACADEMY (OHIO)/DUQUESNE)

Quick Hits

- One of 15 players nationally to average 15.6 points, 4.7 rebounds, 1.9 assists, 1.6 steals and 1.4 blocks per 40 minutes played, 1-of-4 to return this season and the only underclassman in
- His 41.7 percent from the bonus distance last year was the second highest for a freshman in Duquesne history, led the team, and would have ranked No. 4 on SDSU's Division I freshman
- One of two players in the nation last year to go at least 5-of-5 from distance, dish out at least five assists and nab at least three steals in a game. Baker-Mazara did it against Rhode Island
- Is believed to be the first Aztecs basketball player to hail from the Dominican Republic.

- Made his Aztec debut vs. UC Riverside (11/9) where he equaled his career-best w/ 6 rebs.
- Against UT Arlington (11/20), picked up his first assist as an Aztec.
- Recorded season-bests in points (7), 3-pointers (1), minutes (18) & blocks (2) vs. Long Beach
- Matched his season bests w/7 points & one 3-pointer at Michigan (12/4).
- Set season-highs in FGs (3) & assists (2) vs. UC San Diego (12/22).
- Notched a season-high with 11 points at UNLV (1/1) where he was 5-of-6 from the floor, including going 1-of-1 from thet bonus distance.

As a Freshman at Duquesne (2020-21 Season)

A-10 Rankings: 3rd in 3-point field goal percentage. 11th in blocked shots NCAA Rankings: 268 in blocked shots per game

Trending

- Has scored 40 of his 53 points on the season in the last six contests and is the best 6-game output
- Per 40 minutes played this season is averaging 15.8 points, 5.3 rebounds, 1.9 assists and 1.6 steal and 1.6 blocks.
- Has appeared in the scoring column in 24 of his 27 career games, including 10 of 12 games as
- In 12 career home games averages 7.9 points, 2.8 rebounds & 1.6 assists, 1.0 steals and 1.0 blocks while shooting 26-of-68 (.382) from the field, 14-of-36 (.389) from beyond the arc and 29-of-31 (.935).
- In 15 career games in which he has made at least one 3-pointer his team is 11-4, including 4-1 as an Aztec, and in those games he is shooting .545 from the bonus distance (30-of-55).
- Has a 3-pointer in five of his last six contests and is shooting .500 (5-of-10) from beyond the arc in those games.

Opponent UC RIVERSIDE 1-4 0-1 4-5 0-6-6 0-2 0-0 0-1-1 ARIZONA STATE 1-4 0-1 2-2 1-1-2 UT ARLINGTON 10 0-3 0-1 2-2 0-0-0 0-1 0-0 0-0 0-1-1 vs. Georgetown vs. Southern California 0-1 0-1 0-0 0-0-0 LONG BEACH STATE 2-7 1-3 2-2 0-2-2 at Michigan 2-4 1-2 2-2 0-1-1 CAL STATE FULLERTON 1-2 0-0 0-3-3 vs. Saint Mary's 1-2 1-1 0-0 0-1-1 10 3-6 0-1 0-0 0-0-0 UC SAN DIEGO SAN DIEGO CHRISTIAN Canceled 18 5-6 1-1 0-0 0-5-5 2 11 at UNLV FRESNO STATE COLORADO STATE at Wyoming at New Mexico UNLV BOISE STATE at Utah State NEW MEXICO at Colorado State at San Jose State UTAH STATE at Fresno State at Boise State SAN JOSE STATE TRD at Nevada

2021-22 GAME-BY-GAME STATISTICS

FT O-D-R

FG 3FG (MUH-zar-uh)

MISCELLANEOUS STATS/SAN DIEGO STATE & DUQUESNE RECORD

2021-	22 Season		Career	
Category	Games	SDSU W/L	Games	SDSU & DU W/L
Double-Figure Scoring	1	1-0	6	5-1
15-Point Games	0	0-0	4	4-0
Led SDSU in Scoring	0	0-0	3	3-0
Led SDSU in Rebounding	0	0-0	0	0-0
Led SDSU in Assists	0	0-0	1	1-0
Multiple Three-Pointers	0	0-0	6	4-2
One Turnover or Less	10	7-3	22	12-10

Consecutive Games	Current	Long
Consecutive Games Played	15	15*
Without Fouling Out	14	14*
Scoring A Point	6	17
At Least One Three-Pointer	1	4
One Turneyer or Less		11*

BAKE	R-MA	ZARA CAR	REER STAT	<u> </u>	5												*-	at Duques	ne
Year	G-GS	MinAvg.	FG-FGA	Pct.	3P-3PA	Pct.	FT-FTA	Pct.	OR	DR	Reb	Avg.	PF-D	AT	TO	BS	ST	Pts	Avg.
20-21*	15-13	366-24.4	46-105	.438	25-60	.417	26-32	.813	10	33	43	2.9	45-4	17	13	13	15	143	9.5
21-22	12-0	129-10.8	18-48	.375	5-16	.313	12-13	.923	1	21	22	1.8	12-0	6	7	7	5	53	4.4
TOTAL	27-12	405-10 2	44 159	410	20.74	205	20 45	0//	11	EA	4.5	9.4	E7 /	99	20	20	20	104	7 2

Season

Career 2 vs. San Jose State (2/8/21)

2 vs. Texas Southern (11/5/19)

Rebounds

1 vs. San Jose State (2/8/21)

1 vs. UC Irvine (11/27/20)

Assists

Season Career

1 vs. Wyoming (1/30/21)

1 at Air Force (1/22/21)

1 vs. St. Katherine (12/2/20)

1 vs. New Mexico (2/11/20)

1 vs. Cal Poly (12/28/19)

Field Goals

Season

Career 1 vs. San Jose State (2/8/21)

1 vs. Wyoming (1/28/21)

1 vs. Texas Southern (11/5/19)

Field Goals Attempted

1 vs. Long Beach State (11/30/21)

1 vs. Georgetown (11/25/21)

2 vs. San Diego Christian (12/18/19)

2 vs. Texas Southern (11/5/19)

Three-Point Field Goals

Season Career

Three-Point FG Attempted

Season

1 vs. San Diego Christian (12/18/19) Career

Free Throws

Season

Career 1 vs. Cal Poly (12/28/19)

Free Throws Attempted

Season

Career 2 vs. Cal Poly (12/28/19)

<u>Steals</u>

Season Career

1 vs. San Jose State (2/8/21) 1 vs. Wyoming (1/30/21) 1 at Air Force (1/22/21)

1 vs. Texas Southern (11/5/19)

Blocked Shots

Career

Minutes Played

2:53 vs. Long Beach State (11/30/21) Season 4 vs. San Diego Christian (12/18/19)



21 • JARED BARNETT

GUARD • 6-1 • 145 • JUNIOR - SQ PLAYA VISTA, CALIF. (WESTCHESTER HIGH)

2020-21 - Mountain West Scholar-Athlete, Academic All-Mountain West

Quick Hits

A non-scholarship player who has appeared in 22 games in two-plus seasons as an Aztec.

- Made his season debut vs. Georgetown (11/25) and attempted his first shot of the campaign.
- Played a season-best 2:53 vs. Long Beach State (11/30).

As a Junior (2021-22 Season)

Made his season debut vs. Georgetown (11/25) where he attempted his first shot of the campaign.

As A Sophomore (2020-21 Season)

- Made his season debut vs. UC Irvine (11/27) and grabbed his first collegiate rebound.
- In a season-high 3:44 vs. St. Katherine (12/2) picked up his first assist and attempted his first
- Scored vs. Wyoming (1/28) & vs. San Jose State (2/8).

As A Freshman (2019-20 Season)

- Made his collegiate debut vs. Texas Southern (11/5).
- Bucket came vs. Texas Southern where he also picked up his steal.

- A 2019 graduate of Westchester High School in Los Angeles, Calif.
- Earned second-team All-Western League honors as a senior after averaging 13.0 points, 6.0 assists and 3.0 rebounds per game.

2021-22 G	AM	E-BY-	GAN	NE STA	TIST	ICS				
GS MP	FG	3FG	FT	O-D-R	PF	TP	Α	TO	S	В
DNP										
DNP										
DNP										
DNP										
1	0-1	0-0	0-0	0-0-0	0	0	0	0	0	0
DNP										
3	0-1	0-0	0-0	0-0-0	0	0	0	0	0	0
DNP										
DNP										
DNT										
2	0-0	0-0	0-0	0-0-0	0	0	0	0	0	0
	0-0	0-0	0-0	0-0-0	0	0	0	1	0	0
Postponed										
	GS MP DNP DNP DNP DNP DNP 1 DNP 3 DNP DNP	GS MP FG DNP DNP DNP 1 0-1 DNP 3 0-1 DNP DNP DNP DNP Canceled 2 0-0	GS MP FG 3FG DNP DNP DNP 1 0-1 0-0 DNP 3 0-1 0-0 DNP DNP DNP DNP DNT 2 0-0 0-0 Canceled	GS MP FG 3FG FT DNP DNP DNP 1 0-1 0-0 0-0 DNP 3 0-1 0-0 0-0 DNP DNP DNP DNP Canceled 2 0-0 0-0 0-0 0-0	GS MP FG 3FG FT O-D-R	GS MP FG 3FG FT O-D-R PF DNP	DNP DNP	GS MP FG 3FG FT O-D-R PF TP A DNP DNP 1 0-1 0-0 0-0 0-0 0-0 0 0 0 0 DNP 3 0-1 0-0 0-0 0-0 0-0 0 0 0 0 DNP DNP DNP DNP DNP Canceled 2 0-0 0-0 0-0 0-0 0-0 0 0 0	GS MP FG 3FG FT O-D-R PF TP A TO DNP DNP DNP 1 0-1 0-0 0-0 0-0 0-0 0 0 0 0 0 DNP 3 0-1 0-0 0-0 0-0 0 0 0 0 0 0 DNP DNP DNP DNP DNP Canceled 2 0-0 0-0 0-0 0-0 0 0 0 0 0 0	GS MP FG 3FG FT O-D-R PF TP A TO S DNP DNP DNP 1 0-1 0-0 0-0 0-0 0-0 0 0 0 0 0 0 DNP 3 0-1 0-0 0-0 0-0 0-0 0 0 0 0 0 0 DNP DNP DNP DNP DNP Canceled 2 0-0 0-0 0-0 0-0 0 0 0 0 0 0

MISCELLANEOUS STATS/SAN DIEGO STATE RECORD 2020-21 Season <u>Category</u> <u>Double-Figure Scoring</u> SDSU W/I SDSU W/L Games Games 0-0 0-0 15-Point Games 0-0 0-0 Led SDSU in Scoring 0-0 0-0 Led SDSU in Rebounding 0-0 0-0 Led SDSU in Assists 0-0 0-0 **Multiple Three-Pointers** 0-0 0-0 One Turnover or Less 4-0 **Consecutive Games** Current Long Consecutive Games Played Without Fouling Out 22 22* Scoring A Point At Least One Three-Pointer One Turnover or Less 22*

BARNETT CARFFR STATISTICS

PAINI	APII A	AILEEL SIF	11121162																
Year	G-GS	MinAvg.	FG-FGA	Pct.	3P-3PA	Pct.	FT-FTA	Pct.	OR	DR	Reb	Avg.	PF-D	AT	TO	BS	ST	Pts	Avg.
19-20	10-0	16-1.6	1-6	.167	0-1	.000	1-2	.500	0	0	0	0.0	5-0	2	2	0	1	3	0.3
20-21	8-0	17-2.1	2-3	.667	0-0	.000	0-0	.000	0	2	2	0.3	1-0	4	3	0	3	4	0.5
21-22	4-0	8-2.0	0-2	.000	0-0	.000	0-0	.000	0	0	0	0.0	0-0	0	1	0	0	0	0.0
TOTAL	22-0	41-19	3-11	273	0-1	000	1-2	500	0	2	2	0.1	6-0	6	6	0	4	7	0.3

Points

Season 8 vs. Georgetown (11/25/21)
Career 25 at Pepperdine (1/25/20)*

Rebounds

Season 4 at UNLV (1/1/22)

4 vs. Long Beach State (11/30/21) Career 11 vs. Santa Clara (2/15/18)*

<u>Assists</u>

Season Career

2 vs. Pacific (1/16/20)* 2 vs. Grambling (12/15/18)*

Field Goals

Season 4 vs. Georgetown (11/25/21) Career 9 at Pepperdine (1/25/20)* 9 vs. Maine (11/16/19)*

Field Goals Attempted

Season 7 vs. Georgetown (11/25/21) Career 12 at Pepperdine (1/25/20)*

Three-Point Field Goals

Season

Career 1 at San Francisco (2/27/20)* 1 at Pepperdine (1/25/20)* 1 vs. Pepperdine (2/1/18)*

Three-Point FG Attempted

Season 1 vs. UC Riverside (11/9/21)
Career 1 vs. UC Riverside (11/9/21)
1 vs. Santa Clara (3/5/20)*
1 at San Francisco (2/27/20)*
1 at Pepperdine (1/25/20)*
1 vs. Pepperdine (2/1/18)*
1 vs. Oklahoma (11/24/17)*
1 vs. Walla Walla (11/14/17)*

Free Throws

Season 1 vs. Long Beach State (11/30/21)
1 at Brigham Young (11/12/21)
1 vs. UC Riverside (11/9/21)
Career 6 at Pepperdine (1/25/20)*
6 at San Diego (2/21/19)*

Free Throws Attempted

Season 2 vs. Long Beach State (11/30/21) 2 at Brigham Young (11/12/21) 2 vs. UC Riverside (11/9/21) Career 12 vs. Florida A&M (12/16/19)*

Steals

Season

Career 4 vs. Ball State (12/25/19)*

Blocked Shots

Season 1 vs. UC San Diego (12/22/21) 1 vs. Long Beach State (11/30/21) 1 vs. UC Riverside (11/9/21) Career 4 at Saint Mary's (1/30/20)* 4 at Santa Clara (1/6/18)*

Minutes Played

Season 11:19 vs. Georgetown (11/25/21)
Career 38 at Santa Clara (1/6/18)*

* - at Portland



22 • TAHIROU DIABATE

FORWARD • 6-9 • 225 • SENIOR - TR (tuh-HERO DEE-uh-BOT-aye)
BAMAKO, MALI (TEIKYO NAGAOKA HIGH (NIIGATA, JAPAN)/PORTLAND)

Quick Hits

- A transfer who is immediately available and has one year of eligibility remaining.
- Opted out of the 2020-21 season.
- Has appeared in the scoring column in 93-of-101 career games & 66 of the last 70 games in which
 he has competed
- Speaks five languages: Bambara (native language of Mali), English, French, Spanish and Japanese.

Season Highlights

- Made his Aztec debut vs. UC Riverside (11/9) with a block, two boards and one point.
- Versus Georgetown (11/25), had his best outing as an Aztec with 8 pts (4-of-7 FG) & 3 rebs (2 on the offensive glass) in 11 mins.
- Grabbed a season-high four rebounds vs. Long Beach State (11/30).
- Equaled his season-best with four rebounds at UNLV (1/1).

As A Senior at Portland (2020-21 Season)

Did not compete.

As A Junior at Portland (2019-20 Season)

WCC Rankings: No. 7 in offensive rebounds, No. 8 in blocks, No. 17 in rebounds

- A starter in all 31 games in which he appeared.
- Shot .500+ in 23 games, including a streak of 15 games from: at San Jose State (11/10)-to-vs. San Francisco (1/4).
- Led the team in offensive boards and ranked No. 2 in FG%, blocks, rebounds, defensive boards, FTA, FTM & FGM.

As A Sophomore at Portland (2018-19 Season)

WCC Rankings: No. 13 in blocks

- Led the team with a .544 FG% and ranked No. 2 in offensive rebounds & blocks.
- Ranked in the top-5 on the squad in steals, rebounds, points, FGA, FGM, FTM.

As A Freshman at Portland (2017-18 Season)

WCC Rankings: No. T-11 in blocks

- Made his collegiate debut vs. Portland State (11/11).
- Reached double figure scoring eight times, including a season-high 19 points vs. Pepperdine (2/1).

Trendina

- In 5 career games against Mountain West opposition (3-2) is averaging 4.4 points (9-of-17 FG, .529) and 3.6 rebounds.
- Did not play from Dec. 4 (at Michigan) to Dec. 17 (vs. Saint Mary's), a span of three games. It's
 the first time in his collegiate career that he had missed consecutive games.
- One of four active 6-9 or taller players who began their collegiate career in 2017-18 to have a
 career field goal percentage of at least .543, 3-point percentage of at least .375 and a minimum
 of 400 rebounds.

	2021-22 (SAMI	E-BY-	GAN	NE STA	TIST	ICS				
Opponent	GS MP	FG	3FG	FT	O-D-R	PF	TP	Α	TO	S	В
UC RIVERSIDE	10	0-1	0-1	1-2	0-2-2	1	1	0	0	0	_1
at Brigham Young	10	0-1	0-0	1-2	0-3-3	_1_	_1_	0	0	0	0
ARIZONA STATE	4	0-2	0-0	0-0	0-0-0	1	0	0	0	0	0
UT ARLINGTON	DNP										
vs. Georgetown	- 11	4-7	0-0	0-0	2-1-3	2	8	0	1	0	0
vs. Southern California		0-0	0-0	0-0	0-1-1	1	0	0	1	0	0
LONG BEACH STATE	10	1-4	0-0	1-2	2-2-4	1	3	0	0	0	_1
at Michigan	INJ										
CAL STATE FULLERTON	INJ										
vs. Saint Mary's	DNP										
UC SAN DIEGO	5	1-1	0-0	0-0	1-0-1	0	2	0	0	0	_1
SAN DIEGO CHRISTIAN	Canceled										
at UNLV	5	0-4	0-0	0-0	2-2-4	0	0	0	0	0	0
FRESNO STATE	Postponed										
COLORADO STATE											
at Wyoming											
at New Mexico											
UNLV											
BOISE STATE											
at Utah State											
NEW MEXICO											_
at Colorado State											
at San Jose State											_
AIR FORCE											
UTAH STATE											
at Fresno State											_
at Boise State											
SAN JOSE STATE											_
TBD											_
at Nevada											

MISCELLANEOUS STATS/PORTLAND & SAN DIEGO STATE RECORD

2021-2	22 Season		Career	
Category	Games	SDSU W/L	Games	SDSU & UP W/L
Double-Figure Scoring	0	0-0	26	7-19
15-Point Games	0	0-0	7	2-5
Led SDSU in Scoring	0	0-0	8	1-7
Led SDSU in Rebounding	0	0-0	20	4-16
Led SDSU in Assists	0	0-1	1	0-1
Multiple Three-Pointers	0	0-0	0	0-0
One Turnover or Less	8	7-2	57	24-33

Consecutive Games	Current	Lon
Consecutive Games Played	2	7
Without Fouling Out	8	2
Scoring A Point	-	3.
At Least One Three-Pointer	-	
One Turnover or Less	7	

^{* -} Denotes an active streak

DIAB	<u>ate ca</u>	<u>REER STA</u>	<u> </u>															* - at Po	rtland_
Year	G-GS	MinAvg.	FG-FGA	Pct.	3P-3PA	Pct.	FT-FTA	Pct.	OR	DR	Reb	Avg.	PF-D	ΑT	TO	BS	ST	Pts	Avg.
17-18*	30-22	593-19.8	80-142	.563	1-4	.250	30-57	.526	43	82	125	4.2	73-2	4	34	24	19	191	6.4
18-19*	32-17	443-13.8	74-136	.544	0-0	.000	33-65	.508	32	70	102	3.2	85-2	4	45	24	17	181	5.7
19-20*	31-31	635-20.5	118-214	.551	2-3	.667	61-107	.570	55	102	157	5.1	93-5	13	62	25	19	299	9.6
21-22	8-0	56-7.0	6-20	.300	0-1	.000	3-6	.500	7	11	18	2.3	7-0	0	2	3	0	15	1.9
TOTAL	101-70	1,727-17.1	278-512	.543	3-8	.375	127-235	.540	137	265	402	4.0	258-9	21	143	76	55	686	6.8

SFASON/CARFFR HIGHS

9 vs. UT Arlington (11/20/21) Season 12 vs. San Jose State (2/8/21)

Rebounds

4 vs. Cal State Fullerton (12/8/21)

4 vs. UT Arlington (11/20/21)

8 vs. Catholic University (12/12/17)* Career

Assists

1 vs. UC San Diego (12/22/21) Season 1 vs. Cal State Fullerton (12/8/21)

1 at Michigan (12/4/21) 1 vs. Southern California (11/26/21)

1 vs. UC Riverside (11/9/21) 3 vs. UC Irvine (11/27/20)

Field Goals

2 vs. Cal State Fullerton (12/8/21) 2 vs. UT Arlington (11/20/21)

5 vs. Pepperdine (12/6/20)

Field Goals Attempted

5 vs. Cal State Fullerton (12/8/21) Career 7 at Utah State (1/16/21)

Three-Point Field Goals

1 vs. Saint Mary's (12/17/21) 1 vs. Cal State Fullerton (12/8/21) 1 vs. Arizona State (11/18/21) 1 vs. UC Riverside (11/9/21) Career 1 vs. Cal State Fullerton (12/8/21)

1 vs. Arizona State (11/18/21) 1 vs. UC Riverside (11/9/21)

1 vs. Boise State (2/25/21) 1 vs. San Jose State (2/10/21) 1 vs. Colorado State (1/4/21)

1 vs. Brigham Young (12/18/20) 1 vs. UC Irvine (11/27/20) 1 - seven times at Maryland

Three-Point FG Attempted
Season 3 vs. Cal State Fullerton (12/8/21) 3 vs. Georgetown (11/25/21) 3 vs. UC Riverside (11/9/21) Career 3 vs. Cal State Fullerton (12/8/21) 3 vs. Georgetown (11/25/21) 3 vs. UC Riverside (11/9/21) 3 vs. Boise State (2/25/21) 3 at Utah State (1/14/21) 3 vs. UC Irvine (11/27/20)

Free Throws

5 vs. UT Arlington (11/20/21) Season Career 8 vs. San Jose State (2/8/21)

Free Throws Attempted

6 vs. UT Arlington (11/20/21) Season Career 10 vs. San Jose State (2/8/21)

Steals

1 vs. Cal State Fullerton (12/8/21) Season 3 vs. Pepperdine (12/6/20) Career

Blocked Shots

3 vs. UC Riverside (11/9/21) Season 3 vs. UC Riverside (11/9/21) Career

Minutes Played

29:20 vs. Cal State Fullerton (12/8/21) Season 29:20 vs. Cal State Fullerton (12/8/21) Career

*-at Maryland

23 • JOSHUA TOMAIC

FORWARD • 6-9 • 230 • SENIOR - 1L LANZAROTE, CANARY ISLANDS, SPAIN (CANARIAS ACADEMY/MARYLAND)

UC RIVERSIDE

at Brigham Young

ARIZONA STATE

UT ARLINGTON

vs. Georgetown

at Michigan

vs. Southern California

LONG BEACH STATE

CAL STATE FULLERTON

vs. Saint Mary's

UC SAN DIEGO SAN DIEGO CHRISTIAN

FRESNO STATE

at Wyoming

at New Mexico

BOISE STATE

NEW MEXICO

at Colorado State

at San Jose State

UTAH STATE

at Fresno State

at Boise State

at Nevada

SAN JOSE STATE

UNLV

COLORADO STATI

2020-21 - Mountain West Scholar-Athlete, Academic All-Mountain West, Aztec Scholar-Athlete

Quick Hits

- Is reported to be the first Canarian to compete for an NCAA collegiate basketball program.
- Speaks Spanish, English, German and Croatian.
- Has a 7-1 wing span and can play with his back to the basket, step out and hit from long range as well as run the floor.
- In his first 28 games at SDSU had 128 pts. versus 83 total points in 62 appearances in his three seasons at Maryland and, through his first 24 games as an Aztec had more than doubled his highest single-season point total (57 pts as a freshman in 26 games).

Season Highlights

- Set a career-high with three blocks in the season opener vs. UC Riverside (11/9).
- At Brigham Young (11/12), grabbed a season-best three rebounds.
- Was 5-of-6 from the line, scored 9 points and grabbed 4 boards, all season-bests vs. UT Arlington
- Logged a career-high 29:20 vs. Cal State Fullerton (12/8).
- Hit a 3-pointer in back-to-back games (Cal State Fullerton & vs. Saint Mary's), trailing only a three-game streak at Maryland from 1/11/18-to-1/18/18.

As a Senior (2020-21 Season)

- Made Aztec debut vs. No. 22/21 UCLA (11/25) & in 15 minutes grabbed 3 rebs, had one assist and one steal along with 9 pts.
- Set a career-best with 12 points vs. San Jose State (2/8), including going 8-of-10 from the line and equaled his season-high with 7 rebounds.
- .505 FG percentage ranked No. 2 on the team among those with at least double-digit FG attempts.

As a Junior at Maryland (2019-20 Season)

- Appeared in 16 games, all off the bench.
- Shot .727 (8-of-11) from the floor.
- Scored eight of his 18 points on the season (44.4 percent) in the final three games of the year.
- Played a key role in helping Maryland win a share of the 2020 Big Ten RS championship.

As A Sophomore at Maryland (2018-19 Season)

- Appeared in 21 games with one starting assignment, vs. Radford.
- Grabbed a season-high five boards vs. North Carolina A&T, which included a season-best two on the offensive glass.

As A Redshirt Freshman at Maryland (2017-18 Season)

- Appeared in 26 games with one start coming at Indiana.
- Totaled four games with five or more rebounds, including a career-best eight vs. Catholic University.
- In three games, vs. Catholic University, Iowa and Wisconsin, ripped down a season and career-high three offensive rebounds.

As A Freshman at Maryland (2016-17 Season)

- Utilized his redshirt season.
- Represented Spain in the 2017 FIBA Americas U19 Championships in Cairo, Egypt.

MISCELLANEOUS STATS/MARYLAND & SAN DIEGO STATE RECORD

2021-22 GAME-BY-GAME STATISTICS

1-3 1-3 1-2 0-1-1

0-1 0-0

1-1 0-0

1-3 0-2

1-1 0-0 1-1

8 0-0 0-0 0-0 0-0-0

12 1-1 0-0 0-0 1-2-3

2-2 0-0 5-6

0-3 0-3 0-0

0-3 0-1 0-0

1-2 0-0 0-1

FT O-D-R

0-3-3

1-0-1

3-1-4

0-1-1

0-0-0

1-0-1

1-1-2

0-0-0

FG 3FG

0-1

0-1 0-1 0-0

Canceled

(toe-MY-itch)

2021-	22 Season		Career	
Category	Games	SDSU W/L	Games	UM & SDSU W/L
Double-Figure Scoring	0	0-0	3	2-1
15+ Point Games	0	0-0	0	0-0
Led SDSU in Scoring	0	0-0	0	0-0
Led SDSU in Rebounding	0	0-0	3	3-0
Led SDSU in Assists	0	0-0	1	1-0
10+ Rebound Games	0	0-0	0	0-0

Consecutive Games	Current	Long
Consecutive Games Played	42	42*
Without Fouling Out	25	75
Scoring A Point	-	14
Double Figure Scoring	-	1
With At Least One Assist	-	4
Consecutive Starts	-	1

^{· -} Denotes an active streak

- Has appeared in a career-high 42 consecutive games, dating back the last two games of his Maryland career in 2019-20.
- Is the only player on the roster to have competed in multiple NCAA tournaments (in 2018-19 at Maryland and 2020-21 with San Diego State).
- In games in which he has grabbed a minimum of 4 rebounds, his team is 17-4 & he is averaging 6.0 points on 44-of-69 shooting (.638) in those contests.
- In his last eight games against Power Conference teams, has a 6-2 record.

IUM	<u>AIC CA</u>	<u>KEEK SIAI</u>	1211C2															* - at /	Maryland
Year	G-GS	MinAvg.	FG-FGA	Pct.	3P-3PA	Pct.	FT-FTA	Pct.	OR	DR	Reb	Avg.	PF-D	AT	TO	BS	ST	Pts	Avg.
17-18*	26-1	230-8.8	20-31	.645	7-15	.467	10-17	.588	17	30	47	1.8	21-0	8	10	6	0	57	2.2
18-19*	20-1	71-3.6	4-9	.444	0-1	.000	0-1	.000	5	11	16	0.8	10-0	0	5	3	0	8	0.4
19-20*	16-0	71-4.4	8-11	.727	0-2	.000	2-4	.500	4	4	8	0.5	12-0	0	0	1	0	18	1.1
20-21	28-1	443-15.8	49-97	.505	5-23	.217	25-36	.694	40	53	93	3.3	74-1	17	22	12	17	128	4.6
21-22	12-0	175-14.6	9-24	.375	4-14	.286	6-11	.545	9	11	20	1.8	12-0	5	8	7	2	28	2.3
TOTAL	102-3	990-9.7	90-172	.523	16-55	.291	43-69	.623	75	109	184	1.8	131-1	30	45	29	19	239	2.3

Points
Season
Career

Rebounds

Season 1 vs. UC San Diego (12/22/21) 1 vs. Long Beach State (11/30/21) Career 1 vs. UC San Diego (12/22/21)

1 vs. Long Beach State (11/30/21)

Assists

Season

Career 1 vs. San Jose State (2/8/21)

Field Goals

Season Career

Field Goals Attempted

Season Career

1 vs. Wyoming (1/28/21)

Three-Point Field Goals

Season Career

Three-Point FG Attempted

Season Career

Free Throws

Career

Free Throws Attempted
Season

Career

Steals Season

Career

Blocked Shots

Season Career

Minutes Played

Season 1:51 vs. Long Beach State (11/30/21)
Career 1:51 vs. Long Beach State (11/30/21)



24 • TYLER BROUGHTON

GUARD ◆ 6-4 ◆ 190 ◆ SOPHOMORE - SQ LADERA RANCH, CALIF. (TESORO HIGH)

2020-21 - Mountain West Scholar-Athlete, Academic All-Mountain West

Quick Hits

- A non-scholarship player who is in his second season and has six appearances as an Aztec.
- Twin brother Triston is a member of the San Diego State men's basketball team.
- A member of the 2019-20 practice squad, helping the team to a 30-2 record, its 12th MW crown and as high as a No. 4 ranking before ending the season at No. 6.

Season Highlights

- Made his season debut vs. Long Beach State (11/30) and grabbed the first rebound of his career in a career-best 1:51 of action.
- Grabed an offensive rebounds vs. UC San Diego (12/22), his second of the season and his career.

As A Freshman (2020-21 Season)

- Made his career debut vs. St. Katherine (12/2).
- Had an assist vs. San Jose State (2/8)

High School

- As a high school senior (2018-19) led the team to the Sea View League (SVL) title averaging 12.0
 points and 5.0 assists (according to MaxPreps.com) and named the SVL's Most Valuable Player.
- Competed in CIF Southern Section playoffs in each of his two varsity seasons (2017-18 & 2018-19).
- Competed in the North-South Orange County All-Star basketball game in 2019.

	2021-22 (BAM	E-BY-	GAN	NE STA	TIST	ICS				
Opponent	GS MP	FG	3FG	FT	O-D-R	PF	TP	Α	TO	s	В
UC RIVERSIDE	DNP										
at Brigham Young	DNT										
ARIZONA STATE	DNP										
UT ARLINGTON	DNP										_
vs. Georgetown	DNT										_
vs. Southern California	DNT										_
LONG BEACH STATE	2	0-0	0-0	0-0	1-0-1	0	0	0	1	0	0
at Michigan	DNT										
CAL STATE FULLERTON	DNP										
vs. Saint Mary's	DNT										
UC SAN DIEGO	1	0-0	0-0	0-0	1-0-1	0	0	0	0	0	0
SAN DIEGO CHRISTIAN	Canceled										
at UNLV	DNT										
FRESNO STATE	Postponed										
COLORADO STATE	·										
at Wyoming											
at New Mexico											
UNLV											
BOISE STATE											
at Utah State											
NEW MEXICO											
at Colorado State											
at San Jose State											
AIR FORCE											
UTAH STATE											
at Fresno State											
at Boise State											
SAN JOSE STATE											
TBD	·										_
at Nevada											_

MISCELLANEOUS STATS/SAN DIEGO STATE RECORD											
2021-2	22 Season		Career								
Category	Games	SDSU W/L	Games	SDSU W/L							
Double-Figure Scoring	0	0-0	0	0-0							
15-Point Games	0	0-0	0	0-0							
Led SDSU in Scoring	0	0-0	0	0-0							
	0										
Led SDSU in Rebounding		0-0	0	0-0							
Led SDSU in Assists	0	0-0	0	0-0							
Multiple Three-Pointers	0	0-0	0	0-0							
One Turnover or Less	2	2-0	6	6-0							
Consecutive Games	Current	Long									
Consecutive Games Played	1	3									
Without Fouling Out	6	6*									
Scoring A Point	-	-									
At Least One Three-Pointer											
One Turnover or Less	6	6*									
* - Denotes an active streak											

* - Denotes an active streak

TYLER BROUGHTON CAREER STATISTICS

IILE	<u>K DKU</u>	<u>UGUIUN</u>	CAREER :	<u>CIIAII C</u>	11(2														
Year	G-GS	MinAvg.	FG-FGA	Pct.	3P-3PA	Pct.	FT-FTA	Pct.	OR	DR	Reb	Avg.	PF-D	AT	TO	BS	ST	Pts	Avg.
20-21	4-0	3-0.8	0-1	.000	0-0	.000	0-0	.000	0	0	0	0.0	0-0	1	0	0	0	0	0.0
21-22	2-0	3-1.5	0-0	.000	0-0	.000	0-0	.000	2	0	2	1.0	0-0	0	1	0	0	0	0.0
TOTAL	6-0	6-1.0	0-1	.000	0-0	.000	0-0	.000	2	0	2	0.3	0-0	1	1	0	0	0	0.0

SEASON/CAREER HIGHS Rebounds Season **Assists** Season Field Goals Season Field Goals Attempted **Three-Point Field Goals Three-Point FG Attempted** Free Throws Season **Free Throws Attempted Steals Blocked Shots** Season **Minutes Played**



25 • MAX WILSON

GUARD • 6-5 • 190 • FRESHMAN- HS RESTON, VA. (OAKTON HIGH)

Quick Hits

A non-scholarship player who is in his first season as an Aztec.

- A 2020 graduate of Oakton High School in Vienna, Va.
- As a senior at Oakton was an honorable mention All-Northern Virginia (NOVA), second-team All-6D North Region, second-team All-Sun Gazette performer and earned Glory Days Grill Tournament of Champions Most Valuable Player distinction.
- Selected to compete in the NOVA Challenge all-star game.
- Competed for Virginia Elite.
- In 2020-21, attended Deerfield (Mass.) Academy.

Opponent	GS I	MP	FG	3FG	FT	O-D-R	PF	TP	Α	TO	S	B
UC RIVERSIDE	D	NP										Ξ
at Brigham Young	0	INT										
ARIZONA STATE	D	NP										
UT ARLINGTON	D	NP										
vs. Georgetown		NT										
vs. Southern California	0	NT										
LONG BEACH STATE	D	NP										
at Michigan		NT										
CAL STATE FULLERTON		NP										
vs. Saint Mary's		NT										
UC SAN DIEGO		NP										
SAN DIEGO CHRISTIAN	Cance											
at UNLV		NT										
FRESNO STATE	Postp	oned										
COLORADO STATE												
at Wyoming												
at New Mexico												
UNLV												
BOISE STATE												_
at Utah State												_
NEW MEXICO												_
at Colorado State												
at San Jose State												
AIR FORCE												_
UTAH STATE												_
at Fresno State		_							_		_	_
at Boise State												_
SAN JOSE STATE												
TBD at Nevada												_

MISCELLANEOUS	STATS/SA	N DIEGO STA	TE RECORD	
2021-	22 Season		Career	
Category	Games	SDSU W/L	Games	SDSU W/L
Double-Figure Scoring	0	0-0	0	0-0
15-Point Games	0	0-0	0	0-0
Led SDSU in Scoring	0	0-0	0	0-0
Led SDSU in Rebounding	0	0-0	0	0-0
Led SDSU in Assists	0	0-0	0	0-0
Multiple Three-Pointers	0	0-0	0	0-0
One Turnover or Less	0	0-0	4	4-0
Consecutive Games	Current	Long		
Consecutive Games Played	-			
Without Fouling Out	-	-		
Scoring A Point	-	-		
At Least One Three-Pointer				
One Turnover or Less				
* - Denotes an active streak				

TTIES	VII V	MEEN SIA																	
Year	G-GS	MinAvg.	FG-FGA	Pct.	3P-3PA	Pct.	FT-FTA	Pct.	OR	DR	Reb	Avg.	PF-D	ΑT	TO	BS	ST	Pts	Avg.
21-22	0-0	0-0.0	0-0	.000	0-0	.000	0-0	.000	0	0	0	0.0	0-0	0	0	0	0	0	0.0

Points

Season 19 vs. UC San Diego (12/22/21) Career 19 vs. UC San Diego (12/22/21)

Rebounds

Season 13 vs. Saint Mary's (12/17/21) Career 15 at Arizona State (12/10/20)

Assists

Season 2 vs. Cal State Fullerton (12/8/21)
2 vs. Long Beach State (11/30/21)
2 vs. UC Riverside (11/9/21)
Career 4 vs. San José State (3/2/19)

Field Goals

Season 9 vs. UC San Diego (12/22/21) Career 9 vs. UC San Diego (12/22/21)

Field Goals Attempted

Season 14 at UNLV (1/1/22) Career 14 at UNLV (1/1/22)

Three-Point Field Goals

Season 1 vs. Arizona State (11/18/21) Career 1 vs. Arizona State (11/18/21)

Three-Point FG Attempted

Season 1 at Michigan (12/4/21) 1 vs. Long Beach State (11/30/21) 1 vs. Arizona State (11/18/21) Career 2 at Arizona State (12/10/20)

Free Throws

Season 6 at Brigham Young (11/12/21) Career 8 vs. Nevada (1/7/21)

Free Throws Attempted

Season 12 at Brigham Young (11/12/21) Career 10 vs. Nevada (1/7/21)

Season Season

Season 2 vs. Saint Mary's (12/17/21) 2 vs. Cal State Fullerton (12/8/21) 2 vs. Long Beach State (11/30/21) Career 3 vs. San Jose State (2/8/21) 3 at Utah State (1/14/21)

Blocked Shots

Season 4 at UNLV (1/1/22) 4 vs. Georgetown (11/25/21) Career 6 vs. Saint Mary's (12/22/20)

Minutes Played

CAREER

Blocked Shots

No. 3 - 130

FRESHMAN

No 4 - 39

Rebounds

No. 8 - 187

Blocked Shots

Season 31:41 vs. Cal State Fullerton (12/8/21) Career 32 vs. Utah State (2/9/19)

IN THE SDSU RECORD BOOK



31 • NATHAN MENSAH

FORWARD • 6-10 • 230 • SENIOR - 3L

LABADI, ACCRA, GHANA (FINDLEY PREP (NEV.))

2020-21 - Honorable Mention All-Mountain West, Mountain West All-Defensive Team, Dr. Jim Malik Academic Achievement Award, Aztec Scholar-Athlete

at San Jose State

AIR FORCE

UTAH STATE

at Fresno State

SAN JOSE STATE

2019-20 - Aztec Scholar-Athlete; 2018-19 - Aztec Scholar-Athlete

Rankings (through the games of Jan. 5)

- NCAA No. 31 Total Blocks (30), No. 31 Blocks per Game (2.5), No. 63 Rebounds per Game (8.2), No. 112 Total Rebounds (98), No. 112- Offensive Rebounds per Game (2.7), No. 114 Defensive Rebounds per Game (5.5)
- <u>MW</u> No. 1 Blocks (2.50/g), No. 5 Rebounds (8.2/g), No. 6 Defensive Rebounds (5.50/g), No. 7 - Offensive Rebounds (2.67/q)

Quick Hits

- With 11 rebounds vs. Long Beach State (11/30) became the seventh player in the Dutcher/Fisher
 era (since the start of the 1999-00 season) to score 500 points, grab 500 rebounds and block 100
 shots as an Aztec.
- Enters the Colorado State game No. 3 on the program's career blocks list with 130. Is No. 38 and No. 46 among active D1 players in total blocks and blocks per game (1.49), respectivley.
- Against Long Beach State grabbed 11 rebounds without scoring a point. He is the only Azter, since
 the start of the 1996-97 season, to grab double-digit rebounds in a game but not appear in the
 scoring column.
- At UNLV (1/1), defensively, according to Synergy Sports, did not allow a point, with his defensive assignment going 0-for-6 from the field in 28:43 of action.

Season Highlights

- Scored eight points and led all rebounders with 10 boards in the season opener vs. UC Riverside (11/9)
- Led the team, and equaled his career-high with 18 points at Brigham Young (11/12).
- Was a rebound shy of a double double (10 pts, 9 rebs) vs. Arizona State (11/18).
- In two games in the Paycom Wooden Legacy averaged 6.0 pts, 6.5 rebounds, 3.5 blocks & 1.0 at Nevada steals in 25 mins per game and shot .455 from the floor.
- Had seven blocks in two games (50 minutes played) in the Paycom Wooden Legacy, an average of 5.6 blocks per 40 minutes played.
- Snatched a then season-best 11 rebounds vs. Long Beach State (11/30).
- Pulled down a season-high 13 boards vs. Saint Mary's (12/17).
- Set a career-best with 19 points vs. UC San Diego (12/22) where he sank a single-game high 9 FGs.

As A Junior (2020-21 Season)

<u>MW Rankings:</u> 3rd in blocks, 9th in offensive rebounds, 9th in rebounds, 14th in defensive rebounds <u>NCAA Rankings:</u> 64th in blocks, 97th in blocks per game, 170th in rebounds, 251st in offensive rebounds per game, 314th in rebounds per game, 333rd in double doubles

Was one of three players in Div. I to record at least 18 points, 13 rebounds and 6 blocks in a game
(vs. Saint Mary's, 12/22) and among them had the best shooting .889 (8-of-9 FGs) & free throw
percentage 1.000 (2-of-2).

As A Sophomore (2019-20 Season)

- Due to an injury, was limited to competition in the first 13 games of the season, all starts.
- Despite the limited number of games he played, his 22 blocks would have still ranked ninth in the MW and extrapolated out to 32 games, he would have led the league with 54 blocks.

As A Freshman (2018-19 Season)

MW Rankings: 5th in blocks, 10th in offensive rebounds, 16th in rebounds.

- Made his collegiate debut against Arkansas-Pine Bluff.
- 187 rebounds and a team-leading 39 blocks rank eighth and fourth, respectively, in SDSU's Division I freshman record book.

Trending

- One of three players in the nation, who in 12 games or less has blocked at least 30 shots, has a field goal percentage of at least .464, and grabbed at least 98 rebounds and if you add in one made 3-pointer, he is the only player in the nation to have those stats.
- Has at least one blocked shot (39 total) in 19 straight games, the longest of 3 double-digit streaks of his career & has at least one block in 22 of his last 23 contests.
- His 1.49 blocks per game for his career is the fourth highest among Aztecs who have at least 100 rejections in their career and is higher than San Diego State Hall of Fame inductee Michael Cage (1.05).
- Has recorded multiple blocks in each of the last nine games for a total of 26 swats in that time (2.88 blocks per contest).
- Has blocked at least one shot in MW action in 33-of-44 games & has multiple shots blocked in 16 of those 33, including matching his career-high in a MW game 4 at UNLV (1/1).
- In the last four games, is averaging 10.0 points, 9.5 rebounds, 3.0 blocks and 1.0 steals.

FG 3FG FT O-D-R PF UC RIVERSIDE 0-0 0-2 1-9-10 at Brigham Young 6-7 0-0 6-12 4-4-8 ARIZONA STATE 30 3-5 1-1 3-4 2-7-9 10 3-8 0-0 3-5 UT ARLINGTON 2-2-4 vs. Georgetown 1-5 0-0 2-2 vs. Southern California LONG BEACH STATE 27 4-6 0-0 0-3 1-6-7 22 0-3 0-1 0-0 2-9-11 2-5 0-1 0-0 1-4-5 at Michigan CAL STATE FULLERTON 2-5 0-0 2-4 5-4-9 vs. Saint Mary's 30 2-10 0-0 1-2 5-8-13 26 9-12 0-0 1-2 2-7-9 UC SAN DIEGO SAN DIEGO CHRISTIAN at UNLV 29 3-14 0-0 4-8 5-2-7 2 10 1 1 FRESNO STATE COLORADO STATE at Wyoming at New Mexico UNLV BOISE STATE at Utah State NEW MEXICO at Colorado State

2021-22 GAME-BY-GAME STATISTICS

(MENSE-ah)

MISCELLANEOUS STATS/SAN DIEGO STATE RECORD

2021	-22 Season		Career	
Category	Games	SDSU W/L	Games	SDSU W/L
Double-Figure Scoring	4	3-1	24	21-3
15-Point Games	2	1-1	7	6-1
Double-Doubles	0	0-0	5	5-0
10-Rebounding Games	3	3-0	12	12-0
Led SDSU in Scoring	2	1-1	5	3-2
Led SDSU in Rebounding	8	6-2	32	25-7
Led SDSU in Assists	1	1-0	1	1-0
One Turnover or Less	5	4.1	61	45.16

Consecutive Games	Current	Long
Double-Figure Scoring	2	4
Double-Figure Rebounding	-	2
Consecutive Games Played	40	47
Without Fouling Out	13	22
Scoring A Point	5	33
One Turnover or Less	2	15

^{* -} Denotes an active streak

BEFNIC	A	-	DEED	CTATICT	-

MEN	ЗАП СА	AKEEK DI <i>A</i>	11121172																
Year	G-GS	MinAvg.	FG-FGA	Pct.	3P-3PA	Pct.	FT-FTA	Pct.	OR	DR	Reb	Avg.	PF-D	AT	TO	BS	ST	Pts	Avg.
18-19	34-20	642-18.9	72-133	.541	0-0	.000	46-65	.708	80	107	187	5.5	94-4	20	22	39	9	190	5.6
19-20	13-13	263-20.2	37-60	.617	0-0	.000	16-25	.640	27	62	89	6.8	30-0	4	14	22	10	90	6.9
20-21	28-27	600-21.4	88-152	.579	0-3	.000	51-85	.600	56	114	170	6.1	75-2	16	32	39	16	227	8.1
21-22	12-12	314-26.2	39-84	.464	1-3	.333	22-44	.500	32	66	98	8.2	27-0	9	22	30	9	101	8.4
ΤΟΤΔΙ	87-72	1.820-20.9	236-429	.550	1-6	.167	135-219	616	195	349	544	6.3	226-6	49	90	130	44	608	7.0

Points

Season 9 at UNLV (1/1/22)

9 vs. Southern California (11/26/21) Career 14 at Air Force (1/22/21)

Rebounds

Season 8 at UNLV (1/1/22) Career 8 at UNLV (1/1/22)

Assists

Season 1 vs. Saint Mary's (12/17/21) 1 at Brigham Young (11/12/21)

Career 3 vs. Pepperdine (12/6/20) 3 at UNLV (3/14/19) 3 at Utah State (2/26/19) 3 at Colorado State (2/12/19)

Field Goals

Season 4 at UNLV (1/1/22) 4 vs. Southern California (11/26/21)

Career 5 at Air Force (1/22/21)

 Field Goals Attempted

 Season
 8 at UNLV (1/1/22)

 Career
 9 vs. UCLA (11/25/20)

 9 at Brigham Young (11/9/19)

Three-Point Field Goals

| Season | 1 vs. Long Beach State (11/30/21) | 1 vs. Southern California (11/26/21) | 1 vs. Long Beach State (11/30/21) | 1 vs. Southern California (11/26/21) | 1 vs. Nevada (1/7/21) | 1 vs. Pepperdine (12/6/20) | 1 vs. UNLY (1/26/19) | 1 vs. New Mexico (1/15/19) | 1 vs. Brown (12/29/18) |

Three-Point FG Attempted

Season 2 vs. Long Beach State (11/30/21)
Career 3 vs. Pepperdine (12/6/20)

Free Throws

Career

eason 1 at UNLV (1/1/22)

1 vs. UC San Diego (12/22/21) 1 vs. Saint Mary's (12/17/21)

4 at Air Force (1/22/21) 4 vs. UC Irvine (11/27/20) 4 vs. Brown (12/29/18)

Free Throws Attempted

Season 3 at UNLV (1/1/22) 3 vs. Georgetown (11/25/21)

Career 8 vs. UC Irvine (11/27/20)

Steals

Season 4 at UNLV (1/1/22) Career 4 at UNLV (1/1/22) 4 at Colorado State (2/12/19)

Blocked Shots

Season

2 vs. Nevada (1/9/20) 2 vs. Utah State (3/7/20) 2 at UNLV (3/14/19) 2 at Utah State (2/26/19) 2 vs. Air Force (1/30/19) 2 vs. CSUN (1/1/19)

Minutes Played

Season 22:06 at UNLV (1/1/22)
Career 26 vs. Pepperdine (12/6/20)
26 at Utah State (2/26/19)
26 vs. Nevada (2/20/19)



33 • AGUEK AROP

FORWARD ● 6-6 ● 220 ● SENIOR - 3L OMAHA, NEB. (OMAHA SOUTH HIGH) (ah-GWUK ah-ROPE)

Rankings (through the games of Jan. 5)

- NCAA No. 313 Steals per Game (1.44)
- MW No. 9 Steals (1.44/q), No. 11 Offensive Rebounds (1.67/q)

Quick Hits

- Only Aztec in the last two years (2019-20 & 2020-21) to grab more offensive than defensive rebounds (56 offensive, 40 defensive).
- Grabbed 56 offensive rebounds in 496 minutes in the last two seasons, an average of 4.5 offensive boards per 40 minutes played.
- Through the first 81 games of his career, had more offensive (103) than defensive rebounds (100).
- Named the 2016 Nebraska Gatorade Player of the Year after leading Omaha South Prep to a Class
 A state title and a 28-1 record as a junior in high school.

Season Highlights

- Made his season debut at Brigham Young (11/12) where he was 2-of-2 from the field (4 pts), grabbed three boards, had two steals and an assist.
- In the Paycom Wooden Legacy averaged 6.5 pts. 4.5 rebs. & 1.5 steals in 17.5 minutes & shot .600 from the floor, incl. his first 3-pointer in the last 15 appearances.
- Played a season-high 22:06 at UNLV (1/1), grabbed a career-high 8 rebs & matched a career-high 4 stepls

As a Junior in 2020-21

- Limited to 20 games, including earning his first seven career starts.
- In 9-of-20 games, totaled more offensive than defensive boards, including a season and career-high five offensive boards vs. San Jose State (2/8).
- For the second consecutive season grabbed more offensive (30) than defensive rebounds (16).
- Scored a career-high 14 points at Air Force (1/22) where he went 5-of-5 from the floor and 4-of-6 from the line.

As a Sophomore in 2019-20

- Due to injury was limited to 22 games, all off the bench.
- From the floor shot 50.0 percent (32-of-64).
- The only Aztec to record more offensive rebounds (26) than defensive boards (24).
- In 11-of-22 games he had either more offensive than defensive rebounds or the two stats were equal.
- In the final six games of the season went 12-of-17 (70.6 percent) from the floor with 12 rebounds, seven on the offensive glass, four blocks and three steals in 12.4 minutes per game.

As a Freshman in 2018-19

- Made his collegiate debut in the opener vs. Arkansas Pine-Bluff grabbing 2 boards in nine minutes.
- Had at least one offensive rebound in 10-of-11 games to finish the season.
- Had 83 rebounds in just 453 minutes during the season (7.3 rebounds per 40 minutes).

Trending

- In his last six games has gone 11-of-26 (.423) from the field, including 2-of-4 (.500) from the bonus distance, grabbed 24 rebounds, 10 on the offensive glass, and totaled 10 steals.
- In 49-of-82 career agmes, his defensive boards are fewer than or equal to his offensive rebounds.
- When he totals more offensive than defensive boards in a game (27 times), SDSU is 22-5 and in games where his offensive rebounds are greater than or equal his defensive numbers (54 times) SDSU is 41-13.

	2021-22	GAM	E-BY-	GAN	NE STA	IISI	ICS				
Opponent	GS MI	P FG	3FG	FT	O-D-R	PF	TP	Α	TO	s	В
UC RIVERSIDE	DN	P									
at Brigham Young	1;	3 2-2	0-0	0-0	1-2-3	3	4	1	0	2	0
ARIZONA STATE		6 0-1	0-1	0-0	2-0-2	0	0	0	2	0	0
UT ARLINGTON	DN	P									
vs. Georgetown]/	4 2-3	0-0	0-3	2-1-3	0	4	0	1	1	0
vs. Southern California	2	1 4-7	1-1	0-0	3-3-6	4	9	0	0	2	0
LONG BEACH STATE	1(0 1-3	1-2	0-0	1-0-1	_1_	3	0	0	0	0
at Michigan	1	1 0-1	0-0	0-0	1-3-4	0	0	0	1	0	0
CAL STATE FULLERTON	IN	J									
vs. Saint Mary's	1	1 1-5	0-0	1-2	3-2-5	1	3	-1	2	2	0
UC SAN DIEGO		7 1-2	0-0	1-1	0-0-0	2	3	0	_1	2	0
SAN DIEGO CHRISTIAN	Cancele	d									_
at UNLV	2:	2 4-8	0-1	1-3	2-6-8	3	9	0	1	4	0
FRESNO STATE	Postpon	ed									
COLORADO STATE											
at Wyoming											
at New Mexico											
UNLV											_
BOISE STATE											
at Utah State											
NEW MEXICO											
at Colorado State											
at San Jose State											
AIR FORCE											
UTAH STATE											
at Fresno State											
at Boise State											_
SAN JOSE STATE											
TBD											
at Nevada											

MISCELLANEOUS STATS/SAN DIEGO STATE RECORD										
2021-2	22 Season		Career							
Category	Games	SDSU W/L	Games	SDSU W/L						
Double-Figure Scoring	0	0-0	4	3-1						
15-Point Games	0	0-0	0	0-0						
Led SDSU in Scoring	0	0-0	0	0-0						
Led SDSU in Rebounding	0	0-0	2	1-1						
Led SDSU in Assists	0	0-0	3	2-1						
Multiple Steals	5	3-2	10	7-3						
One Turnover or Less	7	5-2	64	47-17						

Consecutive Games	Current	Long
Consecutive Games Played	3	17
Without Fouling Out	79	79*
Scoring A Point	6	16
One Turnover or Less	2	12

^{* -} Denotes an active streak

AROP CAREER STATISTICS

	4, 4, 4, 4,																		
Year	G-GS	MinAvg.	FG-FGA	Pct.	3P-3PA	Pct.	FT-FTA	Pct.	OR	DR	Reb	Avg.	PF-D	AT	TO	BS	ST	Pts	Avg.
18-19	31-0	453-14.6	37-83	.446	3-15	.200	19-31	.613	34	49	83	2.7	48-1	30	26	18	17	96	3.1
19-20	22-0	218-9.9	32-64	.500	0-6	.000	5-8	.625	26	24	50	2.3	23-0	8	13	5	8	69	3.1
20-21	20-7	278-13.9	33-68	.485	2-13	.154	15-31	.484	30	16	46	2.3	45-0	13	18	3	14	83	4.2
21-22	9-0	114-12.7	15-32	.469	2-5	.400	3-9	.333	15	17	32	3.3	14-0	2	8	0	13	26	3.9
TOTAL	82-7	1,064-13.0	117-247	.474	7-39	.179	42-79	.532	105	106	211	2.6	130-1	53	65	26	52	283	3.5

SEASON/CAREER HIGHS Season Career Rebounds Season Career <u>Assists</u> Season Career **Field Goals** Season Field Goals Attempted 1 vs. Long Beach State (11/30/21) Season 1 vs. Long Beach State (11/30/21) Career **Three-Point Field Goals** Career **Three-Point FG Attempted** Season Career Free Throws Career **Free Throws Attempted** Season Career <u>Steals</u> Season Career **Blocked Shots** Season Career **Minutes Played** 1:15 vs. Long Beach State (11/30/21)

1:15 vs. Long Beach State (11/30/21)



42 • TRISTON BROUGHTON

GUARD ● 6-4 ● 190 ● SOPHOMORE - SQ LADERA RANCH, CALIF. (TESORO HIGH)

2020-21 - Mountain West Scholar-Athlete, Academic All-Mountain West

Quick Hits

- A non-scholarship player who is in his second season and has five appearances as an Aztec.
- Twin brother Tyler is a member of the San Diego State men's basketball team.
- A member of the 2019-20 practice squad, helping the team to a 30-2 record, its 12th MW crown and as high as a No. 4 ranking before ending the season at No. 6.

As A Freshman (2020-21 Season)

• Made his career debut vs. St. Katherine (12/2).

High School

- Named an All-Sea View League performer as a sophomore, junior and senior.
- Helped lead the team to the Sea View League championship as a senior (2018-19) averaging 17.0
 points, 6.0 rebounds and 4.0 assists per game.
- Competed in the CIF Southern Section playoffs in each of his three varsity seasons.
- Member of the championship team at the 2018 So Cal Elite Gary Raya Classic where he earned all-tournament honors.
- · A three-year team captain.

	ZUZ1-ZZ U	AMI	C-D I-	UAN	VE 214	1191	IC				
Opponent	GS MP	FG	3FG	FT	O-D-R	PF	TP	Α	TO	S	В
UC RIVERSIDE	DNP										
at Brigham Young	DNT										
ARIZONA STATE	DNP										
UT ARLINGTON	DNP										
vs. Georgetown	DNT										_
vs. Southern California	DNT										_
LONG BEACH STATE	2	0-1	0-0	0-0	0-0-0	1	0	0	0	0	0
at Michigan	DNT										
CAL STATE FULLERTON	DNP										_
vs. Saint Mary's	DNT										_
UC SAN DIEGO	DNP										_
SAN DIEGO CHRISTIAN	Canceled										
at UNLV	DNT										
FRESNO STATE	Postponed										_
COLORADO STATE											_
at Wyoming											_
at New Mexico											
UNLV											_
BOISE STATE											_
at Utah State											_
NEW MEXICO											_
at Colorado State											_
at San Jose State											_
AIR FORCE											_
UTAH STATE											_
at Fresno State											_
at Boise State											_
SAN JOSE STATE											_
TBD											_
at Nevada											_

2021-22 GAME-RY-GAME STATISTICS

MISCELLANEOUS	STATS/SA	N DIEGO STAT	TE RECORD	
2021-	22 Season		Career	
Category	Games	SDSU W/L	Games	SDSU W/L
Double-Figure Scoring	0	0-0	0	0-0
15-Point Games	0	0-0	0	0-0
Led SDSU in Scoring	0	0-0	0	0-0
Led SDSU in Rebounding	0	0-0	0	0-0
Led SDSU in Assists	0	0-0	0	0-0
Multiple Three-Pointers	0	0-0	0	0-0
One Turnover or Less	1	1-0	4	4-0
Consecutive Games	Current	Long		
Consecutive Games Played	1	3		
Without Fouling Out	5	5*		
Scoring A Point		<u>-</u>		
At Least One Three-Pointer		<u>-</u>		
One Turnover or Less	5	5*		

- DCIIDICS	ull	ULIIVE	311 CU

IKISION BROUGHTON CAREER STATE	<u> 121</u>	IC2
--------------------------------	-------------	-----

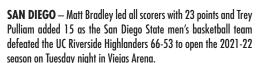
			11 4/11/																
Year	G-GS	MinAvg.	FG-FGA	Pct.	3P-3PA	Pct.	FT-FTA	Pct.	OR	DR	Reb	Avg.	PF-D	AT	TO	BS	ST	Pts	Avg.
20-21	4-0	3-0.8	0-0	.000	0-0	.000	0-0	.000	0	0	0	0.0	0-0	0	0	0	0	0	0.0
21-22	1-0	2-2.0	0-1	.000	0-0	.000	0-0	.000	0	0	0	0.0	1-0	0	0	0	0	0	0.0
TOTAL	5-0	5-1.0	0-1	.000	0-0	.000	0-0	.000	0	0	0	0.0	1-0	0	0	0	0	0	0.0



GAME 1

San Diego State 66 UC Riverside 53

Nov. 9, 2021 | San Diego, Calif. Viejas Arena | Att: 11,729



"Obviously, it's a very good Riverside team and we knew this would be a test,"Aztecs coach Brian Dutcher said. "We prepared hard for it. They were good, but our defense over the years has been good and it was good again tonight. We knew they had to make a lot of threes to beat us. They caught us in some help situations where they kicked it out. They're well coached and they're disciplined, and they play the right way. We had enough grit and toughness about us to be productive at both ends of the floor. I thought Trey Pulliam did a good job getting to his mid-range game and Matt Bradley attacked the paint well. We played downhill against them and we weren't just stuck on the perimeter. We were aggressive getting downhill to the basket and I thought that helped us."

Bradley's 23 points are the most for an Aztecs (1-0) in his debut since Jerome Habel scored 23 against California on Nov. 18, 2006. Bradley has scored in double figures in 14 straight games.

San Diego State's win over UC Riverside (0-1) was its 12th in as many tries and is the second longest active winning streak for the program against any opponent. It is also the 16th straight victory against an in-state opponent, the 20th straight against a Big West foe and the ninth consecutive season opening win.

The lead changed five times in the first 13 minutes, but a layup by Keshad Johnson with 6:55 to go in the half gave San Diego State a 22-20 lead, one it would not relinquish. The Aztecs used a 10-0 run late in the half to build a double-digit lead and took a 40-30 advantage into halftime.

UC Riverside got the lead down to four points three times in the second half before the Aztecs put the game away and won by 13.

Pulliam reached double figure scoring for the fifth time in the last six games and Nathan Mensah added eight points, 10 rebounds and a pair of blocks. He has 102 blocks in his career and is now tied with Billy White for No. 8 on the program's career blocked shots list.

San Diego State next travels to Brigham Young for a Friday matchup with the Cougars in Provo. The tip is scheduled for 7 p.m. MT.

UC Riverside	FG	3FG	FT	R	F	TP	Α	TO	S	В	MP
Moorman II *	4-11	1-6	0-1	5	4	9	2	1	2	0	33
McRae *	6-10	0-0	1-1	4	2	13	- 1	- 1	0	0	26
Pullin *	3-8	1-3	2-2	5	2	9	4	5	0	0	37
Cameron *	1-7	0-4	2-2	4	4	4	1	3	1	0	33
Pickett *	2-3	2-2	1-2	4	4	7	_1_	1_	2	0	36
Mading	1-3	1-3	0-0	0	0	3	0	- 1	0	0	6
Tattersall	1-4	1-4	1-1	_1_	2	4	_1_	_1_	1	0	12
Martinez	2-5	0-0	0-0	3	2	4	0	2	0	0	14
Elkaz	0-0	0-0	0-0	0	1	0	0	0	0	0	3
TEAM			0					0			
Totals 20-51	6-22	7-9	26	21	53	12	15	6	0	0	200
C D: C4	FC	250	FT	R	F	TP		TO	s	В	AAD
San Diego St		3FG		<u>K</u>	<u>r</u>		A_	2	1	0	MP
Johnson *	2-4	0-1	0-3			4	0				18
mensan	4-4	0-0	0-2	10		8	2	1		2	24
Selko	U-Z	0-2	0-0	4	1	0	1	1	0	0	29
Bradley *	8-13	0-0	7-9	2		23	_1_	3	1	_1_	33
<u>Pulliam</u> *	7-16	1-3	0-0	4	3	15	1	2	0	0	31
Tomaic	1-3	1-3	1-2	1	1_	4	1	1	0	3	18
Butler	0-1	0-0	5-6	1_	3	5	_1_	2	0	0	16
Diabate	0-1	0-1	1-2	2	1	1	0	0	0	1_	10
										- 1	1.4
<u>Baker-Mazara</u>	1-4	0-1	4-5	6	0	6	0	0	0		14
<u>Baker-Mazara</u> <u>Dinwiddie Jr.</u>	1-4 0-1	0-1 0-0	4-5 0-0	6 0	<u>0</u> 1	0	0	0	1	0	6

Halftime: San Diego State 40, UC Riverside 30. FG%: San Diego State 46.9, UC Riverside 39.2. 3FG%: UC Riverside 27.3, San Diego State 18.2. FT%: UC Riverside 77.8, San Diego State 62.1 Officials: Tony Padilla. James Ford. Johnny Harrinaton. Technicals: none.



GAME 2

Brigham Young 66 San Diego State 60

Nov. 12, 2021 | Provo, Utah Marriott Center | Att.: 16,470

PROVO, Utah -- Aztec senior Nathan Mensah tied a career-high with 18 points and eight rebounds and classmate Trey Pulliam added 12 points and four assists but it was not enough as Brigham Young defeated San Diego State 66-60 on Friday evening.

"Well, obviously this is a major road game played in second game of the year," Aztec head coach Brian Dutcher said. "And I knew we weren't playing up to what we're going to be down this down the road, but I thought we competed hard enough to keep ourselves in the game and give ourselves a chance to win. We have to execute better at times. But I liked our grit. I liked our fight, like the way we got on the ball after loose balls, got on the floor, dove after it, and competed at a high level. Obviously, the keys of the game were trying to contain Barcello. He made the big basket at the end and to keep Lohner off the glass and he had the big tip and at the end. So we worked hard all game to prevent those things, but at the end those are the two players that made the plays that kind of sealed the victory for them."

In a closely contested game in which neither team led by more than six points, sophomore Keith Dinwiddie Jr. connected on a three-point field goal to give the Aztecs a 54-53 lead with 6:19 to play. It was San Diego State's final lead of th evening.

Brigham Young responded with an 8-2 run. Alex Barcello, who scored a team-high 17 points, scored six points during that spurt that put the Cougars up 61-56.

The Aztecs cut the deficit to three points on two occasions but was unable to draw any closer.

NATHAN CAN'T MISS

As previously mentioned, Nathan Mensah tied a career-high with 18 points on the strength of 6-of-7 shooting from the field. The senior is now 10-for-11 from the floor in his two games this season. He went 4-for-4 from the field in the season opener against UC Riverside.

DEFENSE RULES

San Diego State limited Brigham Young to 38.6 percent field goal shooting. It marked just the second time in the last 43 games (41-2) that the Aztecs have lost when limiting the opposition to 40 percent or less from the field.

San Diego St	tate FG	3FG	FT	R	F_	TP	A_	TO	S	В	MP
Johnson *	1-4	0-1	1-2	6	1	3	0	3	0	0	19
Mensah *	6-7	0-0	6-12	8	4	18	0	2	0	- 1	23
Seiko *	2-7	1-5	0-0	3	_1_	5	_1_	0	_1_	0	30
Bradley *	4-11	0-2	0-0	3	3	8	2	2	0	0	23
Pulliam *	5-14	1-6	1-2	3	3	12	4	0	0	0	36
Butler	2-5	0-1	0-1	_1_	5	4	0	2	2	0	13
Baker-Mazara	1-5	0-2	0-0	_1_	2	2	0	_1_	0	0	7
<u>Tomaic</u>	0-1	0-1	0-0	3	0	0	0	0	0	0	15
<u>Diabate</u>	0-1	0-0	1-2	3	1	1	0	0	0	0	10
Arop	2-2	0-0	0-0	3	3	4	1	0	2	0	12
Dinwiddie Jr.	1-4	1-4	0-0	0	0	3	1	0	1	0	
TEAM				4				1			
Totals	24-61	3-22	9-19	38	23	60	9	11	6	1	200
IUIUIS	24 01	0 22	, , ,	30	23	UU	7		·	•	200
ioiuis	24 01	0 11	, , ,	30	23	00	,		٠	•	200
Brigham You			FT	R	z J F	TP	A	TO	s	В	<u>MP</u>
	ng FG	3FG							-	·	
Brigham You	ng FG	3FG 0-1	FT	R	F	TP	A	TO	s	В	MP
Brigham You George *	ng FG 1-3 3-12	3FG 0-1 0-4	FT 2-4	R	F	TP 4	A	TO	S	В 2	MP 17
Brigham You George * Lohner * Baxter * Lucas *	ng FG 1-3 3-12 3-4	3FG 0-1 0-4 0-0	FT 2-4 1-2	R 3 8	F 1 4	TP 4 7	A 1 0 1 5	10 1 2	S 0 0	B 2	MP 17 31
Brigham You George * Lohner * Baxter *	ng FG 1-3 3-12 3-4 2-12	3FG 0-1 0-4 0-0 1-3	2-4 1-2 0-0	R 3 8 4	F 1 4 2	TP 4 7 6	A 1 0	10 1 2 0	\$ 0 0	2 0	MP 17 31 10
Brigham You George * Lohner * Baxter * Lucas *	ng FG 1-3 3-12 3-4 2-12	3FG 0-1 0-4 0-0 1-3 3-5	2-4 1-2 0-0 8-8	R 3 8 4 3	F 1 4 2	TP 4 7 6 13	A 1 0 1 5	1 2 0	\$ 0 0 0	B 2 0 1 0	MP 17 31 10 32
Brigham You George * Lohner * Baxter * Lucas * Barcello *	ng FG 1-3 3-12 3-4 2-12 6-10	3FG 0-1 0-4 0-0 1-3 3-5 0-2	2-4 1-2 0-0 8-8 2-2	R 3 8 4 3 2	F 1 4 2 1	TP 4 7 6 13	A 1 0 1 5	1 2 0 1 3	\$ 0 0 0	B 2 0 1 0	MP 17 31 10 32 34
Brigham You George * Lohner * Baxter * Lucas * Barcello * Knight	1-3 3-12 3-4 2-12 6-10 3-7	3FG 0-1 0-4 0-0 1-3 3-5 0-2 0-0	2-4 1-2 0-0 8-8 2-2 2-4	R 3 8 4 3 2 6	F 1 4 2 1 1	TP 4 7 6 13 17 8	A 1 0 1 5 3 0	10 2 0 1 3	\$ 0 0 0 0	B 2 0 1 0 0	MP 17 31 10 32 34 24
Brigham You George * Lohner * Baxter * Lucas * Barcello * Knight Traore	3-12 3-4 2-12 6-10 3-7 4-6	3FG 0-1 0-4 0-0 1-3 3-5 0-2 0-0 0-3	2-4 1-2 0-0 8-8 2-2 2-4 1-1	R 3 8 4 3 2 6	F 1 4 2 1 1 1 3	TP 4 7 6 13 17 8 9	A 1 0 1 5 3 0	1 2 0 1 3 1	\$ 0 0 0 0	B 2 0 1 0 0	MP 17 31 10 32 34 24 27 14
Brigham You George ** Lohner ** Baxter ** Lucas ** Barcello * Knight Traore Knell	1-3 3-12 3-4 2-12 6-10 3-7 4-6	3FG 0-1 0-4 0-0 1-3 3-5 0-2 0-0 0-3 0-0	FT 2-4 1-2 0-0 8-8 2-2 2-4 1-1 0-0	R 3 8 4 3 2 6 8 2	F 1 4 2 1 1 1 3 3	TP 4 7 6 13 17 8 9 0	A 1 0 1 5 3 0 2 0	1 2 0 1 3 1 0	\$ 0 0 0 0 1 0	B 2 0 1 0 0 1 0	MP 17 31 10 32 34 24 27
Brigham You George * Lohner * Baxter * Lucas * Barcello * Knight Traore Knell Johnson	1-3 3-12 3-4 2-12 6-10 3-7 4-6 0-3	3FG 0-1 0-4 0-0 1-3 3-5 0-2 0-0 0-3 0-0	FT 2-4 1-2 0-0 8-8 2-2 2-4 1-1 0-0 2-2	R 3 8 4 3 2 6 8 2	F 1 4 2 1 1 1 3 3	TP 4 7 6 13 17 8 9 0 2	A 1 0 1 5 3 0 2 0	TO 1 2 0 1 3 1 0 1 1 1	\$ 0 0 0 0 1 0 0	B 2 0 1 0 0 1 0	MP 17 31 10 32 34 24 27 14

Halftime: Brigham Young 32, San Diego State 30. FG%: San Diego State 39.3, Brigham Young 38.6. 3FG%: Brigham Young 22.2, San Diego State 13.6. FT%: Brigham Young 78.3, San Diego State 47.4. Officials: David Hall, Eric Curry, Larry Spaulding. Technicals: none.



GAME 3 San Diego State 65 Arizona State 63

Nov. 18, 2021 | San Diego, Calif. Viejas Arena | Att.: 12,414

SAN DIEGO — Trey Pulliam made a go-ahead floater in the lane with 1:05 left and San Diego State held off Arizona State 65-63 Thursday night.

"All right. Good game. That's my statement," Aztec head coach Brian Dutcher said. "No, no, it was a hard-fought game. You know, I don't know if either team played up to what the coaches think their potential is, but both teams played hard and they competed at a high level. Sometimes that's enough and it was tonight. We competed and fought and toughed out a win. So we have lessons to learn, we'll get better, but it's an exciting way in front of a fantastic crowd. I forget what this crowd is like when you miss it for a whole year and then to get into the building and have this kind of Aztec support, I don't think anyone in the country has it like this. It was fantastic. You think the back-toback games, we had at BYU 20,000 and 12,000 plus here tonight. That's the kind of atmosphere any kid dreams to play in front of and you know, our team had it back-to-back games."

Lamont Butler scored 14 points for SDSU (2-1), which beat the Sun Devils (2-2) for the second straight year. Matt Bradley scored 12 and Keshad Johnson and Nathan Mensah had 10 each for the Aztecs.

Pulliam's floater gave the Aztecs a 64-63 lead.

ASU missed three 3-pointers in the final 16 seconds, including a desperation shot by Jamiya Neal with three seconds left, after Bradley made one of two free throws.

Marreon Jackson scored 16 and Kimani Lawrence had 14 points and 12 rebounds for ASU.

Arizona State took a 39-30 lead early in the second half before SDSU used a 12-0 run to take the lead. Butler and Adam Seiko had 3-pointers and Mensah a slam dunk after rebounding a missed free throw by Butler.

ASU worked the lead back to four before SDSU came back on 3-pointers by Butler and Seiko. ASU's last lead was 63-61 on Jackson's jumper with 1:43 left.

Both teams shot poorly. SDSU shot 39.2% while ASU shot 37.3%. ASU made only 6 of 28 3-pointers (21.4%) while SDSU made 6 of 21 (28.6%).

ASU led 30-28 at halftime.

Arizona Stat	e FG	3FG	FT	R	F	TP	Α	TO	S	В	MP
Graham *	3-8	0-2	0-4	4	4	6	1	2	0	2	26
Lawrence *	7-10	0-0	0-0	12	2	14	3	2	0	- 1	33
Horne *	3-8	1-5	2-2	_1_	4	9	0	2	0	0	25
Muhammad *	2-8	2-5	3-3	1	2	9	0	0	2	0	30
Jackson *	5-18	2-12	4-5	7	1	16	7	2	3	0	35
Heath	1-5	1-3	2-2	1	2	5	0	2	1	0	14
Gaffney	0-0	0-0	0-0	_1_	4	0	_1_	1_	2	_1_	19
Neal	1-2	0-1	2-2	_1_	_1_	4	_1_	0	0	0	17
Boakye	0-0	0-0	0-0	1	0	0	0	0	0	0	2
TEAM				2				0			
Totals	22-59	6-28	13-18	31	20	63	13	11	8	4	200
San Diego St	ate FG	3FG	FT	R	F	TP	Α	TO	S	В	MP
Johnson *	4-6	0-2	2-2	3	3	10	2	1	1	1	23
Mensah *	ე-ე	1-1	3-4	9	2	10	1	1	0	1	30
Bradley *	3-11	0-4	6-10	8	3	12	1_	1	2	0	30
DII: *											
Pulliam *	1-5	0-1	2-4	6	3	4	4	1	1	0	31
Pulliam * Butler *	1-3	0-1 2-6	2-4 4-6	6 3	3	4 14	3	1 3	1 2	0	31 29
ruillam	1-3									_	
Butler *	4-10 2-4 1-2	2-6	4-6	3 1 1	2	14 6 3	3 0 0	3 0 1	1 0	0	29 22 11
Butler * Seiko	4-10 2-4	2-6 2-4	4-6 0-0	3	2	14	3	3	2	0	29 22
Butler * Seiko Tomaic	4-10 2-4 1-2	2-6 2-4 1-1	4-6 0-0 0-0	3 1 1	2 1	14 6 3	3 0 0	3 0 1	1 0	0 0	29 22 11
Butler * Seiko Tomaic Baker-Mazara	4-10 2-4 1-2 1-4	2-6 2-4 1-1 0-1	4-6 0-0 0-0 2-2	3 1 1 2	2 1 1	14 6 3 4	3 0 0	3 0 1 0	2 1 0	0 0 0	29 22 11 11
Butler * Seiko Tomaic Baker-Mazara Diabate	4-10 2-4 1-2 1-4 0-2	2-6 2-4 1-1 0-1 0-0	4-6 0-0 0-0 2-2 0-0	3 1 1 2 0	2 1 1 1 0	14 6 3 4 0	3 0 0 0	3 0 1 0	2 1 0 1	0 0 0 1	29 22 11 11 4
Butler * Seiko Tomaic Baker-Mazara Diabate Dinwiddie Jr.	1-3 4-10 2-4 1-2 1-4 0-2 1-1	2-6 2-4 1-1 0-1 0-0 0-0	4-6 0-0 0-0 2-2 0-0 0-0	3 1 1 2 0	2 1 1 1 0	14 6 3 4 0 2	3 0 0 0 0	3 0 1 0 0	2 1 0 1 0	0 0 0 1 0	29 22 11 11 4 3
Butler * Seiko Tomaic Baker-Mazara Diabate Dinwiddie Jr. Arop	1-3 4-10 2-4 1-2 1-4 0-2 1-1	2-6 2-4 1-1 0-1 0-0 0-0	4-6 0-0 0-0 2-2 0-0 0-0	3 1 1 2 0 0	2 1 1 1 0	14 6 3 4 0 2	3 0 0 0 0	3 0 1 0 0 1 2	2 1 0 1 0	0 0 0 1 0	29 22 11 11 4 3

Halftime: Arizona State 30, San Diego State 28. FG%: San Diego State 39.2, Arizona State 37.3.
3FG%: San Diego State 28.6, Arizona State 21.4. FT%: Arizona State 72.2, San Diego State 67.9. Officials: Randy McCall. Chris Rastatter. Mike Reed. Technicals: Bradley (San Diego State).



GAME 4

San Diego State 68 UT Arlington 62

Nov. 20, 2021 | San Diego, Calif. Viejas Arena | Att.: 11,903

SAN DIEGO -- Senior Matt Bradley had 15 points and six rebounds and senior Trey Pulliam added 11 points as San Diego State defeated UT Arlington, 68-62, at Viejas Arena on Saturday night.

"We did everything we had to do to try to get them ready to play tonight," Aztec head coach Brian Dutcher said. "It's the first time in a long time where we've actually played live (at shootaround), because I didn't think they were engaged enough and mentally ready to play and that's on me. That's my job as the head coach. One of my job's is to get them ready to play and the other is to put them in a position to win and I have to do a better job of both. I always say it's better to learn in a win rather than a defeat, and that's what we did. We have a lot of lessons to learn."

The Aztecs (3-1) connected on 30-of-34 free throw attempts in the contest. The 30 makes were the most since March 1, 2006 and the 88.2 percent from the line on at least 30 attempts was its highest in the last 26 seasons.

The Mavs (1-4) kept the game close throughout, with San Diego State never building an advantage greater than 10 points.

The game was tied at 46 with 8:38 to play, when the Aztecs went on a 9-0 run. Nathan Mensah and Bradley combined for three free throws and Lamont Butler followed with a three-pointer in transition and Bradley capped the run with a trey of his own.

"We've just got to pay respects to Texas Arlington," senior guard Matt Bradley said. "They came in here and really battled. It was a battle from the start to the end and, I think it took certain plays for us to wake up. They were crashing the glass hard, something we've been working on throughout the season. And I think we've just got to continue to keep our mental (state) right, and just get better every day."

For the fourth game this season, San Diego State held its opponent to under 70 points, and less than 40 percent shooting from the floor. The Aztecs are 65-5 in the Dutcher era (since the start of the 2017-18 season) when they limit the opponents to less than 40 percent shooting and are 31-8 when they hold an opponent to between 60-69 points.

THE NOTE

San Diego State is now 35-1 the last 36 times it has attempted more free throws than its opponent.

					_	_					_	
UT Arling		FG	3FG	FT	R	F	TP	A_	TO_	S	В	MP
<u>Ehiogu</u>	*	0-3	0-0	0-0	_1_	4	0	0	1_	0	4	20
Young Jr.	*	0-6	0-1	0-0	10	0	0	3	1_	2	0	26
Levi	*	2-8	0-0	1-4	4	2	5	4	2	2	0	32
Azore	*	5-16	0-2	5-7	2	5	15	0	4	1	0	37
Castro	*	7-15	3-7	0-0	5	1	17	2	3	1	1	35
Wilson		2-2	0-0	0-0	2	5	4	0	- 1	0	0	12
Hoiberg		3-6	2-3	0-0	2	2	8	1	0	0	0	19
Elame		5-8	0-1	1-2	3	4	-11	0	- 1	0	0	- 11
Rojas		1-1	0-0	0-0	0	3	2	0	0	0	0	8
TEAM					5				0			
Totals		25-65	5-14	7-13	34	26	62	10	13	56	5	200
San Diego	Sta	te FG	3FG	FT	R	F	TP	A	TO	s	В	MP
San Diego Johnson	Sta *	te FG 2-4	3FG 0-0	FT 4-4	R 7	<u>F</u> 2	<u>TP</u>	A 3	TO	S	<u>B</u>	
												25
Johnson	*	2-4	0-0	4-4	7	2	8	3	0	0	1	25 21
Johnson Mensah	*	2-4 3-8	0-0 0-0	4-4 3-5	7 4	2	8 9	3	0 5	0	1	25 21 33
Johnson Mensah Bradley	*	2-4 3-8 3-9	0-0 0-0 2-5	4-4 3-5 7-7	7 4 6	3 3	8 9 15	3 1 3	0 5 2	0 0	1 3 0	25 21 33 31
Johnson Mensah Bradley Pulliam	* * *	2-4 3-8 3-9 2-6	0-0 0-0 2-5 2-2	4-4 3-5 7-7 5-5	7 4 6	2 3 3 4	8 9 15 11	3 1 3 2	0 5 2 1	0 0 0	1 3 0	25 21 33 31 30
Johnson Mensah Bradley Pulliam Butler	* * * * *	2-4 3-8 3-9 2-6 3-7	0-0 0-0 2-5 2-2 1-2	4-4 3-5 7-7 5-5 2-3	7 4 6 1 4	2 3 3 4 2	8 9 15 11 9	3 1 3 2 3	0 5 2 1 5	0 0 0 1 3	1 3 0 0	25 21 33 31
Johnson Mensah Bradley Pulliam Butler Seiko	* * * * *	2-4 3-8 3-9 2-6 3-7 0-4	0-0 0-0 2-5 2-2 1-2 0-3	4-4 3-5 7-7 5-5 2-3 2-2	7 4 6 1 4	2 3 3 4 2	8 9 15 11 9	3 1 3 2 3 0	0 5 2 1 5	0 0 0 1 3	1 3 0 0 0	25 21 33 31 30 16 10
Johnson Mensah Bradley Pulliam Butler Seiko Baker-Mazi	* * * * *	2-4 3-8 3-9 2-6 3-7 0-4 0-3 2-2	0-0 0-0 2-5 2-2 1-2 0-3 0-1 0-0	4-4 3-5 7-7 5-5 2-3 2-2 2-2 5-6	7 4 6 1 4 1 0	2 3 3 4 2 0	8 9 15 11 9 2	3 1 3 2 3 0	0 5 2 1 5 0	0 0 0 1 3 0	1 3 0 0 0	25 21 33 31 30 16 10 22
Johnson Mensah Bradley Pulliam Butler Seiko Baker-Mazi	* * * * *	2-4 3-8 3-9 2-6 3-7 0-4 0-3	0-0 0-0 2-5 2-2 1-2 0-3 0-1	4-4 3-5 7-7 5-5 2-3 2-2 2-2	7 4 6 1 4 1 0 4	2 3 3 4 2 0 2	8 9 15 11 9 2 2 9	3 1 3 2 3 0 1	0 5 2 1 5 0 1 3	0 0 0 1 3 0 0	1 3 0 0 0 0 0	25 21 33 31 30 16 10

Halftime: San Diego State 31, UT Arlington 28. FG%: UT Arlington 38.5, San Diego State 34.8. 3FG%: San Diego State 40.0, UT Arlington 35.7. FT%: San Diego State 88.2, UT Arlington 53.8. Officials: Tony Padilla, Glen Mayberry, Shawn Lehigh. Technicals: Johnson, Mensah (San Diego State); Wilson (UT Arlington).



GAME 5

San Diego State 73 Georgetown 56

Nov. 25, 2021 | Anaheim, Calif. Anaheim Arena | Att.: 1,402

ANAHEIM, Calif. — Matt Bradley scored 18 points, Lamont Butler added a career-high 16 and the San Diego State Aztecs used a 15-to-1 second half run to pull away from the Georgetown Hoyas and give head coach Brian Dutcher the 100th victory of his career in a 73-56 win in the semifinal game of the Paycom Wooden Legacy in Anaheim Arena.

Coach Dutcher reached the milestone in his 132nd game leading the Aztecs. In comparison, Aztec Hall of Fame coach Steve Fisher reached 100 victories at San Diego State in his 205th game on the Mesa.

San Diego State (4-1) shot a season-high 48.3 percent (29-of-60) from the floor which included seven three pointers. Butler was perfect from the field going 6-of-6, including three 3-pointers. He is the first Aztec in 26 seasons to be perfect from the field, sinking at least six field goals, three from the bonus distance.

The game went back and forth for the first 15 minutes. But tied at 28-28 and 4:07 to go before the intermission, the Aztecs went on a 12-4 run to close the half and take a 40-32 lead into the break. Four players contributed to the run with the last five coming from Adam Seiko, who hit a three at the buzzer. SDSU shot 54.8 percent in the first 20 minutes and had 12 assists on 17 made buckets.

The second half saw SDSU open with a 14-7 spurt to increase the advantage to 15 points, 54-39 with 15:14 to play. Butler contributed 10 points in the run. The game looked to be in hand, but the Hoyas made a run over the following five and a half minutes and cut the lead to 57-53 with 9:39 to play.

However, from there the vaunted Aztec defense took over. San Diego State did not surrender a field goal for the remainder of the game. The Hoyas (2-2) missed seven shots, SDSU forced them into seven turnovers and used a 15-1 run to blow the game open, en route to the 17-point victory.

San Diego State will play for the championship of the Paycom Wooden Legacy on Friday, Nov. 26 against Southern California. Tip is scheduled for 8:30 p.m. and the game will be broadcast on ESPN2.

Georgetown	FG	3FG	FT	R	F	TP	Α	TO	S	В	MP
Ighoefe *	0-2	0-0	0-0	7	2	0	0	2	0	3	17
Mohammed *	8-12	1-4	3-5	4	2	20	0	1	1	0	32
Harris *	8-17	1-6	2-2	2	3	19	3	4	2	0	35
Rice *	Z-9	2-7	2-3	4	2	8	0	0	0	1	29
Carey *	0-7	0-2	4-4	9	1	4	3	2	1	0	32
Wilson	0-0	0-0	0-1	1	0	0	0	0	0	0	7
Billingsley	1-2	0-0	1-2	1	5	3	0	0	0	0	12
Riley	0-2	0-1	0-0	1	0	0	0	0	0	0	9
Mutombo	1-4	0-0	0-1	4	1	2	0	1	0	2	13
Beard	0-0	0-0	0-0	1	0	0	0	1	0	0	4
Holloway	0-2	0-0	0-0	1	5	0	0	3	1_	0	9
<u>Clark</u>	0-0	0-0	0-0	_1_	0	0	0	_1_	0	0	1
TEAM				2				0			
Totals	20-57	4-20	12-18	38	21	56	6	15	5	6	200
San Diego Si	ate FG	3FG	FT	R	F	TP	Α	TO	s	В	MP
San Diego St Johnson *		3FG 0-0	FT 2-3	R	F 2	<u>TP</u>	A	TO	S	B	<u>MP</u> 20
	3-4										
Johnson *	3-4 1-5	0-0	2-3	4	2	8	0	1	0	0	20
Johnson * Mensah *	3-4 1-5 7-16	0-0 0-0	2-3 2-2	4	2	8	0	1 2	0	0 4	20 23
Johnson * Mensah * Bradley *	3-4 1-5 7-16 3-9 6-6	0-0 0-0 1-5 1-3 3-3	2-3 2-2 3-5 0-2 1-2	4 6 7 1 2	2 2 2 2 4	8 4 18 7 16	0 0 3 8 3	1 2 4 1	0 1 0 3 3	0 4 1 1 0	20 23 31
Johnson * Mensah * Bradley * Pulliam *	3-4 1-5 7-16 3-9	0-0 0-0 1-5 1-3	2-3 2-2 3-5 0-2	4 6 7 1	2 2 2 2	8 4 18 7	0 0 3 8	1 2 4 1	0 1 0 3	0 4 1	20 23 31 35
Johnson * Mensah * Bradley * Pulliam * Butler * Tomaic Seiko	3-4 1-5 7-16 3-9 6-6 0-3 2-2	0-0 0-0 1-5 1-3 3-3 0-3	2-3 2-2 3-5 0-2 1-2	4 6 7 1 2	2 2 2 2 4 0	8 4 18 7 16 0 5	0 0 3 8 3 0	1 2 4 1	0 1 0 3 3 0	0 4 1 1 0	20 23 31 35 20
Johnson * Mensah * Bradley * Pulliam * Butler * Tomaic Seiko Dinwiddie Jr.	3-4 1-5 7-16 3-9 6-6 0-3 2-2 1-3	0-0 0-0 1-5 1-3 3-3 0-3 1-1	2-3 2-2 3-5 0-2 1-2 0-0 0-0	4 6 7 1 2 1 2	2 2 2 2 4 0	8 4 18 7 16 0 5	0 0 3 8 3 0 0	1 2 4 1 1 0 0	0 1 0 3 3 0	0 4 1 1 0 1 0	20 23 31 35 20 10 10
Johnson * Mensah * Bradley * Pulliam * Butler * Tomaic Seiko	3-4 1-5 7-16 3-9 6-6 0-3 2-2 1-3 4-7	0-0 0-0 1-5 1-3 3-3 0-3	2-3 2-2 3-5 0-2 1-2 0-0 0-0	4 6 7 1 2 1 2 0 3	2 2 2 2 4 0 1 2	8 4 18 7 16 0 5 3	0 0 3 8 3 0 0 0	1 2 4 1 1 0 0	0 1 0 3 3 0 1	0 4 1 1 0 1 0 0	20 23 31 35 20 10
Johnson * Mensah * Bradley * Pulliam * Butler * Tomaic Seiko Dinwiddie Jr.	3-4 1-5 7-16 3-9 6-6 0-3 2-2 1-3 4-7 0-1	0-0 0-0 1-5 1-3 3-3 0-3 1-1	2-3 2-2 3-5 0-2 1-2 0-0 0-0 0-0 0-0	4 6 7 1 2 1 2 0 3	2 2 2 4 0 1 2 2	8 4 18 7 16 0 5 3 8	0 0 3 8 3 0 0 0	1 2 4 1 1 0 0	0 1 0 3 3 0 1 0 0	0 4 1 1 0 1 0	20 23 31 35 20 10 10 18 11 6
Johnson * Mensah * Bradley * Pulliam * Butler * Tomaic Seiko Dinwiddie Jr. Diabate	3-4 1-5 7-16 3-9 6-6 0-3 2-2 1-3 4-7 0-1 2-3	0-0 0-0 1-5 1-3 3-3 0-3 1-1 1-1 0-0	2-3 2-2 3-5 0-2 1-2 0-0 0-0 0-0	4 6 7 1 2 1 2 0 3 1 3	2 2 2 4 0 1 2 2 0	8 4 18 7 16 0 5 3 8 0 4	0 0 3 8 3 0 0 0 0	1 2 4 1 1 0 0 1 1 1 0	0 1 0 3 3 0 1	0 4 1 1 0 1 0 0 0	20 23 31 35 20 10 10 18
Johnson * Mensah * Bradley * Pulliam * Butler * Tomaic Seiko Dinwiddie Jr. Diabate Baker-Mazara	3-4 1-5 7-16 3-9 6-6 0-3 2-2 1-3 4-7 0-1 2-3	0-0 0-0 1-5 1-3 3-3 0-3 1-1 1-1 0-0 0-0 0-0	2-3 2-2 3-5 0-2 1-2 0-0 0-0 0-0 0-0	4 6 7 1 2 1 2 0 3 1 3	2 2 2 2 4 0 1 2 2 0 0	8 4 18 7 16 0 5 3 8 0 4	0 0 3 8 3 0 0 0 0 0	1 2 4 1 1 0 0 0 1 1 1 0	0 1 0 3 3 0 1 0 0 0	0 4 1 1 0 1 0 0 0 0	20 23 31 35 20 10 10 18 11 6
Johnson * Mensah * Bradley * Pulliam * Butler * Tomaic Seiko Dinwiddie Jr. Diabate Baker-Mazara Arop	3-4 1-5 7-16 3-9 6-6 0-3 2-2 1-3 4-7 0-1 2-3	0-0 0-0 1-5 1-3 3-3 0-3 1-1 1-1 0-0 0-0	2-3 2-2 3-5 0-2 1-2 0-0 0-0 0-0 0-0 0-0	4 6 7 1 2 1 2 0 3 1 3 0 0	2 2 2 4 0 1 2 2 0	8 4 18 7 16 0 5 3 8 0 4	0 0 3 8 3 0 0 0 0	1 2 4 1 1 0 0 1 1 0 0 1 0	0 1 0 3 3 0 1 0 0	0 4 1 1 0 1 0 0 0	20 23 31 35 20 10 10 18 11 6
Johnson * Mensah * Bradley * Pulliam * Butler * Tomaic Seiko Dinwiddie Jr. Diabate Baker-Mazara Arop Alger	3-4 1-5 7-16 3-9 6-6 0-3 2-2 1-3 4-7 0-1 2-3	0-0 0-0 1-5 1-3 3-3 0-3 1-1 1-1 0-0 0-0 0-0	2-3 2-2 3-5 0-2 1-2 0-0 0-0 0-0 0-0 0-0 0-3	4 6 7 1 2 1 2 0 3 1 3	2 2 2 2 4 0 1 2 2 0 0	8 4 18 7 16 0 5 3 8 0 4	0 0 3 8 3 0 0 0 0 0	1 2 4 1 1 0 0 0 1 1 1 0	0 1 0 3 3 0 1 0 0 0	0 4 1 1 0 1 0 0 0 0	20 23 31 35 20 10 10 18 11 6

Halftime: San Diego State 40, Georgetown 32. FG%: San Diego State 48.3, Georgetown 35.1. 3FG%: San Diego State 43.8, Georgetown 20.0. FT%: Georgetown 66.7, San Diego State 47.1. Officials: Pat Driscoll, Darron George, Deron White. Technicals: none.



GAME 6

No. 24 Southern California 58 San Diego State 43

Nov. 26, 2021 | Anaheim, Calif. Anaheim Arena | Att.: 2.890

ANAHEIM, Calif. - Trey Pulliam scored 11 points, while Lamont Butler and Aguek Arop each had nine, but the No. 24 Southern California Trojans, were able to limit the San Diego State Aztecs to 32.1 percent shooting and defeated SDSU 58-43 in the championship game of the Paycom Wooden Legacy on Friday night.

"It was a defensive struggle in the first half, no question about that," Aztec head coach Brian Dutcher said. "The only separation we gave them was that we missed three one-on-ones in a row and they had a basket right before the half, which gave them a little lead. I tried to encourage the team, a seven-point game at halftime is nothing in college basketball. But we let them come out and get a run on us early in the second half and they built a 15-point lead. We fought, cut it back to eight, but they're a good defensive team, they played good defense on us."

Isaiah Mobley scored 18 points and had 12 rebounds, Drew Peterson added 16 points and Chevez Goodwin finished with 10 as the Trojans improved to 6-0. They held the Aztecs to just 15 points in the first half.

San Diego State (4-2) was held to its lowest-scoring opening half since 14 points against Air Force on Jan. 12, 2019.

The Aztecs had just one first-half assist on six made baskets, and seven total assists in the game. San Diego State also lost the rebounding battle, with USC pulling down 49 to SDSU's 33.

Both teams struggled to score before halftime, but the Trojans went on an 8-0 run in the final 5:29 to lead 22-15 at the break. San Diego State shot just 23.1% from the field in the first half, while USC was not much better at 33.3%.

USC started the second half on a 10-2 run to take a 32-17 lead with 15:56 remaining in the game. The Aztecs didn't reach the 20-point mark until a 3-pointer by Aguek Arop with 15:03 to play.

Boogie Ellis, who started the game leading USC in scoring at 17.0 points per game, was held to just two points on 1-of-6 shooting.

BIG PICTURE

San Diego State: A three-game winning streak against Top 25 teams came to an end for the Aztecs, who face Long Beach State at home Tuesday before a trip to Ann Arbor to face No. 20 Michigan on Dec. 4.. San Diego State had a 10-2 record in neutral-site games before losing Friday.

Southern California FG 3FG FT R F TP A TO S

Goodwin 3	5-6	0-0	0-4	5	2	10	0	1	0	2	19
Mobley 3	7-19	1-5	3-8	12	2	18	1	0	1	2	37
Ellis *	1-6	0-2	0-2	4	3	2	0	1	0	0	35
Peterson 3	6-10	1-2	3-3	6	3	16	3	3	2	1	36
Anderson 3	3-8	2-3	0-0	6	_1_	8	4	1	1	0	30
Agbonkpolo	1-3	0-1	0-0	_1_	_1_	2	0	2	0	_1_	12
Morgan	1-3	0-0	0-0	8	2	2	_1_	0	0	_1_	20
Dixon-Waters	0-2	0-1	0-1	3	2	0	1	0	0	0	10
TEAM				4				0			
Totals	24-57	4-14	6-18	49	16	58	10	8	4	7	200
San Diego S	tate FG	3FG	FT	R	F	TP	Α	TO	S	В	MP
Johnson [*]	1-3	0-1	1-3	3	1	3	1	0	0	0	22
Mensah	4-6	0-1 0-0	1-3 0-3	<u>3</u> 7	2	8	0	0	0 1	3	22 27
Mensah Bradley	4-6			7							27 24
Mensah *	4-6 1-7	0-0	0-3	7	2	8	0	0	1	3	27
Mensah Bradley	4-6 1-7 4-10	0-0 0-4	0-3 1-1	7	2	8	0	0	0	3	27 24
Mensah Bradley Pulliam	4-6 1-7 4-10	0-0 0-4 1-2	0-3 1-1 2-4	7 4 3	2	8 3 11	0	0 1 3	0	3 0 0	27 24 34
Mensah ** Bradley ** Pulliam ** Butler **	4-6 1-7 4-10 4-14	0-0 0-4 1-2 1-3	0-3 1-1 2-4 0-0	7 4 3	2 4 4	8 3 11 9	0 2 1	0 1 3 0	1 0 1	3 0 0	27 24 34 35
Mensah 3 Bradley 3 Pulliam 3 Butler 3 Dinwiddie Jr.	4-6 1-7 4-10 4-14 0-5	0-0 0-4 1-2 1-3 0-4	0-3 1-1 2-4 0-0 0-0	7 4 3 3 0	2 4 4 1 2	8 3 11 9	0 2 1 1	0 1 3 0	1 0 1 1 0	3 0 0 0	27 24 34 35 20
Mensah Bradley Pulliam Butler Dinwiddie Jr. Arop	4-6 1-7 4-10 4-14 0-5 4-7 0-0	0-0 0-4 1-2 1-3 0-4 1-1	0-3 1-1 2-4 0-0 0-0 0-0	7 4 3 3 0 6	2 4 4 1 2 4	8 3 11 9 0 9	0 2 1 1 1 0	0 1 3 0	1 0 1 1 0 2	3 0 0 0 0	27 24 34 35 20 21
Mensah Bradley Pulliam Butler Dinwiddie Jr. Arop Diabate	4-6 1-7 4-10 4-14 0-5 4-7 0-0	0-0 0-4 1-2 1-3 0-4 1-1 0-0	0-3 1-1 2-4 0-0 0-0 0-0 0-0	7 4 3 3 0 6	2 4 4 1 2 4	8 3 11 9 0 9	0 2 1 1 0 0	0 1 3 0 1 0	1 0 1 1 0 2	3 0 0 0 0	27 24 34 35 20 21 3
Mensah Bradley Pulliam Butler Dinwiddie Jr. Arop Diabate Baker-Mazara	4-6 1-7 4-10 4-14 0-5 4-7 0-0 0-1	0-0 0-4 1-2 1-3 0-4 1-1 0-0	0-3 1-1 2-4 0-0 0-0 0-0 0-0 0-0	7 4 3 3 0 6 1	2 4 4 1 2 4 1	8 3 11 9 0 9	0 2 1 1 1 0 0	0 1 3 0 1 0	1 0 1 1 0 2 0	3 0 0 0 0 0	27 24 34 35 20 21 3

Halftime: Southern California 22, San Diego State 15. FG%: Southern California 42.1, San Diego State 32.1. 3FG%: Southern California 28.6, San Diego State 17.6. FT%: San Diego State 36.4, Southern California 33.3. Officials: Larry Spaulding, Deron White, Chris Rastatter. Technicals: name



GAME 7

San Diego State 72 Long Beach State 47

Nov. 30, 2021 | San Diego, Calif. Viejas Arena | Att.: 11,917

SAN DIEGO - Trey Pulliam scored 16 points, including the first four in an 18-2 run in the first half that gave San Diego State control en route to a 72-47 win against Long Beach State on Tuesday night at Vieias Arena.

"It was nice to have a little breathing room today," Aztecs head coach Brian Dutcher said. "We created a lead, maintained it, built on it, so we weren't playing in a nail-biter like we've played in the last couple of games. It was good to get out on the break; we worked hard on that. I told the guys if we got stops and rebounds, we'd have the opportunity to run. We've been getting stops, but we haven't been rebounding. We did a little better job of rebounding until the very end, and that allowed us to get out on the fast break."

Matt Bradley had 12 points and Keith Dinwiddie scored 12 off the bench for SDSU (5-2), which beat Long Beach State (2-5) for the seventh straight time and the 15th time in 16 games. Lamont Butler scored 11.

Colin Slater led Long Beach State with eight points.

The Aztecs bounced back from a rough performance in a 58-43 loss to No. 20 Southern California on Friday night in the title game of the Wooden Legacy in Anaheim.

San Diego State will play at No. 24 Michigan on Saturday. It will be coach Brian Dutcher's first time back at Crisler Center since he was on the staffs of Bill Frieder and Steve Fisher from the 1988-89 season until Fisher was fired before the 1997-98 season. Dutcher had a hand in recruiting the Fab Five, including Juwan Howard, who is in his third season as Michigan's coach.

Dutcher followed Fisher to SDSU in 1999 and was elevated to head coach after Fisher retired following the 2016-17 season.

The Aztecs trailed 13-12 when they went on an 18-2 run to take control. Pulliam scored the first four points of the run, on a reverse layup off a turnover and a floater after Lamont Butler stole the ball.

Butler and Chad Baker-Mazara made 3-pointers and Keshad Johnson had a windmill slam dunk to make it 28-15. Dinwiddie made two free throws to finish the run.

Long Beach Stat		3FG	FT	R	F	TP	A	TO	S	В	MP
Roberts *	2-5	0-0	1-3	6	0	5	0	2	0	0	20
Copp *	1-2	0-1	2-2	4	0	4	0	1	0	0	20
Murray *	3-13	0-1	0-0	_1_	0	6	2	3	_1_	0	26
Jones *	3-9	0-4	0-0	4	2	6	0	3	_1_	_1_	24
Traore *	3-5	0-0	0-4	7	4	6	_1_	_1_	0	_1_	20
<u>Hampton</u>	1-5	0-1	3-5	4	2	5	0	4	1	0	19
Scott	1-1	0-0	0-0	_1_	3	2	_1_	0	0	0	11
Slater	3-8	0-2	2-2	1	1	8	0	3	0	0	21
Mansel	1-2	0-0	0-2	1	1	2	2	0	0	0	12
Rotegaard	0-1	0-1	1-2	_1_	_1_	1	0	0	0	0	9
Neal	0-3	0-1	2-2	1	1	2	0	1	1	0	11
Rhoden	0-0	0-0	0-0	0	0	0	0	1	0	0	4
Yan	0-1	0-0	0-0	_1_	0	0	0	0	0	0	4
TEAM				4				0			
Totals	18-55	0-11	11-22	36	15	47	6	19	4	2	200
San Dieno Str	nte FG	3FG	FT	R	F	TP	Δ	TO	ς	R	MP
San Diego Sto		3FG	FT	R 3	F 4	TP 8	A 1	TO	<u>\$</u>	B	MP 18
Johnson *	4-6	0-0	0-0	3	4	8	1	1	2	0	18
Johnson * Mensah *	4-6 0-3	0-0 0-1	0-0 0-0	3	4	8	1 2	1 2	2	0	18 22
Johnson * Mensah * Bradley *	4-6 0-3 4-8	0-0 0-1 1-2	0-0 0-0 3-4	3 11 7	4 4	8 0 12	1 2 2	1 2 3	2 2	0 0	18 22 25
Johnson * Mensah * Bradley * Pulliam *	4-6 0-3 4-8 7-9	0-0 0-1 1-2 1-1	0-0 0-0 3-4 1-2	3	4	8 0 12 16	1 2 2 5	1 2 3 2	2 2 1 2	0 0 0	18 22 25 24
Johnson * Mensah *	4-6 0-3 4-8	0-0 0-1 1-2	0-0 0-0 3-4	3 11 7	4 4 2	8 0 12	1 2 2 5 3	1 2 3	2 2	0 0	18 22 25 24 25
Johnson * Mensah * Bradley * Pulliam *	4-6 0-3 4-8 7-9 3-5	0-0 0-1 1-2 1-1 1-2	0-0 0-0 3-4 1-2 4-4	3 11 7 1	4 4 4 2	8 0 12 16	1 2 2 5	1 2 3 2 3	2 2 1 2 3	0 0 0 0	18 22 25 24 25 17
Johnson * Mensah * Bradley * Pulliam * Butler * Tomaic	4-6 0-3 4-8 7-9 3-5 0-1	0-0 0-1 1-2 1-1 1-2 0-0	0-0 0-0 3-4 1-2 4-4 0-0	3 11 7 1 1	4 4 4 2 1 2	8 0 12 16 11 0	1 2 2 5 3	1 2 3 2 3 0	2 2 1 2 3 0	0 0 0 0 1 2	18 22 25 24 25
Johnson * Mensah * Bradley * Pulliam * Butler * Tomaic Dinwiddie Diabate	4-6 0-3 4-8 7-9 3-5 0-1 4-9	0-0 0-1 1-2 1-1 1-2 0-0 2-7	0-0 0-0 3-4 1-2 4-4 0-0 2-2	3 11 7 1 1 1 2	4 4 4 2 1 2	8 0 12 16 11 0	1 2 2 5 3 0	1 2 3 2 3 0	2 2 1 2 3 0	0 0 0 0 1 2	18 22 25 24 25 17 21
Johnson * Mensah * Bradley * Pulliam * Butler * Tomaic Dinwiddie	4-6 0-3 4-8 7-9 3-5 0-1 4-9 1-4	0-0 0-1 1-2 1-1 1-2 0-0 2-7 0-0	0-0 0-0 3-4 1-2 4-4 0-0 2-2 1-2	3 11 7 1 1 1 2 4	4 4 4 2 1 2 1	8 0 12 16 11 0 12 3	1 2 2 5 3 0	1 2 3 2 3 0 1	2 2 1 2 3 0	0 0 0 0 1 2 0	18 22 25 24 25 17 21 10
Johnson * Mensah * Bradley * Pulliam * Butler * Tomaic Dinwiddie Diabate Baker-Mazara Arop	4-6 0-3 4-8 7-9 3-5 0-1 4-9 1-4 2-7	0-0 0-1 1-2 1-1 1-2 0-0 2-7 0-0 1-3	0-0 0-0 3-4 1-2 4-4 0-0 2-2 1-2 2-2	3 11 7 1 1 1 2 4	4 4 4 2 1 2 1 1 0	8 0 12 16 11 0 12 3	1 2 2 5 3 0 1 0	1 2 3 2 3 0 1	2 2 1 2 3 0 1 0	0 0 0 0 1 2 0	18 22 25 24 25 17 21 10 18
Johnson * Mensah * Bradley * Pulliam * Butler * Tomaic Dinwiddie Diabate Baker-Mazara	4-6 0-3 4-8 7-9 3-5 0-1 4-9 1-4 2-7 1-3	0-0 0-1 1-2 1-1 1-2 0-0 2-7 0-0 1-3 1-2	0-0 0-0 3-4 1-2 4-4 0-0 2-2 1-2 2-2 0-0	3 11 7 1 1 1 2 4 2	4 4 4 2 1 2 1 0	8 0 12 16 11 0 12 3 7	1 2 2 5 3 0 1 0	1 2 3 2 3 0 1 0	2 2 1 2 3 0 1 0	0 0 0 0 1 2 0 1 2	18 22 25 24 25 17 21 10 18 10
Johnson * Mensah * Bradley * Pulliam * Butler * Tomaic Dinwiddie Diabate Baker-Mazara Arop Alger Barnett	4-6 0-3 4-8 7-9 3-5 0-1 4-9 1-4 2-7 1-3 0-3	0-0 0-1 1-2 1-1 1-2 0-0 2-7 0-0 1-3 1-2 0-2	0-0 0-0 3-4 1-2 4-4 0-0 2-2 1-2 2-2 0-0	3 11 7 1 1 2 4 2 1	4 4 4 2 1 2 1 0 1	8 0 12 16 11 0 12 3 7	1 2 2 5 3 0 1 0 1 0	1 2 3 2 3 0 1 0 1 0	2 2 1 2 3 0 1 0	0 0 0 0 1 2 0 1 2 0	18 22 25 24 25 17 21 10 18 10 3
Johnson * Mensah * Bradley * Pulliam * Butler * Tomaic Dinwiddie Diabate Baker-Mazara Arop Alger Barnett Broughton, Ty.	4-6 0-3 4-8 7-9 3-5 0-1 4-9 1-4 2-7 1-3 0-3	0-0 0-1 1-2 1-1 1-2 0-0 2-7 0-0 1-3 1-2 0-2	0-0 0-0 3-4 1-2 4-4 0-0 2-2 1-2 2-2 0-0 0-0	3 11 7 1 1 1 2 4 2 1 0	4 4 4 2 1 2 1 1 0 1	8 0 12 16 11 0 12 3 7 3 0	1 2 2 5 3 0 1 0 1 0 0	1 2 3 2 3 0 1 0 1 0 0	2 2 1 2 3 0 1 0 1 0	0 0 0 0 1 2 0 1 2 0 0	18 22 25 24 25 17 21 10 18 10
Johnson * Mensah * Bradley * Pulliam * Butler * Tomaic Dinwiddie Diabate Baker-Mazara Arop Alger Barnett	4-6 0-3 4-8 7-9 3-5 0-1 4-9 1-4 2-7 1-3 0-3 0-0	0-0 0-1 1-2 1-1 1-2 0-0 2-7 0-0 1-3 1-2 0-2 0-0	0-0 0-0 3-4 1-2 4-4 0-0 2-2 1-2 2-2 0-0 0-0 0-0	3 11 7 1 1 2 4 2 1 0	4 4 4 2 1 2 1 1 0 1 1 0	8 0 12 16 11 0 12 3 7 3 0 0	1 2 2 5 3 0 1 0 1 0 0 0	1 2 3 2 3 0 1 0 1 0 0 0	2 2 1 2 3 0 1 0 1 0 1	0 0 0 0 1 2 0 1 2 0 0	18 22 25 24 25 17 21 10 18 10 3 3

Halftime: San Diego State 35, Long Beach State 21. FG%: San Diego State 43.3, Long Beach State 32.7. 3FG%: San Diego State 33.3, Long Beach State 00.0. FT%: San Diego State 81.3, Long Beach State 50.0 Officials: Gregory Nixon, Shawn Lehigh, Nate Harris. Technicals: none.



GAME 8

No. 24 Michigan 72 San Diego State 58

Dec. 4, 2021 | Ann Arbor, Mich Crisler Center | Att.: 12.523

ANN ARBOR, Mich. - Matt Bradley scored 22 points, one of his season high, but it wasn't enough in San Diego State's 72-58 loss at No. 24 Michigan on Saturday afternoon in the Crisler Center.

"I've challenged this team," Aztecs head coach Brian Dutcher said. "I've given us a really difficult schedule. We set a game plan. Michigan had been struggling from three; they were shooting I think 29 percent for the year. (Michigan center Hunter) Dickinson had made one three all year and people basically weren't guarding him. And to his credit, he stepped up and made three today. They (average) five as a team. I think they hit 11 today...11-for-20. So when you run into a team that shoots that high percentage from three, especially in their home gym, it's hard to get a win."

Aztec senior forward Nathan Mensah had two blocks and moved into a tie with San Diego State Hall of Famer Michael Cage for fourth place on the program's career blocks list with 118.

Dickinson had 23 points and 14 rebounds, freshman Caleb Houstan scored a season-high 17 points for the Wolverines.

The Wolverines (5-3) led by just two points at halftime, coming off a 21-point loss at North Carolina. They bounced back and pulled away with a 17-2 run to take a 64-45 lead.

The Aztecs (5-3) were led by Bradley's 22 points and Keshad Johnson had seven rebounds to lead SDSU.

"We played a solid first half," Dutcher said. "We wore down. Trey (Pulliam) wore down. All the things we put on the board; win the free throw battle, we led that at half (and) won that for the game. Win the rebounding war. We were up two rebounds in the first half, and I think they outrebounded us by three. So, we had some keys to the game. Taking away the three was not one of them. That was intentional. Obviously, we rolled the dice, and they made a lot of threes today and that always wins college games. I don't think we give up more than five a game when we concentrate on that. We had a different set of thoughts about this game. We're going to give them some threes, and to their credit they stepped up and made them."

FAMILIAR FACE

San Diego State coach Brian Dutcher helped recruit Michigan coach Juwan Howard to play for the Wolverines three decades ago when he was an assistant under Steve Fisher. Dutcher 10 seasons as an assistant at Michigan from 1988-89 through 1997-98. He succeeded Fisher at San Diego State in 2017.

San Diego S	tate FG	3FG	FT	R	F	TP	Α	TO	S	В	MP
Johnson 3	* 2-6	0-2	1-2	7	0	5	0	1	0	1	22
Mensah 3	* 2-5	0-1	0-0	5	2	4	0	2	0	2	26
Seiko ³	1-5	1-5	0-0	2	0	3	1	1	1	0	32
Bradley	9-16	2-5	2-3	4	3	22	2	5	2	0	33
Pulliam ³	* 2-9	0-2	3-4	5	4	7	2	2	2	0	37
Dinwiddie Jr.	3-8	2-6	0-0	2	2	8	0	_1_	_1_	0	14
Tomaic	1-2	0-0	0-1	2	1	2	1	1	0	1	16
Arop	0-1	0-0	0-0	4	0	0	0	1	0	0	11
Baker-Mazara	2-4	1-2	2-2	1	1	7	0	0	0	0	8
TEAM				- 1				2			
Totals	22-56	6-23	8-12	33	13	58	6	16	6	4	200
Michigan	FG	3FG	FT	R	F	TP	Α	TO	s	В	MP
Diabate 3	1-3	0-0	0-0	0	0	2	0	1	0	1	7
Diabale					0		0				
Dickinson 3	* 1-3	0-0	0-0	0		2		1	0	1	7
Dickinson 3	1-3 10-16	0-0 3-3 0-1	0-0 0-0	0 14	3	2 23	3	1	0	1 1	7 39
Dickinson 3	1-3 10-16 2-4 6-10	0-0 3-3 0-1	0-0 0-0 0-0	0 14 1	3	2 23 4	3	1 0 1	0 3 0	1 1 0	7 39 17
Dickinson ' Jones ' Houstan '	1-3 10-16 2-4 6-10	0-0 3-3 0-1 4-5 2-6	0-0 0-0 0-0 1-2	0 14 1 5	3 3 2	2 23 4 14	3 1 1	1 0 1 2	0 3 0 2	1 1 0	7 39 17 35
Dickinson Jones Houstan Brooks	* 1-3 * 10-16 * 2-4 * 6-10 * 3-11	0-0 3-3 0-1 4-5 2-6	0-0 0-0 0-0 1-2 2-3	0 14 1 5 4	3 3 2	2 23 4 14 10	3 1 1 5	1 0 1 2 3	0 3 0 2 3	1 0 0	7 39 17 35 39
Dickinson Jones Houstan Brooks Johns Jr.	* 1-3 * 10-16 * 2-4 * 6-10 * 3-11	0-0 3-3 0-1 4-5 2-6 1-2 0-0	0-0 0-0 0-0 1-2 2-3 0-0	0 14 1 5 4 0	3 3 2 2 1	2 23 4 14 10 3	3 1 1 5	1 0 1 2 3	0 3 0 2 3 0	1 1 0 0 1	7 39 17 35 39 14
Dickinson Jones Houstan Brooks Johns Jr. Collins	* 1-3 * 10-16 * 2-4 * 6-10 * 3-11 1-2	0-0 3-3 0-1 4-5 2-6 1-2 0-0 1-2	0-0 0-0 1-2 2-3 0-0 2-6	0 14 1 5 4 0 4	3 3 2 2 1	2 23 4 14 10 3 8	3 1 1 5 0	1 0 1 2 3 1	0 3 0 2 3 0	1 0 0 1 0	7 39 17 35 39 14 24
Dickinson Jones Houstan Brooks Johns Jr. Collins Williams II	* 1-3 * 10-16 * 2-4 * 6-10 * 3-11 1-2 3-7 2-5	0-0 3-3 0-1 4-5 2-6 1-2 0-0 1-2	0-0 0-0 1-2 2-3 0-0 2-6 0-0	0 14 1 5 4 0 4 6	3 3 2 2 1 2	2 23 4 14 10 3 8	3 1 1 5 0 3	1 0 1 2 3 1 1 2	0 3 0 2 3 0 1	1 0 0 1 0 0	7 39 17 35 39 14 24 21

Halftime: Michigan 36, San Diego State 34. FG%: Michigan 46.7, San Diego State 39.3. 3FG%: Michigan 55.0, San Diego State 26.1. FT%: San Diego State 66.7, Michigan 45.5. Officials: Kelly Pfeifer, Lewis Garrison, Deldre Carr. Technicals: none.



GAME 9 San Diego State 66 Cal State Fullerton 56

Dec. 8, 2021 | San Diego, Calif. Vieigs Arena | Att.: 11.823

SAN DIEGO - Three Aztecs scored in double figures and the San Diego State men's basketball team hit a season-best eight three pointers in a 66-56 victory over the Cal State Fullerton Titans on Wednesday night in Vieias Arena.

"I know I've said this before and I'm going say it again. 'It's hard to win a college basketball game,'" Aztec head coach Brian Dutcher said. "I don't care where you're playing, who you're playing, it's hard to win a game. And to our credit, we found a way to win. Everybody deals with adversity. You know, not having Lamont (Butler); Tairou (Daibate) is out; AG (Aguek Arop), he couldn't go. At pregame meal today, Josh (Tomaic) said he didn't think he could play because his hip was bothering him. He missed two days of practice and just went to walk-through today and he found a way to gut it out and give us valuable minutes when Keshad got in foul trouble. So, can we play better? 100 percent we can play better. But did we play good enough to win tonight? Yes, we did. And so, I'm happy with that."

Matt Bradley led the offensive charge with his second consecutive game with 22 points. He also chipped in with a share of the team lead with three assists and added two rebounds and a steal. Trey Pulliam finished with 15 points, career-bests with seven boards and four steals as well as three assists and a block. Adam Seiko with 11 points, his first double digit scoring effort of the year and chipped in with three rebounds, two steals and an assist.

Leading by a point, 52-51 with 3:57 to play, Bradley took over. He made the second and third of three straight buckets from the San Bernardino native, and he then assisted on a Seiko 3-pointer to give San Diego State (6-3) a six-point cushion which it pushed to double digits by the final horn.

The Aztecs limited the Cal State Fullerton (4-5) to 38.9 percent shooting in the game; the sixth time in eight games this season SDSU has held its opponent to less than 40 percent from the floor. San Diego State equaled a season-best with 15 assists and used those on 24 made baskets.

Both its 11 steals and 16 turnovers forced are the second most in a game this year by the Aztecs and led to 21 points for San Diego State.

The Titan offense was led by Tray Maddox Jr.'s 15 points and Vincent Lee topped the squad with seven rebounds.

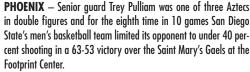
Cal State Fulle	erton FG	3FG	FT	R	F	TP	Α	TO	S	В	MP
Lee *	3-4	0-0	1-2	7	2	7	1	1	0	0	35
Anosike *	4-9	0-1	1-2	6	4	9	3	4	1	0	34
Maddox Jr., T *	6-14	3-8	0-0	0	4	15	- 1	2	1	0	29
Milstead *	1-4	0-2	2-2	0	4	4	3	2	1	0	17
San Antonio *	1-3	1-2	0-0	2	0	3	1	1	1	0	20
Wrightsell Jr.	0-5	0-3	2-2	4	2	2	0	5	1	0	26
Maddox Jr., D	4-8	3-5	0-0	3	3	-11	- 1	0	- 1	0	22
Doumbia	0-1	0-1	0-0	0	0	0	0	1	1	0	6
Laku	1-1	0-0	0-0	0	0	2	0	0	0	0	5
Harris	1-5	0-0	1-2	2	0	3	0	0	1	0	6
TEAM				5				0			
Totals	21-54	7-22	7-10	29	19	56	10	16	8	0	200
San Diego St	ate FG	3FG	FT	R	F	TP	Α	TO	s	В	MP
Johnson *	1-3	0-1	0-0	2	4	2	3	2	1	_1_	16
Mensah *	2-5	0-0	2-4	9	_1_	6	2	4	2	3	32
Seiko *	4-6	3-4	0-0	3	0	-11	_1_	0	2	0	35
Bradley *	8-18	2-4	4-4	2	1	22	3	2	1	0	35
Pulliam *	5-10	1-3	4-4	7	2	15	3	5	4	1	37
Tomaic	2-5	1-3	0-2	4	_1_	5	_1_	1_	1	0	29
Dinwiddie	0-1	0-1	0-0	_1_	2	0	0	1_	0	0	5
Baker-Mazara	2-5	1-2	0-0	3	_1_	5	2	_1_	0	0	13
TEAM				2				0			
Totals	24-53	8-18	10-14	33	12	66	15	16	11	5	200

Halftime: San Diego State 32, Cal State Fullerton 22. F6%: San Diego State 45.3, Cal State Fullerton 38.9. 3F6%: San Diego State 44.4, Cal State Fullerton 31.8. FT%: San Diego State 71.4, Cal State Fullerton 70.0 Officials: Mike Scyphers, Frank Harvey III, Casey McCellan. Technicals: none



GAME 10 San Diego State 63 Saint Mary's 53

Dec. 17, 2021 | Phoenix, Ariz. Footpring Center| Att.: 1,500



Pulliam led all scorers with 15 points on 6-of-11 shooting from the field, including going 1-of-1 from the bonus distance and was 2-of-2 from the line. In addition, he totaled a game-high six assists and had a steal. Matt Bradley recorded 14 points to go along with two assists, two rebounds and two steals and Adam Seiko equaled a career-best four 3-pointers on four attempts and finished with a season-high 12 points.

Leading 26-25 at the half, San Diego State (7-3) came out in the second half and built an 11-point advantage, 46-35 with 14:23 to play. It looked like SDSU would run away with the game, but Saint Mary's (10-3) had other ideas.

The Gaels went on a 13-3 run over the next seven minutes to slice the Aztecs' lead to a single point, 49-48 with 7:33 to go.

SDSU then sank five free throws followed by a Seiko three to push its advantage back to nine points. Saint Mary's then hit five unanswered points to cut its deficit to four, 57-53 with 2:49 left. From there Bradley hit a layup, and Pulliam added two free throws and another layup to secure the 63-53 victory.

Senior Forward Nathan Mensah dominated on the defensive end finishing with 13 rebounds, five points and three blocks. In two games against Saint Mary's, in the last two years, Mensah scored 23 points, grabbed 26 rebounds and blocked nine shots.

San Diego State returns to action on Wednesday, Dec. 22, when it hosts UC San Diego in Viejas Arena.

San Diego S	tate FG	3FG	FT	R	F	TP	Α	TO	S	В	MP
Johnson *	2-3	0-0	2-3	2	0	6	0	1	2	0	30
Mensah *	2-10	0-0	1-2	13	3	5	0	2	2	3	30
Seiko *	4-4	4-4	0-1	2	2	13	1	1	0	0	32
Bradley *	5-14	0-3	4-4	2	1	14	2	3	2	0	36
Pulliam *	6-11	1-1	2-2	_1_	3	15	6	4	_1_	0	37
Dinwiddie Jr.	1-4	0-0	0-0	2	1	2	0	0	0	0	8
Tomaic	1-1	1-1	0-0	0	3	3	0	1	_1_	0	8
Arop	1-5	0-0	1-2	5	1	3	1	2	2	0	11
Baker-Mazara	1-2	1-1	0-0	1	2	3	0	0	0	0	8
TEAM				7				0			
Totals	23-54	7-10	10-14	35	16	63	10	14	10	3	200
Saint Mary's		3FG	FT	R	F	TP	A	то	s	В	MP
Tass	4-7	0-0	4-4	4	3	TP	A 2	4	0	3	MP 29
Tass *Bowen *	4-7 1-4	0-0 1-2	4-4 0-0	4 8	3	TP 12 3	A 2 2	4 0	0	3	MP 29 38
Tass * Bowen * Johnson *	4-7 1-4	0-0	4-4	4 8 7	3 0 4	TP	A 2 2 0	4 0 1	0	3	MP 29 38 23
Tass * Bowen * Johnson * Kuhse *	4-7 1-4 2-6 6-14	0-0 1-2	4-4 0-0	4 8	3 0 4 3	TP 12 3 4 13	A 2 2	4 0	0	3	MP 29 38 23 31
Tass * Bowen * Johnson *	4-7 1-4 2-6 6-14	0-0 1-2 0-0	4-4 0-0 0-2	4 8 7 3 6	3 0 4	TP 12 3 4 13	A 2 2 0	4 0 1	0 2 0	3 0 0	MP 29 38 23 31 29
Tass 3	4-7 1-4 2-6 6-14 1-6 0-4	0-0 1-2 0-0 1-3	4-4 0-0 0-2 0-0	4 8 7 3 6	3 0 4 3 3	TP 12 3 4 13 5	A 2 2 0 2	4 0 1 2	0 2 0 0 0	3 0 0	MP 29 38 23 31 29
Tass Bowen Johnson Kuhse Ducas Fotu Marciulionis	4-7 1-4 2-6 6-14	0-0 1-2 0-0 1-3 1-5	4-4 0-0 0-2 0-0 2-2	4 8 7 3 6	3 0 4 3	TP 12 3 4 13 5 2	A 2 2 0 0 2 0	4 0 1 2	0 2 0 0	3 0 0 0	MP 29 38 23 31 29 12 26
Tass 3	4-7 1-4 2-6 6-14 1-6 0-4	0-0 1-2 0-0 1-3 1-5 0-3	4-4 0-0 0-2 0-0 2-2 2-4	4 8 7 3 6	3 0 4 3 3	TP 12 3 4 13 5	A 2 2 0 0 2 0 0	4 0 1 2 1 4	0 2 0 0 0	3 0 0 0 0	MP 29 38 23 31 29
Tass Bowen Johnson Kuhse Ducas Fotu Marciulionis	4-7 1-4 2-6 6-14 1-6 0-4 4-9	0-0 1-2 0-0 1-3 1-5 0-3 1-5	4-4 0-0 0-2 0-0 2-2 2-4 0-0	4 8 7 3 6 1 2	3 0 4 3 3 1	TP 12 3 4 13 5 2	A 2 2 0 0 0 0 0 0	4 0 1 2 1 4	0 2 0 0 0 0	3 0 0 0 0	MP 29 38 23 31 29 12 26
Tass 3 Bowen 3 Johnson 4 Kuhse 2 Ducas 5 Fotu Marciulionis Mullins	4-7 1-4 2-6 6-14 1-6 0-4 4-9	0-0 1-2 0-0 1-3 1-5 0-3 1-5	4-4 0-0 0-2 0-0 2-2 2-4 0-0 2-2	4 8 7 3 6 1 2	3 0 4 3 3 1 3	TP 12 3 4 13 5 2 9	A 2 2 0 0 0 0 0 0 0	4 0 1 2 1 4 1 0	0 2 0 0 0 0 4 1	3 0 0 0 0 0 0	29 38 23 31 29 12 26

Halftime: San Diego State 26, Saint Mary's 25. FG%: San Diego State 42.6, Saint Mary's 36.5. 3FG%: San Diego State 70.0, Saint Mary's 25.0. FT%: San Diego State 71.4, Saint Mary's 71.4. Officials: Keith Kimble, DJ Carstensen, Rob Riley. Technicals: none.



GAME 11

San Diego State 78 UC San Diego 57

Dec. 22, 2021 | San Diego, Calif. Viejas Arena | Att.: 10,912

SAN DIEGO — Four Aztecs scored in double figures led by Nathan Mensah's career-high 19 points as the San Diego State men's basketball team cruised to a 78-57 victory over the UC San Diego Tritons 78-57 on Wednesday night at Vieias Arena.

"We shot the ball very well," Aztec head coach Brain Dutcher said. "I think it's the third or fourth game in a row where we really shot the three well. When we do that, we're a lot more dangerous. It opens everything up. Nathan Mensah was good around the basket today. He had the same looks against Saint Mary's and couldn't get them to fall. But to his credit, he kept his confidence up."

Mensah scored the game's first bucket, six of the team's first 10 points and finished the night 9-of-12 from the floor and 1-of-2 from the line. He added a game-high nine rebounds and blocked two shots. It was the 18th consecutive game the Accra, Ghana native has had at least one blocked shot and the eighth straight with multiple blocked shots.

In the first 20 minutes, San Diego State (8-3) hit 19-of-33 field goals for a season-best 57.6 percent for the half and finished the game shooting 54.1 percent (33-of-61), also a season high.

The Aztecs had 23 assists on 33 made baskets and hit a season-high nine 3-pointers. They outrebounded the Tritons 33-to-29, including 8-to-7 on the offensive glass and had a 7-to-2 advantage in second-chance points. SDSU forced 18 UCSD turnovers which they converted into 21 points.

SDSU used a 10-0 run in the first half to turn a seven-point game, 33-26 with 4:07 to go before halftime into a 17-point advantage with just under a 1:30 to go before intermission and took a 15 point, 45-30 lead into the break.

The Aztecs maintained its double-digit lead throughout the second half, with UC San Diego (6-5) get as close as 10 points with just under 12 minutes to play, but SDSU then went on a 14-0 run to blow the game open and cruised to the 21-point victory.

Joining Mensah in double figures were Keshad Johnson with 13 points on 6-of-8 from the field, including 1-of-2 from distance. He added seven rebounds, four assists and a career-best with three blocks. Matt Bradley also finished with 13 points, five rebounds, six assists and two steals. Adam Seiko wound up with 11 points, two assists, a steal.

UC San Diego

OC 3011 Diego	ru e	JIU.	rı_		r_	IF	A_	10		D_	INL
Rocak *	4-15	0-1	2-2	6	2	10	2	4	0	0	27
Nwaokorie *	4-6	1-3	0-0	4	5	9	0	4	1	0	21
Pope *	2-5	1-1	5-5	4	0	10	0	1	0	1	31
Killingsworth *	2-5	0-2	0-0	6	2	4	2	2	0	0	32
Roquemore *	1-4	0-2	1-1	- 1	- 1	3	4	2	1	0	32
Kosakowski	6-9	6-9	0-1	1	0	18	0	3	0	0	26
Gray	0-1	0-0	0-0	0	0	0	2	0	0	0	13
Vulikic	1-6	1-4	0-0	0	1	3	2	0	0	0	16
Pearson Jr.	0-0	0-0	0-0	0	0	0	0	0	_1_	0	1
DeGraaf	0-0	0-0	0-0	0	0	0	_1_	0	0	0	1
TEAM				7				2			
Totals	20-51	9-22	8-9	29	11	57	13	18	3	1	200
San Diego St	ate FG	3FG	FT	R	F	TP	Α	TO	S	В	MP
Johnson *	6-8	1-2	0-2	7	0	13	4	1	0	3	27
Mensah *	9-12	0-0	1-2	9	1	19	0	0	0	2	26
Seiko *	4-10	3-6	0-0	1	1	-11	2	0	1	0	30
Bradley *	5-12	3-6	0-0	5	1	13	6	3	2	0	31
Pulliam *	1-6	1-2	1-1	2	2	4	7	2	1_	0	33
Dinwiddie Jr.	2-3	1-2	0-0	1	1	5	1	1	0	0	16
Baker-Mazara	3-6	0-1	0-0	0	0	6	2	0	2	0	10
Tomaic	1-1	0-0	0-0	3	0	2	1	0	0	0	12
Arop	1-2	0-0	1-1	0	2	3	0	1	2	0	8
<u>Diabate</u>	1-1	0-0	0-0	1	0	2	0	0	0	1	5
Barnett	0-0	0-0	0-0	0	0	0	0	0	0	0	2
Alger	0-0	0-0	0-0	0	0	0	0	_1_	0	0	1
Broughton, Ty.	0-0	0-0	0-0	1	0	0	0	0	0	0	1
TEAM				3				0			
Totals	33-61	9-19	3-7	33	8	78	23	9	8	6	200

Halftime: San Diego State 45, UC San Diego 30. FG%: San Diego State 54.1, UC San Diego 39.2. 3FG%: San Diego State 47.4, UC San Diego 40.9. FT%: UC San Diego 88.9, San Diego State 42.9. Officials: Eric Curry, Scott Brown, Ryan Holmes. Technicals: none.



GAME 12

San Diego State 62 UNLV 55

Jan. 1, 2022 | Las Vegas, Nev. Thomas & Mack Center | Att.: 5,082

LAS VEGAS - Matt Bradley had 17 points and seven rebounds and Keshad Johnson recorded his first career double double, 10 points and 11 rebounds, to carry San Diego State to a 62-55 win over UNLV on Saturday in each program's Mountain West Conference opener. The victory was San Diego State's 15th-straight against Mountain West Conference opponents and its 12th win against UNLV in Thomas & Mack Center in its last 13 tries.

San Diego State (9-3, 1-0) earned its fourth consecutive victory. Chad Baker added 11 points. Nathan Mensah had 10 points, seven rebounds and four blocks to move in to third place on the program's career blocked shots list. He has 130 rejections in his Aztecs career.

The Aztecs held UNLV to 29.7 percent field goal shooting. That is the lowest for the Runnin' Rebels since they shot 29.0 percent against No. 14 North Carolina on Nov. 30, 2020 (neutral site game). The last time they were held to this percentage or lower at Thomas & Mack Center was Jan. 4, 2017, against Boise State

Trailing by as many as seven points, 20-13, midway through the first half, SDSU used a 22-12 run in the final nine minutes to take a three-point, 35-32 advantage into the intermission.

The San Diego State defense limited UNLV to 23 points in the second half, a season low for the team, and built a 10-point lead with just over half a minute to play before earning the seven point victory.

SDSU dominated the paint, outscoring UNLV 30-16 and it outrebounded the Runnin' Rebels, 55-42. For the Aztecs, it enjoyed season highs in offensive rebounds (19), defensive rebounds (36), total rebounds (55) and rebound margin (+13).

Donovan Williams had 16 points and three blocks for the Runnin' Rebels (8-6, 0-1), whose four-game win streak ended. Bryce Hamilton added 15 points. Royce Hamm Jr. had 14 rebounds.

San Diego State won the game despite being with out two starting guards in Trey Pulliam and Lamont Butler. The pair are averaging 20.3 of the team's 64.5 points per game.

THE BIG NOTE

Brian Dutcher has been on the SDSU sidelines for 35 of SDSU's 39 victories in the series. Those 35 wins have come against 10 different UNLV head coaches (Bill Bayno, Max Good, Charlie Spoonhour, Jay Spoonhour, Lon Kruger, Dave Rice, Todd Simon, Marvin Menzies, T.J. Otzelberger and Kevin Kruger).

San Diego	Sto	ate FG	3FG	FT	R	F	TP	Α	TO	S	В	MP
Johnson	*	4-8	0-2	2-3	11	3	10	0	1	0	1	30
Mensah	*	3-14	0-0	4-8	7	2	10	1	1	0	4	29
Seiko	*	1-2	0-1	2-2	7	2	4	3	2	0	0	38
Bradley	*	5-18	2-7	5-6	7	3	17	0	1	2	0	34
Dinwiddie J	r. *	0-5	0-3	1-2	2	_1_	_1_	2	0	0	0	15
Baker-Maza	ıra	5-6	1-1	0-0	5	2	11	0	3	1	2	18
Arop		4-8	0-1	1-3	8	3	9	0	1	4	0	22
Tomaic		0-0	0-0	0-0	0	2	0	0	0	0	0	8
Barnett		0-0	0-0	0-0	0	0	0	0	_1_	0	0	2
Diabate		0-4	0-0	0-0	4	0	0	0	0	0	0	5
TEAM					4				0			
Totals		22-65	3-15	15-24	55	18	62	6	10	7	7	200
UNLV		FG	3FG	FT	R	F	TP	Α	TO	s	В	MP
	*	FG 5-13	3FG	FT 5-9	<u>R</u>		TP	A 1	TO	S	B	<u>MP</u> 26
UNLV Williams Hamm Jr.	*											26
Williams	_	5-13	1-1	5-9	4	2	16	1	1	0	3	
Williams Hamm Jr.	*	5-13 2-5	1-1 0-1	5-9 1-3	14	2	16 5	1	1 2	0	3	26 22
Williams Hamm Jr. McCabe	*	5-13 2-5 1-8	1-1 0-1 1-5	5-9 1-3 0-0	14	2 5 3	16 5 3	1 1 5	1 2 3	0 0	3 0 0	26 22 36
Williams Hamm Jr. McCabe Hamilton	*	5-13 2-5 1-8 6-19	1-1 0-1 1-5 3-11	5-9 1-3 0-0 0-0	14 1 1 3	2 5 3 2	16 5 3 15	1 5 3	1 2 3 3	0 0 0 0	3 0 0	26 22 36 37
Williams Hamm Jr. McCabe Hamilton Baker Iwuakor	*	5-13 2-5 1-8 6-19 2-6	1-1 0-1 1-5 3-11 1-5	5-9 1-3 0-0 0-0 2-2	14 1 1 3	2 5 3 2	16 5 3 15 7	1 1 5 3 2	1 2 3 3	0 0 0 0 0	3 0 0 0	26 22 36 37 26
Williams Hamm Jr. McCabe Hamilton Baker	*	5-13 2-5 1-8 6-19 2-6 0-1	1-1 0-1 1-5 3-11 1-5 0-0	5-9 1-3 0-0 0-0 2-2 0-0	4 14 1 3 1 4	2 5 3 2 1 4	16 5 3 15 7	1 1 5 3 2	1 2 3 3 1 0	0 0 0 0 0	3 0 0 0 0 0	26 22 36 37 26 13 21
Williams Hamm Jr. McCabe Hamilton Baker Iwuakor Nuga	*	5-13 2-5 1-8 6-19 2-6 0-1 3-9	1-1 0-1 1-5 3-11 1-5 0-0 1-5	5-9 1-3 0-0 0-0 2-2 0-0 0-0	4 14 1 3 1 4 5	2 5 3 2 1 4 2	16 5 3 15 7 0	1 1 5 3 2 0	1 2 3 3 1 0	0 0 0 0 0 1	3 0 0 0 0 0 2	26 22 36 37 26 13
Williams Hamm Jr. McCabe Hamilton Baker Iwuakor Nuga Muoka	*	5-13 2-5 1-8 6-19 2-6 0-1 3-9 0-2	1-1 0-1 1-5 3-11 1-5 0-0 1-5	5-9 1-3 0-0 0-0 2-2 0-0 0-0	4 14 1 3 1 4 5	2 5 3 2 1 4 2	16 5 3 15 7 0 7	1 1 5 3 2 0 0	1 2 3 3 1 0	0 0 0 0 1 1 1	3 0 0 0 0 2 0 2	26 22 36 37 26 13 21

Halftime: San Diego State 35, UNLV 32. FG%: San Diego State 33.8, UNLV 29.7. 3FG%: UNLV 25.0, San Diego State 20.0. FT%: San Diego State 62.5, UNLV 62.5. Officials: Eric Curry, Gergory Nixon, Rob Kueneman. Technicals: none.

SAN DIEGO STATE SCHEDULE/RESULTS

Record: 9-3 (Home: 6-0, Away: 1-2, Neutral: 2-1) / 2 games lost due to COVID-19 **Mountain West: 1-0** (Home: 0-0, Away: 1-0) / 1 game lost due to COVID-19

	SDSU								San Diego State High		
Date	NR	Opponent	SDSU	Result	W-L	Record	MW	Scorer	Rebounder	Assists	Attendance
Nov. 9	rv/	UC RIVERSIDE	W	66-53	W1	1-0		Bradley - 23	Mensah - 10	Mensah - 2	11,729
Nov. 12	rv/	at (rv/) Brigham Young	L	60-66	LI	1-1		Mensah - 18	Mensah - 8	Pulliam - 4	16,470
Nov. 18		ARIZONA STATE	W	65-63	W1	2-1		Butler - 14	Mensah - 9	Pulliam - 4	12,414 (c)
Nov. 22		TEXAS ARLINGTON	W	68-62	W2	3-1		Bradley - 15	Johnson - 7	Johnson, Bradley, Butler - 3	11,903
Nov. 25		#vs. Georgetown	W	73-56	W3	4-1		Bradley - 18	Bradley - 7	Pulliam - 8	1,402
Nov. 26		#vs. (24/25) Southern California	L	43-58	LI	4-2		Pulliam - 11	Mensah - 7	Bradley - 2	2,890
Nov. 30		LONG BEACH STATE	W	72-47	W1	5-2		Pulliam - 16	Mensah - 11	Pulliam - 5	11,917
Dec. 4		at (24/24) Michigan (D)	L	58-72	LI	5-3		Bradley - 22	Johnson - 7	Bradley, Pulliam - 2	12,523
Dec. 8		CAL STATE FULLERTON	W	66-56	W1	6-3		Bradley - 22	Mensah - 9	Bradley, Johnson, Pulliam - 3	11,823
Dec. 17		^vs. (/rv) Saint Mary's	W	63-53	W2	7-3		Pulliam - 15	Mensah - 13	Pulliam - 6	1,500
Dec. 22		UC SAN DIEGO	W	78-57	W3	8-3		Mensah - 19	Mensah - 9	Pulliam - 7	10,912
Dec. 28		SAN DIEGO CHRISTIAN			Canceled - due to (COVID-19-relate	ed concerns v	rithin the San Diego Chri	stian men's basketball prog	ram	
Jan. 1		*at UNLY (D)	W	62-55	W4	9-3	1-0	Bradley - 17	Johnson - 11	Seoko - 3	5,082
Jan. 4		*FRESNO STATE			Canceled - due to (COVID-19-relate	ed concerns v	rithin the Fresno State m	en's basketball program		•
Jan. 8		*COLORADO STATE							. •		
Jan. 11		*at Wyoming									
Jan. 15		*at New Mexico									
Jan. 18		*UNLY									
Jan. 22		*BOISE STATE									
Jan. 25		*at Utah State									
Feb. 1		*NEW MEXICO									
Feb. 5		*at Colorado State									
Feb. 8		*at San Jose State									
Feb. 12		*AIR FORCE									
Feb. 15		*UTAH STATE									
Feb. 19		*at Fresno State									
Feb. 22		*at Boise State									
Feb. 26		*SAN JOSE STATE									
March 1		*TBD									
March 5		*at Nevada									
March 9		+Mountain West First Round									
March 10		+Mountain West Quarterfinal									
March 11		+Mountain West Semifinal									
March 12		+Mountain West Championship									
	home game.	# - Paycom Wooden Legacy (Anaheim, C	Calif.). ^ -	Footprint (Center (Phoenix, Ariz.)). * — Mountain	West Game.	+ - Mountain West Men's I	Basketball Championship (Th	omas & Mack Center; Las Vegas, Nevada	ı). SDSU NR - Sar

Caps denotes home game. # - Paycom Wooden Legacy (Anaheim, Colit.). ^ - Footprint Center (Phoenix, Ariz.). * — Mountain West Game. + - Mountain West Men's Basketball Championship (Ihomas & Mack Center; Las Vegas, Nevada). SUSU NR - Sar Diego State national ranking (Associated Press and USA Today coaches polls at game time). Time to the right of opponent name indicates time remaining on a game-winning shot. D - Indicates game played during the afternoon.

Record/Attendance Summary

	G	W-L	Total	Average	High
Home	6	6-0	70,698	11,783	12,414 vs. Arizona State (Nov. 18)
Mountain West					
Away	3	1-2	35,015	11,672	16,470 at Brigham Young (Nov. 12)
Mountain West	1	1-0	5,082	5,082	5,082 at UNLV (Jan. 1)
Neutral	3	2-1	5,792	1,931	2,890 vs. Southern Califrnia (Nov. 26)
Total	12	9-3	110,505	9,209	16,470 at Brigham Young (Nov. 12)
Mountain West	1	1-0	5,082	5,082	5,082 at UNLV (Jan. 1)

Win/	LOSS	Mar	'gın																								
	1	2	3_	4	5	6	7	8	9	10	11	12	13	14	15	16	17	19	20	21	22	23	24	25	=<3	=<5	=<10
Win		1				1	1			2			1				1			1				1	1	1	5
loss						- 1								- 1	1												1

SEASON STATISTICS

Record: 9-3 (Home: 6-0, Away: 1-2, Neutral: 2-1) / 2 games lost due to COVID-19

							TOTAL			3-PTS						REBO	UNDS									
No.	Player	GP (3S	Min	Avg	FG	FGA	Pct	3FG	FGA	Pct	FT	FTA	Pct	Off	Def	Tot	Avg	PF	FO	Α	TO	Blk	Stl	Pts	Avg
03	BRADLEY, Matt	12	12	369	30.8	62	153	.405	13	47	.277	42	53	.792	12	45	57	4.8	29	0	27	30	2	13	179	14.9
04	PULLIAM, Trey	11	11	365	33.2	43	105	.410	10	26	.385	21	31	.677	2	32	34	3.1	32	0	43	23	2	16	117	10.6
31	MENSAH, Nathan	12	12	314	26.2	39	84	.464	1	3	.333	22	44	.500	32	66	98	8.2	27	0	9	22	30	9	101	8.4
00	JOHNSON, Keshad	12	12	268	22.3	32	59	.542	1	12	.083	15	27	.556	15	42	57	4.8	22	0	14	14	8	7	80	6.7
05	BUTLER, Lamont	7	5	168	24.0	22	48	.458	8	17	.471	16	22	.727	0	15	15	2.1	18	1	14	16	1	14	68	9.7
02	SEIKO, Adam	10	7	274	27.4	20	46	.435	15	35	.429	4	5	.800	3	23	26	2.6	9	0	10	5	0	7	59	5.9
20	BAKER-MAZARA, Chad	12	0	128	10.7	18	48	.375	5	16	.313	12	13	.923	1	21	22	1.8	12	0	6	7	7	5	53	4.4
10	DINWIDDIE JR., Keith	12	1	150	12.5	14	47	.298	8	30	.267	3	4	.750	0	12	12	1.0	13	0	6	7	0	4	39	3.3
33	AROP, Aguek	9	0	116	12.9	15	32	.469	2	5	.400	3	9	.333	15	17	32	3.6	14	0	2	8	0	13	35	3.9
23	TOMAIC, Joshua	12	0	174	14.5	9	24	.375	4	14	.286	6	11	.545	9	11	20	1.7	14	0	5	8	7	2	28	2.3
22	DIABATE, Tahirou	8	0	56	7.0	6	20	.300	0	1	.000	3	6	.500	7	- 11	18	2.3	7	0	0	2	3	0	15	1.9
14	ALGER, Cade	3	0	5	1.7	0	3	.000	0	2	.000	0	0	.000	0	0	0	0.0	1	0	0	1	0	2	0	0.0
21	BARNETT, Jared	4	0	8	2.0	0	2	.000	0	0	.000	0	0	.000	0	0	0	0.0	0	0	0	1	0	0	0	0.0
24	BROUGHTON, Tyler	2	0	3	1.5	0	0	.000	0	0	.000	0	0	.000	2	0	2	1.0	0	0	0	1	0	0	0	0.0
42	BROUGHTON, Triston	1	0	2	2.0	0	1	.000	0	0	.000	0	0	.000	0	0	0	0.0	1	0	0	0	0	0	0	0.0
	TEAM														28	21	49	4.1	0			3			0	
SAN	DIEGO STATE	12				280	672	.417	67	208	.322	147	225	.653	126	316	442	36.8	199	1	136	148	60	92	774	64.5
<u>OPP</u>	ONENTS	12				258	682	.378	68	239	.285	114	181	.630	131	294	425	35.4	219	6	123	165	42	65	698	<u>58.2</u>

 SCORE BY PERIODS:
 1st
 2nd
 Total

 SAN DIEGO STATE
 391
 383
 -774

 OPPONENTS
 340
 358
 -698

Mountain West: 1-0 (Home: 0-0, Away: 1-0) / 1 game lost due to COVID-19

							TOTAL			3-PTS						REBO	UNDS									
No.	Player	GP	GS	Min	Avg	FG	FGA	Pct	3FG	FGA	Pct	FT	FTA	Pct	Off	Def	Tot	Avg	PF	FO	Α	TO	Blk	Stl	Pts	Avg
03	BRADLEY, Matt	1	1	33	33.0	5	18	.278	2	7	.286	5	6	.833	4	3	7	7.0	3	0	0	1	0	2	17	17.0
20	BAKER-MAZARA, Chad	1	0	18	18.0	5	6	.833	1	1	1.000	0	0	.000	0	5	5	5.0	2	0	0	3	2	1	- 11	11.0
00	JOHNSON, Keshad	1	1	30	30.0	4	8	.500	0	2	.000	2	3	.667	3	8	-11	11.0	3	0	0	1	1	0	10	10.0
31	MENSAH, Nathan	1	11	29	29.0	3	14	.214	0	0	.000	4	8	.500	5	2	7	7.0	2	0	1	1	4	0	10	10.0
33	AROP, Aguek	1	0	22	22.0	4	8	.500	0	1	.000	1	3	.333	2	6	8	8.0	3	0	0	1	0	4	9	9.0
02	SEIKO, Adam	1	1	38	38.0	1	2	.500	0	1	.000	2	2	1.000	0	7	7	7.0	2	0	3	2	0	0	4	4.0
10	DINWIDDIE Jr., Keith	1	1	15	15.0	0	5	.000	0	3	.000	1	2	.500	0	2	2	2.0	1	0	2	0	0	0	11	1.0
23	TOMAIC, Joshua	1	0	9	9.0	0	0	.000	0	0	.000	0	0	.000	0	0	0	0.0	2	0	0	0	0	0	0	0.0
22	DIABATE, Tahirou	1	0	4	4.0	0	4	.000	0	0	.000	0	0	.000	2	2	4	4.0	0	0	0	0	0	0	0	0.0
21	BARNETT, Jared	1	0	2	2.0	0	0	.000	0	0	.000	0	0	.000	0	0	0	0.0	0	0	0	1	0	0	0	0.0
	TEAM														3	1	4	4.0	0			0			0	
SAN	DIEGO STATE	1				22	65	.338	3	15	.200	15	24	.625	19	36	55	55.0	18	0	6	10	7	7	62	62.0
<u>OPP</u>	ONENTS	1				19	64	.297	7	28	.250	10	16	.625	14	28	42	42.0	21	1	12	12	7	4	55	<u>55.0</u>

 SCORE BY PERIODS:
 1st
 2nd
 Total

 SAN DIEGO STATE
 35
 27
 -62

 OPPONENTS
 32
 23
 -55

HOME/AWAY STATISTICS

Home: 6-0

							TOTAL			3-PTS						REBO	UNDS									
No.	Player	GP	GS	Min	Avg	FG	FGA	Pct	3FG	FGA	Pct	FT	FTA	Pct	Off	Def	Tot	Avg	PF	FO	Α	TO	Blk	Stl	Pts	Avg
03	BRADLEY, Matt	6	6	188	31.3	31	71	.437	8	21	.381	27	34	.794	5	25	30	5.0	13	0	16	14	1	7	97	16.2
04	PULLIAM, Trey	6	6	187	31.2	23	52	.442	6	12	.500	13	17	.765	1	20	21	3.5	16	0	22	13	1	9	65	10.8
05	BUTLER, Lamont	4	3	100	25.0	10	23	.435	4	10	.400	15	19	.789	0	9	9	2.3	8	0	10	13	1	8	39	9.8
31	MENSAH, Nathan	6	6	157	26.2	21	37	.568	1	2	.500	9	17	.529	14	38	52	8.7	12	0	8	13	13	5	52	8.7
00	JOHNSON, Keshad	6	6	126	21.0	19	31	.613	1	6	.167	6	11	.545	6	18	24	4.0	15	0	13	7	6	5	45	7.5
02	SEIKO, Adam	5	3	131	26.2	10	26	.385	8	19	.421	2	2	1.000	2	8	10	2.0	3	0	4	1	0	4	30	6.0
20	BAKER-MAZARA, Chad	6	0	75	12.5	9	29	.310	2	9	.222	10	- 11	.909	1	12	13	2.2	4	0	6	3	5	4	30	5.0
23	TOMAIC, Joshua	6	0	108	18.0	7	14	.500	3	8	.375	6	10	.600	8	6	14	2.3	7	0	3	6	5	1	23	3.8
10	DINWIDDIE JR., Keith	6	0	62	10.3	8	18	.444	4	12	.333	2	2	1.000	0	6	6	1.0	5	0	2	4	0	2	22	3.7
33	AROP, Aguek	3	0	23	7.7	2	6	.333	1	3	.333	1	1	1.000	3	0	3	1.0	3	0	0	3	0	2	6	2.0
22	DIABATE, Tahirou	4	0	29	7.3	2	8	.250	0	1	.000	2	4	.500	3	4	7	1.8	3	0	0	0	3	0	6	1.5
24	BROUGHTON, Tyler	2	0	3	1.5	0	0	.000	0	0	.000	0	0	.000	2	0	2	1.0	0	0	0	1	0	0	0	0.0
21	BARNETT, Jared	2	0	5	2.5	0	1	.000	0	0	.000	0	0	.000	0	0	0	0.0	0	0	0	0	0	0	0	0.0
42	BROUGHTON, Triston	1	0	2	2.0	0	1	.000	0	0	.000	0	0	.000	0	0	0	0.0	1	0	0	0	0	0	0	0.0
14	ALGER, Cade	2	0	4	2.0	0	3	.000	0	2	.000	0	0	.000	0	0	0	0.0	1	0	0	1	0	1	0	0.0
	TEAM														8	10	18	3.0	0			0			0	
SAN	DIEGO STATE	6				142	320	.444	38	105	.362	93	128	.727	53	156	209	34.8	91	0	84	79	35	48	415	69.2
OPP	ONENTS	6				126	335	.376	33	119	.277	53	81	.654	57	128	185	30.8	112	3	64	92	12	35	338	<u>56.3</u>

 SCORE BY PERIODS:
 1st
 2nd
 Total

 SAN DIEGO STATE
 211
 204
 -415

 OPPONENTS
 161
 177
 - 338

Away/Neutral: 3-3 (Away: 1-2, Neutral: 2-1)

						TOTAL			3-PTS						REBO	UNDS									
No.	Player	GP GS	Min	Avg	FG	FGA	Pct	3FG	FGA	Pct	FT	FTA	Pct	Off	Def	Tot	Avg	PF	FO	Α	TO	Blk	Stl	Pts	Avg
03	BRADLEY, Matt	6 6	181	30.2	31	82	.378	5	26	.192	15	19	.789	7	20	27	4.5	16	0	11	16	1	6	82	13.7
04	PULLIAM, Trey	5 5	178	35.6	20	53	.377	4	14	.286	8	14	.571	1	12	13	2.6	16	0	21	10	1	7	52	10.4
31	MENSAH, Nathan	6 6	157	26.2	18	47	.383	0	1	.000	13	27	.481	18	28	46	7.7	15	0	1	9	17	4	49	8.2
00	JOHNSON, Keshad	6 6	142	23.7	13	28	.464	0	6	.000	9	16	.563	9	24	33	5.5	7	0	1	7	2	2	35	5.8
05	BUTLER, Lamont	3 2	68	22.7	12	25	.480	4	7	.571	1	3	.333	0	6	6	2.0	10	1	4	3	0	6	29	9.7
02	SEIKO, Adam	5 4	143	28.6	10	20	.500	7	16	.438	2	3	.667	1	15	16	3.2	6	0	6	4	0	3	29	5.8
33	AROP, Aguek	6 0	93	15.5	13	26	.500	1	2	.500	2	8	.250	12	17	29	4.8	-11	0	2	5	0	11	29	4.8
20	BAKER-MAZARA, Chad	6 0	53	8.8	9	19	.474	3	7	.429	2	2	1.000	0	9	9	1.5	8	0	0	4	2	1	23	3.8
10	DINWIDDIE Jr., Keith	6 1	88	14.7	6	29	.207	4	18	.222	1	2	.500	0	6	6	1.0	8	0	4	3	0	2	17	2.8
24	DIABATE, Tahirou	4 0	27	6.8	4	12	.333	0	0	.000	1	2	.500	4	7	- 11	2.8	4	0	0	2	0	0	9	2.3
23	TOMAIC, Joshua	6 0	66	11.0	2	10	.200	1	6	.167	0	1	.000	1	5	6	1.0	7	0	2	2	2	1	5	0.8
14	ALGER, Cade	1 0	1	1.0	0	0	.000	0	0	.000	0	0	.000	0	0	0	0.0	0	0	0	0	0	1	0	0.0
21	BARNETT, Jared	2 0	3	1.5	0	1	.000	0	0	.000	0	0	.000	0	0	0	0.0	0	0	0	1	0	0	0	0.0
	TEAM													20	- 11	31	5.2	0			3			0	
SAN	DIEGO STATE	6			138	352	.392	29	103	.282	54	97	.557	73	160	233	38.8	108	1	52	69	25	44	359	59.8
OPP	ONENTS	6			132	347	.380	35	120	.292	61	100	.610	74	166	240	40.0	107	3	59	73	30	30	360	60.0

 SCORE BY PERIODS:
 1st
 2nd
 Total

 SAN DIEGO STATE
 180
 179
 - 359

 OPPONENTS
 179
 181
 - 360

WIN/LOSS STATISTICS

Wins: 9

							TOTAL			3-PTS						REBO	UNDS									
No.	Player	GP G	S M	in	Avg	FG	FGA	Pct	3FG	FGA	Pct	FT	FTA	Pct	Off	Def	Tot	Avg	PF	FO	Α	TO	Blk	Stl	Pts	Avg
03	BRADLEY, Matt	9	9 2	88	32.0	48	119	.403	11	36	.306	39	49	.796	10	36	46	5.1	19	0	21	22	2	11	146	16.2
04	PULLIAM, Trey	8	8 2	8	32.2	32	72	.444	8	16	.500	15	21	.714	1	22	23	2.9	21	0	36	18	2	13	87	10.9
31	MENSAH, Nathan	9	9 2	38	26.4	27	66	.409	1	2	.500	16	29	.552	26	52	78	8.7	19	0	9	18	24	8	71	7.9
00	JOHNSON, Keshad	9	9 2)6	22.9	28	46	.609	1	8	.125	12	20	.600	9	32	41	4.6	20	0	13	10	7	7	69	7.7
05	BUTLER, Lamont	5	4 1	20	24.0	16	29	.552	7	13	.538	16	21	.762	0	11	- 11	2.2	12	0	13	14	1	11	55	11.0
02	SEIKO, Adam	8	5 2	1	26.4	17	34	.500	13	25	.520	4	5	.800	2	19	21	2.6	8	0	8	4	0	5	51	6.4
20	BAKER-MAZARA, Chad	9	0 1)7	11.9	15	38	.395	4	11	.364	10	11	.909	1	19	20	2.2	8	0	6	6	7	5	44	4.9
33	AROP, Aguek	6	0	1	11.8	9	22	.409	1	4	.250	3	9	.333	10	9	19	3.2	7	0	1	7	0	9	22	3.7
10	DINWIDDIE JR., Keith	9	1 1)4	11.6	10	30	.333	5	16	.313	3	4	.750	0	10	10	1.1	9	0	4	5	0	2	28	3.1
23	TOMAIC, Joshua	9	0 1	35	15.0	8	18	.444	4	12	.333	6	10	.600	8	7	15	1.7	12	0	3	7	6	2	26	2.9
22	DIABATE, Tahirou	6	0 4	14	7.3	6	19	.316	0	1	.000	2	4	.500	7	7	14	2.3	5	0	0	1	3	0	14	2.3
14	ALGER, Cade	3	0	5	1.7	0	3	.000	0	2	.000	0	0	.000	0	0	0	0.0	1	0	0	1	0	2	0	0.0
21	BARNETT, Jared	4	0	8	2.0	0	2	.000	0	0	.000	0	0	.000	0	0	0	0.0	0	0	0	1	0	0	0	0.0
24	BROUGHTON, Tyler	2	0	3	1.5	0	0	.000	0	0	.000	0	0	.000	2	0	2	1.0	0	0	0	1	0	0	0	0.0
42	BROUGHTON, Triston	11	0	2	2.0	0	1	.000	0	0	.000	0	0	.000	0	0	0	0.0	1	0	0	0	0	0	0	0.0
	TEAM														18	20	38	4.2	0			0			0	
SAN	DIEGO STATE	9				216	499	.433	55	146	.377	126	183	.689	94	244	338	37.6	142	0	114	115	52	75	613	68.1
<u>OPP</u>	ONENTS	9				184	508	.362	49	187	.262	85	129	.659	93	205	298	33.1	171	6	88	133	28	51	502	<u>55.8</u>

 SCORE BY PERIODS:
 1st
 2nd
 Total

 SAN DIEGO STATE
 312
 301
 -613

 OPPONENTS
 250
 252
 -502

Loses: 3

							TOTAL			3-PTS						REBO	UNDS									
No.	Player	GP	GS	Min	Avg	FG	FGA	Pct	3FG	FGA	Pct	FT	FTA	Pct	Off	Def	Tot	Avg	PF	FO	Α	TO	Blk	Stl	Pts	Avg
03	BRADLEY, Matt	3	3	81	27.0	14	34	.412	2	11	.182	3	4	.750	2	9	11	3.7	10	0	6	8	0	2	33	11.0
04	PULLIAM, Trey	3	3	107	35.7	11	33	.333	2	10	.200	6	10	.600	1	10	- 11	3.7	11	0	7	5	0	3	30	10.0
31	MENSAH, Nathan	3	3	76	25.3	12	18	.667	0	1	.000	6	15	.400	6	14	20	6.7	8	0	0	4	6	1	30	10.0
05	BUTLER, Lamont	2	1	48	24.0	6	19	.316	1	4	.250	0	1	.000	0	4	4	2.0	6	1	1	2	0	3	13	6.5
33	AROP, Aguek	3	0	45	15.0	6	10	.600	1	1	1.000	0	0	.000	5	8	13	4.3	7	0	1	1	0	4	13	4.3
02	SEIKO, Adam	2	2	63	31.5	3	12	.250	2	10	.200	0	0	.000	1	4	5	2.5	1	0	2	1	0	2	8	4.0
10	DINWIDDIE Jr., Keith	3	0	46	15.3	4	17	.235	3	14	.214	0	0	.000	0	2	2	0.7	4	0	2	2	0	2	- 11	3.7
00	JOHNSON, Keshad	3	3	62	20.7	4	13	.308	0	4	.000	3	7	.429	6	10	16	5.3	2	0	1	4	1	0	11	3.7
20	BAKER-MAZARA, Chad	3	0	21	7.0	3	10	.300	1	5	.200	2	2	1.000	0	2	2	0.7	4	0	0	1	0	0	9	3.0
23	TOMAIC, Joshua	3	0	39	13.0	1	6	.167	0	2	.000	0	1	.000	1	4	5	1.7	2	0	2	1	1	0	2	0.7
24	DIABATE, Tahirou	2	0	12	6.0	0	1	.000	0	0	.000	1	2	.500	0	4	4	2.0	2	0	0	1	0	0	1	0.5
	TEAM														10	1	-11	3.7	0			3			0	
SAN	DIEGO STATE	3				64	173	.370	12	62	.194	21	42	.500	32	72	104	34.7	57	1	22	33	8	17	161	53.7
OPP	ONENTS	3				74	174	.425	19	52	.365	29	52	.558	38	89	127	42.3	48	0	35	32	14	14	196	<u>65.3</u>

 SCORE BY PERIODS:
 1st
 2nd
 Total

 SAN DIEGO STATE
 79
 82
 - 161

 OPPONENTS
 90
 106
 - 196

PAYCOM WOODEN LEGACY

Record: 1-1

							TOTAL			3-PTS						REBO	UNDS									
No.	Player	GP (S I	Win	Avg	FG	FGA	Pct	3FG	FGA	Pct	FT	FTA	Pct	Off	Def	Tot	Avg	PF	FO	Α	TO	Blk	Stl	Pts	Avg
05	BUTLER, Lamont	2	2	55	27.5	10	20	.500	4	6	.667	1	2	.500	0	5	5	2.5	5	0	4	1	0	4	25	12.5
03	BRADLEY, Matt	2	2	56	28.0	8	23	.348	1	9	.111	4	6	.667	0	11	11	5.5	6	0	5	5	1	0	21	10.5
04	PULLIAM, Trey	2	2	69	34.5	7	19	.368	2	5	.400	2	6	.333	0	4	4	2.0	6	0	9	4	1	4	18	9.0
33	AROP, Aguek	2	0	35	17.5	6	10	.600	1	1	1.000	0	3	.000	5	4	9	4.5	4	0	0	1	0	3	13	6.5
31	MENSAH, Nathan	2	2	50	25.0	5	11_	.455	0	0	.000	2	5	.400	3	10	13	6.5	4	0	0	2	7	2	12	6.0
00	JOHNSON, Keshad	2	2	42	21.0	4	7	.571	0	1	.000	3	6	.500	1	6	7	3.5	3	0	1	1	0	0	11	5.5
02	SEIKO, Adam	1	0	10	10.0	2	2	1.000	1	1	1.000	0	0	.000	0	2	2	2.0	1	0	0	0	0	1	5	5.0
22	DIABATE, Tahirou	2	0	13	6.5	4	7	.571	0	0	.000	0	0	.000	2	2	4	2.0	3	0	0	2	0	0	8	4.0
10	DINWIDDIE, Keith	2	0	38	19.0	1	8	.125	1	5	.200	0	0	.000	0	0	0	0.0	4	0	1	2	0	0	3	1.5
23	TOMAIC, Joshua	2	0	18	9.0	0	6	.000	0	4	.000	0	0	.000	0	1	1	0.5	1	0	1	0	1	0	0	0.0
21	BARNETT, Jared	1	0	1	1.0	0	1	.000	0	0	.000	0	0	.000	0	0	0	0.0	0	0	0	0	0	0	0	0.0
14	ALGER, Cade	1	0	1	1.0	0	0	.000	0	0	.000	0	0	.000	0	0	0	0.0	0	0	0	0	0	1	0	0.0
20	BAKER-MAZARA, Chad	2	0	12	6.0	0	2	.000	0	1	.000	0	0	.000	0	1	1	0.5	1	0	0	0	0	0	0	0.0
	TEAM														10	5	15	7.5	0			0			0	
SAN	DIEGO STATE	2				47	116	.405	10	33	.303	12	28	.429	21	51	72	36.0	38	0	21	18	10	15	116	58.0
OPP	ONENTS	2				44	114	.386	8	34	.235	18	36	.500	27	60	87	43.5	37	2	16	23	13	9	114	57.0

 SCORE BY PERIODS:
 1st
 2nd
 Total

 SAN DIEGO STATE
 55
 61
 - 116

 OPPONENTS
 54
 60
 - 114

JERRY COLANGELO CLASSIC

Record: 1-0 (Neutral: 1-0)

						TOTAL			3-PTS						REBO	UNDS									
No.	Player	GP GS	Min	Avg	FG	FGA	Pct	3FG	FGA	Pct	FT	FTA	Pct	Off	Def	Tot	Avg	PF	FO	Α	TO	Blk	Stl	Pts	Avg
04	PULLIAM, Trey	1 1	36	36.0	6	- 11	.545	1	1	1.000	2	2	1.000	0	1	1	1.0	3	0	6	4	0	1	15	15.0
03	BRADLEY, Matt	1 1	36	36.0	5	14	.357	0	3	.000	4	4	1.000	1	1	2	2.0	1	0	2	3	0	2	14	14.0
02	SEIKO, Adam	1 1	32	32.0	4	4	1.000	4	4	1.000	0	1	.000	0	2	2	2.0	2	0	1	1	0	0	12	12.0
00	JOHNSON, Keshad	1 1	30	30.0	2	3	.667	0	0	.000	2	3	.667	0	2	2	2.0	0	0	0	1	0	2	6	6.0
31	MENSAH, Nathan	1 1	29	29.0	2	10	.200	0	0	.000	1	2	.500	5	8	13	13.0	3	0	0	2	3	2	5	5.0
23	TOMAIC, Joshua	1 0	8	8.0	1	1	1.000	1_	1_	1.000	0	0	.000	0	0	0	0.0	3	0	0	1_	0	1	3	3.0
33	AROP, Aguek	1 0	12	12.0	1	5	.200	0	0	.000	1	2	.500	3	2	5	5.0	1	0	1	2	0	2	3	3.0
20	BAKER-MAZARA, Chad	1 0	8	8.0	1	2	.500	1	1	1.000	0	0	.000	0	1	1	1.0	2	0	0	0	0	0	3	3.0
10	DINWIDDIE Jr., Keith	1 0	9	9.0	1	4	.250	0	0	.000	0	0	.000	0	2	2	2.0	1	0	0	0	0	0	2	2.0
	TEAM													2	5	7	7.0	0			0			0	
SAN	DIEGO STATE	1			23	54	.426	7	10	.700	10	14	.714	- 11	24	35	35.0	16	0	10	14	3	10	63	63.0
<u>OPP</u>	ONENTS	1			19	52	.365	5	20	.250	10	14	.714	10	23	33	33.0	17	0	6	14	3	7	53	53.0

 SCORE BY PERIODS:
 1st
 2nd
 Total

 SAN DIEGO STATE
 26
 37
 -63

 OPPONENTS
 25
 28
 -53

2021-22 STATISTICS

TEAM GAME-BY-GAME

Opponent	Site/Date	FG-FGA	Pct	3P-3PA	Pct	FT-FTA	Pct	Off-Def	Tot	PF	AT	TO	ST	BS	1st-2nd	Pts
at SDSU UC Riverside	H 11/25	23-49 20-51	.469 .392	2-11 6-22	.182 .273	18-29 7-9	.621 .778	7-27 3-23	34 26	14 21	7 12	12 15	8	4	40-26 30-23	66 53
(rv/) SDSU	A	26-61	.393	3-22	.136	9-19	.474	13-25	38	23	9	11	6	1	30-30	60
at (rv/) Brigham Young	11/12	22-57	.386	4-18	.222	18-23	.783	13-29	42	18	12	11	1	4	32-34	66
at SDSU	H	20-51	.392	6-21	.286	19-28	.679	10-27	37	17	11	11	8	3	28-37	65
Arizona State	11/18	22-59	.373	6-28	.214	13-18	.722	9-22	31	20	13	11		4	30-33	63
at SDSU	H	16-46	.348	6-15	.400	30-34	.882	11-23	34	18	13	17	4	5	31-37	68
UT Arlington	11/20	25-65	.385	5-14	.357	7-13	.538	17-17	34	26	10	13	6	5	28-34	62
SDSU	N	29-60	.483	7-16	.438	8-17	.471	11-28	39	17	14	12	10	7	40-33	73
vs. Georgetown	11/25	20-57	.351	4-20	.200	11-18	.667	12-26	38	21	6	15	5	6	32-24	56
SDSU	N	18-56	.321	3-17	.176	4-11	.364	10-23	33	21	7	6	5	3	15-28	43
vs. (24/25) Southern California	11/26	24-57	.421	4-14	.286	6-18	.333	15-34	49	16	10	8	4	7	22-36	58
SDSU	H	26-60	.443	7-21	.333	13-16	.831	8-30	38	22	15	14	13	8 2	35-37	72
Long Beach State	11/30	18-55	.327	0-11	.000	11-22	.500	11-25	36	15	6	19	4		21-26	47
SDSU	A	22-56	.393	6-23	.261	8-12	.667	9-24	33	13	6	16	6	4	34-24	58
at (24/24) Michigan	12/4	28-60	.467	11-20	.550	5-11	.455	10-26	36	14	13	13	9		36-36	72
at SDSU	H	24-53	.453	8-18	.444	10-14	.714	9-24	33	12	15	16	11	5	32-34	66
Cal State Fullerton	12/8	21-54	.389	7-22	.318	7-10	.700	10-19	29	19	10	16	8	0	22-34	56
SDSU	N	23-54	.426	7-10	.700	10-14	.714	11-24	35	16	10	14	10	3	26-37	63
vs. (/rv) Saint Mary's	12/17	19-52	.365	2-50	.250	10-14	.714	10-23	33	17	6	14	3		25-28	53
at SDSU	H	33-61	.541	9-19	.474	3-7	.429	8-25	33	8	23	9	8	6	45-33	78
UC San Diego	12/22	20-51	.392	9-22	.409	8-9	.889	7-22	29	11	13	18		1	30-27	57
SDSU	A	22-65	.338	3-15	.200	15-24	.625	19-36	55	18	6	10	7	7	35-27	62
at UNLV	1/1	19-64	.297	7-28	.250	10-16	.625	14-28	42	21	12	12	4	7	32-23	55

INDIVIDUAL GAME-BY-GAME (POINTS/REBOUNDS/ASSISTS)

Opponent	0 Keshad Johnson	2 Adam Seiko	3 Matt Bradley	4 Trey Pulliam	5 Lamont Butler	10 Keith Dinwiddie	14 Cade Alger	20 Chad Baker-Mazara	21 Jared Barnett	22 Tahirov Diabate	23 Joshua Tomaić	24 Tyler Broughton	31 Nathan Mensah	33 Aguek Arop	42 Triston Broughton	
UC RIVERSIDE	4/2/0	0/4/1	23/2/1	15/4/1	5/1/1	0/0/0	CD	6/6/0	CD	1/2/0	4/1/1	CD	8/10/2	CD	CD	
at (rv/) Brigham Young	3/6/0	5/3/1	8/3/2	12/3/4	4/1/0	3/0/1	CD	2/1/0	CD	1/3/0	0/3/0	DNT	18/8/0	4/3/1	DNT	
ARIZONA STATE	10/3/2	6/1/0	12/8/1	4/6/4	14/3/3	2/0/0	CD	4/2/0	CD	0/0/0	3/1/0	CD	10/9/1	0/2/0	CD	
UT ARLINGTON	8/7/3	2/1/0	15/6/3	11/1/2	9/4/3	3/2/0	CD	2/0/1	CD	CD	9/4/0	CD	9/4/1	CD	CD	
vs. Georgetown#	8/4/0	5/2/0	18/7/3	7/1/8	16/2/3	3/0/0	0/0/0	0/1/0	0/0/0	8/3/0	0/1/0	DNT	4/6/0	4/3/0	DNT	
vs. (24/25) Southern California#	3/3/1	INJ	3/4/2	11/3/1	9/3/1	0/0/1	CD	0/0/0	CD	0/1/0	0/0/1	DNT	8/7/0	9/6/0	DNT	
LONG BEACH STATE	8/3/1	INJ	12/7/2	16/1/5	11/1/3	12/2/1	0/0/0	7/2/1	0/0/0	3/4/0	0/1/0	0/1/0	0/11/2	3/1/0	0/0/0	
at (24/24) Michigan	5/7/0	3/2/1	22/4/2	7/5/2	INJ	8/2/0	CD	7/1/0	CD	INJ	2/2/1	DNT	4/5/0	0/4/0	DNT	
CAL STATE FULLERTON	2/2/3	11/3/1	22/2/3	15/7/3	INJ	0/1/0	CD	5/3/2	CD	INJ	5/4/1	CD	6/9/2	INJ	CD	
vs. (/rv) Saint Mary's^	6/2/0	12/2/1	14/2/2	15/1/6	INJ	2/2/0	CD	3/1/0	DNT	CD	3/0/0	DNT	5/13/0	3/5/1	DNT	
UC SAN DIEGO	13/7/4	11/1/2	13/5/6	4/2/7	INJ	5/1/1	0/0/0	6/0/2	0/0/0	2/1/0	2/3/1	0/1/0	19/9/0	3/0/0	CD	
SAN DIEGO CHRISTIAN			Canc	eled - due to	COVID-19-	related conce	rns within	the San Diego	Christian	men's baske	tball progr	am				
at UNLV*	10/11/0	4/7/3	17/7/0	INJ	INJ	1/2/2	CD	11/5/0	0/0/0	0/4/0	0/0/0	CD	10/7/1	9/8/0	CD	
FRESNO STATE*			Canc	eled - due to	COVID-19-	related conce	rns within	the Fresno St	rte men's	basketball pi	ogram					
COLORADO STATE*																
at Wyoming*																
at New Mexico*																
UNLV*																
BOISE STATE*																
at Utah State*																
NEW MEXICO*																_
at Colorado State*																
at San Jose State*																
AIR FORCE*																
UTAH STATE*																
at Fresno State*																
at Boise State*																
SAN JOSE STATE*																
TBD*																
nt Nevada*																

Red indicates players started. CD — Did Not Play-Coach's Decision. DND - Did Not Dress. DNT - Did Not Travel. INJ — Did Not Play-Injured. SUSP - Suspension. Caps denotes home game. # - Anaheim Arena (Anaheim, Calif.). ^ - Footprint Center, (Phoenix, Ariz.).
* - Mountain West Game. ` - Mountain West Men's Basketball Championship (Thomas & Mack Center; Las Vegas, Nevada).

STARTING LINEUPS

F	F	G	G	G	W-L	Record As SDSU Starter	Season	Career*
Johnson	Mensah	Seiko	Bradley	Pulliam	4-2	Matt Bradley	9-3	9-3
Johnson	Mensah	Butler	Bradley	Pulliam	4-1	Lamont Butler	4-1	6-1
Johnson	Mensah	Seiko	Bradley	Dinwiddie Jr.	1-0	Keith Dinwiddie Jr.	1-0	1-0
						Keshad Johnson	9-3	9-3
						Nathan Mensah	9-3	60-15
						Trey Pulliam	8-3	31-8
						Adam Seiko	5-2	9-5

^{* -} Aztec career

INDIVIDUAL SUPERLATIVES

Category	San Diego State	Opponent
Points Scored	23, Matt Bradley vs. UC Riverside (11-9-21)	23, Hunter Dickinson, Michigan (12-4-21)
Field Goals	9 - two times: last Nathan Mensah vs. UC San Diego (12-22-21)	10, Hunter Dickinson, Michigan (12-4-21)
Field Goals Attempted	18, Matt Bradley at UNLV (1-1-22), vs. Cal State Fullerton (12-8-21)	19, Bryce Hamilton, UNLV (1-1-22); Isaiah Mobley, USC (11-26-21)
Highest FG Percentage (min. 5 made)	.857 (6-7), Nathan Mensah at Brigham Young (11-12-21)	.700 (7-10), Kimani Lawrence, Arizona State (11-18-21)
Highest FG Percentage (min. 10 made)		.625 (10-16), Hunter Dickinson, Michigan (12-4-21)
3-Point Field Goals Made	4, Adam Seiko vs. Saint Mary's (12-17-21)	6, Jake Kosakowski, UC San Diego (12-22-21)
3-Point Field Goals Attempted	7, Matt Bradley at UNLV (1-1-22); Keith Dinwiddie Jr. vs. LBSU (11-30-21)	12, Marreon Jackson, Arizona State (11-18-21)
3-Point Field Goal Percentage (min. 4 made)	100.0 (4-4), Adam Seiko vs. Saint Mary's (12-17-21)	.800 (4-5) Caleb Houstan, Michigan (12-4-21)
3-Point Field Goal Percentage (min. 5 made)		.667 (6-9) Jake Kosakowski, UC San Diego (12-22-21)
Free Throws	7, Matt Bradley two times, last: vs. UT Arlington (11-20-21)	8, Te'Jon Lucas, Brigham Young (11-12-21)
Free Throws Attempted	12, Nathan Mensah at Brigham Young (11-12-21)	9, Donovan Williams, UNLV (1-1-22)
Free Throw Percentage (min. 7 made)	100.0 (7-7), Matt Bradley vs. UT Arlington (11-20-21)	100.0 (8-8), Te'Jon Lucas, Brigham Young (11-12-21)
Free Throw Percentage (min. 10 made)		
Offensive Rebounds	5 - three times; last Nathan Mensah at UNLV (1-1-22)	5 - three times; last: Montez Young Jr., UT Arlington (11-20-21)
Defensive Rebounds	9 - two times; last Nahan Mensah vs. Long Beach State (11-30-21)	9, Isaiah Mobley, Southern California (11-26-21)
Total Rebounds	13, Nathan Mensah vs. Saint Mary's (12-17-21)	12 - three times; last:Royce Hamm Jr., UNLV (1-1-22)
Assists	8, Trey Pulliam vs. Georgetown (11-25-21)	7, Marreon Jackson, Arizona State (11-18-21)
Blocked Shots	4, Nathan Mensah at UNLV (1-1-22), vs. Georgetown (11-25-21)	4, Kaodirichi Alobundu-Ehiogu, UT Arlington (11-20-21)
Steals	4, Aguek Arop at UNLV (1-1-22); Trey Pulliam vs. CSUF (12-8-21)	4, Augustas Marciulionis, Saint Mary's (12-17-21)
Minutes Played	38:06, Adam Seiko at UNLV (1-1-22)	39:07, Hunter Dickinson, Michigan (12-4-21)

TEAM SUPERLATIVES

SDSU High	SDSU Low	Category	Opponent High	Opponent Low
78, UC San Diego (12-22-21)	43, vs. Southern California (11-26-21)	Points Scored	72, at Michigan (12-4-21)	47, Long Beach State (11-30-21)
33, UC San Diego (12-22-21)	16, UT Arlington (11-20-21)	Field Goals	28, at Michigan (12-4-21)	18, Long Beach State (11-30-21)
65, at UNLV (1-1-22)	46, UT Arlington (11-20-21)	Field Goals Attempted	65, UT Arlington (11-20-21)	51 - two times; last: UC San Diego (12-22-21)
.541, UC San Diego (12-22-21)	.338, at UNLV (1-1-22)	FG Percentage	.467, at Michigan (12-4-21)	.297, at UNLV (1-1-22)
9, UC San Diego (12-22-21)	2, UC Riverside (11-9-21)	3-Point Field Goals Made	11, at Michigan (12-4-21)	0, Long Beach State (11-30-21)
23, Michigan (12-4-21)	10, vs. Saint Mary's (12-17-21)	3-Point Field Goals Attempted	28, two times; last: at UNLV (1-1-22)	11, Long Beach State (11-30-21)
.700, vs. Saint Mary's (12-17-21)	.136, at Brigham Young (11-12-21)	3-Point Field Goal Percentage	.550, at Michigan (12-4-21)	.000, Long Beach State (11-30-21)
30, UT Arlington (11-20-21)	3, UC San Diego (12-22-21)	Free Throws Made	18, at Brigham Young (11-12-21)	5, at Michigan (12-4-21)
34, UT Arlington (11-20-21)	7, UC San Diego (12-22-21)	Free Throws Attempted	18 - four times; last: vs. Southern Calif. (11-26-21)	9 - two times; last, UC San Diego (12-22-21)
.882, UT Arlington (11-20-21)	.364, Southern California (11-26-21)	Free Throw Percentage	.889, UC San Diego (12-22-21)	.333, vs. Southern California (11-26-21)
19, at UNLV (1-1-22)	7, UC Riverside (11-9-21)	Offensive Rebounds	17, UT Arlington (11-20-21)	3, UC Riverside (11-9-21)
36, at UNLV (1-1-22)	23 - two times; last, Southern California (11-26-21) Defensive Rebounds	34, vs. Southern California (11-26-21)	17, UT Arlington (11-20-21)
55, at UNLV (1-1-22)	33 - four times; last, UC San Diego (12-22-21)	Total Rebounds	49, vs. Southern California (11-26-21)	26, UC Riverside (11-9-21)
23, Brigham Young (11-12-21)	8, UC San Diego (12-22-21)	Fouls	26, UT Arlington (11-20-21)	11, UC San Diego (12-22-21)
1, Brigham Young (11-12-21)	0 - 11 times; last: at UNLV (1-1-22)	Fouled Out	2 - two times; last, Georgetown (11-25-21)	0 - eight times; last: vs. Saint Mary's (12-17-21)
23, UC San Diego (12-22-21)	6 - 2times; last: at UNLV (1-1-22)	Assists	13 - three times; last, UC San Diego (12-22-21)	6 - three times; last: vs. Saint Mary's (12-17-21)
17, UT Arlington (11-20-21)	6, vs. Southern California (11-26-21)	Turnovers	19, Long Beach State (11-30-21)	8, at Southern California (11-26-21)
8 - two times; last, Long Beach State (11-30-21)	1, at Brigham Young (11-12-21)	Blocked Shots	7 - two times; last: at UNLV (1-1-22)	0, two times; last: CSUF (12-8-21)
13, Long Beach State (11-30-21)	4 - two times; last, UT Arlington (11-20-21)	Steals	9, at Michigan (12-4-21)	1, at Brigham Young (11-12-21)
, ,	, , , , , , , , , , , , , , , , , , , ,		•	, v
45 (1st), UC San Diego (12-22-21)	15 (1st), vs. Southern California (11-26-21)	Points/Half	36 - three times; last: (2nd), at Michigan (12-4-21)	21 (1st), Long Beach State (11-30-21)
.576 (1st), UC San Diego (12-22-21)	.231 (1st), vs. Southern California (11-26-21)	FG Percentage/Half	.519 (2nd), vs. Southern California (11-26-21)	.267 (2nd), at UNLV (1-1-22)
4 - four times; last: at UNLV (1-1-22)	1 - two times; last, at Michigan (12-4-21)	Double-Figure Scorers	3 - four times; last, UC San Diego (12-22-21)	0, Long Beach State (11-30-21)
+13, at UNLV (1-1-22)	-16, vs. Southern California (11-26-21)	Rebound Margin	+16, vs. Southern California (11-26-21)	-13, at UNLV (1-1-22)
+15, UC San Diego (12-22-21)	-7, vs. Southern California (11-26-21)	Halftime Scoring Margin	+7, vs. Southern California (11-26-21)	-15, UC San Diego (12-22-21)

BIGGEST LEADS/TIME IN LEAD/SPECIALTY STATISTICS

				SDSU Big	Opp Big			SDSU in	Opp in		Po	int	Off	TOs	2nd	Ch.	Be	nch
Date	Opponent	SDS	SU Result	Lead	Lead	Ties	LC	Lead	Lead	Tied	SD	Орр	SD	Орр	SD	Орр	SD	Орр
Nov. 9	UC RIVERSIDE	W	66-53	13	5	5	6	! 30:29	5:49	3:42	24	22	17	11	12	5	16	11
Nov. 12	at Brigham Young	L	60-66	3	6	10	5	4:02	27:28	8:30	28	32	8	13	10	17	14	19
Nov. 18	ARIZONA STATE	W	65-63	7	9	6	10	23:48	13:06	3:06	28	24	17	8	7	16	15	9
Nov. 20	UT ARLINGTON	W	68-62	10	5	4	2	! 31:10	6:41	2:09	16	28	14	20	11	13	16	25
Nov. 25	vs. Georgetown#	W	73-56	18	4	6	4	! 29:03	5:17	5:40	32	22	18	8	14	10	20	5
Nov. 26	vs. Southern California#	L	43-58	6	17	1	3	11:28	27:58	0:34	26	32	6	6	7	18	9	4
Nov. 30	LONG BEACH STATE	W	72-47	28	1	4	6	! 36:08	2:50	1:02	24	32	11	11	10	10	25	20
Dec. 4	at Michigan (D)	L	58-72	3	21	3	7	5:12	31:03	3:45	22	30	10	15	7	12	17	16
Dec. 8	CAL STATE FULLERTON	W	66-56	14	0	3	0	! 38:30	0:00	1:30	22	20	21	9	5	6	10	18
Dec. 17	vs. Saint Mary's@	W	63-53	11	5	8	5	! 27:12	6:42	6:06	30	28	7	14	12	11	- 11	16
Dec. 22	UC SAN DIEGO	W	78-57	27	0	0	0	! 39:40	0:00	0:20	36	22	21	11	7	2	18	21
Jan. 1	at UNLV* (D)	W	62-55	10	7	3	5	23:05	15:23	1:32	30	16	10	5	16	5	20	9

Caps denotes home game. ! - Game in which San Diego State never trailed in the second half. D - Game what was played during the day. # - Paycom Wooden Legacy. @ - Footprint Center (Phoenix, Ariz.). * — Mountain West Game. `- Mountain West Men's Basketball Championship (Thomas & Mack Center; Las Vegas, Nevada).

LARGEST SAN DIEGO STATE RUNS (all runs of at least 10-0)

Date	Opponent	Run	H Tim	e Elapsed	SDSU First Scored	Opponent Scored	SDSU FGM-A	SDSU 3FG-A	SDSU FTM-A	Opp. FGM-A	Opp. 3FG-A	Opp. FTM-A	San Diego State Points By:
Nov. 18	ARIZONA STATE	12-0	2nd	3:43	16:32	12:49	4-5	2-2	2-4	0-4	0-1	0-0	Butler 6, Seiko 3, Mensah 2, Pulliam 1
Nov. 25	vs. Georgetown#	10-0	2nd	1:45	16:43	14:58	4-6	2-2	0-0	0-1	0-0	0-0	Butler 8, Arop 2
Nov. 30	LONG BEACH STATE	11-0	1 st	6:48	13:28	6:40	4-11	1-4	2-2	0-7	0-2	0-0	Pulliam 4, Butler 3, Dinwiddie Jr. 2,
													Baker-Mazara 2
Dec. 17	vs. Saint Mary's@	11-0	1st	5:12	13:50	8:38	5-11	1-1	0-0	0-5	0-3	0-2	Tomaic, 3, Arop 2, Dinwiddie Jr. 2,
													Mensah 2, Pulliam 2
Dec. 22	UC SAN DIEGO	10-0	1st	3:02	4:07	1:05	4-6	1-1	1-1	0-2	0-1	0-0	Bradley 3, Mensah 3, Johnson 2,
													Tomaic 2
Dec. 22	UC SAN DIEGO	14-0	2nd	7:53	11:36	3:43	5-12	2-5	2-4	0-6	0-0	0-0	Bradley 5, Pulliam 4, Arop 3, Mensah 2

Caps denotes home game. D - Game what was played during the day. # - Paycom Wooden Legacy. @ - Footprint Center (Phoenix, Ariz.). * — Mountain West Game. ` - Mountain West Men's Basketball Championship (Thomas & Mack Center; Las Vegas, Nevada).

LEADS AND DEFICITS SEASON MOUNTAIN WEST GAME

SDSU Biggest Halftime Lead

SDSU Biggest Halftime Lead Lost

SDSU Biggest Halftime Lead Lost in a Loss SDSU Biggest Halftime Deficit

SDSU Biggest Halftime Deficit Overcome

SDSU Biggest Halftime Deficit Overcome for Victory

SDSU Biggest Lead SDSU Biggest Lead Lost SDSU Biggest Lead Lost in a Loss SDSU Biggest Deficit

SDSU Biggest Deficit Overcome

SDSU Biggest Deficit Overcome in a Victory

15, vs. UC San Diego (12-22-21)

none

7, vs. Southern California (11-26-21)

2, vs. Arizona State (11-18-21)

2, vs. Arizona State (11-18-21)

28, vs. Long Beach State (11-30-21)

7, vs. Arizona State (11-18-21)

6, vs. Southern California (11-26-21)

21, at Michigan (12-4-21)

9, vs. Arizona State (11-18-21)

9, vs. Arizona State (11-18-21)

MISCELLANEOUS STATISTICS

	SDSU Team	Leader		Games With -					Double-Doubles-	
SEASON	Points	Rebounds	Assists	10+ Pts	20+Pts	30+Pts	10+Rebs	10+Ast	Point/Reb.	Point/Ast.
Cade Alger										
Aguek Arop										
Chad Baker-Mazara				1						
Jared Barnett										
Matt Bradley	6	1	4	10	3					
Triston Broughton										
Tyler Broughton										
Lamont Butler	1		1	3						
Tahirou Diabate										
Keith Dinwiddie Jr.				1						
Demarshay Johnson Jr.										
Keshad Johnson		3	2	3			1		1	
Jaedon LeDee										
Nathan Mensah	2	8	1	4			3			
Trey Pulliam	3		8	7						
Adam Seiko			1	3						
Joshua Tomaić								•		
Max Wilson	-			-	-	-	-		-	-

CAREER	SDSU Team	Leader		Games With					Double-Doubles-	
CAREER	Points	Rebounds	Assists	10+ Pts	20+Pts	30+Pts	10+Rebs	10+Ast	Point/Reb.	Point/Ast.
Cade Alger										
Aguek Arop		2	3	4						
Chad Baker-Mazara				6	2					
Jared Barnett										
Matt Bradley	6	1	4	81	26		3		3	
Triston Broughton										
Tyler Broughton										
Lamont Butler	1		1	8						
Tahirou Diabate				26	1		5		3	
Keith Dinwiddie Jr.				2						
Demarshay Johnson Jr.										
Keshad Johnson		3	2	5			1		1	_
Jaedon LeDee										
Nathan Mensah	3	27	1	24			12		5	
Trey Pulliam	3	1	28	15			-			
Adam Seiko			1	6						
Joshua Tomaić			1	3						
May Wilcon										

Matt Bradley vs. Long Beach State (11-30-21)....

SEASON BESTS

DUNKS	Season	Gm. High
Keshad Johnson	14	4
Nathan Mensah	7	2
Chad Baker-Mazara	4	1
Aguek Arop		2
Tahirou Diabate	3	3
Lamont Butler	2	2
Matt Bradley	1	1
TOTAL	34	5
TOP SCORING PERFORMANCES		
Matt Bradley vs. UC Riverside (11-9-21)		
Matt Bradley vs. Cal State Fulleron (12-8-21)		
Matt Bradley at Michigan (12-4-21)		
Nathan Mensah vs. UC San Diego (12-22-21)		
Matt Bradley vs. Georgetown (22-25-21)		
Nathan Mensah at Brigham Young (11-12-21)		
Matt Bradley at UNLV* (1-1-22)		
Trey Pulliam vs. Long Beach State (11-30-21)		16
Lamont Butler vs. Georgetown (11-25-21)		
Trey Pulliam vs. Saint Mary's)12-17-21)		
Trey Pulliam vs. Cal State Fulleron (12-8-21)		
Matt Bradley vs. UT Arlington (11-20-21)		15
Trey Pulliam vs. UC Riverside (11-9-21)		
Matt Bradley vs. Saint Mary's (12-17-21)		14
Lamont Butler vs. Arizona State (11-18-21)		
Matt Bradley vs. UC San Diego (12-22-21)		
Keshad Johnson vs. UC San Diego (12-22-21)		
Adam Seiko vs. Saint Mary's (12-17-21)		
<u>-</u>		

Keith Dinwiddie Jr. vs.Long Beach State (11-30-21)12
Matt Bradley vs. Arizona State (11-18-21)12
Trey Pulliam at Brigham Young (11-12-21)12
TOP REBOUNDING PERFORMANCES
Nathan Mensah vs. Saint Mary's (12-17-21)
Keshad Johnson at UNLV* (1-1-22)11
Nathan Mensah vs. Long Beach State (11-30-21)11
Nathan Mensah vs. UC Riverside (11-9-21)10
Nathan Mensah vs. UC San Diego (12-22-21)9
Nathan Mensah vs. Cal State Fulleron (12-8-21)9
Nathan Mensah vs. Arizona State (11-18-21)9
Matt Bradley at Arizona State (11-18-21)8
Nathan Mensah at Brigham Young (11-12-21)8
TOP ASSISTS PERFORMANCES
TOP ASSISTS PERFORMANCES Trey Pulliam vs. Georgetown (11-25-21)
TOP ASSISTS PERFORMANCES
TOP ASSISTS PERFORMANCES Trey Pulliam vs. Georgetown (11-25-21) 8 Trey Pulliam vs. UC San Diego (12-22-21)
TOP ASSISTS PERFORMANCES Trey Pulliam vs. Georgetown (11-25-21) 8 Trey Pulliam vs. UC San Diego (12-22-21)
TOP ASSISTS PERFORMANCES Trey Pulliam vs. Georgetown (11-25-21)
TOP ASSISTS PERFORMANCES Trey Pulliam vs. Georgetown (11-25-21). 8 Trey Pulliam vs. UC San Diego (12-22-21). 7 Matt Bradley vs. UC San Diego (12-22-21). 6 Trey Pulliam vs. Saint Mary's (12-17-21). 6 Trey Pulliam vs. Long Beach State (11-30-21). 5
TOP ASSISTS PERFORMANCES Trey Pulliam vs. Georgetown (11-25-21). 8 Trey Pulliam vs. UC San Diego (12-22-21) 7 Matt Bradley vs. UC San Diego (12-22-21) 6 Trey Pulliam vs. Saint Mary's (12-17-21) 6 Trey Pulliam vs. Long Beach State (11-30-21) 5 TOP 3-POINT FG PERFORMANCES
TOP ASSISTS PERFORMANCES Trey Pulliam vs. Georgetown (11-25-21)
TOP ASSISTS PERFORMANCES Trey Pulliam vs. Georgetown (11-25-21)
TOP ASSISTS PERFORMANCES Trey Pulliam vs. Georgetown (11-25-21)
TOP ASSISTS PERFORMANCES Trey Pulliam vs. Georgetown (11-25-21)

TOP STEALS PERFORMANCES	
Aguek Arop at UNLV* (1-1-22)	4
Trey Pulliam vs. Cal State Fulleron (12-8-21)	
Lamont Butler vs. Long Beach State (11-30-21)	3
Trey Pulliam vs. Georgetown (11-25-21)	
Lamont Butler vs. Georgetown (11-25-21)	
Lamont Butler vs. UT Arlington (11-20-21)	
•	
GAMES MISSED	
Lamont Butler	5
Tahirou Diabate	2
Adam Seiko	2
Aguek Arop	1
Jared Barnett	
Trey Pulliam	
TOTAL	12

^{* -} conference game. ^ - conference tournament game. red - career high

#0 • KESHAD JOHNSON

	Season	Career
Points	13 vs. UC San Diego, 12-22-21	15 vs. Wyoming*, 1-30-21
Rebounds	11 at UNLV*, 1-1-22	13 vs. San Jose State*, 2-8-21
Assists	4 vs. UC San Diego, 12-22-21	4 vs. UC San Diego, 12-22-21
Steals	2 - 2x; last: vs. Saint Mary's, 12-17-21	3 vs. Texas Southern, 11-5-19
Blocked Shots	1 - 5x; last: at UNLV*, 1-1-22	2 vs. Saint Mary's, 12-22-20
Minutes	30:24 vs. Saint Mary's, 12-17-21	30:24 vs. Saint Mary's, 12-17-21
10+ Scoring Games	3 time (3-0)	5 times (5-0)
10+ Rebounding Games	1 time (1-0)	3 times (3-0)
Double-Doubles	1 time (1-0)	1 time (1-0)

#2 • ADAM SEIKO

	Season	Career
Points	12 vs. Saint Mary's, 12-17-21	14 at Air Force*, 1-22-21
Rebounds	7 at UNLV*, 1-1-22	7 at UNLV*, 1-1-22
Assists	3 at UNLV*, 1-1-22	5 - 2x; last: vs. San Jose State*, 2-8-21
Steals	2 vs. Cal State Fullerton, 12-8-21	3 vs. Jackson State, 11-27-18
Blocked Shots		1 at New Mexico*, 2-5-19
Minutes	38:06 at UNLV*, 1-1-22	38:06 at UNLV*, 1-1-22
10+ Scoring Games	3 time (3-0)	6 times (5-1)

#3 • MATT BRADLEY

	Season	Career
Points	23 vs. UC Riverside, 11-9-21	29 vs. Colorado~, 2-13-21
Rebounds	8 vs. Arizona State, 11-18-21	10 - 3x; last at Arizona State~, 1-28-21
Assists	6 vs. UC San Diego, 12-22-21	6 - 4x; last: vs. UC San Diego, 12-22-21
Steals	2 - 5x, last: at UNLV*, 1-1-22	4 vs. Colorado~, 2-13-21
Blocked Shots	1 - 2x; last vs. Georgetown, 11-25-21	2 - 2x; last: vs. San Francisco~, 12-5-18
Minutes	36:11 vs. Saint Mary's, 12-17-21	42 vs. Washington~, 1-11-20
20+ Scoring Games	3 times (2-1)	26 times (11-15)
10+ Scoring Games	10 times (9-1)	81 times (34-47)

#4 • TREY PULLIAM

	Season	Career
Points	16 vs. Long Beach State, 11-30-21	18 - 3x; last vs. Boise State*, 2-25-21
Rebounds	7 vs. Cal State Fullerton, 12-8-21	7 vs. Cal State Fullerton, 12-8-21
Assists	8 vs. Georgetown, 11-25-21	8 - 2x; last vs. Georgetown, 11-25-21
Steals	4 vs. Cal State Fullerton, 12-8-21	4 - 2x; last vs. Cal State Fullerton, 12-8-21
Blocked Shots	1 - 2x; last vs. CSUF, 12-8-21	1 - 3x; last vs. Georgetown, 11-25-21
Minutes	37:25 at Michigan, 12-4-21	37:25 at Michigan, 12-4-21
10+ Scoring Games	7 times (5-2)	15 times (13-2)

#5 • LAMONT BUTLER

	Season	Career
Points	16 vs. Georgetown, 11-25-21	16 vs. Georgetown, 11-25-21
Rebounds	4 vs. UT Arlington, 11-20-21	5 - 2x; last vs. San Jose State*, 2-10-21
Assists	3 - 4x; last vs. Long Beach State, 11-30-21	6 vs. Wyoming*, 1-28-21
Steals	3 - 3x; last vs. Long Beach State, 11-30-21	5 at Utah State*, 1-16-21
Blocked Shots	1 vs. Long Beach State, 11-30-21	1 - 2x; last vs. Long Beach State, 11-30-21
Minutes	34:50 vs. Southern California, 11-26-21	34:50 vs. Southern California, 11-26-21
10+ Scoring Games	3 times (3-0)	8 times (7-1)

#10 • KEITH DINWIDDIE JR.

	Season	Career
Points	12 vs. Long Beach State, 11-30-21	13 at Air Force*, 1-22-21
Rebounds	2 - 5x; last: at UNLV*, 1-1-22	2 - 5x; last: at UNLV*, 1-1-22
Assists	2 at UNLV*, 1-1-22	2 - 2x; last: at UNLV*, 1-1-22
Steals	1 - 4x; last at Michigan, 12-4-21	2 at Air Force*, 1-24-21
Blocked Shots	-	
Minutes	21:03 vs. Long Beach State, 11-30-21	21:03 vs. Long Beach State, 11-30-21
10+ Scoring Games	1 time (1-0)	3 times (3-0)

#14 • CADE ALGER

	Season	Career	
Points		6 vs. Wyoming*, 1-30-21	
Rebounds		2 at Air Force*, 1-24-21	
Assists			
Steals	1 vs. Long Beach State, 11-30-21	1 vs. Long Beach State, 11-30-21	
Blocked Shots		· ·	
Minutes	2:53 vs. Long Beach State, 11-30-21	4 vs. Saint Katherine, 12-2-20	

#20 • CHAD BAKER-MAZARA

	Season	Career
Points	11 at UNLV*, 1-1-22	23 at Fordham#, 1-27-21
Rebounds	6 vs. UC Riverside, 11-9-21	6 - 2x; last vs. UC Riverside, 11-9-21
Assists	2 - 2x; last vs. UC San Diego, 12-22-21	5 vs. Rhode Island#, 1-20-21
Steals	2 vs. UC San Diego, 12-22-21	3 - 3x; last vs. Richmond#, 3-4-21
Blocked Shots	2 - 2x; last: at UNLV*, 1-1-22	3 vs. Rhode Island#, 2-27-21
Minutes	18:19 vs. Long Beach State, 11-30-21	34 vs. Rhode Island#, 1-20-21
10+ Scoring Games	1 time (1-0)	6 times (5-1)

#21 • JARED BARNETT

Season		Career
Points		2 - 3x; last vs. San Jose State*, 2-8-21
Rebounds		1 - 2x; last vs. San Jose State*, 2-8-21
Assists		1 - 6x; last vs. Syracuse, 3-19-21
Steals		1 - 4x; last vs. San Jose State*, 2-8-21
Blocked Shots		
Minutes	2:53 vs. Long Beach State, 11-30-21	4 - 3x; last: at Air Force*, 1-22-21
10+ Scoring Games	•	

#22 • TAHIROU DIABATE

	Season	Career
Points	8 vs. Georgetown, 11-25-21	25 at Pepperdine@, 1-25-20
Rebounds	4; 2x; last: at UNLV*, 1-1-22	11 vs. Santa Clara@, 2-15-18
Assists		2 - 2x; last vs. Pacific@, 1-16-20
Steals		4 vs. Ball State@, 12-25-19
Blocked Shots	1 - 3x; last vs. UC San Diego, 12-22-21	4 - 2x; last at Saint Mary's@, 1-30-20
Minutes	11:19 vs. Georgetown, 11-25-21	38 at Santa Clara@, 1-6-18
20+ Scoring Games		1 time (0-1)
10+ Scoring Games		26 times (7-19)
Double-Doubles		3 times (0-3)

#23 • JOSHUA TOMAIC

	Season	Career
Points	9 vs. UT Arlington, 11-20-21	12 vs. San Jose State*, 2-8-21
Rebounds	4 - 2x; last vs. CSUF, 12-8-21	8 vs. Catholic University+, 12-12-17
Assists	1 - 4x; last vs. UC San Diego, 12-22-21	3 vs. UC Irvine, 11-27-20
Steals	1 - 2x; last vs. Saint Mary's, 12-17-21	3 vs. Pepperdine, 12-6-20
Blocked Shots	3 vs. UC Riverside, 11-9-21	3 vs. UC Riverside, 11-9-21
Minutes	29:20 vs. Cal State Fullerton, 12-8-21	29:20 vs. Cal State Fullerton, 12-8-21
10+ Scoring Games		3 times (2-1)

#31 • NATHAN MENSAH

	Season	Career
Points	19 vs. UC San Diego, 12-22-21	19 vs. UC San Diego, 12-22-21
Rebounds	13 vs. Saint Mary's, 12-17-21	15 at Arizona State, 12-10-20
Assists	2 - 3x; last vs. CSUF, 12-8-21	4 vs. San José State*, 3-2-19
Steals	2 - 3x; last vs. Saint Mary's, 12-17-21	3 - 2x; last vs. San Jose State*, 2-8-21
Blocked Shots	4; 2x; last: at UNLV*, 1-1-22	6 vs. Saint Mary's, 12-22-20
Minutes	31:41 vs. Cal State Fullerton, 12-8-21	32 vs. Utah State*, 2-9-19
10+ Scoring Games	4 times (3-1)	24 times (21-3)
10+ Rebounding Games	3 times (3-0)	12 times (12-0)
Double-Doubles		5 times (5-0)

#33 • AGUEK AROP

	Season	Career
Points	9 - 2x; last: at UNLV*, 1-1-22	14, at Air Force*, 1-22-21
Rebounds	8 at UNLV*, 1-1-22	7 vs. UC Irvine, 11-27-20
Assists	1 - 2x; last vs. Saint Mary's, 12-17-21	3 - 4x; last vs. Pepperdine, 12-6-20
Steals	4 at UNLV*, 1-1-22	4 - 2x; last: at UNLV*, 1-1-22
Blocked Shots		2 - 6x; last vs. Nevada*, 1-9-21
Minutes	22:06 at UNLV*, 1-1-22	26 vs. Nevada*, 2-20-19
10+ Scoring Games		4 times (3-1)

* - Mountain West game; ^ - Mountain West Tournament game; + - at Maryland; # - at Duquesne; @ - at Portland; ~ - at California.

MISCELLANEOUS STATISTICS

San Diego State's Record When...

	2021-22	Dutcher	SDSU	
Category	Season	Era	Streak	Note
Home	6-0	59-8	Won 15	SDSU is 33-3 in its last 36 and 42-4 in its last 46 home games
Away	1-2	27-18	Won 1	SDSU is 19-4 in its last 23 road games and 82-47 in its last 129 road games; Aztecs are 79-37 in last 116 road games vs. non-AP top 25 teams.
<u>Neutral</u>	2-1	18-8	Won 1	Aztecs have won 51 of the last 76 games at neutral sites (51-26); Won three of last six meetings with AP Top 25 teams
Scoring First	7-3	73-17	Won 2	SDSU is 190-51 in its last 241 games in which it has scored first. Last loss: at Michigan (12-4-21)
Opponent Scores First	2-0	32-17	Won 7	SDSU is 21-5 in its last 26 and 103-43 in its last 146 games in which the opponent has scored first
Leading at Half	8-0	91-11	Won 22	SDSU is 60-3 in its last 63 and 154-19 in its last 173 games when ahead at half; Last loss: at Utah State (1-16-21); 127-7 in last 134 at home when leading at half
Trailing at Half	1-3	12-21 1-2	Lost 2	SDSU is 17-32 the last 49 times trailing at the half and 43-61 since the start of '10-11 SDSU is 8-5 in last 13 games that have been tied at half
Tied at Half		1-2	Won 1	וו ב-6 מ טכעכ I זומו חוער aginies inai nave beeir nea ar nair
Leading with 5:00 Left	8-0	97-7	Won 24	Won 350 of last 362; 164-game winning streak snapped vs. Boise (2-27-16); Last loss before 164-game winning streak: at UW (1-9-10); 35-game streak snapped vs. CSU (1-2-21)
Trailing with 5:00 Left	1-2	5-24	Lost 2	SDSU is 12-67 in its last 79; Last win: vs. Arizona State (11-18-21)
Tied with 5:00 Left	0-1	3-3	Lost 2	SDSU is 6-6 in last 12 outings
In Overtime		1-0	Won 4	SDSU is 22-2 in its last 24 in OT; Last loss: at Cincinnati (12-17-14); Won last eight OT home games
SDSU Outrebounds Opp.	8-0	74-9	Won 26	SDSU is 43-1 in its last 44, 105-16 in its last 121 and 215-35 in its last 250 games
SDSU is Outrebounded	0-3	26-24	Lost 4	SDSU is 16-9 in its last 25 and 66-54 in its last 120 games when outrebounded; Last win: vs. Utah State (3-13-21)
SDSU Commits Fewer TOs	5-1	74-13	Won 3	SDSU is 46-7 in its last 53 and 119-20 in its last 139 when committing fewer turnovers. Last loss: vs. Southern California (11-26-21)
Opp. Commits Fewer TOs	1-1 5-1	22-19 66-7	Lost 1 Won 2	SDSU is 85-53 in its last 138 games when committing more turnovers; Last win: vs. UT Arlington (11-20-21)
SDSU More FT Attempts Opp. More FT Attempts	3-1	35-22	Won 2	SDSU is 37-2 in its last 39 and 204-32 in its last 236 games in the category. Last loss: at Michigan (12-4-21) SDSU is 78-53 in its last 131 games in this category. Last win: vs. UC San Diego (12-22-21)
орр. мого тт жиспріз	32	03 22	HOII Z	2000 1770 30 iii 13 tusi 191 guines ii 110 Gregori 2 Cust wiii. 13. OC 301 prego (12 22 21)
SDSU Shoots Better than Opp.	8-1	89-6	Won 7	SDSU is 61-2 in last 63; 91-6 in last 97; 251-16 in last 267 with higher FG pct. Last loss: at Brigham Young (11-12-21)
Opp. Shoots Better than SDSU	1-2	15-28	Lost 2	SDSU is 49-76 since the start of '10-11 when the opponent has a higher FG pct.; Last win: vs. UT Arlington (11-20-21)
SDSU Shoots 50% or Better SDSU Shoots Between 40-50%	1-0 5-0	38-1 48-15	Won 26 Won 10	70-game win streak snapped at California (12-8-18). Won 85 straight at home when FG pct. >= 50.0 pct. (last loss: UNLV, 1-26-02) Since March 3, 2010, SDSU is 143-33 overall and 76-10 at home
SDSU Shoots 40% or Less	3-3	19-18	Won 1	SDSU is 141-26 when shooting 38.9 pct. or better (since Jan. 31, 2015); SDSU is 109-8 since Feb. 22, 2012, at home when shooting at least 38.9 pct.
Opp. Shoots 50% or Better		2-11	Lost 1	Last win: at Air Force (1-22-21)
Opp. Shoots Between 40-50%	0-2	32-18	Lost 2	Last loss: at Michigan (12-4-21); Last win: vs. Wyoming (3-11-21)
Opp. Shoots 40% or Less Opp. Shoots 35% or Less	9-1 2-0	71-5	Won 8 Won 34	SDSU is 49-2 in last 51; 280-35 in last 315 times the opponent has shot 40 pct. or less;. Last loss: at Brigham Young (11-12-21) Last loss in the category was at Colorado State (2-25-17); SDSU has won 30 straight in Viejas in this category dating back to 12-18-15 (Grand Canyon)
орр. эпоотз ээл от сезз	Z-U		WOILDT	Last loss in the turegory was at constant state (2-23-17), best has work so straight in trejus in this turegory during back to 12-10-13 (turing turing)
SDSU Bench Outscores Opp.	5-2	61-13	Won 1	SDSU is 40-5 in its last 45 and 188-37 in this category since the beginning of the 2010-11 season; Aztecs are 156-33 in last 189 games
Opp. Bench Outscores SDSU	4-1	42-20	Won 4	SDSU is 98-54 in this category since the beginning of the 2010-11 season
CDCII Carras I are There 40	0.2	1 11	last E	CDCH is 24.20 in its last 42 amount when coming less than 40 arists to transition up Com Loc Chats /12.9.10.
SDSU Scores Less Than 60 SDSU Scores At Least 60 & Less Than 70	0-2 0 6-1	1-11 30-15	Lost 5 Won 5	SDSU is 24-39 in its last 63 games when scoring less than 60 points; Last win: vs. San Jose State (12-8-19) SDSU is 86-38 in its last 124 games. Last loss: at Brigham Young (11-12-21); SDSU has won 22 straight games when scoring at least 65 points and 55-1 since March 15, 2019
SDSU Scores Between 70-79	3-0	35-5	Won 22	SDSU is 37-5 in last 42, 124-13 in its last 137 when scoring 70-79. Last loss: vs. Fresno State 123-6-19; 42-3 at home in last 45
SDSU Scores Between 80-89		25-3	Won 18	SDSU is 46-5 in its last 51 games when scoring between 80-89 points
SDSU Scores Between 90-99		13-0	Won 28	The Azters have won 28 straight games and are 38-2 since 1999-2000 when scoring 90+ points
SDSU Scores 100+		1-0	Won 27	The Aztecs have won 27 straight games when reaching triple digits. SDSU is 4-0 in games where it has scored 100+ points since the 1999-2000 season.
Opp. Scores Less Than 60	6-1	57-3	Won 5	SDSU is 67-3 in its last 70 games in the category; Last loss: vs. Southern California (11-26-21)
				SDSU has won 48 straight home games when holding its opponent to 60 or fewer points; SDSU is 127-3 the last 130 home games when holding the opponent to 60 points or less
Opp. Scores Less Than 50	1-0	10-0	Won 14	SDSU is 63-3 in last 66 in this category (losses: at UW, 12-7-14; vs. Wyo., 3-14-15; Little Rock, 11-21-15)
Opp. Scores Between 50-59	4-1	46-3	Won 2	SDSU is 46-3 in its last 49 games and 86-11 in last 97 games in this category; 74-2 in last 76 home games
Opp. Scores Between 60-69 Opp. Scores Between 70-79	2-1 1-0	31-8 15-10	Won 2 Lost 2	SDSU is 14-2 in last 16 games; 86-30 in the category since the start of 2010-11. SDSU is 31-31 in its last 62 games when allowing between 70-79 points
Opp. Scores Between 80-89	10	1-10	Lost 4	SDSU is 3-15 since the beginning of the 2010-11 season in this category.
Opp. Scores Between 90-99		0-3	Lost 3	SDSU snapped a 24-game losing streak in the category by winning at TCU (3-3-12)
Opp. Scores 100+			Lost 9	The Aztecs are 0-3 in this category since the 1999-2000 season.
Wearing Black	2-2	35-22	Won 2	SDSU is 21-5 in last 27 and 78-53 in its last 131 in the black uniforms; Last worn at home: vs. UNLV (2-22-20)
Wearing Alternate Black (Red Writi		14-3	Won 1	Worn at San Diego, vs. Creighton, at CSU, at USU, at WYO, at Fresno State, at UNLY, at UNM, at AFA at Boise State, vs. UNLY, at NEV, at ASU, vs. SMC
Wearing Red	V .	2-0	Won 3	Aztecs are 17-5 in their last 22 when wearing red since the start of 2010-11; Last worn: vs. Nevada (1-18-20)
Wearing White	6-1	63-12	Won 3	34-3 in last 37; Last wore on the road at Fresno State (2-20-21); Last neutral: vs. Southern California (11-26-21); 15-game win streak ended vs. Utah State (3-7-20)
Wearing Retro White		3-1 7-0	Won 2 Won 7	Wore vs. USD and vs. No. 2/3 Kansas in 2015-16; vs. Alabama State, Wyoming, Air Force in 2016-17; vs. Georgia and California, USU, CSU in 2017-18
Wearing Retro White Shorts Wearing Camouflage		/-U	Lost 1	Debuted vs. Colorado State (1-4-21) SDSU lost to No. 9/9 Syracuse (11-11-12)
Wearing Pewter Gray			Won 2	Uniforms made its debut vs. USD (12-15-12); Also worn against UNLV (1-16-13), FS (2-9-13), BSU (3-13-13)
Wearing Turquoise	1-0	5-0	Won 8	Made its debut vs. Bakersfield (11-20-14); Also vs. SD Christian (11-18-15), vs. Savannah St. (11-28-16), vs. McNeese (11-17-17), Jackson St. (11-27-18),
				Tennessee State (11-25-19), UC Irvine (11-27-20), UT Arlington (11-20-21)
On Monday		4-1	Won 3	Aztecs are 16-3 on Monday since the beginning of 2010-11. Last loss: vs. (1/1) Duke (11-19-18)
On Tuesday	2-0	18-5	Won 8	SDSU is 50-12 in its last 62 games played on Tuesday. Last loss: at Utah State (2-26-19)
On Wednesday	2-0	20-5	Won 13	SDSU is 35-9 in last 44 and 65-17 in its last 82 games played on Wednesday
On Thursday	2-0	15-2	Won 6	Aztecs played just 39 Thursday games since the start of the 2010-11 season.
On Friday	1-2	12-4	Won 1	SDSU is 34-9 in its last 43 games played on the day
On Saturday On Sunday	2-1	30-16 6-1	Won 1 Won 6	SDSU is 84-40 in its last 124 games played on Saturday. Seven-game win streak snapped vs. UNLV (2-22-20) The Aztecs have played only 27 Sunday games since the beginning of the 2010-11 campaign (19-8)
o Johnuy		V-1	11011 0	
In November	5-2	25-6	Won 1	SDSU is 59-15 in November since the beginning of the 2010-11 campaign
In December	3-1	18-7	Won 3	The Aztecs are 62-16 in their last 78 games played in December. Last loss: at Michigan (12-4-21)
In January	1-0	25-10	Won 5	SDSU is 53-17 in last 70 and 69-21 in last 90 January games
In February In March		24-5 13-6	Won 8 Lost 1	SDSU is 51-18 in its last 69 games played during the month The Aztecs are 59-23 in their last 82 March games
iii multil		13-0	LUSI I	THE CALLED WE ST AD IN THEIR TUST OF MINICES