# SAN DIEGO STATE BASKETBALL

15 NCAA Tournament Appearances (8 times in last 12 years) • Record 14-Time Mountain West Conference Champion

Contacts: Mike May, Senior Associate AD of Communications and Media Relations (e-mail: mmay@sdsu.edu) • Richard Stern, Assistant Media Relations Director (e-mail: rstern@sdsu.edu)

### LIVE COVERAGE

## TV/Stream: CBS Sports Network

Rich Waltz (play-by-play) Dan Dickau (analyst) Jason Lewis (producer)



Aztec Radio Network: 101.5 KGB | XTRA 1360 XM Channel 385 | SiriusXMApp Channel 975

(pregame starts at 6:30 p.m. PT)
Ted Letiner (play-by-play)
Jon Schaeffer (pre-half-post)



Live Stats: GoAztecs.com

### 101KGB

### SCHEDULE / RESULTS

### Record: 15-6 | Home: 11-1, Away: 2-4, Neutral: 2-1 MW Record: 7-3 | Home: 5-1, Away: 2-2

		., .	Homor 5 1, Howay C 2	
Date	SDSU	Opp.	Opponent (TV/Stream)	Time/Results
N.9			UC RIVERSIDE (YurView)	
N.12			at Brigham Young (BYUtv)	
N.18			ARIZONA STATE (CBSSN)	
N.20			UT ARLINGTON (YurView)	
N.25			^vs. Georgetown (ESPN2)	
N.26		24/25	^vs. Southern California (ESPN2)	
N.30			LONG BEACH STATE (Stadium)	
D.4		24/24	at Michigan (CBS)	L, 58-72
D.8			CAL STATE FULLERTON (YurView)	W, 66-56
D.17		/rv		W, 63-53
D.22			UC SAN DIEGO (Stadium)	W, 78-57
D.28			SAN DIEGO CHRISTIAN (YurView)	Canceled
J.1			*at UNLV (CBS)	W, 66-55
J.8		20/19		W, 79-49
J.15	rv/	·	*at New Mexico (CBSSN)	Postponed
J.22		/rv		L, 37-42
J.24			*UNLV (CBSSN)	W, 80-55
J.26			*at Utah State (FS1)	L, 57-75
J.31			*NEW MEXICO (FS1)	W, 72-47
F.4		rv/rv		
F.6			*Nevada (CBSSN)	W, 65-63
F.9			*at San Jose State (CBSSN)	W, 72-62
F.12			*AIR FORCE (CBSSN)	W, 76-64
F.15			*UTAH STATE (CBSSN)	7 p.m. PT
F.19			*at Fresno State (CBSSN)	7 p.m. PT
F.22			*at Boise State (CBSSN)	8 p.m. MT
F.25			*SAN JOSE STATE (FS1)	8 p.m. PT
F.28			*at Wyoming (CBSSN)	
M.3			*FRESNO STATE (CBSSN)	
M.5				7:30 p.m. PT
M.9			+MWT First Round (MWN)	TBA
M.10			+MWT Quarterfinal (CBSSN)	TBA
M.11			+MWT Semifinal (CBSSN)	TBA
M.12			+MWT Championship (CBS)	TBA
	m Wooden	Leaacv (Ar	naheim. Calif.).	

^ - Paycom Wooden Legacy (Anaheim, Calif.).

### **GAME 22**

## SAN DIEGO STATE AZTECS (15-6, 7-3 MW) VS. UTAH STATE AGGIES (15-11, 6-7 MW)

Tue., Feb. 15 • 7:07 p.m. PT / possible 5 minute slide • Steve Fisher Court at Viejas Arena • San Diego, Calif.



### **SAN DIEGO STATE**

Head Coach: Brian Dutcher Career Record: 111-37 (5th season) Record at San Diego State: Same Record vs. Utah State: 5-6



### UTAH STATE

SERIES INFORMATION

Home (Vieias Arena)....

Series: San Diego State leads, 14-9

Away (Dee Glen Smith Spectrum) ..

Neutral (Thomas & Mack Center)...

vs. Top 25 USU Team.....

MWC Era ...

Head Coach: Ryan Odom
Career Record: 120-80 (8th season)
Record at Air Force: 15-11 (1st season)
Record vs. SDSU: 1-0

SDSU as Top 25 Team..... 6-1 (H: 2-0, A: 2-0, N:2-1)

**Dutcher vs. Utah State....**5-6 (H: 3-0, A: 1-4, N: 1-2)

3-3 (3-2)

.San Diego State leads, 14-6

### **OFF THE TOP** (through games of Sunday, Feb. 13)

- Winners of three consecutive games, San Diego State plays a pivotal game with conference and postseason implications on the line when it plays host to Utah State on Tuesday night.
- San Diego State, the two-time defending outright conference champions, is currently tied for third-place in the loss column of the Mountain West Conference standings. The Aztecs are (7-3 in league), trailing Wyoming (10-1), Boise State (10-2) and Colorado State (10-3) in the league race.
- Following Tuesday night's game, the Aztecs have six games remaining (two at home and four away). Of those six games, one is against conference-leading Wyo-
- ming (10-1), one is against second place Boise State (10-2) and two are against fifth-place Fresno State (6-5).
- In all, beginning Feb. 4, San Diego State is scheduled to play 11 times (five at home, six away) in the next 30 days (Feb. 4 Mar. 5).
   San Diego State and Utah State are meeting for the 24th time, with the Aztecs owning a 14-9 series lead. Earlier this season, the Aggies handed the Aztecs a 75-57 loss in Logan, Utah on Jan. 26.
- The teams have met in the conference tournament title game in each of the last three seasons. The Aggies were crowned champs in 2019 and 2020, while the Aztecs were champions in 2021.
- San Diego State owns a 7-1 home record against Utah State, with all games played at Viejas Arena. The Aggies lone win in San Diego came
  on Nov. 26, 1998 (11th game played in Viejas Arena). The Aztecs have won the last seven home games against Utah State.
- San Diego State ran its win streak to three games on Saturday with a 76-64 victory over Air Force. It was the fifth double-digit victory for
  the Aztecs in conference play this season.
- The Aztecs connected on 25-of-40 field goal attempts (62.5 percent). This is the highest field goal percentage for SDSU in a game since Feb. 19, 2013, when SDSU shot 68.2 percent in a home victory over Wyoming. SDSU has now won 87 straight home games when shooting 50 percent or better from the floor.
- SDSU also owned a 29-18 advantage on the glass. The Aztecs improved to 31-1 the last 32 times it has had a rebound advantage.
- Senior forward Nathan Mensah led the team in scoring (14) and rebounding (6), while connecting on 6-of-7 field goal attempts. This
  marked his sixth double-digit scoring game of the season and the 26th of his career.
- Senior guard Matt Bradley continued his strong play with 13 points, five rebounds and five assists against the Falcons. The Mountain
  West Conference MVP candidate, has made multiple three-point field goals in five consecutive games and in his last seven games is
  averaging 22.0 points, 5.7 rebounds, 3.0 assists, 1.3 steals, while connecting on 51-of-94 from the field (54.3 percent) and 20-35 from
  beyond the arc (57.1 percent).
- Junior forward Keshad Johnson had 11 points, 4-of-4 field goals, four rebounds, three assists in the victory Saturday. It was the eighth
  career double-figure scoring game for Johnson (SDSU is 8-0 in those games), with five of those 10-point scoring outings coming in the
  last 11 games.
- In two of San Diego State's three conference losses, the Aztecs have held a lead inside the final 64 seconds of the game (vs. Boise and at Colorado State). By contrast, three of San Diego State's seven conference victories have come by at least 25 points (Colorado State, UNIV

### **BEST OF THE BEST**

Below is a look at the best record since the start of the 2019-20 campaign.

Rk.	Team	W	L	Pct.
1.	Gonzaga	83	5	.943
2.	Baylor	75	10	.882
3.	San Diego State	68	13	.840
4.	Belmont	74	16	.822
5.	Houston	71	16	.816
6.	Kansas	69	16	.812
7.	Liberty	71	18	.798
8.	Stephen F. Austin	60	16	.789
9.	Vermont	56	16	.778
10.	Southern California	68	21	.764

### HIGHEST MW PPG

Below is a look at the highest Mountain West Conference scoring averages (league games only) in San Diego State history.

Rk.	Player, Season	PPG	MW W-L
1.	Matt Bradley, 21-22	20.4	7-3
2.	*Brandon Heath, 05-06	19.5	13-3
3.	*Jamaal Franklin, 11-12	19.5	10-4
4.	*Malachi Flynn, 19-20	18.9	17-1
5.	Brandon Heath, 06-07	18.6	10-6
6.	Brandon Heath, 04-05	18.3	4-10
7.	Tony Bland, 02-03	17.9	6-8
8.	*Xavier Thames, 13-14	17.8	16-2
9.	Jalen McDaniels, 18-19	16.9	11-7
10.	Jamaal Franklin, 12-13	16.8	9-7

\* - Named MWC Player of the Year.

### HIGHEST HOME WIN PCT.

Below is a look at the highest home winning percentages since the start of the 2009-10 campaign.

Rk.	Team	W	L	Pct.
1.	Kansas	203	12	.944
2.	Gonzaga	191	13	.936
3.	Kentucky	203	17	.923
4.	Belmont	157	15	.913
5.	Duke	191	20	.905
6.	South Dakota State	158	17	.903
7.	San Diego State	181	24	.883
8.	Stephen F. Austin	171	23	.881
9.	Wichita State	184	26	.876
10.	Murray State	169	24	.876
	New Mexico State	169	24	.876

<sup># -</sup> Jerry Colangelo Classic (Phoenix, Áriz.). \* - Mountain West Game. + - MW Tournament (Thomas & Mack Center, Las Vegas Nev.)

## San Diego State Aztecs:

2021-22 Record: 15-6 (H: 11-1; A: 2-4; N: 2-1); 7-3 MW 14-Time MW Champions, 13 Postseason Berths in Last 15 Years

- SDSU has won at least 19 games in 16 straight seasons SDSU has advanced to the postseason in 13 of the last 15 seasons in which a champions was crowned (2006 NCAA, 2007-09 NIT, 2010-15 NCAA, 2016 NIT, 2018 NCAA, 2021 NCAA).
- SDSU is 31-1 last 32x when outrebounding its opp.
- SDSU is 28-1 last 29x when leading at the half.
- SDSU is 66-2 last 68x it has had a higher FG pct.
- SDSU is 3rd nationally in win percentage (84.0) since start of '19-20 season and 9th in win percentage (75.3) since start of the '09-10 season.
- Since its founding in 1999, no men's basketball program has won more Mountain West championships (regular-season and tournament) than San Diego State's 14.
- SDSU's 17 MW wins in 2019-20 are the most in MW history.

Keshad Johnson Forward, 6-7, 210, Jr.-2L

Adam Seiko

Boston, Mass. (Sierra Canyon HS (Calif.))

San Bernardino, Calif. (Wasatch Academy/Cal)

Bryan, Texas (Consolidated HS /Navarro College)

Oakland, Calif. (San Leandro HS)

(SAY-coe)

(pull-EE-yum)

PPG 3FG FT RPG ΔPG FG 2021-22 5.0 1.1 528 1-20 596 7.0 5.9 MW 7.6 0.9 .509 0-10 Career Highs: Pts: 15, vs. Wyoming (1-30-21) | Rebs: 13, vs. San Jose State (2-8-21) | Asts: 4, vs. UC San Diego (12-22-21)

MW Player of the Week (Jan. 3)... Scored in double figures in five of his last 11 game (did it three times in his first 52 games)... Last 11 gms.: 8.1 ppg, 6.0 rpg, 1.2 apg, 35-65 FGs (53.8)... Shot 50 pct. or better from the field in 6 of last 7 gms (56.4 pct.)... SDSU is 8-0 when he reaches double figures... 2nd career double-double w/ SH 14 pts., and 10 rebs. vs. UNM (1-31-22)...1 of 3 players to start all 21 gms. this season (previous 42 gms.

RPG **APG** 2021-22 4.9 1.9 0.9 .392 .386 8-12 MW 333 7-23 37 18 1.0 6-9 Career Highs: Pts: 14, at Air Force (1-22-21) | Rebs: 7, at UNLV (1-1-22) | Asts: 5, 2x last: vs. SJSU (2-8-21)

Last 12 gms.: 5.6 ppg, 17-37 3FGs (45.9 pct.), 13 asts... 21 career gms. w/multiple treys (17-4), including 2 of last 6... Made 10 straight 3s from CSUF (12-8) to UCSD (12-22) ... Only 60 TOs in 1,712 career mins. (1 TO every 28.5 minutes)... 76.9 pct. of career FGs are threes (83-of-108)... Has a career 1.48:1 A/TO ratio... Competed for the Ugandan NT in AfroBasket 2021 this summer & avg 13.0 pts, 3.4 rebs, 2.5 assts.

**Matt Bradley** Guard, 6-4, 220, Sr.-TR

Guard, 6-3, 210 Sr.-3L

PPG RPG ΔPG FG FT 2021-22 404 800 17 4 52 24 455 20.4 6.0 2.3 .486 500 .813 Career Highs: Pts: 29, vs. Colorado (2-13-21) | Rebs: 10, 3x, last :at Ariz. St. (1-28-21) | Asts: 6, 5x, last: at Utah State (1-26-22)

On Wooden, Naismith & Jerry West Award Watch Lists... MW Player of the Week (Jan. 10)... Has 13 or more points in seven straight games... Last 7 gms.: 22.0 ppg, 5,7 rpg, 3.0 apg, 1.3 spg, 51-94 FG (54.3 pct.), 20-35 3FG (57.1 pct.)... Has a trey in 10 of last 11 games (30 total)... Multiple treys in 5 straight games (17 total)... 60 rebounds in the last 10 games (6.0 rpg)... Career: 10+ point games: 89; 20+ point games: 31.

Trey Pulliam Guard, 6-3, 180, Sr.-2L

FT RPG APG 3FG PPG FG 2021-22 8.3 2.8 3.5 .380 .325 .696 5.3 23 29 321 3-14 11-15 Career Highs: Pts: 18, 3x, vs. Boise State (2-25-21) | Rebs: 7, vs. CS Fullerton (12-8-21) | <u>Asts:</u> 8, 2x, last: vs. Georgetown (11-25-21)

2020-21 HM All-MW... Has 14 double-digit scoring efforts in last 31 games after posting two in his first 49 games... 19 asts. in his last five games... 3 or more assists in 5 strt. gms... Last 31 gms.: 9.0 ppg, 2.8 rpg, 3.7 apg, 1.4 spg... 17 rebs in last six gms... Hit GW runner as time expired to lift SDSU past Nevada (1-9-21)... First SDSU GW shot at the buzzer since Jamaal Franklin (3-8-12)... Career 2.00 assist-to-turnover ratio.

Lamont Butler Guard, 6-2, 200, So.-1L Moreno Valley, Calif. (Riverside Poly HS)

2021-22 8.4 2.2 2.4 .393 .357 .767 2.8 .351 7-25 7-8 MW 7.3 2.2 Career Highs: Pts: 16, vs. Georgetown (11-25-21) | Rebs: 6 2x, last vs. New Mexico (1-31-22) | Asts: 6, vs. Wyoming (1-28-21)

Scored 7 or more points seven of his last 10 games... Last 12 gms.: 8.5 ppg, 2.2 rpg, 2.7 apg, 2.2 spg, 12-33 3FG (36.4 pct.)... Has multiple steals in seven of last 10 games (22 total)... 18 assists in his last six games... One turnover or less in three of his last five games... 1st Aztec in the last 26 yrs w/a perfect shooting night (6-of-6 FG & 3-of-3 3FG vs. Georgetown, 11-25-21) w/ those minimums.

Keith Dinwiddie Jr. Guard. 6-0. 185. So.-SQ

**RPG** APG FG 2021-22 286 270 28 09 Λ 4 3-4 2020-21 1.4 1.0 0.6 2-14 2-10 1-2 Career Highs: Pts: 13, at Air Force (1-22-21) | Rebs: 2, 6x, last: vs. Boise State (1-22-22) | Asts: 2, 2x, last: at UNLV (1-1-22)

Has a trey in 11-of-23 appearances and multiple 3s in three of the last 10 games... No TOS in his last 5 gms. (43 mins.)... Has already played 180 mins. this season (played 44 all of last season)... A class of 2020's top-50 shooting guards nationally (No. 47) by Rivals.com... As a senior earned co-POY for both the All-City Open Division & All-CIF LA City Section... As a junior, led team to LA City Section Open Div. title. , No. 5 state & No. 22 nat'l ranking.

Los Angeles, Calif. (Fairfax Senior HS) Demarshay Johnson Jr.

Forward, 6-9, 210, Fr.-HL

Richmond, Calif. (Salesian College Prep)

**RPG** APG FG 3FG 2021-22 Career Highs: Pts: - | Rebs: - | Asts:

A three-star recruit according to Rivals and 247Sports, who also had him rated as the No. 27 center in the nation... Went 101-12 in high school, including a 37-0 mark in Tri-County Athletic League (TCAL) play... Won three TCAL championships and back-to-back (2017-18 & 2018-19) CIF North Coast Section Division III titles... As a sophomore earned honorable mention All-TCAL distinction as Salesian went 31-1, including 10-0 in league play.

Cade Alger (AL-jer like Alger Hiss) Forward, 6-9, 190, So-SQ Ripon, Calif. (Ripon Christian HS/Seattle U)

RPG APG 3FG 2021-22 0.3 0.2 0.0 1-6 0-3 MW 0.7 0.0 1-3 0-1 0.3 Career Highs: Pts: 6, vs. Wyoming (1-30-21) | Rebs: 2, at Air Force (1-24-21) | Asts:

Has 15 career points in 14 career gms... Scored his first career points on a dunk and subsequent free throw at Air Force (1-22-21)... Non-scholarship forward who spent 2019-20 as a redshirt at Seattle U... As a HS sr. avgd. 18.0 pts, 13.2 rebs & 3.0 assists & finished with more than 1,000-career points... Named a first-team Front Row Preps All-Region and CalHiSports.com All-State performer as well as D5 Scholar AoY following sr. campaign.

Guard. 6-7. 190. So.-TR Santo Domingo, D.R. (SPIRE Academy/Duquesne)

Chad Baker-Mazara

APG FG 3FG FT **PPG** RPG 2021-22 399 .351 .857 5.5 1.7 0.5 7.4 1.9 0.3 .469 9-22 12-15 Career Highs: Pts: 23, at Fordham (1-27-21) | Rebs: 6, 2x last: vs. UCR (11-9-21) | Asts: 5, vs. Rhode Island (1-20-21)

> PPG RPG ΔPG

Has 3 double-digit scoring gms. in his last 9 outings (no double-digit scoring gms. in his first 11 gms. w/SDSU)... Last 9 gms.: 7.4 ppg, 1.9 rpg, 1.1 spg, 0.9 bpg, 23-49 FG (46.9 pct.), 9-22 3FG (40.9 pct.)... Multiple steals in 3 of last 7 gms. (8 total)... Last season was 1-of-15 players nationally to avg. 15.6 pts, 4.7 rebs, 1.9 assists, 1.6 steals and 1.4 blocks per 40 minutes played, 1-of-4 to return this season and the only underclassman.

Tahirou Diabate

(tuh-HERO dee-ah-BOT-aye) Forward, 6-9, 225, Sr.-TR Bamako, Mali (Teikyo Nagaoka HS/Portland)

2021-22 2.6 0.1 .410 9-14 2.6 0-1 2.9 3.0 0.1 10-23 Career Highs: Pts: 25, at Pepperdine (1-25-20) | Rebs: 11 vs. Santa Clara (2-15-18) | Asts: 2, 2x, last: vs. Pacific (1-16-20)

FG 3FG FT

Scored in seven strt. gms. (longest strk. in SDSU career)... SH 9 pts., 5 rebs. vs. AFA (Sat.)... Has a blocked shot in eight of the last 11 games... Has a rebound in 13 strt. gms.. Season averages per 40 minutes: 12.6 points, 12.6 rebounds and 2.8 blocked shots... Career totals: 712 points, 425 rebounds and 54.2 percent field goal shooter... Played in each of the last eight games... Did not compete in 2020-21 after opting out of the season.

Lanzarote, Spain (Canarias Academy/Maryland)

Joshua Tomaić (toe-MY-itch) Forward, 6-9, 230, Sr.-1L

2021-22 3.0 2.1 0.5 .426 6-20 14-20 MW 0.4 11-23 36 2.4 2-6 8-9 Career Highs: Pts: 12, vs. San Jose State (2-8-21) | Rebs: 8 2x, last at San Jose St. (2-9-22) | Asts: 3, vs. UC Irvine (11-27-20)

Playing his best basketball of late... Last 3 gms.: 20 pts., 15 rebs., 2 asts., 2 BS in 47 mins... Has 60 points this season (3.0), 32 have come in his last seven gms. (4.6)... 42 rebounds this season (15 on the offensive glass)... Career totals: 271 points, 206 rebounds, 34 assists, 33 blocked shots, 20 steals, 1,079 minutes, 51.8 percent field goal shooting (101-of-195)... Had 17 assists last season (zero in 71 mins. in 2019-20).

Nathan Mensah (MEN-suh) Forward, 6-10, 230, Sr.-3L Labadi, Accra, Ghana (Findlay Prep (Nev.))

RPG APG 2021-22 7.5 68 0.7 474 1-3 545 MW 6.6 5.2 0.7 .429 12-19 Career Highs: Pts: 19, vs. UC San Diego (12-22-21) | Rebs: 15, at Arizona St. (12-10-20) | Asts: 4, vs. San Jose St. (3-2-19) Had a block in CH 24 strt. ams (50 total blocks), snapped at CSU... No. 3 on SDSU career blocks list (146)... Had 14 pts., 6 rebs., 3 blocks against Air Force (Sat.)... Had a 4-block 5-steal gm. vs. UNM (1-31-22)... 1st Aztec to do that in the Dutcher/Fisher era... When he shoots at least 50.0 pct., SDSU is 46-12 (79.3 pct)... Only SDSU player in last 25 seasons to have a game with 18-13-6 in those categories.

Aguek Arop

Forward, 6-6, 220, Sr.-31 (ah-GWUK ah-ROPE) Omaha, Neb. (Omaha South HS)

2021-22 3.5 3.6 0.5 .467 2-7 8-19 37 4.3 0.9 10-21 0-3 6-13 Career Highs: Pts: 14, at Air Force (1-22-21) | Rebs: 8, 3x, last: at Colorado St. (2-4-22) | Asts: 3, 5x, last: vs. Colorado St. (1-8-22)

Last 13 gms. played: 48 pts. (3.7 ppg), 19-42 (45.2 pct.) FGs, 49 rebs (23 off.) in 192 mins... This season, is averaging 9.9 pts. and 10.2 rebs. per 40 minutes played... 82-of-150 rebs since 2019-20 are on off. glass... Multiple offensive rebounds in 16 of the last 32 games he has played... Avg. 4.3 off. rebounds per 40 mins. last season... Has a 7-foot wingspan... Good mid-range game.

5th year Head Coach / 111-37 23rd season at SDSU / 33rd seasons overall

- At least 21 victories in each of his first 4 seasons as HC.
- A member of all of SDSU's record 14 MW championships.
- Helped Michigan to 3 NCAA national championship game app. including the program's first national title in 1989. Only first year coach in the country to guide his team to the

NCAA Tournament in 2017-18 season.

- His teams are 94-6 when owning a higher FG pct.
- His teams are 74-6 when the opponent shoots 40 pct. or less from the floor.
- His teams are 64-9 at home & 38-4 in its last 42 hm games

SCHE	DULE/RESULTS		
Date	Opponent (Television/Stream)		Note
N.3	ST. KATHERINE (exhibition)	W, 65-44	» SDSU is 3-0 vs. the Firebirds and have won 28 consecutive exhibition contest
N.9	UC RIVERSIDE (YurView)	W, 66-53	» San Diego State is 12-0 all-time; 8-0 in four matchups in Viejas and have an average margin of victory of 21.3 points in those games
N.12	at Brigham Young (BYUtv)	L, 60-66	» The Aztecs defeated the Cougars 76-71 in its previous game in Provo (11/9/19), but after this loss are just 4-30 all time at BYU
N.18	ARIZONA STATE (CBSSN)	W, 65-63	» ASU leads the series 18-12, incl. 2-1 in the last three in Viejas; the Aztecs won at ASU last season (80-68) when the Sun Devils were ranked No. 23
N.20	UT ARLINGTON (YurView)	W, 68-62	» This was the first meeting between these programs; SDSU is 3-3 at home against Sun Belt Conference teams
N.25	^vs. Georgetown (ESPN2)	W, 73-56	» San Diego State has evened the series, 1-1, and has won six straight vs. Big East opponents
N.26	^vs. (24/25) Southern Calif. (ESPN2)	L, 43-58	» USC leads the series 11-3, and snapped SDSU's two game winning streak against the Trojans
N.30	LONG BEACH STATE (Stadium)	W, 72-47	» The Aztecs have won 15 of the last 16 matchups, including the last seven straight; Overall SDSU has a 39-22 advantage in the all-time series
D.4	at (24/24) Michigan (CBS)	L, 58-72	» The Aztecs are 0-1 against Michigan; Coach Dutcher recruited Coach Howard to Michigan & was on the bench for the team's 1989 national title
D.8	CAL STATE FULLERTON (YurView)	W, 66-56	» San Diego State is 22-10 all-time against Cal State Fullerton; On its home floor, SDSU is 13-4 against the Titans
D.17	#vs. Saint Mary's (FloSports)	W, 63-53	» The Aztecs have won 7 of the 13 all-time meetings & improve to 2-2 on a neutral court following back-to-back win in the last two seasons
D.22	UC SAN DIEGO (Stadium)	W, 78-57	» SDSU improves 12-0 in the all-time series (all games played on the Aztecs home court); SDSU leads the series 1-0 as Division I opponents
D.28	SAN DIEGO CHRISTIAN (YurView)	Canceled	» Aztecs are 9-0 vs. San Diego Christian; SDSU has outscored SDCC 762-to-448 in the series, an average of 84.6-to-54.2 points per game.
<u>J.1</u>	*at UNLV (CBS)	W, 62-55	» Aztecs are 18-2 in last 20 vs. UNLV (any location); SDSU 12-1 in its last 13 games vs. UNLV at Thomas & Mack Center
J.8	*(20/19) COLORADO STATE (CBS)	W, 79-49	» SDSU's 30-pt win is its largest margin of victory against a top-25 opponent in program history. 19-4 vs. Colorado State all-time in Viejas Arena
<u>J.15</u>	*at New Mexico (CBSSN)	Postponed	» The 28-point win (85-57 on 1-29-20) in its last game at New Mexico is SDSU's largest in The Pit in 42 all-time games (12-30 record at UNM)
J.22	*BOISE STATE (CBSSN)	L, 37-42	» San Diego State is 7-3 all-time at home against the Broncos & has won the last five of the last six at Viejas Arena
<u>J.24</u>	*UNLV (CBSSN)	W, 80-55	» SDSU had gone 342 days without a loss & had a 26-game win streak snapped the last time UNLV was in Viejas (2-22-20). SDSU is 7-1 in the last 8 in VA
<u>J.26</u>	*at Utah State (FS1)	L, 57-75	» SDSU is 4-4 at USU in the MW era & last season handed SDSU back-to-back losses for the first time in 48 games (March 6 & 9, 2019)
<u>J.31</u>	*NEW MEXICO (FS1)	W, 72-47	» The Aztecs are the only team in the last 42 yrs to defeat New Mexico by 20 or more points in three consecutive games; 7-1 in last 8 vs. UNM at home
<u>F.4</u>	*at Colorado State (FS1)	L, 57-58	» SDSU is 11-5 in its last 16 at CSU. The 2 of the last 4 times CSU lost by double digits in Moby Arena, it has been at the hands of the Aztecs
<u>F.6</u>	*NEVADA (CBSSN)	W, 65-63	» SDSU is 10-0 vs. Nevada at home in the MW era, including last year's series sweep, and is 12-1 all-time at home vs. the Wolf Pack
<u>F.9</u>	*at San Jose State (CBSSM)	W, 72-62	» San Diego State's first game in San Jose since 2-2-19; Aztecs are 14-1 in the last 15 vs. SJSU including 6-1 on the Spartans court
<u>F.12</u>	*AIR FORCE (CBSSN)	W, 76-64	» SDSU is 34-6 vs. Air Force in games played in San Diego; Aztecs are 15-0 in Viejas against the Falcons since the 2005 season
E15	*UTAH STATE (CBSSN)	7 p.m. PT	» Aztecs overcame 10-pt. 2nd half deficit on 2-1-20; SDSU is 7-0 vs. Utah State at home since Aggies joined the league in '13-14
<u>F.19</u>	*at Fresno State (CBSSN)	7 p.m. PT	» Dating back to 1941, SDSU is 24-33 in Fresno, but in the 12 games since the Save Mart Center opened the Aztecs are 8-4
<u>F.22</u>	*at Boise State (CBSSM)	8 p.m. MT	» SDSU broke a three-game winless streak in Boise on 2-16-20, its last trip to at ExtraMile Arena, and is 4-5 all-time in Boise
<u>F.25</u>	*SAN JOSE STATE (FS1)	8 p.m. PT	» The Aztecs are 30-8 all-time vs. SJSU at home and 12-1 in their last 13, including nine in a row
<u>F.28</u>	*at Wyoming (CBSSN)	7 p.m. MT	» Will be the Aztecs' second game in Laramie since Dec. 27, 2017; 9-1 in last ten games vs. Cowboys regardless of location; Rescheduled from J.12
<u>M.3</u>	*FRESNO STATE (CBSSN)	8 p.m. PT	» SDSU snapped a three game slide at home to Fresno State in 2019-20, but is 7-3 in last 10 contests vs. the Bulldogs at Viejas; Rescheduled from J.5
<u>M.5</u>	*at Nevada (CBSSN) 7	:30 p.m. PT	» In its last appearance in Reno (W, 83-76 on 2-29-20), SDSU snapped UNR's 20-game home MW winning streak; Aztecs are 6-5 all-time in Reno
Mountai	in West Championship (Thomas 8	& Mack Center;	
<u>M.9</u>	First Round (MWN) » The Aztecs	will be in search o	of their seventh Mountain West tournament championship.
M 10	Quarterfinal (CRSSN) » San Dieno S	tata has won toui	rney titles in 2002 2006 2010 2011 2018 and 2021

- M.10 Quarterfinal (CBSSN) San Diego State has won tourney titles in 2002, 2006, 2010, 2011, 2018, and 2021.
- M.11 Semifinal (CBSSN) SDSU is 37-16 all-time at the MW Championship, representing the best overall record in league history.
- M.12 Championship (BS) San Diego State has won a Mountain West-high 14 conference crowns (regular season, tournament).
- ^ Payom Wooden Legacy, Anaheim Arena, Anaheim, Calif.; # Jerry Colangelo Classic, Footprint Center, Phoenix, Ariz.; \* Mountain West game. All times are local to the site. Games and times are subject to change.

and New Mexico) and five have been by double-figure margins.

- That is one reason that in conference play, the two-time defending outright Mountain West Conference champions own the league's best scoring margin in conference play at +8.7 (second is Wyoming at +6.1 and Utah State is third at +5.7).
- Since Dec. 8, San Diego State is 10-3 and is tied for 3rd nationally in fewest points allowed (57.0), 4th in opponent field goal percentage (37.5), 7th in opponent two-point field goal percentage (42.2) and 11th in opponent effective field goal percentage (43.9).
- Once again this season San Diego State ranks among the nation's best in defense. The Aztecs are 3rd in scoring defense (57.0), 3rd in field
  goal percentage defense (37.5), 7th in two-point field goal percentage (42.2) and 11th in effective field goal percentage (43.9). In addition,
  the Aztecs are 2nd in Kenpom adjusted defensive efficiency (85.5).
- SDSU head coach Brian Dutcher is in his fifth season as San Diego State's head coach and his 23rd season on the Aztec sidelines. In his four
  plus seasons as head coach, he has led the Aztecs to four conference titles, a 111-37 overall record and has already been named the national
  coach of the year and twice named Mountain West Conference Coach of the Year. Among first time head coaches who started in the 2017-18
  season, Dutcher's 111 wins are the most and he is the only head coach in the group to reach triple-digit victories.

### IT STARTS WITH DEFENSE

The Aztecs' calling card is defense. Entering the Utah State game...

- San Diego State is No. 2 in adjusted defensive efficiency according to KenPom.
- San Diego State is No. 10 in effective field goal percentage defense according to KenPom.
- San Diego State is No. 10 in 2-point percentage defense according to KenPom.
- San Diego State is No. 11 in block percentage according to KenPom.
- San Diego State is No. 31 in steal percentage according to KenPom.
- San Diego State is No. 31 in 3-point percentage defense according to KenPom.
- San Diego State's .381 field goal percentage defense is 12th in the nation, leads the Mountain West and the Aztecs have held five of its

## **MEDIA RELATIONS**

### **MEDIA RELATIONS OFFICE**

Fowler Athletics Center 5302 55th Street, Suite 3014 San Diego, CA 92182 Office: 619.594.5547 Fax: 619.582.6541

### **MIKE MAY**

Senior Associate A.D. of Communications and Media Relations

Coaching Staff Interviews E-Mail: mmay@sdsu.edu Office: 619.594.5547 Cell: 619.957.8372

### RICHARD STERN

**Assistant Media Relations Director** 

Student-Athlete Interviews E-Mail: rstern@sdsu.edu Office: 619.594.5548 Cell: 408.318.8111

### **SERIES VS. UTAH STATE**

Series: San Diego State leads, 14-9 Home (Vieias Arena)......7-1 (7-1) Away (Dee Glen Smith Spectrum) ...... 4-5 (4-4) SDSU as Top 25 Team..... 6-1 (H: 2-0, A: 2-0, N: 2-1) vs. Top 25 Utah State Team ......0-0 MWC Era .....San Diego State leads, 14-6 Dutcher vs. Utah State..... 5-6 (H: 3-0, A: 1-4, N: 1-2) Date SD US Location Score D.17.62 Logan 57-101 D.6.97 N-Salt Lake City (DC) 61-64 N.24.98 San Diego (CA) 60-63 J.25.14 \*Logan ot-W 74-69 \*San Diego (VA) W 60-45 F.18.14 6 M.13.14 ^N-Las Vegas (QF) (d) W 73-39 \*San Diego (VA) W 62-42 J.31.15 \*Logan J.2.16 W 70-67 J.23.16 \*San Diego (VA) (d) W 70-55 ^N-Las Vegas (QF) (d) M.10.16 W 71-65 \*San Diego (VA) W 74-55 J.14.17 F.15.17 W 66-62 \*Logan W 79-59 D.30.17 \*San Diego (VA) W F.9.19 \*San Diego (VA) 68-63 54-70 F.26.19 \*Logan L M.16.19 ^N-Las Vegas (CH) (d) 57-64 J.4.20 \*Logan W 77-68 F.1.20 \*San Diego (VA) W 80-68 ^N-Las Vegas (CH) (d) M.7.20 56-59 \*Logan J.14.21 L 45-57 59-64 J.16.21 \*Logan (d) L ^N-Las Vegas (CH) (d) M.19.21 19 W 68-57 J.26.22 \*Logan 57-75

d - day; PG - Peterson Gym, CA - Cox Arena; VA - Viejas Arena; QF - Quarterfinal; CH - Championship; DC - Delta Center; \* - conference game; ^ - conference tournament

### 500, 500, 100 CLUB

Among players who have competed for the Aztecs in the Dutcher/ Fisher era, seven have scored at least 500 points, grabbed at least 500 rebounds and rejected at least 100 shots. (Listed by total blocks)

	Pts.	Rebs.	<u>Blks.</u>
Skylar Spencer (2013-16)	548	652	303
Nathan Mensah (2019-Present	664	589	146
Malcolm Thomas (2010-11)	792	561	127
Malik Pope (2015-18)	1,111	636	113
Aerick Sanders (2001-04)	806	686	105
Billy White (2008-11)	1,294	614	102
Marcelo Correa (1997-01)	762	522	100

### AP APPEARANCES (since 2010-11)

lo.
88
63
40
31
11

California schools ranked by total number of annourances

last 10 opponents to under .320 shooting from the floor and only six times this season, has allowed a better than .400 field goal percentage.

- San Diego State is ranked 3rd nationally in scoring defense (57.8 ppg), leads the Mountain West and has held its opponents to 60 or fewer points 13 times in 21 games and has allowed more than 66 points just twice this season.
- San Diego State ranks 21st nationally & 1st in the Mountain West in blocked shots per game (5.1).
- San Diego State ranks 36th in the nation and No. 2 the Mountain West in 3-point field goal defense (.299) and held Long Beach State (11/30) without a three on 11 attempts.
- San Diego State ranks 57th nationally and No. 1 in the Mountain West in steals per game (8.0).
- San Diego State's 108 total blocked shots are 46th in the nation & the second most in the Mountain West.

### **KEYS TO VICTORY**

- San Diego State is 14-1 this season when leading at the half. (SDSU is 160-20 (.889) in the last 180)
- San Diego State is 14-0 this season when leading with five minutes to play. (SDSU is 356-12 (.967) in the last 368)
- San Diego State 12-3 this season when scoring first. (SDSU is 195-51. (.793) in the last 246)
- San Diego State is 13-1 this season when it has outrebounded its opponent. (SDSU is 220-36 (.859) in the last 256)
- San Diego State is 12-1 this season when it shoots a higher field goal percentage. (SDSU is 255-16 (.941) in the last 271)
- San Diego State is 12-2 this season when it limits its opponent to a 40% or lower shooting percentage. (SDSU is 283-36 (.887) in the last 319)
- San Diego State is 9-3 this season when it holds its opponent to under 60 points. (SDSU is 70-5 (.933) in the last 75)
- San Diego State is 9-2 this season when it commits fewer turnovers than its opponent. (SDSU is 123-21 (.854) in the last 144)

### **FAST BREAKS**

- San Diego State shot 62.5 percent from the field vs. Air Force (2/12), its highest field goal percentage in a game since shooting 68.2
  percent against Wyoming on 2-19-13.
- Matt Bradley's 81 points in the three games from Feb. 4 to Feb. 9 are the highest three-game total for an Aztec since Jamaal Franklin scored 84 points, Feb. 25-Mar. 3, 2012.
- San Diego State is 27-6 during the month of February in the Brian Dutcher era.
- San Diego State has won 29 straight games when scoring 65 points and is 62-1 the last 63 times when reaching that point total.
- Against Nevada (2/6), Matt Bradley became just the fourth player in the Brian Dutcher/Steve Fisher era to post a game with at least 26
  points, seven rebounds, three assists and three steals (also: Jalen McDaniels (1-26-19), Jamaal Franklin (12-30-11) and Brandon Heath
  (2-24-07).
- San Diego State rallied from a 13-point deficit to win vs. Nevada (2/6). It is the largest deficit overcome for a victory since rallying from 16 down to defeat Pepperdine on 12-6-21.
- The Aztecs have won 87 consecutive games at home when shooting 50 percent or better from the floor.
- Vs. Air Force (2/12) SDSU had six players score nine or more points and had a season-high seven dunks: Keshad Johnson 3, Nathan Mensah 3, Joshua Tomaic (1).

### **SWEET HOME CALIFORNIA**

In the first 20 games of the campaign, from UC Riverside (11/9) to Air Force (2/12), the Aztecs played 14 contests in the state of California. Here is how important that is:

- Since the start of the 2010-11 season, San Diego State is 196-35 (.848) in games played in the state of California.
- Since the start of the 2010-11 season, San Diego State is 167-23 (.879) in games played in Viejas Arena.

### **AZTECS DON'T MISS A BEAT WITH DUTCHER**

Brian Dutcher has been on The Mesa for 23 seasons, 18 of them as the top man on San Diego State Hall of Fame Head Coach Steve Fisher's bench. In that time, he experienced 384 victories, 10 Mountain West titles and helped the Aztecs to 13 postseason tournaments, including 10 NCAA appearances and a pair of Sweet 16 berths (2011, 2014).

- Since his ascension to the top job prior to the 2017-18 season, he has captured four Mountain West crowns and guided his team to the championship game in the league tournament each year.
- In his inaugural campaign, in 2017-18, he was the only first-year Division I head coach to guide his team to the NCAA Tournament.
- He is the only head coach in program history to win at least 20 games in each of his first four seasons.
- His 96 wins in his first four seasons are a program record for victories in a coach's first four campaigns.
- His 111 wins to date are the most of any first-time head coach who started at his current institution at the start of the 2017-18 season, and he is one of two in that group who has reached triple digit wins (also: Bob Richey, Furman).

### **HOME COURT ADVANTAGE**

San Diego State has advanced to the NCAA tournament eight of the last 12 seasons in which a national championship has been crowned, and has an NIT national semifinalist appearance during that span as well. One reason for the success is that Viejas Arena is a very tough place for opponents. Since the start of the 2009-10 campaign, San Diego State has the seventh-highest winning percentage in the country, amassing a 179-24 home record, winning 88.2 percent of its home games during that span.

With the 2021-22 season underway, here are a few of the categories to keep an eye on:

- In its last 209 home games, San Diego State has compiled a 185-24 (.885) mark, including a 125-24 (.839) record against conference competition at Viejas Arena.
- Since the start of the 2012-13 campaign, the Aztecs are 137-20 (.873) at home, including a 76-11 (.874) record in conference home
  contests during that stretch.
- The Aztecs are 61-9 (.871) in their last 70 non-conference home games.

### **MORE HOME COOKING**

- San Diego State is 37-5 (.881) at home in its last 42 games, with an average scoring margin of +14.3 points. Of the 42 home games, 29
  were decided in the Aztecs' favor by at least nine points.
- The Aztecs are 36-4 (.900) in their 40 Mountain West Conference home games since Jan. 24, 2018.
- San Diego State is 44-5 (.898) in its last 49 home games dating back to Jan. 1, 2019.

The Aztecs 11-game non-conference home court win streak, snapped on Dec. 18, 2020, by Brigham Young, is the seventh-longest in school
history and longest since a 13-game win streak from Dec. 16, 2000 to Nov. 23, 2002.

### CALIFORNIA DREAMIN' FOR SDSU...CALIFORNIA NIGHTMARE FOR IN-STATE OPPONENTS

- San Diego State opened the 2021-22 season defeating in-state foe in UC Riverside and played six of its 11 non-conference games against California opponents, going 5-1 in those contests.
- Since the start of the Coach Dutcher/Fisher era (1999-2000), the Aztecs are 120-34 (.779) against 24 of the other 25 current Division I schools in California (SDSU has not played Cal Baptist), and have a winning record against all but four of those 24 opponents, including a 13-1 record against San Jose State.
- In the last 92 home games against those same 24 opponents, and starting in 1999-2000, San Diego State is 81-11 (.880).
- In program history against the 24 schools, the Aztecs are 454-324 (.584) overall.

### STREAKS ON THE LINE FOR THE AZTECS ON TUESDAY

When the Aztecs play Utah State on Tuesdayday here are the streaks that are on the line for SDSU:

- 31-game win streak when San Diego State outrebounds its opponent.
- 30-game win streak when San Diego State is leading with 5 minutes to play.
- 28-game win streak when San Diego State shoots 50% or better.
- 8-game win streak in games played on a Tuesday.
- 7-game win streak against Utah State in Viejas Arena.
- 7-game win streak when scoring first.
- 4-game win streak in Viejas Arena.
- 3-game win streak in the month of February.

### **LAST TIME OUT**

San Diego State 76, Air Force 64

Feb. 12, 2022 | Steve Fisher Court at Viejas Arena | San Diego, Calif. | Attn: 10,784

SAN DIEGO — San Diego State utilized a 12-0 second-half blitz to break open a tight game en route to a 76-64 triumph over Air Force on Saturday at Vieias Arena.

Balanced scoring was on full display for the Aztecs (15-6, 7-3 MW) as six players scored at least nine points, including Nathan Mensah, who amassed team highs of 14 points, six rebounds and three blocked shots, while Matt Bradley added 13 points and dished out a game-best five assists to go with five boards of his own.

Keshad Johnson also got into the act with 11 points and four rebounds, while Trey Pulliam, Tahirou Diabate and Chad Baker-Mazara chipped in nine points, helping the Scarlet and Black claim its sixth consecutive victory over the Falcons (10-13, 3-9 MW) and 15th straight in San Diego dating back to Feb. 28, 2005.

Collectively, the Aztecs posted their highest field-goal percentage in a game since Feb. 19, 2013, draining 25 of 40 shots for a season-high .625 clip, while Air Force finished with a .490 pace for the evening, despite sinking just 4 of 18 attempts (.222) from beyond the three-point arc. Individually, Johnson (4-4) and Diabate (3-3) were spotless from the floor, while Mensah (6-7) misfired on just one occasion.

In addition to their offensive efficiency, SDSU maintained a sizable 29-18 advantage in rebounds, including a 23-14 spread on the offensive glass. The Aztecs also got to the free-throw line more often, connecting on 21 of 27 foul shots, while the Falcons were 12-for-15 from the charity stripe.

The first half featured a see-saw affair, as the two sides combined for seven ties and eight lead changes. The Aztecs built a four-point bulge at 12-8 with just over six minutes elapsed on Johnson's slam dunk but could not extend the advantage, as the teams traded proverbial punches for the remainder of the period.

With Air Force clinging to a slim 33-32 lead following two free throws by Nikc Jackson at the 2:00 mark, SDSU scored the final five points of the half on Baker-Mazara's triple from the right wing followed by Pulliam's buzzer-beating jumper, which gave the host school a 37-33 lead at intermission and all the momentum heading to the second half.

After the Falcons shot 63.2 percent from the field in the first half (12-19), the Aztec defense clamped down and limited the visitors to a 40 percent pace in the second period (12-30), including a 2-for-12 clip from three-point territory.

Air Force remained close for the opening minute and change before SDSU scored 12 straight points over a span of 5:44 to seize control at 51-36. Mensah keyed the run with six points during that stretch, while the Falcons committed four turnovers and missed four shots.

The Aztecs eventually expanded their lead to 56-40 by the 10:43 mark following a three-pointer and a pair of foul shots by Bradley. Air Force utilized a 6-1 spurt to trim the margin to 57-46 after AJ Walker's jumper in the paint with just under nine minutes to go. However, Baker-Mazara converted a four-point play on the ensuing possession, burying a triple from the right corner and sinking the subsequent foul shot, which cast a pall on the Falcons' comeback hopes.

SDSU enjoyed its largest lead of the night at 68-50 after two additional free throws by Baker-Mazara with 4:31 to go.

Air Force managed to whittle the deficit to single digits at 68-59, as Jake Heidbreder's second-chance layup with 2:16 remaining capped a 9-1 surge. However, the Falcons could draw no closer after Mensah blocked a three-point attempt by Ethan Taylor, while Walker missed a jumper following an offensive rebound. Moments later, Bradley knocked down a trey with 1:30 left, and Air Force never threatened again.

Walker, one of just two seniors on a roster that features 10 freshmen, led the Falcons with 27 points on 10-for-16 shooting (62.5 percent), while Jackson (13 pts) and Heidbreder (10 pts) also reached double figures in the loss.

### **SERIES HISTORY VS. UTAH STATE**

This is the 24TH meeting between the schools, with San Diego State winning 14 of the last 20 and overall holding a 14-9 advantage in the all-time series.

- San Diego State owns a comfortable 7-1 lead in games played in Viejas Arena and have won the last seven in a row while in Logan, SDSU is 4-5, having lost four of the last five meetings on the Aggies home floor. On a neutral floor, SDSU and Utah State are tied 3-3, with the Aztecs having broken through in last year's Mountain West Championship games after losing the previous two to the Aggies (2019 & 2020 MW title game).
- SDSU has won the regular-season series (home-and-home) in four of the five seasons in which both teams were members of the MW.
- Last season San Diego State suffered its only season series loss to the Aggies going 1-2, but in both losses were without 2020-21 Mountain
  West Player of the Year Matt Mitchell, who was injured in the second half of the first game of the series and did not play in the second game.

### BEST OF THE BEST...OF THE BEST

Below is a look at the best records since the start of the 2009-10 campaign. (through the games of Feb. 6)

Rk.	Team	W	L	Pct.
1.	Gonzaga	387	61	.864
2.	Kansas	373	82	.820
3.	Duke	358	91	.797
4.	Kentucky	360	97	.788
5.	Wichita State	332	99	.770
6.	Villanova	331	104	.761
_7.	Saint Mary's	322	103	.758
8.	Belmont	318	103	.755
9.	San Diego State	324	106	.753
10.	Arizona	324	111	.745

### BEST HOME RECORDS

Below is a look at the best home records in the nation since the start of the 2009-10 campaign. (through the games of Feb. 13)

044
<u>.944</u>
.936
.923
.913
.905
.903
883
.881
.876
.876

### **BEST ROAD RECORDS**

Below is a look at the best true road records in the nation since the start of the 2009-10 campaign. (through the games of Feb. 13)

Rk.	Team	W	L	Pct.
_1.	Gonzaga	103	22	.824
2.	Wichita State	100	40	.714
_ 3.	Saint Mary's	90	42	.682
4.	Kansas	90	44	.672
_5.	Villanova	98	54	.645
6.	Belmont	128	72	.640
7.	Vermont	124	73	.629
_ 8.	Murray State	105	63	.625
9.	San Diego State	90	56	.616
	Virginia Commonwealth	90	56	.616

### BEST ROAD & NEUTRAL RECORDS

Below is a look at the best road & neutral records in the nation since the start of the 2009-10 campaign. (through the games of Feb. 13)

Rk.	Team	W	L	Pct.
_1.	Gonzaga	196	48	.803
2.	Kansas	170	70	.708
3.	Duke	167	71	.702
_ 4.	Villanova	168	78	.683
5.	Wichita State	148	73	.670
_ 6.	Kentucky	157	80	.662
_7.	Belmont	161	88	.647
8.	San Diego State	143	82	.636
_9.	Saint Mary's	128	74	.634
10.	Virginia	134	78	.632

### STAY CONNECTED

- ► Athletics Website: goaztecs.com
- ► Twitter: @GoAztecs / @Aztec MBB
- ► Facebook: facebook.com/goaztecs
- ► Instagram: @goaztecs
- ► YouTube: youtube.com/goaztecscom

### 2021-22 MW STANDINGS (through Feb.13, 2022)

	Conference			0v	Overall		
	W	L	Pct.	W	L	Pct	
Wyoming (22/22)	10	1	.909	21	3	.875	
Boise State (rv/rv)	10	2	.833	19	6	.760	
Colorado State (rv/rv)	10	3	.769	20	3	.870	
San Diego State	7	3	.700	15	6	.714	
Fresno State	6	4	.545	16	8	.667	
UNLV	6	6	.500	14	11	.560	
Utah State	6	7	.462	15	11	<u>.577</u>	
<u>Nevada</u>	4	8	.333	10	13	.435	
Air Force	3	9	.250	10	13	.435	
New Mexico	2	8	.200	10	14	.417	
San Jose State	0	12	.000	7	17	.292	

### SERIES HISTORY VS. MOUNTAIN WEST

### vs. CURRENT MEMBERSHIP

vs. MW: 403-307 (H: 237-90, A: 132-197, N: 34-20)

Streak: W3 (last: F.12.22 vs. Air Force)

	All-Time	MWC	
School	W-L	W-L	Streak
Air Force	62-24	32-14	Won 6
Boise State	17-8	16-8	Lost 1
Colorado State	47-43	35-16	Lost 1
Fresno State	66-56	12-8	Won 4
Nevada	23-6	18-3	Won 7
New Mexico	43-48	26-22	Won 3
San Jose State	44-35	14-1	Won 8
UNLV	40-37	36-20	Won 3
Utah State	14-9	14-6	Lost 1
Wyoming	47-41	29-17	Won 7
TOTALS	403-307	232-115	Won 3

### 2021-22 MW PLAYERS OF THE WEEK

Player of the Week	
Nov. 15	Justin Bean, Sr., F, Utah State
Nov. 22	Justin Bean, Sr., F, Utah State
Nov. 29	A.J. Walker, Sr., G, Air Force
Dec. 6	Graham Ike, So., F, Wyoming
Dec. 13	David Roddy, Jr., F, Colorado State
	Grant Sherfield, Jr., G, Nevada
Dec. 27	Hunter Maldonado, Sr., G, Wyoming
Jan. 3	Keshad Johnson, Jr., F, San Diego State
Jan. 10	Matt Bradley, Sr., G, San Diego State
	Orlando Robinson, Jr., F, Fresno State
Jan. 24	Hunter Maldonado, Sr., G, Wyoming
	Bryce Hamilton, Sr., G, UNLV
Feb. 7	Hunter Maldonado, Sr., G, Wyoming
	Graham Ike, So., F, Wyoming
	, , , ,

### Freshman of the Week

Nov. 15	Alvaro Cardenas, G, San Jose State
	Ethan Taylor, G, Air Force
Nov. 29	Ethan Taylor, G, Air Force
Dec. 6	Ethan Taylor, G, Air Force
Dec. 13	Tyson Degenhart, F, Boise State
Dec. 20	Tyson Degenhart, F, Boise State
Dec. 27	Tyson Degenhart, F, Boise State
Jan. 3	Jake Heidbreder, G, Air Force
Jan. 10	MJ Amey Jr., G, San Jose State
Jan. 17	Ethan Taylor, G, Air Force
Jan. 24	Tyson Degenhart, F, Boise State
Jan. 31	, , , , ,
	Tyson Degenhart, F, Boise State
Feb. 14	

The Aztecs fell by final scores of 45-57 & 59-64, the two lowest scoring games of 2020-21 for San Diego State.

- The series began in 1962 with Utah State winning the first meeting 101-57, and went on to win the next two matchups. Beginning with the fourth game of the series, in 2014, the Aztecs won 11 straight. During that 11-game span, San Diego State had an average winning margin of 13.2 points. The streak included a 73-39 victory in the quarterfinal game of the 2014 Mountain West Tournament. The 34-point win is SDSU's largest margin of victory in 52 MW tourney games. The Aggies had won three straight meetings prior to SDSU's 2021 Mountain West Tournament championship game.
- All-time series meetings against Utah State can be found in the column on page four.
- Career stats of current San Diego State student-athletes against the Aggies are located below.

Player	Record	GP	GS	MinAvg.	FG-A	Pct.	3FG-A	Pct.	FT-A	Pct.	OR	DR	TR	RPG	Ast.	TO	Blk.	Stl.	Pts.	PPG
Matt Bradley	0-1	1	1	31-31.0	8-12	.667	0-1	.000	3-4	.750	0	6	6	6.0	5	1	1	2	19	19.0
Chad Baker-Mazai	a 0-1	1	0	16-16.0	5-9	.556	3-5	.600	2-4	.500	0	0	0	0.0	0	-1	1	2	15	15.0
Nathan Mensah	2-5	7	7	158-22.6	20-42	.476	0-0	.000	10-17	.588	19	32	81	7.3	6	11	12	6	50	7.1
Lamont Butler	1-3	4	1	76-19.0	9-20	.450	0-3	.000	1-2	.500	1	4	5	1.3	7	11	1	9	19	4.8
Trey Pulliam	3-4	7	4	163-23.3	13-36	.361	2-6	.333	3-3	1.000	3	14	17	2.4	15	10	0	9	31	4.4
Joshua Tomaic	1-3	4	0	52-13.0	6-17	.353	0-6	.000	3-4	.750	5	6	11	2.8	0	4	0	- 1	15	3.8
Keshad Johnsor	1-3	4	1	57-14.3	4-9	.444	0-2	.000	5-8	.625	2	8	10	2.4	1	1	2	0	13	3.3
Aguek Arop	2-6	8	1	131-16.4	9-18	.500	0-3	.000	3-8	.375	9	9	18	2.3	6	5	5	4	21	2.6
Adam Seiko	4-6	10	2	158-15.8	7-23	.304	6-21	.286	3-4	.750	1	8	9	0.9	4	2	0	5	23	2.3
Tahirou Diabate	0-1	1	0	11-11.0	1-2	.500	0-0	.000	0-0	.000	0	2	2	2.0	1	1	0	1	2	2.0

### LAST TIME VS. UTAH STATE

Utah State 75, San Diego State 57

Jan. 26, 2022 | Dee Glen Smith Spectrum | Logan, Utah | Attn: 7,312

LOGAN, Utah — Matt Bradley led all scorers with 19 points and Chad Baker-Mazara had his best offensive night as an Aztec, but the Utah State Aggies shot better than any team had against the San Diego State and pulled away in the second half for a 75-57 victory in a Mountain West game on Wednesday night.

"They put six days of work to good use," Aztec coach Brian Duthcer said. "They moved at a pace they hadn't moved at all year. They were sensational and we did what you can't do on the road. We let them get out early on the break, build an early lead and to our credit, we fought our way back into it. It was a one-point game at halftime, and they have struggled in close games. We used two timeouts in the first half. We started the second half, and they got off running again. So, I burned a time out and you can't start like that on the road. We chipped our way back and I think maybe we got as close as seven with maybe six minutes to go. We had a chance to get back in the game and then they went on another run, and it was over after that because they were running the clock, and they spread us out."

In addition to Bradley's 19 points, he added six rebounds and six assists to lead the team in all three categories.

Utah State shot 49.1 percent from the field (27-of-55), becoming just the fourth team in 16 games to crack the 40 percent mark against SDSU and just the second team this season to amass more than 66 points against the Aztecs, who rank second in the nation in scoring defense, allowing 56.4 points per game in its first 15 contest.

Both teams shot the ball well, SDSU finished the game at 48.9 percent (23-of-47), but Utah State 10 3-pointers to the Aztecs five and beat SDSU on second chance points 9-to-0.

Utah State was up 32-31, but the Aggies opened the second half with a 13-2 run in the first four minutes to build a 12-point advantage. SDSU cut the lead to seven points on three occasions, the last coming at 62-55 with 5:19 to play, but could not get any closer.

Utah State, led by 17 points from Steven Ashworth, closed the contest with its second 13-2 run of the half and won the game 75-57.

### SAN DIEGO STATE VS. THE MOUNTAIN WEST CONFERENCE

- San Diego State is 403-307 vs. current members of the Mountain West Conference and had won 16-straight matchups against its conference
  opponents, prior to its loss to Boise State (Jan. 22).
- On its home floor, the SDSU has a 237-90 (72.5 percent) record against the Mountain West, has won 14 of its last 15 league games and
  has outscored its opponents by 15.7 points per game in those contests.
- The Aztecs are 95-94 away from home against members of the Mountain West since the start of the 1999-00 season. Of those 95 victories, 49 have come by 10 or more points.
- Overall San Diego State has won 56.8 percent (403-307) of its games against the current Mountain West teams (H: 237-90, A: 132-197, N: 34-20).

### **PLAYER TIDBITS**

Senior Guard Matt Bradley

Overall: 17.4 points, 5.2 rebounds, 2.4 assists, 45.5 FG%

Preseason Mountain West Newcomer of the Year

Mountain West Player of the Week (Jan. 10)

- Two-time second-team All-Pac-12 (2019-20 & 2020-21)
- 81 points in the three games from Feb. 4-9 are the most in a three game stretch for an Aztec since Jamaal Franklin scored 84 points, Feb. 25-Mar. 3, 2012.
- Since Jan. 24 (7 gms.), is the only player in the nation to average at least 22.0 points, 5.7 rebounds, 3.0 assists in 31.0 or fewer minutes
  per game.
- Against UNLV (1/24) & at Utah State (1/26), he was 18-of-23 from the field (.783), it is the highest two-game shooting percentage (min. 20 field goal attempts) for an Aztec since Aerick Sanders went 20-of-21 (.952) in back-to-back games against Cal Poly (12/18/03) and Eastern Washington (12/20/03).
- In 15 career games against MW competition, 5 of which were at California, he has averaged 18.9 points, 5.2 rebounds and 2.1 assists.
- In 2020-21, was 1-of-5 players in Division 1 to average 18.0 points per game, while shooting at least .455 from the field, .364 from the bonus distance, a minimum of .821 from the line, and grabbing 4.6 rebounds per game.
- 1,292 pts. in 85 career games entering 2021-22 (1-of-12 players nationally to score at least 1,290 points in the last three seasons) & left Cal as the No. 21 career scorer.
- Among active Division I players, ranks No. 33 in points per game (15.6), No. 45 in free throws made (371) & No. 58 in total points (1,655).
   Included on the Preseason Wooden, Naismith & Jerry West Shooting Guard Award watch lists.

- Led the Aztecs w/23 points vs. UC Riverside (11/9) the most in an Aztec debut since Jerome Habel scored 23 points vs. California on Nov. 18, 2006.
- In the last 70 games has reached double figures 65 times, including 18 times (15-3) in 21 games as an Aztec.
- The only active guard in Division I, whose first collegiate season was in 2018-19, to have at least 1,650 points, 480 rebounds and has shot
  at least .400 in both the field and 3-point range.

### Senior Guard Trey Pulliam

Overall: 8.3 points, 2.8 rebounds, 3.5 assists, 1.1 steals, 38.0 FG%

2020-21 Honorable Mention All-Mountain West (media)

- In his last 31 games, has averaged 9.0 points, 3.7 assists, 2.8 rebounds compared to 4.0 points, 2.3 assists and 2.3 rebounds in his first 49 games as an Aztec.
- Can play both point and shooting guard & scores from all three levels.
- In 50 career games vs. Mountain West competition (42-8) is averaging 5.5 points with 2.4 rebounds, 2.6 assists and 0.9 steals.
- His combined 30 points vs. Cal State Fullerton (12/8) & Saint Mary's (12/17) is the highest two-game output of his major college career.
- At the start of this season, among players who began their DI career in 2019-20 and are still competing, his 53 victories and .883 winning
  percentage (53-7) in his first two seasons rank 2nd in the NCAA and his 159 assists are tops among the group.
- Equaled a major college career-bests with 8 assists vs. Georgetown (11/25) and 7 rebounds vs. Cal State Fullerton (12/8).
- In his SDSU career, when he totals at least four assists in a game, the Aztecs are 21-4.
- Missed the first game of his Aztecs career at UNLV (1/1), snapping a 71-game streak, which included 39 straight starts.
- For his career (80 games) has a 2.0:1 assist-to-turnover ratio.
- 14 of his 16 career double figure scoring games have come in the last 30 contests.
- In 2019-20 scored a career-high 18 points on 6-of-6 shooting from the floor at UNLV (1/26), becoming the fifth player in the Dutcher/ Fisher era, and first since Zylan Cheatham (vs. Savannah State, 11-28-16), to score at least 18 points without missing a shot from the field (previous four players: Cheatham, Aerick Sanders, Kyle Spain and Billy White).
- Has played 30+ minutes in 13-of-20 games this year, including six in a row to start the season.

### Sophomore Guard Lamont Butler

Overall: 8.4 points, 2.2 rebounds, 2.4 assists, 2.0 steals, 39.3 FG%

### **Paycom Wooden Legacy All-Tournament Team**

- No. 2 in the MW & No. 38 in the nation in steals per game (2.0)
- In 26 Mountain West contests (20-6) is shooting 38.7 percent (55-of-142) from the field, and averages 2.2 rebounds and 2.2 assists and
   5.8 points.
- In his last 9 games against Mountain West opponents is averaging 7.3 points, 2.2 rebounds, 2.8 assists, 2.1 steals and has three blocked shots
- Scored in double figures (10.7 ppg) vs. Long Beach State, Colorado State & Boise State, the longest streak of consecutive double digit
  games in his career.
- When he has three or more steals in a game, he averages 9.7 points, 2.8 rebounds and is shooting .444 from the floor, .467 from distance & .846 from the line.
- The team is 34-10 in games in which he has played, and is 12-4 in his starts, where he is averaging 8.4 points, 2.5 rebounds & 2.8
  assists
- Appeared in the first 35 games of his college career, including two starts in 2020-21 and five games this year before an injury vs. Long Beach State shelved him for 40 days/5 games.
- In games in which he has a minimum of 3 assists, SDSU is 13-2, and he averages 8.7 points, 3.6 assists, 2.5 rebounds and 2.1 steals.
- Dished out a career-high 6 assists vs. Wyoming (1/28/21).
- Scored a career-best 16 points (6-of-6 FG & 3-of-3 3FG) vs. Georgetown (11/25) in the semifinal of the Paycom Wooden Legacy (the
  first SDSU player in 26 seasons to post a perfect night shooting from the field with at least six field goal attempts and at least three
  3-point field goal attempts).
- Was the only freshman to appear in all 28 games last year & earned his first two starts at Air Force (1/22/21 & 1/24/21), and this
  season has played in all seven games, including earning a starting assignment in each of the last five contests.
- His 13 points at Utah State (1/16/21) are the most by a San Diego State true freshman since Matt Mitchell scored 17 points at Air Force on Feb. 21, 2018.
- Combine his 13 pts & 5 steals at Utah State (1/16/21) and he is just the third San Diego State true freshman to have at least that many
  points and steals in a game since the start of the 1996-97 season (Kyle Spain & Richie Williams in 2005-06).
- Is the first Aztec true freshman to start back-to-back games (1/22/21 & 1/24/21 vs. Air Force) since Nathan Mensah on Match 15 &
  16 in the 2018-19 season and is just the third freshman in the last four-plus seasons to start a game for SDSU (Matt Mitchell & Nathan
  Mensah)
- Is the only player to compile at least 13 points & 5 five rebounds off the bench (at Utah State on 1/16/21) for SDSU, regardless of class,
  in the last 25 years.
- Passed NBA Hall of Famer Reggie Miller as Riverside Poly High School's all-time leading scorer with more than 1,800-career points, shooting
   .432 (642-of-1,485) from the floor, with 559 assists and 271 steals.

### Senior Forward Nathan Mensah

Overall: 7.5 points, 6.8 rebounds, 2.2 blocks, 47.4 FG%

2020-21 Honorable Mention All-Mountain West (coaches & media) 2020-21 Mountain West All-Defensive Team

- Leads the MW & No. 38 nationally in blocks per game (2.2)
- Has at least one block in 37-of-47 MW games & has multiple blocks in 19 of those 37, including matching his career-high 4 in a MW game: at UNLV (1/1) & vs. New Mexico (1/31).
- One of three players this year with a game with at least five steals and four blocks (vs. New Mexico, 1/31/22) and since the 1996-97 season is the second Aztec (Matt Watts vs. San Jose State, 2/27/99).
- Enters the Utah State game No. 3 on the program's career blocks list with 146 and is No. 41 among active Division I shot blockers.
- One of four players nationally who in 21 or fewer games has blocked at least 46 shots and has at least one made 3-pointer, but is the
  only one who is 6-9 or taller.
- Against Long Beach State grabbed 11 rebounds without scoring a point. He is the only Aztec, since the start of the 1996-97 season, to
  grab double digit rebounds in a game but not appear in the scoring column.

### AZTEC COACHING STAFF

### **HEAD COACH**

### **BRIAN DUTCHER**

- 5th season as head coach (111-37 record, 60-21 MW)
- 23rd year at SDSU
- 1989 NCAA champion
- 3 NCAA title game appearances
- 18 NCAA tournament appearances
- 14-time Mountain West champion
- 2020 USA Today National Coach of the Year
- 2020 & 2021 MW Coach of the Year (coaches & media)
- 2020 & 2021 NABC District 17 Coach of the Year
- 2020 USBWA District IX Coach of the Year

### **ASSISTANT COACH**

## **DAVE VELASQUEZ**

- 9th season as assistant coach (216-75 record, 115-40 MW)
- 20th season at San Diego State, 9th as AC
- Started as a student manager in 2002-03, then head manager, walk-on, scholarship athlete, director of player development and now AC

### **ASSISTANT COACH**

### **CHRIS ACKER**

- 3rd season as assistant coach (68-13 record, 38-7 MW)
- 7th year as a Division I AC
- Was 92-9 in six years as HC at Citrus College in Los Angeles
- Won a state title w/ Citrus College in 2008
- · Played professionally in both internationally and domestically

### **ASSISTANT COACH**

### **JAYDEE LUSTER**

- 1st season as assistant coach (15-6 record, 7-3 MW)
- 6th season as a Division I AC

### ELITE LEADERS

Now in his fifth season, head coach Brian Dutcher has led the Aztecs to 111 wins, the most by any SDSU coach in his first four-plus campaigns in the 101 seasons of men's basketball on The Mesa.

Since the start of the 2017-18 season only two first time head coach who were hired that year, have amassed at least 100 victories:

### 1. Brian Dutcher, San Diego State (111)

2. Bob Richey, Furman (106)

### 30-WIN SEASONS IN CALIFORNIA (since 2010-11)

California schools that have compiled 30 win seasons since the start of the 2010-11 campaign.

### San Diego State (3)

34-3 (2010-11)

31-5 (2013-14)

30-2 (2019-20)

Saint Mary's (1)

30-6 (2017-18)

UCLA (1)

31-5 (2016-17)

## AZTECS IN THE MOUNTAIN WEST (through games of Feb. 13)

<u>TEAM RANKINGS</u>	
Scoring Offense (No. 10)	65.2/g
Scoring Defense (No. 1)	
Scoring Margin (No. 6)	+7.4/g
Field Goal Percentage (No. 10)	
Field Goal Percentage Defense (No. 1)	381
Three-Point Field Goal Percentage (No. 9)	335
Three-Point Field Goal Percentage Defense (No. 2)	299
Free Throw Percentage (No. 8)	688
Rebounding Offense (No. 4)	35.6/g
Rebounding Defense (No. 7)	33.5/g
Rebounding Margin (No. 5)	+2.1/g
Offensive Rebounds per Game (No. 3)	9.7/g
Defensive Rebounds per Game (No. 5)	25.9/g
Assists (No. 8)	12.0/g
Assist-to-Turnover Ratio (No. 10)	0.94:1
Turnover Margin (No. 2)	+1.8/g
Steals (No. 1)	8.0/q
Blocked Shots (No. 1)	5.1/g

### **PLAYER RANKINGS**

## Matt Bradley (Guard) Free Throw Percentage (No. 5).....

Field Goal Percentage (No. 9)	455						
Scoring (No. 9)	17.43/g						
Steals (No. 11)							
3-Point Field Goals (No. 12)	1.81/a						
Defensive Rebounds (No. 15)							
Rebounding (No. 16)							
<u>Lamont Butler (Guard)</u>							
Steals (No. 2)	2.00/g						
Keshad Johnson (Forward)							

## Nathan Mensah (Forward)

Offensive Rebounds (No. 14).....

Rebounding (No. 18)...

Turn Dullium (Currel)						
Defensive Rebounds (No. 11)4.57/g						
Rebounding (No. 7)						
Offensive Rebounds (No. 6)						
Blocked Shots (No. 1)						

### Trey Pulliam (Guard)

Assist-to-Turnover Ratio (No. 8)	1.57:1
Assists (No. 9)	3.45/g
Steals (No. 15)	

### 2021-22 MW PREDICTED ORDER OF FINISH

Place	Team	Points (1st place votes)
1.	Colorado State	207 (11)
2.	San Diego State	201 (7)
3.	Nevada	189 (2)
4.	Boise State	147
5.	Utah State	127
6.	Fresno State	119
7.	UNLV	109
8.	New Mexico	79
	Wyoming	79
10.	San Jose State	40
11.	Air Force	23

- His 1.52 blocks per game for his career is the fourth highest among Aztecs who have at least 100 rejections in their career and is higher than San Diego State Hall of Fame inductee Michael Cage (1.05).
- Had at least one block (50 total) in 24 straight games, snapped at Colorado State (2/4), & has at least one block in 30 of his last 32
  contests
- Has recorded multiple blocks in 13 of the last 18 games for a total of 42 swats in that time (2.3 blocks per contest).
- With 11 rebounds vs. Long Beach State (11/30) became the seventh player in the Dutcher/Fisher era (since the start of the 1999-00 season) to score 500 points, grab 500 rebounds and block 100 shots as an Aztec.
- Established a career-best w/ 19 points (9-of-12 FGs) vs. UC San Diego (12/22).
- In 2020-21, was one of three players in Division I to record at least 18 points, 13 rebounds and 6 blocks in a game and among them had
  the best shooting .889 (8-of-9 FGs) & free throw percentage 1.000 (2-of-2).
- In his career when he grabs double digit boards, the Aztecs are 12-0.

### Junior Forward Keshad Johnson

Overall: 7.0 points, 5.0 rebounds, 1.1 assists, 52.8 FG%

- Mountain West Player of the Week (Jan. 3)
- In his last 6 games, is averaging 8.7 pts on 21-of-37 FG (.568) with 5.5 rebounds, 1.2 steals, 1.2 assists & 0.5 blocks.
- In 12 home games in 2021-22, he averages 7.6 pts, 4.8 rebs., 1.8 assists, 0.8 steals & 0.8 blocks.
- In home conference games this season (5-1), averages 7.7 points, 5.7 rebounds & 1.3 assists.
- In 18 games as a freshman, played double digit minutes three times. In the last two seasons (45 games), has done it 40 times, including
  in 35 of the last 37 games.
- In his career, when he has at least 4 rebounds in a game the Aztecs are 22-5, and he averages 6.6 points, 6.2 rebounds and 1.1 assists
  in those games.
- When he grabs multiple offensive boards in a game, including the Aztecs 79-49 win over No. 20 Colorado State (1/8), he averages 5.8
  points, 5.9 rebounds, and SDSU is 14-5 in those games.
- Leads the team in dunks (22), including a single-game team high 4 vs. Long Beach State (11/30).
- Recorded the second double double of the season & his career with 14 pts & 10 rebs. vs. New Mexico (1/31).
- Has broken into the starting lineup this year with an opening tip nod in each of the team's first 21 contests.
- Has played in 37 consecutive games, the longest streak of his collegiate career.

### Senior Guard Adam Seiko

.800

..... 1.38/q

Overall: 4.9 points, 1.9 rebounds, 0.9 assists, 0.6 steals, 39.2 FG%

- Made 10 consecutive 3-pointers from the Cal State Fullerton game to the UC San Diego contest. In available information he is the only
  player to reach double digits consecutive made 3-pointers this year and the first to do so since Kyle Guy (Virginia) made 11 in a row in
  the 2018-19 season.
- 83-of-108 career buckets (76.9 percent) have been from distance and 226-of-277 shots (81.6 percent) have come from beyond the three-point line.
- Entering 2021-22 has averaged 1.5:1 assist-to-turnover ratio and 1.4 turnovers per 40 minutes played.
- In 5 games competing for the Ugandan National Team in AfroBasket 2021, averaged 13.0 points (.488 FG%, .469 3FG% & 1.000 FT%), 3.4 rebounds, 2.5 assists & 1.2 steals.
- His 4-of-4 shooting from beyond the arc vs. Saint Mary's (12/17) marks the ninth time in the Dutcher/Fisher era that an SDSU player has been perfect from three-point range, minimum four attempts, in a game.
- San Diego State is 39-12 (.766) in games in which Seiko has at least one 3-pointer and is 37-7 (.841) when he shoots at least 50.0 percent from the field.
- Has 21 career games with multiple 3-pointers & the Aztecs are 17-4 in those games and have won 7 of the last 8.
- Has committed one or fewer turnovers in 93-of-106 (87.7 percent) career games and he has two or fewer turnovers in 104-of-106 career games.
- Missed two games (vs. Southern California & Long Beach State) due to a leg injury. It was the first time in his 97-game career that he has
  missed consecutive games.

### TIMES & BROADCAST PARTNERS REVEALED FOR WYOMING & FRESNO STATE GAMES

San Diego State's home game against Fresno State, scheduled for Thursday, March 3, will tip at 8 p.m. PT and the contest will be shown on CBS Sports Network, the Mountain West Conference announced Wednesday. In addition, the team's game at Wyoming on Feb. 28 will also be broadcast on CBS Sports Network and will tip at 7 p.m. MT.

The games were announced on Jan. 31, but start time and television plans for the contests were not available prior to today. The Fresno State game was originally scheduled for Jan. 5, and the Wyoming game on Jan. 12, but were postponed due to COVID-19-related concerns within each program.

The Aztecs improved to 12-5 and 4-2 in Mountain West Conference play with a 72-47 victory over New Mexico Monday night at Viejas Arena. Junior forward Keshad Johnson had a 14-point, 10 rebound double double for the Aztecs, who became the first team in the last 42 seasons to defeat the Lobos by 20 or more points in three consecutive games.

### MATT BRADLEY NAMED MOUNTAIN WEST PLAYER OF THE WEEK

**SAN DIEGO** — San Diego State guard Matt Bradley has been named the Mountain West Player of the Week for the week ending on Jan. 9. The announcement was made from the league office in Colorado Springs, Colo., on Monday morning.

In dismantling the previously unbeaten and 20th-ranked Colorado State Rams, 79-49, Bradley scored a game and season-high 26 points, pulled down seven rebounds and had a pair of steals in 31:47 of court action.

The San Bernardino, Calif., native was 10-of-17 (.588) from the field, including 4-of-6 (.667) from the bonus distance, and 2-of-2 from the line. His 10 field goals and four 3-pointers are season-bests, and his two steals matched his season best. His 26 points were just three off his career high. Bradley scored in double figures for the seventh straight game and the 11th time this season.

The senior guard's first two points came on a pair of free throws just over two minutes into the game, but he then missed three of his first four field goal attempts, including a 3-pointer. He made his second bucket, a layup with 6:34 to play before intermission to give SDSU a 24-22 lead, and over his succeeding 22:10 went 8-of-12 (.667) from the floor, including 4-of-5 (.800) from distance.

With less than two minutes to play in the first half, his jumper in the lane put San Diego State up 32-30, a lead that the Aztecs would never relinquish.

He missed his first field goal attempt of the second half, but on the ensuing two possessions, banged home a pair of 3-pointers to extend SDSU's lead to nine, 43-34. He scored twice more, on a pair of jumpers as the route was on.

The 30-point victory is the largest against an opponent ranked in the AP Top 25 in program history. SDSU improved to 7-3 against ranked Mountain West teams and in its last two games held its opponents, both Mountain West teams, to less than 30.0 percent shooting.

This is Bradley's first Mountain West Player of the Week honor, the third conference player of the week distinction of his collegiate career, having won two Pac-12 Player of the Week awards while he was at California, and the second for an Aztec in as many weeks.

### KESHAD JOHNSON NAMED MOUNTAIN WEST PLAYER OF THE WEEK

SAN DIEGO – San Diego State's Keshad Johnson has been named the Mountain West Conference's Player of the Week for the week ending on Jan. 2. The announcement was made from the league office in Colorado Springs, Colo., on Monday morning.

In winning its conference opener on Saturday, 62-55 over UNLV at Thomas & Mack Center in Las Vegas, he scored 10 points, grabbed 11 rebounds and had a block to help improve the Aztecs record to 9-3 on the year and 1-0 in league games.

Johnson's 11 boards led the team and are a season high, and his three offensive rebounds matches his season best. The three offensive boards, all pulled down in the first half, were turned into seven of the Aztecs 16 second chance points in the game.

Four of those 16 points were scored by the Oakland, Calif., native himself. His first two offensive rebounds led to both the Aztecs first bucket of the game, a Matt Bradley 3-pointer, and a Johnson putback with 1:01 to play in the first half to push SDSU's advantage to six points, 35-29.

The first of Johnson's 10 points came on a pair of free throws w/ 5:14 left in the first half and tied the game at 25-25. From there San Diego State trailed just once more in the game. In the contest, he shot .500 from the floor (4-of-8), knocked down 2-of-3 from the line, and committed just one turnover in 30 minutes of game action.

Johnson predominantly covered UNLV's Bryce Hamilton when he was on the floor and held the 44.0 percent shooter to just 31.5 percent and more than three points below his season average of 18.6 points per outing. For the game, the Aztecs limited the Runnin' Rebels to just 29.7 percent shooting, a season-low for UNLV which came into the game hitting 42.6 percent from the floor.

This is the first Mountain West weekly award of the season for an Aztec this season, and the first of Johnson's career.

### BRADLEY INCLUDED ON WOODEN, NAISMITH & JERRY WEST AWARD WATCH LISTS

Senior Matt Bradley has been included on three of the most prestigious watch lists in college basketball.

On Monday it was revealed that he is one of 50 players to be included on the Naismith National Player of the Year watch list.

On Tuesday he was named one of the early favorites to earn the 2022 John R. Wooden Award Men's Player of the Year and is the first Aztecs to garner the honors recognition since Malachi Flynn appeared on the national ballot in 2020.

In 2020-21, his third and final season competing for California, Bradley was 1-of-5 players in Division I to average 18.0 point per game, while shooting at least 45.5 percent from the floor, 36.4 percent from distance, a minimum of 82.1 percent from the line, and grab 4.6 rebounds per game. Except for his rebounding average, those other statistics would have all ranked the top-5 in the Mountain West last year. In addition, the San Bernardino, Calif., native, was one of 23 players in a Power-5 conference to shoot at least 45.5 percent overall and 36.4 percent from the bonus distance in 2020-21 and would have been the only player in the Mountain West to compile those stats last season.

A 2020-21 second-team All-Pac12 performer, he scored in double figures in 21 of the 22 games in which he appeared, finishing with 15+ points 15 times, and 20+ points 11 times, including a career-high 29 points vs. Colorado (2/13). His 11 20+ point games ranked No. 2 in the Pac-12 in 2020-21.

Over a three-year, 85 game career with the Bears, he scored 1,292 points and left California as the program's No. 21 career scorer. The 2021-22 Mountain West Preseason Newcomer of the Year is one of 12 players nationally to score at least 1,290 points in the last three seasons. Bradley is the only player in the Mountain West conference to be included on the watch list.

Just under two weeks ago, Bradley was included on the Naismith Memorial Basketball Hall of Fame's initial watch list for the Jerry West Shooting Guard of the Year Award, the most prestigious individual honor a collegiate shooting guard can earn.

### **AZTECS INK TWO 4-STAR PROSPECTS**

SAN DIEGO — One of the most exciting days of the year is National Signing Day and fans of San Diego State men's basketball have a lot to be excited about. The Aztecs have inked a pair of 4-start recruits in Elijah Saunders and Miles Byrd. Head men's basketball coach Brian Dutcher made the announcement on Wednesday afternoon.

Saunders is a 6-8, 220-pound forward who will graduate from Sunnyslope High School in Phoenix, Ariz., this year. He is a 4-star recruit, nationally ranked No. 115 at his position and No. 23 at power forward and No. 8 in Arizona according to 247Sports, who has a big body and is equally comfortable down on the block as well as beyond the 3-point line. Saunders can run the floor, has a quick release, and scores with his back to the basket as well as off the bounce. He has shown the ability to attack closeouts, handle the ball, & finish thru contact.

As a junior, the No. 145 ranked recruit in the nation, according to Rivals, averaged 15.7 points, 6.5 rebounds, and 2.0 assists in 22 games according to Maxpreps. Sunnyslope finished the season on an 11-game winning streak and were 21-1 overall on its way to the 2021 Arizona Interscholastic Association (AIA) Conference 6A Boys Basketball State Championship and were ranked No. 4 in the state. Saunders was named to The Arizona Republic All-Arizona team.

In 2019-20, Saunders sophomore season, Sunnyslope was 23-6, including 9-3 in 5A League action. The team finished the year ranked No.

11 in the state. In his freshman year, Saunders played at Rancho Solano Prep in Scottsdale, Ariz., and averaged 5.8 points and 3.6 rebounds.

Saunders chose San Diego State over 24 other offers, including Miami, Notre Dame, South Carolina, St. John's and Virginia, as well as Mountain West programs UNLV, New Mexico, Nevada, Fresno State and San Jose State.

Byrd is a 6-7, 185-pound shooting guard who will graduate this year from Lincoln High School in Stockton, Calif. A four-star prospect, according to 247 Sports, Byrd is nationally rated as the No. 162 recruit, the No. 20 shooting guard and No. 15 in California. The lefty is the prototypical Aztec shooting guard.

He averaged a team-leading 19.0 points, 3.5 steals and 2.2 blocks in an eight-game COVID-19 shortened 2020-21 season. His 5.7 rebounds and 3.5 assists ranked second on the squad.

In a 28-game sophomore campaign his numbers were 12.3 points, 6.4 rebounds, 2.8 assists, 2.4 steals per game. Per 32 minutes played, he averaged 17.8 points, 9.3 rebounds, 4.0 assists, and 3.2 steals. Lincoln posted a 25-4 overall record, including 10-2 in Tri-City Athletic League play and competed in the CIF-Sac Joaquin Section 2020 Division I Boys Basketball Championship. Combined he shot better than 40 percent from the floor over the last two seasons.

His father, Calvin Byrd, is a former college basketball player and coach, most recently working at The University of the Pacific in Stockton.

Byrd chose the Aztecs over ten other programs, including Washington, California, Stanford, Villanova, Saint Mary's, and Minnesota, as well as Mountain West programs Colorado State, New Mexico, and San Jose State.

### AZTECS PREDICTED TO FINISH SECOND IN PRESEASON MEDIA POLL

### AZTECS IN THE ASSOCIATION IN 2021-22

### Kawhi Leonard - Los Angeles Clippers

2011 NBA Draft - San Antonio Spurs (Round 1, Pick 15)

Games	Pts	Reb.	Ast.	FG%	3FG%	FT%	eFG%
576	19.2	6.4	2.9	49.3	38.4	85.8	54.7

NBA Champion - 2014, '19 NBA Finals MVP - 2014, '19

All-NBA First Team - 2016, '17, '21 All-NBA Second Team - 2019, '20

NBA Defensive Player of the Year - 2015, '16 NBA All-Defensive First Team - 2015, '16, '17 NBA All-Defensive Second Team - 2014, '19, '20, '21

NBA All-Star - 2016, '17, '19, '20, '21

NBA All-Star MVP - 2020 NBA Finalist - 2013, '14, '19 NBA All-Rookie First Team - 2012

### Jalen McDaniels - Charolotte Hornets

2019 NBA Draft - Charlotte Hornets (Round 2, Pick 52)

Games	Pts	Reb.	Ast.	FG%	3FG%	FT%	eFG%
102	6.8	3 6	11	47 7	35.3	70 9	54 6

### Malachi Flynn - Toronto Raptors

2020 NBA Draft - Totonto Raptors (Round 1, Pick 29)

Games	Pts	Reb.	Ast.	FG%	3FG%	FT%	eFG%
79	5.7	1.9	2.2	37.3	31.8	78.5	45.2

### <u>Jordan Schakel - Washington Wizards</u>

2021 NBA Draft - Washington Wizards (Free Agent Signing)

Games	Pts	Reb.	Ast.	FG%	3FG%	FT%	eFG%
2	0.0	1.5	0.0	0.00	0.00	-	0.00

### 300 WINS IN VIEJAS

With its win against UNLY on Monday, San Diego State won its 300th game in Viejas Arena. Since Viejas Arena opened on Nov. 17, 1997, San Diego State is 300-88 (.773) on its home floor.

First Game	Nov. 17, 1997 vs. Brigham Young Brigham Young 73, San Diego State 59
First Win	Nov. 26, 1997 vs. Southwest Texas
	San Diego State 79, Southwest Texas 57
100th Victory	Dec. 17, 2007 vs. Navy
	San Diego State 86, Navy 76
200th Victory	Dec. 14, 2014 vs. San Diego
	San Diego State 57, San Diego 48
300th Victory	Jan. 24, 2022 vs. UNLV
	San Diego State 80, UNLV 55

## AZTECS NATIONALLY IN 2021-22 (through games of Feb. 13)

### **TEAM RANKINGS**

Scoring Defense (No. 4)	57.8/a
Field Goal Percentage Defense (No. 12)	
Blocked Shots per Game (No. 21)	
3-Point Field Goals Percentage Defense (No. 36)	
Blocks (No. 46)	
Fewest Turnovers (No. 51)	268
Steals per Game (No. 57)	8.0
W/L Percentage (No. 57)	
Fewest Fouls (No. 61)	
Turnovers Forced (No. 75)	
Turnover Margin (No. 79)	
Scoring Margin (No. 80)	

### **PLAYER RANKINGS**

### Matt Bradley (Guard)

B00
.76
455
366
. 95
126
277
4.4
2.0
֡

### **Keshad Johnson (Forward)**

Double Doubles (No. 319) .....

Total Steals (No. 280).

### Nathan Mensah (Forward)

Blocked Shots per Game (No. 38)	2.2
Blocked Shots (No. 45)	
Rebounds per Game (No. 191)	
Offensive Rebounds per Game (No.198)	2.2
Defensive Rebounds per Game (No. 282)	4.6
Rebounds (No. 328)	

### Trey Pulliam (Guard)

Assist-to-Turnover Ratio (No. 2	18)1.57:1
Assists per Game (No. 235)	3.5
	69

### 2020-21 MW PRESEASON AWARDS

### **Preseason All-Conference Team**

David Roddy, Jr., F, Colorado State Isaiah Stevens, Jr., G, Colorado State Orlando Robinson, Jr., F, Fresno State Grant Sherfield, Jr., g, Nevada Bryce Hamilton, Sr., G, UNLV

### Preseason Player of the Year

Grant Sherfield, Jr., g, Nevada

Preseason Newcomer of the Year Matt Bradley, Sr., G, San Diego State

Preseason Freshman of the Year

Keshon Gilbert, G, UNLV

- San Diego State has won a Mountain West-record 14 titles in men's basketball (eight regular season & six tournament), six more than any
  other Mountain West program, and despite that winning both the regular season and tournament crowns last season, has been predicted
  to finish in second by a poll of the media that regularly cover the conference.
- SDSU has been predicted to finish either first or second in the Mountain West media's preseason poll in each of the last eight years. It is also
  the 13th time in the last 17 years that San Diego State has been picked first or second in the Mountain West's preseason poll. The Aztecs
  have garnered at least one first-place vote in the preseason poll in seven of the last eight years.
- Complete Mountain West media preseason predicted order of finish is located in the column on page 6.

### **MOUNTAIN WEST OPENERS**

Facing its 2021-22 Mountain West Conference opener in Las Vegas two Saturdays ago, here is some San Diego State Mountain West opener info:

- In its 23 openers to Mountain West play, the Aztecs have a 15-8 record.
- San Diego State is 8-3 when its league opener is on the road.
- San Diego State head coach Brian Dutcher is 2-3 in league openers, with four of those five games being played on the road.
- San Diego State and UNLV have played twice in a league opener, in 2011-12 in Viejas Arena and this season at the Thomas & Mack Center with both games resulting in an Aztecs victory.

### **MOUNTAIN WEST HOME OPENERS**

With its 2021-22 Mountain West Conference home opening win on Saturday, here is some San Diego State Mountain West home opener info:

- In its 23 home openers to Mountain West play, the Aztecs have a 17-6 record.
- San Diego State is 12-1 in its first Mountain West home game when that game is not its first league game in a season.
- San Diego State head coach Brian Dutcher is 4-1 in league home openers, with his only loss being a 67-70 defeat to Colorado State on Jan. 2, 2021.
- San Diego State and Colorado State have played five times in the Aztecs league home opener and SDSU is 4-1 in those games, 81-69 on
  Jan. 19, 2002, 83-75 on Jan. 4, 2006, 79-72 in overtime on Jan. 12, 2013, 67-70 on Jan. 2, 2021 and Saturday's 79-49 destruction of
  No. 20 Colorado State.

### WHAT HAPPENS IN LAS VEGAS...IS USUALLY GOOD FOR SAN DIEGO STATE

- With its 62-55 win at UNLV (1/1), San Diego State has a 39-37 lead in the all-time series with the Runnin' Rebels. At one time, the Aztecs
  trailed 26-6 in the series, but is 33-11 in the last 44 meetings between the teams.
- Since the start of the 2008-09 campaign, San Diego State has 36 victories at Thomas & Mack Center. That is the most victories by any
  school in the nation in any venue in which they have not played a home game during that span. In second place is Villanova in Madison
  Square Garden with 31 victories.
- San Diego State is 12-1 in its last 13 games at UNLV (games played at Thomas & Mack Center).
- San Diego State is 18-2 in the last 20 games played between the Aztecs and Rebels.
- Brian Dutcher has been on the sidelines for 35 of San Diego State's 39 victories in the series. While Dutcher has been on the Aztec sidelines
  for the 35 series wins, the victories have come against 10 different UNLY head coaches (Bill Bayno, Max Good, Charlie Spoonhour, Jay
  Spoonhour, Lon Kruger, Dave Rice, Todd Simon, Marvin Menzies, T.J. Otzelberger and Kevin Kruger)

### **UTAH FRIENDLY**

Since the start of the 2013-14 season, San Diego State 20-9 against the four schools it has played from the state of Utah, and 17-7 in regular season meetings with those four schools. In that time frame:

- SDSU is 14-6 against Utah State
- SDSU is 3-2 against BYU
- SDSU is 2-1 against Utah
- SDSU is 1-0 against Southern Utah

### **ROAD (AND NEUTRAL) WARRIORS**

With San Diego State playing its tenth road/neutral contest of the season, at Fresno State on Feb. 19 here are some road and neutral site facts about SDSU:

- Since the start of the 2009-10 season, San Diego State's 90-56 (.616) record in road games is the ninth best in the nation.
- Since the start of the 2009-10 season, San Diego State's 143-82 (.636) record in road/neutral games is the ninth best in the nation.
- Since the start of the 2009-10 season, San Diego State's 63-42 (.600) in road games against the Mountain West, which leads the conference
- In 2019-20, the Aztecs' 16 road/neutral road wins were the most in the nation.

### 2021-22 SAN DIEGO STATE ALPHABETICAL ROSTER

Most R	Recent Division I Sec	Ison								
No.	Name	Pos.	Ht.	Wt.	Yr.	Exp.	PPG	RPG	APG	Hometown (High School/Previous School)
14	Cade Alger	F	6-9	190	So.	SQ	1.6	0.3	0.0	Ripon, Calif. (Ripon Christian High/Seattle University)
33	Aguek Arop	F	6-6	220	Sr.	3L	4.2	2.3	0.7	Omaha, Neb. (Omaha South High)
20	Chad Baker-Mazara	^ G	6-7	190	So.	TR	9.5	2.9	1.1	Santo Domingo, Dominican Republic (SPIRE Academy (Ohio)/Duquesne)
21	Jared Barnett	G	6-1	145	Jr.	SQ	0.5	0.3	0.5	Los Angeles, Calif. (Westchester High)
3	Matt Bradley^	G	6-4	220	Sr.	TR	18.0	4.6	1.7	San Bernardino, Calif. (Wasatch (Utah) Academy/California)
42	Triston Broughton	G	6-4	190	So.	SQ	0.0	0.0	0.0	Ladera Ranch, Calif. (Tesoro High)
24	Tyler Broughton	G	6-4	190	So.	SQ	0.0	0.0	0.3	Ladera Ranch, Calif. (Tesoro High)
5	Lamont Butler	G	6-0	200	So.	1L	4.3	1.7	1.5	Moreno Valley, Calif. (Riverside Poly High)
22	Tahirou Diabate^	F	6-9	225	*Sr.	TR	9.6	5.1	0.4	Bamako, Mali (Teikyo Nagaoka High (Niigate, Japan)/Portland)
10	Keith Dinwiddie Jr.	G	6-0	185	So.	SQ	5.1	0.3	0.4	Los Angeles, Calif. (Fairfax Senior High)
11_	Demarshay Johnson J	r. G	6-10	210	Fr.	HS				Richmond, Calif. (Salesian College Prep)
0	Keshad Johnson	F	6-7	210	Jr.	2L	4.0	2.8	0.5	Oakland, Calif. (San Leandro High)
13	Jaedon LeDee^+	F	6-9	240	Sr.	TR	5.8	3.9	0.3	Houston, Texas (The Kindaid School/TCU)
31	Nathan Mensah	F	6-10	230	Sr.	3L	8.1	5.9	0.5	Labadi, Accra, Ghana (Findlay Prep (Nev.))
4	Trey Pulliam	G	6-3	180	*Sr.	2L	7.3	2.4	2.7	Bryan, Texas (Consolidated High/Navarro College)
2	Adam Seiko	G	6-3	210	Sr.	3L	4.2	1.3	0.8	Boston, Mass. (Sierra Canyon High (Calif.))
23	Joshua Tomaić	F	6-9	230	*Sr.	1L	4.6	3.3	0.6	Lanzarote, Spain (Canarias Academy/University of Maryland)
25	Max Wilson	G	6-5	190	Fr.	HS				Vienna, Va. (Oakton High)

<sup>^ -</sup> Stats from the final full season at his previous Division I institution. \* - utilizing the extra ye

### 2021-22 SAN DIEGO STATE NUMERICAL ROSTER

Most Recent Division I Season											
No.	Name	Pos.	Ht.	Wt.	Yr.	Exp.	PPG	RPG	APG	Hometown (High School/Previous School)	
0	Keshad Johnson	F	6-7	210	Jr.	2L	4.0	2.8	0.5	Oakland, Calif. (San Leandro High)	
2	Adam Seiko	G	6-3	210	Sr.	3L	4.2	1.3	0.8	Boston, Mass. (Sierra Canyon High (Calif.))	
3	Matt Bradley^	G	6-4	220	Sr.	TR	18.0	4.6	1.7	San Bernardino, Calif. (Wasatch (Utah) Academy/California)	
4	Trey Pulliam	G	6-3	180	*Sr.	2L	7.3	2.4	2.7	Byron, Texas (Consolidated High/Navarro College)	
5	Lamont Butler	G	6-0	200	So.	1L	4.3	1.7	1.5	Moreno Valley, Calif. (Riverside Poly High)	
10	Keith Dinwiddie	G	6-0	185	So.	SQ	5.1	0.3	0.4	Los Angeles, Calif. (Fairfax Senior High)	
11	Demarshay Johnson J	r. G	6-10	210	Fr.	HS				Richmond, Calif. (Salesian College Prep)	
13	Jaedon LeDee^+	F	6-9	240	Sr.	TR	5.8	3.9	0.3	Houston, Texas (The Kindaid School/TCU)	
14	Cade Alger	F	6-9	190	So.	SQ	1.6	0.3	0.0	Ripon, Calif. (Ripon Christian High/Seattle University)	
20	Chad Baker-Mazara	\ G	6-7	190	So.	TR	9.5	2.9	1.1	Santo Domingo, Dominican Republic (SPIRE Academy (Ohio)/Duquesne)	
21	Jared Barnett	G	6-1	145	Jr.	SQ	0.5	0.3	0.5	Los Angeles, Calif. (Westchester High)	
22	Tahirou Diabate^	F	6-9	225	*Sr.	TR	9.6	5.1	0.4	Bamako, Mali (Teikyo Nagaoka High (Niigate, Japan)/Portland)	
23	Joshua Tomaić	F	6-9	230	*Sr.	1L	4.6	3.3	0.6	Lanzarote, Spain (Canarias Academy/University of Maryland)	
24	Tyler Broughton	G	6-4	190	So.	SQ	0.0	0.0	0.3	Ladera Ranch, Calif. (Tesoro High)	
25	Max Wilson	G	6-5	190	Fr.	HS				Vienna, Va. (Oakton High)	
31	Nathan Mensah	F	6-10	230	Sr.	3L	8.1	5.9	0.5	Labadi, Accra, Ghana (Findlay Prep (Nev.))	
33	Aguek Arop	F	6-6	220	Sr.	3L	4.2	2.3	0.7	Omaha, Neb. (Omaha South High)	
42	Triston Broughton	G	6-4	190	So.	SQ	0.0	0.0	0.0	Ladera Ranch, Calif. (Tesoro High)	

<sup>^ -</sup> Stats from the final full season at his previous Division I institution. \* - utilizing the extra year of eligibility offered by the NCAA due to COVID-19. + - Will sit out the 2021-22 season due to NCAA transfer rules

Head Coach:

Brian Dutcher (Minnesota, 1982), Fifth Season (23rd Season Overall at SDSU)

Assistant Coaches:

David Velasquez (San Diego State, 2007), Ninth Season (20th Season Overall at SDSU)

David Velasquez (San Diego State, 2007), Ninth Season (20th Season Overall at SDS) Chris Acker (Chaminade, 2004), Third Season (Third Season Overall at SDSU)

JayDee Luster (Wyoming, 2011) First Season (First Season Overall at SDSU)
Mark Fisher (Michigan, 2001), Ninth Season (20th Season Overall at SDSU)
Matt Soria (San Diego State, 2002), 15th Season (22nd Season Overall at SDSU)
JD Pollock (Kennesaw State, 2009), Fifth Season (Fifth Season Overall at SDSU)

Michael Sohikish (San Diego State, 2019) Second Season (Sixth Season Overall at SDSU)

Assistant A.D. - Director of Operations: Director of Player Development: Graduate Assistant:

## **PRONOUNCIATIONS**


**Assistant to the Head Coach:** 

**Keshad** Johnson Nathan **Mensah** Cade Alger Triston & Tyler Broughton Adam **Seiko** AL-jer (like Alger Hiss) BROUGHT-in KEY-shawd MENSE-ah SAY-coe Aguek Arop Tahirou Diabate **Trey Pulliam** Jaedon LeDee Joshua Tomaić uh-GWUK uh-ROPE Tah-HERO DEE-uh-BOT-aye JAY-den tray pull-EE-um toe-MY-itch

<sup>\* -</sup> utilizing the extra year of eligibility offered by the NCAA due to COVID-19. + - Will sit out the 2021-22 season due to NCAA transfer rules

# SDSU BROADCAST ROSTER

Utah State vs. San Diego State | Steve Fisher Court at Viejas Arena | San Diego, Calif. | Feb. 15, 2022



# 0 <u>Keshad Johnson</u>

Forward 6-7, 210, Junior - 2L Oakland, Calif. San Leandro High

PPG: **7.0** RPG: **5.0** APG: **1.1** FG%: **52.8** 3FG: **5.0** FT%: **59.6** 



# Z Adam Seiko

Guard 6-3, 210, Senior - 3L Boston, Mass. Sierra Canyon High (Calif.)

PPG: **4.9** RPG: **1.9** APG: **0.9** FG%: **39.2** 3FG%: **38.6** FT%: **66.7** 



# 3 <u>Matt Bradley</u>

Guard 6-4, 220, Senior - TR San Bernardino, Calif. Wasatch Academy/California

PPG: 17.4 RPG: 5.2 APG: 2.4 FG%: 45.5 3FG%: 40.4 FT%: 80.0



# 4 <u>Trey Pulliam</u>

Guard
6-3, 180, Senior - 2L
Bryan, Texas
Consolidated High/Navarro College
PPG: 8.3 RPG: 2.8 APG: 3.5
FG%: 38.0 3FG%: 32.5 FT%: 69.6



# 5 Lamont Butler

Guard 6-2, 200, Sophomore - 1L Moreno Valley, Calif. Riverside Poly High

PPG: **8.4** RPG: **2.2** APG: **2.4** FG%: **39.3** 3FG%: **35.7** FT%: **76.7** 



# 10 Keith Dinwiddie Jr.

Guard 6-0, 185, Sophomore - SQ Los Angeles, Calif. Fairfax Senior High

PPG: **2.8** RPG: **0.9** APG: **0.4** FG%: **28.6** 3FG%: **27.0** FT%: **75.0** 



# 11 <u>Demarshay Johnson Jr.</u>

Forward 6-9, 210, Freshman - HS Richmond, Calif. Salesian College Prep

PPG: - RPG: - APG: FG%: - 3FG%: - FT%:



# 14 Cade Alaer

Forward 6-9, 190, Sophomore - SQ Ripon, Calif. Ripon Christian High/Seattle U

PPG: **0.3** RPG: **0.2** APG: **0.0** FG%: **16.7** 3FG%: **00.0** FT%: -



# 20 Chad Baker-Mazara

Forward
6-7, 190, Sophomore - TR
Santo Domingo, Dominican Republic
SPIRE Academy/Duquesne

PPG: **5.5** RPG: **1.7** APG: **0.5** FG%: **39.6** 3FG%: **35.1** FT%: **85.7** 



# 21 <u>Jared Barnett</u>

Guard 6-1, 165, Junior - SQ Los Angeles, Calif. Westchester High

PPG: **0.6** RPG: **0.3** APG: **0.1** FG%: **50.0** 3FG%: - FT%: -



# 22 Tahirou Diabate

Forward 6-9, 225, Senior - TR Bamako, Mali Teikyo Nagaoka High/Portland

PPG: **2.6** RPG: **2.6** APG: **0.1** FG%: **41.0** 3FG%: **0.0** FT%: **64.3** 



# 23 Joshua Tomaić

Forward 6-9, 230, Senior - 1L Lanzarote, Canary Islands, Spain Canarias Academy/Maryland

PPG: **3.0** RPG: **2.1** APG: **0.5** FG%: **42.6** 3FG%: **30.0** FT%: **70.0** 



# 31 Nathan Mensah

Forward 6-10, 230, Senior - 3L Labadi, Accra, Ghana Findley Prep (Nev.)

PPG: **7.5** RPG: **6.8** APG: **0.7** FG%: **47.4** 3FG%: **33.3** FT%: **54.5** 



# 33 Aquek Arop

Forward 6-6, 220, Senior - 3L Omaha, Neb. Omaha South High

PPG: **3.5** RPG: **3.6** APG: **0.5** FG%: **46.7** 3FG%: **28.6** FT%: **42.1** 



**Head Coach** 

## **Brian Dutcher**

5th season (111-37, 60-21 MW)
Honors
USA Today National Coach of the Year
2x NABC Divison I District 17 Coach of the Year
USBWA District IX Coach of the Year
2x MW Coach of the Year
Naismith Coach of the Year Finalist



Assistant Coach

Dave Velasquez

9th season (216-76, 114-38 MW)

Defensive emphasis

20th season overall at SDSU

In 2002-03 was a student manager, then head manager, walk-on, scholarship athlete, director of player development and now AC



Assistant Coach

Chris Acker

3rd season (68-13, 38-7 MW)
Offensive emphasis

7th season as a Division 1 AC In 6 seasons as HC at Citrus College (92-9), and the Citrus to a California state title in



Assistant Coach

JayDee Luster
1st season (15-6, 7-3 MW)

Recruiting emphasis
6th season as a Division I AC



## **BRIAN DUTCHER**

Head Coach
Fifth Season ● 23rd Season Overall at SDSU ● Minnesota, 1982

Brian Dutcher enters his fifth season as San Diego State head coach after four years in which he led the Aztecs to four Mountain West title games, its conference-record 11th, 12th, 13th and 14th Mountain West crowns and two NCAA tournament bids. He is the only coach in the 100-year history of San Diego State men's basketball to win at least 20 games in each of his first four seasons at the helm of the program.

In the COVID-affected season of 2020-21, the Aztecs were once again the cream of the Mountain West crop posting a 23-5 record, including a 14-3 mark in league play. San Diego State won the league's regular season and tournament crowns to earn an automatic bid to the NCAA tournament, where it was a 6-seed. For the second straight year, Dutcher was named Coach of the Year of both the Mountain West and NABC Division I District 17.

The Aztecs opened the season with a win over No. 22 UCLA and just over two weeks later won at No. 23 Arizona State. The team reached the Mountain West title game for the fourth straight season and earned a measure of revenge in the championship game, defeating Utah State, 68-57, the team that had knocked them off in the previous two league title games.

In 2019-20 his squad ripped off a program-record 26 straight wins to open the season and peaked, for eight weeks, at a No. 4 ranking in both the Associated Press and USA Today Coaches top-25 polls, before finishing the regular season at No. 6. The Aztecs went 30-2 on the year, including 17-1 in Mountain West play and Dutcher earned USA Today National Coach of the Year, Mountain West Coach of the Year (in both the coaches and media polls), National Association of Basketball Coaches (NABC) Division I District 17 Coach of the Year and United States Basketball Writers Association (USBWA) District IX Coach of the Year. In addition, he was one of five finalists for the 2020 Werner Ladder Naismith Men's College Coach of the Year Award.

In program history, his team's 30 wins in 2019-20 are the third most in a season and its two defeats are the fewest. SDSU's 17 wins in conference play are the most in program history, and its one loss is the fewest in the Aztecs' Division I era and equals the fewest since 1926-27, when it moved from junior college competition to the National Association of Intercollegiate Athletics (NAIA). San Diego State opened the 2019-20 league slate with a 15-game winning streak which set a new Mountain West record.

Led by junior guard and consensus All-American Malachi Flynn, the team won the Continental Tires Las Vegas Invitational with a blow out victory over Creighton and a 16-point comeback win against lowa in the championship game. A month later, the Aztecs handed Utah a 28-point drubbing in the Basketball Hall of Fame Classic three days after the Utes defeated then No. 6 Kentucky.

In addition to Flynn, forwards Matt Mitchell and Yanni Wetzell and guard KJ Feagin, were recognized by the MW in its postseason awards as well as numerous national outlets.

With the expected return for the postseason of forward Nathan Mensah, who had been sidelined for the final 19 games of the year, San Diego State was poised for a deep run in the NCAA Tournament. The Aztecs were projected to be either a No. 1 or No. 2 seed and some felt were a Final Four team, but the coronavirus pandemic put an end to the postseason and fans were left to wonder what could have been.

In 2017-18, his inaugural season as Aztecs head coach, Dutcher was the only Division I head coach to guide his team to the NCAA Tournament after going 22-10 in the regular season, including winning the 2018 Mountain West Tournament championship.

Dutcher, who took the helm of the program following Steve Fisher's retirement announcement on April 11, 2017, was on The Mesa for all 18 of Fisher's seasons. He held the title of associate head coach/head coach in waiting for the six years prior to his ascension to the top job and is the 15th head coach in the program's history.

Over the course of his 21 years at San Diego State, Dutcher has helped the Aztecs reach the postseason 14 times, including nine trips to the NCAA tournament, win a conference-best 12 Mountain West titles and record 15 seasons of at least 20 victories

Since 2008-09, Dutcher and SDSU twice advanced to the NCAA Sweet 16 (2011, 2014) and NIT semifinal round (2009, 2016), won at least 25 games eight times and captured nine MW championships (six regular season, three tournament).

Dutcher arrived at San Diego State shortly after Fisher was hired on March 26, 1999. In his first year in "America's Finest City," the Aztecs won only five games, but improved upon their win total from the season before. After that, San Diego State posted a 14-14 record in 2000-01, before winning the 2002 MW Championship, earning an NCAA tournament bid, and finishing with a 21-12 record. The 2002-03 campaign saw SDSU receive an NIT invitation, which culminated in the program's first Division I postseason victory.

After helping attract the program's first McDonald's All-American to the 2002-03 squad, Dutcher assisted in securing the signatures of future starters and all-league performers Brandon Heath and Marcus Slaughter. The duo started their first two seasons on The Mesa, leading to the 2005-06 campaign that produced the school's first MW regular-season and tournament title sweep.

The Aztecs advanced to the NCAA tournament and ultimately won a then-school-record 24 games. That appearance led to a string of 10 consecutive postseason berths.

From the 2006-07 campaign through 2008-09, San Diego State registered 20 or more wins and went to three straight NITs. In 2009, the Aztecs advanced to the NIT semifinals and broke the previous school record with 26 victories. That run to the 2009 NIT semifinals was a springboard to the most successful run in SDSU basketball history. Led by future NBA first-round draft pick and two-time NBA champion Kawhi Leonard, the 2009-10 Aztecs won the MW Championship, advanced to the NCAA tournament and fell four points shy of moving on to the second round before finishing with a 25-9 record.

The NCAA experience from the 2009-10 squad proved fruitful in 2010-11, when it returned all five starters, including Leonard, and freshman Jamaal Franklin, who would turn out to be a future MW Player of the Year and NBA draft selection. With Dutcher on staff, SDSU won its first 20 games of the year, shared the MW regular-season title,

and captured the MW tournament crown. The Aztecs moved on to the NCAA tournament as a No. 2 seed and won the program's first Division I NCAA tournament game. San Diego State, which was ranked as high as No. 4 and received first-place votes at one point in the season, advanced to the Sweet 16 and fell to the eventual national champion, finishing with a school-record 34 wins, a mark that still stands today. The Aztecs' also found themselves in the final top-25 polls, ranking sixth in the AP and 11th in the USA Today Coaches Poll. Five months after SDSU's record-setting 2010-11 campaian. the University elevated Dutcher to associate head coach/head coach in waiting.

In his first season with his new title, Dutcher and the Aztecs advanced to the 2012 NCAA fournament as an at-large team and recorded 26 wins. The next season, San Diego State was again an at-large selection to the NCAA tournament, moved on to the round of 32 for the second time in three years and finished with 23 victories.

Another NCAA Sweet 16 run was in the cards in Dutcher's third season as the head coach in waiting. The Aztecs opened the campaign by winning 21 of their first 22 games, including 20 in a row at one point, and were led by seniors Xavier Thames, who would become an NBA draft pick, and Josh Davis. SDSU won the program's second outright Mountain West regular-season title and later swept through two games in Spokane, Washington, to secure its second Sweet 16 appearance in four seasons. San Diego State compiled 31 wins and finished the season ranked 13th in the AP and 12th in the Coaches after rising to as high as fifth nationally in both polls.

The 2014-15 campaign saw the Aztecs spend their fifth straight season in the top 25. In the process of winning 27 games, San Diego State grabbed its second straight MW regular-season crown and earned an at-large invitation to the NCAA tournament where they defeated St. John's in the round of 64. One season later, the Aztecs found themselves in the NIT after winning the MW by three games with a 16-2 record. Nevertheless, San Diego State won three games and qualified for the NIT national semifinals, eventually logging 28 victories.

SDSU completed the 2016-17 slate with a 19-14 record despite experiencing a rash of injuries. The 2016 Hawaiian Airlines Diamond Head Classic champions entered 2017-18 as one of 12 teams to have won at least 19 games in 12 consecutive seasons, which was a sign of things to come in Dutcher's first year.

Dutcher's first roster as head coach featured a pair of seniors that had won multiple Mountain West titles and owned NCAA tournament experience in Trey Kell and Malik Pope.

Prior to coming to SDSU, Dutcher spent 10 seasons on Steve Fisher's bench at Michigan, where the program reached the postseason each year and participated in the NCAA Tournament eight times, including three trips to the Final Four and the championship game including a national championship in 1989.

## Brian Dutcher Year-By-Year (Division I Only)

32-Season Career Totals

		Ove	rall	Conte	erence	
Year	School (Position)	W-L	Pct.	W-L	Pct.	Postseason/Championships
10 Seasor	ns at Michigan (AC)	233-98	.704	111-67	.624	8 NCAAs, 10 Postseason Appearances, NCAA Champion (1989), NCAA Runner Un (1992-93)

						1, , , , ,
		Ove	rall	Confe	rence	
Year	School (Position)	W-L	Pct.	W-L	Pct.	Postseason/Championships
1999-00	SDSU (Asst. HC)	5-23	.179	0-14	.000	
2000-01	SDSU (Asst. HC)	14-14	.500	4-10	.286	
2001-02	SDSU (Asst. HC)	21-12	.636	7-7	.500	NCAA 1st round; MW Tournament
2002-03	SDSU (Asst. HC)	16-14	.533	6-8	.429	NIT second round
2003-04	SDSU (Asst. HC)	14-16	.467	5-9	.357	
2004-05	SDSU (Asst. HC)	11-18	.379	4-10	.286	
2005-06	SDSU (Asst. HC)	24-9	.727	13-3	.813	NCAA 1st Round; MW RS, Tournament
2006-07	SDSU (Asst. HC)	22-11	.667	10-6	.625	NIT 2nd Round
2007-08	SDSU (Asst. HC)	20-13	.606	9-7	.563	NIT 1st Round
2008-09	SDSU (Asst. HC)	26-10	.722	11-5	.688	NIT Semifinals
2009-10	SDSU (Asst. HC)	25-9	.735	11-5	.688	NCAA 1st Round; MW Tournament
2010-11	SDSU (Asst. HC)	34-3	.919	14-2	.875	NCAA Sweet 16; MW RS, Tournament
2011-12	SDSU (HCIW)	26-8	.765	10-4	.714	NCAA 2nd Round; MW RS
2012-13	SDSU (HCIW)	23-11	.676	9-7	.563	NCAA 3rd Round
2013-14	SDSU (HCIW)	31-5	.861	16-2	.889	NCAA Sweet 16; MW RS
2014-15	SDSU (HCIW)	27-9	.750	14-4	.778	NCAA 3rd Round; MW Co-RS
2015-16	SDSU (HCIW)	28-10	.737	16-2	.889	NIT Semifinals; MW RS
2016-17	SDSU (HCIW)	19-14	.576	9-9	.500	
2017-18	SDSU (HC)	22-11	.667	11-7	.611	NCAA 1st Round; MW Tournament
2018-19	SDSU (HC)	21-13	.617	11-7	.611	
2019-20	SDSU (HC)	30-2	.966	17-1	.944	MW Regular Season (postseason canceled)
2020-21	SDSU (HC)	23-5	.821	14-3	.824	NCAA 1st Round, MW RS & Tournament
2021-22	SDSU (HC)	15-6	.714	7-3	.700	
4+ Seasons	as HC	111-37	.750	60-21	.741	
22 Season at SDSU		498-246	.669	228-135	.628	10 NCAAs, 15 Postseason Appearances
		Overall		Confe		
		W-L	Pct.	W-L	Pct.	Postseason

339-202 .627

18 NCAAs, 25 Postseason Appearances

Points

Season 14 vs. New Mexico (1/31/22) Career 15 vs. Wyoming (1/30/21)

Rebounds

Season 11 at UNLV (1/1/22) Career 13 vs. San Jose State (2/8/21)

**Assists** 

Season 4 vs. UC San Diego (12/22/21) Career 4 vs. UC San Diego (12/22/21)

Field Goals

Season 6 vs. New Mexico (1/31/22) 6 vs. UC San Diego (12/22/21) Career 6 vs. New Mexico (1/31/22) 6 vs. UC San Diego (12/22/21)

6 vs. Wyoming (1/30/21)

Field Goals Attempted

Season 10 vs. New Mexico (1/31/22) Career 12 vs. Texas Southern (11/5/19)

**Three-Point Field Goals** 

Season 1 vs. UC San Diego (12/22/21) Career 3 vs. UC Irvine (11/27/20)

**Three-Point FG Attempted** 

Season 3 at Colorado State (2/4/22) Career 7 vs. Texas Southern (11/5/19)

Free Throws

Season 4 vs. Colorado State (1/8/22) 4 vs. UT Arlington (11/20/21) Career 4 vs. Colorado State (1/8/22) 4 vs. UT Arlington (11/20/21)

**Free Throws Attempted** 

Season 6 vs. Colorado State (1/8/22) Career 6 vs. Colorado State (1/8/22)

Steals

Season 3 at Colorado State (2/4/22) Career 3 at Colorado State (2/4/22) 3 vs. Texas Southern (11/5/19)

**Blocked Shots** 

Season 3 vs. UC San Diego (12/22/21)
Career 3 vs. UC San Diego (12/22/21)

Minutes Played

Season 33:02 at San Jose State (2/9/22)
Career 33:02 at San Jose State (2/9/22)



# 0 • KESHAD JOHNSON

FORWARD • 6-7 • 210 • JUNIOR - 2L OAKLAND, CALIF. (SAN LEANDRO HIGH)

2021-22 - Mountain West Player of the Week (Jan. 3)

Rankings (through the games of Feb. 13)

- NCAA- No. 319 Double Doubles (2)
- MW No. 14 Offensive Rebounds (1.38/g), No. 18 Rebounding (5.00/g)

#### **Quick Hits**

- In 2020-21, averaged 11.8 pts., 10.7 rebs., 2.0 assists, 1.6 blocks per 40 minutes played.
- Has earned a starting role in his junior campaign.
- A tremendous leaper whose game is played above the rim.
- A four-star prospect (ESPN) and one of the top-25 high school players in the state of California in his senior season.

### **Season Highlights**

- Made the first start of his career vs. UC Riverside (11/9), his 43rd game as an Aztec.
- Grabbed a season-best 6 rebounds at Brigham Young (11/12).
- Enjoyed his best college game with 10 pts (4-of-6 FG), 2 asst, 1 steal & 1 block vs. Arizona State (11/18).
- Led the team w/7 rebs & recorded career-highs in minutes (25:10), assists (4) and free throws (4) vs. UT Arlington (11/20)
- Against Georgetown (11/25) scored 8 pts & combined w/ his 18 points in the previous two
  games, it marked the second highest three game scoring stretch of his career. (He scored 29
  points in the three games between Jan. 28-to-Feb. 8 in the 2020-21 season).
- Produced season bests w/ two steals and four field goals vs. Long Beach State (11/30).
- Equaled a season-best w/7 boards at Michigan (12/4).
- Played a career-high 30:24 vs. Saint Mary's (12/17).
- Set career-bests in FGs (6), assists (4), FTs (4) & blocks (3) vs. UC San Diego (12/22) as well as scoring a season-high 13 pts.
- Named Mountain West Player of the Week for his 10-point & 11-rebound double double at UNLY (1/1)...it is the first double double of his collegiate career.
- Reached double digit points for the third straight game, 10 pts vs. Colorado St. (1/8).
- Has his second double double in six games with 14 points & 10 rebs vs. New Mexico (1/31) where
  he set or equaled SHs w/ 14 pts, 6 FG & 10 FGA.
- Played a career-high 30:53 vs. Nevada (2/6) & picked up his second multi-block game of the season.

### Trendina

- In his last 6 games, is averaging 8.7 pts on 21-of-37 FG (.568) with 5.5 rebounds, 1.2 steals, 1.2 assists & 0.5 blocks.
- In 12 home games in 2021-22, he averages 7.6 pts, 4.8 rebs., 1.8 assists, 0.8 steals & 0.8 blocks.
- In 12 nome games in 2021-22, ne averages 7.6 pts, 4.6 rebs., 1.6 assists, 0.6 steals & 0.6 blocks.
   In home conference games this season (5-1), averages 7.7 points, 5.7 rebounds & 1.3 assists.
- Leads the team with 22 dunks including a single-game high 4 vs. Long Beach State (11/30).
- Has played in 37 consecutive games, the longest streak of his collegiate career.
- When he grabs multiple offensive boards in a game, including the Aztecs 79-49 win over No. 20 Colorado State (1/8), he averages 5.8 points, 5.9 rebounds, and SDSU is 14-5 in those games.
- 21 starts this year are the first of his college career.
- In his career, when he has at least 4 rebounds in a game the Aztecs are 22-5, and he averages 6.6
  points, 6.2 rebounds and 1.1 assists in those games.
- Has reached double figure scoring six times this year and is in the scoring column in 20 of 21 appearances overall.
- Recorded the second double double of the season & his career with 14 pts & 10 rebs. vs. New Mexico (1/31).
- Best three-game stretch of his career came from Cal State Fullerton (12/21) to Colorado State (1/8) where he averaged 11.0 points, 7.0 rebounds, 1.7 assists and 1.7 blocks and
  the Aztecs went 3-0 over those games.

	2021-	-22 (	SAMI	-BY-	GAN	NE STA	TIST	ICS				
Opponent	GS	MP	FG	3FG	FT	O-D-R	PF	TP	Α	TO	S	E
UC RIVERSIDE	*	18	2-4	0-1	0-3	2-0-2	2	4	0	2	1	(
at Brigham Young	*	19	1-4	0-1	1-2	2-4-6	1	3	0	3	0	(
ARIZONA STATE	*	23	4-6	0-2	2-2	1-2-3	3	10	2	1	1	_1
<u>ut arlington</u>	*	25	2-4	0-0	4-4	2-5-7	2	8	3	0	0	_]
vs. Georgetown	*	20	3-4	0-0	2-3	0-4-4	2	8	0	1	0	(
vs. Southern California	*	22	1-3	0-1	1-3	1-2-3	1	3	1	0	0	(
LONG BEACH STATE	*	18	4-6	0-0	0-0	0-3-3	4	8	1	1	2	(
at Michigan	*	22	2-6	0-2	12	3-4-7	0	5	0	_1_	0	_1
CAL STATE FULLERTON	*	16	1-3	0-1	0-0	0-2-2	4	2	3	2	1	_]
vs. Saint Mary's	*	30	2-3	0-0	2-3	0-2-2	0	6	0	1	2	(
UC SAN DIEGO	*	27	6-8	1-2	0-2	1-6-7	0	13	4	1	0	3
SAN DIEGO CHRISTIAN	Ca	nceled										
at UNLV	*	30	4-8	0-1	2-3	3-8-11	3	10	0	_1_	0	_1
COLORADO STATE	*	27	3-4	0-0	4-6	2-1-3	2	10	_1_	2	1	_]
at New Mexico	Po	stponed										
BOISE STATE	*	16	0-6	0-1	0-0	2-3-5	1	0	0	2	0	(
UNLV	*	21	1-2	0-0	2-2	1-6-7	0	4	1	0	2	(
at Utah State	*	21	3-5	0-1	1-2	0-2-2	0	7	0	0	0	(
NEW MEXICO	*	26	6-10	0-1	2-3	4-6-10	-1	14	2	- 1	1	(
at Colorado State	*	20	1-6	0-3	3-5	3-3-6	-1	5	-1	3	3	(
NEVADA	*	31	3-6	0-1	1-1	1-4-5	0	7	1	0	1	2
at San Jose State	*	33	4-6	0-1	0-2	1-5-6	1	8	0	2	2	1
AIR FORCE	*	30	4-4	0-0	3-4	0-4-4	2	11	3	2	0	(
UTAH STATE												
at Fresno State												
at Boise State												
SAN JOSE STATE												
at Wyoming												
FRESNO STATE												
at Nevada												

(KEY-shawd)

MISCELLANEOUS S	) (CIAI (	N DIEGO STATE	KECUKD	
2021-2 Category	2 Season Games	SDSU W/L	Career Games	SDSU W/L
Double-Figure Scoring	6	6-0	8	8-0
15-Point Games	0	0-0	1	1-0
Double-Figure Rebounding	2	2-0	4	4-0
Led SDSU in Scoring	1	1-0	1	1-0
Led SDSU in Rebounding	5	4-1	9	7-2
Led SDSU in Assists	1	1-0	1	1-0
Multiple Steals	5	4-1	8	7-1
One Turnover or Less	13	10-3	52	44-8

	Consecutive Games	Current	Lon
)	Consecutive Games Played	38	38
	Scoring A Point	7	2
	Scoring in Double Digits	1	
	One Turnover or Less	-	2
)	* Donotos an activo etroak		

IUNICUM	CADEED	STATISTICS	
IOHNSON	LAKFFR	SIAHSHUS	

JUNI	NOUN I	LAREER DI	CHICHA	1															
Year	G-GS	MinAvg.	FG-FGA	Pct.	3P-3PA	Pct.	FT-FTA	Pct.	OR	DR	Reb	Avg.	PF-D	AT	TO	BS	ST	Pts	Avg.
19-20	18-0	107-5.9	12-34	.353	4-18	.222	6-16	.375	12	18	30	1.7	12-0	4	8	1	5	34	1.9
20-21	24-0	321-13.4	33-73	.452	7-21	.333	22-40	.550	25	61	86	3.6	26-1	16	12	13	6	95	4.0
21-22	21-21	493-23.5	57-108	.528	1-20	.050	31-52	.596	29	76	105	5.0	30-0	23	26	12	17	146	7.0
TOTAL	63-21	921-14.6	102-215	.474	12-59	.203	59-108	.546	66	155	221	3.5	68-1	43	46	26	28	275	4.4

**Points** 

12 vs. Saint Mary's (12/17/21) Season 14 at Air Force (1/22/21) Career

Rebounds

7 at UNLV (1/1/22) Season Career 7 at UNLV (1/1/22)

**Assists** 

3 at UNLV (1/1/22) Season 5 vs. San Jose State (2/8/21) Career 5 at Air Force (1/22/21)

Field Goals

4 vs. UC San Diego (12/22/21) 4 vs. Saint Mary's (12/17/21) 4 vs. Cal State Fullerton (12/8/21) 5 at Air Force (1/22/21) Career

Field Goals Attempted

10 vs. UC San Diego (12/22/21) 10 vs. UC San Diego (12/22/21)

**Three-Point Field Goals** 

4 vs. Saint Mary's (12/17/21) Season Career 4 vs. Saint Mary's (12/17/21) 4 at Air Force (1/22/21) 4 vs. Colorado State (1/2/21)

Three-Point FG Attempted

6 vs. UC San Diego (12/22/21) Career 6 vs. UC San Diego (12/22/21) 6 at Air Force (1/22/21) 6 vs. Colorado State (1/2/21)

Free Throws

2 vs. Nevada (2/6/22) 2 at UNLV (1/1/22) 2 vs. UT Arlington (11/20/21) Career 6 vs. Pepperdine (12/6/20)

**Free Throws Attempted** 

4 vs. Nevada (2/6/22) Season 8 vs. Pepperdine (12/6/20) Career

Steals

2 vs. Cal State Fullerton (12/8/21) Season Career 3 vs. Jackson State (11/27/18)

**Blocked Shots** 

Season Career

1 at New Mexico (2/5/19) 1 at San Jose State (2/2/19)

Minutes Played

38:06 at UNLV (1/1/22) Season 38:06 at UNLV (1/1/22)



# 2 ● ADAM SEIKO

GUARD • 6-3 • 210 • SENIOR - 3L BOSTON, MASS. (SIERRA CANYON HIGH (CALIF.)) (SAY-coe)

### **Quick Hits**

- One of the team's top on-ball defenders.
- Can play both point and shooting guard.
- After redshirting in 2017-18, has appeared in 101-of-107 games.
- 83-of-108 career buckets (76.9 percent) have been from distance and 226-of-277 shots (81.6 percent) have come from beyond the three-point line.
- Entering 2021-22 has averaged 1.5:1 assist-to-turnover ratio and 1.48 turnovers per 40 minutes played.
- In 5 games, averaged 13.0 points (.488 FG%, .469 3FG% & 1.000 FT%), 3.4 rebounds, 2.5 assists & 1.2 steals while competing for the Ugandan National Team in AfroBasket 2021.
- His 4-of-4 shooting from beyond the arc vs. Saint Mary's (12/17) marks the ninth time in the Dutcher/Fisher era that an SDSU player has been perfect from three-point range, minimum four attempts, in a game.

### Season Highlights

- Grabbed four rebounds in the season opener vs. UC Riverside (11/9).
- Scored his first points (5) of the season at Brigham Young (11/12).
- Made a pair of threes and totaled a season-best 6 points vs. Arizona State (11/18).
- Logged a season-high 32:20 at Michigan (12/4).
- Scored a season-best 11 pts vs. Cal State Fullerton (12/8) & added season-highs in buckets (4), 3-pointers (3), steals (2) and assists (1).
- Scored a season-high 12 points on 4-of-4 shooting from the bonus distance vs. Saint Mary's
- Hit his first three 3-pointers against UC San Diego (12/22) and went on to score in double figures for the third straight game, the longest such streak in his career.
- Played a career-high 38:06 at UNLV (1/1) as the team's point guard, not his normal position.
- Hit multiple 3-pointers at Utah State (1/26), it was the 5th time this season and 20th of his career.
- Scored 7 straight points in under 30 seconds vs. New Mexico (1/31)

### As a Junior in 2020-21

- Appeared in 27 games and earned the first start of his career vs. Colorado State (1/2).
- Averaged career-bests of 4.2 points and 2.0 rebounds in 20.1 minutes per game.
- Set career-highs with 14 pts and five assists at Air Force (1/22).
- Hit a career-high 26 3-pointers & had seven games in which he hit multiple threes.

### As a Sophomore in 2019-20

- Appeared in 29 games off the bench, including a career-high 23 straight from Nov. 22-to-Feb. 22.
- A team high 71.4 percent of his field goals were from the bonus distance (20-of-28).
- Opened the season with 22 straight games with one turnover of less.

- Made his collegiate debut vs. Arkansas-Pine Bluff on Nov. 6, 2018, scoring two points in 11 minutes.
- three-point range.

### As a Redshirt Freshman in 2018-19

- Played at least 10 minutes in 22-of-32 games in which he appeared.
- Scored 13 points off the bench, a 4.3 point average, in the three games (most points off the \*- Denotes an active streak bench for SDSU) at the Maui Jim Maui Invitational (MJMI), including going 3-for-5 (.600) from

### As a Freshman (2017-18)

Utilized his redshirt season.

### **Trending**

- Made 10 consecutive 3-pointers over the course of three games (from the Cal State Fullerton game to the UC San Diego contests). In available information, is the only player to reach double digits consecutive made 3-pointers this year and the first to do so since Kyle Guy (Virginia) made 11 in a row in the 2018-19 season.
- Has 21 career games with multiple 3-pointers & the Aztecs are 17-4 in those games and have won 7 of the last 8.
- For his career, he averages 1.4 turnovers per 40 minutes played & has a better than 1.48:1 assist to turnover ratio.
- His 4-of-4 shooting from beyond the arc vs. Saint Mary's (12/17) marks the ninth time in the Dutcher/Fisher era that an SDSU player has been perfect from three-point range, minimum four attempts, in a game.
- San Diego State is 39-12 (.766) in games in which Seiko has at least one 3-pointer and is 37-7 (.841) when he shoots at least 50.0 percent from the field.

## SEIKO CAREER STATISTICS

IN THE SDSU RECORD BOOK

SINGLE SEASON

No. 29 - 27 (2019-20)

**Victories** 

Year	G-GS	MinAvg.	FG-FGA	Pct.	3P-3PA	Pct.	FT-FTA	Pct.	OR	DR	Reb	Avg.	PF-D	AT	TO	BS	ST	Pts	Avg.
18-19	32-0	389-12.2	17-40	.425	14-33	.424	21-28	.750	3	28	31	1.0	27-0	20	19	1	9	69	2.2
19-20	29-0	359-12.4	28-65	.431	20-54	.370	7-9	.778	4	26	30	1.0	27-0	16	10	0	10	83	2.9
20-21	27-7	542-20.1	34-98	.347	27-82	.329	18-23	.783	6	48	54	2.0	39-0	37	19	0	15	113	4.2
21-22	18-7	432-24.0	29-74	.392	22-57	.386	8-12	.667	3	32	35	1.9	16-0	16	12	0	- 11	88	4.9
TOTAL	106-14	1,722-16.2	108-277	.390	83-226	.367	54-72	.750	16	134	150	1.4	109-0	89	60	1	45	353	3.3

	2021	-22 (	SAM	-BY-	GAN	NE STA	TIST	ICS				
Opponent	GS	MP	FG	3FG	FT	O-D-R	PF	TP	Α	TO	s	В
UC RIVERSIDE	*	29	0-2	0-2	0-0	0-4-4	1	0	1	1	0	0
at Brigham Young	*	30	2-7	1-5	0-0	0-3-3	_1_	5	1	0	1_	0
ARIZONA STATE		22	2-4	2-4	0-0	0-1-1	1	6	0	0	1	0
UT ARLINGTON		16	0-4	0-3	2-2	0-1-1	0	2	0	0	0	0
vs. Georgetown		10	2-2	1-1	0-0	0-2-2	1	5	0	0	1	0
vs. Southern California		INJ										
LONG BEACH STATE		INJ										_
at Michigan	*	32	1-5	1-5	0-0	1-1-2	0	3	1	1	1	0
CAL STATE FULLERTON	*	35	4-6	3-4	0-0	1-2-3	0	-11	1	0	2	0
vs. Saint Mary's	*	32	4-4	4-4	0-1	0-2-2	2	12	1	1	0	0
UC SAN DIEGO	*	30	4-10	3-6	0-0	1-0-1	1	11	2	0	1	0
SAN DIEGO CHRISTIAN	Ca	ınceled										_
at UNLV	*	38	1-2	0-1	2-2	0-7-7	2	4	3	2	0	0
COLORADO STATE		INJ										
at New Mexico	Po	ostponed										
BOISE STATE		27	1-4	1-4	0-0	0-2-2	2	3	_1_	1	0	0
UNLV		21	2-4	0-2	0-0	0-2-2	1	4	1	2	0	0
at Utah State		26	2-5	2-5	0-0	0-1-1	1	6	0	0	1	0
NEW MEXICO		16	2-5	2-4	1-1	0-0-0	0	7	1	1	0	0
at Colorado State		14	0-1	0-0	1-2	0-2-2	0	1	1	2	1	0
NEVADA		21	0-5	0-3	2-4	0-1-1	0	2	2	0	1	0
at San Jose State		15	1-3	1-3	0-0	0-1-1	2	3	0	0	0	0
AIR FORCE		17	1-1	1-1	0-0	0-0-0	1	3	0	1	1	0
UTAH STATE												
at Fresno State												
at Boise State												_
SAN JOSE STATE												_
at Wyoming												
FRESNO STATE												
at Nevada												_

MISCELLANEOUS STATS/SAN DIEGO STATE RECORD												
2021-	22 Season Games	SDSU W/L	Career Games	SDSU W/L								
Double-Figure Scoring	3	3-0	6	5-1								
15-Point Games	0	0-0	0	0-0								
Led SDSU in Scoring Led SDSU in Rebounding	0	0-0 0-0	0	0-0 0-0								
Led SDSU in Assists	i i	1-0	3	2-1								
Multiple Steals	1	1-0 11-4	8	7-1 71-21								

Consecutive Games	Current	Long
Consecutive Games Played	8	36
Scoring A Point	17	17*
One Turnover or Less	3	22
At least One Three-Pointer	2	5

28 at San Jose State (2/9/22) 29 vs. Colorado (2/13/21)\* Career

### Rebounds

8 vs. Arizona State (11/18/21) Season Career 10 at Arizona State (1/28/21)\* 10 vs. Washington State (1/9/20)\*

10 at Arizona State (2/24/19)\*

### **Assists**

6 at Utah State (1/26/22) Season 6 vs. UC San Diego (12/22/21) 6 at Utah State (1/26/22) 6 vs. UC San Diego (12/22/21) 6 vs. Stanford (3/10/21)\*

6 vs. Washington State (3/2/19)\* 6 vs. Stanford (2/3/19)\*

### **Field Goals**

10 vs. UNLV (1/24/22) 10 vs. Colorado State (1/8/22) 10 vs. UNLV (1/24/22) Career

10 vs. Colorado State (1/8/22) 10 vs. Washington State (1/9/20)\*

### **Field Goals Attempted**

18 at Colorado State (2/4/22) 18 at UNLV (1/1/22) 18 vs. Cal State Fullerton (12/8/21)

21 vs. Arizona State (12/3/20)\*

### **Three-Point Field Goals**

5 vs. Nevada (2/6/22) Career 5 vs. Nevada (2/6/22) 5 vs. Stanford (2/4/21)\* 5 at Arizona (1/30/21)\* 5 vs. Colorado (2/27/20)\* 5 vs. Pepperdine (11/5/19)\* 5 at Arizona State (2/24/19)\*

### Three-Point FG Attempted

9 vs. Nevada (2-6-22) 9 vs. Nevada (2-6-22) Career 9 vs. Arizona State (12/3/20)\* 9 at UCLA (1/19/20)\*

### Free Throws

9 at Colorado State (2/4/22) Season 11 vs. Texas (11/22/19)\* Career

### Free Throws Attempted

10 vs. Nevada (2-6-22) 10 at Colorado State (2/4/22) 10 vs. Arizona State (11/18/21) Career 11 - 5x: last :at Washington (2/20/21)\*

### **Steals**

3 vs. Nevada (2-6-22) Season 4 vs. Colorado (3/13/19)\* Career

### **Blocked Shots**

1 at Colorado State (2/4/22) Season 1 at Utah State (1/26/22) 1 vs. UNLV (1/24/22) 1 vs. Georgetown (11/25/21) 1 vs. UC Riverside (11/9/21) Career 2 vs. San Francisco (12/5/18)\* 2 at Saint Mary's (12/1/18)\*

### Minutes Played

37:56 at San Jose State (2/9/22) Season Career 42 vs. Washington (2/27/20)\*

\*-at California



## MATT BRADLEY

GUARD • 6-4 • 220 • SENIOR - TR SAN BERNARDINO, CALIF. (WASATCH ACADEMY (UTAH)/CALIFORNIA)

2021-22 - Mountain West Player of the Week (Jan. 10)

2020-21 - Second-Team All-Pac-12

2019-20 - Second-Team All-Pac-12, two-time Pac-12 Player of the Week

### **Rankings** (through the games of Feb. 13)

- NCAA No. 86 Points per game (17.4), No. 154 Free Throw Percentage (.800), No. 180 -Free Throws Made (76), No. 181 - Field Goal Percentage (.455), No. 192- Points (366), No. 211 - Free Throw Attempts (95), No. 218 - Field Goals Made (126), No. 242 - Field Goal Attempts (277), No. 344 - Defensive Rebounds (4.4)
- MW No. 5 Free Throw Percentage (.800), No. 9 Field Goal Percentage (.455), No. 9 Scoring (17.43/g), No. 11 - Steals (1.14/g), No. 12 - 3-point Field Goals (1.81/g), No. 15 Defensive Rebounds (4.38/g), No. 16 - Rebounding (5.24/g)

- In 2020-21, was 1-of-5 players in Division I to average 18.0 points per game, while shooting at least .455 from the field, .364 from the bonus distance, a minimum of .821 from the line, and grabbing 4.6 rebounds per game.
- 1,292 pts. in 85 career games entering 2021-22 (1-of 12 players nationally to score at least 1,290 points in the last three seasons) & left Cal as the No. 21 career scorer.
- Included on the Preseason Wooden, Naismith & Jerry West Shooting Guard Award watch lists.
- A physical nightmare to guard...too strong for most guards and fast for most forwards.
- Among active Division I players, ranks No. 33 in points per game (15.6), No. 45 in free throws made (371) & No. 58 in total points (1,655).
- Vs. UNLY (1/24) became the first Aztec since at least 1996-97 to record the following in a game: 25+ points, 5+ rebounds, 4+ assists, 3+ 3PFG, 70.0+ FG Pct.

### **Season Highlights**

- Led the Aztecs w/23 points vs. UC Riverside (11/9) the most in an Aztec debut since Jerome Habel scored 23 points vs. California on Nov. 18, 2006.
- Grabbed a season high 8 rebounds vs. Arizona State (11/18).
- Had 10 of the Aztecs first 12 points vs. Long Beach State (11/30).
- Led SDSU w/ a then season-best 26 points vs. No. 20 Colorado State.
- Surpassed 1,500-career points vs. Boise State (1/22) & 1,600 vs. Nevada (2/6).
- Scored a season-high 27 points on 10-11 FGs, 3-3 3FGs & 4-5 FTs vs. UNLV.
- Led Aztecs in points (19), rebounds (6) & assists (6) at Utah State (1/26).
- Equaled his season-high with 27 points at Colorado State (2/4).
- Vs. Nevada (2/6), became just the fourth player in the Brian Dutcher/Steve Fisher era to post a game with at least 26 points, seven rebounds, three assists and three steals (also: Jalen McDaniels (1-26-19), Jamaal Franklin (12-30-11) and Brandon Heath (2-24-07).

### As a Junior at California (2020-21 Season)

Pac-12 Rankings: No. 3 in scoring, No. 8 in free throw percentage, No. 9 in 3-point field goals, No. 24 in 3-point field goal percentage

NCAA Rankings (top-200): No. 66 in points per game, No. 78 in free throws, No. 114 in free throw percentage, No. 115 in free throw attempts, No. 145 in points, No. 198 in field goal percentage

## As a Sophomore at California (2019-20 Season)

Pac-12 Rankings: No. 2 in free throw percentage, No. 5 in scoring, No. 7 in 3-point field goals, No. 8 in minutes, No. 10 in 3-point field goal percentage

NCAA Rankings (top-200): No. 81 in points, No. 84 in free throws, No. 98 in points per game, No. 115

in field goal attempts, No. 144 in field goals, No. 161 in free throw attempts, No. 162 in minutes, No. 169 in 3-point field goals, No. 195 in field goal percentage

### As a Freshman at California (2018-19 Season)

Pac-12 Rankings: No. 1 in 3-point field goal percentage, No. 10 in free throw percentage

- Since Jan. 24 (7 gms.), is the only players in the nation to average at least 22.0 points, 5.7 rebounds, 3.0 assists in 31.0 or fewer minutes per game.
- Since Feb. 4, in a minimum of four games, is one of five guards in the nation to compile at least 94 points.
- The only active guard in Division I, whose first collegiate season was in 2018-19, to have at least 1,650 points, 480 rebounds and has shot at least .400 in both the field and 3-point
- In 15 career games against MW competition, 5 of which were at California, he has averaged 18.9 points, 5.2 rebounds and 2.1 assists.
- 81 points in the three games from 2/4-2/9 are the most in a three game stretch for an Aztec since Jamaal Franklin scored 84 points, Feb. 25-Mar. 3, 2012.

	2021-	22 (	SAME	-BY-	GAM	E STAT	ISTI	CS				
Opponent	GS	MP	FG	3FG	FT	O-D-R	PF	TP	Α	TO	s	В
UC RIVERSIDE	*	33	8-13	0-0	7-9	1-1-2	_1	23	1	3	1	_1
at Brigham Young	*	23	4-11	0-2	0-0	2-1-3	3	8	2	2	0	0
ARIZONA STATE	*	30	3-11	0-4	6-10	1-7-8	3	12	1	1	2	0
UT ARLINGTON	*	33	3-9	2-5	7-7	1-5-6	3	15	3	2	0	0
vs. Georgetown	*	31	7-16	1-5	3-5	0-7-7	2	18	3	4	0	_1
vs. Southern California	*	24	1-7	0-4	1-1	0-4-4	4	3	2	_1_	0	0
LONG BEACH STATE	*	25	4-8	1-2	3-4	0-7-7	4	12	2	3	1	0
at Michigan	*	33	9-16	2-5	2-3	0-4-4	3	22	2	5	2	0
CAL STATE FULLERTON	*	35	8-18	2-4	4-4	1-1-2	1	22	3	2	1	0
vs. Saint Mary's	*	36	5-14	0-3	4-4	1-1-2	1	14	2	3	2	0
UC SAN DIEGO	*	31	5-12	3-6	0-0	1-4-5	1	13	6	3	2	0
SAN DIEGO CHRISTIAN	Car	nceled										
at UNLV	*	34	5-18	2-7	5-6	4-3-7	3	17	0	1	2	0
COLORADO STATE	*	32	10-17	4-6	2-2	1-6-7	2	26	0	3	2	0
at New Mexico		tponed										
BOISE STATE	*	35	3-13	1-6	0-0	2-4-6	2	7	2	3	0	0
UNLV	*	28	10-11	3-3	4-5	0-6-6	2	27	4	4	0	_1
at Utah State	*	31	8-12	0-1	3-4	0-6-6	1	19	6	1	2	1
NEW MEXICO	*	26	6-13	2-5	0-0	0-5-5	1	14	3	3	1	0
at Colorado State	*	31	7-18	4-7	9-10	1-3-4	3	27	0	2	1	1
NEVADA	*	33	7-15	5-9	7-10	1-6-7	3	26	3	3	3	0
at San Jose State	*	38	9-17	4-6	6-4	0-7-7	-1	28	1	-1	1	0
AIR FORCE	*	28	4-8	2-4	3-4	1-4-5	2	13	5	4	1	0
UTAH STATE												_
at Fresno State												_
at Boise State												
SAN JOSE STATE												
at Wyoming												
FRESNO STATE												
at Nevada												

MISCELLANEOUS STATS/ CAL & SAN DIEGO STATE KECOKD												
	22 Season		Career									
ategory	Games	SDSU W/L	Games	SDSU/Cal W/L								
Oouble-Figure Scoring	18	15-3	89	40-49								
5-Point Games	11	9-2	54	27-27								
ed SDSU in Scoring	13	10-3	58	25-33								
ed SDSU in Rebounding	3	2-1	16	7-9								
ed SDSU in Assists	8	5-3	23	12-11								
Aldel Theorem	10	10.0		00.00								

Consecutive Games	Current	Long
Consecutive Games Played	33	70
Without Fouling Out	21	24
Scoring A Point	87	87*
At Least One Three-Pointer	5	20

														- at Californ	nia				
Year	G-GS	MinAvg.	FG-FGA	Pct.	3P-3PA	Pct.	FT-FTA	Pct.	OR	DR	Reb	Avg.	PF-D	ΑT	TO	BS	ST	Pts	Avg.
18-19*	31-19	880-28.0	108-263	.412	50-106	.472	68-86	.763	28	84	112	3.4	84-3	63	58	11	27	334	10.8
19-20*	32-30	1065-33.2	181-414	.437	66-172	.384	131-151	.868	22	136	158	4.9	89-3	49	75	7	15	559	17.5
20-21*	22-19	666-30.2	130-286	.455	40-110	.364	96-117	.821	23	79	102	4.6	59-2	37	61	4	8	396	18.0
21-22	21-21	654-31.1	126-277	.455	38-94	.404	76-95	.800	18	92	110	5.2	46-0	51	54	5	24	366	17.4
TOTAL	106-89	3,262-31.0	545-1,240	.440	194-482	.402	371-449	.826	91	391	482	4.5	278-8	199	248	27	74	1,655	15.6

### Points

Season 16 vs. Long Beach State (11/30/21)
Career 18 vs. Boise State (2/25/21)
18 at Fresno State (2/18/21)
18 at UNIV (1/26/20)

### Rebounds

Season 7 vs. Cal State Fullerton (12/8/21) Career 7 vs. Cal State Fullerton (12/8/21)

### Assists

Season 8 vs. Georgetown (11/25/21) Career 8 vs. Georgetown (11/25/21) 8 at UNLV (3/3/21)

### Field Goals

Season 7 vs. Long Beach State (11/30/21)
7 vs. UC Riverside (11/9/21)
Career 8 at Fresno State (2/18/21)

### Field Goals Attempted

Season 16 vs. UC Riverside (11/9/21) Career 16 vs. UC Riverside (11/9/21)

### **Three-Point Field Goals**

Season 2 vs. UT Arlington (11/20/21)
Career 2 vs. UT Arlington (11/20/21)
2 vs. Boise State (2/25/21)
2 at Fresno State (2/18/21)
2 at UNLV (1/26/20)

### Three-Point FG Attempted

Season 6 at Brigham Young (11/12/21) Career 6 at Brigham Young (11/12/21)

### Free Throws

Season 5 vs. Air Force (2/12/22) 5 vs. UT Arlington (11/20/21) Career 5 vs. Air Force (2/12/22) 5 vs. UT Arlington (11/20/21)

### **Free Throws Attempted**

Season 7 vs. Air Force (2/12/22) Career 7 vs. Air Force (2/12/22)

### <u>Steals</u>

Season 4 vs. Cal State Fullerton (12/8/21)
Career 4 vs. Cal State Fullerton (12/8/21)
4 vs. St. Katherine (12/2/20)

### **Blocked Shots**

| Season | 1 vs. New Mexico (1/31/22) | 1 vs. Cal State Fullerton (12/8/21) | 1 vs. Georgetown (11/25/21) | 1 vs. New Mexico (1/31/22) | 1 vs. Cal State Fullerton (12/8/21) | 1 vs. Georgetown (11/25/21) | 1 vs. Georg

1 vs. Boise State (1/11/20) 1 vs. San Diego Christian (12/18/19)

### Minutes Played

Season 37:29 at Michigan (12/4/21) Career 37:29 at Michigan (12/4/21)

## 4 • TREY PULLIAM

GUARD ● 6-3 ● 180 ● SENIOR - 2L BRYAN, TEXAS (CONSOLIDATED HIGH/NAVARRO COLLEGE) (tray pull-EE-yum)

2020-21 - Honorable Mention All-Mountain West

### Rankings (through the games of Feb. 13)

- NCAA No. 218- Assists-to-Turnover Ratio (1.57:1), No. 235 Assists per Game (3.5), No. 344

   Assists (69)
- MW No. 8 Assist-to-Turnover Ratio (1.57:1), No. 9 Assists (3.45/g), No. 15 Steals (1.05/g)

### Quick Hits

- Can play both point and shooting guard & scores from all three levels.
- At the start of the 2021-22 season, among players who began their DI career in 2019-20 and are still competing, his 53 victories and .883 winning percentage (53-7) in his first two seasons rank 2nd in the NCAA and his 159 assists are tops among the group.
- Competed at Navarro College (Corsicana, Texas) for two seasons where he averaged 11.6 points, 4.9 assists and 3.6 rebounds in 58 games.
- Reached the NJCAA Division I Region XIV championship game in 2018-19.
- Finished his Navarro career ranked second in assists (283), fifth in steals (101) and 11th in scoring (671)

### Season Highlights

- Scored 15 pts in the season opener vs. UC Riverside (11/9).
- In a career-high 35:55, he scored 12 points at Brigham Young (11/2) and it was the first time in his major college career the team lost when he reached double digits (8-1).
- Snatched a career-best six rebs. vs. Arizona State (11/18).
- Against UT Arlington (11/20) was 5-of-5 from the line, the first time in his major college career
  he had been perfect from the line w/ more than two attempts in a game & the 5 makes are a
  career-high.
- Recorded a season-high 16 points on 7-of-9 from the field, including 1-of-1 from the bonus distance and 1-of-2 from the line.
- Played a career-high 37:29 at Michigan (12/4).
- Grabbed a career-best 7 boards vs. Cal State Fullerton (12/8).
- Totaled 15 points each in the two games against vs. Cal State Fullerton (12/8) & Saint Mary's (12/17).
- Led the team with 7 assists vs. UC San Diego (12/22).
- Reached double-digit scoring for the 8th time this season, with 11 points vs. UNLV (1/24).

### As a Senior (2020-21)

MW Rankings: 1st in assist-to-turnover ratio, 5th in steals, 6th in assists

MCAA Rankings: 43rd assist-to-turnover ratio, 102nd in steals, 117th in assists, 220th in assists per game, 225th in steals per game

### As a Junior (2019-20)

- Made his major college debut vs. Texas Southern (11/5).
- Appeared in all 32 games as a reserve; one of six players who appeared in every contest.
- Scored a season-high 18 points on 6-of-6 shooting from the floor at UNLV (1/26), becoming the
  fifth player in the Dutcher/Fisher era, and first since Zylan Cheatham (vs. Savannah State, 1128-16), to score at least 18 points without missed a shot from the field (previous four players:
  Cheatham, Aerick Sanders, Kyle Spain and Billy White).

7	2021-	22 C	AME	:-R	GAN	IE STA	1151	ICS						
Opponent GS MP FG 3FG FT O-D-R PF TP A TO S B														
UC RIVERSIDE	*	31	7-16	1-3	0-0	1-3-4	3	15	1	2	0	0		
at Brigham Young	*	36	5-14	1-6	1-2	0-3-3	3	12	4	0	0	0		
ARIZONA STATE	*	31	1-5	0-1	2-4	0-6-6	3	4	4	1	1	0		
UT ARLINGTON	*	31	2-6	2-2	5-5	0-1-1	4	11	2	1	1	0		
vs. Georgetown	*	35	3-9	1-3	0-2	0-1-1	2	7	8	_1_	3	_1		
vs. Southern California	*	34	4-10	1-2	2-4	0-3-3	4	11	_1	3	1_	0		
LONG BEACH STATE	*	24	7-9	1-1	1-2	0-1-1	2	16	5	2	2	0		
at Michigan	*	37	2-9	0-2	3-4	1-4-5	4	7	2	2	2	0		
CAL STATE FULLERTON	*	37	5-10	1-3	4-4	0-7-7	2	15	3	5	4	_1		
vs. Saint Mary's	*	36	6-11	1-1	2-2	0-1-1	3	15	6	4	1	0		
UC SAN DIEGO	*	33	1-6	1-2	1-2	0-2-2	2	4	7	2	1	0		
SAN DIEGO CHRISTIAN	Car	nceled												
at UNLV		INJ												
COLORADO STATE	*	23	1-4	0-0	0-0	0-2-2	4	2	4	3	0	0		
at New Mexico		stponed										_		
BOISE STATE	*	20	2-6	0-1	0-0	0-0-0	_1_	4	_1_	2	1_	0		
UNLV	*	25	4-8	1-3	2-4	0-2-2	3	-11	2	3	0	0		
at Utah State	*	27	0-4	0-1	0-0	0-3-3	2	0	0	4	2	0		
NEW MEXICO	*	28	1-3	1-2	0-0	0-4-4	0	3	6	1	0	_1		
at Colorado State	*	36	2-7	0-2	0-0	0-4-4	1	4	3	4	1	0		
NEVADA	*	36	4-9	1-4	0-0	0-1-1	3	9	3	1	0	0		
at San Jose State	*	26	1-8	0-1	4-4	0-1-1	4	6	3	1	0	0		
AIR FORCE	*	30	2-4	0-0	5-7	0-4-4	2	9	4	2	1	0		
UTAH STATE														
at Fresno State												_		
at Boise State												_		
SAN JOSE STATE												_		
at Wyoming														
FRESNO STATE														
at Nevada														

DODE OD CAME DV CAME CTATICTIC

MISCELLANEOUS STATS/SAN DIEGO STATE RECORD									
2021 Category	-22 Season Games	SDSU W/L	Career Games	SDSU W/L					
Double-Figure Scoring	8	6-2	16	14-2					
15-Point Games	4	4-0	8	8-0					
Led SDSU in Scoring Led SDSU in Rebounding	3	2-1 0-1	3	3-1 0-1					
Led SDSU in Assists	13	10-3	33	25-8					
Multiple Steals One Turnover or Less	5 7	3-2 6-1	19 50	15-4 43-7					

	Consecutive Games	Current	Lon
	Consecutive Games Played	9	7
)	Scoring A Point	5	2
	One Turnover or Less	-	

<sup>\* -</sup> Denotes an active streak

### <u>Trending</u>

- For his career (80 games) has a 2.0:1 assist-to-turnover ratio.
- His 30 points in the two games vs. Cal State Fullerton & Saint Mary's, is the highest two-game output of his major college career.
- In his last 31 games, has averaged 9.0 points, 3.7 assists, 2.8 rebounds compared to 4.0 points, 2.3 assists and 2.3 rebounds in his first 49 games as an Aztec.
- 14 of his 16 career double figure scoring games have come in the last 30 contests.
- In 50 career games vs. Mountain West competition (42-8) is averaging 5.5 points with 2.4 rebounds, 2.6 assists and 0.9 steals.
- When he reaches double figure scoring, SDSU is 14-2 in his Aztec career.
- In his SDSU career, when he totals at least four assists in a game, the Aztecs are 21-4.
- Has played 30+ minutes in 13-of-20 games this year, including six in a row to start the season.
- Missed the first game of his Aztecs career at UNLV (1/1), snapping a 71-game streak, which included 39 straight starts.

### IN THE SDSU RECORD BOOK

### SINGLE SEASON

Victories

No. 11 - 30 (2019-20)

### **PULLIAM CAREER STATISTICS**

Year	G-GS	MinAvg.	FG-FGA	Pct.	3P-3PA	Pct.	FT-FTA	Pct.	OR	DR	Reb	Avg.	PF-D	AT	TO	BS	ST	Pts	Avg.
19-20	32-0	561-17.5	43-98	.439	7-21	.333	14-22	.636	12	48	60	1.9	42-1	60	28	2	19	107	3.3
20-21	28-28	730-26.1	85-207	.411	13-48	.271	20-30	.667	15	70	85	3.0	55-0	99	42	0	39	203	7.3
21-22	20-20	613-30.7	60-158	.380	13-40	.325	32-46	.696	2	53	55	2.8	52-0	69	44	3	21	165	8.3
TOTAL	80-48	1,904-23.8	188-463	.406	33-109	.303	66-98	.673	29	171	200	2.5	149-1	228	114	5	79	475	5.9

### **Points**

Season 16 vs. Georgetown (11/25/21) Career 16 vs. Georgetown (11/25/21)

#### Rebounds

Season 6 vs. New Mexico (1/31/22) 6 vs. Colorado State (1/8/22) Career 6 vs. New Mexico (1/31/22)

6 vs. Colorado State (1/8/22)

### **Assists**

Season 5 at Utah State (1/26/22) Career 6 vs. Wyoming (1/28/21)

### Field Goals

Season 6 vs. Georgetown (11/25/21) Career 6 vs. Georgetown (11/25/21) 6 at Utah State (1/16/21)

Field Goals Attempted

Season 14 vs. Southern California (11/26/21) Career 10 vs. Arizona State (11/18/21)

### **Three-Point Field Goals**

Season 3 vs. Georgetown (11/25/21)
Career 3 vs. Georgetown (11/25/21)

### **Three-Point FG Attempted**

Season 6 vs. Arizona State (11/18/21) Career 6 vs. Arizona State (11/18/21)

### **Free Throws**

Season 5 vs. UC Riverside (11/9/12) Career 5 vs. UC Riverside (11/9/12) 5 vs. Nevada (3/12/21)

### **Free Throws Attempted**

Season 6 vs. Arizona State (11/18/21) 6 vs. UC Riverside (11/9/12) Career 7 vs. Nevada (3/12/21) 7 at Fresno State (2/20/21)

### Steals

Season 4 at San Jose State (2/9/22) 4 vs. Colorado State (1/8/22) Career 5 at Utah State (1/16/21)

## Blocked Shots Season 1 at Utah State (1/26/22)

1 vs. Colorado State (1/8/22) 1 vs. Long Beach State (11/30/21) Career 1 at Uths State (1/6/22) 1 vs. Boise State (1/22/22) 1 vs. Colorado State (1/8/22) 1 vs. Long Beach State (11/30/21)

1 vs. Pepperdine (12/6/20)

1 vs. Boise State (1/22/22)

### Minutes Played

Season 35:15 at San Jose State (2/9/22)
Career 35:15 at San Jose State (2/9/22)



## 5 • LAMONT BUTLER

GUARD ◆ 6-2 ◆ 200 ◆ SOPHOMORE - 1L MORENO VALLEY, CALIF. (RIVERSIDE POLY HIGH)

2020-21 - Mountain West Scholar-Athlete, Academic All-Mountain West

2021-22 - Paycom Wooden Legacy All-Tournament Team

Rankings (through the games of Feb. 13)

- NCAA- No. 38 Steals per Game (2.0), No. 280 Steals (32)
- MW No. 2 Steals (2.00/a)

### **Quick Hits**

- A physical point guard, who is equally comfortable getting to the rim, shooting from midrange or dishing the ball to his teammates.
- Rated a four-star recruit by ESPN and three-star talent by Rivals.com and 247Sports.com.
- Named one of the class of 2020's top-50 point guards nationally by ESPN (No. 30).
- Passed NBA Hall of Famer Reggie Miller as Poly's all-time leading scorer with more than 1,800-career points, shooting .432 (642-of-1,485) from the floor, with 559 assists and 271 steals.
- Earned inclusion on the Paycom Wooden Legacy all-tournament team where he averaged 12.5
  points, 2.5 rebounds, 2.0 assists & had a 4.0:1 assist to turnover ratio.

### Season Highlights

- Equaled a career-high 5 FTs in the season-opener vs. UC Riverside (11/9).
- Scored a career-best 14 points vs. Arizona State (11/18), including a career-high 2 threes & 5
   FTs in 28:50
- Played a career-high 30:00 & led the team w/ 3 steals vs. UT Arlington (11/20).
- Scored a career-best 16 points (6-of-6 FG & 3-of-3 3FG) vs. Georgetown in the semifinal of the Paycom Wooden Legacy (the first SDSU player in 26 seasons to post a perfect night shooting from the field with at least six field goal attempts and at least three three-point field goal attempts).
- Against Long Beach State reached double figure scoring for the third time this year (3-0) & eighth time as an Aztec (7-1).
- Returned to action vs. No. 20 Colorado State (1/8) after a 40 day/5 game stretch due to a fractured wrist & finished with a career-high 6 rebounds and added 11 points.
- Led the team with 10 pts & 3 assists vs. Boise State (1/22).
- Notched a season-high 5 assists at Utah State (1/26).
- Equaled a season & career-best with 6 rebounds vs. New Mexico (1/31).

### As a Freshman (2020-21 Season)

- Is the only player to compile at least 13 points & five steals off the bench (at Utah State on 1/16) for SDSU, regardless of class, in the last 25 years.
- Combine his 13 pts & 5 steals at Utah State & he is just the third San Diego State true freshman
  to have at least that many points and steals in a game since the start of the 1996-97 season
  (Kyle Spain & Richie Williams in 2005-06).
- Was the first Aztec true freshman to start back-to-back games since Nathan Mensah on March 15
   8. 16, 2019 and is just the third freshman in the previous four seasons to start a game for SDSU (Matt Mitchell & Nathan Mensah).

### Trending

- Scored in double figures (10.7 ppg) vs. Long Beach State, Colorado State & Boise State, the longest streak of consecutive double-digit games in his career.
- Appeared in the first 35 games of his college career, including two starts in 2020-21 and five games this year before an injury vs. Long Beach State shelved him for 40 days/5 games.
- The team is 34-10 in games in which he has played, and is 12-4 in his starts, where he is averaging 8.4 points, 2.5 rebounds & 2.8 assists.
- Has lost back-to-back games in college once (Jan. 14 & Jan. 16, 2021 at Utah State).
- When he has three or more steals in a game, he averages 9.7 points, 2.8 rebounds and is shooting .444 from the floor, .467 from distance & .846 from the line.
- Has scored in 20 straight games, the longest such streak in his college career, where he has averaged 7.8 points and is shooting .380 from the field, .360 from the bonus distance .744 from the line.
- In 26 Mountain West contests (20-6) is shooting 38.7 percent (55-of-142) from the field, and averages 2.2 rebounds and 2.2 assists and 5.8 points.
- In his last 9 games against Mountain West opponents is averaging 7.3 points, 2.2 rebounds, 2.8 assists, 2.1 steals and has three blocked shots.
- In games in which he has a minimum of 3 assists, SDSU is 13-2, and he averages 8.7 points, 3.6 assists, 2.5 rebounds and 2.1 steals.

#### 2021-22 GAME-BY-GAME STATISTICS FT O-D-R FG 3FG Opponent UC RIVERSIDE 0-1 0-0 5-6 0-1-1 at Brigham Young 2-5 0-1 0-1 0-1-1 ARIZONA STATE 29 4-10 2-6 4-6 0-3-3 UT ARLINGTON 30 3-7 1-2 2-3 0-4-4 vs. Georgetown 6-6 3-3 1-2 0-2-2 vs. Southern California 4-14 1-3 0-0 0-3-3 LONG BEACH STATE 25 3-5 1-2 4-4 0-1-1 at Michigan CAL STATE FULLERTON vs. Saint Mary's INJ UC SAN DIEGO INJ SAN DIEGO CHRISTIAN Canceled at UNLV IN. COLORADO STATE 28 4-12 1-3 2-2 1-5-6 3 11 at New Mexico Postponed BOISE STATE 2-5 0-0 1-1-2 UNLV 24 4-7 1-2 0-0 0-0-0 at Utah State 2-7 0-2 0-0 0-1-1 NEW MEXICO 27 4-8 1-2 0-0 1-5-6 at Colorado State 3-9 2-4 0-0 2-3-5 NEVADA 2-5 0-2 3-3 0-0-0 at San Jose State 29 0-3 0-0 0-0-0 AIR FORCE 1-5 0-2 2-3 UTAH STATE at Fresno State at Boise State SAN JOSE STAT FRESNO STATE at Nevada

MISCELLANEOUS STATS/SDSU RECORD									
	22 Season		Career						
Category	Games	SDSU W/L	Games	SDSU W/L					
Double-Figure Scoring	5	4-1	10	8-2					
Led SDSU in Scoring	2	1-1	2	1-1					
Led SDSU in Rebounding	0	0-0	0	0-0					
Led SDSU in Assists	3	2-1	7	6-1					
Multiple Three-Pointers	3	2-1	4	3-1					
One Turnover or Less	5	3-2	26	22-4					
Consecutive Games	Current	Long							
Consecutive Games Played	9	35							
Scoring A Point	20	20*							

One Turnover or Less
\* - Denotes an active streak

### RIITIFR CARFFR STATISTICS

2011		VEEL SIVI	101140																
Year	G-GS	MinAvg.	FG-FGA	Pct.	3P-3PA	Pct.	FT-FTA	Pct.	OR	DR	Reb	Avg.	PF-D	AT	TO	BS	ST	Pts	Avg.
20-21	28-2	347-12.4	40-101	.396	9-31	.290	32-48	.667	5	43	48	1.7	49-1	43	35	1	24	121	4.3
21-22	16-14	428-26.8	48-122	.393	15-42	.357	23-30	.767	5	30	35	2.2	40-1	39	35	4	32	134	8.4
TOTAL	44-16	775-17.6	88-223	.395	24-73	.329	55-78	.705	10	73	83	1.9	89-2	82	70	5	56	255	5.8

12 vs. Long Beach State (11/30/21) 13 at Air Force (1/22/21) Career

### Rebounds

2 vs. Boise State (1/22/22) 2 at UNLV (1/1/22) 2 vs. Saint Mary's (12/17/21) 2 at Michigan (12/4/21) 2 vs. Long Beach State (11/30/21) 2 vs. UT Arlington (11/20/21) Career 2 vs. Boise State (1/22/22)

2 at UNLV (1/1/22) 2 vs. Saint Mary's (12/17/21) 2 at Michigan (12/4/21) 2 vs. Long Beach State (11/30/21) 2 vs. UT Arlington (11/20/21)

### Assists

2 at UNLV (1/1/22) Season Career 2 at UNLV (1/1/22) 2 at Air Force (1/22/21)

### **Field Goals**

4 vs. Long Beach State (11/30/21) Season 5 at Air Force (1/22/21) Career

### Field Goals Attempted

9 vs. Long Beach State (11/30/21) Career 9 vs. Long Beach State (11/30/21) 9 at Air Force (1/22/21) 9 vs. St. Katherine (12/2/20)

### **Three-Point Field Goals**

2 vs. Colorado State (1/8/22) 2 at Michigan (12/4/21) 2 vs. Long Beach State (11/30/21) 4 vs. St. Katherine (12/2/20) Caree

### **Three-Point FG Attempted**

7 vs. Long Beach State (11/30/21) Season 8 vs. St. Katherine (12/2/20) Career

### Free Throws

2 vs. Long Beach State (11/30/21) Season Career 2 vs. Long Beach State (11/30/21)

### Free Throws Attempted

2 at UNLV (1/1/22) 2 vs. Long Beach State (11/30/21) 2 at UNLV (1/1/22) 2 vs. Long Beach State (11/30/21)

### **Steals**

Censon

Season 1 at Michigan (12/4/21) 1 vs. Long Beach State (11/30/21) 1 at Brigham Young (11/12/21) 1 vs. UC Riverside (11/9/21) Career 2 at Air Force (1/24/21)

### **Blocked Shots**

Career

### Minutes Played

21:03 vs. Long Beach State (11/30/21) 21:03 vs. Long Beach State (11/30/21) Career



# KEITH DINWIDDIE JR.

GUARD • 6-0 • 185 • SOPHOMORE - SQ LOS ANGELES, CALIF. (FAIRFAX SENIOR HIGH)

### **Quick Hits**

- A shooting award who can provide instant offense off the bench.
- Named a three-star recruit and one of the class of 2020's top-50 shooting guards nationally (No. 47) by Rivals.com.
- As a HS senior, he earned Western League Most Valuable Player honors as well as co-Player of the Year for both the All-City Open Division & All-CIF LA City Section.
- In two varsity seasons, as a junior and senior, his team went 53-8 overall, including 22-0 in Western League action which resulted in back-to-back league championships.
- As a junior, led his team to the Los Angeles City Section Open Division championship, the No. 5 ranking in the state and No. 22 in the nation.

### **Season Highlights**

- Played 6 mins in the season opener vs. UC Riverside (11/9) and had one steal.
- Scored his first bucket of the campaign, a 3-pointer, at Brigham Young (11/12).
- Grabbed a career-high 2 rebounds vs. UT Arlington (11/20).
- Scored a season-high 12 points, one off his career best, vs. Long Beach State (11/30).
- Hit multiple 3-pointers in back-to-back games (vs. Long Beach State & at Michigan) for just the second time in his college career. (two in each game).
- Matched his career-best with two rebounds vs. Saint Mary's (12/17).
- Equaled his career-high with two assists at UNLV (1/1) where he also got his first career start.
- Versus No. 20 Colorado State (1/8), sank multiple 3-pointers (3rd time this season).

### As A Freshman (2020-21 Season)

- Made his college debut vs. UC Irvine (11/27) & knocked down two 3-ptrs in just over a
- Averaged 0.818 points per minutes played, which was tops on the squad.
- Averaged 32.7 points per 40 minutes played.

### Trendina

- For his career 69.0 percent of his buckets are from the bonus distance (20-of-29) and 69.4 percent of his shots (59-of-85) are from downtown.
- His .448 field goal & .455 3-point field goal percentages were the highest among SDSU's scholarship freshmen last season.
- Had appeared in 15 consecutive games to open the season, and including the NCAA tournament last year, had appeared in 16 straight games, a career-high, before missing the game at Utah
- Has played double figure minutes in eight of the last 13 games, including a run of five straight and a career-high 21:03 vs. Long Beach State (11/30).
- Per 40 minutes played, is averaging 14.5 points, 3.0 rebounds, 1.8 assists and 1.1 steals in 23
- In six games in which he has hit multiple 3-pointers during his career, the Aztecs are 5-1.
- In 8 career games against MW competition (7-1), is averaging 2.8 points with 5-of-8 made FGs Denotes an active streak coming from the bonus distance, and 0.8 assists and 0.8 rebounds.
- In three true MW road games (3-0), has averaged 5.3 points, 1.7 assists and 1.0 rebounds and set his single game career-high with 13 points at Air Force (1/22/21).

_								_		_	_
Opponent	GS MP	FG	3FG	FT	O-D-R	PF	TP	A		S	<u>B</u>
UC RIVERSIDE	6	0-1	0-0	0-0	0-0-0	1	0	0	0	1	0
at Brigham Young	11_	1-4	1-4	0-0	0-0-0	0	3	_1_	0	1	_0
ARIZONA STATE	4	1-1	0-0	0-0	0-0-0	0	2	0	_1_	0	0
UT ARLINGTON	12	1-3	1-2	0-0	0-2-2	0	3	0	0	0	0
vs. Georgetown	18	1-3	1-1	0-0	0-0-0	2	3	0	1	0	0
vs. Southern California	20	0-5	0-4	0-0	0-0-0	2	0	1	1	0	0
LONG BEACH STATE	21	4-9	2-7	2-2	0-2-2	1	12	_1_	_1_	1_	0
at Michigan	14	3-8	2-6	0-0	0-2-2	2	8	0	_1_	1_	0
CAL STATE FULLERTON	5	0-1	0-1	0-0	0-1-1	2	0	0	_1_	0	0
vs. Saint Mary's	8	1-4	0-0	0-0	0-2-2	1	2	0	0	0	0
UC SAN DIEGO	16	2-3	1-2	0-0	0-1-1	1	5	1	1	0	0
SAN DIEGO CHRISTIAN	Canceled										
at UNLV	* 15	0-5	0-3	1-2	0-2-2	_1_	_1_	2	0	0	0
COLORADO STATE	10	2-3	2-3	0-0	0-0-0	_1_	6	_1	0	0	0
at New Mexico	Postponed										
BOISE STATE	3	0-1	0-0	0-0	0-2-2	0	0	0	0	0	0
UNLV	8	0-4	0-3	0-0	0-1-1	1	0	0	0	0	0
at Utah State	DNP										
NEW MEXICO	9	0-1	0-1	0-0	0-0-0	0	0	0	0	0	0
at Colorado State	DNP										
NEVADA	DNP										
at San Jose State	DNP										
AIR FORCE	DNP										
UTAH STATE											_
at Fresno State											
at Boise State											
SAN JOSE STATE											
at Wyoming											
FRESNO STATE											
at Nevada											

2021-22 GAME-RY-GAME STATISTICS

### MISCELLANEOUS STATS/SDSU RECORD

2021-				
Category	Games	SDSU W/L	Games	SDSU W/L
Double-Figure Scoring	11	1-0	3	3-0
Led SDSU in Scoring	0	0-0	0	0-0
Led SDSU in Rebounding	0	0-0	0	0-0
Led SDSU in Assists	0	0-0	0	0-0
Multiple Three-Pointers	3	2-1	6	5-1
One Turnover or Less	15	12-3	22	18-4

Consecutive Games	Current	Lone
Consecutive Games Played		10
Scoring A Point	-	
One Turnover or Less	23	23

Season

### DINWIDDIE IR CARFER STATISTICS

	IIPPIE	JIV. CUIVE	FIX SIVII	21162															
Year	G-GS	MinAvg.	FG-FGA	Pct.	3P-3PA	Pct.	FT-FTA	Pct.	OR	DR	Reb	Avg.	PF-D	ΑT	TO	BS	ST	Pts	Avg.
20-21	7-0	44-6.3	13-29	.448	10-22	.455	0-0	.000	1	1	2	0.3	1-0	3	1	0	2	36	5.1
21-22	16-1	179-11.2	16-56	.286	10-37	.270	3-4	.750	0	15	15	0.9	15-0	7	7	0	4	45	2.8
TOTAL	23-1	223-9.7	29-85	.341	20-59	.339	3-4	.750	1	16	17	0.7	16-0	10	8	0	6	81	3.5

## SEASON/CAREER HIGHS Season Career Rebounds Season Career **Assists** Season Career **Field Goals** Career **Field Goals Attempted** Season **Three-Point Field Goals** Season Career **Three-Point FG Attempted** Career Free Throws Season Career Free Throws Attempted Season Career <u>Steals</u> Season Career **Blocked Shots** Season Career

Minutes Played Season Career



# 11 • DEMARSHAY JOHNSON JR.

FORWARD ● 6-9 ● 225 ● FRESHMAN - HS RICHMOND, CALIF. (SALESIAN COLLEGE PREP)

### **Quick Hits**

- A 2021 graduate of Salesian College Prep in Richmond, Calif.
- A three-star recruit according to Rivals and 247Sports, who also had him rated as the No. 27
  center in the nation.
- In four seasons, he helped his team to a 101-12 record, including a 37-0 mark in Tri-County Athletic League (TCAL) play.
- The program won three TCAL championships and back-to-back (2017-18 & 2018-19) CIF North Coast Section Division III titles.
- As a sophomore earned honorable mention All-TCAL distinction as Salesian went 31-1, including 10-0 in league play.
- As a junior (2019-20) Salesian posted a 25-7 record, were TCAL champions with a 10-0 mark, and reached the semifinals of the CIF North Coast Section Open Division playoffs.
- In each of his first three years, Salesian finished the season nationally ranked No. 16 (2017-18),
   No. 14 (2018-19) and No. 31 (2019-20) according to maxpreps.com.

ZUZI-ZZ GAMIE-DI-GAME STATISTICS										
Opponent	GS MP	FG	3FG	FT	O-D-R	PF	TP	A TO	S B	
UC RIVERSIDE	DNP									
at Brigham Young	DNP									
ARIZONA STATE	DNP									
UT ARLINGTON	DNP									
vs. Georgetown	DND									
vs. Southern California	DND									
LONG BEACH STATE	DNP									
at Michigan	DND									
CAL STATE FULLERTON	DNP									
vs. Saint Mary's	DNP									
UC SAN DIEGO	DNP									
SAN DIEGO CHRISTIAN	Canceled									
at UNLV	DNT									
COLORADO STATE	INJ									
at New Mexico	Postponed									
BOISE STATE	DNP									
UNLV	DNP									
at Utah State	DNP									
NEW MEXICO	DNP									
at Colorado State	DNP									
NEVADA	DND									
at San Jose State	DND									
AIR FORCE	DND									
UTAH STATE										
at Fresno State										
at Boise State										
SAN JOSE STATE										
at Wyoming										
FRESNO STATE										
at Nevada										

2021-22 GAME-RY-GAME STATISTICS

MISCELLANEOUS STATS/SAN DIEGO STATE RECORD									
2021-	22 Season		Career						
Category	Games	SDSU W/L	Games	SDSU W/L					
Double-Figure Scoring	0	0-0	0	0-0					
15-Point Games	0	0-0	0	0-0					
20-Point Games	0	0-0	0	0-0					
Led SDSU in Scoring	0	0-0	0	0-0					
Led SDSU in Rebounding	0	0-0	0	0-0					
Led SDSU in Assists	0	0-0	0	0-0					
Multiple Steals	0	0-0	0	0-0					
One Turnover or Less	0	0-0	0	0-0					

Consecutive Games	Current	Long
Double-Figure Scoring	-	
Consecutive Games Played	-	
Without Fouling Out	-	
With A Steal	-	
One Turnover or Less		

<sup>\* -</sup> Denotes an active streak

IOHNG	VII ID		CTATICI	
JUHNS	UN JK.	CAREER	SIAIISI	1172

		,,,,,,,,,,,,,,,,,,,,,,,,,,,,,,,,,,,,,,,																	
Year	G-GS	MinAvg.	FG-FGA	Pct.	3P-3PA	Pct.	FT-FTA	Pct.	OR	DR	Reb	Avg.	PF-D	AT	TO	BS	ST	Pts	Avg.
21-22	0-0	0-0.0	0-0	.000	0-0	.000	0-0	.000	0	0	0	0.0	0-0	0	0	0	0	0	0.0

**Points** 

Season 2 vs. UNLV (1/24/22) Career 6 vs. Wyoming (1/30/21)

Rebounds

Season 1 vs. Colorado State (1/8/22) Career 2 at Air Force (1/24/21)

Assists Season

Career

Field Goals

Season 1 vs. UNLV (1/24/22) Career 2 vs. Wyoming (1/30/21) 2 at Air Force (1/24/21)

Z UI AII TOICE (1/ Z7/ Z1/

Field Goals Attempted

Season 3 vs. Long Beach State (11/30/21) Career 3 vs. Long Beach State (11/30/21) 3 at Air Force (1/24/21)

**Three-Point Field Goals** 

Season Career

**Three-Point FG Attempted** 

Season 1 vs. UNLV (1/24/22) Career 2 vs. Long Beach State (11/30/21)

Free Throws

Season Career

2 vs. Wyoming (1/30/21)

Free Throws Attempted

Season

Career 2 vs. Wyoming (1/30/21) 2 at Air Force (1/24/21)

Steals

Season 1 vs. Long Beach State (11/30/21)

1 vs. Georgetown (11/25/21)
Career 1 vs. Long Beach State (11/30/21)

1 vs. Georgetown (11/25/21)

**Blocked Shots** 

Season 1 vs. UNLV (1/24/22) Career 1 vs. UNLV (1/24/22)

**Minutes Played** 

Season 3:13 vs. New Mexico (1/31/22) Career 3:44 vs. St. Katherine (12/2/20)



# 14 • CADE ALGER

FORWARD ● 6-9 ● 190 ● SOPHOMORE - SQ RIPON, CALIF. (RIPON CHRISTIAN HIGH/SEATTLE U)

2020-21 - Academic All-Mountain West

### **Quick Hits**

A non-scholarship player in his second season and has 14 appearances as an Aztec.

### **Season Highlights**

- Made his season debut vs. Georgetown (11/25) and picked up the first steal of his career.
- Played a season-best 2:53 vs. Long Beach State (11/30), where he matched his career-high with three shots
- Scored his first bucket of the year vs. UNLV (1/24)

### As a Sophomore (2021-22 Season)

Made his season debut vs. Georgetown (11/25) where he picked up the first steal of his career.

### As a Redshirt Freshman (2020-21 Season)

- Made his collegiate debut vs. UC Irvine (11/27).
- Saw a season-high 3:44 of action vs. St. Katherine (12/2).
- Recorded his first collegiate points at Air Force (1/22).
- Scored four points and grabbed the first two rebounds of his career at Air Force (1/24).
- Went 2-of-2 from the floor & the line against Wyoming (1/30) to set a career-high w/ 6 pts.
- Scored in back-to-back games (at Air Force 1/22 & 1/24) for the first time in his college career.
- Five consecutive appearances (Jan. 22 at Air Force-to-Feb. 8 vs. San Jose State) are a career-high.

### As a Freshman at Seattle U (2019-20 Season)

Utilized his redshirt season.

### High School

- A graduate of Ripon (Calif.) Christian High School.
- As a senior averaged 18.0 points, 13.2 rebounds and 3.0 assists (according to MaxPreps.com) and finished his career with more than 1,000 points.
- Led his team to a 20-11 record, 10-2 in Trans Valley League (TVL) play, and a berth in the CIF state tournament in 2018-19 and a two-time first-team All-TVL selection.
- In his senior year (2018-19) was named a first-team Front Row Preps All-Region and CalHiSports.
   com All-State performer as well as D5 Scholar Athlete of the Year.
- As a junior, led the team to the CIF Sac-Joaquin Division 6 Section championship, was named Modesto Bee All-District Team and earned the CIF Sac-Joaquin Sportsmanship Award.

	2021-22 G	AMI	E-BY-	GAN	NE STA	TIST	ICS				
Opponent	GS MP	FG	3FG	FT	O-D-R	PF	TP	Α	TO	S	В
UC RIVERSIDE	DNP										
at Brigham Young	DNP										
ARIZONA STATE	DNP										
UT ARLINGTON	DNP										
vs. Georgetown	11	0-0	0-0	0-0	0-0-0	0	0	0	0	1	0
vs. Southern California	DNP										
LONG BEACH STATE	3	0-3	0-2	0-0	0-0-0	1	0	0	0	1	0
at Michigan	DNP										
CAL STATE FULLERTON	DNP										
vs. Saint Mary's	DNP										
UC SAN DIEGO	1	0-0	0-0	0-0	0-0-0	0	0	0	_1_	0	0
SAN DIEGO CHRISTIAN	Canceled										
at UNLV	DNP										
COLORADO STATE	2	0-0	0-0	0-0	0-1-1	0	0	0	0	0	0
at New Mexico	Postponed										
BOISE STATE	DNP										
UNLV	2	1-2	0-1	0-0	0-0-0	0	2	0	0	0	1
at Utah State	DNP										
NEW MEXICO	3	0-1	0-0	0-0	0-0-0	0	0	0	0	0	0
at Colorado State	DNP										
NEVADA	DNP										
at San Jose State	DNP										
AIR FORCE	DNP										
UTAH STATE											
at Fresno State											
at Boise State											
SAN JOSE STATE											
at Wyoming											
FRESNO STATE											
at Nevada											

(AL-jer)

#### MISCELLANEOUS STATS/SAN DIEGO STATE RECORD 2020-21 Season Career SDSU W/I Double-Figure Scoring 0-0 0-0 15-Point Games 0-0 0-0 Led SDSU in Scoring 0-0 በ-በ Led SDSU in Rebounding 0-0 0-0 Led SDSU in Assists 0-0 0-0 **Multiple Three-Pointers** 0-0 0-0 One Turnover or Less 6-0 13-1 **Consecutive Games** Long Consecutive Games Played Without Fouling Out 14\* Scoring A Point At Least One Three-Pointer 14\* 14

### **ALGER CAREER STATISTICS**

ALVE	II SAII	FEIL SIVII	01140																
Year	G-GS	MinAvg.	FG-FGA	Pct.	3P-3PA	Pct.	FT-FTA	Pct.	OR	DR	Reb	Avg.	PF-D	AT	TO	BS	ST	Pts	Avg.
20-21	8-0	17-2.1	5-6	.833	0-0	.000	3-5	.600	2	0	2	0.3	1-0	0	1	0	0	13	1.6
21-22	6-0	13-2.2	1-6	.167	0-3	.000	0-0	.000	0	1	1	0.2	1-0	0	1	1	2	2	0.3
TOTAL	14-0	30-2.1	6-12	.500	0-3	.000	3-5	.600	2	- 1	3	0.2	2-0	0	2	- 1	2	15	1.1

One Turnover or Less
\* - Denotes an active streak

Season 15 at Utah State (1/26/22) 23 at Fordham (1/27/21)\* Career

#### Rebounds

6 vs. UC Riverside (11/9/21) Season Career 6 vs. UC Riverside (11/9/21)

6 vs. Rhode Island (2/27/21)\*

### **Assists**

2 at Utah State (1/26/22) Season 2 vs. Colorado State (1/8/22) 2 vs. UC San Diego (12/22/21) 2 vs. Cal State Fullerton (12/8/21)

5 vs. Rhode Island (2/27/21)\* Career

### Field Goals

5 at Utah State (1/26/22) 5 at UNLV (1/1/22) 8 at Fordham (1/27/21)\* Career

**Field Goals Attempted** 

9 at Utah State (1/26/22) Season Career 15 at Fordham (1/27/21)\*

### **Three-Point Field Goals**

3 at Utah State (1/26/22) Season Career 7 at Fordham (1/27/21)\*

### Three-Point FG Attempted

5 at Utah State (1/26/22) Career 11 at Fordham (1/27/21)\*

### Free Throws

5 vs. Colorado State (1/8/22) Season Career 8 vs. Rhode Island (2/27/21)\*

### Free Throws Attempted

6 vs. Colorado State (1/8/22) Season 9 vs. Rhode Island (2/27/21)\* Career

### Steals

3 vs. New Mexico (1/31/22) Season Career 3 vs. New Mexico (1/31/22) 3 vs. Richmond (3/4/21)\*

### **Blocked Shots**

2 vs. Colorado State (1/8/22) 2 at UNLV (1/1/22) 2 vs. Long Beach State (11/30/21)

Career 3 vs. Rhode Island (2/27/21)\*

### Minutes Played

20:41 vs. Colorado State (1/8/22) Season Career 34 vs. Rhode Island (2/27/21)\*

\* - at Duauesne



# 20 ● CHAD BAKER-MAZARA

GUARD • 6-7 • 190 • SOPHOMORE - TR SANTO DOMINGO, DOMINICAN REPUBLIC (SPIRE ACADEMY (OHIO)/DUQUESNE)

### **Quick Hits**

- One of 15 players nationally to average 15.6 points, 4.7 rebounds, 1.9 assists, 1.6 steals and 1.4 blocks per 40 minutes played, 1-of-4 to return this season and the only underclassman in
- His 41.7 percent from the bonus distance last year was the second highest for a freshman in Duguesne history, led the team, and would have ranked No. 4 on SDSU's Division I freshman
- One of two players in the nation last year to go at least 5-of-5 from distance, dish out at least five assists and nab at least three steals in a game. Baker-Mazara did it against Rhode Island
- Is believed to be the first Aztecs basketball player to hail from the Dominican Republic.

- Made his Aztec debut vs. UC Riverside (11/9) where he equaled his career-best w/ 6 rebs.
- Against UT Arlington (11/20), picked up his first assist as an Aztec.
- Recorded season-bests in points (7), 3-pointers (1), minutes (18) & blocks (2) vs. Long Beach
- Matched his season bests w/7 points & one 3-pointer at Michigan (12/4).
- Set season-highs in FGs (3) & assists (2) vs. UC San Diego (12/22).
- Notched a season-high with 11 points at UNLV (1/1) where he was 5-of-6 from the floor, including going 1-of-1 from thet bonus distance.
- Set new season-best w/ 14 points vs. No. 20 Colorado State (1/8).
- Matched a season-best with two steals vs. UNLV (1/24).
- Notched a season-best 15 points and sank multiple 3-pointers for the first time as an Aztec at Utah State (1/26).

### As a Freshman at Duquesne (2020-21 Season)

A-10 Rankings: 3rd in 3-point field goal percentage. 11th in blocked shots NCAA Rankings: 268 in blocked shots per game

- Has scored 95 of his 109 points this season in the last 14 games and 67 in the last 9 games.
- Has appeared in the scoring column in 30 of his 35 career games, including 16 of 20 games as
- In 19 career games in which he has made at least one 3-pointer his team is 14-5, including 7-2 as an Aztec, and in those games he is shooting .543 from the bonus distance (38-of-70).
- Through his first 9 MW games, he's averaging 8.8 points, 1.8 boards, 0.8 blocks and 0.9 steals, while shooting 26-of-52 FG (.500), 13-of-24 3FG (.542) & 14-of-17 FT (.824).
- In 5 conference home games this year is shooting .417 from the field, .385 from distance and .889 from the line.
- In 12 true career road games averages 8.3 points & 2.2 rebounds while shooting 36-of-83 (.434) from the field, 17-of-41 (.415) from beyond the arc and 10-of-15 (.667) from the line.

_		74		<u> </u>			ш.				
Opponent	GS MP	FG	3FG	FT	O-D-R	PF	TP	Α	TO	S	В
UC RIVERSIDE	14	1-4	0-1	4-5	0-6-6	0	6	0	0	0	_1
at Brigham Young	7	1-5	0-2	0-0	0-1-1	2	2	0	_1_	0	0
ARIZONA STATE	- 11	1-4	0-1	2-2	1-1-2	1	4	0	0	1	_1
UT ARLINGTON	10	0-3	0-1	2-2	0-0-0	2	2	1	1	0	_1
vs. Georgetown	6	0-1	0-0	0-0	0-1-1	0	0	0	0	0	0
vs. Southern California	6	0-1	0-1	0-0	0-0-0	- 1	0	0	0	0	0
LONG BEACH STATE	18	2-7	1-3	2-2	0-2-2	0	7	1	1	1	2
at Michigan	8	2-4	1-2	2-2	0-1-1	-1	7	0	0	0	0
CAL STATE FULLERTON	13	2-5	1-2	0-0	0-3-3	1	5	2	1	0	0
vs. Saint Mary's	8	1-2	1-1	0-0	0-1-1	2	3	0	0	0	0
UC SAN DIEGO	10	3-6	0-1	0-0	0-0-0	0	6	2	0	2	0
SAN DIEGO CHRISTIAN	Canceled										
at UNLV	18	5-6	1-1	0-0	0-5-5	2	-11	0	3	1	2
COLORADO STATE	21	4-8	1-4	5-6	2-0-2	2	14	2	- 1	1	2
at New Mexico	Postponed										
BOISE STATE	DNP										
UNLV	9	1-3	0-1	0-0	0-2-2	2	2	1	1	2	_1
at Utah State	17	5-9	3-5	2-4	0-0-0	2	15	2	1	2	_1
NEW MEXICO	11	3-6	2-3	0-0	0-2-2	2	8	0	2	3	0
at Colorado State	8	0-4	0-2	0-0	1-1-2	1	0	0	0	1	0
NEVADA	10	0-2	0-2	0-0	0-2-2	- 1	0	0	0	0	0
at San Jose State	13	3-6	0-1	2-2	0-2-2	3	8	0	0	0	2
AIR FORCE	15	2-5	2-3	3-3	0-0-0	1	9	0	1	0	0
UTAH STATE											
at Fresno State											
at Boise State											
SAN JOSE STATE											
at Wyoming											
FRESNO STATE											
at Nevada											_

2021-22 GAME-BY-GAME STATISTICS

(MUH-zar-uh)

### MISCELLANEOUS STATS/SAN DIEGO STATE & DUQUESNE RECORD

2021-	22 Season		Career	
Category	Games	SDSU W/L	Games	SDSU & DU W/L
Double-Figure Scoring	3	2-1	8	6-2
15-Point Games	1	0-1	5	4-1
Led SDSU in Scoring	0	0-0	3	3-0
Led SDSU in Rebounding	0	0-0	0	0-0
Led SDSU in Assists	0	0-0	1_	1-0
Multiple Three-Pointers	3	2-1	9	6-3
One Turnover or Less	16	12-4	28	17-11

Consecutive Games	Current	Lone
Consecutive Games Played	7	10
Without Fouling Out	22	22
Scoring A Point	2	10
At Least One Three-Pointer	1	
One Turnover or Less	4	- 1

<sup>\* -</sup> Denotes an active streak

BAKE	R-MA	ZARA CAR	EER STAT	<u> </u>	5												*-	at Duquesi	ne
Year	G-GS	MinAvg.	FG-FGA	Pct.	3P-3PA	Pct.	FT-FTA	Pct.	OR	DR	Reb	Avg.	PF-D	AT	TO	BS	ST	Pts	Avg.
20-21*	15-13	366-24.4	46-105	.438	25-60	.417	26-32	.813	10	33	43	2.9	45-4	17	13	13	15	143	9.5
21-22	20-0	232-11.6	36-91	.396	13-37	.351	24-28	.857	4	30	34	1.7	26-0	11	13	13	14	109	5.5
TOTAL	25_12	509-17 1	22-106	/110	29_07	202	50-60	633	1/	62	77	2 2	71_/	26	26	26	20	252	7 2

### Points

Season 2 vs. New Mexico (1/31/22) 2 vs. UNLV (1/24/22)

Career 2 vs. New Mexico (1/31/22) 2 vs. UNLV (1/24/22) 2 vs. San Jose State (2/8/21)

2 vs. Texas Southern (11/5/19)

### Rebounds

Season 1 vs. UNLV (1/24/22) 1 vs. Colorado State (1/8/22) Career 1 vs. UNLV (1/24/22)

1 vs. Colorado State (1/8/22) 1 vs. San Jose State (2/8/21) 1 vs. UC Irvine (11/27/20)

### Assists

Season Career

1 vs. New Mexico (1/31/22) 1 vs. New Mexico (1/31/22) 1 vs. Wyoming (1/30/21)

1 at Air Force (1/22/21) 1 vs. St. Katherine (12/2/20) 1 vs. New Mexico (2/11/20)

1 vs. Cal Poly (12/28/19)

### Field Goals

Season 1 vs. New Mexico (1/31/22) 1 vs. UNLV (1/24/22)

Career 1 vs. New Mexico (1/31/22) 1 vs. UNLV (1/24/22)

1 vs. San Jose State (2/8/21) 1 vs. Wyoming (1/28/21) 1 vs. Texas Southern (11/5/19)

### **Field Goals Attempted**

Season 1 vs. New Mexico (1/31/22) 1 vs. UNLV (1/24/22)

1 vs. Long Beach State (11/30/21) 1 vs. Georgetown (11/25/21)

Career 2 vs. San Diego Christian (12/18/19) 2 vs. Texas Southern (11/5/19)

### **Three-Point Field Goals**

Season Career

### Three-Point FG Attempted

Season

Career 1 vs. San Diego Christian (12/18/19)

### **Free Throws**

Season Career

1 vs. Cal Poly (12/28/19)

### Free Throws Attempted

Season

Career 2 vs. Cal Poly (12/28/19)

### Steals

Season 1 vs. UNLV (1/24/22) Career 1 vs. UNLV (1/24/22)

1 vs. San Jose State (2/8/21) 1 vs. Wyoming (1/30/21) 1 at Air Force (1/22/21)

1 vs. Texas Southern (11/5/19)

### **Blocked Shots**

Season Career

### Minutes Played

eason 3:13 vs. New Mexico (1/31/22) areer 4 vs. San Diego Christian (12/18/19)



# 21 • JARED BARNETT

GUARD ● 6-1 ● 145 ● JUNIOR - SQ PLAYA VISTA, CALIF. (WESTCHESTER HIGH)

2020-21 - Mountain West Scholar-Athlete, Academic All-Mountain West

### **Quick Hits**

A non-scholarship player who has appeared in 25 games in two-plus seasons as an Aztec.

### Season Highlights

- Made his season debut vs. Georgetown (11/25) and attempted his first shot of the campaign.
- Played a season-best 2:53 vs. Long Beach State (11/30).
- Scored his first bucket of the season vs. UNLV (1/24).

### As a Junior (2021-22 Season)

Made his season debut vs. Georgetown (11/25) where he attempted his first shot of the campaign.

### As A Sophomore (2020-21 Season)

- Made his season debut vs. UC Irvine (11/27) and grabbed his first collegiate rebound.
- In a season-high 3:44 vs. St. Katherine (12/2) picked up his first assist and attempted his first shot of the season.
- Scored vs. Wyoming (1/28) & vs. San Jose State (2/8).

### As A Freshman (2019-20 Season)

- Made his collegiate debut vs. Texas Southern (11/5).
- Bucket came vs. Texas Southern where he also picked up his steal.

### **High School**

- A 2019 graduate of Westchester High School in Los Angeles, Calif.
- Earned second-team All-Western League honors as a senior after averaging 13.0 points, 6.0 assists and 3.0 rebounds per game.

	2021-22 G	AM	E-BY-	GAN	ne sta	TIST	ICS				
Opponent	GS MP	FG	3FG	FT	O-D-R	PF	TP	Α	TO	S	В
UC RIVERSIDE	DNP										
at Brigham Young	DNP										
ARIZONA STATE	DNP										
UT ARLINGTON	DNP										
vs. Georgetown	1	0-1	0-0	0-0	0-0-0	0	0	0	0	0	0
vs. Southern California	DNP										
LONG BEACH STATE	3	0-1	0-0	0-0	0-0-0	0	0	0	0	0	0
at Michigan	DNP										
CAL STATE FULLERTON	DNP										
vs. Saint Mary's	DNT										
UC SAN DIEGO	2	0-0	0-0	0-0	0-0-0	0	0	0	0	0	0
SAN DIEGO CHRISTIAN	Canceled							_		_	_
at UNLV	2	0-0	0-0	0-0	0-0-0	0	0	0	1	0	0
COLORADO STATE	2	0-0	0-0	0-0	0-1-1	0	0	0	0	0	0
at New Mexico	Postponed										
BOISE STATE	DNP 2		0.0	0.0	101	_	•	_	_	_	_
UNLV	Z DNP	1-1	0-0	0-0	1-0-1	0	2	0	0	1	0
at Utah State		1-1	0.0	0.0	0.0.0	_	2	_	_	_	_
NEW MEXICO at Colorado State	3 DNP	1-1	0-0	0-0	0-0-0	0		_1_	0	0	0
NEVADA	DNP									_	_
at San Jose State	DNP										_
AIR FORCE	DNP							_		_	_
UTAH STATE	DINT									_	_
at Fresno State											_
at Boise State											_
SAN JOSE STATE										_	_
at Wyoming								_		_	_
FRESNO STATE										_	_
at Nevada											_
ui iiviuuu										_	_

#### MISCELLANEOUS STATS/SAN DIEGO STATE RECORD 2020-21 Season Caree <u>Category</u> <u>Double-Figure Scoring</u> SDSU W/L Games SDSU W/I Games 0-0 0-0 15-Point Games 0-0 0-0 Led SDSU in Scoring 0-0 0-0 Led SDSU in Rebounding 0-0 0-0 Led SDSU in Assists 0-0 0-0 **Multiple Three-Pointers** 0-0 0-0 One Turnover or Less 7-0 **Consecutive Games** Current Long Consecutive Games Played Without Fouling Out 25 25\* Scoring A Point 2 2\* At Least One Three-Pointer One Turnover or Less 25\*

### BARNETT CAREER STATISTICS

PANI	TELL O	AILLIN JIF	11131163																
Year	G-GS	MinAvg.	FG-FGA	Pct.	3P-3PA	Pct.	FT-FTA	Pct.	OR	DR	Reb	Avg.	PF-D	AT	TO	BS	ST	Pts	Avg.
19-20	10-0	16-1.6	1-6	.167	0-1	.000	1-2	.500	0	0	0	0.0	5-0	2	2	0	1	3	0.3
20-21	8-0	17-2.1	2-3	.667	0-0	.000	0-0	.000	0	2	2	0.3	1-0	4	3	0	3	4	0.5
21-22	7-0	16-2.3	2-4	.500	0-0	.000	0-0	.000	1	1	2	0.3	0-0	1	1	0	1	4	0.6
TOTAL	25-0	49-2.0	5-13	.385	0-1	.000	1-2	.500	1	3	4	0.2	6-0	7	6	0	5	11	0.4

**Points** 

Season 9 vs. Air Force (2/12/22) Career 25 at Pepperdine (1/25/20)\*

Rebounds

Season 5 vs. Air Force (2/12/22) 5 vs. UNLV (1/24/22) Career 11 vs. Santa Clara (2/15/18)\*

**Assists** 

Season 1 at Utah State (1/26/22) Career 2 vs. Pacific (1/16/20)\* 2 vs. Grambling (12/15/18)\*

Field Goals

Season 4 vs. Georgetown (11/25/21)
Career 9 at Pepperdine (1/25/20)\*
9 vs. Maine (11/16/19)\*

Field Goals Attempted

Season 7 vs. Georgetown (11/25/21) Career 12 at Pepperdine (1/25/20)\*

### **Three-Point Field Goals**

Season

Career 1 at San Francisco (2/27/20)\* 1 at Pepperdine (1/25/20)\* 1 vs. Pepperdine (2/1/18)\*

**Three-Point FG Attempted** 

Season 1 vs. UC Riverside (11/9/21) Career 1 vs. UC Riverside (11/9/21) 1 vs. Santa Clara (3/5/20)\* 1 at San Francisco (2/27/20)\* 1 at Pepperdine (1/5/20)\* 1 vs. Pepperdine (2/1/18)\*

1 vs. Pepperdine (2/1/18)\*
1 at San Diego (1/18/18)\*
1 vs. Oklahoma (11/24/17)\*
1 vs. Walla Walla (11/14/17)\*

Free Throws

Season 3 vs. Air Force (2/12/22) 3 vs. New Mexico (1/31/22) Career 6 at Pepperdine (1/25/20)\* 6 at San Diego (2/21/19)\*

**Free Throws Attempted** 

Season 4 vs. Air Force (2/12/22) 4 vs. New Mexico (1/31/22) Career 12 vs. Florida A&M (12/16/19)\*

<u>Steals</u>

Season 1 at Utah State (1/26/22) Career 4 vs. Ball State (12/25/19)\*

### **Blocked Shots**

Season 1 vs. Air Force (2/12/22) 1 vs. Nevada (2-6-22) 1 vs. New Mexico (1/31/22) 1 vs. UNLV (1/24/22) 1 vs. Boise State (1/22/22) 1 vs. Colorado State (1/8/22) 1 vs. UC San Diego (12/22/21)

1 vs. Long Beach State (11/30/21)

1 vs. UC Riverside (11/9/21)
Career 4 at Saint Mary's (1/30/20)\*

4 at Santa Clara (1/6/18)\*

Minutes Played

Season 15:03 vs. New Mexico (1/31/22) Career 38 at Santa Clara (1/6/18)\*

\* - at Portland



# 22 • TAHIROU DIABATE

FORWARD • 6-9 • 225 • SENIOR - TR (tuh-HERO DEE-uh-BOT-aye)
BAMAKO, MALI (TEIKYO NAGAOKA HIGH (NIIGATA, JAPAN)/PORTLAND)

### **Quick Hits**

- A transfer who is immediately available and has one year of eligibility remaining.
- Opted out of the 2020-21 season.
- Has appeared in the scoring column in 97-of-106 career games & 67 of the last 72 games in which
  he has competed
- Speaks five languages: Bambara (native language of Mali), English, French, Spanish and Japanese.

### Season Highlights

- Made his Aztec debut vs. UC Riverside (11/9) with a block, two boards and one point.
- Versus Georgetown (11/25), had his best outing as an Aztec with 8 pts (4-of-7 FG) & 3 rebs (2 on the offensive glass) in 11 mins.
- Grabbed a season-high four rebounds vs. Long Beach State (11/30).
- Equaled his season-best with four rebounds at UNLV (1/1).
- Played a season-high 11:21 vs. UNLV (1/24) where he also grabbed a season-best 5 boards.
- Set a season-high playing 11:23 at Utah State (1/26) where he also established season-highs in steals and equaled a season-best in blocks.
- Played a season-high 15:03 vs. New Mexico (1/31).

### As A Senior at Portland (2020-21 Season)

Did not compete.

### As A Junior at Portland (2019-20 Season)

WCC Rankings: No. 7 in offensive rebounds, No. 8 in blocks, No. 17 in rebounds

- A starter in all 31 games in which he appeared.
- Shot .500+ in 23 games, including a streak of 15 games from: at San Jose State (11/10)-to-vs.
   San Francisco (1/4).
- Led the team in offensive boards and ranked No. 2 in FG%, blocks, rebounds, defensive boards, FTA, FTM & FGM.

### As A Sophomore at Portland (2018-19 Season)

WCC Rankings: No. 13 in blocks

- Led the team with a .544 FG% and ranked No. 2 in offensive rebounds & blocks.
- Ranked in the top-5 on the squad in steals, rebounds, points, FGA, FGM, FTM.

### As A Freshman at Portland (2017-18 Season)

WCC Rankings: No. T-11 in blocks

- Made his collegiate debut vs. Portland State (11/11).
- Reached double-figure scoring eight times, including a season-high 19 points vs. Pepperdine (2/1).

### **Trending**

- In 13 career games against Mountain West opposition shoots 52.8 percent (19-of-36 FG) and averages 3.7 points and 3.2 rebounds.
- Did not play from Dec. 4 (at Michigan) to Dec. 17 (vs. Saint Mary's), a span of three games. It's
  the first time in his collegiate career that he had missed consecutive games.
- One of two active 6-9 or taller players who began their collegiate career in 2017-18 to have a
  career field goal percentage of at least .542, 3-point percentage of at least .375 and a minimum
  of 425 rebounds. (also: Theo John of Duke).
- In 38 career true road games, is shooting .516 (114-of-221) and averages 7.4 points & 4.2 rebounds.
- In his last two games is averaging 5.5 points, 3.0 rebounds and 1.0 blocks.

	2021-	22 G	AMI	E-BY-	GAN	NE STA	TIST	ICS				
Opponent	GS	MP	FG	3FG	FT	O-D-R	PF	TP	Α	TO	s	В
UC RIVERSIDE		10	0-1	0-1	1-2	0-2-2	1	1	0	0	0	1
at Brigham Young		10	0-1	0-0	1-2	0-3-3	1	1	0	0	0	0
ARIZONA STATE		4	0-2	0-0	0-0	0-0-0	_1_	0	0	0	0	0
UT ARLINGTON		DNP										
vs. Georgetown		11	4-7	0-0	0-0	2-1-3	2	8	0	1	0	0
vs. Southern California		3	0-0	0-0	0-0	0-1-1	1	0	0	1	0	0
LONG BEACH STATE		10	1-4	0-0	1-2	2-2-4	1	3	0	0	0	_1
at Michigan		INJ										
CAL STATE FULLERTON		INJ										_
vs. Saint Mary's		DNP										
UC SAN DIEGO		5	1-1	0-0	0-0	1-0-1	0	2	0	0	0	1
SAN DIEGO CHRISTIAN	Can	celed										_
at UNLV		5	0-4	0-0	0-0	2-2-4	0	0	0	0	0	0
COLORADO STATE		8	0-0	0-0	0-0	0-2-2	4	0	0	0	0	_1
at New Mexico	Pos	tponed										_
BOISE STATE		5	1-1	0-0	0-0	0-1-1	0	2	0	0	0	_1
UNLV		11_	1-1	0-0	0-0	1-4-5	4	2	0	0	0	_1
at Utah State		11_	1-2	0-0	0-0	0-2-2	2	2	1	1	1	0
NEW MEXICO		15	1-3	0-0	3-4	0-3-3	4	5	0	0	0	_1
at Colorado State		9	2-6	0-0	0-0	3-1-4	3	4	0	1	0	0
NEVADA		6	1-3	0-0	0-0	1-0-1	2	2	0	1	0	_1
at San Jose State		DNT										
AIR FORCE		9	3-3	0-0	3-4	1-4-5	2	9	0	1	0	_1
<u>utah state</u>												_
at Fresno State												_
at Boise State												_
SAN JOSE STATE												
at Wyoming												_
FRESNO STATE												_
at Nevada												_

### MISCELLANEOUS STATS/PORTLAND & SAN DIEGO STATE RECORD

2021-	22 Season		Career	
Category	Games	SDSU W/L	Games	SDSU & UP W/L
Double-Figure Scoring	0	0-0	26	7-19
15-Point Games	0	0-0	7	2-5
Led SDSU in Scoring	0	0-0	8	1-7
Led SDSU in Rebounding	0	0-0	20	4-16
Led SDSU in Assists	0	0-1	1	0-1
One Turnover or Less	16	11-5	65	29-36

Current	Long
1	74
16	28
7	35
16	16*
	1 16 7

<sup>\* -</sup> Denotes an active streat

DIAB	<u>ate ca</u>	REER STA	<u> </u>															* - at Po	rtland
Year	G-GS	MinAvg.	FG-FGA	Pct.	3P-3PA	Pct.	FT-FTA	Pct.	OR	DR	Reb	Avg.	PF-D	ΑT	TO	BS	ST	Pts	Avg.
17-18*	30-22	593-19.8	80-142	.563	1-4	.250	30-57	.526	43	82	125	4.2	73-2	4	34	24	19	191	6.4
18-19*	32-17	443-13.8	74-136	.544	0-0	.000	33-65	.508	32	70	102	3.2	85-2	4	45	24	17	181	5.7
19-20*	31-31	635-20.5	118-214	.551	2-3	.667	61-107	.570	55	102	157	5.1	93-5	13	62	25	19	299	9.6
21-22	16-0	130-8.1	16-39	.410	0-1	.000	9-14	.643	13	28	41	2.6	28-0	1	6	9	1	41	2.6
TOTAL	109-70	1,801-16.5	288-531	.542	3-8	.375	133-243	.547	143	282	425	3.9	279-9	22	147	82	56	712	6.5

### SFASON/CARFFR HIGHS

9 vs. UT Arlington (11/20/21) Season 12 vs. San Jose State (2/8/21)

### Rebounds

8 at San Jose State (2/9/22) 8 at San Jose State (2/9/22) 8 vs. Catholic University (12/12/17)\*

**Assists** 

Season 2 at San Jose State (2/9/22) 3 vs. UC Irvine (11/27/20)

Field Goals

3 at San Jose State (2-9-22) 3 vs. Nevada (2/6/22) 5 vs. Pepperdine (12/6/20) Career

Field Goals Attempted

5 vs. Cal State Fullerton (12/8/21) Season Career 7 at Utah State (1/16/21)

### Three-Point Field Goals

1 vs. New Mexico (1/31/22) Season 1 vs. UNLV (1/24/22) 1 vs. Saint Mary's (12/17/21) 1 vs. Cal State Fullerton (12/8/21) 1 vs. Arizona State (11/18/21) 1 vs. UC Riverside (11/9/21)

1-17x: last: vs. New Mexico (1/31/22)

Three-Point FG Attempted

Career

3 vs. Cal State Fullerton (12/8/21) 3 vs. Georgetown (11/25/21) 3 vs. UC Riverside (11/9/21) 3 vs. Cal State Fullerton (12/8/21) Career 3 vs. Georgetown (11/25/21) 3 vs. UC Riverside (11/9/21) 3 vs. Boise State (2/25/21) 3 at Utah State (1/14/21) 3 vs. UC Irvine (11/27/20)

Free Throws

5 vs. UT Arlington (11/20/21) Season Career 8 vs. San Jose State (2/8/21)

Free Throws Attempted

6 vs. UT Arlington (11/20/21) Season Career 10 vs. San Jose State (2/8/21)

Steals

1 at San Jose State (2/9/22) 1 vs. Boise State (1/22/22) 1 vs. Saint Mary's (12/17/21) 1 vs. Cal State Fullerton (12/8/21) Career 3 vs. Pepperdine (12/6/20)

**Blocked Shots** 

3 vs. UC Riverside (11/9/21) Season Career 3 vs. UC Riverside (11/9/21)

Minutes Played

29:20 vs. Cal State Fullerton (12/8/21) Season 29:20 vs. Cal State Fullerton (12/8/21) Career

\*-at Maryland

# 23 • JOSHUA TOMAIC

FORWARD • 6-9 • 230 • SENIOR - 1L LANZAROTE, CANARY ISLANDS, SPAIN (CANARIAS ACADEMY/MARYLAND)

2020-21 - Mountain West Scholar-Athlete, Academic All-Mountain West, Aztec Scholar-Athlete

### **Quick Hits**

- Is reported to be the first Canarian to compete for an NCAA collegiate basketball program.
- Speaks Spanish, English, German and Croatian.
- Has a 7-1 wing span and can play with his back to the basket, step out and hit from long range as well as run the floor.
- In his first 28 games at SDSU had 128 pts. versus 83 total points in 62 appearances in his three seasons at Maryland and, through his first 24 games as an Aztec had more than doubled his highest single-season point total (57 pts as a freshman in 26 games).

### **Season Highlights**

- Set a career-high with three blocks in the season opener vs. UC Riverside (11/9).
- At Brigham Young (11/12), grabbed a season-best three rebounds.
- Was 5-of-6 from the line, scored 9 points and grabbed 4 boards, all season-bests vs. UT Arlington
- Logged a career-high 29:20 vs. Cal State Fullerton (12/8).
- Hit a 3-pointer in back-to-back games (Cal State Fullerton & vs. Saint Mary's), trailing only a three-game streak at Maryland from 1/11/18-to-1/18/18.
- Scored seven points in nine minutes vs. UNLV (1/24) where he was 2-of-4 from the floor, had a 3-pointer and was 2-of-2 from the charity stripe.
- Against New Mexico (1/31), had his third game of the year with multiple blocks 2 vs. the Lobos.
- Had arguably his best game of the year vs. Nevada (2/6) with 8 points, 5 boards and a block and shots .750 (3-of-4) FG.

### As a Senior (2020-21 Season)

- Made Aztec debut vs. No. 22/21 UCLA (11/25) & in 15 minutes grabbed 3 rebs, had one assist at Nevada and one steal along with 9 pts.
- Set a career-best with 12 points vs. San Jose State (2/8), including going 8-of-10 from the line and equaled his season-high with 7 rebounds.
- .505 FG percentage ranked No. 2 on the team among those with at least double-digit FG attempts.

### As a Junior at Maryland (2019-20 Season)

- Appeared in 16 games, all off the bench.
- Shot .727 (8-of-11) from the floor.
- Scored eight of his 18 points on the season (44.4 percent) in the final three games of the year.
- Played a key role in helping Maryland win a share of the 2020 Big Ten RS championship.

### As A Sophomore at Maryland (2018-19 Season)

- Appeared in 21 games with one starting assignment, vs. Radford.
- Grabbed a season-high five boards vs. North Carolina A&T, which included a season-best two on the offensive glass.

### As A Redshirt Freshman at Maryland (2017-18 Season)

- Appeared in 26 games with one start coming at Indiana.
- Totaled four games with five or more rebounds, including a career-best eight vs. Catholic University.
- In three games, vs. Catholic University, Iowa and Wisconsin, ripped down a season and career-high three offensive rebounds.

### As A Freshman at Maryland (2016-17 Season)

- Utilized his redshirt season.
- Represented Spain in the 2017 FIBA Americas U19 Championships in Cairo, Egypt.

- Had appeared in a career-high 43 consecutive games, dating from the last two games of his Maryland career in 2019-20 to the UNLY game (1/1). The streak was snapped in the Aztecs victory over No. 20 Colorado State (1/8).
- Is the only player on the roster to have competed in multiple NCAA tournaments (in 2018-19 at Maryland and 2020-21 with San Diego State).
- In games in which he has grabbed a minimum of 4 rebounds, his team is 19-4 & he is averaging 6.2 points on 50-of-77 shooting (.649) in those contests & 5.1 boards.
- In his last eight games against Power Conference teams, has a 6-2 record.

	2021-22 (	SAMI	E-BY-	GAN	NE STA	TIST	ICS				
Opponent	GS MP	FG	3FG	FT	O-D-R	PF	TP	Α	TO	S	В
UC RIVERSIDE	18	1-3	1-3	1-2	0-1-1	1	4	1	-1	0	3
at Brigham Young	15	0-1	0-1	0-0	0-3-3	0	0	0	0	0	0
ARIZONA STATE	11	1-2	1-1	0-0	1-0-1	1	3	0	1	0	0
UT ARLINGTON	22	2-2	0-0	5-6	3-1-4	2	9	0	3	0	0
vs. Georgetown	10	0-3	0-3	0-0	0-1-1	0	0	0	0	0	_1
vs. Southern California	8	0-3	0-1	0-0	0-0-0	1	0	1	0	0	0
LONG BEACH STATE	17	0-1	0-1	0-0	1-0-1	2	0	0	0	0	2
at Michigan	16	1-2	0-0	0-1	1-1-2	1	2	1	1	0	_1
CAL STATE FULLERTON	29	2-5	1-3	0-2	2-2-4	1	5	1	1	1	0
vs. Saint Mary's	8	1-1	1-1	0-0	0-0-0	3	3	0	1	1	0
UC SAN DIEGO	12	1-1	0-0	0-0	1-2-3	0	2	1	0	0	0
SAN DIEGO CHRISTIAN	Canceled										
at UNLV	8	0-0	0-0	0-0	0-0-0	2	0	0	0	0	0
COLORADO STATE	INJ										
at New Mexico	Postponed										
BOISE STATE	6	0-2	0-1	0-0	1-0-1	_1_	0	0	0	1	0
UNLV	9	2-4	1-2	2-2	1-2-3	0		1	_1_	0	0
at Utah State	6	0-0	0-0	0-0	0-0-0	1	0	0	2	0	0
NEW MEXICO	14	1-3	1-2	2-2	0-2-2	2	5	1	0	0	2
at Colorado State	7	0-3	0-1	0-0	0-1-1	0	0	0	_1_	0	0
NEVADA	21	3-4	0-0	2-3	2-3-5	0	8	0	0	0	_1
at San Jose State	17	3-4	0-0	2-2	2-6-8	4	8	2	_1_	0	_1
AIR FORCE	9	2-3	0-0	0-0	0-2-2	1	4	0	2	0	0
<u>utah state</u>											
at Fresno State											
at Boise State											
SAN JOSE STATE											
at Wyoming											
FRESNO STATE											
at Nevada											

(toe-MY-itch)

## MISCELLANEOUS STATS/MARYLAND & SAN DIEGO STATE RECORD

2021-	22 Season		Career	
Category	Games	SDSU W/L	Games	UM & SDSU W/L
Double-Figure Scoring	0	0-0	3	2-1
15+ Point Games	0	0-0	0	0-0
Led SDSU in Scoring	0	0-0	0	0-0
Led SDSU in Rebounding	1	1-0	4	4-0
Led SDSU in Assists	0	0-0	1	1-0
10+ Rebound Games	0	0-0	0	0-0

Consecutive Games	Current	Long
Consecutive Games Played	8	43
Without Fouling Out	33	75
Scoring A Point	3	14
Double Figure Scoring	-	1
With At Least One Assist	-	4
Consecutive Starts	-	1

<u>tom</u>	<u>AIC CA</u>	<u>reer stat</u>	<u> </u>															* - at /	Maryland
Year	G-GS	MinAvg.	FG-FGA	Pct.	3P-3PA	Pct.	FT-FTA	Pct.	OR	DR	Reb	Avg.	PF-D	ΑT	TO	BS	ST	Pts	Avg.
17-18*	26-1	230-8.8	20-31	.645	7-15	.467	10-17	.588	17	30	47	1.8	21-0	8	10	6	0	57	2.2
18-19*	20-1	71-3.6	4-9	.444	0-1	.000	0-1	.000	5	11	16	0.8	10-0	0	5	3	0	8	0.4
19-20*	16-0	71-4.4	8-11	.727	0-2	.000	2-4	.500	4	4	8	0.5	12-0	0	0	1	0	18	1.1
20-21	28-1	443-15.8	49-97	.505	5-23	.217	25-36	.694	40	53	93	3.3	74-1	17	22	12	17	128	4.6
21-22	20-0	262-13.1	20-47	.426	6-20	.300	14-20	.700	15	27	42	2.1	23-0	9	15	- 11	3	60	3.0
TOTAL	110-3	1,079-9.8	101-195	.518	18-61	.295	51-78	.654	81	125	206	1.9	140-1	34	52	33	20	271	2.5

## Career

Rebounds 1 vs. UNLV (1/24/22) Season

1 vs. UC San Diego (12/22/21) 1 vs. Long Beach State (11/30/21)

Career 1 vs. UNLV (1/24/22)

1 vs. UC San Diego (12/22/21)

1 vs. Long Beach State (11/30/21)

### **Assists**

Season

Career 1 vs. San Jose State (2/8/21)

### Field Goals

Season Career

### **Field Goals Attempted**

Season

1 vs. Wyoming (1/28/21)

### **Three-Point Field Goals**

Season Career

### **Three-Point FG Attempted**

Career

### **Free Throws**

Season Career

### **Free Throws Attempted**

Season Career

### **Steals** Season

Career

### **Blocked Shots**

Season Career

### Minutes Played

2:26 vs. UNLV (1/24/22) Season 2:26 vs. UNLV (1/24/22)



# 24 • TYLER BROUGHTON

GUARD • 6-4 • 190 • SOPHOMORE - SQ LADERA RANCH, CALIF. (TESORO HIGH)

2020-21 - Mountain West Scholar-Athlete, Academic All-Mountain West

### **Quick Hits**

- A non-scholarship player who is in his second season and has eight appearances as an Aztec.
- Twin brother Triston is a member of the San Diego State men's basketball team.
- A member of the 2019-20 practice squad, helping the team to a 30-2 record, its 12th MW crown and as high as a No. 4 ranking before ending the season at No. 6.

### Season Highlights

- Made his season debut vs. Long Beach State (11/30) and grabbed the first rebound of his career in a career-best 1:51 of action.
- Grabed an offensive rebounds vs. UC San Diego (12/22), his second of the season and his career.

### As A Freshman (2020-21 Season)

- Made his career debut vs. St. Katherine (12/2).
- Had an assist vs. San Jose State (2/8)

### **High School**

- As a high school senior (2018-19) led the team to the Sea View League (SVL) title averaging 12.0 points and 5.0 assists (according to MaxPreps.com) and named the SVL's Most Valuable Player.
- Competed in CIF Southern Section playoffs in each of his two varsity seasons (2017-18 & 2018-19).
- Competed in the North-South Orange County All-Star basketball game in 2019.

- Has at least one rebound in three of his four appearances this season.
- Has not committed a turnover in his collgeiate career.

	2021-22 G	AMI	E-BY-	GAN	ne sta	TIST	ICS				
Opponent	GS MP	FG	3FG	FT	O-D-R	PF	TP	Α	TO	S	В
UC RIVERSIDE	DNP										
at Brigham Young	DNT										
ARIZONA STATE	DNP										
UT ARLINGTON	DNP										
vs. Georgetown	DNT										
vs. Southern California	DNT										
LONG BEACH STATE	2	0-0	0-0	0-0	1-0-1	0	0	0	1	0	0
at Michigan	DNT										
CAL STATE FULLERTON	DNP										
vs. Saint Mary's	DNT										
UC SAN DIEGO		0-0	0-0	0-0	1-0-1	0	00	0	0	0	0
SAN DIEGO CHRISTIAN	Canceled										
at UNLV	DNT										
COLORADO STATE	INJ										
at New Mexico	Postponed										_
BOISE STATE	DNP					_	_	_	_	_	_
UNLV	2	0-0	0-0	0-0	0-1-1	0	0	0	0	0	0
at Utah State	DNT	0.0	0.0	0.0	0.00	•	•	_	•	_	_
NEW MEXICO		0-0	0-0	0-0	0-0-0	0	0	0	0	0	0
at Colorado State	DNT										_
NEVADA	DNP DNT										_
at San Jose State AIR FORCE	DNP										_
UTAH STATE	UNP									_	_
at Fresno State											_
at Boise State										_	_
SAN JOSE STATE								_		_	_
at Wyoming											_
FRESNO STATE										_	_
at Nevada											_
ui itovuuu								_		_	_

MISCELLANEOUS	STATS/SA	N DIEGO STAT	E RECORD	
	2 Season	CDCII W /I	Career	cocii w /i
Category	Games	SDSU W/L	Games	SDSU W/L
Double-Figure Scoring	0	0-0	00	0-0
15-Point Games	0	0-0	0	0-0
Led SDSU in Scoring	0	0-0	0	0-0
Led SDSU in Rebounding	0	0-0	0	0-0
Led SDSU in Assists	0	0-0	0	0-0
Multiple Three-Pointers	0	0-0	0	0-0
One Turnover or Less	4	4-0	8	8-0
Consecutive Games	Current	Long		
Consecutive Games Played	-	3		
Without Fouling Out	8	8*		
Scoring A Point	-	<u>-</u>		
At Least One Three-Pointer				
One Turnover or Less	8	8*		
* - Denotes an active streak				

### TVIED DOGUCUTON CAREER CTATICTICS

IILE	<u>k dku</u>	<u>UGUIUN</u>	CAREER :	<u>CIIAII C</u>	11(2														
Year	G-GS	MinAvg.	FG-FGA	Pct.	3P-3PA	Pct.	FT-FTA	Pct.	OR	DR	Reb	Avg.	PF-D	AT	TO	BS	ST	Pts	Avg.
20-21	4-0	3-0.8	0-1	.000	0-0	.000	0-0	.000	0	0	0	0.0	0-0	1	0	0	0	0	0.0
21-22	4-0	6-1.5	0-0	.000	0-0	.000	0-0	.000	2	1	3	0.8	0-0	0	1	0	0	0	0.0
TOTAL	8-0	9-1.1	0-1	.000	0-0	.000	0-0	.000	2	- 1	3	0.4	0-0	1	1	0	0	0	0.0

## SEASON/CAREER HIGHS Rebounds Season **Assists** Season Field Goals Season Field Goals Attempted **Three-Point Field Goals Three-Point FG Attempted** Free Throws Season **Free Throws Attempted Steals Blocked Shots** Season Minutes Played



# 25 • MAX WILSON

GUARD ● 6-5 ● 190 ● FRESHMAN- HS RESTON, VA. (OAKTON HIGH)

## **Quick Hits**

A non-scholarship player who is in his first season as an Aztec.

### Hiah School

- A 2020 graduate of Oakton High School in Vienna, Va.
- As a senior at Oakton was an honorable mention All-Northern Virginia (NOVA), second-team All-6D North Region, second-team All-Sun Gazette performer and earned Glory Days Grill Tournament of Champions Most Valuable Player distinction.
- Selected to compete in the NOVA Challenge all-star game.
- Competed for Virginia Elite.
- In 2020-21, attended Deerfield (Mass.) Academy.

	2021-22 G	AMI	E-BY-	GAN	NE STA	TIST	ICS			
Opponent	GS MP	FG	3FG	FT	O-D-R	PF	TP	A TO	S	В
UC RIVERSIDE	DNP									_
at Brigham Young	DNT									
ARIZONA STATE	DNP									_
UT ARLINGTON	DNP									_
vs. Georgetown	DNT									_
vs. Southern California	DNT									_
LONG BEACH STATE	DNP									_
at Michigan	DNT									
CAL STATE FULLERTON	DNP									_
vs. Saint Mary's	DNT									_
UC SAN DIEGO	DNP									_
SAN DIEGO CHRISTIAN	Canceled									_
at UNLV	DNT									_
COLORADO STATE	DND									_
at New Mexico	Postponed									_
BOISE STATE	DNP									_
UNLV	DNP									_
at Utah State	DNT									_
NEW MEXICO	DNP									_
at Colorado State	DNT									_
NEVADA	DND								_	_
at San Jose State	DND DNT									_
AIR FORCE UTAH STATE	DNP									_
at Fresno State	DINP									_
at Boise State										_
SAN JOSE STATE										_
at Wyoming										_
FRESNO STATE										_
at Nevada										_
ui nevuuu										_

MISCELLANEOUS	STATS/SA	N DIEGO STAT	TE RECORD	
2021-	22 Season		Career	
Category	Games	SDSU W/L	Games	SDSU W/L
Double-Figure Scoring	0	0-0	0	0-0
15-Point Games	0	0-0	0	0-0
Led SDSU in Scoring	0	0-0	0	0-0
Led SDSU in Rebounding	0	0-0	0	0-0
Led SDSU in Assists	0	0-0	0	0-0
Multiple Three-Pointers	0	0-0	0	0-0
One Turnover or Less	0	0-0	4	4-0
Consecutive Games	Current	Long		
Consecutive Games Played	-			
Without Fouling Out	-	-		
Scoring A Point				
At Least One Three-Pointer	-	<u>-</u>		
One Turnover or Less	-			
* - Denotes an active streak				

TTIES	VII V	MEEN SIA																	
Year	G-GS	MinAvg.	FG-FGA	Pct.	3P-3PA	Pct.	FT-FTA	Pct.	OR	DR	Reb	Avg.	PF-D	ΑT	TO	BS	ST	Pts	Avg.
21-22	0-0	0-0.0	0-0	.000	0-0	.000	0-0	.000	0	0	0	0.0	0-0	0	0	0	0	0	0.0

Points

Season 19 vs. UC San Diego (12/22/21) Career 19 vs. UC San Diego (12/22/21)

Rebounds

Season 13 vs. Saint Mary's (12/17/21) Career 15 at Arizona State (12/10/20)

**Assists** 

Season 2 vs. Air Force (2/12/22) 2 at Colorado State (2/4/22) 2 vs. Cal State Fullerton (12/8/21)

2 vs. Long Beach State (11/30/21) 2 vs. UC Riverside (11/9/21)

Career 4 vs. San José State (3/2/19)

Field Goals

Season 9 vs. UC San Diego (12/22/21) Career 9 vs. UC San Diego (12/22/21)

Field Goals Attempted

Season 14 at UNLV (1/1/22) Career 14 at UNLV (1/1/22)

**Three-Point Field Goals** 

Season 1 vs. Arizona State (11/18/21)
Career 1 vs. Arizona State (11/18/21)

**Three-Point FG Attempted** 

Season 1 at Michigan (12/4/21) 1 vs. Long Beach State (11/30/21) 1 vs. Arizona State (11/18/21) Career 2 at Arizona State (12/10/20)

**Free Throws** 

Season 6 at Brigham Young (11/12/21) Career 8 vs. Nevada (1/7/21)

Free Throws Attempted

Season 12 at Brigham Young (11/12/21)
Career 10 vs. Nevada (1/7/21)

<u>Steals</u>

Season 5 vs. New Mexico (1/31/22) Career 5 vs. New Mexico (1/31/22)

**Blocked Shots** 

Season 4 vs. New Mexico (1/31/22) 4 at UNLV (1/1/22) 4 vs. Georgetown (11/25/21) Career 6 vs. Saint Mary's (12/22/20)

Minutes Played

CAREER

Blocked Shots
No. 3 - 146

**FRESHMAN** 

No 4 - 39

Rebounds

No. 8 - 187

**Blocked Shots** 

Season 31:41 vs. Cal State Fullerton (12/8/21) Career 32 vs. Utah State (2/9/19)

IN THE SDSU RECORD BOOK



## 31 • NATHAN MENSAH

FORWARD ● 6-10 ● 230 ● SENIOR - 3L LABADI, ACCRA, GHANA (FINDLEY PREP (NEV.))

2020-21 - Honorable Mention All-Mountain West, Mountain West All-Defensive Team, Dr. Jim Malik Academic Achievement Award, Aztec Scholar-Athlete

2019-20 - Aztec Scholar-Athlete; 2018-19 - Aztec Scholar-Athlete

Rankings (through the games of Feb. 13)

- NCÃA No. 38 Blocks per Game (2.2), No. 45 Blocks (46), No. 191 Rebounds per Game (6.8), No. 198 - Offensive Rebounds per Game (2.2), No. 282 - Defensive Rebounds per Game (4.6), No. 328 - Rebounds (143)
- <u>MW</u> No. 1 Blocks (2.19/g), No. 6 Offensive Rebounds (2.24/g), No. 7 Rebounds (6.81/q), No. 11 - Defensive Rebounds (4.57/q)

### Quick Hits

- With 11 rebounds vs. Long Beach State (11/30) became the seventh player in the Dutcher/Fisher
  era (since the start of the 1999-00 season) to score 500 points, grab 500 rebounds and block 100
  shots as an Aztec.
- Enters the Utah State game No. 3 on the program's career blocks list with 146 and is No. 41 among active Division I shot blockers.
- Against Long Beach State grabbed 11 rebounds without scoring a point. He is the only Aztec, since
  the start of the 1996-97 season, to grab double-digit rebounds in a game but not appear in the
  scoring column.
- At UNLY (1/1), defensively, according to Synergy Sports, did not allow a point, with his defensive assignment going 0-for-6 from the field in 28:43 of action.

### **Season Highlights**

- Scored 8 points & led all rebounders with 10 boards in the season opener vs. UC Riverside (11/9).
- Led the team, and equaled his career-high with 18 points at Brigham Young (11/12).
- Was a rebound shy of a double double (10 pts, 9 rebs) vs. Arizona State (11/18).
- In two games in the Paycom Wooden Legacy averaged 6.0 pts, 6.5 rebounds, 3.5 blocks & 1.0 steals in 25 mins per game and shot .455 from the floor.
- Had seven blocks in two games (50 minutes played) in the Paycom Wooden Legacy, an average of 5.6 blocks per 40 minutes played.
- Snatched a then season-best 11 rebounds vs. Long Beach State (11/30).
- Pulled down a season-high 13 boards vs. Saint Mary's (12/17).
- Set a career-best with 19 points vs. UC San Diego (12/22) where he sank a single-game high 9 FGs.
- Scored 10 points & grabbed 9 boards vs. Boise State (1/22).
- Established a career-best with 5 steals vs. New Mexico (1/31).

### As A Junior (2020-21 Season)

<u>MW Rankings:</u> 3rd in blocks, 9th in offensive rebounds, 9th in rebounds, 14th in defensive rebounds <u>NCAA Rankings:</u> 64th in blocks, 97th in blocks per game, 170th in rebounds, 251st in offensive rebounds per game, 314th in rebounds per game, 333rd in double doubles

Was one of three players in Div. I to record at least 18 points, 13 rebounds and 6 blocks in a game
(vs. Saint Mary's, 12/22) and among them had the best shooting .889 (8-of-9 FGs) & free throw
percentage 1.000 (2-of-2).

### As A Sophomore (2019-20 Season)

- Due to an injury, was limited to competition in the first 13 games of the season, all starts.
- Despite the limited number of games he played, his 22 blocks would have still ranked ninth in the MW and extrapolated out to 32 games, he would have led the league with 54 blocks.

### As A Freshman (2018-19 Season)

MW Rankings: 5th in blocks, 10th in offensive rebounds, 16th in rebounds.

- Made his collegiate debut against Arkansas-Pine Bluff.
- 187 rebounds and a team-leading 39 blocks rank eighth and fourth, respectively, in SDSU's Division I freshman record book.

### Trending

- One of four players nationally who in 21 or fewer games has blocked at least 46 shots and has at least one made 3-pointer, but is the only one who is 6-9 or taller.
- One of three players this year with a game with at least five steals and four blocks (vs. New Mexico, 1/31/22) and since the 1996-97 season is the second Aztec (Matt Watts vs. San Jose State, 2/27/99).
- Had at least one block (50 total) in 24 straight games, snapped at Colorado State (2/4), & has at least one block in 30 of his last 32 contests.
- His 1.51 blocks per game for his career is the fourth highest among Aztecs who have at least 100 rejections and is higher than SDSU Hall of Fame inductee Michael Cage (1.05).
  - Has recorded multiple blocks in 13 of the last 18 games for a total of 42 swats in that time (2.3 blocks per contest).
- Has at least one block in 37-of-47 MW games & has multiple blocks in 19 of those 37, including matching his career-high 4 in a MW game: at UNLV (1/1) & vs. New Mexico (1/31).

## MENSAH CARFER STATISTICS

MILIA	MENJAH CAREER JIAHJIRJ																		
Year	G-GS	MinAvg.	FG-FGA	Pct.	3P-3PA	Pct.	FT-FTA	Pct.	OR	DR	Reb	Avg.	PF-D	AT	TO	BS	ST	Pts	Avg.
18-19	34-20	642-18.9	72-133	.541	0-0	.000	46-65	.708	80	107	187	5.5	94-4	20	22	39	9	190	5.6
19-20	13-13	263-20.2	37-60	.617	0-0	.000	16-25	.640	27	62	89	6.8	30-0	4	14	22	10	90	6.9
20-21	28-27	600-21.4	88-152	.579	0-3	.000	51-85	.600	56	114	170	6.1	75-2	16	32	39	16	227	8.1
21-22	21-21	524-25.0	63-133	.474	1-3	.333	30-55	.545	47	96	143	6.8	52-0	15	34	46	21	157	7.5
TOTAL	96-81	2,030-21.1	260-478	.544	1-6	.167	143-230	.622	210	379	589	6.1	251-6	55	102	146	56	664	6.9

	2021	-22 (	GAMI	E-BY-	GAN	NE STA	TIST	ICS				
Opponent	GS	MP	FG	3FG	FT	O-D-R	PF	TP	Α	TO	s	В
UC RIVERSIDE	*	24	4-4	0-0	0-2	1-9-10	1	8	2	1	1	2
at Brigham Young	*	23	6-7	0-0	6-12	4-4-8	4	18	0	2	0	_1
ARIZONA STATE	*	30	3-5	1-1	3-4	2-7-9	2	10	1	1	0	_1
UT ARLINGTON	*	21	3-8	0-0	3-5	2-2-4	3	9	1	5	0	3
vs. Georgetown	*	23	1-5	0-0	2-2	2-4-6	2	4	0	2	1	4
vs. Southern California	*	27	4-6	0-0	0-3	1-6-7	2	8	0	0	1	3
LONG BEACH STATE	*	22	0-3	0-1	0-0	2-9-11	4	0	2	2	2	2
at Michigan	*	26	2-5	0-1	0-0	1-4-5	2	4	0	2	0	2
CAL STATE FULLERTON	*	32	2-5	0-0	2-4	5-4-9	1	6	2	4	2	3
vs. Saint Mary's	*	30	2-10	0-0	1-2	5-8-13	3	5	0	2	2	3
UC SAN DIEGO	*	26	9-12	0-0	1-2	2-7-9	1	19	0	0	0	2
SAN DIEGO CHRISTIAN	Co	ınceled										
at UNLV	*	29	3-14	0-0	4-8	5-2-7	2	10	1	1	0	4
COLORADO STATE	*	23	0-2	0-0	0-0	0-3-3	4	0	0	1	2	_1
at New Mexico	Po	stponed										
BOISE STATE	*	33	5-11	0-0	0-1	2-7-9	2	10	0	1	0	_1
UNLV	*	24	4-10	0-0	0-0	0-5-5	2	8	1	1	0	3
at Utah State	*	19	2-3	0-0	0-0	0-4-4	4	4	0	1	2	2
NEW MEXICO	*	20	1-4	0-0	3-4	1-2-3	2	5	1	3	5	4
at Colorado State	*	23	2-5	0-0	0-0	4-3-7	3	4	2	0	1	0
NEVADA	*	17	1-3	0-0	2-2	1-1-2	4	4	0	3	0	_1
at San Jose State	*	23	3-4	0-0	1-2	3-3-6	2	7	0	2	1	1
AIR FORCE	*	28	6-7	0-0	2-2	4-2-6	2	14	2	0	1	3
UTAH STATE												
at Fresno State												
at Boise State												
SAN JOSE STATE												
at Wyoming												
FRESNO STATE												_
at Nevada												

(MENSE-ah)

MISCELLANEOUS STATS/SAN	I DIEGO STATE RECORD
2021-22 Season	Career

Category	Games	SDSU W/L	Games	SDSU W/L
Double-Figure Scoring	6	4-2	26	22-4
15-Point Games	2	1-1	7	6-1
Double-Doubles	0	0-0	5	5-0
10-Rebounding Games	3	3-0	12	12-0
Led SDSU in Scoring	4	2-2	7	4-3
Led SDSU in Rebounding	10	7-3	34	26-8
Led SDSU in Assists	11	1-0	1	1-0
One Turnover or Less	11	7.4	67	48.10

Consecutive Games	Current	Long
Double-Figure Scoring	1	4
Double-Figure Rebounding	-	2
Consecutive Games Played	49	49*
Without Fouling Out	22	22*
Scoring A Point	8	33
With A Block	3	24
One Turnover or Less	1	15

<sup>\* -</sup> Denotes an active streak

### Points

Season 10 vs. Colorado State (1/8/22) Career 14 at Air Force (1/22/21)

### Rebounds

Season 8 at Colorado State (2/4/22) 8 vs. Colorado State (1/8/22) 8 at UNLV (1/1/22)

8 at Colorado State (2/4/22) 8 vs. Colorado State (1/8/22)

8 at UNLV (1/1/22)

### <u>Assists</u>

Career

Season 3 vs. Colorado State (1/8/22)
Career 3 vs. Colorado State (1/8/22)
3 vs. Pepperdine (12/6/20)
3 at UNIV (3/14/19)
3 at Utah State (2/26/19)
3 at Colorado State (2/12/19)

### **Field Goals**

Season 4 vs. Colorado State (1/8/22) 4 at UNLV (1/1/22) 4 vs. Southern California (11/26/21)

Career 5 at Air Force (1/22/21)

### **Field Goals Attempted**

Season 8 vs. Colorado State (1/8/22) 8 at UNLV (1/1/22) Career 9 vs. UCLA (11/25/20) 9 at Brigham Young (11/9/19)

### **Three-Point Field Goals**

1 vs. Southern California (11/26/21)
Career 1 vs. Long Beach State (11/30/21)
1 vs. Southern California (11/26/21)
1 vs. Nevada (11/72)
1 vs. Pepperdine (12/6/20)
1 vs. UNLV (1/26/19)
1 vs. New Mexico (1/15/19)
1 vs. Brown (12/29/18)

1 vs. Long Beach State (11/30/21)

### Three-Point FG Attempted

Season 2 vs. Long Beach State (11/30/21)
Career 3 vs. Pepperdine (12/6/20)

### Free Throws

Season 2 vs. UNLV (1/24/22) 2 vs. Colorado State (1/8/22) Career 4 at Air Force (1/22/21) 4 vs. UC Irvine (11/27/20) 4 vs. Brown (12/29/18)

### **Free Throws Attempted**

Season 4 vs. Boise State (1/22/22) 4 vs. Colorado State (1/8/22) Career 8 vs. UC Irvine (11/27/20)

### Steals

Season 4 at UNLV (1/1/22) Career 4 at UNLV (1/1/22) 4 at Colorado State (2/12/19)

### **Blocked Shots**

Season 2 vs. Colorado State (1/8/22)
Career 2 - 7x; last: vs. Colorado State (1/8/22)

### **Minutes Played**

Season 26:23 vs. Colorado State (1/8/22) Career 26:23 vs. Colorado State (1/8/22)



# 33 • AGUEK AROP

FORWARD ● 6-6 ● 220 ● SENIOR - 3L OMAHA, NEB. (OMAHA SOUTH HIGH) (ah-GWUK ah-ROPE)

### **Quick Hits**

- Only Aztec in the previous two years (2019-20 & 2020-21) to grab more offensive than defensive rebounds (56 offensive, 40 defensive).
- Grabbed 56 offensive rebounds in 496 minutes in the last two seasons, an average of 4.5 offensive boards per 40 minutes played.
- For his career, has offensive (116) and defensive rebounds (117).
- Named the 2016 Nebraska Gatorade Player of the Year after leading Omaha South Prep to a Class
  A state title and a 28-1 record as a junior in high school.

### Season Highlights

- Made his season debut at Brigham Young (11/12) where he was 2-of-2 from the field (4 pts), grabbed three boards, had two steals and an assist.
- In the Paycom Wooden Legacy averaged 6.5 pts. 4.5 rebs. & 1.5 steals in 17.5 minutes & shot .600 from the floor, incl. his first 3-pointer in the last 15 appearances.
- Played a season-high 22:06 at UNLV (1/1), grabbed a career-high 8 rebs & matched a career-high 4 steals.

### As a Junior in 2020-21

- Limited to 20 games, including earning his first seven career starts.
- In 9-of-20 games, totaled more offensive than defensive boards, including a season and career-high five offensive boards vs. San Jose State (2/8).
- For the second consecutive season grabbed more offensive (30) than defensive rebounds (16).
- Scored a career-high 14 points at Air Force (1/22) where he went 5-of-5 from the floor and 4-of-6 from the line.

### As a Sophomore in 2019-20

- Due to injury was limited to 22 games, all off the bench.
- From the floor shot 50.0 percent (32-of-64).
- The only Aztec to record more offensive rebounds (26) than defensive boards (24).
- In 11-of-22 games he had either more offensive than defensive rebounds or the two stats were
  equal.
- In the final six games of the season went 12-of-17 (70.6 percent) from the floor with 12 rebounds, seven on the offensive glass, four blocks and three steals in 12.4 minutes per game.

### As a Freshman in 2018-19

- Made his collegiate debut in the opener vs. Arkansas Pine-Bluff grabbing 2 boards in nine minutes.
- Had at least one offensive rebound in 10-of-11 games to finish the season.
- Had 83 rebounds in just 453 minutes during the season (7.3 rebounds per 40 minutes).

### Trending

- In seven MW games this year, is averaging 3.7 points, 4.3 rebounds, 1.1 steals, 0.9 assists & 0.6 blocks in 17.0 minutes per game.
- In his last 12 games has gone 17-of-39 (.436) from the field, including 2-of-6 (.333) from the bonus distance, grabbed 46 rebounds (4.1/g), 21 on the offensive glass, and totaled 14 steals.
- In 53-of-87 career games, his defensive boards are fewer than or equal to his offensive rebounds.
- When he totals more offensive than defensive boards in a game (28 times), SDSU is 23-5 and in games where his offensive rebounds are greater than or equal his defensive numbers (53 times) SDSU is 42-11.

	2021-22 G	AMI	E-BY-	GAN	ne sta	TIST	ICS				
Opponent	GS MP	FG	3FG	FT	O-D-R	PF	TP	Α	TO	s	В
UC RIVERSIDE	DNP										
at Brigham Young	13	2-2	0-0	0-0	1-2-3	3	4	1	0	2	0
ARIZONA STATE	6	0-1	0-1	0-0	2-0-2	0	0	0	2	0	0
UT ARLINGTON	DNP										
vs. Georgetown	14	2-3	0-0	0-3	2-1-3	0	4	0	1	1	0
vs. Southern California	21	4-7	1-1	0-0	3-3-6	4	9	0	0	2	0
LONG BEACH STATE	10	1-3	1-2	0-0	1-0-1	1	3	0	0	0	0
at Michigan	11	0-1	0-0	0-0	1-3-4	0	0	0	1	0	0
CAL STATE FULLERTON	INJ										
vs. Saint Mary's	11	1-5	0-0	1-2	3-2-5	1	3	1	2	2	0
UC SAN DIEGO	7	1-2	0-0	1-1	0-0-0	2	3	0	1	2	0
SAN DIEGO CHRISTIAN	Canceled										
at UNLV	22	4-8	0-1	1-3	2-6-8	3	9	0	1	4	0
COLORADO STATE	26	4-8	0-1	2-4	5-3-8	2	10	3	2	1	2
at New Mexico	Postponed										
BOISE STATE	22	0-1	0-1	1-4	1-1-2	4	1	2	0	3	0
UNLV	10	0-0	0-0	2-2	1-2-3	0	2	1	1	0	0
at Utah State	8	0-0	0-0	0-0	0-0-0	_1_	0	0	0	0	0
NEW MEXICO	INJ										
at Colorado State	23	2-4	0-0	0-0	4-4-8	4	4	0	2	0	_1
NEVADA	DNP										
at San Jose State	DND										
AIR FORCE	8	0-0	0-0	0-0	0-1-1	_1_	0	0	_1_	0	_1
UTAH STATE											
at Fresno State											
at Boise State											
SAN JOSE STATE											
at Wyoming											
FRESNO STATE											
at Nevada											_

### MISCELLANEOUS STATS/SAN DIEGO STATE RECORD

2021-	22 Season		Career	
Category	Games	SDSU W/L	Games	SDSU W/L
Double-Figure Scoring	1	1-0	5	4-1
15-Point Games	0	0-0	0	0-0
Led SDSU in Scoring	0	0-0	0	0-0
Led SDSU in Rebounding	2	1-1	4	2-2
Led SDSU in Assists	0	0-0	3	2-1
Multiple Steals	6	3-3	11	7-4
One Turnover or Less	11	7-4	68	49-19

Consecutive Games	Current	Long
Consecutive Games Played	1	17
Without Fouling Out	85	85*
Scoring A Point	-	16
One Turnover or Less	1	12

<sup>\* -</sup> Denotes an active streak

### AROP CAREED STATISTICS

ANUI	CANI	LLN JIAIIJ																	
Year	G-GS	MinAvg.	FG-FGA	Pct.	3P-3PA	Pct.	FT-FTA	Pct.	OR	DR	Reb	Avg.	PF-D	ΑT	TO	BS	ST	Pts	Avg.
18-19	31-0	453-14.6	37-83	.446	3-15	.200	19-31	.613	34	49	83	2.7	48-1	30	26	18	17	96	3.1
19-20	22-0	218-9.9	32-64	.500	0-6	.000	5-8	.625	26	24	50	2.3	23-0	8	13	5	8	69	3.1
20-21	20-7	278-13.9	33-68	.485	2-13	.154	15-31	.484	30	16	46	2.3	45-0	13	18	3	14	83	4.2
21-22	15-0	213-14.2	21-45	.467	2-7	.286	8-19	.421	26	28	54	3.6	26-0	8	14	4	17	52	3.5
TOTAL	88-7	1 162-13 2	123-260	473	7-41	171	47-89	528	116	117	222	26	149-1	50	71	30	56	300	3 4

### SEASON/CAREER HIGHS Season Career Rebounds Season Career <u>Assists</u> Season 1 vs. UNLV (1/24/22) Career 1 vs. UNLV (1/24/22) **Field Goals** Season Career Field Goals Attempted 2 vs. UNLV (1/24/22) Season Career 2 vs. UNLV (1/24/22) **Three-Point Field Goals** Career **Three-Point FG Attempted** Season Career **Free Throws** Career **Free Throws Attempted** Season Career Steals Season Career **Blocked Shots** Season Career **Minutes Played** 2:26 vs. UNLV (1/24/22)

2:26 vs. UNLV (1/24/22)



# **42** • TRISTON BROUGHTON

GUARD ◆ 6-4 ◆ 190 ◆ SOPHOMORE - SQ LADERA RANCH, CALIF. (TESORO HIGH)

2020-21 - Mountain West Scholar-Athlete, Academic All-Mountain West

### **Quick Hits**

- A non-scholarship player who is in his second season and has seven appearances as an Aztec.
- Twin brother Tyler is a member of the San Diego State men's basketball team.
- A member of the 2019-20 practice squad, helping the team to a 30-2 record, its 12th MW crown and as high as a No. 4 ranking before ending the season at No. 6.

### Season Highlights

 Recorded collegiate bests with an assist and two shot attempts and played a career-high 2:26 vs. UNLV (1/24).

### As A Freshman (2020-21 Season)

• Made his career debut vs. St. Katherine (12/2).

### High School

- Named an All-Sea View League performer as a sophomore, junior and senior.
- Helped lead the team to the Sea View League championship as a senior (2018-19) averaging 17.0
  points, 6.0 rebounds and 4.0 assists per game.
- Competed in the CIF Southern Section playoffs in each of his three varsity seasons.
- Member of the championship team at the 2018 So Cal Elite Gary Raya Classic where he earned all-tournament honors.
- A three-year team captain.

	2021-22 G	AM	F-RA-	GAN	VE 21A	1121	177				
Opponent	GS MP	FG	3FG	FT	O-D-R	PF	TP	Α	то	S	В
UC RIVERSIDE	DNP										
at Brigham Young	DNT										_
ARIZONA STATE	DNP										
UT ARLINGTON	DNP										_
vs. Georgetown	DNT										_
vs. Southern California	DNT										_
LONG BEACH STATE	2	0-1	0-0	0-0	0-0-0	1	0	0	0	0	0
at Michigan	DNT										
CAL STATE FULLERTON	DNP										_
vs. Saint Mary's	DNT										_
UC SAN DIEGO	DNP										_
SAN DIEGO CHRISTIAN	Canceled										
at UNLV	DNT										
COLORADO STATE	INJ										
at New Mexico	Postponed										_
BOISE STATE	DNP										_
UNLV	2	0-0	0-0	0-0	0-0-0	1	0	1	0	0	0
at Utah State	DNT										
NEW MEXICO	1	0-0	0-0	0-0	0-0-0	0	0	0	0	0	0
at Colorado State	DNT										_
NEVADA	DNP										_
at San Jose State	DNT										
AIR FORCE	DNP										
UTAH STATE											_
at Fresno State											
at Boise State											_
SAN JOSE STATE											
at Wyoming											
FRESNO STATE											_
at Nevada											_

MISCELLANEOUS STATS/SAN DIEGO STATE RECORD								
2021-	22 Season		Career					
Category	Games	SDSU W/L	Games	SDSU W/L				
Double-Figure Scoring	0	0-0	0	0-0				
15-Point Games	0	0-0	0	0-0				
Led SDSU in Scoring	0	0-0	0	0-0				
Led SDSU in Rebounding	0	0-0	0	0-0				
Led SDSU in Assists	0	0-0	0	0-0				
Multiple Three-Pointers	0	0-0	0	0-0				
One Turnover or Less	3	3-0	6	6-0				
Consecutive Games	Current	Long						
Consecutive Games Played	-	3						
Without Fouling Out	7	7*						
Scoring A Point		<u>-</u>						
At Least One Three-Pointer		<u>-</u>						
One Turnover or Less	7	7*						

\* - Denotes an active streak

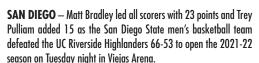
TDICTON	BROUGHTON	CADEED	CTATICTICC
IKISIUM	DKUUUUUU	LAKEEK	SIAHSHUS

11/13	I VII DI	10001110	II CHILL	IL SIM	1131143														
Year	G-GS	MinAvg.	FG-FGA	Pct.	3P-3PA	Pct.	FT-FTA	Pct.	OR	DR	Reb	Avg.	PF-D	AT	TO	BS	ST	Pts	Avg.
20-21	4-0	3-0.8	0-0	.000	0-0	.000	0-0	.000	0	0	0	0.0	0-0	0	0	0	0	0	0.0
21-22	3-0	5-1.7	0-3	.000	0-0	.000	0-0	.000	0	0	0	0.0	2-0	1	0	0	0	0	0.0
TOTAL	7-0	8-1.1	0-3	.000	0-0	.000	0-0	.000	0	0	0	0.0	2-0	1	0	0	0	0	0.0



## San Diego State 66 UC Riverside 53

Nov. 9, 2021 | San Diego, Calif. Vieias Arena | Att: 11.729



"Obviously, it's a very good Riverside team and we knew this would be a test,"Aztecs coach Brian Dutcher said. "We prepared hard for it. They were good, but our defense over the years has been good and it was good again tonight. We knew they had to make a lot of threes to beat us. They caught us in some help situations where they kicked it out. They're well coached and they're disciplined, and they play the right way. We had enough grit and toughness about us to be productive at both ends of the floor. I thought Trey Pulliam did a good job getting to his mid-range game and Matt Bradley attacked the paint well. We played downhill against them and we weren't just stuck on the perimeter. We were aggressive getting downhill to the basket and I thought that helped us."

Bradley's 23 points are the most for an Aztecs (1-0) in his debut since Jerome Habel scored 23 against California on Nov. 18, 2006. Bradley has scored in double figures in 14 straight games.

San Diego State's win over UC Riverside (0-1) was its 12th in as many tries and is the second longest active winning streak for the program against any opponent. It is also the 16th straight victory against an in-state opponent, the 20th straight against a Big West foe and the ninth consecutive season opening win.

The lead changed five times in the first 13 minutes, but a layup by Keshad Johnson with 6:55 to go in the half gave San Diego State a 22-20 lead, one it would not relinquish. The Aztecs used a 10-0 run late in the half to build a double-digit lead and took a 40-30 advantage into halftime.

UC Riverside got the lead down to four points three times in the second half before the Aztecs put the game away and won by 13.

Pulliam reached double figure scoring for the fifth time in the last six games and Nathan Mensah added eight points, 10 rebounds and a pair of blocks. He has 102 blocks in his career and is now tied with Billy White for No. 8 on the program's career blocked shots list.

San Diego State next travels to Brigham Young for a Friday matchup with the Cougars in Provo. The tip is scheduled for 7 p.m. MT.

UC Riverside	FG	3FG	FT	R	F	TP	Α	TO	S	В	MP
Moorman II *	4-11	1-6	0-1	5	4	9	2	1	2	0	33
McRae *	6-10	0-0	1-1	4	2	13	1	1	0	0	26
Pullin *	3-8	1-3	2-2	5	2	9	4	5	0	0	37
Cameron *	1-7	0-4	2-2	4	4	4	1	3	1	0	33
Pickett *	2-3	2-2	1-2	4	4	7	_1_	1_	2	0	36
Mading	1-3	1-3	0-0	0	0	3	0	_1_	0	0	6
Tattersall	1-4	1-4	1-1	_1_	2	4	1	_1_	1	0	12
Martinez	2-5	0-0	0-0	3	2	4	0	2	0	0	14
Elkaz	0-0	0-0	0-0	0	1	0	0	0	0	0	3
TEAM			0					0			
Totals 20-51	6-22	7-9	26	21	53	12	15	6	0	0	200
San Diego St	ate FG	3FG	FT	R	F	TP	Α	TO	S	В	MP
San Diego St Johnson *		<b>3FG</b> 0-1	FT 0-3	2 2	<b>F</b> 2	<u>TP</u> 4	<b>A</b>	<b>TO</b> 2	<b>S</b>	<b>B</b>	MP 18
	2-4										
Johnson *	2-4 4-4	0-1	0-3	2	2	4	0	2	1	0	18
Johnson * Mensah *	2-4 4-4 0-2	0-1 0-0	0-3 0-2	2	2	4 8	0	2	1	0	18 24
Johnson * Mensah * Seiko *	2-4 4-4 0-2 8-13	0-1 0-0 0-2	0-3 0-2 0-0	2 10 4	2 1	4 8 0	0 2 1	2 1 1	1 1 0	0 2 0 1	18 24 29
Johnson         *           Mensah         *           Seiko         *           Bradley         *	2-4 4-4 0-2 8-13	0-1 0-0 0-2 0-0	0-3 0-2 0-0 7-9	2 10 4 2	1 1	4 8 0 23	0 2 1	2 1 1 3	1 0 1	0 2 0	18 24 29 33
Johnson	2-4 4-4 0-2 8-13 7-16	0-1 0-0 0-2 0-0 1-3	0-3 0-2 0-0 7-9 0-0	2 10 4 2 4	2 1 1 1 3	4 8 0 23 15	0 2 1 1	2 1 1 3 2	1 1 0 1	0 2 0 1	18 24 29 33 31
Johnson * Mensah * Seiko * Bradley * Pulliam * Tomaic	2-4 4-4 0-2 8-13 7-16 1-3	0-1 0-0 0-2 0-0 1-3 1-3	0-3 0-2 0-0 7-9 0-0 1-2	2 10 4 2 4	2 1 1 1 3	4 8 0 23 15 4	0 2 1 1 1	2 1 1 3 2	1 1 0 1 0	0 2 0 1 0 3	18 24 29 33 31 18
Johnson * Mensah * Seiko * Bradley * Pulliam * Tomaic Butler	2-4 4-4 0-2 8-13 7-16 1-3 0-1	0-1 0-0 0-2 0-0 1-3 1-3 0-0	0-3 0-2 0-0 7-9 0-0 1-2 5-6	2 10 4 2 4 1	2 1 1 1 3 1 3	4 8 0 23 15 4 5	0 2 1 1 1 1	2 1 3 2 1 2	1 1 0 1 0 0	0 2 0 1 0 3	18 24 29 33 31 18
Johnson	2-4 4-4 0-2 8-13 7-16 1-3 0-1	0-1 0-0 0-2 0-0 1-3 1-3 0-0	0-3 0-2 0-0 7-9 0-0 1-2 5-6 1-2	2 10 4 2 4 1 1	2 1 1 3 1 3	4 8 0 23 15 4 5	0 2 1 1 1 1 1 0	2 1 1 3 2 1 2 0	1 0 1 0 0 0	0 2 0 1 0 3 0	18 24 29 33 31 18 16
Johnson * Mensah * Seiko * Bradley * Pulliam * Tomaic Butler Diabate Baker-Mazara	2-4 4-4 0-2 8-13 7-16 1-3 0-1 0-1 1-4	0-1 0-0 0-2 0-0 1-3 1-3 0-0 0-1	0-3 0-2 0-0 7-9 0-0 1-2 5-6 1-2 4-5	2 10 4 2 4 1 1 2 6	2 1 1 3 1 3	4 8 0 23 15 4 5 1	0 2 1 1 1 1 1 0	2 1 1 3 2 1 2 0	1 0 1 0 0 0 0	0 2 0 1 0 3 0	18 24 29 33 31 18 16 10

Halftime: San Diego State 40, UC Riverside 30. FG%: San Diego State 46.9, UC Riverside 39.2. 3FG%: UC Riverside 27.3, San Diego State 18.2. FT%: UC Riverside 77.8, San Diego State 62.1 Officials: Tony Padilla. James Ford. Johnny Harrinaton. Technicals: none.



## **GAME 2**

## Brigham Young 66 San Diego State 60

Nov. 12, 2021 | Provo, Utah Marriott Center | Att.: 16,470

PROVO, Utah -- Aztec senior Nathan Mensah tied a career-high with 18 points and eight rebounds and classmate Trey Pulliam added 12 points and four assists but it was not enough as Brigham Young defeated San Diego State 66-60 on Friday evening.

"Well, obviously this is a major road game played in second game of the year," Aztec head coach Brian Dutcher said. "And I knew we weren't playing up to what we're going to be down this down the road, but I thought we competed hard enough to keep ourselves in the game and give ourselves a chance to win. We have to execute better at times. But I liked our grit. I liked our fight, like the way we got on the ball after loose balls, got on the floor, dove after it, and competed at a high level. Obviously, the keys of the game were trying to contain Barcello. He made the big basket at the end and to keep Lohner off the glass and he had the big tip and at the end. So we worked hard all game to prevent those things, but at the end those are the two players that made the plays that kind of sealed the victory for them."

In a closely contested game in which neither team led by more than six points, sophomore Keith Dinwiddie Jr. connected on a three-point field goal to give the Aztecs a 54-53 lead with 6:19 to play. It was San Diego State's final lead of th evening.

Brigham Young responded with an 8-2 run. Alex Barcello, who scored a team-high 17 points, scored six points during that spurt that put the Cougars up 61-56.

The Aztecs cut the deficit to three points on two occasions but was unable to draw any closer.

### **NATHAN CAN'T MISS**

As previously mentioned, Nathan Mensah tied a career-high with 18 points on the strength of 6-of-7 shooting from the field. The senior is now 10-for-11 from the floor in his two games this season. He went 4-for-4 from the field in the season opener against UC Riverside.

### **DEFENSE RULES**

San Diego State limited Brigham Young to 38.6 percent field goal shooting. It marked just the second time in the last 43 games (41-2) that the Aztecs have lost when limiting the opposition to 40 percent or less from the field.

San Diego Sta	te FG	3FG	FT	R	F	TP	Α	TO	S	В	MP
Johnson *	1-4	0-1	1-2	6	1	3	0	3	0	0	19
Mensah *	6-7	0-0	6-12	8	4	18	0	2	0	1	23
Seiko *	2-7	1-5	0-0	3	1_	5	_1_	0	1_	0	30
Bradley *	4-11	0-2	0-0	3	3	8	2	2	0	0	23
Pulliam *	5-14	1-6	1-2	3	3	12	4	0	0	0	36
Butler	2-5	0-1	0-1	1	5	4	0	2	2	0	13
Baker-Mazara	1-5	0-2	0-0	- 1	2	2	0	1	0	0	7
Tomaic	0-1	0-1	0-0	3	0	0	0	0	0	0	15
Diabate	0-1	0-0	1-2	3	1	1	0	0	0	0	10
Arop	2-2	0-0	0-0	3	3	4	1	0	2	0	12
Dinwiddie Jr.	1-4	1-4	0-0	0	0	3	1	0	1	0	11
TEAM				4				1			
Totals	24-61	3-22	9-19	38	23	60	9	11	6	1	200
ioiais	24-0 I	3-77	7-17	30	23	UU	7		U		200
ioiuis	24-01	3-22	7-17	30	23	00	,	"	٠	٠	200
Brigham Youn		3-22 3FG	7-17 FT	JO R	23 F	TP	A	TO	s	B	<u>MP</u>
									-	-	
Brigham Youn	g FG	3FG	FT	R	F	TP	A	TO	s	В	MP
Brigham Youn George *	g FG	<b>3FG</b> 0-1	FT 2-4	<b>R</b>	F 1	<u>TP</u>	<b>A</b>	<b>TO</b>	<b>S</b>	<b>B</b>	MP 17
Brigham Youn George * Lohner *	g FG 1-3 3-12	3FG 0-1 0-4	FT 2-4 1-2	R 3 8	F 1 4	<b>TP</b> 4 7	A 1 0	<b>TO</b>	<b>S</b> 0	<b>B</b> 2	MP 17 31
Brigham Youn George * Lohner * Baxter *	g FG 1-3 3-12 3-4	3FG 0-1 0-4 0-0	FT 2-4 1-2 0-0	R 3 8 4	F 1 4 2	TP 4 7 6	A 1 0	TO 1 2 0	\$ 0 0	<b>B</b> 2 0	MP 17 31 10
Brigham Youn George * Lohner * Baxter * Lucas *	g FG 1-3 3-12 3-4 2-12	3FG 0-1 0-4 0-0 1-3	FT 2-4 1-2 0-0 8-8	R 3 8 4 3	F 1 4 2	TP 4 7 6 13	A 1 0 1 5	1 2 0	\$ 0 0 0	B 2 0 1 0	MP 17 31 10 32
Brigham Youn George * Lohner * Baxter * Lucas * Barcello *	g FG 1-3 3-12 3-4 2-12 6-10	3FG 0-1 0-4 0-0 1-3 3-5	FT 2-4 1-2 0-0 8-8 2-2	R 3 8 4 3	F 1 4 2 1	TP 4 7 6 13	A 1 0 1 5	TO 1 2 0 1 3	\$ 0 0 0	B 2 0 1 0 0 0	MP 17 31 10 32 34
Brigham Youn George * Lohner * Baxter * Lucas * Barcello * Knight	g FG 1-3 3-12 3-4 2-12 6-10 3-7	3FG 0-1 0-4 0-0 1-3 3-5 0-2	FT 2-4 1-2 0-0 8-8 2-2 2-4	R 3 8 4 3 2 6	F 1 4 2 1	TP 4 7 6 13 17 8	A 1 0 1 5 3	10 1 2 0 1 3	S 0 0 0 0	B 2 0 1 0 0	MP 17 31 10 32 34 24
Brigham Youn George * Lohner * Baxter * Lucas * Barcello * Knight Traore	g FG 1-3 3-12 3-4 2-12 6-10 3-7 4-6	3FG 0-1 0-4 0-0 1-3 3-5 0-2 0-0	FT 2-4 1-2 0-0 8-8 2-2 2-4 1-1	R 3 8 4 3 2 6 8	F 1 4 2 1 1 1 3	TP 4 7 6 13 17 8 9	A 1 0 1 5 3 0	TO 1 2 0 1 3 1 0	\$ 0 0 0 0	B 2 0 1 0 0	MP 17 31 10 32 34 24 27
Brigham Youn George * Lohner * Baxter * Lucas * Barcello * Knight Traore Knell	g FG 1-3 3-12 3-4 2-12 6-10 3-7 4-6 0-3	3FG 0-1 0-4 0-0 1-3 3-5 0-2 0-0 0-3	FT 2-4 1-2 0-0 8-8 2-2 2-4 1-1 0-0	R 3 8 4 3 2 6 8	F 1 4 2 1 1 1 3 3	TP 4 7 6 13 17 8 9 0	A 1 0 1 5 3 0 2	10 2 0 1 3 1 0	\$ 0 0 0 0 1 0	B 2 0 1 0 0 1 0	MP 17 31 10 32 34 24 27
Brigham Youn George * Lohner * Baxter * Lucas * Barcello * Knight Traore Knell Johnson	g FG 1-3 3-12 3-4 2-12 6-10 3-7 4-6 0-3 0-0	3FG 0-1 0-4 0-0 1-3 3-5 0-2 0-0 0-3 0-0	FT 2-4 1-2 0-0 8-8 2-2 2-4 1-1 0-0 2-2	R 3 8 4 3 2 6 8 2	F 1 4 2 1 1 1 3 3	TP 4 7 6 13 17 8 9 0 2	A 1 0 1 5 3 0 2 0	TO 1 2 0 1 3 1 0 1 1 1	\$ 0 0 0 0 1 0 0	B 2 0 1 0 0 1 0 0	MP 17 31 10 32 34 24 27 14 7

Halftime: Brigham Young 32, San Diego State 30. FG%: San Diego State 39.3, Brigham Young 38.6. 3FG%: Brigham Young 22.2, San Diego State 13.6. FT%: Brigham Young 78.3, San Diego State 47.4. Officials: David Hall, Eric Curry, Larry Spaulding. Technicals: none.



# GAME 3 San Diego State 65 Arizona State 63

Nov. 18, 2021 | San Diego, Calif. Viejas Arena | Att.: 12,414

SAN DIEGO — Trey Pulliam made a go-ahead floater in the lane with 1:05 left and San Diego State held off Arizona State 65-63 Thursday night.

"All right. Good game. That's my statement," Aztec head coach Brian Dutcher said. "No, no, it was a hard-fought game. You know, I don't know if either team played up to what the coaches think their potential is, but both teams played hard and they competed at a high level. Sometimes that's enough and it was tonight. We competed and fought and toughed out a win. So we have lessons to learn, we'll get better, but it's an exciting way in front of a fantastic crowd. I forget what this crowd is like when you miss it for a whole year and then to get into the building and have this kind of Aztec support, I don't think anyone in the country has it like this. It was fantastic. You think the back-toback games, we had at BYU 20,000 and 12,000 plus here tonight. That's the kind of atmosphere any kid dreams to play in front of and you know, our team had it back-to-back games."

Lamont Butler scored 14 points for SDSU (2-1), which beat the Sun Devils (2-2) for the second straight year. Matt Bradley scored 12 and Keshad Johnson and Nathan Mensah had 10 each for the Aztecs.

Pulliam's floater gave the Aztecs a 64-63 lead.

ASU missed three 3-pointers in the final 16 seconds, including a desperation shot by Jamiya Neal with three seconds left, after Bradley made one of two free throws.

Marreon Jackson scored 16 and Kimani Lawrence had 14 points and 12 rebounds for ASU.

Arizona State took a 39-30 lead early in the second half before SDSU used a 12-0 run to take the lead. Butler and Adam Seiko had 3-pointers and Mensah a slam dunk after rebounding a missed free throw by Butler.

ASU worked the lead back to four before SDSU came back on 3-pointers by Butler and Seiko. ASU's last lead was 63-61 on Jackson's jumper with 1:43 left.

Both teams shot poorly. SDSU shot 39.2% while ASU shot 37.3%. ASU made only 6 of 28 3-pointers (21.4%) while SDSU made 6 of 21 (28.6%).

ASU led 30-28 at halftime.

Arizona Stat	e FG	3FG	FT	R	F	TP	Α	TO	S	В	MP
Graham *	3-8	0-2	0-4	4	4	6	1	2	0	2	26
Lawrence *	7-10	0-0	0-0	12	2	14	3	2	0	- 1	33
Horne *	3-8	1-5	2-2	_1_	4	9	0	2	0	0	25
Muhammad *	2-8	2-5	3-3	1	2	9	0	0	2	0	30
Jackson *	5-18	2-12	4-5	7	1	16	7	2	3	0	35
Heath	1-5	1-3	2-2	1	2	5	0	2	1	0	14
Gaffney	0-0	0-0	0-0	_1_	4	0	_1_	1_	2	_1_	19
Neal	1-2	0-1	2-2	_1_	_1_	4	_1_	0	0	0	17
Boakye	0-0	0-0	0-0	1	0	0	0	0	0	0	2
TEAM				2				0			
Totals	22-59	6-28	13-18	31	20	63	13	11	8	4	200
San Diego St	ate FG	3FG	FT	R	F	TP	Α	TO	S	В	MP
Johnson *	4-6	0-2	2-2	3	3	10	2	1	1	1	23
Mensah *	ე-ე	1-1	3-4	9	2	10	1	1	0	1	30
Bradley *	3-11	0-4	6-10	8	3	12	1_	1	2	0	30
DII: *											
Pulliam *	1-5	0-1	2-4	6	3	4	4	1	1	0	31
Pulliam * Butler *	1-3	0-1 2-6	2-4 4-6	6 3	3 2	4 14	3	1 3	1 2	0	31 29
ruillam	1-3									_	
Butler *	4-10 2-4 1-2	2-6	4-6	3 1 1	2	14 6 3	3 0 0	3 0 1	1 0	0	29 22 11
Butler * Seiko	4-10 2-4	2-6 2-4	4-6 0-0	3	2	14	3	3	2	0	29 22
Butler * Seiko Tomaic	4-10 2-4 1-2	2-6 2-4 1-1	4-6 0-0 0-0	3 1 1	2 1	14 6 3	3 0 0	3 0 1	1 0	0 0	29 22 11
Butler * Seiko Tomaic Baker-Mazara	4-10 2-4 1-2 1-4	2-6 2-4 1-1 0-1	4-6 0-0 0-0 2-2	3 1 1 2	2 1 1	14 6 3 4	3 0 0	3 0 1 0	2 1 0	0 0 0	29 22 11 11
Butler * Seiko Tomaic Baker-Mazara Diabate	4-10 2-4 1-2 1-4 0-2	2-6 2-4 1-1 0-1 0-0	4-6 0-0 0-0 2-2 0-0	3 1 1 2 0	2 1 1 1 0	14 6 3 4 0	3 0 0 0	3 0 1 0	2 1 0 1	0 0 0 1	29 22 11 11 4
Butler * Seiko Tomaic Baker-Mazara Diabate Dinwiddie Jr.	1-3 4-10 2-4 1-2 1-4 0-2 1-1	2-6 2-4 1-1 0-1 0-0 0-0	4-6 0-0 0-0 2-2 0-0 0-0	3 1 1 2 0	2 1 1 1 0	14 6 3 4 0 2	3 0 0 0 0	3 0 1 0 0	2 1 0 1 0	0 0 0 1 0	29 22 11 11 4 3
Butler * Seiko Tomaic Baker-Mazara Diabate Dinwiddie Jr. Arop	1-3 4-10 2-4 1-2 1-4 0-2 1-1	2-6 2-4 1-1 0-1 0-0 0-0	4-6 0-0 0-0 2-2 0-0 0-0	3 1 1 2 0 0	2 1 1 1 0	14 6 3 4 0 2	3 0 0 0 0	3 0 1 0 0 1 2	2 1 0 1 0	0 0 0 1 0	29 22 11 11 4 3

Halftime: Arizona State 30, San Diego State 28. FG%: San Diego State 39.2, Arizona State 37.3.
3FG%: San Diego State 28.6, Arizona State 21.4. FT%: Arizona State 72.2, San Diego State 67.9. Officials: Randy McCall. Chris Rastatter, Mike Reed. Technicals: Bradley (San Diego State).



## San Diego State 68 UT Arlington 62

Nov. 20, 2021 | San Diego, Calif. Viejas Arena | Att.: 11,903

SAN DIEGO -- Senior Matt Bradley had 15 points and six rebounds and senior Trey Pulliam added 11 points as San Diego State defeated UT Arlington, 68-62, at Viejas Arena on Saturday night.

"We did everything we had to do to try to get them ready to play tonight," Aztec head coach Brian Dutcher said. "It's the first time in a long time where we've actually played live (at shootaround), because I didn't think they were engaged enough and mentally ready to play and that's on me. That's my job as the head coach. One of my job's is to get them ready to play and the other is to put them in a position to win and I have to do a better job of both. I always say it's better to learn in a win rather than a defeat, and that's what we did. We have a lot of lessons to learn."

The Aztecs (3-1) connected on 30-of-34 free throw attempts in the contest. The 30 makes were the most since March 1, 2006 and the 88.2 percent from the line on at least 30 attempts was its highest in the last 26 seasons.

The Mavs (1-4) kept the game close throughout, with San Diego State never building an advantage greater than 10 points.

The game was tied at 46 with 8:38 to play, when the Aztecs went on a 9-0 run. Nathan Mensah and Bradley combined for three free throws and Lamont Butler followed with a three-pointer in transition and Bradley capped the run with a trey of his own.

"We've just got to pay respects to Texas Arlington," senior guard Matt Bradley said. "They came in here and really battled. It was a battle from the start to the end and, I think it took certain plays for us to wake up. They were crashing the glass hard, something we've been working on throughout the season. And I think we've just got to continue to keep our mental (state) right, and just get better every day."

For the fourth game this season, San Diego State held its opponent to under 70 points, and less than 40 percent shooting from the floor. The Aztecs are 65-5 in the Dutcher era (since the start of the 2017-18 season) when they limit the opponents to less than 40 percent shooting and are 31-8 when they hold an opponent to between 60-69 points.

### THE NOTE

San Diego State is now 35-1 the last 36 times it has attempted more free throws than its opponent.

					_	_					_	
UT Arling		FG	3FG	FT	R	F	TP	A_	TO_	S	В	MP
<u>Ehiogu</u>	*	0-3	0-0	0-0	_1_	4	0	0	1_	0	4	20
Young Jr.	*	0-6	0-1	0-0	10	0	0	3	1_	2	0	26
Levi	*	2-8	0-0	1-4	4	2	5	4	2	2	0	32
Azore	*	5-16	0-2	5-7	2	5	15	0	4	1	0	37
Castro	*	7-15	3-7	0-0	5	1	17	2	3	1	1	35
Wilson		2-2	0-0	0-0	2	5	4	0	- 1	0	0	12
Hoiberg		3-6	2-3	0-0	2	2	8	1	0	0	0	19
Elame		5-8	0-1	1-2	3	4	-11	0	- 1	0	0	- 11
Rojas		1-1	0-0	0-0	0	3	2	0	0	0	0	8
TEAM					5				0			
Totals		25-65	5-14	7-13	34	26	62	10	13	56	5	200
San Diego	Sta	te FG	3FG	FT	R	F	TP	A	TO	s	В	MP
San Diego Johnson	Sta *	te FG 2-4	<b>3FG</b> 0-0	FT 4-4	<b>R</b> 7	<u>F</u> 2	<u>TP</u>	A 3	<b>TO</b>	<b>S</b>	<u>B</u>	
												25
Johnson	*	2-4	0-0	4-4	7	2	8	3	0	0	1	25 21
Johnson Mensah	*	2-4 3-8	0-0 0-0	4-4 3-5	7 4	2	8 9	3	0 5	0	1	25 21 33
Johnson Mensah Bradley	*	2-4 3-8 3-9	0-0 0-0 2-5	4-4 3-5 7-7	7 4 6	3 3	8 9 15	3 1 3	0 5 2	0 0	1 3 0	25 21 33 31
Johnson Mensah Bradley Pulliam	* * *	2-4 3-8 3-9 2-6	0-0 0-0 2-5 2-2	4-4 3-5 7-7 5-5	7 4 6	2 3 3 4	8 9 15 11	3 1 3 2	0 5 2 1	0 0 0	1 3 0	25 21 33 31 30
Johnson Mensah Bradley Pulliam Butler	* * * * *	2-4 3-8 3-9 2-6 3-7	0-0 0-0 2-5 2-2 1-2	4-4 3-5 7-7 5-5 2-3	7 4 6 1 4	2 3 3 4 2	8 9 15 11 9	3 1 3 2 3	0 5 2 1 5	0 0 0 1 3	1 3 0 0	25 21 33 31
Johnson Mensah Bradley Pulliam Butler Seiko	* * * * *	2-4 3-8 3-9 2-6 3-7 0-4	0-0 0-0 2-5 2-2 1-2 0-3	4-4 3-5 7-7 5-5 2-3 2-2	7 4 6 1 4	2 3 3 4 2	8 9 15 11 9	3 1 3 2 3 0	0 5 2 1 5	0 0 0 1 3	1 3 0 0 0	25 21 33 31 30 16 10
Johnson Mensah Bradley Pulliam Butler Seiko Baker-Mazi	*     *     *     *     *	2-4 3-8 3-9 2-6 3-7 0-4 0-3 2-2	0-0 0-0 2-5 2-2 1-2 0-3 0-1 0-0	4-4 3-5 7-7 5-5 2-3 2-2 2-2 5-6	7 4 6 1 4 1 0	2 3 3 4 2 0	8 9 15 11 9 2	3 1 3 2 3 0	0 5 2 1 5 0	0 0 0 1 3 0	1 3 0 0 0	25 21 33 31 30 16 10 22
Johnson Mensah Bradley Pulliam Butler Seiko Baker-Mazi	*     *     *     *     *	2-4 3-8 3-9 2-6 3-7 0-4 0-3	0-0 0-0 2-5 2-2 1-2 0-3 0-1	4-4 3-5 7-7 5-5 2-3 2-2 2-2	7 4 6 1 4 1 0 4	2 3 3 4 2 0 2	8 9 15 11 9 2 2 9	3 1 3 2 3 0 1	0 5 2 1 5 0 1 3	0 0 0 1 3 0 0	1 3 0 0 0 0	25 21 33 31 30 16 10

Halftime: San Diego State 31, UT Arlington 28. FG%: UT Arlington 38.5, San Diego State 34.8. 3FG%: San Diego State 40.0, UT Arlington 35.7. FT%: San Diego State 88.2, UT Arlington 53.8. Officials: Tony Padilla, Glen Mayberry, Shawn Lehigh. Technicals: Johnson, Mensah (San Diego State); Wilson (UT Arlington).



## GAME 5

## San Diego State 73 Georgetown 56

Nov. 25, 2021 | Anaheim, Calif. Anaheim Arena | Att.: 1,402

ANAHEIM, Calif. — Matt Bradley scored 18 points, Lamont Butler added a career-high 16 and the San Diego State Aztecs used a 15-to-1 second half run to pull away from the Georgetown Hoyas and give head coach Brian Dutcher the 100th victory of his career in a 73-56 win in the semifinal game of the Paycom Wooden Legacy in Anaheim Arena.

Coach Dutcher reached the milestone in his 132nd game leading the Aztecs. In comparison, Aztec Hall of Fame coach Steve Fisher reached 100 victories at San Diego State in his 205th game on the Mesa.

San Diego State (4-1) shot a season-high 48.3 percent (29-of-60) from the floor which included seven three pointers. Butler was perfect from the field going 6-of-6, including three 3-pointers. He is the first Aztec in 26 seasons to be perfect from the field, sinking at least six field goals, three from the bonus distance.

The game went back and forth for the first 15 minutes. But tied at 28-28 and 4:07 to go before the intermission, the Aztecs went on a 12-4 run to close the half and take a 40-32 lead into the break. Four players contributed to the run with the last five coming from Adam Seiko, who hit a three at the buzzer. SDSU shot 54.8 percent in the first 20 minutes and had 12 assists on 17 made buckets.

The second half saw SDSU open with a 14-7 spurt to increase the advantage to 15 points, 54-39 with 15:14 to play. Butler contributed 10 points in the run. The game looked to be in hand, but the Hoyas made a run over the following five and a half minutes and cut the lead to 57-53 with 9:39 to play.

However, from there the vaunted Aztec defense took over. San Diego State did not surrender a field goal for the remainder of the game. The Hoyas (2-2) missed seven shots, SDSU forced them into seven turnovers and used a 15-1 run to blow the game open, en route to the 17-point victory.

San Diego State will play for the championship of the Paycom Wooden Legacy on Friday, Nov. 26 against Southern California. Tip is scheduled for 8:30 p.m. and the game will be broadcast on ESPN2.

Georgetow	n FG	3FG	FT	R	F	TP	Α	TO	S	В	MP
<u>Ighoefe</u>	* 0-2	0-0	0-0	7	2	0	0	2	0	3	17
Mohammed	* 8-12	1-4	3-5	4	2	20	0	_1_	_1_	0	32
Harris	* 8-17	1-6	2-2	2	3	19	3	4	2	0	35
Kice	* 2-9	2-7	2-3	4	2	8	0	0	0	1	29
Carey	* 0-7	0-2	4-4	9	1	4	3	2	1	0	32
Wilson	0-0	0-0	0-1	1	0	0	0	0	0	0	7
Billingsley	1-2	0-0	1-2	_1_	5	3	0	0	0	0	12
Riley	0-2	0-1	0-0	1	0	0	0	0	0	0	9
Mutombo	1-4	0-0	0-1	4	1	2	0	1	0	2	13
Beard	0-0	0-0	0-0	1	0	0	0	1	0	0	4
Holloway	0-2	0-0	0-0	1	5	0	0	3	1	0	9
Clark	0-0	0-0	0-0	1	0	0	0	1	0	0	1
TEAM				2				0			
Totals	20-57	4-20	12-18	38	21	56	6	15	5	6	200
San Diego S	itate FG	3FG	FT	R	F	TP	A	то	s	В	MP
San Diego S Johnson	state FG * 3-4	<b>3FG</b> 0-0	FT 2-3	R 4	<b>F</b> 2	TP 8	<b>A</b>	<b>TO</b>	<b>S</b>	<b>B</b>	MP 20
San Diego S Johnson Mensah	* 3-4 * 1-5	3FG 0-0 0-0	FT 2-3 2-2	R 4 6	F 2 2	TP 8 4	<b>A</b> 0	TO 1 2	<b>S</b> 0	<b>B</b> 0	MP 20 23
San Diego S Johnson Mensah Bradley	<b>State FG</b> * 3-4 * 1-5 * 7-16	3FG 0-0 0-0 1-5	FT 2-3 2-2 3-5	R 4 6 7	2 2 2	TP 8 4 18	A 0 0 3	10 1 2 4	\$ 0 1	<b>B</b> 0 4 1	MP 20 23 31
San Diego S Johnson Mensah Bradley Pulliam	* 3-4 * 1-5 * 7-16 * 3-9	3FG 0-0 0-0 1-5 1-3	FT 2-3 2-2 3-5 0-2	R 4 6 7	2 2 2 2	TP 8 4 18 7	A 0 0 3 8	10 1 2 4	\$ 0 1 0	B 0 4 1	MP 20 23 31 35
San Diego S Johnson Mensah Bradley Pulliam Butler	* 3-4 * 1-5 * 7-16 * 3-9 * 6-6	3FG 0-0 0-0 1-5 1-3 3-3	2-3 2-2 3-5 0-2 1-2	R 4 6 7 1 2	2 2 2 2 2	TP 8 4 18 7	A 0 0 3 8	1 2 4 1	\$ 0 1 0 3	B 0 4 1 1	MP 20 23 31 35 20
San Diego S Johnson Mensah Bradley Pulliam Butler Tomaic	* 3-4 * 1-5 * 7-16 * 3-9 * 6-6 0-3	3FG 0-0 0-0 1-5 1-3 3-3 0-3	2-3 2-2 3-5 0-2 1-2 0-0	R 4 6 7 1 2	2 2 2 2 2 4 0	TP 8 4 18 7 16 0	A 0 0 3 8 8 3 0	10 1 2 4 1 1	\$ 0 1 0 3 3	B 0 4 1 1 0	MP 20 23 31 35 20 10
San Diego S Johnson Mensah Bradley Pulliam Butler Tomaic Seiko	* 3-4 * 1-5 * 7-16 * 3-9 * 6-6 0-3 2-2	3FG 0-0 0-0 1-5 1-3 3-3 0-3 1-1	2-3 2-2 3-5 0-2 1-2 0-0 0-0	R 4 6 7 1 2 1	F 2 2 2 2 4 0 1	TP 8 4 18 7 16 0 5	A 0 0 3 8 8 3 0 0 0	10 1 2 4 1 1 0	\$ 0 1 0 3 3 0	B 0 4 1 1 0 1	20 23 31 35 20 10
San Diego S Johnson Mensah Bradley Pulliam Butler Tomaic Seiko Dinwiddie Jr.	* 3-4 * 1-5 * 7-16 * 3-9 * 6-6 0-3 2-2 1-3	3FG 0-0 0-0 1-5 1-3 3-3 0-3 1-1	FT 2-3 2-2 3-5 0-2 1-2 0-0 0-0 0-0	R 4 6 7 1 2 1 2	F 2 2 2 2 4 0 1 2	TP 8 4 18 7 16 0 5 3	A 0 0 3 8 3 0 0 0 0	10 1 2 4 1 1 0 0	\$ 0 1 0 3 3 0	B 0 4 1 1 0 1 0	20 23 31 35 20 10 10
San Diego S Johnson Mensah Bradley Pulliam Butler Tomaic Seiko Dinwiddie Jr. Diabate	* 3-4 * 1-5 * 7-16 * 3-9 * 6-6 0-3 2-2 1-3 4-7	3FG 0-0 0-0 1-5 1-3 3-3 0-3 1-1 1-1 0-0	FT 2-3 2-2 3-5 0-2 1-2 0-0 0-0 0-0 0-0	R 4 6 7 1 2 1 2 0 3	F 2 2 2 4 0 1 2 2 2	TP 8 4 18 7 16 0 5 3 8	A 0 0 3 8 3 0 0 0	TO 1 2 4 1 1 0 0 0 1 1 1	\$ 0 1 0 3 3 0 1 0 0	B 0 4 1 1 0 1 0 0	20 23 31 35 20 10 10 18
San Diego S Johnson Mensah Bradley Pulliam Butler Tomaic Seiko Dinwiddie Jr. Diabate Baker-Mazara	* 3-4 * 1-5 * 7-16 * 3-9 * 6-6 0-3 2-2 1-3 4-7	3FG 0-0 0-0 1-5 1-3 3-3 0-3 1-1 1-1 0-0	FT 2-3 2-2 3-5 0-2 1-2 0-0 0-0 0-0 0-0 0-0	R 4 6 7 1 2 1 2 0 3	F 2 2 2 4 0 0 1 2 2 0	TP 8 4 18 7 16 0 5 3 8 0 0	A 0 0 3 8 3 0 0 0 0	TO 1 2 4 1 1 0 0 0 1 1 0 0 0	\$ 0 1 0 3 3 0 1 0 0 0 0 0	B 0 4 1 1 0 1 0 0 0	20 23 31 35 20 10 10 18 11 6
San Diego S Johnson Mensah Bradley Pulliam Butler Tomaic Seiko Dinwiddie Jr. Diabate Baker-Mazara	* 3-4 * 1-5 * 7-16 * 3-9 * 6-6 0-3 2-2 1-3 4-7 1 0-1 2-3	3FG 0-0 1-5 1-3 3-3 0-3 1-1 1-1 0-0 0-0	FT 2-3 2-2 3-5 0-2 1-2 0-0 0-0 0-0 0-0 0-3	R 4 6 7 1 2 1 2 0 3 1 3	F 2 2 2 2 4 0 1 2 2 0 0	TP 8 4 18 7 16 0 5 3 8 0 4	A 0 0 3 8 3 0 0 0 0 0	TO 1 2 4 1 1 0 0 0 1 1 0 0 1 1 1 0 0 1 1 1 0 0 1 1 1 1 0 0 1 1 1 1 1 1 1 1 1 1 1 1 1 1 1 1 1 1 1 1	\$ 0 1 0 3 3 0 1 0 0	B 0 4 1 1 0 0 0 0 0	20 23 31 35 20 10 10 18 11 6
San Diego S Johnson Mensah Bradley Pulliam Butler Tomaic Seiko Dinwiddie Jr. Dinwiddie Jr. Diabate Baker-Mazara Arop	* 3-4 * 1-5 * 7-16 * 3-9 * 6-6 0-3 2-2 1-3 4-7 1 0-1 2-3 0-0	3FG 0-0 0-0 1-5 1-3 3-3 0-3 1-1 1-1 0-0 0-0 0-0	FT 2-3 2-2 3-5 0-2 1-2 0-0 0-0 0-0 0-0 0-3 0-0	R 4 6 7 1 2 1 2 0 3 1 1 3 0 0	F 2 2 2 2 4 0 1 2 2 2 0 0	TP 8 4 18 7 16 0 5 3 8 0 4 0	A 0 0 3 8 3 0 0 0 0 0 0 0	10 1 2 4 1 1 0 0 1 1 1 0	\$ 0 1 0 3 3 0 1 0 0 0 1 1 1 1	B 0 4 1 1 1 0 0 0 0 0 0 0 0 0 0	MP 20 23 31 35 20 10 18 11 6 14
San Diego S Johnson Mensah Bradley Pulliam Butler Tomaic Seiko Dinwiddie Jr. Diabate Baker-Mazara	* 3-4 * 1-5 * 7-16 * 3-9 * 6-6 0-3 2-2 1-3 4-7 1 0-1 2-3	3FG 0-0 1-5 1-3 3-3 0-3 1-1 1-1 0-0 0-0	FT 2-3 2-2 3-5 0-2 1-2 0-0 0-0 0-0 0-0 0-3	R 4 6 7 1 2 1 2 0 3 1 3	F 2 2 2 2 4 0 1 2 2 0 0	TP 8 4 18 7 16 0 5 3 8 0 4	A 0 0 3 8 3 0 0 0 0 0	TO 1 2 4 1 1 0 0 0 1 1 0 0 1 1 1 0 0 1 1 1 0 0 1 1 1 1 0 0 1 1 1 1 1 1 1 1 1 1 1 1 1 1 1 1 1 1 1 1	\$ 0 1 0 3 3 0 1 0 0	B 0 4 1 1 0 0 0 0 0	20 23 31 35 20 10 10 18 11 6

Halftime: San Diego State 40, Georgetown 32. FG%: San Diego State 48.3, Georgetown 35.1. 3FG%: San Diego State 43.8, Georgetown 20.0. FT%: Georgetown 66.7, San Diego State 47.1. Officials: Pat Driscoll, Darron George, Deron White. Technicals: none.



## GAME 6

## No. 24 Southern California 58 San Diego State 43

Nov. 26, 2021 | Anaheim, Calif Anaheim Arena | Att.: 2,890

ANAHEIM, Calif. - Trey Pulliam scored 11 points, while Lamont Butler and Aguek Arop each had nine, but the No. 24 Southern California Trojans, were able to limit the San Diego State Aztecs to 32.1 percent shooting and defeated SDSU 58-43 in the championship game of the Paycom Wooden Legacy on Friday night.

"It was a defensive struggle in the first half, no question about that," Aztec head coach Brian Dutcher said. "The only separation we gave them was that we missed three one-on-ones in a row and they had a basket right before the half, which gave them a little lead. I tried to encourage the team, a seven-point game at halftime is nothing in college basketball. But we let them come out and get a run on us early in the second half and they built a 15-point lead. We fought, cut it back to eight, but they're a good defensive team, they played good defense on us."

Isaiah Mobley scored 18 points and had 12 rebounds, Drew Peterson added 16 points and Chevez Goodwin finished with 10 as the Trojans improved to 6-0. They held the Aztecs to just 15 points in the first half.

San Diego State (4-2) was held to its lowest-scoring opening half since 14 points against Air Force on Jan. 12, 2019.

The Aztecs had just one first-half assist on six made baskets, and seven total assists in the game. San Diego State also lost the rebounding battle, with USC pulling down 49 to SDSU's 33.

Both teams struggled to score before halftime, but the Trojans went on an 8-0 run in the final 5:29 to lead 22-15 at the break. San Diego State shot just 23.1% from the field in the first half, while USC was not much better at 33.3%.

USC started the second half on a 10-2 run to take a 32-17 lead with 15:56 remaining in the game. The Aztecs didn't reach the 20-point mark until a 3-pointer by Aguek Arop with 15:03 to play.

Boogie Ellis, who started the game leading USC in scoring at 17.0 points per game, was held to just two points on 1-of-6 shooting.

### **BIG PICTURE**

San Diego State: A three-game winning streak against Top 25 teams came to an end for the Aztecs, who face Long Beach State at home Tuesday before a trip to Ann Arbor to face No. 20 Michigan on Dec. 4.. San Diego State had a 10-2 record in neutral-site games before losing Friday.

Southern California FG 3FG FT R F TP A TO S

Goodwin 3	5-6	0-0	0-4	5	2	10	0	1	0	2	19
Mobley 3	7-19	1-5	3-8	12	2	18	_1_	0	1	2	37
Ellis *	1-6	0-2	0-2	4	3	2	0	1	0	0	35
Peterson 3	6-10	1-2	3-3	6	3	16	3	3	2	1	36
Anderson 3	* 3-8	2-3	0-0	6	_1_	8	4	_1_	1	0	30
<u>Agbonkpolo</u>	1-3	0-1	0-0	1	1	2	0	2	0	1	12
Morgan	1-3	0-0	0-0	8	2	2	_1_	0	0	_1_	20
Dixon-Waters	0-2	0-1	0-1	3	2	0	1	0	0	0	10
TEAM				4				0			
Totals	24-57	4-14	6-18	49	16	58	10	8	4	7	200
<u>San Diego S</u>			FT	R	F	TP	Α	TO_	S	В	MP
Johnson *	* 1-3	3 0-1	1-3	3	_1_	3	1	0	0	0	22
Mensah 3	4-6		1-3 0-3	3 7	2	8	0	0	0 1	3	22 27
Mensah *Bradley *	4-6	0-0							_		
Mensah <sup>3</sup>	* 4-6 * 1-7	0-0 0-4	0-3	7	2	8	0	0	1	3	27
Mensah *Bradley *	* 4-6 * 1-7 * 4-10	0-0 0-4 1-2	0-3 1-1	7	2	8	0	0	1 0	3	27 24
Mensah  Bradley  Pulliam	* 4-6 * 1-7 * 4-10	0-0 0-4 1-2 1-3	0-3 1-1 2-4	7 4 3	2	8 3 11	0	0 1 3	1 0 1	3 0 0	27 24 34
Mensah  Bradley  Pulliam  Butler	* 4-6 * 1-7 * 4-10 * 4-14	0-0 0-4 1-2 1-3 0-4	0-3 1-1 2-4 0-0	7 4 3 3	2 4 4	8 3 11 9	0 2 1	0 1 3	1 0 1	3 0 0	27 24 34 35
Mensah 3 Bradley 3 Pulliam 3 Butler 3 Dinwiddie Jr.	* 4-6 * 1-7 * 4-10 * 4-14	0-0 0-4 1-2 1-3 0-4 1-1	0-3 1-1 2-4 0-0 0-0	7 4 3 3 0	2 4 4 1 2	8 3 11 9	0 2 1 1	0 1 3 0	1 0 1 1 0	3 0 0 0	27 24 34 35 20
Mensah 3 Bradley 3 Pulliam 3 Butler 3 Dinwiddie Jr. Arop	* 4-6 * 1-7 * 4-16 * 4-14 0-5 0-6	0-0 0-4 0-1-2 1-3 0-4 1-1 0-0	0-3 1-1 2-4 0-0 0-0 0-0	7 4 3 3 0 6	2 4 4 1 2	8 3 11 9 0 9	0 2 1 1 1 0	0 1 3 0	1 0 1 1 0 2	3 0 0 0 0	27 24 34 35 20 21
Mensah 3 Bradley 3 Pulliam 3 Butler 3 Dinwiddie Jr. Arop Diabate	* 4-6 * 1-7 * 4-16 * 4-14 0-5 0-6	0-0 7	0-3 1-1 2-4 0-0 0-0 0-0 0-0	7 4 3 3 0 6	2 4 4 1 2 4	8 3 11 9 0 9	0 2 1 1 1 0	0 1 3 0 1 0	1 0 1 1 0 2	3 0 0 0 0	27 24 34 35 20 21
Mensah  Bradley  Pulliam  Butler  Dinwiddie Jr.  Arop  Diabate  Baker-Mazara	4-6 4-10 4-10 4-14 0-5 4-7 0-0	0-0 7	0-3 1-1 2-4 0-0 0-0 0-0 0-0	7 4 3 3 0 6 1	2 4 4 1 2 4	8 3 11 9 0 9	0 2 1 1 1 0 0	0 1 3 0 1 0	1 0 1 1 0 2 0	3 0 0 0 0 0	27 24 34 35 20 21 3 6

Halftime: Southern California 22, San Diego State 15. FG%: Southern California 42.1, San Diego State 32.1. 3FG%: Southern California 28.6, San Diego State 17.6. FT%: San Diego State 36.4, Southern California 33.3. Officials: Larry Spaulding, Deron White, Chris Rastatter. Technicals: name



## San Diego State 72 Long Beach State 47

Nov. 30, 2021 | San Diego, Calif. Viejas Arena | Att.: 11,917

SAN DIEGO - Trey Pulliam scored 16 points, including the first four in an 18-2 run in the first half that gave San Diego State control en route to a 72-47 win against Long Beach State on Tuesday night at Vieias Arena.

"It was nice to have a little breathing room today," Aztecs head coach Brian Dutcher said. "We created a lead, maintained it, built on it, so we weren't playing in a nail-biter like we've played in the last couple of games. It was good to get out on the break; we worked hard on that. I told the guys if we got stops and rebounds, we'd have the opportunity to run. We've been getting stops, but we haven't been rebounding. We did a little better job of rebounding until the very end, and that allowed us to get out on the fast break."

Matt Bradley had 12 points and Keith Dinwiddie scored 12 off the bench for SDSU (5-2), which beat Long Beach State (2-5) for the seventh straight time and the 15th time in 16 games. Lamont Butler scored 11.

Colin Slater led Long Beach State with eight points.

The Aztecs bounced back from a rough performance in a 58-43 loss to No. 20 Southern California on Friday night in the title game of the Wooden Legacy in Anaheim.

San Diego State will play at No. 24 Michigan on Saturday. It will be coach Brian Dutcher's first time back at Crisler Center since he was on the staffs of Bill Frieder and Steve Fisher from the 1988-89 season until Fisher was fired before the 1997-98 season. Dutcher had a hand in recruiting the Fab Five, including Juwan Howard, who is in his third season as Michigan's coach.

Dutcher followed Fisher to SDSU in 1999 and was elevated to head coach after Fisher retired following the 2016-17 season.

The Aztecs trailed 13-12 when they went on an 18-2 run to take control. Pulliam scored the first four points of the run, on a reverse layup off a turnover and a floater after Lamont Butler stole the ball.

Butler and Chad Baker-Mazara made 3-pointers and Keshad Johnson had a windmill slam dunk to make it 28-15. Dinwiddie made two free throws to finish the run.

Long Beach Stat	e FG	3FG	FT	R	F	TP	Α	TO	S	В	MP
Roberts *	2-5	0-0	1-3	6	0	5	0	2	0	0	20
Cobb *	1-2	0-1	2-2	4	0	4	0	1	0	0	20
Murray *	3-13	0-1	0-0	_1_	0	6	2	3	_1_	0	26
Jones *	3-9	0-4	0-0	4	2	6	0	3	1_	1	24
Traore *	3-5	0-0	0-4	7	4	6	1	_1_	0	_1_	20
Hampton	1-5	0-1	3-5	4	2	5	0	4	1	0	19
Scott	1-1	0-0	0-0	1	3	2	1	0	0	0	11
Slater	3-8	0-2	2-2	1	1	8	0	3	0	0	21
Mansel	1-2	0-0	0-2	1	1	2	2	0	0	0	12
Rotegaard	0-1	0-1	1-2	_1_	_1_	_1_	0	0	0	0	9
Neal	0-3	0-1	2-2	1	1	2	0	1	1	0	11
Rhoden	0-0	0-0	0-0	0	0	0	0	1	0	0	4
Yan	0-1	0-0	0-0	_1_	0	0	0	0	0	0	4
TEAM				4				0			
Totals	18-55	0-11	11-22	36	15	47	6	19	4	2	200
San Diego St	nte FG	3FG	FT	R	F	TP	Δ	TO	s	В	MP
San Diego St		3FG 0-0	FT 0-0	R 3	<b>F</b>	<u>TP</u>	A 1	<b>TO</b>	<b>S</b>	<b>B</b>	MP 18
Johnson *	4-6	0-0	FT 0-0 0-0	3	<b>F</b> 4	<b>TP</b> 8	1	<b>TO</b>	\$ 2 2	<b>B</b> 0	18
Johnson * Mensah *	4-6 0-3	0-0 0-1	0-0		4	8	1 2	1	2	0	18 22
Johnson * Mensah * Bradley *	4-6	0-0	0-0 0-0	3 11	4	8 0 12	1	1 2	2	0	18 22 25
Johnson * Mensah * Bradley *	4-6 0-3 4-8	0-0 0-1 1-2	0-0 0-0 3-4	3 11 7	4 4	8	1 2 2	1 2 3	2 2 1	0 0	18 22 25 24
Johnson         *           Mensah         *           Bradley         *           Pulliam         *	4-6 0-3 4-8 7-9	0-0 0-1 1-2 1-1	0-0 0-0 3-4 1-2	3 11 7 1	4 4 2	8 0 12 16	1 2 2 5	1 2 3 2	2 2 1 2	0 0 0	18 22 25
Johnson * Mensah * Bradley * Pulliam * Butler *	4-6 0-3 4-8 7-9 3-5	0-0 0-1 1-2 1-1 1-2	0-0 0-0 3-4 1-2 4-4	3 11 7 1	4 4 4 2	8 0 12 16	1 2 2 5 3	1 2 3 2 3	2 2 1 2 3	0 0 0 0	18 22 25 24 25
Johnson   *     Mensah   *	4-6 0-3 4-8 7-9 3-5 0-1	0-0 0-1 1-2 1-1 1-2 0-0	0-0 0-0 3-4 1-2 4-4 0-0	3 11 7 1 1	4 4 4 2 1 2	8 0 12 16 11 0	1 2 2 5 3 0	1 2 3 2 3 0	2 2 1 2 3 0	0 0 0 0 1 2	18 22 25 24 25 17
Johnson * Mensah * Bradley * Pulliam * Butler * Tomaic Dinwiddie	4-6 0-3 4-8 7-9 3-5 0-1 4-9	0-0 0-1 1-2 1-1 1-2 0-0 2-7	0-0 0-0 3-4 1-2 4-4 0-0 2-2	3 11 7 1 1 1 2	4 4 4 2 1 2	8 0 12 16 11 0	1 2 2 5 3 0	1 2 3 2 3 0 1	2 2 1 2 3 0	0 0 0 0 1 2	18 22 25 24 25 17 21
Johnson * Mensah * Bradley * Pulliam * Butler * Tomaic Dinwiddie Diabate	4-6 0-3 4-8 7-9 3-5 0-1 4-9 1-4	0-0 0-1 1-2 1-1 1-2 0-0 2-7 0-0	0-0 0-0 3-4 1-2 4-4 0-0 2-2 1-2	3 11 7 1 1 1 2 4	4 4 4 2 1 2 1	8 0 12 16 11 0 12 3	1 2 2 5 3 0 1	1 2 3 2 3 0 1	2 2 1 2 3 0 1	0 0 0 0 1 2 0	18 22 25 24 25 17 21
Johnson * Mensah * Bradley * Pulliam * Butler * Tomaic Dinwiddie Diabate Baker-Mazara	4-6 0-3 4-8 7-9 3-5 0-1 4-9 1-4 2-7	0-0 0-1 1-2 1-1 1-2 0-0 2-7 0-0 1-3	0-0 0-0 3-4 1-2 4-4 0-0 2-2 1-2 2-2	3 11 7 1 1 1 2 4	4 4 4 2 1 2 1 1 0	8 0 12 16 11 0 12 3	1 2 2 5 3 0 1 0	1 2 3 2 3 0 1 0	2 2 1 2 3 0 1 0	0 0 0 0 1 2 0	18 22 25 24 25 17 21 10
Johnson * Mensah * Bradley * Pulliam * Butler * Tomaic Dinwiddie Diabate Baker-Mazara Arop	4-6 0-3 4-8 7-9 3-5 0-1 4-9 1-4 2-7 1-3	0-0 0-1 1-2 1-1 1-2 0-0 2-7 0-0 1-3 1-2	0-0 0-0 3-4 1-2 4-4 0-0 2-2 1-2 2-2 0-0	3 11 7 1 1 1 2 4 2	4 4 4 2 1 2 1 0	8 0 12 16 11 0 12 3 7	1 2 2 5 3 0 1 0	1 2 3 2 3 0 1 0	2 2 1 2 3 0 1 0	0 0 0 0 1 2 0 1 2	18 22 25 24 25 17 21 10 18
Johnson * Mensah * Bradley * Pulliam * Butler * Tomaic Dinwiddie Diabate Baker-Mazara Arop Alger	4-6 0-3 4-8 7-9 3-5 0-1 4-9 1-4 2-7 1-3 0-3	0-0 0-1 1-2 1-1 1-2 0-0 2-7 0-0 1-3 1-2 0-2	0-0 0-0 3-4 1-2 4-4 0-0 2-2 1-2 2-2 0-0	3 11 7 1 1 2 4 2 1	4 4 4 2 1 2 1 0 1	8 0 12 16 11 0 12 3 7	1 2 2 5 3 0 1 0 1 0	1 2 3 2 3 0 1 0 1 0	2 2 1 2 3 0 1 0 1 0	0 0 0 0 1 2 0 1 2 0	18 22 25 24 25 17 21 10 18 10 3
Johnson * Mensah * Bradley * Pulliam * Butler * Tomaic Dinwiddie Diabate Baker-Mazara Arop Alger Barnett	4-6 0-3 4-8 7-9 3-5 0-1 4-9 1-4 2-7 1-3 0-3	0-0 0-1 1-2 1-1 1-2 0-0 2-7 0-0 1-3 1-2 0-2	0-0 0-0 3-4 1-2 4-4 0-0 2-2 1-2 2-2 0-0 0-0	3 11 7 1 1 1 2 4 2 1 0	4 4 4 2 1 2 1 1 0 1	8 0 12 16 11 0 12 3 7 3 0	1 2 2 5 3 0 1 0 1 0 0	1 2 3 2 3 0 1 0 1 0 0	2 2 1 2 3 0 1 0 1 0	0 0 0 0 1 2 0 1 2 0 0	18 22 25 24 25 17 21 10 18 10 3
Johnson * Mensah * Bradley * Pulliam * Butler * Tomaic Dinwiddie Diabate Baker-Mazara Arop Alger Branett Broughton, Ty.	4-6 0-3 4-8 7-9 3-5 0-1 4-9 1-4 2-7 1-3 0-3 0-0	0-0 0-1 1-2 1-1 1-2 0-0 2-7 0-0 1-3 1-2 0-2 0-0	0-0 0-0 3-4 1-2 4-4 0-0 2-2 1-2 2-2 0-0 0-0 0-0	3 11 7 1 1 2 4 2 1 0 0	4 4 4 2 1 2 1 1 0 1 1 0	8 0 12 16 11 0 12 3 7 3 0 0	1 2 2 5 3 0 1 0 1 0 0 0	1 2 3 2 3 0 1 0 1 0 0 0	2 2 1 2 3 0 1 0 1 0 1 0	0 0 0 0 1 2 0 1 2 0 0	18 22 25 24 25 17 21 10 18 10 3 3

Halftime: San Diego State 35, Long Beach State 21. FG%: San Diego State 43.3, Long Beach State 32.7. 3FG%: San Diego State 33.3, Long Beach State 00.0. FT%: San Diego State 81.3, Long Beach State 50.0 Officials: Gregory Nixon, Shawn Lehigh, Nate Harris. Technicals: none.



## **GAME 8**

## No. 24 Michigan 72 San Diego State 58

Dec. 4, 2021 | Ann Arbor, Mich Crisler Center | Att.: 12.523

ANN ARBOR, Mich. - Matt Bradley scored 22 points, one of his season high, but it wasn't enough in San Diego State's 72-58 loss at No. 24 Michigan on Saturday afternoon in the Crisler Center.

"I've challenged this team," Aztecs head coach Brian Dutcher said. "I've given us a really difficult schedule. We set a game plan. Michigan had been struggling from three; they were shooting I think 29 percent for the year. (Michigan center Hunter) Dickinson had made one three all year and people basically weren't guarding him. And to his credit, he stepped up and made three today. They (average) five as a team. I think they hit 11 today...11-for-20. So when you run into a team that shoots that high percentage from three, especially in their home gym, it's hard to get a win."

Aztec senior forward Nathan Mensah had two blocks and moved into a tie with San Diego State Hall of Famer Michael Cage for fourth place on the program's career blocks list with 118.

Dickinson had 23 points and 14 rebounds, freshman Caleb Houstan scored a season-high 17 points for the Wolverines.

The Wolverines (5-3) led by just two points at halftime, coming off a 21-point loss at North Carolina. They bounced back and pulled away with a 17-2 run to take a 64-45 lead.

The Aztecs (5-3) were led by Bradley's 22 points and Keshad Johnson had seven rebounds to lead SDSU.

"We played a solid first half," Dutcher said. "We wore down. Trey (Pulliam) wore down. All the things we put on the board; win the free throw battle, we led that at half (and) won that for the game. Win the rebounding war. We were up two rebounds in the first half, and I think they outrebounded us by three. So, we had some keys to the game. Taking away the three was not one of them. That was intentional. Obviously, we rolled the dice, and they made a lot of threes today and that always wins college games. I don't think we give up more than five a game when we concentrate on that. We had a different set of thoughts about this game. We're going to give them some threes, and to their credit they stepped up and made them."

### FAMILIAR FACE

San Diego State coach Brian Dutcher helped recruit Michigan coach Juwan Howard to play for the Wolverines three decades ago when he was an assistant under Steve Fisher. Dutcher 10 seasons as an assistant at Michigan from 1988-89 through 1997-98. He succeeded Fisher at San Diego State in 2017.

San Diego S	tate FG	3FG	FT	R	F	TP	Α	TO	S	В	MP
Johnson *	2-6	0-2	1-2	7	0	5	0	- 1	0	1	22
Mensah *	2-5	0-1	0-0	5	2	4	0	2	0	2	26
Seiko *	1-5	1-5	0-0	2	0	3	1	1	1	0	32
Bradley *	9-16	2-5	2-3	4	3	22	2	5	2	0	33
Pulliam *	2-9	0-2	3-4	5	4	7	2	2	2	0	37
Dinwiddie Jr.	3-8	2-6	0-0	2	2	8	0	_1_	1	0	14
Tomaic	1-2	0-0	0-1	2	1	2	1	1	0	1	16
Arop	0-1	0-0	0-0	4	0	0	0	1	0	0	11
Baker-Mazara	2-4	1-2	2-2	1	1	7	0	0	0	0	8
TEAM				1				2			
Totals	22-56	6-23	8-12	33	13	58	6	16	6	4	200
Michigan	FG	3FG	FT	R	F	TP	A	TO	s	В	MP
Michigan Diabate *		<b>3FG</b> 0-0	FT 0-0	<b>R</b>	0	<b>TP</b> 2	0	<b>TO</b>	0	<b>B</b>	<u>MP</u> 7
	1-3										
Diabate *	1-3 10-16	0-0	0-0	0	0	2	0	1	0	1	7
Diabate *	1-3 10-16 2-4	0-0 3-3	0-0	0	0	2 23	0	1	0	1	7 39
Diabate * Dickinson * Jones *	1-3 10-16 2-4 6-10	0-0 3-3 0-1	0-0 0-0 0-0	0 14 1	3	2 23 4	0 3	1 0 1	0 3 0	1 1 0	7 39 17
Diabate * Dickinson * Jones * Houstan *	1-3 10-16 2-4 6-10	0-0 3-3 0-1 4-5	0-0 0-0 0-0 1-2	0 14 1 5	0 3 3 2	2 23 4 14	0 3 1	1 0 1 2	0 3 0 2	1 0 0	7 39 17 35
Diabate * Dickinson * Jones * Houstan * Brooks *	1-3 10-16 2-4 6-10 3-11	0-0 3-3 0-1 4-5 2-6	0-0 0-0 0-0 1-2 2-3	0 14 1 5 4	0 3 3 2	2 23 4 14 10	0 3 1 1 5	1 0 1 2 3	0 3 0 2 3	1 1 0 0	7 39 17 35 39
Diabate ** Dickinson ** Jones ** Houstan ** Brooks ** Johns Jr.	1-3 10-16 2-4 6-10 3-11	0-0 3-3 0-1 4-5 2-6 1-2	0-0 0-0 0-0 1-2 2-3 0-0	0 14 1 5 4 0	0 3 3 2 2	2 23 4 14 10 3	0 3 1 1 5	1 0 1 2 3	0 3 0 2 3 0	1 1 0 0 1	7 39 17 35 39 14
Diabate Dickinson Jones Houstan Brooks Johns Jr. Collins	1-3 10-16 2-4 6-10 3-11 1-2 3-7	0-0 3-3 0-1 4-5 2-6 1-2 0-0	0-0 0-0 0-0 1-2 2-3 0-0 2-6	0 14 1 5 4 0 4	0 3 3 2 2 1	2 23 4 14 10 3 8	0 3 1 1 5 0	1 0 1 2 3 1	0 3 0 2 3 0	1 1 0 0 1 0	7 39 17 35 39 14 24
Diabate state of the process of the	1-3 10-16 2-4 6-10 3-11 1-2 3-7 2-5	0-0 3-3 0-1 4-5 2-6 1-2 0-0	0-0 0-0 0-0 1-2 2-3 0-0 2-6 0-0	0 14 1 5 4 0 4 6	0 3 3 2 2 1 2	2 23 4 14 10 3 8	0 3 1 1 5 0 3	1 0 1 2 3 1 1 2	0 3 0 2 3 0 1	1 1 0 0 1 0 0	7 39 17 35 39 14 24 21

Halftime: Michigan 36, San Diego State 34. FG%: Michigan 46.7, San Diego State 39.3. 3FG%: Michigan 55.0, San Diego State 26.1. FF%: San Diego State 66.7, Michigan 45.5. Officials: Kelly Pfeifer, Lewis Garrison, Deldre Carr. Technicals: none.



# GAME 9 San Diego State 66 Cal State Fullerton 56

Dec. 8, 2021 | San Diego, Calif. Vieigs Arena | Att.: 11.823

SAN DIEGO - Three Aztecs scored in double figures and the San Diego State men's basketball team hit a season-best eight three pointers in a 66-56 victory over the Cal State Fullerton Titans on Wednesday night in Viejas Arena.

"I know I've said this before and I'm going say it again. 'It's hard to win a college basketball game,'" Aztec head coach Brian Dutcher said. "I don't care where you're playing, who you're playing, it's hard to win a game. And to our credit, we found a way to win. Everybody deals with adversity. You know, not having Lamont (Butler); Tairou (Daibate) is out; AG (Aguek Arop), he couldn't go. At pregame meal today, Josh (Tomaic) said he didn't think he could play because his hip was bothering him. He missed two days of practice and just went to walk-through today and he found a way to gut it out and give us valuable minutes when Keshad got in foul trouble. So, can we play better? 100 percent we can play better. But did we play good enough to win tonight? Yes, we did. And so, I'm happy with that."

Matt Bradley led the offensive charge with his second consecutive game with 22 points. He also chipped in with a share of the team lead with three assists and added two rebounds and a steal. Trey Pulliam finished with 15 points, career-bests with seven boards and four steals as well as three assists and a block. Adam Seiko with 11 points, his first double digit scoring effort of the year and chipped in with three rebounds, two steals and an assist.

Leading by a point, 52-51 with 3:57 to play, Bradley took over. He made the second and third of three straight buckets from the San Bernardino native, and he then assisted on a Seiko 3-pointer to give San Diego State (6-3) a six-point cushion which it pushed to double digits by the final horn.

The Aztecs limited the Cal State Fullerton (4-5) to 38.9 percent shooting in the game; the sixth time in eight games this season SDSU has held its opponent to less than 40 percent from the floor. San Diego State equaled a season-best with 15 assists and used those on 24 made baskets.

Both its 11 steals and 16 turnovers forced are the second most in a game this year by the Aztecs and led to 21 points for San Diego State.

The Titan offense was led by Tray Maddox Jr.'s 15 points and Vincent Lee topped the squad with seven rebounds.

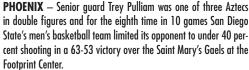
Cal State Full	erton FG	3FG	FT	R	F	TP	Α	TO	s	В	MP
Lee *		0-0	1-2	7	2	7	1	1	0	0	35
Anosike *	4-9	0-1	1-2	6	4	9	3	4	1	0	34
Maddox Jr., T *	6-14	3-8	0-0	0	4	15	1	2	1	0	29
Milstead *	1-4	0-2	2-2	0	4	4	3	2	1	0	17
San Antonio *	1-3	1-2	0-0	2	0	3	1	1	1	0	20
Wrightsell Jr.	0-5	0-3	2-2	4	2	2	0	5	- 1	0	26
Maddox Jr., D	4-8	3-5	0-0	3	3	11	_1_	0	1	0	22
Doumbia	0-1	0-1	0-0	0	0	0	0	1	1	0	6
Laku	1-1	0-0	0-0	0	0	2	0	0	0	0	5
Harris	1-5	0-0	1-2	2	0	3	0	0	1	0	6
TEAM				5				0			
Totals	21-54	7-22	7-10	29	19	56	10	16	8	0	200
San Diego S	tate FG	3FG	FT	R	F	TP	Α	TO	S	В	MP
Johnson *	1-3	0-1	0-0	2	4	2	3	2	1	1	16
Mensah *	2-5	0-0	2-4	9	1	6	2	4	2	3	32
Seiko *	4-6	3-4	0-0	3	0	-11	_1_	0	2	0	35
Bradley *	8-18	2-4	4-4	2	1	22	3	2	1	0	35
Pulliam *	5-10	1-3	4-4	7	2	15	3	5	4	1	37
Tomaic	2-5	1-3	0-2	4	1	5	1	1	1	0	29
Dinwiddie	0-1	0-1	0-0	1	2	0	0	1	0	0	5
Baker-Mazara	2-5	1-2	0-0	3	_1_	5	2	_1_	0	0	13
TEAM				2				0			
Totals	24-53	8-18	10-14	33	12	66	15	16	11	5	200

Halftime: San Diego State 32, Cal State Fullerton 22. FG%: San Diego State 45.3, Cal State Fullerton 38.9. 3FG%: San Diego State 44.4, Cal State Fullerton 31.8. FT%: San Diego State 71.4, Cal State Fullerton 70.0 Officials: Mike Scyphers, Frank Harvey III, Casey McCellan. Technicals: none



# GAME 10 San Diego State 63 Saint Mary's 53

Dec. 17, 2021 | Phoenix, Ariz. Footpring Center | Att.: 1,500



Pulliam led all scorers with 15 points on 6-of-11 shooting from the field, including going 1-of-1 from the bonus distance and was 2-of-2 from the line. In addition, he totaled a game-high six assists and had a steal. Matt Bradley recorded 14 points to go along with two assists, two rebounds and two steals and Adam Seiko equaled a career-best four 3-pointers on four attempts and finished with a season-high 12 points.

Leading 26-25 at the half, San Diego State (7-3) came out in the second half and built an 11-point advantage, 46-35 with 14:23 to play. It looked like SDSU would run away with the game, but Saint Mary's (10-3) had other ideas.

The Gaels went on a 13-3 run over the next seven minutes to slice the Aztecs' lead to a single point, 49-48 with 7:33 to go.

SDSU then sank five free throws followed by a Seiko three to push its advantage back to nine points. Saint Mary's then hit five unanswered points to cut its deficit to four, 57-53 with 2:49 left. From there Bradley hit a layup, and Pulliam added two free throws and another layup to secure the 63-53 victory.

Senior Forward Nathan Mensah dominated on the defensive end finishing with 13 rebounds, five points and three blocks. In two games against Saint Mary's, in the last two years, Mensah scored 23 points, grabbed 26 rebounds and blocked nine shots.

San Diego State returns to action on Wednesday, Dec. 22, when it hosts UC San Diego in Viejas Arena.

San Diego St	ate FG	3FG	FT	R	F	TP	Α	TO	S	В	MP
Johnson *	2-3	0-0	2-3	2	0	6	0	1	2	0	30
Mensah *	2-10	0-0	1-2	13	3	5	0	2	2	3	30
Seiko *	4-4	4-4	0-1	2	2	13	1	1	0	0	32
Bradley *	5-14	0-3	4-4	2	1	14	2	3	2	0	36
Pulliam *	6-11	1-1	2-2	1	3	15	6	4	1	0	37
Dinwiddie Jr.	1-4	0-0	0-0	2	_1_	2	0	0	0	0	8
Tomaic	1-1	1-1	0-0	0	3	3	0	1_	_1_	0	8
Arop	1-5	0-0	1-2	5	1	3	1	2	2	0	11
Baker-Mazara	1-2	1-1	0-0	1	2	3	0	0	0	0	8
TEAM				7				0			
Totals	23-54	7-10	10-14	35	16	63	10	14	10	3	200
Saint Mary's	FG	3FG	FT	R	F	TP	A	TO	s	В	MP
Tass *	<b>FG</b> 4-7	<b>3FG</b> 0-0	<b>FT</b> 4-4	4	<b>F</b>		A 2	<b>TO</b>	0	<b>B</b>	
Tass * Bowen *				4 8	3	TP 12 3					MP 29 38
Tass *	4-7	0-0	4-4	4	3	<b>TP</b>	2	4	0	3	MP 29
Tass * Bowen *	4-7 1-4	0-0 1-2	4-4 0-0	4 8	3	TP 12 3	2	4 0	0	3	MP 29 38
Tass * Bowen * Johnson *	4-7 1-4 2-6	0-0 1-2 0-0	4-4 0-0 0-2	4 8 7	3 0 4	TP 12 3 4	2 2 0	4 0 1	0 2 0	3 0 0	MP 29 38 23
Tass   *	4-7 1-4 2-6 6-14	0-0 1-2 0-0 1-3	4-4 0-0 0-2 0-0	4 8 7 3	3 0 4 3	TP 12 3 4 13	2 2 0 2	4 0 1 2	0 2 0	3 0 0	MP 29 38 23 31
Tass * Bowen * Johnson * Kuhse * Ducas *	4-7 1-4 2-6 6-14 1-6	0-0 1-2 0-0 1-3 1-5	4-4 0-0 0-2 0-0 2-2	4 8 7 3 6	3 0 4 3	TP 12 3 4 13	2 2 0 2 0	4 0 1 2	0 2 0 0	3 0 0 0	MP 29 38 23 31 29
Tass * Bowen * Johnson * Kuhse * Ducas *	4-7 1-4 2-6 6-14 1-6 0-4	0-0 1-2 0-0 1-3 1-5 0-3	4-4 0-0 0-2 0-0 2-2 2-4	4 8 7 3 6	3 0 4 3 3	TP 12 3 4 13 5	2 2 0 2 0 0	4 0 1 2 1 4	0 2 0 0 0	3 0 0 0 0	MP 29 38 23 31 29
Tass * Bowen * Johnson * Kuhse * Ducas * Fotu Marciulionis	4-7 1-4 2-6 6-14 1-6 0-4 4-9	0-0 1-2 0-0 1-3 1-5 0-3 1-5	4-4 0-0 0-2 0-0 2-2 2-4 0-0	4 8 7 3 6 1 2	3 0 4 3 3 1	TP 12 3 4 13 5 2	2 0 2 0 0 0	4 0 1 2 1 4	0 2 0 0 0 0	3 0 0 0 0	MP 29 38 23 31 29 12 26
Tass * Bowen * Johnson * Kuhse * Ducas * Fotu  Marciulionis Mullins	4-7 1-4 2-6 6-14 1-6 0-4 4-9 1-2	0-0 1-2 0-0 1-3 1-5 0-3 1-5 1-2	4-4 0-0 0-2 0-0 2-2 2-4 0-0 2-2	4 8 7 3 6 1 2	3 0 4 3 3 1 3	TP 12 3 4 13 5 2 9	2 2 0 2 0 0 0	4 0 1 2 1 4 1 0	0 2 0 0 0 0 4 1	3 0 0 0 0 0	29 38 23 31 29 12 26

Halftime: San Diego State 26, Saint Mary's 25. FG%: San Diego State 42.6, Saint Mary's 36.5. 3FG%: San Diego State 70.0, Saint Mary's 25.0. FT%: San Diego State 71.4, Saint Mary's 71.4. Officials: Keith Kimble, DJ Carstensen, Rob Riley. Technicals: none.



## GAME 11

## San Diego State 78 UC San Diego 57

Dec. 22, 2021 | San Diego, Calif. Viejas Arena | Att.: 10,912

SAN DIEGO — Four Aztecs scored in double figures led by Nathan Mensah's career-high 19 points as the San Diego State men's basketball team cruised to a 78-57 victory over the UC San Diego Tritons 78-57 on Wednesday night at Viejas Arena.

"We shot the ball very well," Aztec head coach Brain Dutcher said. "I think it's the third or fourth game in a row where we really shot the three well. When we do that, we're a lot more dangerous. It opens everything up. Nathan Mensah was good around the basket today. He had the same looks against Saint Mary's and couldn't get them to fall. But to his credit, he kept his confidence up."

Mensah scored the game's first bucket, six of the team's first 10 points and finished the night 9-of-12 from the floor and 1-of-2 from the line. He added a game-high nine rebounds and blocked two shots. It was the 18th consecutive game the Accra, Ghana native has had at least one blocked shot and the eighth straight with multiple blocked shots.

In the first 20 minutes, San Diego State (8-3) hit 19-of-33 field goals for a season-best 57.6 percent for the half and finished the game shooting 54.1 percent (33-of-61), also a season high.

The Aztecs had 23 assists on 33 made baskets and hit a season-high nine 3-pointers. They outrebounded the Tritons 33-to-29, including 8-to-7 on the offensive glass and had a 7-to-2 advantage in second-chance points. SDSU forced 18 UCSD turnovers which they converted into 21 points.

SDSU used a 10-0 run in the first half to turn a seven-point game, 33-26 with 4:07 to go before halftime into a 17-point advantage with just under a 1:30 to go before intermission and took a 15 point, 45-30 lead into the break.

The Aztecs maintained its double-digit lead throughout the second half, with UC San Diego (6-5) get as close as 10 points with just under 12 minutes to play, but SDSU then went on a 14-0 run to blow the game open and cruised to the 21-point victory.

Joining Mensah in double figures were Keshad Johnson with 13 points on 6-of-8 from the field, including 1-of-2 from distance. He added seven rebounds, four assists and a career-best with three blocks. Matt Bradley also finished with 13 points, five rebounds, six assists and two steals. Adam Seiko wound up with 11 points, two assists, a steal.

UC San Diego

OC 3011 Diego	ru e	JIU.	rı_		r_	IF	A_	10		D_	INL
Rocak *	4-15	0-1	2-2	6	2	10	2	4	0	0	27
Nwaokorie *	4-6	1-3	0-0	4	5	9	0	4	1	0	21
Pope *	2-5	1-1	5-5	4	0	10	0	1	0	1	31
Killingsworth *	2-5	0-2	0-0	6	2	4	2	2	0	0	32
Roquemore *	1-4	0-2	1-1	- 1	- 1	3	4	2	1	0	32
Kosakowski	6-9	6-9	0-1	1	0	18	0	3	0	0	26
Gray	0-1	0-0	0-0	0	0	0	2	0	0	0	13
Vulikic	1-6	1-4	0-0	0	1	3	2	0	0	0	16
Pearson Jr.	0-0	0-0	0-0	0	0	0	0	0	_1_	0	1
DeGraaf	0-0	0-0	0-0	0	0	0	_1_	0	0	0	1
TEAM				7				2			
Totals	20-51	9-22	8-9	29	11	57	13	18	3	1	200
San Diego St	ate FG	3FG	FT	R	F	TP	Α	TO	S	В	MP
Johnson *	6-8	1-2	0-2	7	0	13	4	1	0	3	27
Mensah *	9-12	0-0	1-2	9	1	19	0	0	0	2	26
Seiko *	4-10	3-6	0-0	1	1	-11	2	0	1	0	30
Bradley *	5-12	3-6	0-0	5	1	13	6	3	2	0	31
Pulliam *	1-6	1-2	1-1	2	2	4	7	2	1_	0	33
Dinwiddie Jr.	2-3	1-2	0-0	1	1	5	1	1	0	0	16
Baker-Mazara	3-6	0-1	0-0	0	0	6	2	0	2	0	10
Tomaic	1-1	0-0	0-0	3	0	2	1	0	0	0	12
Arop	1-2	0-0	1-1	0	2	3	0	1	2	0	8
<u>Diabate</u>	1-1	0-0	0-0	1	0	2	0	0	0	1	5
Barnett	0-0	0-0	0-0	0	0	0	0	0	0	0	2
Alger	0-0	0-0	0-0	0	0	0	0	_1_	0	0	1
Broughton, Ty.	0-0	0-0	0-0	1	0	0	0	0	0	0	1
TEAM				3				0			
Totals	33-61	9-19	3-7	33	8	78	23	9	8	6	200

Halftime: San Diego State 45, UC San Diego 30. FG%: San Diego State 54.1, UC San Diego 39.2. 3FG%: San Diego State 47.4, UC San Diego 40.9. FT%: UC San Diego 88.9, San Diego State 42.9. Officials: Eric Curry, Scott Brown, Ryan Holmes. Technicals: none.



## **GAME 12**

## San Diego State 62 UNLV 55

Jan. 1, 2022 | Las Vegas, Nev. Thomas & Mack Center | Att.: 5,082

LAS VEGAS - Matt Bradley had 17 points and seven rebounds and Keshad Johnson recorded his first career double double, 10 points and 11 rebounds, to carry San Diego State to a 62-55 win over UNLV on Saturday in each program's Mountain West Conference opener. The victory was San Diego State's 15th-straight against Mountain West Conference opponents and its 12th win against UNLV in Thomas & Mack Center in its last 13 tries.

San Diego State (9-3, 1-0) earned its fourth consecutive victory. Chad Baker added 11 points. Nathan Mensah had 10 points, seven rebounds and four blocks to move in to third place on the program's career blocked shots list. He has 130 rejections in his Aztecs career.

The Aztecs held UNLV to 29.7 percent field goal shooting. That is the lowest for the Runnin' Rebels since they shot 29.0 percent against No. 14 North Carolina on Nov. 30, 2020 (neutral site game). The last time they were held to this percentage or lower at Thomas & Mack Center was Jan. 4, 2017, against Boise State

Trailing by as many as seven points, 20-13, midway through the first half, SDSU used a 22-12 run in the final nine minutes to take a three-point, 35-32 advantage into the intermission.

The San Diego State defense limited UNLV to 23 points in the second half, a season low for the team, and built a 10-point lead with just over half a minute to play before earning the seven point victory.

SDSU dominated the paint, outscoring UNLV 30-16 and it outrebounded the Runnin' Rebels, 55-42. For the Aztecs, it enjoyed season highs in offensive rebounds (19), defensive rebounds (36), total rebounds (55) and rebound margin (+13).

Donovan Williams had 16 points and three blocks for the Runnin' Rebels (8-6, 0-1), whose four-game win streak ended. Bryce Hamilton added 15 points. Royce Hamm Jr. had 14 rebounds.

San Diego State won the game despite being with out two starting guards in Trey Pulliam and Lamont Butler. The pair are averaging 20.3 of the team's 64.5 points per game.

### THE BIG NOTE

Brian Dutcher has been on the SDSU sidelines for 35 of SDSU's 39 victories in the series. Those 35 wins have come against 10 different UNLV head coaches (Bill Bayno, Max Good, Charlie Spoonhour, Jay Spoonhour, Lon Kruger, Dave Rice, Todd Simon, Marvin Menzies, T.J. Otzelberger and Kevin Kruger).

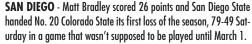
San Diego S	tate FG	3FG	FT	R	F	TP	Α	TO	S	В	MP
Johnson 3	4-8	0-2	2-3	11	3	10	0	1	0	1	30
Mensah 3	3-14	0-0	4-8	7	2	10	1	1	0	4	29
Seiko ³	1-2	0-1	2-2	7	2	4	3	2	0	0	38
Bradley 3	5-18	2-7	5-6	7	3	17	0	- 1	2	0	34
Dinwiddie Jr.	0-5	0-3	1-2	2	_1_	1_	2	0	0	0	15
Baker-Mazara	5-6	1-1	0-0	5	2	11	0	3	1	2	18
Arop	4-8	0-1	1-3	8	3	9	0	1	4	0	22
Tomaic	0-0	0-0	0-0	0	2	0	0	0	0	0	8
Barnett	0-0	0-0	0-0	0	0	0	0	- 1	0	0	2
Diabate	0-4	0-0	0-0	4	0	0	0	0	0	0	5
TEAM				4				0			
Totals	22-65	3-15	15-24	55	18	62	6	10	7	7	200
		050									
UNLV	FG	3FG	FT	R	F	TP	A	TO.	S	В	MP
Williams 3	5-13	1-1	5-9	4	2	16	1	1	0	3	26
Williams *	5-13 2-5	1-1 0-1	5-9 1-3	14	2	16 5	1	1 2	0	3	26 22
Williams 3 Hamm Jr. 3 McCabe 3	5-13 2-5	1-1 0-1 1-5	5-9 1-3 0-0	14	2 5 3	16 5 3	1 1 5	1 2 3	0 0	3 0 0	26 22 36
Williams <sup>3</sup> Hamm Jr. <sup>3</sup> McCabe <sup>3</sup> Hamilton <sup>3</sup>	5-13 2-5 1-8 6-19	1-1 0-1 1-5 3-11	5-9 1-3 0-0 0-0	4 14 1 3	2 5 3 2	16 5 3 15	1 5 3	1 2 3 3	0 0 0	3 0 0	26 22 36 37
Williams 3 Hamm Jr. 3 McCabe 4 Hamilton 3 Baker 3	5-13 2-5 1-8 6-19 2-6	1-1 0-1 1-5 3-11 1-5	5-9 1-3 0-0 0-0 2-2	14 1 1 3	2 5 3 2	16 5 3 15 7	1 1 5 3 2	1 2 3 3	0 0 0 0	3 0 0 0	26 22 36 37 26
Williams <sup>3</sup> Hamm Jr. <sup>3</sup> McCabe <sup>3</sup> Hamilton <sup>3</sup>	* 5-13 * 2-5 * 1-8 * 6-19 * 2-6 0-1	1-1 0-1 1-5 3-11	5-9 1-3 0-0 0-0	4 14 1 3 1 4	2 5 3 2 1 4	16 5 3 15 7	1 1 5 3 2	1 2 3 3	0 0 0	3 0 0	26 22 36 37 26 13
Williams 3 Hamm Jr. 3 McCabe 4 Hamilton 3 Baker 3	5-13 2-5 1-8 6-19 2-6	1-1 0-1 1-5 3-11 1-5	5-9 1-3 0-0 0-0 2-2	14 1 1 3	2 5 3 2 1 4 2	16 5 3 15 7	1 1 5 3 2	1 2 3 3	0 0 0 0	3 0 0 0 0 0	26 22 36 37 26
Williams 3 Hamm Jr. 3 McCabe 3 Hamilton 3 Baker 3	* 5-13 * 2-5 * 1-8 * 6-19 * 2-6 0-1	1-1 0-1 1-5 3-11 1-5 0-0	5-9 1-3 0-0 0-0 2-2 0-0	4 14 1 3 1 4	2 5 3 2 1 4	16 5 3 15 7	1 1 5 3 2	1 2 3 3 1 0	0 0 0 0 0	3 0 0 0 0	26 22 36 37 26 13
Williams 3 Hamm Jr. 3 McCabe 3 Hamilton 3 Baker 3 Iwuakor Nuga	5-13 2-5 1-8 6-19 2-6 0-1 3-9	1-1 0-1 1-5 3-11 1-5 0-0	5-9 1-3 0-0 0-0 2-2 0-0 0-0	4 14 1 3 1 4 5 4	2 5 3 2 1 4 2	16 5 3 15 7 0	1 1 5 3 2 0	1 2 3 3 1 0	0 0 0 0 1 1	3 0 0 0 0 0	26 22 36 37 26 13 21
Williams 3 Hamm Jr. 3 McCabe 3 Hamilton 3 Baker 3 Iwuakor Nuga Muoka	5-13 2-5 1-8 6-19 2-6 0-1 3-9 0-2	1-1 0-1 1-5 3-11 1-5 0-0 1-5	5-9 1-3 0-0 0-0 2-2 0-0 0-0	4 14 1 3 1 4 5	2 5 3 2 1 4 2	16 5 3 15 7 0 7	1 1 5 3 2 0 0	1 2 3 3 1 0	0 0 0 0 1 1 1	3 0 0 0 0 0 2	26 22 36 37 26 13 21

Halftime: San Diego State 35, UNLV 32. FG%: San Diego State 33.8, UNLV 29.7. 3FG%: UNLV 25.0, San Diego State 20.0. FT%: San Diego State 62.5, UNLV 62.5. Officials: Eric Curry, Gergory Nixon, Rob Kueneman. Technicals: none.



## San Diego State 79 No. 20 Colorado State 49

Jan. 8, 2022 | San Diego, Calif. Viejas Arena | Att.: 10,323



Chad Baker-Mazara added 14 points for SDSU, (10-3, 2-0 Mountain West), which outscored the Rams 43-17 in the second half for its largest victory margin ever against a ranked team. Colorado State had been one of three undefeated teams left in Division I coming into Saturday.

The Aztecs originally were scheduled to play Nevada on Saturday but that game was postponed due to COVID-19 issues with the Wolf Pack. The Rams (11-1, 1-1) were supposed to have played at Boise State on Friday night, but that game was postponed due to COVID-19 concerns with the Broncos. The Mountain West adjusted the schedule on Wednesday and sent the Rams to San Diego.

Isaiah Stevens had 19 and David Roddy 17 for Colorado State. Lamont Butler, who returned from a broken wrist, had 11 for SDSU while Aguek Arop had 10.

SDSU held the Rams to just 27.9% shooting from the field.

Bradley, a transfer from California, came on strong late in the first half and stayed hot in the second half in his highest-scoring game of the year. He hit consecutive 3-pointers to help SDSU push a four-point halftime lead to 40-34, and just a few minutes later made consecutive turnaround jumpers to push the lead to 49-36.

Bradley hit a 3-pointer to give SDSU a 19-12 lead with just more than nine minutes left. The Rams came back to tie it several times, the last at 30-30 on two free throws by Roddy with 2:03 left. Bradley then hit a jumper to put the Aztecs ahead and then had a layup right before the buzzer to give him 14 points at the break.

Baker-Mazara scored seven straight points late in the game, on consecutive dunks and then a 3-pointer. The first dunk was set up when Butler blocked a 3-pointer by John Tonje and the second one came after Baker-Mazara's steal.

### **BIG PICTURE**

San Diego State: Butler returned after missing five games with a broken left wrist. But Adam Seiko and Joshua Tomaic, regulars in the rotation, were among several members of the SDSU program who missed the game due to the COVID-19 protocol.

Colorado Sta		3FG	FT	R	F	TP	Α	TO	S	В	MP
Thomas *	0-4	0-2	0-0	0	2	0	1	1	2	2	20
Roddy *	4-9	1-3	8-10	4	3	17	1	5	1	2	33
Thistlewood *	U-1	0-1	0-0	_1_	3	0	0	0	0	0	11
Moore *	1-3	0-2	0-0	3	2	2	0	1_	_1_	0	22
Stevens *	J-11	2-5	7-7	3	2	19	0	2	_1_	0	36
<u>Tonje</u>	2-7	0-4	4-5	0	2	8	0	2	0	0	20
Moors	0-0	0-0	1-2	2	_1_	_1_	_1_	2	_1_	0	7
Jacobs	0-5	0-2	2-2	3	3	2	0	2	2	1	24
Lake	0-2	0-1	0-0	0	_1_	0	0	1_	0	0	12
Rivera	0-0	0-0	0-0	0	0	0	2	0	_1_	0	13
Baylor	0-1	0-0	0-0	0	0	0	0	0	0	0	2
TEÁM				5				1			
Totals	12-43	3-20	22-26	21	19	49	5	17	9	5	200
San Diego St		3FG	FT	R	F	TP	A	то	s	В	MP
Johnson *	3-4	0-0	4-6	3	2	10	1	2	1	1	27
Johnson * Mensah *	3-4 0-2	0-0 0-0	4-6 0-0	3	2	10	1 0	2	1 2	1	27 23
Johnson * Mensah * Bradley *	3-4 0-2 10-17	0-0 0-0 4-6	4-6 0-0 2-2	3 3 7	2 4 2	10 0 26	1 0 0	2 1 3	1 2 2	1 1 0	27 23 32
Johnson * Mensah *	3-4 0-2 10-17	0-0 0-0	4-6 0-0	3	2 4 2 4	10	1 0 0 4	2 1 3 3	1 2	1	27 23
Johnson * Mensah * Bradley *	3-4 0-2 10-17 1-4 4-12	0-0 0-0 4-6	4-6 0-0 2-2	3 3 7 2 6	2 4 2 4 3	10 0 26	1 0 0 4 3	2 1 3	1 2 2	1 1 0	27 23 32 23 28
Johnson * Mensah * Bradley * Pulliam * Butler * Baker-Mazara	3-4 0-2 10-17 1-4 4-12 4-8	0-0 0-0 4-6 0-0 1-3 1-4	4-6 0-0 2-2 0-0	3 3 7 2 6 2	2 4 2 4 3 2	10 0 26 2 11	1 0 0 4 3 2	2 1 3 3 2	1 2 2 0 4	1 1 0 0 1 2	27 23 32 23 28 21
Johnson * Mensah * Bradley * Pulliam * Butler *	3-4 0-2 10-17 1-4 4-12	0-0 0-0 4-6 0-0 1-3	4-6 0-0 2-2 0-0 2-2	3 3 7 2 6	2 4 2 4 3 2 4	10 0 26 2	1 0 0 4 3 2	2 1 3 3 2 1	1 2 2 0 4	1 1 0 0	27 23 32 23 28
Johnson * Mensah * Bradley * Pulliam * Butler * Baker-Mazara	3-4 0-2 10-17 1-4 4-12 4-8	0-0 0-0 4-6 0-0 1-3 1-4	4-6 0-0 2-2 0-0 2-2 5-6	3 3 7 2 6 2	2 4 2 4 3 2	10 0 26 2 11	1 0 0 4 3 2	2 1 3 3 2	1 2 2 0 4	1 1 0 0 1 2	27 23 32 23 28 21
Johnson * Mensah * Bradley * Pulliam * Butler * Baker-Mazara Diabate	3-4 0-2 10-17 1-4 4-12 4-8 0-0	0-0 0-0 4-6 0-0 1-3 1-4 0-0	4-6 0-0 2-2 0-0 2-2 5-6 0-0	3 3 7 2 6 2 2	2 4 2 4 3 2 4	10 0 26 2 11 14 0	1 0 0 4 3 2	2 1 3 3 2 1	1 2 2 0 4 1	1 1 0 0 1 2	27 23 32 23 28 21 8
Johnson * Mensah * Bradley * Pulliam * Butler * Baker-Mazara Diabate Arop	3-4 0-2 10-17 1-4 4-12 4-8 0-0 4-8	0-0 0-0 4-6 0-0 1-3 1-4 0-0	4-6 0-0 2-2 0-0 2-2 5-6 0-0 2-4	3 3 7 2 6 2 2 8	2 4 2 4 3 2 4 2	10 0 26 2 11 14 0	1 0 0 4 3 2 0	2 1 3 3 2 1 0	1 2 2 0 4 1 0	1 0 0 1 2 1	27 23 32 23 28 21 8 26
Johnson * Mensah * Bradley * Pulliam * Butler * Baker-Mazara Diabate Arop Dinwiddie Jr.	3-4 0-2 10-17 1-4 4-12 4-8 0-0 4-8 2-3	0-0 0-0 4-6 0-0 1-3 1-4 0-0 0-1 2-3	4-6 0-0 2-2 0-0 2-2 5-6 0-0 2-4 0-0	3 3 7 2 6 2 2 8 0	2 4 2 4 3 2 4 2 1	10 0 26 2 11 14 0 10	1 0 0 4 3 2 0 3	2 1 3 3 2 1 0 2	1 2 2 0 4 1 0	1 0 0 1 2 1 2	27 23 32 23 28 21 8 26
Johnson * Mensah * Bradley * Pulliam * Butler * Baker-Mazara Diabate Arop Dinwiddie Jr. Alger	3-4 0-2 10-17 1-4 4-12 4-8 0-0 4-8 2-3 0-0	0-0 0-0 4-6 0-0 1-3 1-4 0-0 0-1 2-3 0-0	4-6 0-0 2-2 0-0 2-2 5-6 0-0 2-4 0-0	3 3 7 2 6 2 2 2 8 0	2 4 2 4 3 2 4 2 1 0	10 0 26 2 11 14 0 10 6	1 0 0 4 3 2 0 3 1	2 1 3 3 2 1 0 2 0	1 2 2 0 4 1 0 1 0	1 0 0 1 2 1 2 0	27 23 32 23 28 21 8 26 10

Halltime: San Diego State 36, Colorado State 32. FG%: San Diego State 48.3, Colorado State 27.9. 3FG%: San Diego State 47.1, Colorado State 15.0. FT%: Colorado State 84.6, San Diego State 75.0. Officials: David Hall, Michael Irving, Eric Curry . Technicals: none.



# GAME 14 Boise State 42 San Diego State 37

Jan. 22, 2022 | San Diego, Calif. Viejas Arena | Att.: 11,357

SAN DIEGO — Playing its first game since Jan. 8, San Diego State dropped a 42-37 decision to visiting Boise State in a defensive struggle Saturday night at Vieias Arena.

The Aztecs (10-4, 2-1 MW) utilized a 13-0 run, capped by Lamont Butler's three-pointer to grab a 37-35 lead with 2:48 to go. However, the Broncos (15-4, 6-0 MW) closed with seven straight points over the final 1:04 to escape with their 12th straight victory and remain undefeated in conference play.

SDSU was led by Nathan Mensah and Lamont Butler, who scored 10 points apiece, while Matt Bradley finished with seven points in the defeat. Mensah just missed out on a double-double, leading all players with nine rebounds while Butler grabbed seven boards.

Neither team shot the ball well, with the Aztecs connecting on 28.1 percent of their field goals (16-57), while Boise State mustered a 31.1 percent clip from the floor (14-45). Despite committing four more turnovers for the contest (16-12), the Broncos maintained a 39-33 rebounding advantage and sank 9 of 11 free throws to help snap a six-game slide against SDSU.

The Aztecs trailed 6-0 after missing their first eight shots of the first half while committing three turnovers. However, SDSU battled back, forging a trio of ties, including a 17-17 deadlock on a three-pointer by Adam Seiko at the 3:51 mark and took its first lead on a Trey Pulliam floater with two tick left on the clock for a 23-22 halftime lead.

SDSU misfired on its first nine shots of teh second half, as Boise State fashioned a 13-1 run to surge in front, 35-24, by the 10:55

The Aztecs then flashed their resiliency, erupting for 13 straight points over an eight-minute stretch to forge a slim 37-35 advantage. Butler scored five points during the run, including the aforementioned triple that put the Scarlet and Black in front, while Mensah and Bradley added four points each.

Tyson Degenhart then drew a foul and drained both free throws to tie the game at 37-37 with 1:04 to go.

The Aztecs came up empty on their next trip down the court, setting the stage for Shavers' heroics. Degenhart then sank two foul shot to account for the final score.

With the loss, SDSU had its 16-game home court winning streak halted, as well as a 16-game victory streak against Mountain West Conference opponents, including the 2021 league tournament.

Boise State	FG	3FG	FT	R	F	TP	Α	TO	S	В	MP
Degenhart	3-6	0-0	8-8	4	4	14	0	5	1	1	29
Kigab	2-5	0-3	1-3	4	0	5	1	2	0	0	28
Armus	0-5	0-0	0-0	8	3	0	0	2	1	2	24
Shaver Jr.	5-12	3-6	0-0	4	2	13	0	1	0	0	37
Akot	* 3-13	1-5	0-0	8	1	7	2	4	2	0	34
Rice	1-4	1-2	0-0	2	0	3	0	- 1	0	0	17
Smith	0-0	0-0	0-0	1	0	0	1	0	0	1	18
Milner	0-0	0-0	0-0	2	0	0	1	0	0	1	8
Prior	0-0	0-0	0-0	2	0	0	0	0	0	1	4
TEAM				4				1			
Totals	14-45	5-16	9-11	39	10	42	5	16	4	5	200
San Diego S	tate FG	3FG	FT	R	F	TP	Α	TO.	S	В	MP
	tate FG * 0-6	<b>3FG</b> 0-1	FT 0-0	<b>R</b>	<b>F</b>	<b>TP</b> 0	<b>A</b>	<b>TO</b> 2	<b>S</b>	<b>B</b>	MP 16
Johnson					1 2			2 1			
Johnson Mensah	* 0-6	0-1	0-0	5	i	0	0		0	0	16
Johnson Mensah Bradley	* 0-6 * 5-11	0-1 0-0	0-0 0-1	5 9 6 0	1 2	0 10	0	2 1 3 2	0	0	16 33
Johnson Mensah Bradley Pulliam Butler	* 0-6 * 5-11 * 3-13	0-1 0-0 1-6	0-0 0-1 0-0	5 9 6 0	1 2 2 1 2	0 10 7 4 10	0 0 2	2 1 3	0 0	0 1 0	16 33 35 20 35
Johnson Mensah Bradley Pulliam	* 0-6 * 5-11 * 3-13 * 2-6	0-1 0-0 1-6 0-1	0-0 0-1 0-0 0-0	5 9 6 0 2	1 2 2	0 10 7 4	0 0 2	2 1 3 2	0 0 0 1 2	0 1 0	16 33 35 20 35 27
Johnson Mensah Bradley Pulliam Butler	* 0-6 * 5-11 * 3-13 * 2-6 * 4-12	0-1 0-0 1-6 0-1 2-5	0-0 0-1 0-0 0-0 0-0	5 9 6 0	1 2 2 1 2	0 10 7 4 10 3	0 0 2 1 3	2 1 3 2 3	0 0 0 1 2	0 1 0 0	16 33 35 20 35 27 27
Johnson Mensah Bradley Pulliam Butler Seiko	0-6 5-11 3-13 2-6 4-12	0-1 0-0 1-6 0-1 2-5 1-4	0-0 0-1 0-0 0-0 0-0 0-0	5 9 6 0 2	1 2 2 1 2	0 10 7 4 10 3	0 0 2 1 3	2 1 3 2 3 1	0 0 0 1 2	0 1 0 0 1	16 33 35 20 35 27
Johnson Mensah Bradley Pulliam Butler Seiko Arop	* 0-6 * 5-11 * 3-13 * 2-6 * 4-12 1-4 0-1	0-1 0-0 1-6 0-1 2-5 1-4 0-1	0-0 0-1 0-0 0-0 0-0 0-0 1-4	5 9 6 0 2 2 2	1 2 2 1 2 2 2	0 10 7 4 10 3	0 0 2 1 3	2 1 3 2 3 1 0	0 0 0 1 2 0 3	0 1 0 0 1 0	16 33 35 20 35 27 27
Johnson Mensah Bradley Pulliam Butler Seiko Arop Diabate	* 0-6 * 5-11 * 3-13 * 2-6 * 4-12 1-4 0-1 1-1	0-1 0-0 1-6 0-1 2-5 1-4 0-1	0-0 0-1 0-0 0-0 0-0 0-0 1-4	5 9 6 0 2 2 2	1 2 2 1 2 2 4 0	0 10 7 4 10 3 1	0 0 2 1 3 1 2	2 1 3 2 3 1 0	0 0 0 1 2 0 3	0 1 0 0 1 0 0	16 33 35 20 35 27 22 5
Johnson Mensah Bradley Pulliam Butler Seiko Arop Diabate Dinwiddie Jr.	* 0-6 * 5-11 * 3-13 * 2-6 * 4-12 1-4 0-1 1-1 0-1	0-1 0-0 1-6 0-1 2-5 1-4 0-1 0-0	0-0 0-1 0-0 0-0 0-0 0-0 1-4 0-0	5 9 6 0 2 2 2 1	1 2 2 1 2 2 4 0	0 10 7 4 10 3 1 2	0 0 2 1 3 1 2 0	2 1 3 2 3 1 0 0	0 0 0 1 2 0 3	0 1 0 0 1 0 0	16 33 35 20 35 27 22 5

Halftime: San Diego State 23, Boise State 22. FG%: Boise State 31.1, San Diego State 28.1.
3FG%: Boise State 31.3, San Diego State 21.1. FT%: Boise State 81.8, San Diego State 20.0.
Officials: Tony Padilla, Kevin Brill, Nate Harris . Technicals: none.



## GAME 15 San Diego State 80

Jan. 24, 2022 | San Diego, Calif. Viejas Arena | Att.: 10,528

**UNLV 55** 

SAN DIEGO — Bolstered by Matt Bradley's season-high 27 points, San Diego State earned an impressive 80-55 victory over UNLV on Monday at Vieias Arena.

The Aztecs connected on 52.9 percent of their field-goal attempts (31-of-59) and outscored the Runnin' Rebels 48-20 in the paint to improve their record to 11-4 on the season and 3-1 in Mountain West play.

In addition, SDSU maintained a comfortable 43-33 advantage in rebounds, including a 34-21 spread on the defensive glass, while recording a season-best 15 steals to secure the program's 300th win at Viejas Arena, which opened for the 1997-98 campaign.

Bradley tied his career high with 10 field goals, matching the highest shooting percentage (10-of-11, .909) by an Aztec (min. 11 FG att.) since Nov. 28, 2009, when Matt Thomas put up the same numbers in a 21-point effort vs. Northern Arizona.

Along with Bradley's heroics, SDSU got double-digits from Trey Pulliam, who scored 11 points, while Lamont Butler finished with nine. The SDSU cause was also aided by Keshad Johnson's teamhigh seven rebounds, while Nathan Mensah came through with three blocks.

The Aztecs, who never trailed in the contest, raced to a 15-5 lead on a Pulliam layup with nearly six minutes elapsed in the first half. UNLV (11-9, 3-4 MW) responded with six straight points over a 2:37 span to cut the deficit to four points but could draw no closer.

SDSU shifted into overdrive at that juncture with a 27-12 surge over the final 11:33 of the half to build a comfortable 42-33 advantage by intermission. Bradley fueled the blitz with 12 points, while Butler tallied all nine of his points in that stretch.

The Aztecs headed into the locker room with their biggest halftime lead of the season, while their 42 points were more than they scored in the entire game vs. Boise State (37) two nights early. In addition, the Scarlet and Black posted its highest first-half field-goal percentage of the year (.621) after draining 18 of 29 attempts.

UNLV was led by Bryce Hamilton's 23 points.

0-0

With the victory, SDSU raised its record to 12-1 in its last 13 games immediately following a loss and improved to 19-2 in is last 21outings against UNLV.

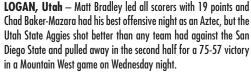
Nuga	*	0-5	0-3	0-0	3	1	0	1	3	0	0	22
McCabe	*	4-8	2-6	0-0	0	4	10	5	3	0	0	29
патиноп	*	8-17	4-9	3-5	6	2	23	0	1	2	0	32
Webster		2-7	1-4	2-2	2	1	7	0	0	0	0	18
Gilbert		1-7	0-2	3-6	5	4	5	1	2	2	0	21
Muoka		1-3	0-0	0-0	8	0	2	0	0	3	1	17
lwuakor		1-2	0-0	1-3	0	3	3	1	2	1	1	19
Brown		0-0	0-0	0-0	2	0	0	0	0	0	0	2
TEAM					2				1_			
Totals		19-60	7-25	10-18	33	17	55	11	15	9	3	200
San Diego S	ito	ite FG	3FG	FT	R	F	TP	Α	TO	S	В	MP
<u>Johnson</u>	*	1-2	0-0	2-2	7	0	4	1	0	1	0	21
Mensah	*	4-10	0-0	0-0	5	2	8	_1_	1_	0	3	24
Bradley	*	10-11	3-3	4-5	6	2	27	4	4	0	_1_	28
Pulliam	*	4-8	1-3	2-4	2	3	- 11	2	3	0	0	25
Butler	*	4-7	1-2	0-0	0	2	9	1	2	2	0	24
<u>Seiko</u>		2-4	0-2	0-0	2	1	4	1	2	0	0	21
Arop		0-0	0-0	2-2	3	0	2	_1_	1_	0	0	10
Baker-Mazaro	1	1-3	0-1	0-0	2	2	2	_1_	1_	2	_1_	9
<u>Diabate</u>		1-1	0-0	0-0	5	4	2	0	0	0	_1_	11
Tomaic		2-4	1-2	2-2	3	0	7	1	1	0	0	9
Dinwiddie Jr.		0-4	0-3	0-0	1	1	0	0	0	0	0	8
Alger		1-2	0-1	0-0	0	0	2	0	0	0	_1_	2
Barnett		1-1	0-0	0-0	1	0	2	0	0	1	0	2
Broughton, Ty	<i>l</i> .	0-0	0-0	0-0	1	0	0	0	0	0	0	2
Broughton, Tr	:	0-2	0-0	0-0	0	1	0	1	0	0	0	2
TEAM					5				0			
Totals		31-59	6-17	12-15	43	18	80	14	15	7	7	200

Halftime: San Diego State 42, UNLV 23. FG%: San Diego State 52.5, UNLV 31.7. 3FG%: San Diego State 35.3, UNLV 28.0. FT%: San Diego State 80.0, UNLV 55.6. Officials: David Hall, Kelly Pfeofer. Scott Brown. Technicals: Gilbert (UNLV). Baker-Mazara (San Diego State).



# GAME 16 Utah State 75 San Jose State 57

Jan. 26, 2022 | Logan, Utah Dee Glen Smith Spectrum | Att.: 7,312



"They put six days of work to good use," Aztec coach Brian Duthcer said. "They moved at a pace they hadn't moved at all year. They were sensational and we did what you can't do on the road. We let them get out early on the break, build an early lead and to our credit, we fought our way back into it. It was a one-point game at halftime, and they have struggled in close games. We used two timeouts in the first half. We started the second half, and they get off running again. So, I burned a time out and you can't start like that on the road. We chipped our way back and I think maybe we got as close as seven with maybe six minutes to go. We had a chance to get back in the game and then they went on another run, and it was over after that because they were running the clock, and they spread us out."

In addition to Bradley's 19 points, he added six rebounds and six assists to lead the team in all three categories.

Utah State shot 49.1 percent from the field (27-of-55), becoming just the fourth team in 16 games to crack the 40 percent mark against SDSU and just the second team this season to amass more than 66 points against the Aztecs, who rank second in the nation in scoring defense, allowing 56.4 points per game in its first 15 contest.

Both teams shot the ball well, SDSU finished the game at 48.9 percent (23-of-47), but Utah State 10 3-pointers to the Aztecs five and beat SDSU on second chance points 9-to-0.

Utah State was up 32-31, but the Aggies opened the second half with a 13-2 run in the first four minutes to build a 12-point advantage. SDSU cut the lead to seven points on three occasions, the last coming at 62-55 with 5:19 to play, but could not get any closer.

Utah State, led by 17 points from Steven Ashworth, closed the contest with its second 13-2 run of the half and won the game 75-57.

San Diego	Sto	ate FG	3FG	FT	R	F	TP	<u> </u>	TO.	S	В	MP
Johnson	*	3-5	0-1	1-2	2	0	7	0	0	0	0	21
Mensah	*	2-3	0-0	0-0	4	4	4	0	_1_	2	2	19
Bradley	*	8-12	0-1	3-4	6	_1_	19	6	1_	2	1	31
Pulliam	*	0-4	0-1	0-0	3	2	0	0	4	2	0	28
Butler	*	2-7	0-2	0-0	_1_	3	4	5	5	_1_	_1_	34
Seiko		2-5	2-5	0-0	1	1	6	0	0	1	0	26
<u>Diabate</u>		1-2	0-0	0-0	2	2	2	_1_	_1_	_1_	0	11
Arop		0-0	0-0	0-0	0	_1_	0	0	0	0	0	8
Baker-Mazar	a	5-9	3-5	2-4	0	2	15	2	1_	2	1	16
Tomaic		0-0	0-0	0-0	0	_1_	0	0	2	0	0	6
TEAM					2				0			
Totals		23-47	5-15	6-10	21	17	57	14	15	11	5	200
											-	
Utah State	*	FG	3FG	FT	R	F	TP	Α	TO	s	В	MP
Utah State Horvath		<b>FG</b> 5-11	<b>3FG</b>	FT 1-1	<b>R</b>	F 1	<b>TP</b>	<b>A</b>	<b>TO</b>	<b>S</b>	<b>B</b>	MP 30
Utah State Horvath Bean	*	<b>FG</b> 5-11 4-11	3FG 1-4 1-3	FT 1-1 4-4	<b>R</b> 5	F 1	TP 12 13	A 1 5	TO	s	В	MP 30 37
Utah State Horvath	*	<b>FG</b> 5-11	<b>3FG</b>	FT 1-1	<b>R</b>	F 1	<b>TP</b>	<b>A</b>	<b>TO</b> 5	S 0 2	<b>B</b> 0	MP 30 37 25
Utah State Horvath Bean Bairstow	*	FG 5-11 4-11 4-7	3FG 1-4 1-3 0-0	FT 1-1 4-4 2-2	R 5 13	F 1 1 3	TP 12 13 10	A 1 5	<b>TO</b> 5 1	\$ 0 2	<b>B</b> 0 0 0	MP 30 37 25 37
Utah State Horvath Bean Bairstow Ashworth Eytle-Rock	* * *	FG 5-11 4-11 4-7 5-10	3FG 1-4 1-3 0-0 5-10	FT 1-1 4-4 2-2 2-2	R 5 13 2	F 1 1 3 1	TP 12 13 10 17	A 1 5 2 5	10 5 1 1 2	\$ 0 2 2	<b>B</b> 0 0 0 0	MP 30 37 25 37 32
Utah State Horvath Bean Bairstow Ashworth	* * *	5-11 4-11 4-7 5-10 3-8	3FG 1-4 1-3 0-0 5-10 1-4	FT 1-1 4-4 2-2 2-2 0-1	R 5 13 2 2 4	F 1 3 1 2	TP 12 13 10 17 7	A 1 5 2 5 4	5 1 2 4	\$ 0 2 2 2 2	B 0 0 0 0 0 0 0 0	MP 30 37 25 37
Utah State Horvath Bean Bairstow Ashworth Eytle-Rock Hamoda Dorius	* * *	5-11 4-11 4-7 5-10 3-8 0-1	3FG 1-4 1-3 0-0 5-10 1-4 0-1	1-1 4-4 2-2 2-2 0-1 0-0	R 5 13 2 2 4 0	F 1 1 3 1 2	TP 12 13 10 17 7	A 1 5 2 5 4	10 5 1 2 4 0	\$ 0 2 2 2 2	B 0 0 0 0	MP 30 37 25 37 32 5
Utah State Horvath Bean Bairstow Ashworth Eytle-Rock Hamoda	* * *	5-11 4-11 4-7 5-10 3-8 0-1 3-4	3FG 1-4 1-3 0-0 5-10 1-4 0-1	1-1 4-4 2-2 2-2 0-1 0-0 2-4	R 5 13 2 2 4 0 4	F 1 3 1 2 0	TP 12 13 10 17 7 0	A 1 5 2 5 4 1	10 5 1 1 2 4 0	\$ 0 2 2 2 2 2 0	B 0 0 0 0 0	MP 30 37 25 37 32 5

Halftime: Utah State 32, San Diego State 31. FG%: Utah State 49.1, San Diego State 48.9.
3FG%: Utah State 41.7, San Diego State 33.3. FT%: Utah State 78.6, San Diego State 60.0.
Officials: Randy McCall, Chris Rastatter, Michael Irving. Technicals: Odom (Utah State).



## **GAME 17**

## San Diego State 72 New Mexico 47

Jan. 31, 2022 | San Diego, Calif. Viejas Arena | Att.: 10,951

SAN DIEGO — San Diego State got a dominating performance on its return to Viejas Arena Monday, cruising past New Mexico, 72-47, as the duo of Keshad Johnson and Matt Bradley scored 14 points apiece to help spark the victory.

With the win, the Aztecs (12-5, 4-2 Mountain West) won 15 of the last 19 meetings against the Lobos and became the first team in the last 42 seasons to defeat UNM by 20 or more points in three consecutive meetings. In addition, SDSU improves to 13-1 in its last 14 games immediately following a loss.

Johnson, who set a season-best for points on 6-of-10 shooting, also pulled down 10 rebounds for his second career double-double. Lamont Butler finished with nine points and matched his personal best with six boards while adding four assists.

In addition, Trey Pulliam led all players with six assists, while Nathan Mensah came up with a career-best five steals to go with a aame-hiah four blocks.

Collectively, SDSU connected on 26-of-58 of its field-goal attempts (.448) while sinking 11-of-14 free throws (.786). The Aztecs also had a 19-8 advantage in assists and while outscoring UNM on the fastbreak by a 25-1 margin.

San Diego State led throughout, but the Lobos (8-14, 1-8 MW) remained within striking distance for much of the first half, narrowing the gap to 25-20 on a three-pointer by Jamal Mashburn, Jr. with just under eight minutes left.

The Aztec defense clamped down for the rest of the periodas the visitors misfired on six straight shots and sank just two free throws during an 11-2 surge that gave the SDSU a 36-22 lead by intermission.

SDSU maintained the momentum in the early stages of the second half, using 13-4 run over the first 4:16 to build an insurmountable 49-26 advantage.

The Aztecs enjoyed their biggest lead of the night at 67-39 following a Chad Baker-Mazara dunk with 4:27 remaining.

New Mexico was led by KJ Jenkins' game-high 16 points, while Mashburn, Jr. added 10 points in the defeat.

New Mexico	FG	3FG	FT	R	F	TP	Α	TO	S	В	MP
Allen-Tovar *	1-6	1-3	0-0	3	0	3	1	1	0	1	26
Forsling *	1-3	0-0	0-0	6	2	2	1_	3	0	0	21
Mashburn Jr. *	3-11	1-5	3-4	2	2	10	3	4	1	0	28
House *	1-4	1-3	0-0	2	3	3	0	5	_1_	0	19
Johnson *	1-4	1-2	0-0	2	1	3	1	0	0	0	19
Jenkins	6-13	3-8	1-1	9	1	16	0	2	_1_	0	28
Singleton	0-3	0-0	0-0	2	4	0	0	1_	2	0	20
Arroyo	0-0	0-0	0-0	_1_	2	0	0	0	_1_	2	8
Seck	0-2	0-0	0-0	2	_1_	0	_1_	1_	0	0	13
Todd	2-4	0-0	4-5	1	0	8	0	0	_1_	0	10
<u>Francis</u>	1-2	0-1	0-0	1	0	2	1	0	0	0	7
TEAM				2				2			
Totals	16-52	7-22	8-10	33	16	47	8	19	7	3	200
San Diego St	ate FG	3FG	FT	R	F	TP	Α	TO	s	В	MP
Johnson *	6-10	0-1	2-3	10	1	14	2	1	1	0	26
Mensah *	1-4	0-0	3-4	3	2	5	1	3	5	4	20
Bradley *	6-13	2-5	0-0	5	1	14	3	3	1	0	26
Pulliam *	1-3	1-2	0-0	4	0	3	6	- 1	0	- 1	28
Butler *	4-8	1-2	0-0	6	3	9	4	1	2	0	27
Seiko	2-5	2-4	1-1	0	0	7	1	1	0	0	16
Baker-Mazara	3-6	2-3	0-0	2	2	8	0	2	3	0	11
Diabate	1-3	0-0	3-4	3	4	5	0	0	0	1	15
Tomaic	1-3	1-2	2-2	0	2	5	1	0	0	2	14
Dinwiddie Jr.	0-1	0-1	0-0	0	0	0	0	0	0	0	9
Alger	0-1	0-0	0-0	0	0	0	0	0	0	0	3
Barnett	1-1	0-0	0-0	0	0	2	1	0	0	0	3
Broughton, Ty.	0-0	0-0	0-0	0	0	0	0	0	0	0	1
Broughton, Tr.	0-0	0-0	0-0	0	0	0	0	0	0	0	1
TEAM				1				0			
Totals	2	9-20	11-14	36	15	72	19	12	12	8	200

Halftime: San Diego State 36, New Mexico 22. FG%: San Diego State 44.8, New Mexico 30.8. 3FG%: San Diego State 45.0, New Mexico 31.8. FT%: New Mexico 80.0, San Diego State 78.6. Officials: Vern Harris, David Hall, Nate Harris. Technicals: Singleton (New Mexico), Baker-Mazara (San Diego State).



# GAME 18 Colorado State 58 San Diego State 57

Feb. 4, 2022 | Fort Collins, Colo. Moby Arena | Att.: 8,083

FORT COLLINS, Colo. — Lamont Butler hit a go-ahead 3-pointer with 14 seconds to play to give the San Diego State men's basket-ball team a 57-56 lead, but Colorado State answered five seconds later and defeated the Aztecs 58-57 on Friday night in Moby Arena.

The Aztecs (12-6, 4-3 MW) trailed by 20 points, 47-27 with 10:15 to play. But a 27-to-9 run over the next 10 minutes, led by 15 of Matt Bradley's game-high 27 points, trimmed the Colorado State advantage to just a bucket, 56-54 with 1:05 to play.

Butler, who finished 2-of-4 from the bonus distance and had eight points, then drained a three from the wing to give SDSU its first lead of the game, 57-65, with 14 seconds to go. Colorado State (17-3, 7-3 MW) came right back down the floor and got a David Roddy jumper in the lane with nine ticks left on the clock to regain the lead for the Rams.

On the ensuing possession, Bradley then got the ball on the right wing, drove to the bucket and appeared to get fouled on his shot attempt, but there was no whistle and Colorado State escaped losing its third game in a row with the one-point victory.

"Lamont hit a big three to take the lead," Aztec head coach Brian Dutcher said "Their last play, they fumbled the ball, and it went right to (David) Roddy. He had a little runner in the front (of the basket) and then I couldn't seethe play at the end. Matt (Bradley) thought he was fouled. I don't know if he was or not. I'll look at the tape. I tried to take a timeout but that'sprobably what I would try to draw up anyway; a guard downhill to the basket through contact to try to win the game. We had Matt with the ball downhill in contact and we didn't aet the call. So that's basketball."

The Aztecs dominated the boards 43-to-31 and had won 29 straight games in which it outrebounded its opponent before to-night. Aguek Arop led San Diego State and equaled his career high with eight rebounds. Nathan Mensah had seven, Keshad Johnson six, Butler finished with five and Bradley, Trey Pulliam and Tahirou Diabate grabbed four each.

Offensively the Aztecs suffered their second toughest shooting night of the season hitting 19-of-63 shots (30.2 percent) including just 6-of-28 in the first half (21.4 percent).

Johnson	-	1-6	U-3	3-5	6		5		3	3	U	20
Mensah	*	2-5	0-0	0-0	7	3	4	2	0	1	0	23
Bradley	*	7-18	4-7	9-10	4	3	27	0	2	_1_	_1_	34
Pulliam	*	2-7	0-2	0-0	4	1	4	3	4	1	0	36
Butler	*	3-9	2-4	0-0	5	2	8	1	1	1	0	26
Arop		2-4	0-0	0-0	8	4	4	0	2	0	1	24
Seiko		0-1	0-0	1-2	2	0	4	4	2	_1_	0	14
Diabate		2-6	0-0	0-0	4	3	4	0	_1_	0	0	9
Baker-Maza	ra	0-4	0-2	0-0	2	1	0	0	0	1	0	8
Tomaic		0-3	0-1	0-0	1	0	0	0	1	0	0	7
TEAM					0				1			
Totals		19-63	6-19	13-17	43	18	57	8	17	9	2	200
Colorado S	tate	FG	3FG	FT	R	F	TP	Α	TO	S	В	MP
Colorado S Thomas	tate	<b>FG</b> 0-1	<b>3FG</b> 0-1	<b>FT</b> 0-0	<b>R</b>	<b>F</b> 2	<b>TP</b> 0	<b>A</b> 2	<b>TO</b>	<b>S</b>	<b>B</b>	MP 12
Thomas	*	0-1	0-1	0-0	1	2	0	2	1	1	0	12
Thomas Roddy	*	0-1 9-17	0-1 2-5	0-0 2-3	1 9	2	0 22	2 4	1 5	1	0	12 33
Thomas Roddy Tonje	*	0-1 9-17 4-8	0-1 2-5 3-4	0-0 2-3 5-6	1 9 2	2 2	0 22 16	2 4 0	1 5 1	1 1 0	0 3 0	12 33 30
Thomas Roddy Tonje Moore	* * *	0-1 9-17 4-8 1-3	0-1 2-5 3-4 0-2	0-0 2-3 5-6 0-0	1 9 2 2	2 2 1	0 22 16 2	2 4 0 3	1 5 1 2	1 1 0	0 3 0 0	12 33 30 26
Thomas Roddy Tonje Moore Stevens	* * *	0-1 9-17 4-8 1-3 1-8	0-1 2-5 3-4 0-2 0-3	0-0 2-3 5-6 0-0 2-4	1 9 2 2	2 2 1 1 3	0 22 16 2 4	2 4 0 3 4	1 5 1 2 2	1 1 0 0	0 3 0 0	12 33 30 26 32 22 6
Thomas Roddy Tonje Moore Stevens Moors	* * *	0-1 9-17 4-8 1-3 1-8 3-3	0-1 2-5 3-4 0-2 0-3 0-0	0-0 2-3 5-6 0-0 2-4 4-5	1 9 2 2 1 8	2 2 1 1 3	0 22 16 2 4 10	2 4 0 3 4	1 5 1 2 2	1 1 0 0 0	0 3 0 0	12 33 30 26 32 22
Thomas Roddy Tonje Moore Stevens Moors Lake	* * *	0-1 9-17 4-8 1-3 1-8 3-3 0-2	0-1 2-5 3-4 0-2 0-3 0-0 0-1	0-0 2-3 5-6 0-0 2-4 4-5 0-0	1 9 2 2 1 8	2 2 1 1 3 2 0	0 22 16 2 4 10	2 4 0 3 4 0	1 5 1 2 2 1	1 0 0 0 1	0 3 0 0 1 1	12 33 30 26 32 22 6
Thomas Roddy Tonje Moore Stevens Moors Lake Rivera	* * *	0-1 9-17 4-8 1-3 1-8 3-3 0-2 0-1	0-1 2-5 3-4 0-2 0-3 0-0 0-1	0-0 2-3 5-6 0-0 2-4 4-5 0-0 0-0	1 9 2 2 1 8 1 2	2 2 1 1 3 2 0	0 22 16 2 4 10 0	2 4 0 3 4 0 0	1 5 1 2 2 1 1	1 0 0 0 1 0	0 3 0 0 1 1	12 33 30 26 32 22 6 9
Thomas Roddy Tonje Moore Stevens Moors Lake Rivera Jacobs	* * *	0-1 9-17 4-8 1-3 1-8 3-3 0-2 0-1 1-3	0-1 2-5 3-4 0-2 0-3 0-0 0-1 0-0	0-0 2-3 5-6 0-0 2-4 4-5 0-0 0-0	1 9 2 2 1 8 1 2 3	2 2 1 1 3 2 0 2	0 22 16 2 4 10 0	2 4 0 3 4 0 0 0	1 5 1 2 2 1 1 1	1 0 0 0 1 0 0	0 3 0 0 1 1 0 0	12 33 30 26 32 22 6 9

Halftime: Colorado State 23, San Diego State 18. FG%: Colorado State 40.8, San Diego State 30.2. 9FG%: San Diego State 31.6, Colorado State 26.3. FT%: San Diego State 76.5, Colorado State 76.2. Officials: Chris Rastatter, Eric Curry, Paul Szelc. Technicals: Tonje, Stevens (Colorado State), Arop, Pulliam (San Diego State).



### **GAME 19** San Diego State 65

### Nevada 63

Feb. 6. 2022 | San Diego, Calif. Viejas Arena | Att.: 10,330

SAN DIEGO — Behind Matt Bradley's game-high 26 points, San Diego State defeated Nevada, 65-63, on Sunday at Viejas Arena.

The Aztecs (13-6, 5-3 MW) overcame a pair of 13-point deficits in the first half to post their seventh consecutive victory over the Wolf Pack and raise their record to 14-1 in their last 15 games immediately following a loss.

Bradley tied his career-high with five 3-pointers and sank seven of 10 free throws. In addition, he pulled down a team-high seven rebounds and totaled three assists and three steals, becoming just the fourth Aztec player in the Brian Dutcher/Steve Fisher era to post a game with at least 26 points, seven rebounds, three assists and three steals.

SDSU got nine points and three assists from Trey Pulliam, while Joshua Tomaic scored eight and had a season-best five boards.

San Diego State found itself trailing 22-9 with 12:46 left in the first half. But, SDSU used a 19-2 run over the next 8:48 to take a 28-24 lead. Bradley exploded for 12 points during the outburst, highlighted by a pair of triples. Conversely, the Wolf Pack connected on just one of nine in that span and committed seven turnovers.

Nevada pulled to within 28-27 following a free throw and a layup by Alem Huseinovic as time expired in the half.

The second half was another closely contested affair, as the two sides combined for eight lead changes and four ties.

Desmond Cambridge Jr. hit a layup to give the visitors a 43-39 advantage by the 13:52 mark.

The Aztecs responded outscoring Nevada 19-7 over the next 7:07 to grab a 58-50 lead.

The Wolf Pack kept within striking distance with a 7-0 spurt. Clinging to a 58-57 lead, SDSU gave itself some more breathing room on a pair of Butler free throws and a dunk by Nathan Mensah with 2:59 to go which increased the host school's advantage to 62-

The Aztecs were held without a field goal for the remainder of the contest; however, two more Butler foul shots and one other by Bradley with nine seconds left were enough to keep the Wolf Pack

Nevada had one last chance to win the game, but Baker stepped out of bounds attempting a three-point shot from the right corner, which allowed the Scarlet and Black to escape with a 65-63 victory.

Nevada		FG	3FG	FT	R	F	TP	Α	TO	S	В	MP
Coleman	*	2-9	1-2	2-2	8	4	7	4	2	1	0	33
Baker	*	6-8	2-3	0-0	8	0	14	2	3	0	0	31
Blackshear	*	4-12	2-4	0-0	3	4	10	6	3	0	1	33
Cambridge	*	6-16	5-10	1-2	4	3	18	_1_	2	_1_	2	40
Foster	*	2-3	0-0	2-2	_1_	5	6	_1_	_1_	0	_1_	20
Huseinovic		1-1	0-0	0-0	1	3	2	0	2	1	0	16
Hymes		1-1	0-0	1-2	3	3	3	0	1	0	0	11
Henry		1-1	0-0	1-1	3	0	3	0	0	0	0	9
Weaver		0-1	0-0	0-0	0	0	0	0	0	_1_	0	7
TEAM					4				2			
Totals		23-52	10-19	7-9	35	22	63	14	16	4	4	200
San Diego	Sto	ite FG	3FG	FT	R	F	TP	A	TO	s	В	MP
San Diego Johnson	Sto	ite FG 3-6	<b>3FG</b> 0-1	<b>FT</b>	<b>R</b> 5	<b>F</b>	<b>TP</b> 7	<b>A</b>	<b>TO</b>	<b>S</b>	<b>B</b>	
												MP
Johnson	*	3-6	0-1	1-1	5	0	7	1	0	1	2	MP 31
Johnson Mensah	* * *	3-6 1-3	0-1 0-0	1-1 2-2	5	0 4 3 3	7 4 26 9	1 0 3 3	0	0	2	MP 31 17 33 36
Johnson Mensah Bradley	*	3-6 1-3 7-15	0-1 0-0 5-9	1-1 2-2 7-10	5 2 7	0 4 3	7 4 26	1 0 3	3	0 3	1 0	MP 31 17 33
Johnson Mensah Bradley Pulliam	* * *	3-6 1-3 7-15 4-9	0-1 0-0 5-9 1-4	1-1 2-2 7-10 0-0	5 2 7 1	0 4 3 3	7 4 26 9	1 0 3 3	0 3 3 1	1 0 3 0	2 1 0	MP 31 17 33 36
Johnson Mensah Bradley Pulliam Butler	* * * * *	3-6 1-3 7-15 4-9 2-5	0-1 0-0 5-9 1-4 0-2	1-1 2-2 7-10 0-0 3-3	5 2 7 1	0 4 3 3	7 4 26 9 7	1 0 3 3	0 3 3 1	1 0 3 0	2 1 0 0	MP 31 17 33 36 24
Johnson Mensah Bradley Pulliam Butler Seiko	* * * * *	3-6 1-3 7-15 4-9 2-5 0-5	0-1 0-0 5-9 1-4 0-2 0-3	1-1 2-2 7-10 0-0 3-3 2-4	5 2 7 1 0	0 4 3 3 3 0	7 4 26 9 7 2	1 0 3 3 2 2	0 3 3 1 1 0	1 0 3 0 1	2 1 0 0 0	MP 31 17 33 36 24 21
Johnson Mensah Bradley Pulliam Butler Seiko Baker-Maza	* * * * *	3-6 1-3 7-15 4-9 2-5 0-5 0-2	0-1 0-0 5-9 1-4 0-2 0-3 0-2	1-1 2-2 7-10 0-0 3-3 2-4 0-0	5 2 7 1 0 1 2	0 4 3 3 3 0	7 4 26 9 7 2	1 0 3 3 2 2 0	0 3 3 1 1 0	1 0 3 0 1 1	2 1 0 0 0	MP 31 17 33 36 24 21
Johnson Mensah Bradley Pulliam Butler Seiko Baker-Maza Diabate	* * * * *	3-6 1-3 7-15 4-9 2-5 0-5 0-2 1-3	0-1 0-0 5-9 1-4 0-2 0-3 0-2	1-1 2-2 7-10 0-0 3-3 2-4 0-0	5 2 7 1 0 1 2	0 4 3 3 3 0 1 2	7 4 26 9 7 2 0	1 0 3 3 2 2 2 0	0 3 3 1 1 0 0	1 0 3 0 1 1 0 0	2 1 0 0 0 0	MP 31 17 33 36 24 21 10 5

Halftime: San Diego State 28, Nevada 27. FG%: Nevada 44.2, San Diego State 40.4. 3FG%: Nevada 52.6, San Diego State 28.6. FT%: Nevada 77.8, San Diego State 73.9. Officials: Tony Padilla, Mike Reed, Frank Harvey III. Technicals: Blackshear (Nevada).



### **GAME 20**

### San Diego State 72 San Jose State 62

Feb. 9. 2022 | San Jose, Calif. Provident Credit Union Event Center | Att.: 2,541

SAN JOSE, Calif. — Matt Bradley, scored a season-high 28 points and the San Diego State men's basketball team shot 45.6 percent from the field to secure a 72-62 road win in the Provident Credit Union Event Center on Wednesday night.

Bradlev led all scorers on 9-of-17 shooting, including 4-of-6 from distance, was 6-of-7 from the line and arabbed seven rebounds. His 81 points in his last three games are the highest threegame total for an Aztec since Jamaal Franklin scored 84 points, Feb. 25-Mar. 3, 2012.

Bradley hit the first bucket of the contest, a jumper in the paint 12 seconds in and SDSU never looked back securing its fifth win overall and third in conference play without trailing in the contest.

By the second media timeout, at the 11:15 mark, San Diego State (14-6, 6-3 MW) built its first double digit lead, 14-3, and had limited the Spartans to 1-of-7 shooting and had forced seven

It looked like it was going to be an easy night, but SJSU would not make it easy.

They went on a 9-3 mini spurt to cut the lead to five, 18-13 with 7:19 to go before the break. The Aztecs responded with a 7-0 run to push the lead back to double digits at 25-13 with Bradley picking up five of the seven points.

SDSU was up 11 with 3:05 to go before intermission, but the Spartans (7-16, 0-11 MW) scored seven of the last nine points in the half and trailed by six, 28-22 at the intermission.

SJSU got the lead down to four points three times early in the second half and at the first media timeout trailied, 38-34. Bradley then hit back-to-back threes, converting a four-point play on the second triple to push the advantage back to double digits at 45-34 with 12:50 to play.

San Diego State had as high as a 15-point lead with just over five minutes to play and from there cruised to the 10-point victory.

The Aztecs forced the Spartans into 17 turnovers, eight coming on steals, and used those to score 22 points and its bench outscored SJSU 19-to-1.

In addition to Bradley's season high in points, Joshua Tomaic equaled his career-high with eight rebounds and also had a season-best two assists. Lamont Butler tied his season high with four steals and Chad Baker-Mazara's two blocks were the most for him in a game this season.

San Diego	State		3FG	FT	R	F	TP	A	TO.	S	В	MP
<u>Johnson</u>	*	4-6	0-1	0-2	6	1	8	0	2	2	1	33
Mensah	*	3-4	0-0	1-2	6	2	7	0	2	1	1	23
Bradley	*	9-17	4-6	6-7	7	1	28	1	- 1	1	0	38
Pulliam	*	1-8	0-1	4-4	1	4	6	3	- 1	0	0	26
Butler	*	2-9	0-3	0-0	0	0	4	3	2	4	0	35
Tomaic		3-4	0-0	2-2	8	4	8	2	1	0	1	17
Seiko		1-3	1-3	0-0	1	2	3	0	0	0	0	15
Baker-Maz	ara	3-6	0-1	2-2	2	3	8	0	0	0	2	13
TEAM					3				0			
Totals	2	6-57	5-15	15-19	34	17	72	9	9	8	5	200
								-	•	•	-	
San Jose	State	FG	3FG	FT	R	F	TP	A	TO	s	В	MP
San Jose Anderson	State *	<b>FG</b> 3-7	<b>3FG</b>	<b>FT</b> 3-5	R 4	<b>F</b>		A 2	-	-	<b>B</b>	
							TP		-	s		MP
Anderson	*	3-7	1-4	3-5	4	3	<b>TP</b>	2	<b>TO</b>	<b>S</b>	0	MP 37
Anderson Gorener	*	3-7 3-8	1-4 2-7	3-5 0-0	4	3	TP 10 8	2	<b>TO</b>	\$ 1 0	0	MP 37 34
Anderson Gorener Amey Jr.	* *	3-7 3-8 8-16	1-4 2-7 3-6	3-5 0-0 4-5	4 7 12	3 3 1	TP 10 8 23	1 2	10 1	\$ 1 0	0 0	MP 37 34 37
Anderson Gorener Amey Jr. Moore	* * * *	3-7 3-8 8-16 4-10	1-4 2-7 3-6 1-3	3-5 0-0 4-5 2-5	4 7 12 2	3 3 1 3	TP 10 8 23 11	2 1 2 3	1 1 1 4	\$ 1 0 0	0 0 0	MP 37 34 37 38
Anderson Gorener Amey Jr. Moore Cardenas	* * * *	3-7 3-8 8-16 4-10 3-8	1-4 2-7 3-6 1-3 2-6	3-5 0-0 4-5 2-5 1-1	4 7 12 2 2	3 3 1 3 3	TP 10 8 23 11 9	2 1 2 3	1 1 1 4 4	\$ 1 0 0 1 1 0	0 0 0 1	MP 37 34 37 38 30
Anderson Gorener Amey Jr. Moore Cardenas Simmons O'Garro	* * * *	3-7 3-8 8-16 4-10 3-8 0-0	1-4 2-7 3-6 1-3 2-6 0-0	3-5 0-0 4-5 2-5 1-1 0-0	4 7 12 2 2 0	3 3 1 3 3 0	TP 10 8 23 11 9 0	2 1 2 3 1 0	10 1 1 1 4 4 2	\$ 1 0 0 1 0 0 0 0	0 0 0 1 0	MP 37 34 37 38 30 2
Anderson Gorener Amey Jr. Moore Cardenas Simmons	* * * *	3-7 3-8 8-16 4-10 3-8 0-0 0-0	1-4 2-7 3-6 1-3 2-6 0-0 0-0	3-5 0-0 4-5 2-5 1-1 0-0	4 7 12 2 2 0	3 3 1 3 3 0	TP 10 8 23 11 9 0	2 1 2 3 1 0	10 1 1 4 4 2	\$ 1 0 0 1 0 0 0 0 0 0 0 0	0 0 0 1 0 0	MP 37 34 37 38 30 2 12

Halftime: San Diego State 28, San Jose State 22. FG%: San Diego State 45.6, San Jose State 41.2. 3FG%: San Jose State 34.6, San Diego State 33.3. FT%: San Diego State 78.9, San Jose State 61.1. Officials: Gregory Nixon, Kevin Brill, Mike Scyphers. Technicals: none.



### **GAME 21**

### San Diego State 76 Air Force 64

Feb. 12. 2022 | San Diego, Calif. Vieigs Arena | Att.: 10.784

SAN DIEGO — San Diego State utilized a 12-0 second-half blitz to en route to a 76-64 win over Air Force on Saturday at Viejas Arena.

SDSU (15-6, 7-3 MW) got balanced scoring as six players scored at least nine points, including Nathan Mensah's team highs of 14 points, six rebounds and three blocked shots. Matt Bradley added 13 points and a game-best five assists to go with five boards.

Keshad Johnson had 11 points and four rebounds, while Trey Pulliam, Tahirou Diabate and Chad Baker-Mazara chipped in nine points, helping the Aztecs claim its sixth consecutive victory over the Falcons (10-13, 3-9 MW) and 15th straight in San Diego dating back to Feb. 28, 2005.

The Aztecs posted their highest field-goal percentage in a game since Feb. 19, 2013, draining 25-of-40 shots for a .625 clip, while Air Force finished with a .490 pace.

In addition to their offensive efficiency, SDSU had a 29-to-18 advantage in rebounds, including a 23-to-14 on the offensive glass.

The first half saw the teams combine for seven ties and eight lead changes. Off a Johnson dunk, the Aztecs built a four-point bulge at 12-8 with just over six minutes elapsed but could not extend the advantage, as the teams traded proverbial punches for the remainder of the period.

With Air Force clinging to a 33-32 lead at the 2:00 mark, SDSU scored the final five points of the half on Baker-Mazara's triple from the right wing followed by Pulliam's buzzer-beating jumper, which gave SDSU a 37-33 lead at intermission.

After the Falcons shot 63.2 percent from the field in the first half, the Aztec defense clamped down and limited the visitors to a 40 percent pace in the second period.

Air Force remained close to open the second half before SDSU scored 12 straight points over a span of 5:44 to seize control at 51-36. Mensah keyed the run with six points during that stretch, while the Falcons committed four turnovers and missed four shots.

The Aztecs eventually expanded their lead to 56-40 by the 10:43 mark. Air Force utilized a 6-1 spurt to trim the margin to 57-46 with just under nine minutes to go. However, Baker-Mazara converted a four-point play on the ensuing possession, which cast a pall on the Falcons' comeback hopes.

SDSU enjoyed its largest lead of the night at 68-50 after two additional free throws by Baker-Mazara with 4:31 to go.

Air Force managed to whittle the deficit to single digits at 68-59, but would get no closer in the 12-point Aztecs win.

Air Force		FG	3FG	FT	R	F	TP	Α	TO	S	В	MP
Jackson	*	4-6	0-1	5-6	2	3	13	3	1	0	1	33
Heidbreder	*	5-9	0-2	0-0	5	4	10	2	3	0	0	33
Taylor	*	2-7	2-5	0-0	2	4	6	3	3	4	- 1	39
Walker	*	10-16	2-5	5-6	3	2	27	0	2	0	0	40
Vander Zwaag	*	1-2	0-1	2-2	0	_1_	4	0	1	0	0	22
Murphy		0-4	0-3	0-1	0	1	0	0	0	1	0	7
Moerman		0-0	0-0	0-0	1	4	0	0	0	1	0	7
Mills		2-5	0-1	0-0	3	2	4	3	1_	0	0	19
TEAM					2				0			
Totals		24-49	4-18	12-15	18	21	64	11	11	6	2	200
San Diego	Sto	ate FG	3FG	FT	R	F	TP	Α	TO	S	В	MP
<u>Johnson</u>	*	4-4	0-0	3-4	4	2	- 11	3	2	0	0	30
Mensah	*	6-7	0-0	2-2	6	2	14	2	0	1	3	28
Bradley	*	4-8	2-4	3-4	5	2	13	5	4	1	0	28
Pulliam	*	2-4	0-0	5-7	4	2	9	4	2	1	0	30
Butler	*	1-5	0-2	2-3	0	4	4	3	2	1	0	26
Seiko		1-1	1-1	0-0	0	1	3	0	1	1	0	17
Baker-Mazar	α	2-5	2-3	3-3	0	1	9	0	1	0	0	15
<u>Tomaic</u>		2-3	0-0	0-0	2	1	4	0	2	0	0	9
Arop		0-0	0-0	0-0	1	1	0	0	1	0	1	8
Diabate		3-3	0-0	3-4	5	2	9	0	1	0	1	9
TEAM					2				0			
Totals		25-40	5-10	21-27	29	18	76	17	16	5	5	200

Halftime: San Diego State 37, Air Force 33. FG%: San Diego State 62.5, Air Force 49.0. 3FG%: San Diego State 50.0, Air Force 22.2. FT%: Air Force 80.0, San Diego State 77.8. Officials: Randy McCall, Larry Spaulding, Ruben Ramos. Technicals: none.

### SAN DIEGO STATE SCHEDULE/RESULTS

Record: 15-6 (Home: 11-1, Away: 2-4, Neutral: 2-1) / 2 games lost due to COVID-19

Mountain West: 7-3 (Home: 5-1, Away: 2-2) / 1 games lost due to COVID-19

Date	SDSU NR	Opponent	SDSL	l Result	W-L	Record	MW	Sai <b>Scorer</b>	n Diego State High <b>Rebounder</b>	Assists	Attendance
Nov. 9	rv/	UC RIVERSIDE	W	66-53	W1	1-0		Bradley - 23	Mensah - 10	Mensah - 2	11,729
Nov. 12	rv/	at (rv/) Brigham Young	Ĺ	60-66	LI	1-1		Mensah - 18	Mensah - 8	Pulliam - 4	16,470
Nov. 18		ARIZONA STATE	W	65-63	W1	2-1		Butler - 14	Mensah - 9	Pulliam - 4	12,414 (c)
Nov. 22		TEXAS ARLINGTON	W	68-62	W2	3-1		Bradley - 15	Johnson - 7	Johnson, Bradley, Butler - 3	11,903
Nov. 25		#vs. Georgetown	W	73-56	W3	4-1		Bradley - 18	Bradley - 7	Pulliam - 8	1,402
Nov. 26		#vs. (24/25) Southern California	L	43-58	LI	4-2		Pulliam - 11	Mensah - 7	Bradley - 2	2,890
Nov. 30		LONG BEACH STATE	W	72-47	W1	5-2		Pulliam - 16	Mensah - 11	Pulliam - 5	11,917
Dec. 4		at (24/24) Michigan (D)	L	58-72	L1	5-3		Bradley - 22	Johnson - 7	Bradley, Pulliam - 2	12,523
Dec. 8		CAL STATE FULLERTON	W	66-56	W1	6-3		Bradley - 22	Mensah - 9	Bradley, Johnson, Pulliam - 3	11,823
Dec. 17		^vs. (/rv) Saint Mary's	W	63-53	W2	7-3		Pulliam - 15	Mensah - 13	Pulliam - 6	1,500
Dec. 22		UC SAN DIEGO	W	78-57	W3	8-3		Mensah - 19	Mensah - 9	Pulliam - 7	10,912
Dec. 28		SAN DIEGO CHRISTIAN		Ca	nceled - due to (	COVID-19-relate	ed concerns v	vithin the San Diego Christia	n men's basketball progr	am	•
Jan. 1		*at UNLV (D)	W	62-55	W4	9-3	1-0	Bradley - 17	Johnson - 11	Seiko - 3	5,082
Jan. 8		*(20/19) COLORADO STATE	W	79-49	W5	10-3	2-0	Bradley - 26	Arop - 8	Pulliam - 4	10,323
Jan. 15	rv/-	*at New Mexico		Postpor	ed - due to COVI	D-19-related o	oncerns withi	in the San Diego State men's	basketball program		
Jan. 22	rv/rv	*(/rv) BOISE STATE	L	37-42	LI	10-4	2-1	Butler, Mensah - 10	Mensah - 9	Butler - 3	11,357
Jan. 24		*UNLY	W	80-55	W1	11-4	3-1	Bradley - 27	Johnson - 7	Bradley - 4	10,528
Jan. 26		*at Utah State	L	57-75	LI	11-5	3-2	Bradley - 19	Bradley - 6	Bradley - 5	7,312
Jan. 31		*NEW MEXICO	W	72-47	W1	12-5	4-2	Bradley, Johnson - 14	Johnson - 10	Pulliam - 6	10,951
Feb. 4		*at (rv/rv) Colorado State	L	57-58	LI	12-6	4-3	Bradley - 27	Arop - 8	Pulliam - 3	8,083 (c)
Feb. 6		*NEVADA (D)	W	65-63	W1	13-6	5-3	Bradley - 26	Bradley - 7	Bradley, Pulliam - 3	10,330
Feb. 9		*at San Jose State	W	72-62	W2	14-6	6-3	Bradley - 28	Tomaic - 8	Butler, Pulliam - 3	2,541
Feb. 12		*AIR FORCE (D)	W	76-64	W3	15-6	7-3	Mensah - 14	Mensah - 6	Bradley - 5	10,784
Feb. 15		*UTAH STATE									
Feb. 19		*at Fresno State									
Feb. 22		*at Boise State									
Feb. 25		*SAN JOSE STATE									
Feb. 28		*at Wyoming									
March 3		*Fresno State									
March 5		*at Nevada									
March 9		+Mountain West First Round									
March 10		+Mountain West Quarterfinal									
March 11		+Mountain West Semifinal									
March 12		+Mountain West Championship									

Caps denotes home game. # - Paycom Wooden Legacy (Anaheim, Calif.). ^ - Footprint Center (Phoenix, Ariz.). \* — Mountain West Game. + - Mountain West Men's Basketball Championship (Thomas & Mack Center; Las Vegas, Nevada). SDSU NR - San Diego State national ranking (Associated Press and USA Today coaches polls at game time). Time to the right of opponent name indicates time remaining on a game-winning shot. D - Indicates game played during the afternoon.

### **Record/Attendance Summary**

	G	W-L	Total	Average	High
Home	12	11-1	134,971	11,248	12,414 vs. Arizona State (Nov. 18)
Mountain West	6	5-1	64,273	10,712	11,357 vs. Boise State (Jan. 22)
Away	6	2-4	52,011	8,669	16,470 at Brigham Young (Nov. 12)
Mountain West	4	2-2	23,018	5,755	8,083 at Colorado State (Feb. 4)
Neutral	3	2-1	5,792	1,931	2,890 vs. Southern Califrnia (Nov. 26)
Total	21	15-6	192,774	9,180	16,470 at Brigham Young (Nov. 12)
Mountain Wost	10	7_3	87 201	8 729	11 257 vs. Rojco Stato (Jan. 22)

W	lin /	/1	066	M	arain

	,																												
	1	2	3	4	5	6	7	8	9	10	11	12	13	14	15	16	17	18	19	20	21	22	23	25	30	=	<3	=<5	=<10
Win		2				1	1			3		1	1				1			1				3	1		2	2	7
Loss	1				1	1								- 1	1			- 1									1	2	3

### **SEASON STATISTICS**

**Record: 15-6** (Home: 11-1, Away: 2-4, Neutral: 2-1) / 2 games lost due to COVID-19

							TOTAL			3-PTS						REBO	UNDS									
No.	Player	GP	GS	Min	Avg	FG	FGA	Pct	3FG	FGA	Pct	FT	FTA	Pct	Off	Def	Tot	Avg	PF	FO	Α	TO	Blk	Stl	Pts	Avg
03	BRADLEY, Matt	21	21	654	31.1	126	277	.455	38	94	.404	76	95	.800	18	92	110	5.2	46	0	51	54	5	24	366	17.4
04	PULLIAM, Trey	20	20	613	30.7	60	158	.380	13	40	.325	32	46	.696	2	53	55	2.8	52	0	69	44	3	21	165	8.3
31	MENSAH, Nathan	21	21	524	25.0	63	133	.474	1	3	.333	30	55	.545	47	96	143	6.8	52	0	15	34	46	21	157	7.5
00	JOHNSON, Keshad	21	21	493	23.5	57	108	.528	1	20	.050	31	52	.596	29	76	105	5.0	30	0	23	26	12	17	146	7.0
05	BUTLER, Lamont	16	14	428	26.8	48	122	.393	15	42	.357	23	30	.767	5	30	35	2.2	40	1	39	35	4	32	134	8.4
20	BAKER-MAZARA, Chad	20	0	232	11.6	36	91	.396	13	37	.351	24	28	.857	4	30	34	1.7	26	0	11	13	13	14	109	5.5
02	SEIKO, Adam	18	7	432	24.0	29	74	.392	22	57	.386	8	12	.667	3	32	35	1.9	16	0	16	12	0	11	88	4.9
23	TOMAIC, Joshua	20	0	262	13.1	20	47	.426	6	20	.300	14	20	.700	15	27	42	2.1	23	0	9	15	11	3	60	3.0
33	AROP, Aguek	15	0	213	14.2	21	45	.467	2	7	.286	8	19	.421	26	28	54	3.6	26	0	8	14	4	17	52	3.5
10	DINWIDDIE JR., Keith	16	1	179	11.2	16	56	.286	10	37	.270	3	4	.750	0	15	15	0.9	15	0	7	7	0	4	45	2.8
22	DIABATE, Tahirou	16	0	130	8.1	16	39	.410	0	1	.000	9	14	.643	13	28	41	2.6	28	0	1	6	9	1	41	2.6
21	BARNETT, Jared	7	0	16	2.3	2	4	.500	0	0	.000	0	0	.000	1	1	2	0.3	0	0	1	1	0	1	4	0.6
14	ALGER, Cade	6	0	13	2.2	1	6	.167	0	3	.000	0	0	.000	0	1	1	0.2	1	0	0	1	1	2	2	0.3
24	BROUGHTON, Tyler	4	0	6	1.5	0	0	.000	0	0	.000	0	0	.000	2	1	3	0.8	0	0	0	1	0	0	0	0.0
42	BROUGHTON, Triston	3	0	5	1.7	0	3	.000	0	0	.000	0	0	.000	0	0	0	0.0	2	0	1	0	0	0	0	0.0
	TEAM														39	33	72	3.4	0			5			0	
SAN	DIEGO STATE	21				495	1163	.426	121	361	.335	258	375	.688	204	543	747	35.6	357	1	251	268	108	168	1369	65.2
OPP	ONENTS	21				434	1138	.381	128	428	.299	217	320	.678	199	504	703	33.5	366	7	220	306	71	120	1213	57.8

 SCORE BY PERIODS:
 1st
 2nd
 Total

 SAN DIEGO STATE
 670
 699
 - 1,369

 OPPONENTS
 576
 637
 - 1,213

Mountain West: 7-3 (Home: 5-1, Away: 2-2) / 1 games lost due to COVID-19

							TOTAL			3-PTS						REBO	UNDS									
No.	Player	GP (	GS	Min	Avg	FG	FGA	Pct	3FG	FGA	Pct	FT	FTA	Pct	Off	Def	Tot	Avg	PF	FO	Α	TO	Blk	Stl	Pts	Avg
03	BRADLEY, Matt	10	10	318	31.8	69	142	.486	27	54	.500	39	48	.813	10	50	60	6.0	20	0	24	25	3	13	204	20.4
00	JOHNSON, Keshad	10	10	255	25.5	29	57	.509	0	10	.000	18	28	.643	17	42	59	5.9	11	0	9	13	5	10	76	7.6
20	BAKER-MAZARA, Chad	9	0	122	13.6	23	49	.469	9	22	.409	12	15	.800	3	14	17	1.9	16	0	5	9	8	10	67	7.4
05	BUTLER, Lamont	9	9	260	28.9	26	74	.351	7	25	.280	7	8	.875	5	15	20	2.2	22	0	25	19	3	18	66	7.3
31	MENSAH, Nathan	10	10	239	23.9	27	63	.429	0	0	.000	12	19	.632	20	32	52	5.2	27	0	7	13	20	12	66	6.6
04	PULLIAM, Trey	9	9	248	27.6	17	53	.321	3	14	.214	11	15	.733	0	21	21	2.3	20	0	26	21	1	5	48	5.3
02	SEIKO, Adam	9	1	196	21.8	10	30	.333	7	23	.304	6	9	.667	0	16	16	1.8	9	0	9	9	0	4	33	3.7
23	TOMAIC, Joshua	9	0	97	10.8	11	23	.478	2	6	.333	8	9	.889	6	16	22	2.4	11	0	4	7	4	1	32	3.6
33	AROP, Aguek	7	0	119	17.0	10	21	.476	0	3	.000	6	13	.462	13	17	30	4.3	15	0	6	7	4	8	26	3.7
22	DIABATE, Tahirou	9	0	78	8.7	10	23	.435	0	0	.000	6	8	.750	8	19	27	3.0	21	0	1	4	6	1	26	2.9
10	DINWIDDIE Jr., Keith	5	1	44	8.8	2	14	.143	2	10	.200	1	2	.500	0	5	5	1.0	3	0	3	0	0	0	7	1.4
21	BARNETT, Jared	4	0	10	2.5	2	2	1.000	0	0	.000	0	0	.000	1	1_	2	0.5	0	0	1	1	0	1	4	1.0
14	ALGER, Cade	3	0	8	2.7	1	3	.333	0	1_	.000	0	0	.000	0	1_	1	0.3	0	0	0	0	1	0	2	0.7
24	BROUGHTON, Tyler	2	0	3	1.5	0	0	.000	0	0	.000	0	0	.000	0	1	1	0.5	0	0	0	0	0	0	0	0.0
42	BROUGHTON, Triston	2	0	3	1.5	0	2	.000	0	0	.000	0	0	.000	0	0	0	0.0	1	0	1	0	0	0	0	0.0
	TEAM														14	13	27	2.7	0			2			0	
SAN	DIEGO STATE	10				237	556	.426	57	168	.339	126	174	.724	97	263	360	36.0	176	0	121	130	55	83	657	65.7
OPP	ONENTS	10				195	520	.375	67	217	.309	113	155	.729	82	238	320	32.0	168	2	109	153	36	59	570	57.0

 SCORE BY PERIODS:
 1st
 2nd
 Total

 SAN DIEGO STATE
 314
 343
 - 657

 OPPONENTS
 268
 302
 - 570

# **HOME/AWAY STATISTICS**

Home: 10-1

							TOTAL			3-PTS						REBO	UNDS									
No.	Player	GP	GS	Min	Avg	FG	FGA	Pct	3FG	FGA	Pct	FT	FTA	Pct	Off	Def	Tot	Avg	PF	FO	Α	TO	Blk	Stl	Pts	Avg
03	BRADLEY, Matt	12	12	371	30.9	71	148	.480	25	54	.463	43	55	.782	10	56	66	5.5	25	0	33	34	2	14	210	17.5
04	PULLIAM, Trey	12	12	346	28.8	37	86	.430	9	22	.409	20	28	.714	1	33	34	2.8	29	0	42	25	2	11	103	8.6
31	MENSAH, Nathan	12	12	301	25.1	38	74	.514	1	2	.500	16	26	.615	22	58	80	6.7	28	0	12	22	26	13	93	7.8
00	JOHNSON, Keshad	12	12	277	23.1	36	63	.571	1	9	.111	18	27	.667	16	42	58	4.8	21	0	21	14	9	10	91	7.6
05	BUTLER, Lamont	10	9	264	26.4	29	72	.403	9	26	.346	22	27	.815	3	20	23	2.3	25	0	26	24	3	20	89	8.9
20	BAKER-MAZARA, Chad	11	0	141	12.8	19	53	.358	7	22	.318	18	20	.900	3	18	21	1.9	12	0	9	8	8	10	63	5.7
02	SEIKO, Adam	10	3	234	23.4	16	45	.356	12	33	.364	5	7	.714	2	13	15	1.5	7	0	9	6	0	6	49	4.9
23	TOMAIC, Joshua	-11	0	167	15.2	15	30	.500	5	13	.385	12	17	.706	12	15	27	2.5	-11	0	5	9	8	2	47	4.3
10	DINWIDDIE JR., Keith	10	0	91	9.1	10	27	.370	6	19	.316	2	2	1.000	0	9	9	0.9	7	0	3	4	0	2	28	2.8
22	DIABATE, Tahirou	10	0	82	8.2	9	19	.474	0	1	.000	8	12	.667	6	18	24	2.4	19	0	0	2	9	0	26	2.6
33	AROP, Aguek	7	0	90	12.9	6	15	.400	1	5	.200	6	- 11	.545	10	7	17	2.4	10	0	6	7	3	6	19	2.7
21	BARNETT, Jared	5	0	13	2.6	2	3	.667	0	0	.000	0	0	.000	1	1	2	0.4	0	0	1	0	0	1	4	0.8
14	ALGER, Cade	5	0	12	2.4	1	6	.167	0	3	.000	0	0	.000	0	1	1	0.2	1	0	0	1	1	1	2	0.4
24	BROUGHTON, Tyler	4	0	6	1.5	0	0	.000	0	0	.000	0	0	.000	2	1	3	0.8	0	0	0	1	0	0	0	0.0
42	BROUGHTON, Triston	3	0	5	1.7	0	3	.000	0	0	.000	0	0	.000	0	0	0	0.0	2	0	1	0	0	0	0	0.0
	TEAM														18	18	36	3.0	0			1			0	
SAN	DIEGO STATE	12				289	644	.449	76	209	.364	170	232	.733	106	310	416	34.7	197	0	168	158	71	96	824	68.7
OPP	ONENTS	12				234	636	.368	69	239	.289	121	170	.712	102	262	364	30.3	217	4	118	186	34	74	658	54.8

 SCORE BY PERIODS:
 1st
 2nd
 Total

 SAN DIEGO STATE
 376
 372
 - 748

 OPPONENTS
 287
 307
 - 594

### Away/Neutral: 4-5 (Away: 2-4, Neutral: 2-1)

							TOTAL			3-PTS						REBO	UNDS									
No.	Player	GP	GS	Min	Avg	FG	FGA	Pct	3FG	FGA	Pct	FT	FTA	Pct	Off	Def	Tot	Avg	PF	FO	Α	TO	Blk	Stl	Pts	Avg
03	BRADLEY, Matt	9	9	283	31.4	55	129	.426	13	40	.325	33	40	.825	8	36	44	4.9	21	0	18	20	3	10	156	17.3
31	MENSAH, Nathan	9	9	223	24.8	25	59	.424	0	1	.000	14	29	.483	25	38	63	7.0	24	0	3	12	20	8	64	7.1
04	PULLIAM, Trey	8	8	267	33.4	23	72	.319	4	18	.222	12	18	.667	1	20	21	2.6	23	0	27	19	1	10	62	7.8
00	JOHNSON, Keshad	9	9	216	24.0	21	45	.467	0	- 11	.000	13	25	.520	13	34	47	5.2	9	0	2	12	3	7	55	6.1
20	BAKER-MAZARA, Chad	9	0	91	10.1	17	38	.447	6	15	.400	6	8	.750	1	12	13	1.4	14	0	2	5	5	4	46	5.1
05	BUTLER, Lamont	6	5	164	27.3	19	50	.380	6	16	.375	1	3	.333	2	10	12	2.0	15	1	13	- 11	1	12	45	7.5
02	SEIKO, Adam	8	4	198	24.8	13	29	.448	10	24	.417	3	5	.600	1	19	20	2.5	9	0	7	6	0	5	39	4.9
33	AROP, Aguek	8	0	123	15.4	15	30	.500	1	2	.500	2	8	.250	16	21	37	4.6	16	0	2	7	1	11	33	4.1
10	DINWIDDIE Jr., Keith	6	1	88	14.7	6	29	.207	4	18	.222	1	2	.500	0	6	6	1.0	8	0	4	3	0	2	17	2.8
24	DIABATE, Tahirou	6	0	48	8.0	7	20	.350	0	0	.000	1	2	.500	7	10	17	2.8	9	0	1	4	0	1	15	2.5
23	TOMAIC, Joshua	9	0	95	10.6	5	17	.294	1	7	.143	2	3	.667	3	12	15	1.7	12	0	4	6	3	1	13	1.4
21	BARNETT, Jared	2	0	3	1.5	0	1	.000	0	0	.000	0	0	.000	0	0	0	0.0	0	0	0	1	0	0	0	0.0
14	ALGER, Cade	1	0	1	1.0	0	0	.000	0	0	.000	0	0	.000	0	0	0	0.0	0	0	0	0	0	1	0	0.0
	TEAM														21	15	36	4.0	0			4			0	
SAN	DIEGO STATE	9				206	519	.397	45	152	.296	88	143	.615	98	233	331	36.8	160	1	83	110	37	72	545	60.6
OPP	ONENTS	9				200	502	.398	59	189	.312	96	150	.640	97	242	339	37.7	149	3	102	120	37	46	555	61.7

 SCORE BY PERIODS:
 1st
 2nd
 Total

 SAN DIEGO STATE
 257
 288
 - 545

 OPPONENTS
 256
 299
 - 555

# WIN/LOSS STATISTICS

### **Wins: 15**

							TOTAL			3-PTS						REBO	UNDS									
No.	Player	GP	GS	Min	Avg	FG	FGA	Pct	3FG	FGA	Pct	FT	FTA	Pct	Off	Def	Tot	Avg	PF	FO	Α	TO	Blk	Stl	Pts	Avg
03	BRADLEY, Matt	15	15	474	31.6	94	200	.470	31	69	.449	61	77	.792	13	70	83	5.5	30	0	37	40	3	19	280	18.7
04	PULLIAM, Trey	14	14	424	30.3	45	108	.417	- 11	26	.423	26	36	.722	1	36	37	2.6	37	0	58	29	3	14	127	9.1
00	JOHNSON, Keshad	15	15	374	24.9	49	78	.628	1	- 11	.091	24	38	.632	18	58	76	5.1	26	0	21	17	-11	14	123	8.2
31	MENSAH, Nathan	15	15	372	24.8	42	96	.438	1	2	.500	24	39	.615	35	68	103	6.9	35	0	13	28	37	17	109	7.3
05	BUTLER, Lamont	11	10	285	25.9	33	75	.440	10	27	.370	23	29	.793	2	21	23	2.1	27	0	29	24	2	25	99	9.0
20	BAKER-MAZARA, Chad	15	0	186	12.4	28	68	.412	9	25	.360	20	22	.909	3	27	30	2.0	19	0	9	11	12	11	85	5.7
02	SEIKO, Adam	13	5	302	23.2	23	52	.442	17	38	.447	7	10	.700	2	23	25	1.9	12	0	12	8	0	7	70	5.4
23	TOMAIC, Joshua	14	0	205	14.6	19	36	.528	6	16	.375	14	19	.737	13	22	35	2.5	19	0	7	11	10	2	58	4.1
10	DINWIDDIE JR., Keith	12	1	130	10.8	12	38	.316	7	23	.304	3	4	.750	0	11	11	0.9	11	0	5	5	0	2	34	2.8
33	AROP, Aguek	9	0	116	12.9	13	30	.433	1	5	.200	7	15	.467	16	15	31	3.4	10	0	5	11	3	10	34	3.8
22	DIABATE, Tahirou	11	0	92	8.4	12	29	.414	0	1	.000	8	12	.667	10	20	30	2.7	21	0	0	3	8	0	32	2.9
21	BARNETT, Jared	7	0	16	2.3	2	4	.500	0	0	.000	0	0	.000	1	1	2	0.3	0	0	1	1	0	1	4	0.6
14	ALGER, Cade	6	0	13	2.2	1	6	.167	0	3	.000	0	0	.000	0	1	1	0.2	1	0	0	1	1	2	2	0.3
24	BROUGHTON, Tyler	4	0	6	1.5	0	0	.000	0	0	.000	0	0	.000	2	1	3	0.8	0	0	0	1	0	0	0	0.0
42	BROUGHTON, Triston	3	0	5	1.7	0	3	.000	0	0	.000	0	0	.000	0	0	0	0.0	2	0	1	0	0	0	0	0.0
	TEAM														29	27	56	3.7	0			1			0	
SAN	DIEGO STATE	15				373	823	.453	94	246	.382	217	301	.721	145	401	546	36.4	250	0	198	191	90	124	1057	70.5
OPP	ONENTS	15				299	815	.367	89	317	.281	155	225	.689	140	331	471	31.4	279	7	147	228	46	88	842	56.1

 SCORE BY PERIODS:
 1st
 2nd
 Total

 SAN DIEGO STATE
 519
 538
 -1,057

 OPPONENTS
 409
 433
 -842

### Loses: 6

							TOTAL			3-PTS						REBO	UNDS									
No.	Player	GP	GS	Min	Avg	FG	FGA	Pct	3FG	FGA	Pct	FT	FTA	Pct	Off	Def	Tot	Avg	PF	FO	Α	TO	Blk	Stl	Pts	Avg
03	BRADLEY, Matt	6	6	180	30.0	32	77	.416	7	25	.280	15	18	.833	5	22	27	4.5	16	0	14	14	2	5	86	14.3
31	MENSAH, Nathan	6	6	152	25.3	21	37	.568	0	1	.000	6	16	.375	12	28	40	6.7	17	0	2	6	9	4	48	8.0
04	PULLIAM, Trey	6	6	189	31.5	15	50	.300	2	14	.143	6	10	.600	1	17	18	3.0	15	0	-11	15	0	7	38	6.3
05	BUTLER, Lamont	5	4	143	28.6	15	47	.319	5	15	.333	0	1	.000	3	9	12	2.4	13	1	10	11	2	7	35	7.0
20	BAKER-MAZARA, Chad	5	0	46	9.2	8	23	.348	4	12	.333	4	6	.667	1	3	4	0.8	7	0	2	2	1	3	24	4.8
00	JOHNSON, Keshad	6	6	119	19.8	8	30	.267	0	9	.000	7	14	.500	11	18	29	4.8	4	0	2	9	1	3	23	3.8
02	SEIKO, Adam	5	2	130	26.0	6	22	.273	5	19	.263	1	2	.500	1	9	10	2.0	4	0	4	4	0	4	18	3.6
33	AROP, Aguek	6	0	97	16.2	8	15	.533	1	2	.500	1	4	.250	10	13	23	3.8	16	0	3	3	1	7	18	3.0
10	DINWIDDIE Jr., Keith	4	0	49	12.3	4	18	.222	3	14	.214	0	0	.000	0	4	4	1.0	4	0	2	2	0	2	11	2.8
24	DIABATE, Tahirou	5	0	38	7.6	4	10	.400	0	0	.000	1	2	.500	3	8	11	2.2	7	0	1	3	1	1	9	1.8
23	TOMAIC, Joshua	6	0	57	9.5	1	11	.091	0	4	.000	0	1	.000	2	5	7	1.2	4	0	2	4	1	1	2	0.3
	TEAM														10	6	16	2.7	0			4			0	
SAN	DIEGO STATE	6				122	340	.359	27	115	.235	41	74	.554	59	142	201	33.5	107	1	53	77	18	44	312	52.0
<b>OPP</b>	ONENTS	6				135	323	.418	39	111	.351	62	95	.653	59	173	232	38.7	87	0	73	78	25	32	371	61.8

 SCORE BY PERIODS:
 1st
 2nd
 Total

 SAN DIEGO STATE
 133
 122
 - 255

 OPPONENTS
 144
 169
 - 313

### PAYCOM WOODEN LEGACY

Record: 1-1

							TOTAL			3-PTS						REBO	UNDS									
No.	Player	GP	GS	Min	Avg	FG	FGA	Pct	3FG	FGA	Pct	FT	FTA	Pct	Off	Def	Tot	Avg	PF	FO	Α	TO	Blk	Stl	Pts	Avg
05	BUTLER, Lamont	2	2	55	27.5	10	20	.500	4	6	.667	1	2	.500	0	5	5	2.5	5	0	4	1	0	4	25	12.5
03	BRADLEY, Matt	2	2	56	28.0	8	23	.348	1	9	.111	4	6	.667	0	11	- 11	5.5	6	0	5	5	1	0	21	10.5
04	PULLIAM, Trey	2	2	69	34.5	7	19	.368	2	5	.400	2	6	.333	0	4	4	2.0	6	0	9	4	1	4	18	9.0
33	AROP, Aguek	2	0	35	17.5	6	10	.600	1	1	1.000	0	3	.000	5	4	9	4.5	4	0	0	1	0	3	13	6.5
31	MENSAH, Nathan	2	2	50	25.0	5	11	.455	0	0	.000	2	5	.400	3	10	13	6.5	4	0	0	2	7	2	12	6.0
00	JOHNSON, Keshad	2	2	42	21.0	4	7	.571	0	1	.000	3	6	.500	1	6	7	3.5	3	0	1	1	0	0	11	5.5
02	SEIKO, Adam	1	0	10	10.0	2	2	1.000	1	1	1.000	0	0	.000	0	2	2	2.0	1	0	0	0	0	1	5	5.0
22	DIABATE, Tahirou	2	0	13	6.5	4	7	.571	0	0	.000	0	0	.000	2	2	4	2.0	3	0	0	2	0	0	8	4.0
10	DINWIDDIE, Keith	2	0	38	19.0	1	8	.125	1	5	.200	0	0	.000	0	0	0	0.0	4	0	1	2	0	0	3	1.5
23	TOMAIC, Joshua	2	0	18	9.0	0	6	.000	0	4	.000	0	0	.000	0	1	1	0.5	1	0	- 1	0	1	0	0	0.0
21	BARNETT, Jared	1	0	1	1.0	0	1	.000	0	0	.000	0	0	.000	0	0	0	0.0	0	0	0	0	0	0	0	0.0
14	ALGER, Cade	1	0	1	1.0	0	0	.000	0	0	.000	0	0	.000	0	0	0	0.0	0	0	0	0	0	1	0	0.0
20	BAKER-MAZARA, Chad	2	0	12	6.0	0	2	.000	0	1	.000	0	0	.000	0	1	1	0.5	1	0	0	0	0	0	0	0.0
	TEAM														10	5	15	7.5	0			0			0	
SAN	DIEGO STATE	2				47	116	.405	10	33	.303	12	28	.429	21	51	72	36.0	38	0	21	18	10	15	116	58.0
OPP	ONENTS	2				44	114	.386	8	34	.235	18	36	.500	27	60	87	43.5	37	2	16	23	13	9	114	57.0

 SCORE BY PERIODS:
 1st
 2nd
 Total

 SAN DIEGO STATE
 55
 61
 - 116

 OPPONENTS
 54
 60
 - 114

### **JERRY COLANGELO CLASSIC**

**Record: 1-0** (Neutral: 1-0)

							TOTAL			3-PTS						REBO	UNDS									
No.	Player	GP	GS	Min	Avg	FG	FGA	Pct	3FG	FGA	Pct	FT	FTA	Pct	Off	Def	Tot	Avg	PF	FO	Α	TO	Blk	Stl	Pts	Avg
04	PULLIAM, Trey	1	1	36	36.0	6	11	.545	1	1	1.000	2	2	1.000	0	1	1	1.0	3	0	6	4	0	1	15	15.0
03	BRADLEY, Matt	1	1	36	36.0	5	14	.357	0	3	.000	4	4	1.000	1	1	2	2.0	1	0	2	3	0	2	14	14.0
02	SEIKO, Adam	1	1	32	32.0	4	4	1.000	4	4	1.000	0	1	.000	0	2	2	2.0	2	0	1	1	0	0	12	12.0
00	JOHNSON, Keshad	1	1	30	30.0	2	3	.667	0	0	.000	2	3	.667	0	2	2	2.0	0	0	0	1	0	2	6	6.0
31	MENSAH, Nathan	1	1	29	29.0	2	10	.200	0	0	.000	1	2	.500	5	8	13	13.0	3	0	0	2	3	2	5	5.0
23	TOMAIC, Joshua	1	0	8	8.0	1	1	1.000	1	1	1.000	0	0	.000	0	0	0	0.0	3	0	0	1	0	1	3	3.0
33	AROP, Aguek	1	0	12	12.0	1	5	.200	0	0	.000	1	2	.500	3	2	5	5.0	1	0	1	2	0	2	3	3.0
20	BAKER-MAZARA, Chad	1	0	8	8.0	1	2	.500	1	1	1.000	0	0	.000	0	1	1	1.0	2	0	0	0	0	0	3	3.0
10	DINWIDDIE Jr., Keith	1	0	9	9.0	1	4	.250	0	0	.000	0	0	.000	0	2	2	2.0	1	0	0	0	0	0	2	2.0
	TEAM														2	5	7	7.0	0			0			0	
SAN	DIEGO STATE	1				23	54	.426	7	10	.700	10	14	.714	11	24	35	35.0	16	0	10	14	3	10	63	63.0
OPP	ONENTS	1				19	52	.365	5	20	.250	10	14	.714	10	23	33	33.0	17	0	6	14	3	7	53	53.0

 SCORE BY PERIODS:
 1st
 2nd
 Total

 SAN DIEGO STATE
 26
 37
 -63

 OPPONENTS
 25
 28
 -53

### **TEAM GAME-BY-GAME**

	Site/Date	FG-FGA	Pct	3P-3PA	Pct	FT-FTA	Pct	Off-Def	Tot	PF	AT	TO	ST	BS	1st-2nd	Pts
at SDSU	H	23-49	.469	2-11	.182	18-29	.621	7-27	34	14	7	12	8	4	40-26	66
UC Riverside	11/25	20-51	.392	6-22	.273	7-9	.778	3-23	26	21	12	15		6	30-23	53
(rv/) SDSU	A	26-61	.393	3-22	.136	9-19	.474	13-25	38	23	9	11	6	1	30-30	60
at (rv/) Brigham Young	11/12	22-57	.386	4-18	.222	18-23	.783	13-29	42	18	12	11	1	4	32-34	66
at SDSU	H	20-51	.392	6-21	.286	19-28	.679	10-27	37	17	11	11	8	3	28-37	65
Arizona State	11/18	22-59	.373	6-28	.214	13-18	.722	9-22	31	20	13	11		4	30-33	63
at SDSU	H	16-46	.348	6-15	.400	30-34	.882	11-23	34	18	13	17	4	5	31-37	68
UT Arlington	11/20	25-65	.385	5-14	.357	7-13	.538	17-17	34	26	10	13	6	5	28-34	62
SDSU	N	29-60	.483	7-16	.438	8-17	.471	11-28	39	17	14	12	10	7	40-33	73
vs. Georgetown	11/25	20-57	.351	4-20	.200	11-18	.667	12-26	38	21	6	15	5	6	32-24	56
SDSU	N	18-56	.321	3-17	.176	4-11	.364	10-23	33	21	7	6	5	3	15-28	43
vs. (24/25) Southern California	11/26	24-57	.421	4-14	.286	6-18	.333	15-34	49	16	10	8	4	7	22-36	58
at SDSU	H	26-60	.443	7-21	.333	13-16	.831	8-30	38	22	15	14	13	8 2	35-37	72
Long Beach State	11/30	18-55	.327	0-11	.000	11-22	.500	11-25	36	15	6	19	4		21-26	47
SDSU	A	22-56	.393	6-23	.261	8-12	.667	9-24	33	13	6	16	6	4	34-24	58
at (24/24) Michigan	12/4	28-60	.467	11-20	.550	5-11	.455	10-26	36	14	13	13	9	3	36-36	72
at SDSU	H	24-53	.453	8-18	.444	10-14	.714	9-24	33	12	15	16	11	5	32-34	66
Cal State Fullerton	12/8	21-54	.389	7-22	.318	7-10	.700	10-19	29	19	10	16	8	0	22-34	56
SDSU	N	23-54	.426	7-10	.700	10-14	.714	11-24	35	16	10	14	10	3	26-37	63
vs. (/rv) Saint Mary's	12/17	19-52	.365	2-50	.250	10-14	.714	10-23	33	17	6	14	3		25-28	53
at SDSU	H	33-61	.541	9-19	.474	3-7	.429	8-25	33	8	23	9	8	6	45-33	78
UC San Diego	12/22	20-51	.392	9-22	.409	8-9	.889	7-22	29	11	13	18		1	30-27	57
SDSU	A	22-65	.338	3-15	.200	15-24	.625	19-36	55	18	6	10	7	7	35-27	62
at UNLV	1/1	19-64	.297	7-28	.250	10-16	.625	14-28	42	21	12	12	4	7	32-23	55
at SDSU	H	28-58	.483	8-17	.471	15-20	.750	14-24	38	24	14	15	11	8	36-43	79
(20/19) Colorado State	1/8	12-43	.279	3-20	.150	22-26	.846	7-14	21	19	5	17	9	5	32-17	49
at (rv/rv) SDSU	H	16-57	.281	4-19	.211	1-5	.200	9-24	33	15	9	12	3	7	23-14	37
(/rv) Boise State	1/22	14-45	.311	5-16	.313	9-11	.818	6-33	39	10	5	16	4	5	22-20	42
at SDSU	H	31-59	.525	6-17	.353	12-15	.800	9-34	43	18	14	15	7	7	42-38	80
UNLV	1/24	19-60	.317	7-25	.280	10-18	.556	12-21	33	17	11	15		9	23-32	55
SDSU	A	23-47	.489	5-15	.333	6-10	.600	0-21	21	17	14	15	11	5	31-26	57
at Utah State	1/26	27-55	.491	10-24	.417	11-14	.786	9-26	35	14	20	15	9	1	32-43	75
at SDSU	H	26-58	.448	9-20	.450	11-14	.786	6-30	36	15	19	12	8	12	36-36	72
New Mexico	1/31	16-52	.308	7-22	.318	8-10	.800	6-27	33	16	8	19		7	22-25	47
SDSU	A	19-63	.302	6-19	.316	13-17	.765	18-25	43	18	8	17	9	2 5	18-39	57
at (rv/rv) Colorado State	1/14	20-49	.408	5-19	.263	13-18	.722	6-25	31	16	13	15	5		23-35	58
at SDSU	H	21-52	.404	6-21	.286	17-23	.739	9-19	28	16	11	9	5	6	28-37	65
Nevada	2/6	23-52	.442	10-19	.526	7-9	.778	10-25	35	22	14	16	4	4	28-37	65
SDSU	A	226-57	.456	5-15	.333	15-19	.789	7-27	34	17	9	9	5	8 2	28-44	72
at San Jose State	2/9	21-51	.412	9-26	.346	11-18	.611	8-25	33	13	10	17	1		22-40	62
at SDSU	H	25-40	.625	5-10	.500	21-27	.778	6-23	29	18	17	16	5	5	37-39	76
Air Force	2/12	24-49	.490	4-18	.222	12-15	.800	4-14	18	21	11	11	2	6	33-31	65

## INDIVIDUAL GAME-BY-GAME (POINTS/REBOUNDS/ASSISTS)

	0 Keshad	2 Adam	3 Matt	4 Trey	5 Lamont	10 Keith	14 Cade	20 Chad	21 Jared	22 Tahirou	23 Joshua	24 Tyler	31 Nathan	33 Aguek	42 Triston	
Opponent	Johnson	Seiko	Bradley	Pulliam	Butler	Dinwiddie	Alger	Baker-Mazara	Barnett	Diabate	Tomaić	Broughton	Mensah	Arop	Broughton	
UC RIVERSIDE	4/2/0	0/4/1	23/2/1	15/4/1	5/1/1	0/0/0	CD	6/6/0	CD	1/2/0	4/1/1	CD	8/10/2	CD	CD	
at (rv/) Brigham Young	3/6/0	5/3/1	8/3/2	12/3/4	4/1/0	3/0/1	CD	2/1/0	CD	1/3/0	0/3/0	DNT	18/8/0	4/3/1	DNT	
ARIZONA STATE	10/3/2	6/1/0	12/8/1	4/6/4	14/3/3	2/0/0	CD	4/2/0	CD	0/0/0	3/1/0	CD	10/9/1	0/2/0	CD	
UT ARLINGTON	8/7/3	2/1/0	15/6/3	11/1/2	9/4/3	3/2/0	CD	2/0/1	CD	CD	9/4/0	CD	9/4/1	CD	CD	
vs. Georgetown#	8/4/0	5/2/0	18/7/3	7/1/8	16/2/3	3/0/0	0/0/0	0/1/0	0/0/0	8/3/0	0/1/0	DNT	4/6/0	4/3/0	DNT	
vs. (24/25) Southern California#	3/3/1	INJ	3/4/2	11/3/1	9/3/1	0/0/1	CD	0/0/0	CD	0/1/0	0/0/1	DNT	8/7/0	9/6/0	DNT	
LONG BEACH STATE	8/3/1	INJ	12/7/2	16/1/5	11/1/3	12/2/1	0/0/0	7/2/1	0/0/0	3/4/0	0/1/0	0/1/0	0/11/2	3/1/0	0/0/0	
at (24/24) Michigan	5/7/0	3/2/1	22/4/2	7/5/2	INJ	8/2/0	CD	7/1/0	CD	INJ	2/2/1	DNT	4/5/0	0/4/0	DNT	
CAL STATE FULLERTON	2/2/3	11/3/1	22/2/3	15/7/3	INJ	0/1/0	CD	5/3/2	CD	INJ	5/4/1	CD	6/9/2	INJ	CD	
vs. (/rv) Saint Mary's^	6/2/0	12/2/1	14/2/2	15/1/6	INJ	2/2/0	CD	3/1/0	DNT	CD	3/0/0	DNT	5/13/0	3/5/1	DNT	
UC SAN DIEGO	13/7/4	11/1/2	13/5/6	4/2/7	INJ	5/1/1	0/0/0	6/0/2	0/0/0	2/1/0	2/3/1	0/1/0	19/9/0	3/0/0	CD	
SAN DIEGO CHRISTIAN			Cance	led - due to	COVID-19-	related conce	rns within	the San Diego	Christian	men's baske	tball progra	am				
at UNLV*	10/11/0	4/7/3	17/7/0	INJ	INJ	1/2/2	CD	11/5/0	0/0/0	0/4/0	0/0/0	CD	10/7/1	9/8/0	CD	
(20/19) COLORADO STATE*	10/3/1	INJ	26/7/0	2/2/4	11/6/3	6/0/1	0/1/0	14/2/2	0/1/0	0/2/0	INJ	INJ	0/3/0	10/8/3	INJ	
at New Mexico*			Postpo	oned - due t	o COVID-19	-related conc	erns withi	in the San Dieg	jo State m	en's basketb	all progran	1				
BOISE STATE*	0/5/0	3/2/1	7/6/2	4/0/1	10/2/3	0/2/0	CD	INJ	CD	2/1/0	0/1/0	CD	10/9/0	1/2/2	CD	
UNLY*	4/7/1	4/2/1	27/6/4	11/2/2	9/0/1	0/1/0	2/0/0	2/2/1	2/1/0	2/5/0	7/3/1	0/1/0	8/5/1	2/3/1	0/0/1	
at Utah State*	7/2/0	6/1/0	19/6/6	0/3/0	4/1/5	CD	CD	15/0/2	CD	2/2/1	0/0/0	DNT	4/4/0	0/0/0	DNT	
NEW MEXICO*	14/10/2	7/0/1	14/5/3	3/4/6	9/6/4	0/0/0	0/0/0	8/2/0	2/0/1	5/3/0	5/2/1	0/0/0	5/3/1	INJ	0/0/0	
at Colorado State*	5/6/1	1/2/1	27/4/0	4/4/3	8/5/1	CD	CD	0/2/0	CD	4/4/0	0/1/0	DNT	4/7/2	4/8/0	DNT	
NEVADA*	7/5/1	2/1/2	26/7/3	9/1/3	7/0/2	CD	CD	0/2/0	CD	2/1/0	8/5/0	DNT	4/2/0	INJ	DNT	
at San Jose State*	8/6/0	3/1/0	28/7/1	6/1/3	4/0/3	CD	CD	8/2/0	CD	DNT	8/8/2	DNT	7/6/0	INJ	DNT	
AIR FORCE*	11/4/3	3/0/0	13/5/5	9/4/4	4/0/3	CD	CD	9/0/0	CD	9/5/0	4/2/0	DNT	14/6/2	0/1/0	CD	
UTAH STATE*																

at Fresno State $^{\ast}$ 

at Boise State\*

SAN JOSE STATE\*

at Wyoming\*
FRESNO STATE\*

at Nevada\*

Red indicates players started. CD — Did Not Play-Coach's Decision. DND - Did Not Dress. DNT - Did Not Travel. INJ — Did Not Play-Injured. SUSP - Suspension. Caps denotes home game. # - Anaheim Arena (Anaheim, Calif.). ^ - Footprint Center, (Phoenix, Ariz.).
\* - Mountain West Game. ` - Mountain West Men's Basketball Championship (Thomas & Mack Center; Las Vegas, Nevada).

### **STARTING LINEUPS**

F	F	G	G	G	W-L	Record As SDSU Starter	Season	Career*
Johnson	Mensah	Seiko	Bradley	Pulliam	4-2	Matt Bradley	15-6	15-6
Johnson	Mensah	Butler	Bradley	Pulliam	10-4	Lamont Butler	10-4	12-4
Johnson	Mensah	Seiko	Bradley	Dinwiddie Jr.	1-0	Keith Dinwiddie Jr.	1-0	1-0
						Keshad Johnson	15-6	15-6
						Nathan Mensah	15-5	66-17
						Trey Pulliam	14-6	37-11
						Adam Seiko	5-2	9-5

<sup>\* -</sup> Aztec career

# **INDIVIDUAL SUPERLATIVES**

Category	San Diego State	Opponent
Points Scored	28, Matt Bradley at San Jose State (2-9-22)	27, AJ Walker, Air Force (2-13-22)
Field Goals	10, Matt Bradley vs. UNLV (2-24-22), vs. Colorado State (1-8-22)	10, AJ Walker, Air Force (2-13-22); Hunter Dickinson, Michigan (12-4-21)
Field Goals Attempted	18, Matt Bradley at CSU (2-4-22), at UNLV (1-1-22), vs. CSUF (12-8-21)	19, Bryce Hamilton, UNLV (1-1-22); Isaiah Mobley, USC (11-26-21)
Highest FG Percentage (min. 5 made)	.909 (10-11), Matt Bradley vs. UNLV (2-24-22)	.700 (7-10), Kimani Lawrence, Arizona State (11-18-21)
Highest FG Percentage (min. 10 made)	.909 (10-11), Matt Bradley vs. UNLV (2-24-22)	.625 (10-16), AJ Walker, Air Force (2-13-22) ; Hunter Dickinson, Michigan (12-4-21)
3-Point Field Goals Made	5, Matt Bradley vs. Nevada (2-6-22)	6, Jake Kosakowski, UC San Diego (12-22-21)
3-Point Field Goals Attempted	9, Matt Bradley vs. Nevada (2-6-22)	12, Marreon Jackson, Arizona State (11-18-21)
3-Point Field Goal Percentage (min. 4 made)	100.0 (4-4), Adam Seiko vs. Saint Mary's (12-17-21)	.800 (4-5) Caleb Houstan, Michigan (12-4-21)
3-Point Field Goal Percentage (min. 5 made)	.556 (5-9), Matt Bradley vs. Nevada (2-6-22)	.667 (6-9) Jake Kosakowski, UC San Diego (12-22-21)
Free Throws	9, Matt Bradley at Colorado State (2-4-22)	8 - three times, last: Tyson Degenhart vs. Boise State (1-22-22)
Free Throws Attempted	12, Nathan Mensah at Brigham Young (11-12-21)	10, David Roddy, Colorado State (1-8-22)
Free Throw Percentage (min. 7 made)	100.0 (7-7), Matt Bradley vs. UT Arlington (11-20-21)	100.0 (8-8); three times; last: Tyson Degenhart vs. Boise State (1-22-22)
Free Throw Percentage (min. 10 made)		
Offensive Rebounds	5 - four times; last Aguek Arop vs. Colorado State (1-8-22)	5 - three times; last: Montez Young Jr., UT Arlington (11-20-21)
Defensive Rebounds	9 - two times; last Nahan Mensah vs. Long Beach State (11-30-21)	12, Justin Bean, Utah State (1-26-22)
Total Rebounds	13, Nathan Mensah vs. Saint Mary's (12-17-21)	13, Justin Bean, Utah State (1-26-22)
Assists	8, Trey Pulliam vs. Georgetown (11-25-21)	7, Marreon Jackson, Arizona State (11-18-21)
Blocked Shots	4, Nathan Mensah vs. UNM (1-31-22), at UNLV (1-1-22), vs. G'town (11-25-2	1) 4, Kaodirichi Alobundu-Ehiogu, UT Arlington (11-20-21)
Steals	5, Nathan Mensah vs. New Mexico (1-31-22)	4, Ethan Taylor, Air Force (2-13-22); Augustas Marciulionis, Saint Mary's (12-17-21)
Minutes Played	38:06, Adam Seiko at UNLV (1-1-22)	40:00, AJ Walker, Air Force (2-13-22) ; Desmond Cambridge Jr., Nevada (2-6-22)

# **TEAM SUPERLATIVES**

SDSU High	SDSU Low	Category	Opponent High	Opponent Low
80, vs. UNLV (2-24-22)	37, Boise State (1-22-22)	Points Scored	75, at Utah State (1-26-22)	42, Boise State (1-22-22)
33, UC San Diego (12-22-21)	16, Boise State (1-22-22); UT Arlington (11-2	20-21) Field Goals	28, at Michigan (12-4-21)	12, Colorado State (1-8-22)
65, at UNLV (1-1-22)	40, Air Force (2-12-22)	Field Goals Attempted	65, UT Arlington (11-20-21)	43, Colorado State (1-8-22)
625, Air Force (2-12-22)	.281, Boise State (1-22-22)	FG Percentage	.491, at Utah State (1-26-22)	.279, Colorado State (1-8-22)
9 - two times; last: New Mexico (1-31-22)	2, UC Riverside (11-9-21)	3-Point Field Goals Made	11, at Michigan (12-4-21)	0, Long Beach State (11-30-21)
23, Michigan (12-4-21)	10, AFA (2-12-22); vs. SMC(12-17-21)	3-Point Field Goals Attempted	28, two times; last: at UNLV (1-1-22)	11, Long Beach State (11-30-21)
.700, vs. Saint Mary's (12-17-21)	.136, at Brigham Young (11-12-21)	3-Point Field Goal Percentage	.550, at Michigan (12-4-21)	.000, Long Beach State (11-30-21)
30, UT Arlington (11-20-21)	1, Boise State (1-22-22)	Free Throws Made	22, Colorado State (1-8-22)	5, at Michigan (12-4-21)
34, UT Arlington (11-20-21)	5, Boise State (1-22-22)	Free Throws Attempted	20, Colorado State (1-8-22)	9 - three times; last: Nevada (2-6-22)
.882, UT Arlington (11-20-21)	.200, Boise State (1-22-22)	Free Throw Percentage	.889, UC San Diego (12-22-21)	.333, vs. Southern California (11-26-21)
19, at UNLV (1-1-22)	0, at Utah State (1-26-22)	Offensive Rebounds	17, UT Arlington (11-20-21)	3, UC Riverside (11-9-21)
36, at UNLV (1-1-22)	19, Nevada (2-6-22)	Defensive Rebounds	34, vs. Southern California (11-26-21)	14, Air Force (2-12-22); Colorado State (1-8-22)
55, at UNLV (1-1-22)	21, at Utah State (1-26-22)	Total Rebounds	49, vs. Southern California (11-26-21)	18, Air Force (2-12-22)
24, Colorado State (1-8-22)	8, UC San Diego (12-22-21)	Fouls	26, UT Arlington (11-20-21)	10, Boise State (1-22-22)
1, Brigham Young (11-12-21)	0 - 19 times; last: at San Jose State (2-9-22)	Fouled Out	2 - two times; last, Georgetown (11-25-21)	0 - 15 times; last: Air Force (2-12-22)
23, UC San Diego (12-22-21)	6 - 2 times; last: at UNLV (1-1-22)	Assists	20, at Utah State (1-26-22)	5, Boise State (1-22-22); Colorado State (1-8-22)
17 - two times; last: at Colorado State (2-4-22)	6, vs. Southern California (11-26-21)	Turnovers	19 - two times; last: New Mexico (1-31-22)	8, at Southern California (11-26-21)
8 - four times; last: New Mexico (1-31-22)	1, at Brigham Young (11-12-21)	Blocked Shots	7 - two times; last: at UNLV (1-1-22)	0, two times; last: CSUF (12-8-21)
13, Long Beach State (11-30-21)	4 - two times; last: UT Arlington (11-20-21)	Steals	9 - three times; last: at Utah State (1-26-22)	1, at Brigham Young (11-12-21)
45 (1st), UC San Diego (12-22-21)	14 (2nd), Boise State (1-22-22)	Points/Half	43 (2nd), at Utah State (1-26-22)	17 (2nd), Colorado State (1-8-22)
.636 (1st), Air Force (2-12-22)	.214 (1st), at Colorado State (2-4-22)	FG Percentage/Half	.632 (1st), Air Force (2-12-22)	.238 (2nd), Colorado State (1-8-22)
5, Colorado State (1-8-22))	1 - five times; last: at San Jose State (2-9-22)	Double-Figure Scorers	4, at Utah State (1-26-22)	O, Long Beach State (11-30-21)
+17, Colorado State (1-8-22)	-16, vs. Southern California (11-26-21)	Rebound Margin	+16, vs. Southern California (11-26-21)	-17, Colorado State (1-8-22)
+19, vs. UNLV (2-24-22)	-7, vs. Southern California (11-26-21)	Halftime Scoring Margin	+7, vs. Southern California (11-26-21)	-19, vs. UNLV (2-24-22)

# **BIGGEST LEADS/TIME IN LEAD/SPECIALTY STATISTICS**

				SDSU Big (	Opp Big			SDSU in	Opp in		Pa	int	Off	TOs	2nd	Ch.	Be	nch
Date	Opponent	SDS	U Result	Lead	Lead	Ties	LC	Lead	Lead	Tied	SD	Орр	SD	Орр	SD	Орр	SD	Орр
Nov. 9	UC RIVERSIDE	W	66-53	13	5	5	6	! 30:29	5:49	3:42	24	22	17	11	12	5	16	11
Nov. 12	at Brigham Young	L	60-66	3	6	10	5	4:02	27:28	8:30	28	32	8	13	10	17	14	19
Nov. 18	ARIZONA STATE	W	65-63	7	9	6	10	23:48	13:06	3:06	28	24	17	8	7	16	15	9
Nov. 20	UT ARLINGTON	W	68-62	10	5	4	2	! 31:10	6:41	2:09	16	28	14	20	11	13	16	25
Nov. 25	vs. Georgetown#	W	73-56	18	4	6	4	! 29:03	5:17	5:40	32	22	18	8	14	10	20	5
Nov. 26	vs. Southern California#	L	43-58	6	17	1	3	11:28	27:58	0:34	26	32	6	6	7	18	9	4
Nov. 30	LONG BEACH STATE	W	72-47	28	1	4	6	! 36:08	2:50	1:02	24	32	11	11	10	10	25	20
Dec. 4	at Michigan (D)	L	58-72	3	21	3	7	5:12	31:03	3:45	22	30	10	15	7	12	17	16
Dec. 8	CAL STATE FULLERTON	W	66-56	14	0	3	0	! 38:30	0:00	1:30	22	20	21	9	5	6	10	18
Dec. 17	vs. Saint Mary's@	W	63-53	11	5	8	5	! 27:12	6:42	6:06	30	28	7	14	12	11	11	16
Dec. 22	UC SAN DIEGO	W	78-57	27	0	0	0	! 39:40	0:00	0:20	36	22	21	11	7	2	18	21
Jan. 1	at UNLV* (D)	W	62-55	10	7	3	5	23:05	15:23	1:32	30	16	10	5	16	5	20	9
Jan. 8	COLORADO STATE* (D)	W	79-49	30	3	6	6	! 30:24	3:42	5:54	34	14	22	9	15	8	30	11
Jan. 22	BOISE STATE*	L	37-42	2	11	4	4	4:26	31:16	4:18	20	16	17	-11	6	5	6	3
Jan. 24	UNLV*	W	80-55	28	0	0	0	! 39:15	0:00	0:45	48	20	18	10	11	5	21	17
Jan. 26	at Utah State*	L	57-75	1	18	1	4	0:55	38:27	0:38	26	32	12	16	0	9	23	16
Jan. 31	NEW MEXICO*	W	72-47	28	0	0	1	! 39:25	0:00	0:35	30	16	17	6	4	7	27	26
Feb. 4	at Colorado State*	L	57-58	1	20	2	2	0:05	35:23	4:32	22	24	18	10	12	6	9	14
Feb. 6	NEVADA*	W	65-63	11	5	11	5	17:34	18:51	3:35	22	20	15	9	8	9	12	8
Feb. 10	at San Jose State*	W	72-62	15	0	0	0	! 39:48	0:00	0:12	38	24	22	6	6	9	19	1
Feb. 12	Air Force*	W	76-64	18	1	7	8	! 34:12	2:07	3:41	38	36	15	15	9	7	25	4

Caps denotes home game. ! - Game in which San Diego State never trailed in the second half. D - Game what was played during the day. # - Paycom Wooden Legacy. @ - Footprint Center (Phoenix, Ariz.). \* — Mountain West Game. `- Mountain West Men's Basketball Championship (Thomas & Mack Center; Las Vegas, Nevada).

### **LARGEST LEADS/DEFICITS**

LEADS AND DEFICITS	SEASON	MOUNIAIN WEST GAME	
SDSU Biggest Halftime Lead	19, vs. UNLV (1-25-22)	19, vs. UNLV (1-25-22)	
SDSU Biggest Halftime Lead Lost	1, vs. Nevada (2-8-22), vs. Boise State (1-22-22)	1, vs. Nevada (2-8-22), vs. Boise State (1-22-22)	
SDSU Biggest Halftime Lead Lost in a Loss	1, vs. Boise State (1-22-22)	1, vs. Boise State (1-22-22)	
SDSU Biggest Halftime Deficit	7, vs. Southern California (11-26-21)	5, at Colorado State (2-4-22)	
SDSU Biggest Halftime Deficit Overcome	5, at Colorado State (2-4-22)	5, at Colorado State (2-4-22)	
SDSU Biggest Halftime Deficit Overcome for Victory	2, vs. Arizona State (11-18-21)	none	
SDSU Biggest Lead	30, vs. Colorado State (1-8-22)	30, vs. Colorado State (1-8-22)	
SDSU Biggest Lead Lost	7, vs. Arizona State (11-18-21)	4, vs. Air Force (2-12-22)	
SDSU Biggest Lead Lost in a Loss	6, vs. Southern California (11-26-21)	2, vs. Boise State (1-22-22)	
SDSU Biggest Deficit	21, at Michigan (12-4-21)	20, at Colorado State (2-4-22)	
SDSU Biggest Deficit Overcome	20, at Colorado State (2-4-22)	20, at Colorado State (2-4-22)	
SDSU Biggest Deficit Overcome in a Victory	13, vs. Nevada (2-6-22)	13, vs. Nevada (2-6-22)	

## **MISCELLANEOUS STATISTICS**

	SDSU Team	Leader		Games With					Double-Doubles	
SEASON	Points	Rebounds	Assists	10+ Pts	20+Pts	30+Pts	10+Rebs	10+Ast	Point/Reb.	Point/Ast
Cade Alger										
Aguek Arop		2								
Chad Baker-Mazara				3						
Jared Barnett										
Matt Bradley	13	3	8	18	8					
Triston Broughton										
Tyler Broughton										
Lamont Butler	2		2	5						
Tahirou Diabate										
Keith Dinwiddie Jr.				1						
Demarshay Johnson Jr.										
Keshad Johnson	1	5	2	6			2		2	
Jaedon LeDee										
Nathan Mensah	4	10	1	6			3			
Trey Pulliam	3		13	8						
Adam Seiko			1	3						
Joshua Tomaić		1								
Max Wilson										

CAREER	SDSU Team	Leader		Games With					Double-Doubles-	
CAREER	Points	Rebounds	Assists	10+ Pts	20+Pts	30+Pts	10+Rebs	10+Ast	Point/Reb.	Point/Ast.
Cade Alger										
Aguek Arop		4	3	4						
Chad Baker-Mazara				8	2					
Jared Barnett										
Matt Bradley	13	3	8	89	31		3		3	
Triston Broughton										
Tyler Broughton										
Lamont Butler	2		3	10						
Tahirou Diabate				26	1		5		3	
Keith Dinwiddie Jr.				2						
Demarshay Johnson Jr.										
Keshad Johnson	1	5	2	8			2		2	
Jaedon LeDee										
Nathan Mensah	5	29	1	26			12		5	
Trey Pulliam	3	1	33	16						
Adam Seiko			1	6						
Joshua Tomaić		1	1	3						
May Wilcon										

## **SEASON BESTS**

NKS Season Gm. High
had Johnson24 4
han Mensah
ıd Baker-Mazara7 2
nont Butler
irou Diabate
rek Arop
hua Tomaic
tt Bradley <u>1</u> <u>1</u>
TAL 65 7
P SCORING PERFORMANCES  It Bradley at San Jose State* (2-9-22)
han Mensah at Brigham Young (11-12-21) tt Bradley at UNLV* (1-1-22)

Nathan Mensah vs. Saint Mary's (12-17-21)	
Keshad Johnson at UNLV* (1-1-22)11	
Nathan Mensah vs. Long Beach State (11-30-21)11	
Keshad Johsnon vs. New Mexico* (1-31-22)10	
Nathan Mensah vs. UC Riverside (11-9-21)10	
Nathan Mensah vs. Boise State* (1-22-22)9	
Nathan Mensah vs. UC San Diego (12-22-21)9	
Nathan Mensah vs. Cal State Fulleron (12-8-21)9	
Nathan Mensah vs. Arizona State (11-18-21)9	
TOP ASSISTS PERFORMANCES	
Trey Pulliam vs. Georgetown (11-25-21)8	
Trey Pulliam vs. UC San Diego (12-22-21)7	
Trey Pulliam vs. New Mexico* (1-31-22)6	
Matt Bradley at Utah State (1-26-22)6	
Matt Bradley vs. UC San Diego (12-22-21)6	
Trey Pulliam vs. Saint Mary's (12-17-21)6	
TOP 3-POINT FG PERFORMANCES	
Matt Bradley vs. Nevada* (2-6-22)5	
Matt Bradley at San Jose State* (2-9-22)	
Matt Bradley at Colorado State* (2-4-22)4	
Matt Bradley vs. Colorado State* (1-8-22)4	
Adam Seiko vs. Saint Mary's (12-17-21)4	

TOP REBOUNDING PERFORMANCES

IOF SIEALS PERFORMANCES	
Nathan Mensah vs. New Mexico* (1-31-22)	5
Lamont Butler at San Jose State* (2-9-22)	4
Lamont Butler vs. Colorado State*(1-8-22)	4
Aguek Arop at UNLV* (1-1-22)	4
Trey Pulliam vs. Cal State Fulleron (12-8-21)	4
Matt Bradley vs. Nevada* (2-6-22)	3
Keshad Johnson at Colorado State* (2-4-22)	3
Aguek Arop vs. Boise State* (1-22-22)	3
Lamont Butler vs. Long Beach State (11-30-21)	3
Trey Pulliam vs. Georgetown (11-25-21)	3
Lamont Butler vs. Georgetown (11-25-21)	
Lamont Butler vs. UT Arlington (11-20-21)	
GAMES MISSED	_
Lamont Butler	
Aguek Arop	
Tahirou Diabate	
Adam Seiko	
Chad Baker-Mazara	
Jared Barnett	
Trey Pulliam	
Joshua Tomaic	
TOTAL	19

 $^*$  - conference game.  $^{\wedge}$  - conference tournament game. red - career high

**TOP STEALS PERFORMANCES** 

### **SEASON/CAREER HIGHS**

#### **#0 • KESHAD JOHNSON**

	Season	Career
Points	14 vs. New Mexico*, 1-31-22	15 vs. Wyoming*, 1-30-21
Rebounds	11 at UNLV*, 1-1-22	13 vs. San Jose State*, 2-8-21
Assists	4 vs. UC San Diego, 12-22-21	4 vs. UC San Diego, 12-22-21
Steals	3 at Colorado State*, 2-4-22	3 - 2x; last: at Colorado State*, 2-4-22
Blocked Shots	2 vs. Nevada*, 2-6-22	2 - 2x; last: vs. Nevada*, 2-6-22
Minutes	33:02 at San Jose State*, 2-9-22	33:02 at San Jose State*, 2-9-22
10+ Scoring Games	6 times (6-0)	8 times (8-0)
10+ Rebounding Games	2 times (2-0)	4 times (4-0)
Double-Doubles	2 times (2-0)	2 times (2-0)

#### #2 • ADAM SEIKO

	Season	Career
Points	12 vs. Saint Mary's, 12-17-21	14 at Air Force*, 1-22-21
Rebounds	7 at UNLV*, 1-1-22	7 at UNLV*, 1-1-22
Assists	3 at UNLV*, 1-1-22	5 - 2x; last: vs. San Jose State*, 2-8-21
Steals	2 vs. Cal State Fullerton, 12-8-21	3 vs. Jackson State, 11-27-18
Blocked Shots	·	1 at New Mexico*, 2-5-19
Minutes	38:06 at UNLV*, 1-1-22	38:06 at UNLV*, 1-1-22
10+ Scoring Games	3 times (3-0)	6 times (5-1)

#### **#3 • MATT BRADLEY**

Season	Career
28 at San Jose State*, 2-9-22	29 vs. Colorado~, 2-13-21
8 vs. Arizona State, 11-18-21	10 - 3x; last at Arizona State~, 1-28-21
6 - 2x; last: at Utah State.*, 1-26-22	6 - 4x; last: vs. UC San Diego, 12-22-21
3 vs. Nevada*, 2-6-22	4 vs. Colorado~, 2-13-21
1 - 5x; last: at Colorado State*, 2-4-22	2 - 2x; last: vs. San Francisco~, 12-5-18
37:56 at San Jose State*, 2-9-22	42 vs. Washington~, 1-11-20
8 times (6-2)	31 times (15-16)
18 times (15-3)	89 times (40-49)
	28 at San Jose State*, 2-9-22 8 vs. Arizona State, 11-18-21 6 - 2x; last: at Utah State.*, 1-26-22 3 vs. Nevada*, 2-6-22 1 - 5x; last: at Colorado State*, 2-4-22 37:56 at San Jose State*, 2-9-22 8 times (6-2)

#### #4 • TREY PULLIAM

	Season	Career
Points	16 vs. Long Beach State, 11-30-21	18 - 3x; last vs. Boise State*, 2-25-21
Rebounds	7 vs. Cal State Fullerton, 12-8-21	7 vs. Cal State Fullerton, 12-8-21
Assists	8 vs. Georgetown, 11-25-21	8 - 2x; last: vs. Georgetown, 11-25-21
Steals	4 vs. Cal State Fullerton, 12-8-21	4 - 2x; last: vs. Cal State Fullerton, 12-8-21
Blocked Shots	1 - 3x; last: vs. New Mexico*, 1-31-22	1 - 4x; last: vs. New Mexico*, 1-31-22
Minutes	37:25 at Michigan, 12-4-21	37:25 at Michigan, 12-4-21
10+ Scoring Games	8 times (6-2)	16 times (14-2)

#### **#5 • LAMONT BUTLER**

	Season	Career
Points	16 vs. Georgetown, 11-25-21	16 vs. Georgetown, 11-25-21
Rebounds	6 - 2x; last: vs. New Mexico*, 1-31-22	6 - 2x; last: vs. New Mexico*, 1-31-22
Assists	4 vs. New Mexico*, 1-31-22	6 vs. Wyoming*, 1-28-21
Steals	4 - 2x; last: at San Jose State*, 2-9-22	5 at Utah State*, 1-16-21
Blocked Shots	1 - 4x; last: at Utah State.*, 1-26-22	1 - 4x; last: at Utah State.*, 1-26-22
Minutes	35:16 at San Jose State*, 2-9-22	35:16 at San Jose State*, 2-9-22
10+ Scoring Games	5 times (4-1)	10 times (8-2)
•		

#### #10 • KEITH DINWIDDIE JR.

	Season	Career
Points	12 vs. Long Beach State, 11-30-21	13 at Air Force*, 1-22-21
Rebounds	2 - 6x; last: vs. Boise State*, 1-22-22	2 - 6x; last: vs. Boise State*, 1-22-22
Assists	2 at UNLV*, 1-1-22	2 - 2x; last: at UNLV*, 1-1-22
Steals	1 - 4x; last at Michigan, 12-4-21	2 at Air Force*, 1-24-21
Blocked Shots	-	
Minutes	21:03 vs. Long Beach State, 11-30-21	21:03 vs. Long Beach State, 11-30-21
10+ Scoring Games	1 time (1-0)	3 times (3-0)

#### #14 • CADE ALGER

	Season	Career
Points	2 vs. UNLV*, 1-24-22	6 vs. Wyoming*, 1-30-21
Rebounds	1 vs. Colorado State*, 1-8-22	2 at Air Force*, 1-24-21
Assists		
Steals	1 vs. Long Beach State, 11-30-21	1 vs. Long Beach State, 11-30-21
Blocked Shots	1 vs. UNLV*, 1-24-22	1 vs. UNLV*, 1-24-22
Minutes	2:53 vs. Long Beach State, 11-30-21	4 vs. Saint Katherine, 12-2-20

#### #20 • CHAD BAKER-MAZARA

	Season	Career
Points	15 at Utah State.*, 1-26-22	23 at Fordham#, 1-27-21
Rebounds	6 vs. UC Riverside, 11-9-21	6 - 2x; last :vs. UC Riverside, 11-9-21
Assists	2 - 4x; last: at Utah State.*, 1-26-22	5 vs. Rhode Island#, 1-20-21
Steals	3 vs. New Mexico*, 1-31-22	3 - 4x; last: vs. New Mexico*, 1-31-22
Blocked Shots	2 - 4x; last: at San Jose State*, 2-9-22	3 vs. Rhode Island#, 2-27-21
Minutes	20:41 vs. Colorado St.*, 1-8-22	34 vs. Rhode Island#, 1-20-21
10+ Scoring Games	2 times (2-0)	7 times (6-1)

#### #21 • JARED BARNETT

	Season	Career
Points	2 - 2x; last: vs. New Mexico*, 1-31-22	2 - 5x; last: vs. New Mexico*, 1-31-22
Rebounds	1 - 2x; last: vs. UNLV*, 1-24-22	1 - 4x; last: vs. UNLV*, 1-24-22
Assists	1 vs. New Mexico*, 1-31-22	1 - 7x; last: vs. New Mexico*, 1-31-22
Steals	1 vs. UNLV*, 1-24-22	1 - 5x; last: vs. UNLV*, 1-24-22
Blocked Shots	·	
Minutes	3:13 vs. New Mexico*, 1-31-22	4 - 3x; last: at Air Force*, 1-22-21

#### **#22 • TAHIROU DIABATE**

	Season	Career
Points	9 vs. Air Force*, 2-12-22	25 at Pepperdine@, 1-25-20
Rebounds	5 - 2x; last: vs. Air Force*, 2-12-22	11 vs. Santa Clara@, 2-15-18
Assists	1, at Utah State.*, 1-26-22	2 - 2x; last vs. Pacific@, 1-16-20
Steals	1, at Utah State.*, 1-26-22	4 vs. Ball State@, 12-25-19
Blocked Shots	1 - 9x; last: vs. Air Force*, 2-12-22	4 - 2x; last: at Saint Mary's@, 1-30-20
Minutes	15:03 vs. New Mexico*, 1-31-22	38 at Santa Clara@, 1-6-18
20+ Scoring Games		1 time (0-1)
10+ Scoring Games		26 times (7-19)
Double-Doubles		3 times (0-3)

#### #23 • JOSHUA TOMAIC

	Season	Career
Points	9 vs. UT Arlington, 11-20-21	12 vs. San Jose State*, 2-8-21
Rebounds	8 at San Jose State*, 2-9-22	8 - 2x; last: at San Jose State*, 2-9-22
Assists	2 at San Jose State*, 2-9-22	3 vs. UC Irvine, 11-27-20
Steals	1 - 3x; last: vs. Boise State*, 1-22-22	3 vs. Pepperdine, 12-6-20
Blocked Shots	3 vs. UC Riverside, 11-9-21	3 vs. UC Riverside, 11-9-21
Minutes	29:20 vs. Cal State Fullerton, 12-8-21	29:20 vs. Cal State Fullerton, 12-8-21
10+ Scoring Games		3 times (2-1)

#### #31 • NATHAN MENSAH

	Season	Career
Points	19 vs. UC San Diego, 12-22-21	19 vs. UC San Diego, 12-22-21
Rebounds	13 vs. Saint Mary's, 12-17-21	15 at Arizona State, 12-10-20
Assists	2 - 5x; last: vs. Air Force*, 2-12-22	4 vs. San José State*, 3-2-19
Steals	5 vs. New Mexico*, 1-31-22	5 vs. New Mexico*, 1-31-22
Blocked Shots	4 -3x; last: vs. New Mexico*, 1-31-22	6 vs. Saint Mary's, 12-22-20
Minutes	33:20 vs. Boise State*, 1-22-22	33:20 vs. Boise State*, 1-22-22
10+ Scoring Games	6 times (4-2)	26 times (22-4)
10+ Rebounding Games	3 times (3-0)	12 times (12-0)
Double-Doubles		5 times (5-0)

#### #33 • AGUEK AROP

	Season	Career
Points	10 vs. Colorado State*, 1-8-22	14, at Air Force*, 1-22-21
Rebounds	8 - 3x; last: at Colorado State*, 2-4-22	8 - 3x; last: at Colorado State*, 2-4-22
Assists	3 vs. Colorado State*, 1-8-22	3 - 5x; last: vs. Colorado State*, 1-8-22
Steals	4 at UNLV*, 1-1-22	4 - 2x; last:: at UNLV*, 1-1-22
Blocked Shots	2 vs. Colorado State*, 1-8-22	2 - 7x; last: vs. Colorado State*, 1-8-22
Minutes	26:23 vs. Colorado State*, 1-8-22	26:23 vs. Colorado State*, 1-8-22
10+ Scoring Games	1 time (1-0)	5 times (4-1)

\* - Mountain West game; ^ - Mountain West Tournament game; + - at Maryland; # - at Duquesne; @ - at Portland; ~ - at California.

## LARGEST SAN DIEGO STATE RUNS (14 runs of at least 10-0)

ь.	•			e .	SDSU First	• • • • • • • • • • • • • • • • • • • •	SDSU	SDSU	SDSU	Орр.	Opp.	Opp.	San Diego State
Date	Opponent	Run		<u>ne Elapsed</u>	Scored	Scored	FGM-A	3FG-A	FTM-A	FGM-A	3FG-A	FTM-A	Points By:
Nov. 18	ARIZONA STATE	12-0	2nd	3:43	16:32	12:49	4-5	2-2	2-4	0-4	0-1	0-0	Butler 6, Seiko 3, Mensah 2, Pulliam 1
Nov. 25	vs. Georgetown#	10-0	2nd	1:45	16:43	14:58	4-6	2-2	0-0	0-1	0-0	0-0	Butler 8, Arop 2
Nov. 30	LONG BEACH STATE	11-0	lst	6:48	13:28	6:40	4-11	1-4	2-2	0-7	0-2	0-0	Pulliam 4, Butler 3, Dinwiddie Jr. 2, Baker-Mazara 2
Dec. 17	vs. Saint Mary's@	11-0	1st	5:12	13:50	8:38	5-11	1-1	0-0	0-5	0-3	0-2	Tomaic, 3, Arop 2, Dinwiddie Jr. 2, Mensah 2, Pulliam 2
Dec. 22	UC SAN DIEGO	10-0	1st	3:02	4:07	1:05	4-6	1-1	1-1	0-2	0-1	0-0	Bradley 3, Mensah 3, Johnson 2, Tomaic 2
Dec. 22	UC SAN DIEGO	14-0	2nd	7:53	11:36	3:43	5-12	2-5	2-4	0-6	0-0	0-0	Bradley 5, Pulliam 4, Arop 3, Mensah 2
Jan. 8	COLORADO STATE* (D)	10-0	2nd	4:57	18:02	13:05	4-4	2-2	0-0	0-4	0-4	0-0	Bradley 8, Butler 2
Jan. 8	COLORADO STATE* (D)	14-0	2nd	4:16	4:16	N/A	5-7	2-2	2-2	0-4	0-3	0-0	Baker-Mazara 7, Dinwiddie 3, Bradley 2, Johnson 2
Jan. 22	BOISE STATE*	13-0	2nd	8:44	9:48	1:04	6-11	1-3	0-2	0-6	0-2	0-1	Butler 5, Bradley 4, Mensah 4
Jan. 24	UNLV*	11-0	1st	2:16	10:05	7:49	6-8	1-2	0-0	0-3	0-1	0-0	Bradley 5, Butler 4, Mensah 2, Johnson 2
Jan. 31	NEW MEXICO*	11-0	1 st	5:02	7:20	2:18	5-6	1-2	0-0	0-4	0-2	0-0	Bradley 7, Johnson 4
Feb. 4	at Colorado State*	13-0	2nd	1:57	2:06	0:09	4-4	1-1	4-4	0-4	0-0	0-0	Bradley 5, Butler 5, Johnson 3
Feb. 6	NEVADA* (D)	12-0	1st	7:10	7:40	0:30	3-9	1-3	5-8	0-8	0-4	0-0	Bradley 8, Tomaic 4
Feb. 12	AIR FORCE* (D)	12-0	2nd	4:59	17:43	12:44	5-7	0-0	2-3	0-4	0-3	0-0	Mensah 6, Butler 4, Bradley 2

Caps denotes home game. D - Game what was played during the day. # - Paycom Wooden Legacy. @ - Footprint Center (Phoenix, Ariz.). \* — Mountain West Game. ` - Mountain West Men's Basketball Championship (Thomas & Mack Center; Las Vegas, Nevada).

# **MISCELLANEOUS STATISTICS**

San Diego State's Record When...

	2021-22	Dutcher	SDSU	
Category	Season	Era	Streak	Note
Home	11-1	64-9	Won 4	SDSU is 38-4 in its last 42 and 47-5 in its last 52 home games; 16-game homecourt win streak snapped vs. Boise State (1-22-22)
Away	2-4 2-1	28-20	Won 1	SDSU is 20-6 in its last 26 road games and 83-49 in its last 132 road games; Aztecs are 80-39 in last 119 road games vs. non-AP top 25 teams.
Neutral	Z-1	18-8	Won 1	Aztecs have won 51 of the last 76 games at neutral sites (51-26); Won three of last six meetings with AP Top 25 teams
Scoring First	12-3	78-17	Won 7	SDSU is 195-51 in its last 246 games in which it has scored first. Last loss: at Michigan (12-4-21)
Opponent Scores First	3-3	33-20	Won 1	SDSU is 22-8 in its last 30 and 104-46 in its last 150 games in which the opponent has scored first
Leading at Half	14-1	97-12	Won 5	SDSU is 28-1 in its last 29; 66-4 in its last 70 and 160-20 in its last 180 games when ahead at half; 132-8 in last 140 at home when leading at half
Trailing at Half	1-5	12-23	Lost 4	SDSU is 17-34 the last 51 times trailing at the half and 43-63 since the start of '10-11
Tied at Half		1-2	Won 1	SDSU is 8-5 in last 13 games that have been tied at half
Leading with 5:00 Left	14-0	103-7	Won 30	Won 356 of last 368; 164-game winning streak snapped vs. Boise (2-27-16); Last loss before 164-game winning streak: at UW (1-9-10); 35-game streak snapped vs. CSU (1-2-21
Trailing with 5:00 Left	1-5	5-27	Lost 5	SDSU is 12-70 in its last 82; Last win: vs. Arizona State (11-18-21)
Tied with 5:00 Left	0-1	3-3	Lost 2	SDSU is 6-6 in last 12 outings
In Overtime		1-0	Won 4	SDSU is 22-2 in its last 24 in 0T; Last loss: at Cincinnati (12-17-14); Won last eight 0T home games
eners a la la		70.10		
SDSU Outrebounds Opp.	131	79-10	Won 2	SDSU is 31-1 in its last 32; 48-2 in its last 50; 110-17 in its last 127 and 220-36 in its last 256 games
SDSU is Outrebounded	1-5 9-2	27-26 78-14	Won 1	SDSU is 17-11 in its last 28 and 67-56 in its last 123 games when outrebounded; Last win: vs. Nevada (2-6-22)
SDSU Commits Fewer TOs Opp. Commits Fewer TOs	2-2	23-20	Won 3 Won 1	SDSU is 50-8 in its last 58 and 123-21 in its last 144 when committing fewer turnovers. Last loss: vs. Boise State (1-22-22) SDSU is 86-54 in its last 140 games when committing more turnovers; Last win: vs. Air Force (1-12-22)
SDSU More FT Attempts	9-1	70-7	Won 6	SDSU is 40-24 in its last 43 and 208-32 in its last 240 games in the category. Last loss: at Michigan (12-4-21)
Opp. More FT Attempts	5-5	37-25	Lost 2	SDSU is 80-56 in its last 136 games in this category. Last win: vs. UNLLY (1-24-22)
opp. more i i Antimpis		37 L3	LUJI Z	3000 15 00 30 in 15 ios 100 guines in init diregol ). Lest with 17.5 onto (1 2 1 2 2)
SDSU Shoots Better than Opp.	13-1	94-6	Won 12	SDSU is 66-2 in last 68; 96-6 in last 102; 256-16 in last 272 with higher FG pct. Last loss: at Brigham Young (11-12-21)
Opp. Shoots Better than SDSU	2-5	16-31	Won 1	SDSU is 50-79 since the start of '10-11 when the opponent has a higher FG pct.; Last win: vs. Nevada (2-6-22)
SDSU Shoots 50% or Better	3-0	40-1	Won 28	70-game win streak snapped at California (12-8-18). Won 88 straight at home when FG pct. >= 50.0 pct. (last loss: UNLV, 1-26-02)
SDSU Shoots Between 40-50%	9-1	52-16	Won 3	Since March 3, 2010, SDSU is 147-34 overall and 79-10 at home
SDSU Shoots 40% or Less	3-5	19-20	Lost 2	SDSU is 146-26 when shooting 38.9 pct. or better (since Jan. 31, 2015); SDSU is 113-8 since Feb. 22, 2012, at home when shooting at least 38.9 pct.
Onn Chaste 50% or Patter		2-11	Lost 1	Last win: at Air Force (1-22-21)
Opp. Shoots 50% or Better Opp. Shoots Between 40-50%	3-4	35-20	Won 3	Last loss: at Colorado State (2-4-22); Last win: vs. Air FOrce (2-12-22)
Opp. Shoots 40% or Less	12-2	74-6	Won 2	SDSU is 52-3 in last 55; 283-36 in last 319 times the opponent has shot 40 pct. or less; Last loss: vs. Boise State (1-22-22)
Opp. Shoots 35% or Less	5-1	35-1	Won 2	Had won 35 straight until vs. Boise State (1-22-22); Prior last loss in the category was at CSU (2-25-17); SDSU 33-1 in last 34 gms. at Viejas dating back to 12-18-15 (GCU)
орр. 3110013 0370 01 2033		03 1	11011 2	Tidd ffoll 03 shalight offin 13, 0000 State (1 22 22), 1101 fast following from 10 10 10 (0.00)
SDSU Bench Outscores Opp.	11-4	67-15	Won 4	SDSU is 46-7 in its last 53 and 194-39 in this category since the beginning of the 2010-11 season; Aztecs are 162-35 in last 197 games
Opp. Bench Outscores SDSU	4-2	42-21	Lost 1	SDSU is 98-55 in this category since the beginning of the 2010-11 season
SDSU Scores Less Than 60	0-5	1-14	Lost 8	SDSU is 24-42 in its last 66 games when scoring less than 60 points; Last win: vs. San Jose State (12-8-19)
SDSU Scores At Least 60 & Less Than 70		31-15	Won 6	SDSU is 87-38 in its last 125 games. Last loss: at Brigham Young (11-12-21); SDSU has won 29 straight games when scoring at least 65 points and 62-1 since March 15, 2019
SDSU Scores Between 70-79	7-0	39-5	Won 26	SDSU is 41-5 in last 46, 128-13 in its last 141 when scoring 70-79. Last loss: vs. Fresno State (3-6-19); 45-3 at home in last 48
SDSU Scores Between 80-89	1-0	26-3	Won 19	SDSU is 47-5 in its last 52 games when scoring between 80-89 points
SDSU Scores Between 90-99 SDSU Scores 100+		13-0 1-0	Won 28 Won 27	The Aztecs have won 28 straight games and are 38-2 since 1999-2000 when scoring 90+ points  The Aztecs have won 27 straight games when reaching triple digits. SDSU is 4-0 in games where it has scored 100+ points since the 1999-2000 season.
סרמב זומר ארוו פוווים		1-0	WUII Z7	The Aziets nave worl 27 shalight guilles when reaching hippe aights. To the Aziets nave worl 27 shalight guilles when each of the Aziets nave world and the 1777-2000 season.
Opp. Scores Less Than 50	3-1	12-1	Won 1	SDSU is 16-1 in last 17; 65-4 in last 69 in this category (losses: at UW, 12-7-14; vs. Wyo., 3-14-15; Little Rock, 11-21-15; vs. Boise 1-22-22)
Opp. Scores Less Than 60	10-3	61-5	Lost 1	SDSU is 63-5 in its last 78 games in the category; Last loss: at Colorado State (2-4-22)
				SDSU is 49-2 last 51 times and 128-4 the last 132 home games when holding the opponent to 60 points or less (last loss; vs. Boise State, 1-22-22)
Opp. Scores Between 50-59	7-2	49-4	Lost 1	SDSU is 49-4 in its last 53 games and 89-12 in last 101 games in this category; 75-2 in last 77 home games
Opp. Scores Between 60-69	5-1	34-8	Won 5	SDSU is 17-2 in last 19 games; 89-30 in the category since the start of 2010-11.
Opp. Scores Between 70-79	0-2	15-11	Lost 3	SDSU is 31-32 in its last 63 games when allowing between 70-79 points
Opp. Scores Between 80-89		1-10	Lost 4	SDSU is 3-15 since the beginning of the 2010-11 season in this category.
Opp. Scores Between 90-99		0-3	Lost 3	SDSU snapped a 24-game losing streak in the category by winning at TCU (3-3-12)  The Aztecs are 0-3 in this category since the 1999-2000 season.
Opp. Scores 100+			Lost 9	The Aziecs are U-3 in this category since the 1999-2000 season.
Wearing Black	3-4	36-24	Won 1	SDSU is 22-7 in last 29 and 79-55 in its last 134 in the black uniforms; Last worn at home: vs. Air Force (2-12-22)
Wearing Alternate Black (Red Writin		14-4	Lost 1	Worn at San Diego, vs. Creighton, at CSU, at USU, at WYO, at Fresno State, at UNLY, at UNM, at AFA at Boise State, vs. UNLY, at NEV, at ASU, vs. SMC
Wearing Red	.97 . 0	2-0	Won 3	Aztecs are 17-5 in their last 22 when wearing red since the start of 2010-11; Last worn: vs. Nevada (1-18-20)
Wearing White	11-2	68-13	Won 4	39-4 in last 43; Last worn on the road at Fresno State (2-20-21); Last neutral: vs. Southern California (11-26-21); 15-game win streak ended vs. Utah State (3-7-20)
Wearing Retro White		3-1	Won 2	Wore vs. USD and vs. No. 2/3 Kansas in 2015-16; vs. Alabama State, Wyoming, Air Force in 2016-17; vs. Georgia and California, USU, CSU in 2017-18
Wearing Retro White Shorts		7-0	Won 7	Debuted vs. Colorado State (1-4-21)
Wearing Camouflage			Lost 1	SDSU lost to No. 9/9 Syracuse (11-11-12)
Wearing Pewter Gray			Won 2	Uniforms made its debut vs. USD (12-15-12); Also worn against UNLV (1-16-13), FS (2-9-13), BSU (3-13-13)
Wearing Turquoise	1-0	5-0	Won 8	Made its debut vs. Bakersfield (11-20-14); Also vs. SD Christian (11-18-15), vs. Savannah St. (11-28-16), vs. McNeese (11-17-17), Jackson St. (11-27-18),
				Tennessee State (11-25-19), UC Irvine (11-27-20), UT Arlington (11-20-21)
On Monday	2-0	6-1	Won 5	Aztecs are 18-3 on Monday since the beginning of 2010-11. Last loss: vs. (1/1) Duke (11-19-18)
On Tuesday	2-0	18-5	Won 8	SDSU is 50-12 in its last 62 games played on Tuesday. Last loss: at Utah State (2-26-19)
On Wednesday	3-1	21-6	Won 1	SDSU is 36-10 in last 46 and 66-18 in its last 84 games played on Wednesday
On Thursday	2-0	15-2	Won 6	Aztecs played just 39 Thursday games since the start of the 2010-111 season.
On Friday	1-3	12-5	Lost 1	SDSU is 34-10 in its last 44 games played on the day
On Saturday	4-2	32-17	Won 1	SDSU is 86-41 in its last 127 games played on Saturday. Seven-game win streak snapped vs. UNLV (2-22-20)
On Sunday	1-0	7-1	Won 7	The Aztecs have played only 28 Sunday games since the beginning of the 2010-11 campaign (20-8)
I N I		05 1	,	CDCH : CO.1C : H
In November	5-2	25-6	Won 1	SDSU is 59-15 in November since the beginning of the 2010-11 campaign
In December	3-1	18-7	Won 3	The Aztecs are 62-16 in their last 78 games played in December. Last loss: at Michigan (12-4-21)
In January In February	4-2 3-1	28-12 27-6	Won 1 Won 3	SDSU is 56-19 in last 74 and 72-23 in last 95 January games SDSU is 54-19 in its last 73 games played during the month
	J-1			ווווטווו אוו אוועפע באוע אווע אווע אווע אווע אווע אווע אוו
In March		13-6	Lost 1	The Aztecs are 59-23 in their last 82 March games