SAN DIEGO STATE BASKETBALL

15 NCAA Tournament Appearances (8 times in last 12 years) • Record 14-Time Mountain West Conference Champion

Contacts: Mike May, Senior Associate AD of Communications and Media Relations (e-mail: mmay@sdsu.edu) • Richard Stern, Assistant Media Relations Director (e-mail: rstern@sdsu.edu)

LIVE COVERAGE

TV/Stream: CBS Sports Network

Rich Waltz (play-by-play) King McClure (analyst) Mark Burghart (producer)



Aztec Radio Network: 101.5 KGB | XTRA 1360 XM Channel 381 | SiriusXMApp Channel 971

(pregame starts at 7 p.m. PT)
Ted Letiner (play-by-play)
Jon Schaeffer (pre-half-post)



101KGB

Live Stats: GoAztecs.com

SCHEDULE / RESULTS

Record: 20-7 | Home: 14-1, Away: 4-5, Neutral: 2-1 MW Record: 12-4 | Home: 8-1, Away: 4-3

Date	SDSU	Орр.	Opponent (TV/Stream)	Time/Results
<u>N.9</u>	rv/		UC RIVERSIDE (YurView)	W, 66-53
<u>N.12</u>	rv/	rv/	at Brigham Young (BYUtv)	L, 60-66
N.18			ARIZONA STATE (CBSSN)	W, 65-63
N.20			UT ARLINGTON (YurView)	W, 68-62
N.25			^vs. Georgetown (ESPN2)	W, 73-56
N.26		24/25	^vs. Southern California (ESPN2)	L, 43-58
N.30			LONG BEACH STATE (Stadium)	W, 72-47
D.4		24/24	at Michigan (CBS)	L, 58-72
D.8			CAL STATE FULLERTON (YurView)	W, 66-56
D.17		/rv		W, 63-53
D.22		•	UC SAN DIEGO (Stadium)	W, 78-57
D.28			SAN DIEGO CHRISTIAN (YurView)	Canceled
J.1			*at UNLV (CBS)	W, 62-55
J.8		20/19		W, 79-49
J.15	rv/		*at New Mexico (CBSSN)	Postponed
J.22	rv/rv	/rv	*BOISE STATE (CBSSN)	L, 37-42
J.24	•		*UNLV (CBSSN)	W, 80-55
J.26			*at Utah State (FS1)	L, 57-75
J.31			*NEW MEXICO (FS1)	W, 72-47
F.4		rv/rv	*at Colorado State (FS1)	L, 57-58
F.6		,	*Nevada (CBSSN)	W, 65-63
F.9			*at San Jose State (CBSSN)	W, 72-62
F.12			*AIR FORCE (CBSSN)	W, 76-64
F.15			*UTAH STATE (CBSSN)	W, 75-56
F.19			*at Fresno State (CBSSN)	W, 61-44
F.22	rv/rv	rv/rv	*at Boise State (CBSSN)	L, 57-58
F.25	rv/rv	11/11	*SAN JOSE STATE (FS1)	W, 77-52
F.28		rv/rv		W, 73-66
M.3	rv/rv	,	*FRESNO STATE (CBSSN)	20T W, 65-64
M.5	rv/rv		*at Nevada (CBSSN)	7:30 p.m. PT
M.10	1 1/ 1 1		+MWT Quarterfinal (CBSSN)	TBA
M.11			+MWT GodTerrinal (CBSSN)	TBA
M.12			+MWT Championship (CBS)	TBA
1VI. I Z			+ivivv i Citatilbionzilih (CR2)	IDA

- ^ Paycom Wooden Legacy (Anaheim, Calif.). # - Jerry Colangelo Classic (Phoenix, Ariz.).
- Mountain West Game. + MW Tournament (Thomas & Mack Center. Las Veaas Nev.)

GAME 28

(rv/rv) SAN DIEGO STATE AZTECS (20-7, 12-4 MW) vs. NEVADA WOLF PACK (12-16, 6-11 MW)

Sat, March 5 • 7:30 p.m. PT/(possible 5 minute slide) • Lawlor Events Center • Reno, Nev.



SAN DIEGO STATE

Head Coach: Brian Dutcher
Career Record: 116-38 (5th season)
Record at San Diego State: Same
Record vs. Nevada: 10-2



NEVADA

SERIES INFORMATION

Home (Vieigs Areng).....

Away (Lawlor Events Center) ...

MWC Era (SDSU)......

Boise

2. CSU

3. Wyo.

5. UNLV

4. SDSU

Neutral (Thomas & Mack Center)...

MOUNTAIN WEST STANDINGS

standings after Thursday's games.

Rk. Team W L Pct. Remaining

Head Coach: Steve Alford Career Record: 556-307 (27th season) Record at Nevada: 47-36 (3rd season) Record vs. SDSU: 7-14

Series: San Diego State leads, 23-6 / SDSU won 7 strt.

SDSU as Top 25 Team..... 3-0 (H: 1-0, A: 1-0, N: 1-0)

vs. Top 25 Nevada Team .. 4-2 (H: 2-0, A: 0-2, N: 2-0)

Dutcher vs. Nevada10-2 (H: 6-0, A: 1-2, N: 3-0)

Here is a look at the Mountain West Conference

15 2 .882 @CS 13 4 .765 BS

12 4 .750 @UN

12 5 .706 FS

10 7 .588 @NM

... San Diego State leads, 16-3

OFF THE TOP (through games of Thursday, Mar. 3)

- Having secured a fifth-straight and 26th overall 20-win season in school history, San Diego State closes out the regular season schedule with a road game at Nevada Saturday night.
- This is the third of three games in seven days for the Aztecs and is the seventh game in 15 days to end the regular season.
- SDSU will tip approximately 44 hours after closing out a 65-64 double overtime victory over Fresno State late Thursday evening in San Diego.
- San Diego State has won three straight games and is 8-1 in its last nine games.
- San Diego State is playing its best basketball of the season. The Aztecs are 9-2 in their last 11 games with just a pair of one-point road losses at NET No. 28 Colorado State (57-58) and at NET No. 30 Boise State (57-58).
- Since Jan. 31, the start of the 11-game stretch referenced above, San Diego State's scoring margin of +10.5 is 25th nationally and eighth (trailing Gonzaga, Duke, lowa, Houston, USF, Arizona, Memphis and Virginia Tech) behind teams from conferences expected to get multiple bids.
- San Diego State continues to boast an impressive NCAA metric profile. The Aztecs
 are 27th in the NET (tops in the MWC), 22nd in KenPom (tops in the MWC), 27th in
 BPI (tops in the MWC) and 26th in Sagarin Rating (tops in the MWC).
- San Diego State and Nevada will meet for the 30th time, with the Aztecs owning a 23-6 series lead. SDSU has won seven straight in the series, including a 65-63 decision on Feb. 6 in San Diego.
- In Reno, the Aztecs are 6-5 against the Wolf Pack in Reno. In its last visit to Lawlor, SDSU, ranked 5th-nationally at the time, defeated Nevada, 83-76, on Feb. 29, 2020.
- On Thursday, San Diego State claimed its 15th "Senior Day" victory in the last 16 outings with a one-point double overtime win over Fresno State. The victory was the sixth straight in the series for the Aztecs.
- San Diego State has won 33 straight games when scoring at least 65 points.
- Senior guard and Mountain West Conference Player of the Year candidate Matt Bradley posted his first double-double of the season
 with 26 points and a team-high 10 rebounds. He became the first Aztec player to produce a 25-10 game since Jalen McDaniels went for
 25 and 14 against UNLV on March 14, 2019. This decade, only McDaniels (2 times) and Jamaal Franklin (5 times) and Bradley have
 accomplished it.
- Coming off of consecutive double-digit scoring games, senior guard Trey Pulliam had nine points, four assists, two rebounds and two steals. Meanwhile, junior forward Keshad Johnson had nine points (3-of-5 field goals).
- In three of San Diego State's four conference losses, the Aztecs have held a lead inside the final 64 seconds of the game (vs. Boise, at Colorado State and at Boise State). By contrast, three of San Diego State's 12 conference victories have come by at least 25 points (Colorado State, UNLV and New Mexico) and eight have been by double-figure margins.

BEST OF THE BEST

Below is a look at the best record since the start of the 2019-20 campaign.

Rk.	Team	W	L	Pct
1.	Gonzaga	86	6	.935
2.	Baylor	79	11	.878
3.	San Diego State	73	14	.839
4.	Houston	77	16	.828
5.	Belmont	77	17	.819
6.	Stephen F. Austin	65	16	.802
7.	Kansas	73	18	.802
8.	Liberty	75	20	.789
9.	Vermont	61	17	.782
10.	Winthrop	68	20	.773

MEET THE OFFFENSE

Below is a look at San Diego State offensive numbers from the first 19 games of the season and the last eight games.

Statistic	First 19	Last 8
Scoring	65.1	69.5
Field Goal Percentage	43.3	47.1
3-Point FG Percentage	35.2	42.5
Free Throw Percentage	69.1	73.1
Free Throws Attempt/Game	16.8	16.8
Turnovers Per Game	12.5	11.3
KenPom Game Avg.	95.8	108.2
•		

INSIDE THE MATCHUP

Below is a look at the averages in the last seven games in the series between San Diego State and Nevada.

Statistic	San Diego State	Nevada
Victories	7	0
Victories By Single Digi	its 6	0
Scoring	70.3	63.9
Field Goal Percentage	43.3	39.4
3-Point FG Percentage	37.0	35.7
Rebounds	33.4	33.0
Turnovers Per Game	10.9	12.9

San Diego State Aztecs:

2021-22 Record: 20-7 (H: 14-1; A: 4-5; N: 2-1); 12-4 MW 14-Time MW Champions, 13 Postseason Berths in Last 15 Years

- SDSU has won at least 19 games in 17 straight seasons SDSU has advanced to the postseason in 13 of the last 15 seasons in which a champions was crowned (2006 NCAA, 2007-09 NIT, 2010-15 NCAA, 2016 NIT, 2018 NCAA, 2021 NCAA).
- SDSU is 35-1 last 36x when outrebounding its opp.
- SDSU is 33-1 last 34x when leading at the half. SDSU is 71-3 last 74x it has had a higher FG pct.
- SDSU is 3rd nationally in win percentage (83.9) since start of '19-20 season and 9th in win percentage (75.5) since start of the '09-10 season.
- Since its founding in 1999, no men's basketball program has won more Mountain West championships (regular-season and tournament) than San Diego State's 14.
- SDSU's 17 MW wins in 2019-20 are the most in MW history.

Keshad Johnson Forward, 6-7, 210, Jr.-2L Oakland, Calif. (San Leandro HS)

PPG ΔPG FG 3FG FT RPG 2021-22 7.7 4.7 1.0 .560 .185 .667 5.1 0.8 .567 4-17 MW .738 Career Highs: Pts: 15, vs. Wyoming (1-30-21) | Rebs: 13, vs. San Jose State (2-8-21) | Asts: 4, vs. UC San Diego (12-22-21)

MW POW (Jan. 3)... Clinched 20T win vs. Fresno a/BS on final def. poss. (Thurs.)... Scored in double figures in four of his last six games and eight of his last 17 games (did it three times in his first 52 games)... Last 7 gms.: 10.3 ppg, 3.7 rpg, 1.0 apg, 26-37 FGs (70.3 pct)... Has 50 pct.+ FG pct. in 12 of last 13 gms (61.1 pct.)... SDSU is 11-0 when he scores 10+... 1 of 3 players to start all 27 gms. this season (previous 42 gms. were all of the bench).

Adam Seiko

(SAY-coe) Guard, 6-3, 210 Sr.-3L Boston, Mass. (Sierra Canyon HS (Calif.))

RPG APG 2021-22 5.1 1.9 0.8 .418 .421 8-12 MW 4.5 0.9 .407 .405 1.6 6-9 Career Highs: Pts: 14, at Air Force (1-22-21) | Rebs: 7, at UNLV (1-1-22) | Asts: 5, 2x last: vs. SJSU (2-8-21)

Last 18 gms.: 5.6 ppg, 27-56 3FGs (48.2 pct.), 17 asts... 24 career gms. w/multiple treys (20-4), including 4 of last 11... Made 10 straight 3s from CSUF (12-8) to UCSD (12-22) ... Only 67 TOs in 1,846 career mins. (1 TO every 27.6 minutes)... 77.5 pct. of career FGs are threes (93-of-120)... Has a career 1.39:1 A/TO ratio... Competed for the Ugandan NT in AfroBasket 2021 this summer & avg 13.0 pts, 3.4 rebs, 2.5 assts.

Matt Bradley

Guard, 6-4, 220, Sr.-TR San Bernardino, Calif. (Wasatch Academy/Cal)

Bryan, Texas (Consolidated HS /Navarro College)

PPG RPG ΔPG FG FT 2021-22 449 419 782 17.5 5.2 27 MW 194 57 29 465 488 778 Career Highs: Pts: 30, at Wyoming (2-28-22) | Rebs: 10, 4x, last :vs. Fresno St. (3-3-22) | Asts: 6, 5x, last: at Utah State (1-26-22)

On Wooden, Naismith & Jerry West Award Watch Lists... MW Player of the Week (Jan. 10)... Last 13 gms.: 20.1 ppg, 5.5 rpg, 3.4 apg, 1.2 spg, 89-182 FG (48.9 pct.), 34-65 3FG (52.3 pct.)... Has a trey in 15 of last 17 games (44 total)... Multiple treys in 9 of last 11 games (31 total)... 91 rebounds in the last 16 games (5.7 rpg)... Has a steal in 11 of the last 12 games (16 total)... Career: 10+ point games: 94; 20+ point games: 34.

Guard, 6-3, 180, Sr.-2L

(pull-EE-yum)

FT RPG APG 3FG PPG FG 2021-22 8.3 2.6 3.4 .382 .346 .717 22 30 353 308 Career Highs: Pts: 18, 3x, vs. Boise State (2-25-21) | Rebs: 7, vs. CS Fullerton (12-8-21) | <u>Asts:</u> 8, 3x, last: at Fresno State (2-19-22)

2020-21 HM All-MW... Has 16 double-digit scoring efforts in last 36 games after posting two in his first 49 games... 38 asts. in his last 11 games... 3 or more assists in 9 of last 11 gms... Last 37 gms.: 8.9 ppg, 2.7 rpg, 3.6 apg, 1.4 spg... 29 rebs in last 12 gms... Hit GW runner as time expired to lift SDSU past Nevada (1-9-21)... First SDSU GW shot at the buzzer since Jamaal Franklin (3-8-12)... Career 2.01 assist-to-turnover ratio.

Lamont Butler

Guard, 6-2, 200, So.-1L Moreno Valley, Calif. (Riverside Poly HS)

2021-22 7.0 2.1 2.1 .366 .304 .758 5.7 2.1 .324 .231 9-11 MW 2.2 Career Highs: Pts: 16, vs. Georgetown (11-25-21) | Rebs: 6 2x, last vs. New Mexico (1-31-22) | Asts: 6, vs. Wyoming (1-28-21)

Scored 7 or more points seven of his last 16 games... Last 18 gms.: 6.8 ppg, 2.1 rpg, 2.2 apa, 2.0 spa... Has multiple steals in 11 of last 16 games (32 total)... 26 assists in his last 12 games... One turnover or less in seven of his last 11 games... 1st Aztec in the last 26 yrs w/ a perfect shooting night (6-of-6 FG & 3-of-3 3FG vs. Georgetown, 11-25-21) w/ those minimums

Keith Dinwiddie Jr.

Guard. 6-0. 185. So.-SQ Los Angeles, Calif. (Fairfax Senior HS)

RPG APG FG 2021-22 28 09 0.4 286 270 3-4 2020-21 1.4 1.0 0.6 2-14 2-10 1-2 Career Highs: Pts: 13, at Air Force (1-22-21) | Rebs: 2, 6x, last: vs. Boise State (1-22-22) | Asts: 2, 2x, last: at UNLV (1-1-22)

Has a trey in 11-of-23 appearances and multiple 3s in three of the last 10 games... No TOS in his last 5 gms. (43 mins.)... Has already played 180 mins. this season (played 44 all of last season)... A class of 2020's top-50 shooting guards nationally (No. 47) by Rivals.com... As a senior earned co-POY for both the All-City Open Division & All-CIF LA City Section... As a junior, led team to LA City Section Open Div. title. , No. 5 state & No. 22 nat'l ranking.

Cade Alger

Forward, 6-9, 190, So-SQ (AL-jer like Alger Hiss) Ripon, Calif. (Ripon Christian HS/Seattle U)

ΔPG 3FG 2021-22 0.6 0.3 0.0 2-8 0-3 1.0 2-5 0-1 0.5 0.0 Career Highs: Pts: 6, vs. Wyoming (1-30-21) | Rebs: 2, at Air Force (1-24-21) | Asts:

Has 17 career points in 15 career gms... Scored his first career points on a dunk and subsequent free throw at Air Force (1-22-21)... Non-scholarship forward who spent 2019-20 as a redshirt at Seattle U... As a HS sr. avg. 18.0 pts, 13.2 rebs & 3.0 assists & finished with more than 1,000-career points... Named a first-team Front Row Preps All-Region and CalHiSports.com All-State performer as well as D5 Scholar AoY following sr. campaign.

Chad Baker-Mazara

Guard, 6-7, 190, So.-TR Santo Domingo, D.R. (SPIRE Academy/Duquesne)

2021-22 1.9 0.6 .419 .392 6.2 7.9 .471 .444 20-23 MW 21 0.6 Career Highs: Pts: 23, at Fordham (1-27-21) | Rebs: 6, 2x last: vs. UCR (11-9-21) | Asts: 5, vs. Rhode Island (1-20-21)

FG

FG 3FG FT

Last 5 gms.: 9.0 ppg, 2.6 rpg, 15-32 FG (46.9), 7-12 3FG (58.3)... Has 5 double-digit scoring gms. in his last 15 outings (no double-digit scoring gms. in his first 11 gms. w/SDSU)... Last 16 gms.: 7.8 ppg, 2.0 rpg, 1.1 spg, 0.5 bpg, 44-93 FG (47.3 pct.), 16-37 3FG (43.2 pct.)... Multiple steals in 5 of last 16 gms. (17 total)... Last season was 1-of-15 players nationally to avg. 15.6 pts, 4.7 rebs, 1.9 assists, 1.6 steals and 1.4 blocks per 40 mins. played.

Jared Barnett

Guard. 6-1. 145. Jr.-SQ Los Angeles, Caif. (Westchester HS) 2021-22 0.5 0.3 0.1 2-4 0.8 0.4 0.2 2-2 Career Highs: Pts: 2, 4x, last: vs. New Mexico (1-31-22) | Rebs: 1, 4x last: vs. UNLV (1-24-22) | Asts: 1, 6x, last: vs. New Mexico (1-31-22)

> RPG ΔPG

PPG RPG APG Walk on player who has seen action in eight games this season and 26 games in his career (SDSU is 25-1 in those games)... Made his only FGA in two of last three games he has played (UNLV (1-24-22) and New Mexico (1-31-22))... Career totals: 11 points, 7 assists, 5 steals, 4 rebounds in 51 minutes... An academic all-Mountain West Conference student-athlete.. Was an all-Western League performer at Westchester High.

Tahirou Diabate

(tuh-HERO dee-ah-BOT-aye) Forward, 6-9, 225, Sr.-TR Bamako, Mali (Teikyo Nagaoka HS/Portland)

PPG 2021-22 2.4 0.1 .383 0-2 12-24 2.3 .387 2.6 0.1 9-18 Career Highs: Pts: 25, at Pepperdine (1-25-20) | Rebs: 11 vs. Santa Clara (2-15-18) | Asts: 2, 2x, last: vs. Pacific (1-16-20)

Had a SH 7 rebs. vs. Fresno (Thurs.)... Scored in nine of his last 12 games... Last 12 gms.: 2.8 ppg, 2.6 rpg, 9.6 mpg... Has a blocked shot in 10 of the last 16 games... Season averages per 40 minutes: 10.7 points, 11.4 rebounds and 2.5 blocked shots... Career totals: 719 points, 435 rebounds and 53.8 percent field goal shooter... Played in 21 games this season... Did not compete in 2020-21 after opting out of the season.

Joshua Tomaić

(toe-MY-itch) Forward, 6-9, 230, Sr.-1L Lanzarote, Spain (Canarias Academy/Maryland)

PPG RPG APG FG 3FG FT 2021-22 3.0 2.0 0.4 .483 8-23 14-20 MW 3.3 0.4 .559 2.1 4-9 Career Highs: Pts: 12, vs. San Jose State (2-8-21) | Rebs: 8, 2x, last at San Jose St. (2-9-22) | Asts: 3, vs. UC Irvine (11-27-20)

ΔPG

Playing his best basketball of late... Last 9 gms.: 4.2 ppg, 2.7 rpg, 0.4 apg, 3 BS in 107 mins... Has 78 points this season (3.0), 50 have come in his last 13 gms. (3.8)... 51 rebounds this season (19 on the offensive glass)... Career totals: 289 points, 215 rebounds, 36 assists, 34 blocked shots, 23 steals, 1,139 minutes, 52.9 percent field goal shooting (109-of-206)... Had 28 assists the last two seasons (zero in 71 mins. in 2019-20).

Nathan Mensah (MEN-suh) Forward, 6-10, 230, Sr.-3L Labadi, Accra, Ghana (Findlay Prep (Nev.))

2021-22 482 7 4 7 1 0.6 1-4 551 MW 6.8 6.4 0.6 .458 0-1 .606 Career Highs: Pts: 19, vs. UC San Diego (12-22-21) | Rebs 15, at Arizona St. (12-10-20) | Asts: 4, vs. San Jose St. (3-2-19)

Last 8 gms.: 7.9 ppg, 7.8 rpg, 1.9 bpg, 0.8 spg, 26-44 FGs... No. 3 on SDSU career blocks list (157)... Had a 4-block, 5-steal gm. vs. UNM (1-31-22)... 1st Aztec to do that in the Dutcher/Fisher era... Shot 50 percent or better from the field in six of his last eight games (26-44 FG, 59.1 pct.)... When he shoots at least 50.0 pct., SDSU is 49-13 (79.0 pct)... Has 11 games this season with 3 or more blocked shots.

Aguek Arop

Forward, 6-6, 220, Sr.-3L (ah-GWUK ah-ROPE) Omaha, Neb. (Omaha South HS)

RPG APG FG 3FG FT 2021-22 3.2 3.4 0.5 .458 2-7 11-24 3 2 3.6 0.7 457 0-3 9-18 Career Highs: Pts: 14, at Air Force (1-22-21) | Rebs: 8, 3x, last: at Colorado St. (2-4-22) | Asts: 3, 5x, last: vs. Colorado St. (1-8-22)

Last 19 gms. played: 63 pts. (3.3 ppg), 25-56 (44.6 pct.) FGs, 66 rebs (30 off.) in 267 mins... 6 pts., 2-3 FGs, 2 rebs. in 8 mins. vs. Fresno (Thurs.)... This season, is averaging 9.4 pts. and 9.9 rebs. per 40 minutes played... 89-of-167 rebs since 2019-20 are on off. glass... Multiple offensive rebounds in 18 of the last 35 games he has played... Avg. 4.3 off. rebounds per 40 mins. last season... Has a 7-foot winaspan... Good mid-range game.

5th year Head Coach / 116-38 23rd season at SDSU / 33rd seasons overall

- At least 21 victories in each of his first 4 seasons as HC.
- A member of all of SDSU's record 14 MW championships.
- Helped Michigan to 3 NCAA national championship game app. including the program's first national title in 1989. Only first year coach in the country to guide his team to the

NCAA Tournament in 2017-18 season.

- His teams are 99-7 when owning a higher FG pct.
- His teams are 78-7 when the opponent shoots 40 pct. or less from the floor.
- His teams are 67-9 at home & 41-4 in its last 45 hm games

SCHE	DULE/RESULTS		
Date	Opponent (Television/Stream	1)	Note
<u>N.3</u>	ST. KATHERINE (exhibition)	W, 65-44	» SDSU is 3-0 vs. the Firebirds and have won 28 consecutive exhibition contest
N.9	UC RIVERSIDE (YurView)	W, 66-53	» San Diego State is 12-0 all-time; 8-0 in four matchups in Viejas and have an average margin of victory of 21.3 points in those games
<u>N.12</u>	at Brigham Young (BYUtv)	L, 60-66	» The Aztecs defeated the Cougars 76-71 in its previous game in Provo (11/9/19), but after this loss are just 4-30 all time at BYU
N.18	ARIZONA STATE (CBSSN)	W, 65-63	» ASU leads the series 18-12, incl. 2-1 in the last three in Viejas; the Aztecs won at ASU last season (80-68) when the Sun Devils were ranked No. 23
N.20	UT ARLINGTON (YurView)	W, 68-62	» This was the first meeting between these programs; SDSU is 3-3 at home against Sun Belt Conference teams
N.25	^vs. Georgetown (ESPN2)	W, 73-56	» San Diego State has evened the series, 1-1, and has won six straight vs. Big East opponents
N.26	^vs. (24/25) Southern Calif. (ESPN2	L, 43-58	» USC leads the series 11-3, and snapped SDSU's two game winning streak against the Trojans
N.30	LONG BEACH STATE (Stadium)	W, 72-47	» The Aztecs have won 15 of the last 16 matchups, including the last seven straight; Overall SDSU has a 39-22 advantage in the all-time series
D.4	at (24/24) Michigan (CBS)	L, 58-72	» The Aztecs are 0-1 against Michigan; Coach Dutcher recruited Coach Howard to Michigan & was on the bench for the team's 1989 national title
D.8	CAL STATE FULLERTON (YurView)	W, 66-56	» San Diego State is 22-10 all-time against Cal State Fullerton; On its home floor, SDSU is 13-4 against the Titans
<u>D.17</u>	#vs. Saint Mary's (FloSports)	W, 63-53	» The Aztecs have won 7 of the 13 all-time meetings & improve to 2-2 on a neutral court following back-to-back win in the last two seasons
D.22	UC SAN DIEGO (Stadium)	W, 78-57	» SDSU improves 12-0 in the all-time series (all games played on the Aztecs home court); SDSU leads the series 1-0 as Division I opponents
D.28	SAN DIEGO CHRISTIAN (YurView)	Canceled	» Aztecs are 9-0 vs. San Diego Christian; SDSU has outscored SDCC 762-to-448 in the series, an average of 84.6-to-54.2 points per game.
<u>J.1</u>	*at UNLV (CBS)	W, 62-55	» Aztecs are 18-2 in last 20 vs. UNLV (any location); SDSU 12-1 in its last 13 games vs. UNLV at Thomas & Mack Center
<u>J.8</u>	*(20/19) COLORADO STATE (CBS)	W, 79-49	» SDSU's 30-pt win is its largest margin of victory against a top-25 opponent in program history. 19-4 vs. Colorado State all-time in Viejas Arena
<u>J.15</u>	*at New Mexico (CBSSN)	Postponed	» The 28-point win (85-57 on 1-29-20) in its last game at New Mexico is SDSU's largest in The Pit in 42 all-time games (12-30 record at UNM)
J.22	*BOISE STATE (CBSSN)	L, 37-42	» San Diego State is 7-3 all-time at home against the Broncos & has won the last five of the last six at Viejas Arena
<u>J.24</u>	*UNLV (CBSSN)	W, 80-55	» SDSU had gone 342 days without a loss & had a 26-game win streak snapped the last time UNLV was in Viejas (2-22-20). SDSU is 7-1 in the last 8 in VA
<u>J.26</u>	*at Utah State (FS1)	L, 57-75	» SDSU is 4-4 at USU in the MW era & last season handed SDSU back-to-back losses for the first time in 48 games (March 6 & 9, 2019)
<u>J.31</u>	*NEW MEXICO (FS1)	W, 72-47	» The Aztecs are the only team in the last 42 yrs to defeat New Mexico by 20 or more points in three consecutive games; 7-1 in last 8 vs. UNM at home
<u>F.4</u>	*at Colorado State (FS1)	L, 57-58	» SDSU is 11-5 in its last 16 at CSU. The 2 of the last 4 times CSU lost by double digits in Moby Arena, it has been at the hands of the Aztecs
<u>F.6</u>	*NEVADA (CBSSN)	W, 65-63	» SDSU is 10-0 vs. Nevada at home in the MW era, including last year's series sweep, and is 12-1 all-time at home vs. the Wolf Pack
F.9	*at San Jose State (CBSSN)	W, 72-62	» San Diego State's first game in San Jose since 2-2-19; Aztecs are 14-1 in the last 15 vs. SJSU including 6-1 on the Spartans court
<u>F.12</u>	*AIR FORCE (CBSSN)	W, 76-64	» SDSU is 34-6 vs. Air Force in games played in San Diego; Aztecs are 15-0 in Viejas against the Falcons since the 2005 season
<u>F.15</u>	*UTAH STATE (CBSSN)	W, 75-56	» SDSU is 8-0 vs. Utah State at home since Aggies joined the league in '13-14 & overall have not lost to USU in San Diego since Nov. 24, 1998
F.19	*at Fresno State (CBSSN)	W, 61-44	» Dating back to 1941, SDSU is 25-33 in Fresno, but in the 13 games since the Save Mart Center opened the Aztecs are 9-4
<u>F.22</u>	*at Boise State (CBSSM)	L, 57-58	» SDSU lost for just the seventh time in the Brian Dutcher era when his team held a high shooting percentage than its opponent
F.25	*SAN JOSE STATE (FS1)	W, 77-52	» The Aztecs are 31-8 all-time vs. SJSU at home and 13-1 in their last 14, including 10 in a row
F.28	*at Wyoming (CBSSN)	W, 73-66	» The Aztecs snapped the Cowboys 14-game home win streak & is 10-1 vs. the Cowboys in last 11 games regardless of location
M.3	*FRESNO STATE (CBSSN) 2	20T W, 65-64	» SDSU is 7-2 in its last 9 contests vs. the Bulldogs regardless of location & 8-3 in it last 11 vs. Fresno State in Viejas
M.5	*at Nevada (CBSSN)	7:30 p.m. PT	» In its last appearance in Reno (W, 83-76 on 2-29-20), SDSU snapped UNR's 20-game home MW winning streak; Aztecs are 6-5 all-time in Reno
Manutai	wast Championship (Thomas	O Musle Cantan	Les Varies Nov.)

Mountain West Championship (Thomas & Mack Center; Las Vegas, Nev.)

- ^ Payom Wooden Legacy, Anaheim Arena, Anaheim, Calif.; # Jerry Colangelo Classic, Footprint Center, Phoenix, Ariz.; * Mountain West game. All times are local to the site. Games and times are subject to change.
- That is a major reason San Diego State owns the league's best scoring margin in conference play at +9.7 (second is Boise State at +7.1).
- Once again this season San Diego State ranks among the nation's best in defense. For the entire season, the Aztecs are 2nd in scoring defense (57.5), 4th in field goal percentage defense (37.9), 7th in effective field goal percentage (43.7) and 6th in two-point field goal percentage (42.7). In addition, the Aztecs are 1st in Kenpom adjusted defensive efficiency (86.1).
- SDSU head coach Brian Dutcher is in his fifth season as San Diego State's head coach and his 23rd season on the Aztec sidelines. In his
 four plus seasons as head coach, he has led the Aztecs to four conference titles, a 116-38 overall record and has already been named the
 national coach of the year and twice named Mountain West Conference Coach of the Year. Among first time head coaches who started in the
 2017-18 season, Dutcher's 116 wins are the most and he is one of two head coach in the group to reach triple-digit victories (also: Bob Richey
 of Furman with 109 victories).

SENIOR MOMENTS

- San Diego State has five seniors that are wrapping up their careers at SDSU Aguek Arop, Tahirou Diabate, Nathan Mensah, Trey
 Pulliam and Joshua Tomaic..
- On Tuesday, seniors Matt Bradley and Adam Seiko announced they will utilize an extra year of eligibility granted by the NCAA due to COVID and plan to return for the 2022-23 season. Bradley and Seiko did not take part in the pregame ceremony.
- Arop and Mensah are in their fourth season at San Diego State. The Aztecs have posted a 94-27 record during that span (10th nationally),
 with three conference championships. Arop has overcome injuries to play in 94 career games, and averages 10.2 points and 8.1 rebounds
 per 40 minutes over his career. One of the top defenders in the nation, Mensah has started 87 of his 111 career games and is third on SDSU's
 all-time blocked shot list (157).
- Pulliam is in his third year with the program, with 526 points, 247 assists, 212 rebounds and 86 career steals. He has started 54 consecutive
 games in which he has played and SDSU has posted a 73-14 record in his time (3rd nationally).
- Tomaic transferred to SDSU from Maryland prior to the 2020-21 campaign. In his two seasons with the Aztecs, he has 206 points, 144

MEDIA RELATIONS

MEDIA RELATIONS OFFICE

Fowler Athletics Center 5302 55th Street, Suite 3014 San Diego, CA 92182 Office: 619.594.5547 Fax: 619.582.6541

MIKE MAY

Senior Associate A.D. of Communications and Media Relations

Coaching Staff Interviews E-Mail: mmay@sdsu.edu Office: 619.594.5547 Cell: 619.957.8372

RICHARD STERN

Assistant Media Relations Director

Student-Athlete Interviews E-Mail: rstern@sdsu.edu Office: 619.594.5548 Cell: 408.318.8111

SERIES VS. NEVADA

Series: San Diego State leads, 23-6 / SDSU won 7 strt. Home (Viejas Arena)						
MWC E	ra		San Diego	State lead	ds, 16-3	
<u>Dutcher</u>	VS.	Nev	ada 10-2 (H: 6-	0, A: 1-2,	N: 3-0)	
	SD	NV	Location		Score	
D.14.56			Reno	W	80-72	
D.15.56			Reno	W	74-64	
D.29.61			San Diego (KI)	W	83-62	
D.12.75			N-Salt Lake City (UT)	W	86-65	
D.27.75			Reno	L	89-90	
D.3.77			San Diego (SA)	W	113-88	
N.14.98			San Diego (CA) (so)	ot-L	71-76	
D.9.98			Reno	L	75-94	
J.23.13			*Reno	W	78-57	
F.23.13			*San Diego (VA) (d)	W	88-75	
F.8.14			*San Diego (VA)	W	73-58	
F.4.15			*Reno	W	65-63	
M.7.15			*San Diego (VA)	W	67-43	
J.26.16			*Reno	W	57-54	
M.11.16			^N-Las Vegas (SF)	W	67-55	
J.4.17			*Reno	L	69-72	
F.12.17			*San Diego (VA) (d)	W	70-56	
F.10.18		23	*Reno	L	58-83	
M.3.18		21	*San Diego (VA)	W	79-74	
M.9.18		22	^N-Las Vegas (SF)	W	90-73	
F.20.19		6	*San Diego (VA) (d)	W	65-57	
M.3.19		17	*Reno	L	53-81	
M.9.19		14	^N-Las Vegas (SF)	W	65-56	
J.18.20	7		*San Diego	W	68-55	
F.29.20	5		*Reno	W	83-76	
J.7.21			*San Dieo (VA)	W	65-60	
J.9.21			*San Diego (VA) (:00)	W	69-67	
M.12.21	19		^N-Las Vegas (SF)	W	77-70	
F.6.22			*San Diego (VA)	W	65-63	

d - day; SA - Sports Arena; CA - Cox Arena, VA - Viejas Arena; KI - San Diego Kiwanis Christmas Tournament; UT - Utah Classic; SF - Semifinal; * - conference game; ^ - conference tournament; 0:00 — Time remaining when winning shot was made in the final 10 seconds; The number under the team's initials is its AP ranking at game time.

700, 600, 100 CLUB

Among players who have competed for the Aztecs in the Dutcher/Fisher era, four have scored at least 700 points, grabbed at least 600 rebounds and rejected at least 100 shots. (Listed by total blocks)

	Pts.	Rebs.	<u>Blks.</u>
Nathan Mensah (2019-Prese	ent) 706	639	157
Malik Pope (2015-18)	1,111	636	113
Aerick Sanders (2001-04)	806	686	105
Billy White (2008-11)	1,294	614	102

AP APPEARANCES (since 2010-11)

California schools ranked by total number of appearances.

Rk.	Team	No.
1.	San Diego State	88
2.	UCLA	65
3.	Saint Mary's	42
4.	USC	33
5.	California	11

- rebounds, 28 assists (had eight in three seasons at Maryland), 24 blocks & 23 steals. The Aztecs are 43-12 in his time (13th nationally).
- Diabate joined the Aztecs prior to the start of this season and his contributions have grown as the season has progressed. He has played
 double-digit minutes in three of the last four games. For the season, he has 48 points, 51 rebounds and 11 blocked shots.

OUR RESUMI

Below is a look at some highlights from San Diego State's NCAA tournament resume.

- The Aztecs have impressive metrics, including 27th in the NET (tops in the MWC), 21st in KenPom (tops in the MWC), 27th in BPI (tops in the MWC) and 26th in Sagarin Rating (tops in the MWC).
- San Diego State has quality wins, including a 10-point neutral court win over No. 19 Saint Mary's (63-53), a 30-point win over No. 28
 Colorado State (79-49), a 7-point win at No. 47 Wyoming, 17-point win at No. 67 Fresno State (61-44) and a 19-point win over No. 70
 Utah State (75-56).
- San Diego State is 16-0 in games against teams currently in Quadrants 2, 3 and 4. As of Wednesday, San Diego State is one of eight teams
 nationally that is perfect in games outside of Q1 (No. 1 Gonzaga 16-0, No. 2 Arizona 20-0, No. 5 Kentucky 17-0, No. 9 Tennessee 15-0,
 No. 10 Texas Tech 17-0, No. 11 Auburn 20-0, No. 19 Saint Mary's 18-0 and No. 26 San Diego State 15-0).
- San Diego State has played its most games in Quadrant 1, with 11 Quad 1 games played out of 27 total contests.
- The Aztecs are 4-7 in Q1 games, but it is worth noting that only two of those 11 games were played at home.
- San Diego State has suffered two one-point road losses (at NET No. 28 Colorado State and at No. 30 Boise State).
- San Diego State has suffered three losses in which it held a lead in the final 66 seconds of the game.
- San Diego State has the number one ranked defense in the nation (per KenPom).

FAST BREAKS

- San Diego State has won at least 19 games in each of the last 17 seasons, which is tied for the third-longest active Division I streak of
 consecutive seasons with at least 19 victories (1. Kansas 39, 2. Gonzaga 25, 3. San Diego State, Belmont and Brigham Young 17, list
 includes this season with all teams on the list having reached at least 19 wins).
- San Diego State is the only team to defeat Wyoming in 14 games in the Arena-Auditorium this year (13-1) and snaps Wyoming's 14-game
 homecourt win streak, tied for the 13th longest streak nationally, dating to March 6, 2021 vs. UNLV.
- Matt Bradley scored a career-high 30 points, 5 rebounds and 4 assists at Wyoming. It is the most points for an Aztec player since Matt
 Mitchell scored 35 against Brigham Young (12-18-20) Fresno State's 41 points scored on Feb. 19 are the fewest points for the Bulldogs
 in any game since scoring 43 points against Colorado on Dec. 12, 2012 and the fewest points Fresno State has scored in the series since
 Feb. 16, 1978.
- San Diego State has won its ninth conference game. This is the 17th straight season the Aztecs have won at least nine Mountain West Conference games, which is far and away the longest such streak in the league (next is Nevada at 6, entering this season).
- San Diego State defeated Fresno State for the fifth consecutive time (four of those games have been played in Fresno).
- Since the start of the 2019-20 campaign, San Diego State is 4-0 at Fresno State while the rest of the nation is 12-24 playing against the Bulldoas at the Save Mart Center.
- San Diego State has handed Fresno State three of its last seven home losses and four of its last 13 losses at the Save Mart Center.
- This is the fifth consecutive season that the Aztecs have won at least four consecutive games during the month of February, which is tied
 for the third-longest active streak nationally (Duke 16. Gonzaga 6).
- The 19-point deficit (75-56 on 2/15) was tied for Utah State's largest loss of the season (also vs. Iowa on Dec. 18).
- San Diego State shot 62.5 percent from the field vs. Air Force (2/12), its highest field goal percentage in a game since shooting 68.2
 percent against Wyoming on 2-19-13.
- Matt Bradley's 81 points in the three games from Feb. 4 to Feb. 9 are the highest three-game total for an Aztec since Jamaal Franklin scored 84 points, Feb. 25-Mar. 3, 2012.
- San Diego State is 28-6 during the month of February in the Brian Dutcher era.
- San Diego State has won 30 straight games when scoring at least 65 points and is 63-1 the last 64 times when reaching that point total.
- Against Nevada (2/6), Matt Bradley became just the fourth player in the Brian Dutcher/Steve Fisher era to post a game with at least 26
 points, seven rebounds, three assists and three steals (also: Jalen McDaniels (1-26-19), Jamaal Franklin (12-30-11) and Brandon Heath
 (2-24-07)
- San Diego State rallied from a 13-point deficit to win vs. Nevada (2/6). It is the largest deficit overcome for a victory since rallying from 16 down to defeat Pepperdine on 12-6-21.
- The Aztecs have won 89 consecutive games at home when shooting 50 percent or better from the floor.
- Vs. Air Force (2/12) SDSU had six players score nine or more points and had a season-high seven dunks: Keshad Johnson 3, Nathan Mensah 3, Joshua Tomaic (1).

AZTECS DON'T MISS A BEAT WITH DUTCHER

Brian Dutcher has been on The Mesa for 23 seasons, 18 of them as the top man on San Diego State Hall of Fame Head Coach Steve Fisher's bench. In that time, he experienced 384 victories, 10 Mountain West titles and helped the Aztecs to 13 postseason tournaments, including 10 NCAA appearances and a pair of Sweet 16 berths (2011, 2014).

- Since his ascension to the top job prior to the 2017-18 season, he has captured four Mountain West crowns and guided his team to the championship game in the league tournament each year.
- In his inaugural campaign, in 2017-18, he was the only first-year Division I head coach to guide his team to the NCAA Tournament.
- He is the only head coach in program history to win at least 20 games in each of his first four seasons.
- His 96 wins in his first four seasons are a program record for victories in a coach's first four campaigns.
- His 116 wins to date are the most of any first-time head coach who started at his current institution at the start of the 2017-18 season, and he is one of two in that group who has reached triple digit wins (also: Bob Richey, Furman).

BRADLEY & SEIKO TO RETURN IN 2022-23

On Tuesday, senior guards Matt Bradley and Adam Seiko announced they will not participate in senior ceremonies on Thursday evening and intend to return to San Diego State for the 2022-23 school year and compete for the Aztec men's basketball program, taking advantage of the NCAA's offer of an additional year of eligibility due to the COVID-19 pandemic.

The duo has been instrumental in the Aztecs posting a 19-7 record, 11-4 in Mountain West play in 2021-22, after Monday night's 73-66 victory at Wyoming.

A starter in all 26 games this season, Bradley is averaging 17.2 points, 5.0 rebounds, 2.7 assists, 1.2 steals in 31.2 minutes per game.

He has shot 45.0 percent (156-of-347) from the field, 42.7 percent (50-of-117) from beyond the arc and 78.0 percent (85-of-109) from the line through Monday's win.

He leads the Aztecs in points per game, field goals, field goal attempts, 3-point field goals, 3-point field goal attempts, free throws, free throw attempts and ranks second in rebounds (131), defensive rebounds (112), rebounds per game, assists (72), and steals (30). The San Bernardino, Calif. native, has reached double digit scoring 22 times this season and in those games the Aztecs are 18-4 and when he scores 15 or more points, the team is 12-2. He has led San Diego State in scoring 15 times (12-3), in rebounds 4 times (3-1) and in assists 12 times (8.4)

Seiko ranks No. 13 on the program's career 3-point field goal percentage list making 37.4 percent (91-of-243) of his attempts and 77.1 percent (91-of-118) of his converted buckets are from the bonus distance. He is tied for fifth place on the career conference win list with 49 through the team's Monday win at Wyoming.

Earlier this year, over the course of three games, Seiko hit 10 consecutive 3-point field goals. In available information, it is the longest consecutive successful 3-point field goal streak since the 2018-19 season, when Virginia's Kyle Guy made 11 in a row. In addition, earlier this season his 4-of-4 shooting from beyond the arc vs. Saint Mary's marked the ninth time in the Dutcher/Fisher era that an SDSU player has been perfect from three-point range, minimum four attempts, in a game.

IT STARTS WITH DEFENSE

The Aztecs' calling card is defense. Entering the Nevada game...

- San Diego State is No. 1 in adjusted defensive efficiency according to KenPom.
- San Diego State is No. 6 in 2-point percentage defense according to KenPom.
- San Diego State is No. 7 in effective field goal percentage defense according to KenPom.
- San Diego State is No. 16 in block percentage according to KenPom.
- San Diego State is No. 30 in 3-point percentage defense according to KenPom.
- San Diego State is No. 30 in turnover percentage according to KenPom.
- San Diego State is No. 32 in steal percentage according to KenPom.
- San Diego State's .379 field goal percentage defense is No. 4 in the nation, leads the Mountain West and the Aztecs have held five of
 its last 11 opponents to under .320 shooting from the floor and only six times this season, has allowed a better than .400 field goal
 percentage
- San Diego State is ranked 2nd nationally in scoring defense (57.3 ppg), leads the Mountain West and has held its opponents to 60 or fewer points 17 times in 27 games and has allowed more than 66 points just twice this season.
- San Diego State ranks 34th in the nation and No. 1 the Mountain West in 3-point field goal defense (.302) and held Long Beach State (11/30) without a three on 11 attempts.
- San Diego State ranks 35th nationally & 1st in the Mountain West in blocked shots per game (4.7).
- San Diego State ranks 60th nationally and No. 1 in the Mountain West in steals per game (7.9).
- San Diego State's 128 total blocked shots are 49th in the nation & the second most in the Mountain West.

KEYS TO VICTORY

- San Diego State is 19-1 this season when leading at the half. (SDSU is 165-20 (.892) in the last 185)
- San Diego State is 18-0 this season when leading with five minutes to play. (SDSU is 360-12 (.968) in the last 372)
- San Diego State 15-4 this season when scoring first. (SDSU is 198-52 (.792) in the last 250)
- San Diego State is 17-1 this season when it has outrebounded its opponent. (SDSU is 224-36 (.862) in the last 260)
- San Diego State is 17-2 this season when it shoots a higher field goal percentage. (SDSU is 260-17 (.935) in the last 278)
- San Diego State is 16-3 this season when it limits its opponent to a 40% or lower shooting percentage. (SDSU is 287-37 (.886) in the last 324)
- San Diego State is 12-4 this season when it holds its opponent to under 60 points. (SDSU is 73-6 (.924) in the last 79)
- San Diego State is 13-2 this season when it commits fewer turnovers than its opponent. (SDSU is 127-21 (.858) in the last 148)
- In 2019-20, the Aztecs' 16 road/neutral road wins were the most in the nation.

STREAKS ON THE LINE FOR THE AZTECS ON SATURDAY

When the Aztecs play Nevada on Saturday here are the streaks that are on the line for SDSU:

- 34-game win streak when San Diego State is leading with five minutes to play.
- 30-game win streak when San Diego State shoots 50% or better.
- 11-game win streak when San Diego State scores 65 points against Nevada.
- 10-game win streak when San Diego State leads at the half.
- 7-game win streak against Nevada, regardless of location.
- 5-game win streak when San Diego State outrebounds its opponent.
- 2-game win streak in games played on Saturday.

A LOOK BACK ON THE LAST EIGHT GAMES

In its last eight games beginning at San Jose State (2/9) and running through Fresno State (3/3), the Aztecs, known for stifling defense, have shown some offensive fire.

- During the eight games, San Diego State won five contests by 10 or more points, one by seven, a double overtime affair by one, and fell by a point in a Quad 1 game at Boise State.
- San Diego State has shot 47.1 percent (202-of-429) from the field, and 42.5 percent (54-of-127) from distance.
- San Diego State has outscored its opponent 556-466 (+90 points), outrebounded them 271-237 (+34 rebounds), and had more
 assists, 98-80 (+18 assists).
- San Diego State has never trailed in the second half in six of its seven wins.

SWEET HOME CALIFORNIA

In the first 27 games of the campaign, from UC Riverside (11/9) to Fresno State (3/3), the Aztecs played 17 contests in the state of California. Here is how important that is:

- Since the start of the 2010-11 season, San Diego State is 200-35 (.851) in games played in the state of California.
- Since the start of the 2010-11 season, San Diego State is 170-23 (.881) in games played in Viejas Arena.

2020-21 MW PRESEASON AWARDS

Preseason All-Conference Team

David Roddy, Jr., F, Colorado State Isaiah Stevens, Jr., G, Colorado State Orlando Robinson, Jr., F, Fresno State Grant Sherfield, Jr., g, Nevada Bryce Hamilton, Sr., G, UNLV

Preseason Player of the Year

Grant Sherfield, Jr., g, Nevada

Preseason Newcomer of the Year Matt Bradley, Sr., G, San Diego State

Preseason Freshman of the Year

Keshon Gilbert, G, UNLV

2021-22 PLAYER HONORS

Matt Bradley

Preseason Mountain West Newcomer of the Year Mountain West Player of the Week (Jan. 10)

Jerry West Shooting Guard Award Preseason Watch List John R. Wooden Award Preseason Watch List Naismith Trophy Preseason Watch List

No. 24 among returning players in 2021-22

-Andy Katz (360 Podcast)

Preseason First-team All-Mountain West No. 10 Impact Transfer (nationally)

-Jon Rothstein

Chad Baker-Mazara

No. 10 Under the Radar Transfer (nationally)

-Jon Rothstein

Lamont Butler

All-Tournament Team - Paycom Wooden Legacy

Keshad Johnson

Mountain West Player of the Week (Jan. 3)

Nathan Mensah

No. 5 Breakout Player (nationally)

-Jon Rothstein

Purple - denotes Mountain West honors (pre & in-season)

Black - denotes preseason honors Red - denotes other in-season honors

BEST ROAD RECORDS

Below is a look at the best true road records in the nation since the start of the 2009-10 campaign. (through the games of March 3)

Rk.	Team	W	L	Pct.
1.	Gonzaga	105	23	.820
2.	Wichita State	101	42	.706
3.	Saint Mary's	91	42	.684
4.	Kansas	91	46	.664
5.	Villanova	99	55	.643
6.	Belmont	128	73	.637
7.	Vermont	127	74	.632
8.	Murray State	107	63	.629
9.	Virginia Commonwealth	92	56	.622
10.	San Diego State	92	57	.617

ELITE LEADERS

Now in his fifth season, head coach Brian Dutcher has led the Aztecs to 116 wins, the most by any SDSU coach in his first four-plus campaigns in the 101 seasons of men's basketball on The Mesa.

Since the start of the 2017-18 season only two first time head coach who were hired that year, have amassed at least 100 victories:

1. Brian Dutcher, San Diego State (116)

2. Bob Richey, Furman (109)

2021-22 MW STANDINGS (through March 3, 2022)

	Conference			Ov	Overall		
	W	L	Pct.	W	L	Pct	
Boise State (rv/rv)	15	2	.882	24	6	.800	
Colorado State (rv/rv)	13	4	.765	23	4	.852	
San Diego State (rv/rv)	12	4	.750	20	7	.741	
Wyoming (rv/rv)	12	5	.706	23	7	.767	
UNLV	10	7	.588	18	12	.600	
Fresno State	8	8	.500	18	11	.621	
Utah State	7	10	.412	16	14	.533	
<u>Nevada</u>	6	11	.353	12	16	.429	
New Mexico	4	12	.250	12	18	.400	
Air Force	4	13	.235	11	17	.393	
San Jose State	1	16	.059	8	21	.276	

SERIES HISTORY VS. MOUNTAIN WEST

vs. CURRENT MEMBERSHIP

vs. MW: 408-308 (H: 240-90, A: 134-198, N: 34-20)

Streak: W3 (last: M.3.22 vs. Fresno State)

•	All-Time	MWC	
School	W-L	W-L	Streak
Air Force	62-24	32-14	Won 6
Boise State	17-9	16-9	Lost 2
Colorado State	47-43	35-16	Lost 2
Fresno State	68-56	14-8	Won 6
Nevada	23-6	18-3	Won 7
New Mexico	43-48	26-22	Won 3
San Jose State	45-35	15-1	Won 9
UNLV	40-37	36-20	Won 3
Utah State	15-9	16-6	Won 1
Wyoming	48-41	30-17	Won 8
TOTALS	408-308	237-116	Won 3

2021-22 MW PLAYERS OF THE WEEK

Player of the Week

Nov. 15	Justin Bean, Sr., F, Utah State
Nov. 22	Justin Bean, Sr., F, Utah State
Nov. 29	A.J. Walker, Sr., G, Air Force
Dec. 6	Graham Ike, So., F, Wyoming
Dec. 13	David Roddy, Jr., F, Colorado State
	Grant Sherfield, Jr., G, Nevada
Dec. 27	Hunter Maldonado, Sr., G, Wyoming
Jan. 3	Keshad Johnson, Jr., F, San Diego State
Jan. 10	Matt Bradley, Sr., G, San Diego State
Jan. 17	Orlando Robinson, Jr., F, Fresno State
Jan. 24	Hunter Maldonado, Sr., G, Wyoming
Jan. 31	Bryce Hamilton, Sr., G, UNLV
	Hunter Maldonado, Sr., G, Wyoming
Feb. 14	Graham Ike, So., F, Wyoming
Feb. 21	Grant Sherfield, Jr., G, Nevada
	Abu Kigab, Sr., F, Boise State

Freshman of the Week

Alvaro Cardenas, G, San Jose State
Ethan Taylor, G, Air Force
Ethan Taylor, G, Air Force
Ethan Taylor, G, Air Force
Tyson Degenhart, F, Boise State
Tyson Degenhart, F, Boise State
Tyson Degenhart, F, Boise State
Jake Heidbreder, G, Air Force
MJ Amey Jr., G, San Jose State
Ethan Taylor, G, Air Force
Tyson Degenhart, F, Boise State

HOME COURT ADVANTAGE

San Diego State has advanced to the NCAA tournament eight of the last 12 seasons in which a national championship has been crowned, and has an NIT national semifinalist appearance during that span as well. One reason for the success is that Viejas Arena is a very tough place for opponents. Since the start of the 2009-10 campaign, San Diego State has the seventh-highest winning percentage in the country, amassing a 184-24 home record, winning 88.5 percent of its home games during that span.

With the 2021-22 season underway, here are a few of the categories to keep an eye on:

- In its last 211 home games, San Diego State has compiled a 187-24 (.886) mark, including a 128-24 (.842) record against conference competition at Viejas Arena.
- Since the start of the 2012-13 campaign, the Aztecs are 139-20 (.874) at home, including a 79-11 (.878) record in conference home
 contests during that stretch.
- The Aztecs are 61-9 (.871) in their last 70 non-conference home games.

MORE HOME COOKING

- San Diego State is 41-4 (.911) at home in its last 45 games, with an average scoring margin of +14.9 points. Of the 45 home games, 31
 were decided in the Aztecs' favor by at least nine points.
- The Aztecs are 39-4 (.907) in their 43 Mountain West Conference home games since Jan. 24, 2018.
- San Diego State is 46-5 (.902) in its last 51 home games dating back to Jan. 1, 2019.
- The Aztecs 11-game non-conference home court win streak, snapped on Dec. 18, 2020, by Brigham Young, is the seventh-longest in school
 history and longest since a 13-game win streak from Dec. 16, 2000 to Nov. 23, 2002.

CALIFORNIA DREAMIN' FOR SDSU...CALIFORNIA NIGHTMARE FOR IN-STATE OPPONENTS

- San Diego State opened the 2021-22 season defeating in-state foe in UC Riverside and played six of its 11 non-conference games against California opponents, going 5-1 in those contests.
- Since the start of the Coach Dutcher/Fisher era (1999-2000), the Aztecs are 122-34 (.782) against 24 of the other 25 current Division I schools in California (SDSU has not played Cal Baptist), and have a winning record against all but four of those 24 opponents, including a 18-9 record against Fresno State. its last in state victim.
- In the last 94 home games against those same 24 opponents, and starting in 1999-2000, San Diego State is 83-11 (.883).
- In program history against the 24 schools, the Aztecs are 456-324 (.585) overall.

LAST TIME OUT

San Diego State 65, Fresno State 64, 20T

March 3, 2022 | Steve Fisher Court at Viejas Arena | San Diego, Calif. | Attn: 12,414

SAN DIEGO — San Diego State celebrated Senior Night festivities with a thrilling 65-64 victory over Fresno State in double overtime on Thursday in front of a sellout crowd at Viejas Arena.

Matt Bradley recorded his first double-double in an Aztec uniform with a team-high 24 points and 10 rebounds, helping SDSU (20-7, 12-4 MW) secure its fifth straight 20-win season. Conversely, the Bulldags (18-11, 8-8 MW) had their modest two-game winning streak snapped.

In addition, the Aztecs received nine points apiece from Keshad Johnson and Trey Pulliam, while Tahirou Diabate grabbed a season-high seven rebounds, including five on the offensive glass.

Bradley accounted for SDSU's winning margin after sinking two free throws with 2:17 left in the second overtime period. Neither team scored for the remainder of the game, as the Aztecs survived some nervous moments down the stretch.

Johnson blocked Isaiah Hill's jumper in the paint with 14 seconds remaining. However, Pulliam missed two free throws following a back-court foul, setting the stage for one final shot. After pushing the ball to halfcourt, Fresno State quickly called timeout with seven ticks on the clock. Unfazed, the SDSU defense held firm, forcing an off-target three-point attempt from Hill as the horn sounded.

The teams were locked in a defensive battle for most of the game, combining for five ties and 12 lead changes. Neither side was efficient from the floor, as the Aztecs connected on 36.1 percent of its field-goal attempts (22-61), compared to the Bulldogs' 33.9 percent clip (19-56).

SDSU built a pair of 10-point leads in the first half, including a 20-10 spread following a Bradley triple at the 9:52 mark. However, Fresno State responded with eight straight points over the next 4:21 to crawl back into contention, as the Scarlet and Black missed five shots and committed two turnovers during that span.

The Bulldogs cut the margin to one on three occasions but could not seize the upper hand. After two Braxton Meah free throws pulled the visitors to within 25-24, Johnson's bucket in the lane with 53 seconds remaining gave the Aztecs a 27-24 advantage heading into the locker room.

SDSU led by as many as seven points in the second half but could not give itself further separation. Still, the Aztecs owned a 39-34 bulge after Pulliam hit a jumper at the 12:34 mark.

Fresno State responded with a 12-2 blitz over the next 5:24 to build its biggest lead of the night at 46-41 by the 7:10 mark. Jordan Campbell and Anthony Holland accounted for all the points in the run as each played drained a pair of triples.

SDSU was plagued by inconsistency at the free-throw line down the stretch, missing four shots from the charity stripe. However, the Aztecs still managed to fight back, reclaiming a 52-49 advantage with 1:17 left in regulation after Bradley connected on a pair of baskets.

Orlando Robinson hit a layup on the Bulldogs' next foray down the court to narrow the gap with 43 seconds to go, but Pulliam answered with a floater 13 seconds later to give the host school a precarious 54-51 lead.

Whatever fears the festive crowd were soon realized when Junior Ballard hit a three-pointer with goose eggs on the scoreboard to send the

In the first extra period, SDSU maintained a slim 60-57 lead, but Robinson's old-fashioned three-point play knotted the score with 47 seconds to go. Fresno State had another chance to win at the buzzer, but Deon Stroud's three-point attempt went awry, as the scoreboard reset to five more minutes for the second overtime.

The Bulldags had three players reach double figures, including a career-high 19 points from Campbell, while Robinson notched a double-double with 17 points of his own to go with 11 rebounds. Not to be outdone, Holland finished with 14 points of his own on 4-for-7 shooting from beyond the arc.

Prior to Thursday's game, seniors Aguek Arop, Tahirou Diabate, Nathan Mensah, Trey Pulliam and Joshua Tomaic were honored in a special ceremony at center court for their contributions to the Aztec basketball program.

SERIES HISTORY VS. NEVADA

- This is the 30th meeting between the schools with San Diego State winning 23 of the previous 29 (23-6).
- San Diego State has won 10 of its last 11 games against Nevada.
- In games played in Reno, the Aztecs lead the Wolf Pack 6-5, but the Aztecs have been victorious just twice in its last five in the "Biggest
 Little City In America."
- In games played in San Diego, the Aztecs are 12-1 vs. the Wolf Pack and have won 10 straight.
- After Nevada joined the league in time for the 2012-13 campaign, the Aztecs won the first seven games by an average of 12.9 points.
- The Wolf Pack defeated SDSU for the first time as a member of the Mountain West on Jan. 4, 2017.
- In the history of the series, San Diego State won five of the first six meetings, dropped two of the next three get-togethers, won seven straight and then split the season series in 2016-17. SDSU has won eight of the nine encounters between the teams over the past four seasons.
- The Aztecs are 4-0 against the Wolf Pack in the Mountain West Tournament, each time in the semifinal game. Most recently they faced
 off in 2018, 2019 & 2021 and SDSU beat Nevada by scores of 90-73, 65-56 and 77-70, respectively. The Wolf Pack were the No. 1 seed
 in both 2018 & 2019 and ranked No. 22 in 2018 and No. 14 in the country in 2019. The third meeting came in 2016 and ended in a
 67-55 victory for the Aztecs.
- All-time series meetings against Nevada can be found in the column on page four.
- Career stats of current San Diego State student-athletes against the Wolf Pack are located below.

Player	Record	GP	GS	MinAvg.	FG-A	Pct.	3FG-A	Pct.	FT-A	Pct.	OR	DR	TR	RPG	Ast.	T0	Blk.	Stl.	Pts.	PPG
Matt Bradley	1-0	1	0	33-33.0	7-15	.467	5-9	.556	7-10	.700	1	6	7	7.0	3	3	0	3	26	26.0
Trey Pulliam	6-0	6	4	152-25.3	20-42	.476	2-10	.200	5-7	.714	1	14	15	2.5	13	6	0	4	47	7.8
Nathan Mensah	n 6-1	7	7	129-18.4	15-33	.455	0-0	.000	13-18	.722	11	15	26	3.7	5	10	6	3	43	6.1
Lamont Butler	4-0	3	1	52-13.0	5-11	.455	2-5	.400	8-10	.800	0	3	3	0.8	4	3	0	1	20	5.0
Aguek Arop	7-1	8	0	117-14.6	11-22	.500	1-3	.333	2-5	.400	8	12	20	2.5	4	3	4	3	25	3.1
Keshad Johnson	n 3-0	3	1	41-13.7	3-7	.429	0-1	.000	2-3	.667	1	6	7	2.3	1	1	3	1	8	2.7
Joshua Tomaic	4-0	4	0	60-15.0	1-44	.364	0-0	.000	2-5	.400	6	6	12	3.0	1	3	1	2	10	2.5
Adam Seiko	8-1	9	2	147-16.3	5-20	.250	4-17	.235	6-8	.750	1	8	9	1.0	5	9	0	3	20	2.2
Tahirov Diabate	e 1-0	1	0	6-6.0	1-3	.333	0-0	.000	0-0	.000	1	0	1	1.0	0	1	1	0	2	2.0
Chad Baker-Maz	ara 1-0	1	0	10-10.0	0-2	.000	0-2	.000	0-0	.000	0	2	2	2.0	0	0	0	0	0	0.0
Jared Barnett	1-0	1	0	1-1.0	0-0	.000	0-0	.000	0-0	.000	0	0	0	0.0	0	1	0	0	0	0.0

LAST TIME VS. NEVADA

San Diego State 65, Nevada 63

Feb. 6, 2022 | Steve Fisher Court at Viejas Arena | San Diego, Calif. | Attn: 12,414

SAN DIEGO - Behind Matt Bradley's game-high 26 points, San Diego State held on to defeat visiting Nevada, 65-63, on Sunday at Viejas Arena.

The Aztecs (13-6, 5-3 MW) overcame a pair of 13-point deficits in the first half to post their seventh consecutive victory over the Wolf Pack and raise their record to 14-1 in their last 15 games immediately following a loss.

Bradley tied his career-high with five 3-pointers and sank seven of 10 free throws to finish with 20 points or more for the second straight outing and seventh of the season. In addition, the SDSU senior pulled down a team-high seven rebounds and totaled three assists and three steals, becoming just the fourth Aztec player in the Brian Dutcher/Steve Fisher era to post a game with at least 26 points, seven rebounds, three assists and three steals, joining Jalen McDaniels (1-26-19), Jamaal Franklin (12-30-11) and Brandon Heath (2-24-07).

Along with Bradley's effort, SDSU received nine points and three assists from Trey Pulliam, while Joshua Tomaic scored eight points of his own and grabbed a season-best five boards. The Aztec cause was also buoyed by Keshad Johnson (5 rebounds) and Lamont Butler (4 rebounds), who tallied seven points apiece.

Despite a 35-28 rebounding deficit, SDSU drained 10 more free throws, connecting on 17 of 23 attempts from the foul line, while the Wolf Pack finished with a 7-for-9 clip from the charity stripe. In addition, the Aztecs committed seven fewer turnovers (16-9), outscoring Nevada 15-9 off those miscues to help key their win.

San Diego State found itself trailing 22-9 after Will Baker's dunk with 12:46 left in the first half. However, the Aztecs flashed their resiliency with a crucial 19-2 run over the next 8:48 to build a 28-24 advantage. Bradley, who had been held scoreless up to that point, exploded for 12 points during the outburst, highlighted by a pair of triples. Conversely, the Wolf Pack connected on just one of nine field goals in that span and committed seven turnovers.

Still, Nevada managed to keep SDSU off the scoreboard for the remaining four minutes of the period, pulling to within 28-27 following a free throw and a layup by Alem Huseinovic as time expired.

The second half was another closely contested affair, as the two sides combined for eight lead changes and four ties.

The Wolf Pack nailed four of its first five shots from beyond the three-point arc, including two by Baker, while Desmond Cambridge Jr. added a layup to give the visitors a 43-39 advantage by the 13:52 mark.

Unfazed, the Aztecs responded with another timely blitz, outscoring Nevada 19-7 over the next 7:07 to grab a 58-50 lead. Johnson sparked the run after converting an and-one opportunity, while Pulliam's layup with 6:45 left gave the Scarlet and Black a seemingly comfortable eight-point cushion.

The Wolf Pack kept within striking distance with a 7-0 spurt, capped by DeAndre Henry's layup and another Baker jumper, but could not seize the upper hand. Clinging to a 58-57 lead, SDSU gave itself some more breathing room on a pair of Butler free throws and a dunk by Nathan Mensah with 2:59 to go which increased the host school's advantage to 62-57.

The Aztecs were held without a field goal for the remainder of the contest; however, two more Butler foul shots and one other by Bradley with nine seconds left were enough to keep the Wolf Pack at bay.

Nevada had one last chance to win the game, but Baker stepped out of bounds attempting a three-point shot from the right corner, which allowed the Scarlet and Black to escape.

Cambridge, who connected on five triples, including two in the final two minutes to keep the score close, led the Wolf Pack with 18 points, while Baker (14 pts) and Kenan Blackshear (10 pts) reached double figures as well.

SAN DIEGO STATE VS. THE MOUNTAIN WEST CONFERENCE

San Diego State is 408-308 vs. current members of the Mountain West Conference and had won 16-straight matchups against its conference
opponents, prior to its loss to Boise State (Jan. 22).

AZTEC COACHING STAFF

HEAD COACH

BRIAN DUTCHER

- 5th season as head coach (116-38 record, 65-22 MW)
- 23rd year at SDSU
- 1989 NCAA champion
- 3 NCAA title game appearances
- 18 NCAA tournament appearances
- 14-time Mountain West champion
- 2020 USA Today National Coach of the Year
- 2020 & 2021 MW Coach of the Year (coaches & media)
- 2020 & 2021 NABC District 17 Coach of the Year
- 2020 USBWA District IX Coach of the Year

ASSISTANT COACH

DAVE VELASQUEZ

- 9th season as assistant coach (221-76 record, 120-39 MW)
- 20th season at San Diego State, 9th as AC
- Started as a student manager in 2002-03, then head manager, walk-on, scholarship athlete, director of player development and now AC

ASSISTANT COACH

CHRIS ACKER

- 3rd season as assistant coach (73-14 record, 43-8 MW)
- 7th year as a Division I AC
- Was 92-9 in six years as HC at Citrus College in Los Angeles
- Won a state title w/ Citrus College in 2008
- Played professionally in both internationally and domestically

ASSISTANT COACH

JAYDEE LUSTER

- 1st season as assistant coach (20-7 record, 12-4 MW)
- 6th season as a Division I AC

BEST OF THE BEST...OF THE BEST

Below is a look at the best records since the start of the 2009-10 campaign. (through the games of March 3)

Rk.	Team	W	L	Pct.
_1.	Gonzaga	390	62	.863
2.	Kansas	377	84	.818
3.	Duke	363	91	.800
_4.	Kentucky	363	99	.786
5.	Wichita State	333	102	.766
_6.	Villanova	334	105	.761
7.	Saint Mary's	326	103	.760
8.	Belmont	321	104	.755
9.	San Diego State	329	107	.755
10.	Arizona	329	112	.746

30-WIN SEASONS IN CALIFORNIA (since 2010-11)

California schools that have compiled 30 win seasons since the start of the 2010-11 campaign.

San Diego State (3)

34-3 (2010-11)

31-5 (2013-14)

30-2 (2019-20)

Saint Mary's (1)

30-6 (2017-18)

UCLA (1)

31-5 (2016-17)

AZTECS IN THE MOUNTAIN WEST (through games of March 3)

AETECS III IIIE MOONIAM WEST (intough games of march	ν Ι
TEAM RANKINGS	
Scoring Offense (No. 8)	8/a
Scoring Defense (No. 1)	
<u>Scoring Margin (No. 3)</u> +8.	
Field Goal Percentage (No. 9)	432
Field Goal Percentage Defense (No. 1)	379
Three-Point Field Goal Percentage (No. 2)	356
Three-Point Field Goal Percentage Defense (No. 1)	302
Free Throw Percentage (No. 8)	691
Rebounding Offense (No. 4)	4/q
Rebounding Defense (No. 6)	9/q
Rebounding Margin (No. 5)+2.	
Offensive Rebounds per Game (No. 3)9.	6/q
Defensive Rebounds per Game (No. 6)	7/q
Assists (No. 7)	0/q
Assist-to-Turnover Ratio (No. 9)	7:Ĭ
Turnover Margin (No. 2)+2.	1/q
Steals (No. 1)	9/q
Blocked Shots (No. 1)4.	7/g
PLAYER RANKINGS	
Annal Avan (Famuund)	
Aguek Arop (Forward) Offensive Rebounds (No. 10)1.5	7/~
Offerisive Repoullus (No. 10)1.3	//y
Matt Bradley (Guard)	
Free Throw Percentage (No. 5)	782
3-Point Field Goals (No. 6)	3/4
Scoring (No. 9)	5/g
Field Goal Percentage (No. 10)	J/ y ///0
Steals (No. 12)	
Defensive Rebounds (No. 13)	2/g
Rebounding (No. 14) 5.2	
Assists (No. 15)	
<u>Lamont Butler (Guard)</u> Steals (No. 2)	
Steals (No. 2)	1/g
and an long is	
Nathan Mensah (Forward)	1 /
Blocked Shots (No. 1)	1/g
Offensive Rebounds (No. 6)	0/g
Rebounding (No. 7)	o/g o/-
Defensive Rebounds (No. 8)	У/g
<u>Trey Pulliam (Guard)</u>	
Assist-to-Turnover Ratio (No. 7)	
Assists (No. 10)	8/g

2021-22 MW PREDICTED ORDER OF FINISH

Place	Team	Points (1st place votes)
1.	Colorado State	207 (11)
2.	San Diego State	201 (7)
3.	Nevada	189 (2)
4.	Boise State	147
5.	Utah State	127
6.	Fresno State	119
7.	UNLV	109
8.	New Mexico	79
	Wyoming	79
10.	San Jose State	40
11.	Air Force	23

- The Aztecs are 97-95 away from home against members of the Mountain West since the start of the 1999-00 season. Of those 97 victories, 50 have come by 10 or more points.
- On its home floor, the SDSU has a 240-90 (72.7 percent) record against the Mountain West, has won 17 of its last 18 league games and
 has outscored its opponents by 15.6 points per game in those contests.
- Overall San Diego State has won 57.0 percent (408-308) of its games against the current Mountain West teams (H: 240-90, A: 134-198, N: 34-20).

PLAYER TIDBITS

Senior Guard Matt Bradley

Overall: 17.5 points, 5.2 rebounds, 2.7 assists, 44.9 FG%

Preseason Mountain West Newcomer of the Year

Mountain West Player of the Week (Jan. 10)

Two-time second-team All-Pac-12 (2019-20 & 2020-21)

- 81 points in the three games from Feb. 4-9 are the most in a three game stretch for an Aztec since Jamaal Franklin scored 84 points, Feb. 25-Mar. 3, 2012.
- Has shot over 50 percent from the field in seven of the last 13 games and over 40 percent in 17-of-27 games this season.
- Since Jan. 24, (12 games) is one of four players in the nation to average at least 20.1 points, 5.5 rebounds, 3.4 assists.
- Against UNLV (1/24) & at Utah State (1/26), he was 18-of-23 from the field (.783), it is the highest two-game shooting percentage (min. 20 field goal attempts) for an Aztec since Aerick Sanders went 20-of-21 (.952) in back-to-back games against Cal Poly (12/18/03) and Eastern Washington (12/20/03).
- In 21 career games against MW competition, 5 of which were at California, he has averaged 18.6 points, 5.2 rebounds and 2.6 assists &
 has a 16-5 record.
- In 2020-21, was 1-of-5 players in Division I to average 18.0 points per game, while shooting at least .455 from the field, .364 from the bonus distance, a minimum of .821 from the line, and grabbing 4.6 rebounds per game.
- 1,292 pts. in 85 career games entering 2021-22 (1-of-12 players nationally to score at least 1,290 points in the last three seasons) & left Cal as the No. 21 career scorer.
- Among active Division I players, ranks No. 36 in points per game (15.8), No. 43 in free throws made (388) & No. 52 in total points (1,762).
- Led the Aztecs w/23 points vs. UC Riverside (11/9) the most in an Aztec debut since Jerome Habel scored 23 points vs. California on Nov. 18, 2006.
- In the last 76 games has reached double figures 71 times, including 23 times (20-3) in 27 games as an Aztec.
- The only active player in Division I, whose first collegiate season was in 2018-19, to have at least 1,762 points, 513 rebounds and has shot
 at least .400 in both the field and 3-point range.

Senior Guard Trey Pulliam

Overall: 8.3 points, 2.6 rebounds, 3.4 assists, 1.1 steals, 38.2 FG%

2020-21 Honorable Mention All-Mountain West (media)

- In 11 away/neutral games this season, is averaging 8.1 points, 3.5 assists and 2.5 rebounds. When he reaches double figure scoring, SDSU is 15-2 in his Aztec career.
- In his last 37 games, has averaged 8.9 points, 3.6 assists, 2.7 rebounds compared to 4.0 points, 2.3 assists and 2.3 rebounds in his first 49 games as an Aztec.
- Can play both point and shooting guard & scores from all three levels.
- In 56 career games vs. Mountain West competition (47-9) is averaging 5.8 points with 2.4 rebounds, 2.7 assists and 1.0 steals.
- His combined 30 points vs. Cal State Fullerton (12/8) & Saint Mary's (12/17) is the highest two-game output of his major college career.
- At the start of this season, among players who began their DI career in 2019-20 and are still competing, his 53 victories and .883 winning
 percentage (53-7) in his first two seasons rank 2nd in the NCAA and his 159 assists are tops among the group.
- Equaled a major college career-bests with 8 assists vs. Georgetown (11/25) & at Fresno State (2/19) and 7 rebounds vs. Cal State Fullerton (12/8).
- In his SDSU career, when he totals at least four assists in a game, the Aztecs are 23-4 and he averages 5.3 dimes in those contests.
- Missed the first game of his Aztecs career at UNLY (1/1), snapping a 71-game streak, which included 39 straight starts.
- For his career (86 games) has a 2.01:1 assist-to-turnover ratio.
- 16 of his 18 career double figure scoring games have come in the last 36 contests.
- In 2019-20 scored a career-high 18 points on 6-of-6 shooting from the floor at UNLV (1/26), becoming the fifth player in the Dutcher/ Fisher era, and first since Zylan Cheatham (vs. Savannah State, 11-28-16), to score at least 18 points without missing a shot from the field (previous four players: Cheatham, Aerick Sanders, Kyle Spain and Billy White).
- Has played 30+ minutes in 16-of-26 games this year, including six in a row to start the season..

Sophomore Guard Lamont Butler

 $\dot{\text{Overall:}}$ 7. points, 2.1 rebounds, 2.3 assists, 1.9 steals, 36.6 FG%

Paycom Wooden Legacy All-Tournament Team

- No. 2 in the MW & No. 52 in the nation in steals per game (1.9)
- In his last 14 games against Mountain West opponents is averaging 5.4 points, 1.9 rebounds, 2.1 assists, 1.8 steals and has two blocked shots.
- Scored in double figures (10.7 ppg) vs. Long Beach State, Colorado State & Boise State, the longest streak of consecutive double digit
 games in his career
- When he has three or more steals in a game, he averages 9.4 points, 3.6 steals, 2.6 rebounds, 2.9 assists.
- The team is 39-11 in games in which he has played, and is 17-5 in his starts where he is averaging 7.0 points, 2.4 rebounds & 2.4
 assists.
- Appeared in the first 35 games of his college career, including two starts in 2020-21 and five games this year before an injury vs. Long Beach State shelved him for 40 days/5 games.
- In games in which he has a minimum of 3 assists, SDSU is 14-2, and he averages 8.3 points, 2.8 assists, 2.8 rebounds and 4.0 steals.
- Dished out a career-high 6 assists vs. Wyoming (1/28/21).
- Scored a career-best 16 points (6-of-6 FG & 3-of-3 3FG) vs. Georgetown (11/25) in the semifinal of the Paycom Wooden Legacy (the
 first SDSU player in 26 seasons to post a perfect night shooting from the field with at least six field goal attempts and at least three
 3--point field goal attempts).

- Was the only freshman to appear in all 28 games last year & earned his first two starts at Air Force (1/22/21 & 1/24/21), and this
 season has played in 20 games, including earning a starting assignment in each of the last 18 contests.
- His 13 points at Utah State (1/16/21) are the most by a San Diego State true freshman since Matt Mitchell scored 17 points at Air Force on Feb. 21, 2018.
- Combine his 13 pts & 5 steals at Utah State (1/16/21) and he is just the third San Diego State true freshman to have at least that many
 points and steals in a game since the start of the 1996-97 season (Kyle Spain & Richie Williams in 2005-06).
- Is the first Aztec true freshman to start back-to-back games (1/22/21 & 1/24/21 vs. Air Force) since Nathan Mensah on Match 15 & 16 in the 2018-19 season and is just the third freshman in the last four-plus seasons to start a game for SDSU (Matt Mitchell & Nathan Mensah).
- Is the only player to compile at least 13 points & 5 five rebounds off the bench (at Utah State on 1/16/21) for SDSU, regardless of class, in the last 25 years.
- Passed NBA Hall of Famer Reggie Miller as Riverside Poly High School's all-time leading scorer with more than 1,800-career points, shooting .432 (642-of-1,485) from the floor, with 559 assists and 271 steals.

Senior Forward Nathan Mensah

Overall: 7.4 points, 7.1 rebounds, 2.1 blocks, 48.2 FG%

2020-21 Honorable Mention All-Mountain West (coaches & media)

2020-21 Mountain West All-Defensive Team

- Leads the MW & No. 36 nationally in blocks per game (2.1)
- Has at least one block in 42-of-53 MW games & has multiple blocks in 23 of those 42, including matching his career-high 4 in a MW game: at UNLV (1/1) & vs. New Mexico (1/31).
- The only player who stands 6-10 or taller with a game with at least five steals and four blocks (vs. New Mexico, 1/31/22) and since the 1996-97 season is the second Aztec (Matt Watts vs. San Jose State, 2/27/99).
- Enters the Nevada game No. 3 on the program's career blocks list with 157 and is No. 39 among active Division I shot blockers.
- One of four 6-10 or taller players nationally who in 27 or fewer games has blocked at least 55 shots and has at least one made 3-pointer.
- Against Long Beach State grabbed 11 rebounds without scoring a point. He is the only Aztec, since the start of the 1996-97 season, to
 grab double digit rebounds in a game but not appear in the scoring column.
- His 1.53 blocks per game for his career is the fourth highest among Aztecs who have at least 100 rejections in their career and is higher than San Diego State Hall of Fame inductee Michael Cage (1.05).
- Had at least one block (50 total) in 24 straight games, snapped at Colorado State (2/4), & has at least one block in 35 of his last 38
 contests.
- Has recorded multiple blocks in 17 of the last 24 games for a total of 53 swats in that time (2.2 blocks per contest).
- With 11 rebounds vs. Long Beach State (11/30) became the seventh player in the Dutcher/Fisher era (since the start of the 1999-00 season) to score 500 points, grab 500 rebounds and block 100 shots as an Aztec.
- Established a career-best w/ 19 points (9-of-12 FGs) vs. UC San Diego (12/22).
- In 2020-21, was one of three players in Division I to record at least 18 points, 13 rebounds and 6 blocks in a game and among them had
 the best shooting .889 (8-of-9 FGs) & free throw percentage 1.000 (2-of-2).
- In his career when he grabs double digit boards, the Aztecs are 13-1.

Junior Forward Keshad Johnson

Overall: 7.7 points, 4.7 rebounds, 1.0 assists, 56.0 FG%

Mountain West Player of the Week (Jan. 3)

- In his last 7 games, is averaging 10.3 pts on 26-of-37 FG (.703) with 3.7 rebounds & 1.0 assists.
- In seven MW road games in 2021-22 is averaging 7.7 points on 22-of-42 FG (.524) with 5.1 rebounds and 0.9 steals.
- In nine true road contests this year, averages 6.9 points on 25-of-52 FG (.481), with 5.4 rebounds and 0.7 steals.
- In nine MW home games is shooting .604 (29-of-48) & averaging 9.2 points, 5.0 boards & 1.2 assists.
- In 15 home games in 2021-22, he averages 8.5 pts, 4.6 rebs., 1.6 assists, 0.7 steals & 0.7 blocks.
- In 18 games as a freshman, played double digit minutes three times. In the last two seasons (46 games), has done it 41 times, including
 in 36 of the last 38 games.
- In his career, when he has at least 4 rebounds in a game the Aztecs are 25-5, and he averages 7.3 points, 6.0 rebounds and 1.1 assists in those games.
- When he grabs multiple offensive boards in a game, including the Aztecs 79-49 win over No. 20 Colorado State (1/8), he averages 6.6
 points & 5.8 rebounds and SDSU is 16-5 in those games.
- Leads the team in dunks (29), including a single-game team high 4 vs. Long Beach State (11/30).
- Recorded the second double double of the season & his career with 14 pts & 10 rebs. vs. New Mexico (1/31).
- Has broken into the starting lineup this year with an opening tip nod in each of the team's first 27 contests.

Senior Guard Adam Seiko

Overall: 4.9 points, 1.8 rebounds, 0.8 assists, 0.6 steals, 40.9 FG%

- Made 10 consecutive 3-pointers from the Cal State Fullerton game to the UC San Diego contest. In available information he is the only
 player to reach double digits consecutive made 3-pointers this year and the first to do so since Kyle Guy (Virginia) made 11 in a row in
 the 2018-19 season.
- 92-of-120 career buckets (76.7 percent) have been from distance and 245-of-301 shots (81.4) percent) have come from beyond the three-point line.
- Entering 2021-22 has averaged 1.5:1 assist-to-turnover ratio and 1.4 turnovers per 40 minutes played.
- In 5 games competing for the Ugandan National Team in AfroBasket 2021, averaged 13.0 points (.488 FG%, .469 3FG% & 1.000 FT%), 3.4 rebounds, 2.5 assists & 1.2 steals.
- His 4-of-4 shooting from beyond the arc vs. Saint Mary's (12/17) marks the ninth time in the Dutcher/Fisher era that an SDSU player has been perfect from three-point range, minimum four attempts, in a game.
- San Diego State is 44-12 (.786) in games in which Seiko has at least one 3-pointer and is 40-8 (.833) when he shoots at least 50.0 percent from the field.
- Has 24 career games with multiple 3-pointers & the Aztecs are 20-4 in those games and have won 10 of the last 11.
- Has committed one or fewer turnovers in 97-of-112 (86.6 percent) career games and he has two or fewer turnovers in 108-of-112 career

SDSU CAREER RECORD BOOK

REBO	DUNDS			
Rk	Name	Years	GP	3FG
1.	Michael Cage	81-82-83-84	112	1,317
12.	Noel Mickelsen	54-55-56	79	642
13.	Will Connelly	75-76-77	82	641
14.	Nathan Mensah	19-20-21-22	102	639

ASSISTS (since 1972-73 season)

Rk	Name	Years	GP	3FG
1.	Tony Gwynn	78-79-80-81	107	590
20.	Creon Dorsey	85-86	59	263
	Trey Pulliam	20-21-22	86	247

FIELD GOAL PERCENTAGE

	O O ME I EIL GEILIMOE			
Rk	Name	Years	FG/FGA	FG%
1.	Billy White	08-09-10-11	529/881	60.0
	•			
7.	Michael Cage	81-82-83-84	679/1238	54.8
8.	Nathan Mensah	19-20-21-22	277/511	54.2
9.	Aerick Sanders	01-02-03-04	334/619	54.0
			•	

THREE-POINT FIELD GOAL PERCENTAGE (min. 40 career three-point FG) Name Years 3FG/3FGA 3FG% 87-88-8<u>9 270/589</u> Tony Ross 45.84 Jordan Schakel 18-19-20-21 225/527 42.69 3. Matt Bradley <u>22 52/124</u> 41.94 Malik Pope 15-16-17-18 92/241 38.17 19-20-21-22 93/245 37.96 13. Adam Seiko Malachi Flynn 20 76/204 37.25

FREE THROW PERCENTAGE (min. 40 career free throws)

Rk	Name	Years	FT/FTA	FT%
1.	Jordan Schakel	18-19-20-21	109/126	86.51
14.	Brandon Heath	04-05-06-07	410/524	78.24
15.	Matt Bradley	22	93/119	78.15

BLOCKS (since 1978-79 season)

Rk.	Player	Years	GP	<u>Blks</u>
1.	Skylar Spencer	13-14-15-16	144	303
2.	Leonard Allen	82-83-84-85	116	214
3.	Nathan Mensah	19-20-21-22	102	157

GAMES STARTED (since 1980-81 season)

Rk	Name	Years	GP	<u>GS</u>
1.	Billy White	08-09-10-11	134	124
17.	Xavier Thames	12-13-14	97	91
	Marcello Correa	97-98-99-00-01	112	91
19.	Nathan Mensah	19-20-21-22	102	87

VICTORIES (since 1975-76 season)

Rk	Name	Years	GP	Wins
1.	Skylar Spencer	13-14-15-16	144	109
	, ,			
9.	Jordan Schakel	18-19-20-21	121	90
10.	Adam Seiko	19-20-21-22	112	87
	Jeremy Hemsley	16-17-18-19	134	87

CONFERENCE VICTORIES (since 1975-76 season)

Rk	Name	Years	GP	Wins
1.	Winston Shepard	13-14-15-16	70	55
	Skylar Spencer	13-14-15-16	70	55
3.	Dakari Allen	14-15-16-17	68	51
4.	Adam Seiko	18-19-20-20	64	50
	Matt Mitchell	18-19-20-21	66	50

AZTECS NATIONALLY IN 2021-22 (through games of March 3)

TEAM RANKINGS

Scoring Defense (No. 2)	57.5/g
Field Goal Percentage Defense (No. 4)	379
3-Point Field Goals Percentage Defense (No. 34)	
Blocked Shots per Game (No. 35)	
W/L Percentage (No. 47)	741
Blocks (No. 49)	128
Scoring Margin (No. 56)	+8.3/g
Steals per Game (No. 60)	7.9
Fewest Turnovers (No. 62)	333
Turnover Margin (No. 64)	+2.1/g
Turnovers Forced (No. 67)	14.4/g
3-Point Field Goal Percentage (No. 83)	356
Steals (No. 97)	212

PLAYER RANKINGS

Matt Bradley (Guard)

Points per Game (No. 84)	17.5
Points (No. 130)	473
Field Goal Attempts (No. 147)	365
Field Goals Made (No. 147)	164
Free Throws Made (No. 163)	93
Field Goal Percentage (No. 191)	
Free Throw Attempts (No. 191)	
Free Throw Percentage (No. 206)	
3-Point Field Goals per Game (No. 304)	
Defensive Rebounds per Game (No. 313)	
3-Point Field Goals (No. 338)	

Lamont Butler (Guard)

Steals per Game	(No. 52)	1.9	ļ
Total Steals (No.	186)	42	

Nathan Mensah (Forward)

Blocked Shots per Game (No. 36)	2.1
Blocked Shots (No. 39)	57
Rebounds per Game (No. 148)	7.1
Offensive Rebounds per Game (No. 178)	2.3
Rebounds (No. 183)	
Defensive Rebounds per Game (No. 211)	

Trey Pulliam (Guard)

irey i oliidiii (Oodi'd)	
Assist-to-Turnover Ratio (No. 203)	1.66:1
Assists per Game (No. 245)	3.4
Assists (No. 310)	

BEST HOME RECORDS

Below is a look at the best home records in the nation since the start of the 2009-10 campaign. (through the games of March 3)

Rk.	Team	W	L	Pct.
1.	Kansas	206	12	.945
2.	Gonzaga	192	13	.937
3.	Kentucky	206	17	.924
4.	Belmont	160	15	.914
5.	Duke	193	20	.906
6.	South Dakota State	160	17	.904
7.	San Diego State	184	24	.885
8.	Stephen F. Austin	174	23	.883
9.	Murray State	171	24	.877
10.	Arizona	191	27	.876

STAY CONNECTED

- ► Athletics Website: goaztecs.com
- ► Twitter: @GoAztecs / @Aztec MBB
- ► Facebook: facebook.com/goaztecs
- ► Instagram: @goaztecs
- ► YouTube: youtube.com/goaztecscom

aames

Missed two games (vs. Southern California & Long Beach State) due to a leg injury. It was the first time in his 97-game career that he has
missed consecutive games.

MATT BRADLEY NAMED MOUNTAIN WEST PLAYER OF THE WEEK

SAN DIEGO — San Diego State guard Matt Bradley has been named the Mountain West Player of the Week for the week ending on Jan. 9. The announcement was made from the league office in Colorado Springs, Colo., on Monday morning.

In dismantling the previously unbeaten and 20th-ranked Colorado State Rams, 79-49, Bradley scored a game and season-high 26 points, pulled down seven rebounds and had a pair of steals in 31:47 of court action.

The San Bernardino, Calif., native was 10-of-17 (.588) from the field, including 4-of-6 (.667) from the bonus distance, and 2-of-2 from the line. His 10 field goals and four 3-pointers are season-bests, and his two steals matched his season best. His 26 points were just three off his career high. Bradley scored in double figures for the seventh straight game and the 11th time this season.

The senior guard's first two points came on a pair of free throws just over two minutes into the game, but he then missed three of his first four field goal attempts, including a 3-pointer. He made his second bucket, a layup with 6:34 to play before intermission to give SDSU a 24-22 lead, and over his succeeding 22:10 went 8-of-12 (.667) from the floor, including 4-of-5 (.800) from distance.

With less than two minutes to play in the first half, his jumper in the lane put San Diego State up 32-30, a lead that the Aztecs would

He missed his first field goal attempt of the second half, but on the ensuing two possessions, banged home a pair of 3-pointers to extend SDSU's lead to nine, 43-34. He scored twice more, on a pair of jumpers as the route was on.

The 30-point victory is the largest against an opponent ranked in the AP Top 25 in program history. SDSU improved to 7-3 against ranked Mountain West teams and in its last two games held its opponents, both Mountain West teams, to less than 30.0 percent shooting.

This is Bradley's first Mountain West Player of the Week honor, the third conference player of the week distinction of his collegiate career, having won two Pac-12 Player of the Week awards while he was at California, and the second for an Aztec in as many weeks.

KESHAD JOHNSON NAMED MOUNTAIN WEST PLAYER OF THE WEEK

SAN DIEGO – San Diego State's Keshad Johnson has been named the Mountain West Conference's Player of the Week for the week ending on Jan. 2. The announcement was made from the league office in Colorado Springs, Colo., on Monday morning.

In winning its conference opener on Saturday, 62-55 over UNLV at Thomas & Mack Center in Las Vegas, he scored 10 points, grabbed 11 rebounds and had a block to help improve the Aztecs record to 9-3 on the year and 1-0 in league games.

Johnson's 11 boards led the team and are a season high, and his three offensive rebounds matches his season best. The three offensive boards, all pulled down in the first half, were turned into seven of the Aztecs 16 second chance points in the game.

Four of those 16 points were scored by the Oakland, Calif., native himself. His first two offensive rebounds led to both the Aztecs first bucket of the game, a Matt Bradley 3-pointer, and a Johnson putback with 1:01 to play in the first half to push SDSU's advantage to six points, 35-29.

The first of Johnson's 10 points came on a pair of free throws w/ 5:14 left in the first half and tied the game at 25-25. From there San Diego State trailed just once more in the game. In the contest, he shot .500 from the floor (4-of-8), knocked down 2-of-3 from the line, and committed just one turnover in 30 minutes of game action.

Johnson predominantly covered UNLV's Bryce Hamilton when he was on the floor and held the 44.0 percent shooter to just 31.5 percent and more than three points below his season average of 18.6 points per outing. For the game, the Aztecs limited the Runnin' Rebels to just 29.7 percent shooting, a season-low for UNLV which came into the game hitting 42.6 percent from the floor.

This is the first Mountain West weekly award of the season for an Aztec this season, and the first of Johnson's career.

BRADLEY INCLUDED ON WOODEN, NAISMITH & JERRY WEST AWARD WATCH LISTS

Senior Matt Bradley has been included on three of the most prestigious watch lists in college basketball.

On Monday it was revealed that he is one of 50 players to be included on the Naismith National Player of the Year watch list.

On Tuesday he was named one of the early favorites to earn the 2022 John R. Wooden Award Men's Player of the Year and is the first Aztecs to garner the honors recognition since Malachi Flynn appeared on the national ballot in 2020.

In 2020-21, his third and final season competing for California, Bradley was 1-of-5 players in Division I to average 18.0 point per game, while shooting at least 45.5 percent from the floor, 36.4 percent from distance, a minimum of 82.1 percent from the line, and grab 4.6 rebounds per game. Except for his rebounding average, those other statistics would have all ranked the top-5 in the Mountain West last year. In addition, the San Bernardino, Calif., native, was one of 23 players in a Power-5 conference to shoot at least 45.5 percent overall and 36.4 percent from the bonus distance in 2020-21 and would have been the only player in the Mountain West to compile those stats last season.

A 2020-21 second-team All-Pac12 performer, he scored in double figures in 21 of the 22 games in which he appeared, finishing with 15+ points 15 times, and 20+ points 11 times, including a career-high 29 points vs. Colorado (2/13). His 11 20+ point games ranked No. 2 in the Pac-12 in 2020-21.

Over a three-year, 85 game career with the Bears, he scored 1,292 points and left California as the program's No. 21 career scorer. The 2021-22 Mountain West Preseason Newcomer of the Year is one of 12 players nationally to score at least 1,290 points in the last three seasons. Bradley is the only player in the Mountain West conference to be included on the watch list.

Just under two weeks ago, Bradley was included on the Naismith Memorial Basketball Hall of Fame's initial watch list for the Jerry West Shooting Guard of the Year Award, the most prestigious individual honor a collegiate shooting guard can earn.

AZTECS INK TWO 4-STAR PROSPECTS

SAN DIEGO — One of the most exciting days of the year is National Signing Day and fans of San Diego State men's basketball have a lot to be excited about. The Aztecs have inked a pair of 4-start recruits in Elijah Saunders and Miles Byrd. Head men's basketball coach Brian Dutcher made the announcement on Wednesday afternoon.

Saunders is a 6-8, 220-pound forward who will graduate from Sunnyslope High School in Phoenix, Ariz., this year. He is a 4-star recruit, nationally ranked No. 115 at his position and No. 23 at power forward and No. 8 in Arizona according to 247Sports, who has a big body and is equally comfortable down on the block as well as beyond the 3-point line. Saunders can run the floor, has a quick release, and scores with his back to the basket as well as off the bounce. He has shown the ability to attack closeouts, handle the ball, & finish thru contact.

As a junior, the No. 145 ranked recruit in the nation, according to Rivals, averaged 15.7 points, 6.5 rebounds, and 2.0 assists in 22 games according to Maxpreps. Sunnyslope finished the season on an 11-game winning streak and were 21-1 overall on its way to the 2021 Arizona Interscholastic Association (AIA) Conference 6A Boys Basketball State Championship and were ranked No. 4 in the state. Saunders was named to The Arizona Republic All-Arizona team.

In 2019-20, Saunders sophomore season, Sunnyslope was 23-6, including 9-3 in 5A League action. The team finished the year ranked No. 11 in the state. In his freshman year, Saunders played at Rancho Solano Prep in Scottsdale, Ariz., and averaged 5.8 points and 3.6 rebounds. Saunders chose San Diego State over 24 other offers, including Miami, Notre Dame, South Carolina, St. John's and Virginia, as well as Mountain West programs UNLV, New Mexico, Nevada, Fresno State and San Jose State.

Byrd is a 6-7, 185-pound shooting guard who will graduate this year from Lincoln High School in Stockton, Calif. A four-star prospect, according to 247 Sports, Byrd is nationally rated as the No. 162 recruit, the No. 20 shooting guard and No. 15 in California. The lefty is the prototypical Aztec shooting guard.

He averaged a team-leading 19.0 points, 3.5 steals and 2.2 blocks in an eight-game COVID-19 shortened 2020-21 season. His 5.7 rebounds and 3.5 assists ranked second on the squad.

In a 28-game sophomore campaign his numbers were 12.3 points, 6.4 rebounds, 2.8 assists, 2.4 steals per game. Per 32 minutes played, he averaged 17.8 points, 9.3 rebounds, 4.0 assists, and 3.2 steals. Lincoln posted a 25-4 overall record, including 10-2 in Tri-City Athletic League play and competed in the CIF-Sac Joaquin Section 2020 Division I Boys Basketball Championship. Combined he shot better than 40 percent from the floor over the last two seasons.

His father, Calvin Byrd, is a former college basketball player and coach, most recently working at The University of the Pacific in Stockton.

Byrd chose the Aztecs over ten other programs, including Washington, California, Stanford, Villanova, Saint Mary's, and Minnesota, as well as Mountain West programs Colorado State, New Mexico, and San Jose State.

AZTECS PREDICTED TO FINISH SECOND IN PRESEASON MEDIA POLL

- San Diego State has won a Mountain West-record 14 titles in men's basketball (eight regular season & six tournament), six more than any
 other Mountain West program, and despite that winning both the regular season and tournament crowns last season, has been predicted
 to finish in second by a poll of the media that regularly cover the conference.
- SDSU has been predicted to finish either first or second in the Mountain West media's preseason poll in each of the last eight years. It is also
 the 13th time in the last 17 years that San Diego State has been picked first or second in the Mountain West's preseason poll. The Aztecs
 have garnered at least one first-place vote in the preseason poll in seven of the last eight years.
- Complete Mountain West media preseason predicted order of finish is located in the column on page 6.

WHAT HAPPENS IN LAS VEGAS...IS USUALLY GOOD FOR SAN DIEGO STATE

- With its 62-55 win at UNLV (1/1), San Diego State has a 39-37 lead in the all-time series with the Runnin' Rebels. At one time, the Aztecs
 trailed 26-6 in the series, but is 33-11 in the last 44 meetings between the teams.
- Since the start of the 2008-09 campaign, San Diego State has 36 victories at Thomas & Mack Center. That is the most victories by any school in the nation in any venue in which they have not played a home game during that span. In second place is Villanova in Madison Square Garden with 31 victories.
- San Diego State is 12-1 in its last 13 games at UNLV (games played at Thomas & Mack Center).
- San Diego State is 18-2 in the last 20 games played between the Aztecs and Rebels.
- Brian Dutcher has been on the sidelines for 35 of San Diego State's 39 victories in the series. While Dutcher has been on the Aztec sidelines
 for the 35 series wins, the victories have come against 10 different UNLV head coaches (Bill Bayno, Max Good, Charlie Spoonhour, Jay
 Spoonhour, Lon Kruger, Dave Rice, Todd Simon, Marvin Menzies, T.J. Otzelberger and Kevin Kruger).

MOUNTAIN WEST OPENERS

Facing its 2021-22 Mountain West Conference opener in Las Vegas two Saturdays ago, here is some San Diego State Mountain West opener info:

- In its 23 openers to Mountain West play, the Aztecs have a 15-8 record.
- San Diego State is 8-3 when its league opener is on the road.
- San Diego State head coach Brian Dutcher is 2-3 in league openers, with four of those five games being played on the road.
- San Diego State and UNLV have played twice in a league opener, in 2011-12 in Viejas Arena and this season at the Thomas & Mack Center with both games resulting in an Aztecs victory.

MOUNTAIN WEST HOME OPENERS

With its 2021-22 Mountain West Conference home opening win on Saturday, here is some San Diego State Mountain West home opener info:

- In its 23 home openers to Mountain West play, the Aztecs have a 17-6 record.
- San Diego State is 12-1 in its first Mountain West home game when that game is not its first league game in a season.
- San Diego State head coach Brian Dutcher is 4-1 in league home openers, with his only loss being a 67-70 defeat to Colorado State on Inn. 2, 2021
- San Diego State and Colorado State have played five times in the Aztecs league home opener and SDSU is 4-1 in those games, 81-69 on
 Jan. 19, 2002, 83-75 on Jan. 4, 2006, 79-72 in overtime on Jan. 12, 2013, 67-70 on Jan. 2, 2021 and Saturday's 79-49 destruction of
 No. 20 Colorado State.

AZTECS IN THE ASSOCIATION IN 2021-22

Kawhi Leonard - Los Angeles Clippers

2011 NBA Draft - San Antonio Spurs (Round 1, Pick 15)

Games	Pts	Reb.	Ast.	FG%	3FG%	FT%	eFG%
576	19.2	6.4	2.9	49.3	38.4	85.8	54.7

NBA Champion - 2014, '19 NBA Finals MVP - 2014, '19

All-NBA First Team - 2016, '17, '21 All-NBA Second Team - 2019, '20

NBA Defensive Player of the Year - 2015, '16 NBA All-Defensive First Team - 2015, '16, '17 NBA All-Defensive Second Team - 2014, '19, '20, '21

NBA All-Star - 2016, '17, '19, '20, '21

NBA All-Star MVP - 2020 NBA Finalist - 2013, '14, '19 NBA All-Rookie First Team - 2012

<u> Jalen McDaniels - Charolotte Hornets</u>

2019 NBA Draft - Charlotte Hornets (Round 2, Pick 52)

Games	Pts	Reb.	Ast.	FG%	3FG%	FT%	eFG%
102	6.8	3.6	1.1	47.7	35.3	70.9	54.6

Malachi Flynn - Toronto Raptors

2020 NBA Draft - Totonto Raptors (Round 1, Pick 29)

Games	Pts	Reb.	Ast.	FG%	3FG%	FT%	eFG%
86	5.9	2.0	2.2	38.1	31.8	76.0	46.0

<u>Jordan Schakel - Washington Wizards</u>

2021 NBA Draft - Washington Wizards (Free Agent Signing)

Games	Pts	Reb.	Ast.	FG%	3FG%	FT%	eFG%
2	0.0	1.5	0.0	0.00	0.00	-	0.00

BEST ROAD & NEUTRAL RECORDS

Below is a look at the best road & neutral records in the nation since the start of the 2009-10 campaign. (through the games of March 3)

Rk.	Team	W	L	Pct.
_1.	Gonzaga	198	49	.802
2.	Duke	170	71	.705
3.	Kansas	171	72	.704
4.	Villanova	169	79	.681
5.	Wichita State	149	75	.665
6.	Kentucky	157	82	.657
_7.	Belmont	161	89	.644
8.	San Diego State	145	83	.636
9.	Saint Mary's	129	74	.635
10.	Virginia	135	79	.631

300 WINS IN VIEJAS

With its win against UNLV on Monday, San Diego State won its 300th game in Viejas Arena. Since Viejas Arena opened on Nov. 17, 1997, San Diego State is 300-88 (.773) on its home floor.

First Game	Nov. 17, 1997 vs. Brigham Young Brigham Young 73, San Diego State 59
First Win	Nov. 26, 1997 vs. Southwest Texas San Diego State 79, Southwest Texas 57
100th Victory	Dec. 17, 2007 vs. Navy San Diego State 86, Navy 76
200th Victory	Dec. 14, 2014 vs. San Diego San Diego State 57, San Diego 48
300th Victory	Jan. 24, 2022 vs. UNLV San Diego State 80, UNLV 55

021-22 SAN DIEGO STATE ALPHABETICAL ROSTER

Most R	Recent Division I Se	ason								
No.	Name	Pos.	Ht.	Wt.	Yr.	Exp.	PPG	RPG	APG	Hometown (High School/Previous School)
14	Cade Alger	F	6-9	190	So.	SQ	1.6	0.3	0.0	Ripon, Calif. (Ripon Christian High/Seattle University)
33	Aguek Arop	F	6-6	220	Sr.	3L	4.2	2.3	0.7	Omaha, Neb. (Omaha South High)
20	Chad Baker-Mazara	^ G	6-7	190	So.	TR	9.5	2.9	1.1	Santo Domingo, Dominican Republic (SPIRE Academy (Ohio)/Duquesne)
21	Jared Barnett	G	6-1	145	Jr.	SQ	0.5	0.3	0.5	Los Angeles, Calif. (Westchester High)
3	Matt Bradley^	G	6-4	220	Sr.	TR	18.0	4.6	1.7	San Bernardino, Calif. (Wasatch (Utah) Academy/California)
42	Triston Broughton	G	6-4	190	So.	SQ	0.0	0.0	0.0	Ladera Ranch, Calif. (Tesoro High)
24	Tyler Broughton	G	6-4	190	So.	SQ	0.0	0.0	0.3	Ladera Ranch, Calif. (Tesoro High)
5	Lamont Butler	G	6-0	200	So.	1L	4.3	1.7	1.5	Moreno Valley, Calif. (Riverside Poly High)
22	Tahirou Diabate^	F	6-9	225	*Sr.	TR	9.6	5.1	0.4	Bamako, Mali (Teikyo Nagaoka High (Niigate, Japan)/Portland)
10	Keith Dinwiddie Jr.	G	6-0	185	So.	SQ	5.1	0.3	0.4	Los Angeles, Calif. (Fairfax Senior High)
11_	Demarshay Johnson	Jr. G	6-10	210	Fr.	HS				Richmond, Calif. (Salesian College Prep)
0	Keshad Johnson	F	6-7	210	Jr.	2L	4.0	2.8	0.5	Oakland, Calif. (San Leandro High)
13	Jaedon LeDee^+	F	6-9	240	Sr.	TR	5.8	3.9	0.3	Houston, Texas (The Kindaid School/TCU)
31	Nathan Mensah	F	6-10	230	Sr.	3L	8.1	5.9	0.5	Labadi, Accra, Ghana (Findlay Prep (Nev.))
4	Trey Pulliam	G	6-3	180	*Sr.	2L	7.3	2.4	2.7	Bryan, Texas (Consolidated High/Navarro College)
2	Adam Seiko	G	6-3	210	Sr.	3L	4.2	1.3	0.8	Boston, Mass. (Sierra Canyon High (Calif.))
23	Joshua Tomaić	F	6-9	230	*Sr.	1L	4.6	3.3	0.6	Lanzarote, Spain (Canarias Academy/University of Maryland)

^{^ -} Stats from the final full season at his previous Division I institution. * - utilizing the extra year of eligibility offered by the NCAA due to COVID-19. + - Will sit out the 2021-22 season due to NCAA transfer rules

2021-22 SAN DIEGO STATE NUMERICAL ROSTER

Most R	Recent Division I Se	eason								
No.	Name	Pos.	Ht.	Wt.	Yr.	Exp.	PPG	RPG	APG	Hometown (High School/Previous School)
0	Keshad Johnson	F	6-7	210	Jr.	2L	4.0	2.8	0.5	Oakland, Calif. (San Leandro High)
2	Adam Seiko	G	6-3	210	Sr.	3L	4.2	1.3	0.8	Boston, Mass. (Sierra Canyon High (Calif.))
3	Matt Bradley^	G	6-4	220	Sr.	TR	18.0	4.6	1.7	San Bernardino, Calif. (Wasatch (Utah) Academy/California)
4	Trey Pulliam	G	6-3	180	*Sr.	2L	7.3	2.4	2.7	Byron, Texas (Consolidated High/Navarro College)
5	Lamont Butler	G	6-0	200	So.	1L	4.3	1.7	1.5	Moreno Valley, Calif. (Riverside Poly High)
10	Keith Dinwiddie	G	6-0	185	So.	SQ	5.1	0.3	0.4	Los Angeles, Calif. (Fairfax Senior High)
11_	Demarshay Johnson	Jr. G	6-10	210	Fr.	HS				Richmond, Calif. (Salesian College Prep)
13	Jaedon LeDee^+	F	6-9	240	Sr.	TR	5.8	3.9	0.3	Houston, Texas (The Kindaid School/TCU)
14	Cade Alger	F	6-9	190	So.	SQ	1.6	0.3	0.0	Ripon, Calif. (Ripon Christian High/Seattle University)
20	Chad Baker-Mazar	a^ G	6-7	190	So.	TR	9.5	2.9	1.1	Santo Domingo, Dominican Republic (SPIRE Academy (Ohio)/Duquesne)
21	Jared Barnett	G	6-1	145	Jr.	SQ	0.5	0.3	0.5	Los Angeles, Calif. (Westchester High)
22	Tahirou Diabate^	F	6-9	225	*Sr.	TR	9.6	5.1	0.4	Bamako, Mali (Teikyo Nagaoka High (Niigate, Japan)/Portland)
23	Joshua Tomaić	F	6-9	230	*Sr.	1L	4.6	3.3	0.6	Lanzarote, Spain (Canarias Academy/University of Maryland)
24	Tyler Broughton	G	6-4	190	So.	SQ	0.0	0.0	0.3	Ladera Ranch, Calif. (Tesoro High)
31	Nathan Mensah	F	6-10	230	Sr.	3L	8.1	5.9	0.5	Labadi, Accra, Ghana (Findlay Prep (Nev.))
33	Aguek Arop	F	6-6	220	Sr.	3L	4.2	2.3	0.7	Omaha, Neb. (Omaha South High)
42	Triston Broughton	G	6-4	190	So.	SQ	0.0	0.0	0.0	Ladera Ranch, Calif. (Tesoro High)

^{^ -} Stats from the final full season at his previous Division I institution. * - utilizing the extra year of eligibility offered by the NCAA due to COVID-19. + - Will sit out the 2021-22 season due to NCAA transfer rules

Brian Dutcher (Minnesota, 1982), Fifth Season (23rd Season Overall at SDSU) Head Coach: **Assistant Coaches:**

David Velasquez (San Diego State, 2007), Ninth Season (20th Season Overall at SDSU)

Chris Acker (Chaminade, 2004), Third Season (Third Season Overall at SDSU) JayDee Luster (Wyoming, 2011) First Season (First Season Overall at SDSU) Mark Fisher (Michigan, 2001), Ninth Season (20th Season Overall at SDSU) Matt Soria (San Diego State, 2002), 15th Season (22nd Season Overall at SDSU)

Director of Player Development: JD Pollock (Kennesaw State, 2009), Fifth Season (Fifth Season Overall at SDSU) Michael Sohikish (San Diego State, 2019) Second Season (Sixth Season Overall at SDSU) **Graduate Assistant:**

PRONOUNCIATIONS


Assistant to the Head Coach:

Assistant A.D. - Director of Operations:

Keshad Johnson Nathan **Mensah** Cade Alger Triston & Tyler Broughton Adam **Seiko** AL-jer (like Alger Hiss) BROUGHT-in KEY-shawd MENSE-ah SAY-coe Tahirou Diabate **Trey Pulliam Aguek Arop** Jaedon LeDee Joshua Tomaić uh-GWUK uh-ROPE Tah-HERO DEE-uh-BOT-aye JAY-den tray pull-EE-um toe-MY-itch

SDSU BROADCAST ROSTER

Nevada vs. San Diego State | Lawlor Events Center | Reno, Nev. | March 5, 2022



Keshad Johnson

Forward 6-7. 210. Junior - 2L Oakland, Calif. San Leandro High

PPG: **7.7** RPG: **4.7** APG: **1.0** FG%: 56.0 3FG: 18.5 FT%: 66.7



Adam Seiko

Guard 6-3. 210. Senior - 3L Boston, Mass. Sierra Canyon High (Calif.)

PPG: 5.1 RPG: 1.9 APG: 0.8 FG%: 41.8 3FG%: 42.1 FT%: 66.7



3 Matt Bradlev

Guard 6-4, 220, Senior - TR San Bernardino, Calif. Wasatch Academy/California

PPG: 17.5 RPG: 5.2 APG: 2.7 FG%: 44.9 3FG%: 41.9 FT%: 78.2



Trey Pulliam

Guard 6-3, 180, Senior - 2L Bryan, Texas Consolidated High/Navarro College PPG: **8.3** RPG: **2.6** APG: **3.4** FG%: **38.2** 3FG%: **34.6** FT%: **71.4**



5 **Lamont Butler**

Guard 6-2, 200, Sophomore - 1L Moreno Valley, Calif. Riverside Poly High

PPG: 7.0 RPG: 2.1 APG: 2.1 FG%: **36.6** 3FG%: **30.4** FT%: **75.8**



10 Keith Dinwiddie Jr.

Guard 6-0, 185, Sophomore - SQ Los Angeles, Calif. Fairfax Senior High

PPG: 2.8 RPG: 0.9 APG: 0.4 FG%: 28.6 3FG%: 27.0 FT%: 75.0



#11 Demarshay Johnson Jr.

6-9, 210, Freshman - HS Richmond, Calif. Salesian College Prep

- RPG: - APG: - 3FG%: FG%: - FT%:



14 Cade Alaer

Forward 6-9, 190, Sophomore - SQ Ripon, Calif. Ripon Christian High/Seattle U

PPG: **0.6** RPG: **0.3** APG: **0.0** FG%: **25.0** 3FG%: **00.0** FT%:



20 Chad Baker-Mazara

6-7, 190, Sophomore - TR Santo Domingo, Dominican Republic SPIRE Academy/Duquesne

PPG: **6.2** RPG: **1.9** APG: **0.6** FG%: 41.9 3FG%: 39.2 FT%: 88.9



21 Jared Barnett

Guard 6-1, 165, Junior - SQ Los Angeles, Calif. Westchester High

PPG: 0.5 RPG: 0.3 APG: 0.1 FG%: **50.0** 3FG%: - FT%:



22 Tahirou Diabate

Forward 6-9, 225, Senior - TR Bamako, Mali Teikyo Nagaoka High/Portland

PPG: 2.3 RPG: 2.4 APG: 0.1 FG%: 38.3 3FG%: 0.0 FT%: 50.0



23 Joshua Tomaić

Forward 6-9, 230, Senior - 1L Lanzarote, Canary Islands, Spain Canarias Academy/Maryland

PPG: 3.0 RPG: 2.0 APG: 0.4 FG%: 48.3 3FG%: 34.8 FT%: 70.0



#31 Nathan Mensah

Forward 6-10, 230, Senior - 3L Labadi, Accra, Ghana Findley Prep (Nev.)

PPG: 7.4 RPG: 7.1 APG: 0.6 FG%: **48.2** 3FG%: **25.0** FT%: **55.1**



33 Aguek Arop

Forward 6-6, 220, Senior - 3L Omaha, Neb. Omaha South High

PPG: **3.2** RPG: **3.4** APG: **0.5** FG%: 45.8 3FG%: 28.6 FT%: 45.8



Head Coach

Brian Dutcher

5th season (116-38, 64-22 MW) USA Today National Coach of the Year 2x NABC Divison I District 17 Coach of the Year IISRWA District IX Couch of the Year 2x MW Coach of the Year Naismith Coach of the Year Finalist



Assistant Coach

Dave Velasquez

9th season (221-76, 120-39 MW) Defensive emphasis

20th season overall at SDSU

In 2002-03 was a student manager, then head manager, walk-on, scholarship athlete, director of player development and



Assistant Coach

Chris Acker

3rd season (73-14, 43-8 MW) Offensive emphasis

7th season as a Division 1 AC In 6 seasons as HC at Citrus College (92-9), and led Citrus to a California state title in



Assistant Coach

JayDee Luster 1st season (20-7, 12-4 MW)

Recruiting emphasis 6th season as a Division I AC



BRIAN DUTCHER

Head Coach
Fifth Season ● 23rd Season Overall at SDSU ● Minnesota, 1982

Brian Dutcher enters his fifth season as San Diego State head coach after four years in which he led the Aztecs to four Mountain West title games, its conference-record 11th, 12th, 13th and 14th Mountain West crowns and two NCAA tournament bids. He is the only coach in the 100-year history of San Diego State men's basketball to win at least 20 games in each of his first four seasons at the helm of the program.

In the COVID-affected season of 2020-21, the Aztecs were once again the cream of the Mountain West crop posting a 23-5 record, including a 14-3 mark in league play. San Diego State won the league's regular season and tournament crowns to earn an automatic bid to the NCAA tournament, where it was a 6-seed. For the second straight year, Dutcher was named Coach of the Year of both the Mountain West and NABC Division I District 17.

The Aztecs opened the season with a win over No. 22 UCLA and just over two weeks later won at No. 23 Arizona State. The team reached the Mountain West title game for the fourth straight season and earned a measure of revenge in the championship game, defeating Utah State, 68-57, the team that had knocked them off in the previous two league title games.

In 2019-20 his squad ripped off a program-record 26 straight wins to open the season and peaked, for eight weeks, at a No. 4 ranking in both the Associated Press and USA Today Coaches top-25 polls, before finishing the regular season at No. 6. The Aztecs went 30-2 on the year, including 17-1 in Mountain West play and Dutcher earned USA Today National Coach of the Year, Mountain West Coach of the Year (in both the coaches and media polls), National Association of Basketball Coaches (NABC) Division I District 17 Coach of the Year and United States Basketball Writers Association (USBWA) District IX Coach of the Year. In addition, he was one of five finalists for the 2020 Werner Ladder Naismith Men's College Coach of the Year Award.

In program history, his team's 30 wins in 2019-20 are the third most in a season and its two defeats are the fewest. SDSU's 17 wins in conference play are the most in program history, and its one loss is the fewest in the Aztecs' Division I era and equals the fewest since 1926-27, when it moved from junior college competition to the National Association of Intercollegiate Athletics (NAIA). San Diego State opened the 2019-20 league slate with a 15-game winning streak which set a new Mountain West record.

Led by junior guard and consensus All-American Malachi Flynn, the team won the Continental Tires Las Vegas Invitational with a blow out victory over Creighton and a 16-point comeback win against lowa in the championship game. A month later, the Aztecs handed Utah a 28-point drubbing in the Basketball Hall of Fame Classic three days after the Utes defeated then No. 6 Kentucky.

In addition to Flynn, forwards Matt Mitchell and Yanni Wetzell and guard KJ Feagin, were recognized by the MW in its postseason awards as well as numerous national outlets.

With the expected return for the postseason of forward Nathan Mensah, who had been sidelined for the final 19 games of the year, San Diego State was poised for a deep run in the NCAA Tournament. The Aztecs were projected to be either a No. 1 or No. 2 seed and some felt were a Final Four team, but the coronavirus pandemic put an end to the postseason and fans were left to wonder what could have been.

In 2017-18, his inaugural season as Aztecs head coach, Dutcher was the only Division I head coach to guide his team to the NCAA Tournament after going 22-10 in the regular season, including winning the 2018 Mountain West Tournament championship.

Dutcher, who took the helm of the program following Steve Fisher's retirement announcement on April 11, 2017, was on The Mesa for all 18 of Fisher's seasons. He held the title of associate head coach/head coach in waiting for the six years prior to his ascension to the top job and is the 15th head coach in the program's history.

Over the course of his 21 years at San Diego State, Dutcher has helped the Aztecs reach the postseason 14 times, including nine trips to the NCAA tournament, win a conference-best 12 Mountain West titles and record 15 seasons of at least 20 victories

Since 2008-09, Dutcher and SDSU twice advanced to the NCAA Sweet 16 (2011, 2014) and NIT semifinal round (2009, 2016), won at least 25 games eight times and captured nine MW championships (six regular season, three tournament).

Dutcher arrived at San Diego State shortly after Fisher was hired on March 26, 1999. In his first year in "America's Finest City," the Aztecs won only five games, but improved upon their win total from the season before. After that, San Diego State posted a 14-14 record in 2000-01, before winning the 2002 MW Championship, earning an NCAA tournament bid, and finishing with a 21-12 record. The 2002-03 campaign saw SDSU receive an NIT invitation, which culminated in the program's first Division I postseason victory.

After helping attract the program's first McDonald's All-American to the 2002-03 squad, Dutcher assisted in securing the signatures of future starters and all-league performers Brandon Heath and Marcus Slaughter. The duo started their first two seasons on The Mesa, leading to the 2005-06 campaign that produced the school's first MW regular-season and tournament title sweep.

The Aztecs advanced to the NCAA tournament and ultimately won a then-school-record 24 games. That appearance led to a string of 10 consecutive postseason berths.

From the 2006-07 campaign through 2008-09, San Diego State registered 20 or more wins and went to three straight NITs. In 2009, the Aztecs advanced to the NIT semifinals and broke the previous school record with 26 victories. That run to the 2009 NIT semifinals was a springboard to the most successful run in SDSU basketball history. Led by future NBA first-round draft pick and two-time NBA champion Kawhi Leonard, the 2009-10 Aztecs won the MW Championship, advanced to the NCAA tournament and fell four points shy of moving on to the second round before finishing with a 25-9 record.

The NCAA experience from the 2009-10 squad proved fruitful in 2010-11, when it returned all five starters, including Leonard, and freshman Jamaal Franklin, who would turn out to be a future MW Player of the Year and NBA draft selection. With Dutcher on staff, SDSU won its first 20 games of the year, shared the MW regular-season title,

and captured the MW tournament crown. The Aztecs moved on to the NCAA tournament as a No. 2 seed and won the program's first Division I NCAA tournament game. San Diego State, which was ranked as high as No. 4 and received first-place votes at one point in the season, advanced to the Sweet 16 and fell to the eventual national champion, finishing with a school-record 34 wins, a mark that still stands today. The Aztecs' also found themselves in the final top-25 polls, ranking sixth in the AP and 11th in the USA Today Coaches Poll. Five months after SDSU's record-setting 2010-11 campaian. the University elevated Dutcher to associate head coach/head coach in waiting.

In his first season with his new title, Dutcher and the Aztecs advanced to the 2012 NCAA fournament as an at-large team and recorded 26 wins. The next season, San Diego State was again an at-large selection to the NCAA tournament, moved on to the round of 32 for the second time in three years and finished with 23 victories.

Another NCAA Sweet 16 run was in the cards in Dutcher's third season as the head coach in waiting. The Aztecs opened the campaign by winning 21 of their first 22 games, including 20 in a row at one point, and were led by seniors Xavier Thames, who would become an NBA draft pick, and Josh Davis. SDSU won the program's second outright Mountain West regular-season title and later swept through two games in Spokane, Washington, to secure its second Sweet 16 appearance in four seasons. San Diego State compiled 31 wins and finished the season ranked 13th in the AP and 12th in the Coaches after rising to as high as fifth nationally in both polls.

The 2014-15 campaign saw the Aztecs spend their fifth straight season in the top 25. In the process of winning 27 games, San Diego State grabbed its second straight MW regular-season crown and earned an at-large invitation to the NCAA tournament where they defeated St. John's in the round of 64. One season later, the Aztecs found themselves in the NIT after winning the MW by three games with a 16-2 record. Nevertheless, San Diego State won three games and qualified for the NIT national semifinals, eventually logging 28 victories.

SDSU completed the 2016-17 slate with a 19-14 record despite experiencing a rash of injuries. The 2016 Hawaiian Airlines Diamond Head Classic champions entered 2017-18 as one of 12 teams to have won at least 19 games in 12 consecutive seasons, which was a sign of things to come in Dutcher's first year.

Dutcher's first roster as head coach featured a pair of seniors that had won multiple Mountain West titles and owned NCAA tournament experience in Trey Kell and Malik Pope.

Prior to coming to SDSU, Dutcher spent 10 seasons on Steve Fisher's bench at Michigan, where the program reached the postseason each year and participated in the NCAA Tournament eight times, including three trips to the Final Four and the championship game including a national championship in 1989.

Brian Dutcher Year-By-Year (Division I Only)

32-Season Career Totals

		Ove	rall	Conte	erence	
Year	School (Position)	W-L	Pct.	W-L	Pct.	Postseason/Championships
10 Seasor	ns at Michigan (AC)	233-98	.704	111-67	.624	8 NCAAs, 10 Postseason Appearances, NCAA Champion (1989), NCAA Runner Un (1992-93)

						SP (,,
		Ove	rall	Confe	rence	
<u>Year</u>	School (Position)		Pct.	W-L	Pct.	Postseason/Championships
1999-00	SDSU (Asst. HC)	5-23	.179	0-14	.000	
2000-01	SDSU (Asst. HC)	14-14	.500	4-10	.286	
2001-02	SDSU (Asst. HC)	21-12	.636	7-7	.500	NCAA 1st round; MW Tournament
2002-03	SDSU (Asst. HC)	16-14	.533	6-8	.429	NIT second round
2003-04	SDSU (Asst. HC)	14-16	.467	5-9	.357	
2004-05	SDSU (Asst. HC)	11-18	.379	4-10	.286	
2005-06	SDSU (Asst. HC)	24-9	.727	13-3	.813	NCAA 1st Round; MW RS, Tournament
2006-07	SDSU (Asst. HC)	22-11	.667	10-6	.625	NIT 2nd Round
2007-08	SDSU (Asst. HC)	20-13	.606	9-7	.563	NIT 1st Round
2008-09	SDSU (Asst. HC)	26-10	.722	11-5	.688	NIT Semifinals
2009-10	SDSU (Asst. HC)	25-9	.735	11-5	.688	NCAA 1st Round; MW Tournament
2010-11	SDSU (Asst. HC)	34-3	.919	14-2	.875	NCAA Sweet 16; MW RS, Tournament
2011-12	SDSU (HCIW)	26-8	.765	10-4	.714	NCAA 2nd Round; MW RS
2012-13	SDSU (HCIW)	23-11	.676	9-7	.563	NCAA 3rd Round
2013-14	SDSU (HCIW)	31-5	.861	16-2	.889	NCAA Sweet 16; MW RS
2014-15	SDSU (HCIW)	27-9	.750	14-4	.778	NCAA 3rd Round; MW Co-RS
2015-16	SDSU (HCIW)	28-10	.737	16-2	.889	NIT Semifinals; MW RS
2016-17	SDSU (HCIW)	19-14	.576	9-9	.500	
2017-18	SDSU (HC)	22-11	.667	11-7	.611	NCAA 1st Round; MW Tournament
2018-19	SDSU (HC)	21-13	.617	11-7	.611	
2019-20	SDSU (HC)	30-2	.966	17-1	.944	MW Regular Season (postseason canceled)
2020-21	SDSU (HC)	23-5	.821	14-3	.824	NCAA 1st Round, MW RS & Tournament
2021-22	SDSU (HC)	20-7	.741	12-4	.750	
4+ Seasons	as HC	116-38	.753	65-22	.747	
22 Season a	t SDSU	503-247	.671	233-136	.631	10 NCAAs, 15 Postseason Appearances
		Ove			rence	_
	_	W-L	Pct.	W-L	Pct.	Postseason

344-203 .629

18 NCAAs, 25 Postseason Appearances

14 vs. Utah State (2/15/22)

14 vs. New Mexico (1/31/22) Career 15 vs. Wyoming (1/30/21)

Rebounds

11 nt IINIV (1/1/22) Season

13 vs. San Jose State (2/8/21) Career

Assists

4 vs. UC San Diego (12/22/21) Season Career 4 vs. UC San Diego (12/22/21)

Field Goals

6 at Fresno State (2/19/22) Season 6 vs. New Mexico (1/31/22)

6 vs. UC San Diego (12/22/21)

6 at Fresno State (2/19/22) 6 vs. New Mexico (1/31/22)

6 vs. UC San Diego (12/22/21) 6 vs. Wyoming (1/30/21)

Field Goals Attempted

10 at Fresno State (2/19/22) 10 vs. New Mexico (1/31/22) Career 12 vs. Texas Southern (11/5/19)

Three-Point Field Goals

2 at Wyoming (2/28/22) Season 3 vs. UC Irvine (11/27/20)

Three-Point FG Attempted

4 at Fresno State (2/19/22) 7 vs. Texas Southern (11/5/19) Career

Free Throws

6 vs. San Jose State (2/25/22) Season Career 6 vs. San Jose State (2/25/22)

Free Throws Attempted

6 vs. San Jose State (2/25/22) 6 vs. Colorado State (1/8/22) 6 vs. San Jose State (2/25/22) Caree 6 vs. Colorado State (1/8/22)


Steals

3 at Colorado State (2/4/22) Season 3 at Colorado State (2/4/22) 3 vs. Texas Southern (11/5/19)

Blocked Shots

3 vs. UC San Diego (12/22/21) Season 3 vs. UC San Diego (12/22/21) Career

42:06 vs. Fresno State (3/3/22) 42:06 vs. Fresno State (3/3/22)



KESHAD JOHNSON

IITAH STATE

at Fresno State

SAN JOSE STATE

One Turnover or Less

at Wvomina

FORWARD • 6-7 • 210 • JUNIOR - 2L OAKLAND, CALIF. (SAN LEANDRO HIGH)

2021-22 - Mountain West Player of the Week (Jan. 3)

Quick Hits

- In 2020-21, averaged 11.8 pts., 10.7 rebs., 2.0 assists, 1.6 blocks per 40 minutes played.
- Has earned a starting role in his junior campaign.
- A tremendous leaper whose game is played above the rim.
- A four-star prospect (ESPN) and one of the top-25 high school players in the state of California in his senior season.

Season Highlights

- Made the first start of his career vs. UC Riverside (11/9), his 43rd game as an Aztec.
- Grabbed a season-best 6 rebounds at Brigham Young (11/12).
- Enjoyed his best college game with 10 pts (4-of-6 FG), 2 asst, 1 steal & 1 block vs. Arizona State
- Led the team w/7 rebs & recorded career-highs in minutes (25:10), assists (4) and free throws (4) vs. UT Arlington (11/20)
- Against Georgetown (11/25) scored 8 pts & combined w/ his 18 points in the previous two games, it marked the second highest three game scoring stretch of his career. (He scored 29 points in the three games between Jan. 28-to-Feb. 8 in the 2020-21 season).
- Produced season bests w/ two steals and four field goals vs. Long Beach State (11/30).
- Equaled a season-best w/7 boards at Michigan (12/4).
- Played a career-high 30:24 vs. Saint Mary's (12/17).
- Set career-bests in FGs (6), assists (4), FTs (4) & blocks (3) vs. UC San Diego (12/22) as well as scoring a season-high 13 pts.
- Named Mountain West Player of the Week for his 10-point & 11-rebound double double at UNLV (1/1)...it is the first double double of his collegiate career.
- Reached double digit points for the third straight game, 10 pts vs. Colorado St. (1/8).
- Has his second double double in six games with 14 points & 10 rebs vs. New Mexico (1/31) where he set or equaled SHs w/ 14 pts. 6 FG & 10 FGA.
- Played a career-high 30:53 vs. Nevada (2/6) & picked up his second multi-block game of the season.
- Had his fourth double-digit scoring game in his last five with 14 points vs. San Jose State (2/25).

- In his last 7 games, is averaging 10.3 pts on 26-of-37 FG (.703) with 3.7 rebounds & 1.0 assists.
- In seven MW road games in 2021-22 is averaging 7.7 points on 22-of-42 FG (.524) with 5.1 rebounds and 0.9 steals.
- In nine true road contests this year, averages 6.9 points on 25-of-52 FG (.481), with 5.4 rebounds and 0.7 steals.
- In his career, when he has at least 4 rebounds in a game the Aztecs are 25-5, and he averages 7.3 points, 6.0 rebounds and 1.1 assists in those games.
- Leads the team with 29 dunks including a single-game high 4 vs. Long Beach State (11/30).
- Has played in 44 consecutive games, the longest streak of his collegiate career.
- When he grabs multiple offensive boards in a game, including the Aztecs 79-49 win over No. 20 Colorado State (1/8), he averages 6.6 points & 5.8 rebounds and SDSU is 16-5 in those games.
- 27 starts this year are the first of his college career.
- Has reached double figure scoring nine times this year and is in the scoring column in 26 of 27 ** Denotes an active streak appearances overall.
- Recorded the second double double of the season & his career with 14 pts & 10 rebs. vs. New Mexico (1/31).
- In nine MW home games is shooting .604 (29-of-48) & averaging 9.2 points, 5.0 boards & 1.2 assists.
- In 15 home games in 2021-22, he averages 8.5 pts, 4.6 rebs., 1.6 assists, 0.7 steals & 0.7 blocks.

2021-22 GAME-BY-GAME STATISTICS Opponent MP FG 3FG FT O-D-R PF UC RIVERSIDE 2-4 0-1 0-3 2-0-2 at Briaham Youna 1-4 0-1 1-2 2-4-6 ARIZONA STATE 23 4-6 0-2 2-2 1-2-3 UT ARLINGTON 2-4 0-0 4-4 2-5-7 3-4 0-0 2-3 0-4-4 vs. Georgetown vs. Southern California 22 1-3 0-1 1-3 1-2-3 LONG BEACH STATE 4-6 0-0 0-0 0-3-3 12 CAL STATE FULLERTON 1-3 0-1 0-0 0-2-2 vs. Saint Mary's 30 2-3 0-0 2-3 0-2-2 UC SAN DIEGO 6-8 1-2 0-2 SAN DIEGO CHRISTIAN Canceled 4-8 0-1 2-3 3-8-11 at UNLV 30 10 COLORADO STATE 27 3-4 0-0 4-6 2-1-3 at New Mexico BOISE STATE 16 0-6 0-1 0-0 2-3-5 UNLV 1-2 0-0 2-2 1-6-7 at Utah State 3-5 0-1 1-2 0-2-2 NEW MEXICO 0-1 2-3 4-6-10 at Colorado State 20 1-6 0-3 3-5 3-3-6 NEVADA 31 3-6 0-1 1-1 1-4-5 at San Jose State AIR FORCE 4-4 0-0 3-4 0-4-4

19 5-6 0-0 4-4

31 6-10 1-4 0-0

2-3 1-1 0-0 0-3-3

2-2-4

1-4-5

14

13

(KEY-shawd)

ui tryonning	10	Z-7	L-L	0-0	0-0-0						
FRESNO STATE	* 42	3-5	0-0	3-4	1-1-2	0	9	0	2	0	1
at Nevada											
MICCELLANICOLIC	CTATC	CAN	חובכי	n ct	ATE DE	COD	n				
MISCELLANEOUS	51AI5/	SAN	DIEG	n 21	AIE KE	LUK	V				
2021	-22 Seasor					Care					
Category	Games	-	SDSU	W/L		Game			SDS	U W	/L
Double-Figure Scoring	- Cume		3230	9-0		1	1		555		1-0
15-Point Games	()		0-0			1				1-0
											4-0
Double-Figure Rebounding	2	2		2-0			4				4-0
Double-Figure Rebounding		2		2-0			4				4-0
•		<u>? </u>		2-0 1-0			<u>4</u> 1				1-0
Double-Figure Rebounding Led SDSU in Scoring Led SDSU in Rebounding		<u>!</u> 5					1 9				
Led SDSU in Scoring		- 		1-0			1				1-0
Led SDSU in Scoring Led SDSU in Rebounding		- 		1-0 4-1			1 9				1-0 7-2
Led SDSU in Scoring Led SDSU in Rebounding		- 		1-0 4-1			1 9				1-0 7-2

Consecutive Games	Current	Long
Consecutive Games Played	44	44*
Scoring A Point	13	21
Scoring in Double Digits	-	3
One Turnover or Less		27

	Puril 18 1 1 1 1 1 1 1 1 1 1 1 1 1 1 1 1 1 1
•	Best three-game offensive stretch of his career came from Air Force (2/12) to Fresno State (2/19) where he averaged 12.4 points, 4.3 rebounds and 1.3 assists and the Aztecs
	went 3-0 over those games.

INTINCON CAREER CTATICTICS

<u>JUNI</u>	<u> VIOCF</u>	LAREER DI	<u>CJIICIIA</u>	1															
Year	G-GS	MinAvg.	FG-FGA	Pct.	3P-3PA	Pct.	FT-FTA	Pct.	OR	DR	Reb	Avg.	PF-D	AT	TO	BS	ST	Pts	Avg.
19-20	18-0	107-5.9	12-34	.353	4-18	.222	6-16	.375	12	18	30	1.7	12-0	4	8	1	5	34	1.9
20-21	24-0	321-13.4	33-73	.452	7-21	.333	22-40	.550	25	61	86	3.6	26-1	16	12	13	6	95	4.0
21-22	27-27	653-24.2	79-141	.560	5-27	.185	44-66	.667	35	92	127	4.7	37-0	27	32	15	18	207	7.7
TOTAL	69-27	1,081-15.7	124-248	.500	16-66	.242	72-122	.590	72	171	243	3.5	75-1	47	52	29	29	336	4.9

Points

12 vs. Saint Mary's (12/17/21) Season

14 at Air Force (1/22/21) Career

Rebounds

7 at UNLV (1/1/22) Season Career 7 at UNLV (1/1/22)

Assists

3 at UNLV (1/1/22) Season 5 vs. San Jose State (2/8/21) Career 5 at Air Force (1/22/21)

Field Goals

4 vs. Utah State (2/15/22) 4 vs. UC San Diego (12/22/21) 4 vs. Saint Mary's (12/17/21) 4 vs. Cal State Fullerton (12/8/21)

Career 5 at Air Force (1/22/21)

Field Goals Attempted 10 vs. UC San Diego (12/22/21) Career 10 vs. UC San Diego (12/22/21)

Three-Point Field Goals

4 vs. Saint Mary's (12/17/21) 4 vs. Saint Mary's (12/17/21) Career 4 at Air Force (1/22/21) 4 vs. Colorado State (1/2/21)

Three-Point FG Attempted

6 vs. UC San Diego (12/22/21) Season Career 6 vs. UC San Diego (12/22/21) 6 at Air Force (1/22/21) 6 vs. Colorado State (1/2/21)

Free Throws

2 vs. Nevada (2/6/22) 2 at UNLV (1/1/22) 2 vs. UT Arlington (11/20/21) Career 6 vs. Pepperdine (12/6/20)

Free Throws Attempted

4 vs. Nevada (2/6/22) 8 vs. Pepperdine (12/6/20)

Steals

2 vs. Cal State Fullerton (12/8/21) Season 3 vs. Jackson State (11/27/18) Career

Blocked Shots

Season

1 at New Mexico (2/5/19) Career 1 at San Jose State (2/2/19)

Minutes Played

SINGLE SEASON

No. 29 - 27 (2019-20)

Victories

38:06 at UNLV (1/1/22) Season 38:06 at UNLV (1/1/22) Career



2 ● ADAM SEIKO

GUARD • 6-3 • 210 • SENIOR - 3L BOSTON, MASS. (SIERRA CANYON HIGH (CALIF.)) (SAY-coe)

Quick Hits

- One of the team's top on-ball defenders.
- His calling card is "3 and D"... 3-pointers and defense.
- After redshirting in 2017-18, has appeared in 101-of-107 games.
- 92-of-120 career buckets (76.7 percent) have been from distance and 245-of-301 shots (81.4) percent) have come from beyond the three-point line.
- Entering 2021-22 has averaged 1.5:1 assist-to-turnover ratio and 1.48 turnovers per 40 minutes played.
- In 5 games, averaged 13.0 points (.488 FG%, .469 3FG% & 1.000 FT%), 3.4 rebounds, 2.5 assists & 1.2 steals while competing for the Ugandan National Team in AfroBasket 2021.
- His 4-of-4 shooting from beyond the arc vs. Saint Mary's (12/17) marks the ninth time in the Dutcher/Fisher era that an SDSU player has been perfect from three-point range, minimum four attempts, in a game.

Season Highlights

- Grabbed four rebounds in the season opener vs. UC Riverside (11/9).
- Scored his first points (5) of the season at Brigham Young (11/12).
- Made a pair of threes and totaled a season-best 6 points vs. Arizona State (11/18).
- Logged a season-high 32:20 at Michigan (12/4).
- Scored a season-best 11 pts vs. Cal State Fullerton (12/8) & added season-highs in buckets (4), 3-pointers (3), steals (2) and assists (1).
- Scored a season-high 12 points on 4-of-4 shooting from the bonus distance vs. Saint Mary's
- Hit his first three 3-pointers against UC San Diego (12/22) and went on to score in double figures for the third straight game, the longest such streak in his career.
- Played a career-high 38:06 at UNLV (1/1) as the team's point guard, not his normal position.
- Hit multiple 3-pointers at Utah State (1/26), it was the 5th time this season and 20th of his career.
- Scored 7 straight points in under 30 seconds vs. New Mexico (1/31)

As a Junior in 2020-21

- Appeared in 27 games and earned the first start of his career vs. Colorado State (1/2).
- Averaged career-bests of 4.2 points and 2.0 rebounds in 20.1 minutes per game.
- Set career-highs with 14 pts and five assists at Air Force (1/22).
- Hit a career-high 26 3-pointers & had seven games in which he hit multiple threes.

As a Sophomore in 2019-20

- Appeared in 29 games off the bench, including a career-high 23 straight from Nov. 22-to-Feb. 22.
- A team high 71.4 percent of his field goals were from the bonus distance (20-of-28).
- Opened the season with 22 straight games with one turnover of less.

- Scored 13 points off the bench, a 4.3 point average, in the three games (most points off the *- Denotes an active streak bench for SDSU) at the Maui Jim Maui Invitational (MJMI), including going 3-for-5 (.600) from three-point range.

As a Redshirt Freshman in 2018-19

- Made his collegiate debut vs. Arkansas-Pine Bluff on Nov. 6, 2018, scoring two points in 11 minutes.
- Played at least 10 minutes in 22-of-32 games in which he appeared.

As a Freshman (2017-18)

Utilized his redshirt season.

Trending

- Made 10 consecutive 3-pointers over the course of three games (from the Cal State Fullerton game to the UC San Diego contests). In available information, is the only player to reach double digits consecutive made 3-pointers this year and the first to do so since Kyle Guy (Virginia) made 11 in a row in the 2018-19 season.
- Has 24 career games with multiple 3-pointers & the Aztecs are 20-4 in those games and have won 10 of the last 11.
- For his career, he averages 1.5 turnovers per 40 minutes played & has a 1.39:1 assist-to-turnover ratio.
- His 4-of-4 shooting from beyond the arc vs. Saint Mary's (12/17) marks the ninth time in the Dutcher/Fisher era that an SDSU player has been perfect from three-point range, minimum four attempts, in a game.
- San Diego State is 44-12 (.786) in games in which Seiko has at least one 3-pointer and is 40-8 (.833) when he shoots at least 50.0 percent from the field.

SEIKO CAREER STATISTICS

IN THE SDSU RECORD BOOK

	- 4/1/1/																		
Year	G-GS	MinAvg.	FG-FGA	Pct.	3P-3PA	Pct.	FT-FTA	Pct.	OR	DR	Reb	Avg.	PF-D	AT	TO	BS	ST	Pts	Avg.
18-19	32-0	389-12.2	17-40	.425	14-33	.424	21-28	.750	3	28	31	1.0	27-0	20	19	1	9	69	2.2
19-20	29-0	359-12.4	28-65	.431	20-54	.370	7-9	.778	4	26	30	1.0	27-0	16	10	0	10	83	2.9
20-21	27-7	542-20.1	34-98	.347	27-82	.329	18-23	.783	6	48	54	2.0	39-0	37	19	0	15	113	4.2
21-22	24-7	566-23.6	41-98	.418	32-76	.421	8-12	.667	4	42	46	1.9	23-0	20	19	0	12	122	5.1
TOTAL	112-14	1,856-16.6	120-301	.399	93-245	.380	54-72	.750	17	144	161	1.4	116-0	93	67	1	46	387	3.5

	2021	-22 (SAMI	E-BY-	GAN	NE STA	TIST	ICS				
Opponent	GS	MP	FG	3FG	FT	O-D-R	PF	TP	Α	TO	s	В
UC RIVERSIDE	*	29	0-2	0-2	0-0	0-4-4	_1_	0	1	1	0	0
at Brigham Young	*	30	2-7	1-5	0-0	0-3-3	_1_	5	1	0	1	0
ARIZONA STATE		22	2-4	2-4	0-0	0-1-1	1	6	0	0	1	0
UT ARLINGTON		16	0-4	0-3	2-2	0-1-1	0	2	0	0	0	0
vs. Georgetown		10	2-2	1-1	0-0	0-2-2	1	5	0	0	1	0
vs. Southern California		INJ										_
LONG BEACH STATE		INJ										_
at Michigan	*	32	1-5	1-5	0-0	1-1-2	0	3	1	1	1	0
CAL STATE FULLERTON	*	35	4-6	3-4	0-0	1-2-3	0	-11	1	0	2	0
vs. Saint Mary's	*	32	4-4	4-4	0-1	0-2-2	2	12	1	1	0	0
UC SAN DIEGO	*	30	4-10	3-6	0-0	1-0-1	_1_	-11	2	0	1_	0
SAN DIEGO CHRISTIAN		anceled										_
at UNLV	*	38	1-2	0-1	2-2	0-7-7	2	4	3	2	0	0
COLORADO STATE		INJ										
at New Mexico	Po	ostponed										_
BOISE STATE		27	1-4	1-4	0-0	0-2-2	2	3	1	_1_	0	0
UNLV		21	2-4	0-2	0-0	0-2-2	_1_	4	_1_	2	0	0
at Utah State		26	2-5	2-5	0-0	0-1-1	1	6	0	0	1	0
NEW MEXICO		16	2-5	2-4	1-1	0-0-0	0	7	1	1	0	0
at Colorado State		14	0-1	0-0	1-2	0-2-2	0	1	1	2	1	0
NEVADA		21	0-5	0-3	2-4	0-1-1	0	2	2	0	1	0
at San Jose State		15	1-3	1-3	0-0	0-1-1	2	3	0	0	0	0
AIR FORCE		17	1-1	1-1	0-0	0-0-0	1	3	0	1	1	0
UTAH STATE		22	4-5	3-4	0-0	1-1-2	1	11	2	1	0	0
at Fresno State		14	1-3	1-3	0-0	0-0-0	0	3	0	0	0	0
at Boise State		19	1-2	0-1	0-0	0-1-1	2	2	0	3	0	0
SAN JOSE STATE		19	1-4	1-3	0-0	0-2-2	1	3	1	2	1	0
at Wyoming		27	3-6	3-4	0-0	0-2-2	1	9	1	0	0	0
FRESNO STATE		33	2-4	2-4	0-0	0-4-4	2	6	0	1	0	0
at Nevada												

MISCELLANEOUS STATS/SAN DIEGO STATE RECORD											
2021-	22 Season Games	SDSU W/L	Career Games	SDSU W/L							
Double-Figure Scoring	4	4-0	7	6-1							
15-Point Games	0	0-0	0	0-0							
Led SDSU in Scoring Led SDSU in Rebounding	0	0-0 0-0	0	0-0 0-0							
Led SDSU in Assists	1	1-0	3	2-1							
Multiple Steals	1 19	1-0 15-4	<u>8</u>	7-1 75-21							

Consecutive Games	Current	Long
Consecutive Games Played	14	36
Scoring A Point	23	23*
One Turnover or Less	2	22
At least One Three-Pointer	3	5

30 at Wyoming (2/28/22) Career 30 at Wyoming (2/28/22)

Rebounds

10 vs. Fresno State (3/3/22) Season Career 10 vs. Fresno State (3/3/22) 10 at Arizona State (1/28/21)* 10 vs. Washington State (1/9/20)*

10 at Arizona State (2/24/19)*

Assists

6 at Utah State (1/26/22) Season 6 vs. UC San Diego (12/22/21) Career 6 at Utah State (1/26/22) 6 vs. UC San Diego (12/22/21) 6 vs. Stanford (3/10/21)* 6 vs. Washington State (3/2/19)* 6 vs. Stanford (2/3/19)*

Field Goals

10 at Wyoming (2/28/22) Season 10 vs. UNLV (1/24/22) 10 vs. Colorado State (1/8/22) Career 10 at Wyoming (2/28/22)

10 vs. UNLV (1/24/22) 10 vs. Colorado State (1/8/22) 10 vs. Washington State (1/9/20)*

Field Goals Attempted

20 at Wyoming (2/28/22) Career 21 vs. Arizona State (12/3/20)*

Three-Point Field Goals

5 at Wyoming (2/28/22) 5 vs. Nevada (2/6/22) 5 - 7x; last at Wyoming (2/28/22)

Three-Point FG Attempted

9 at Wyoming (2/28/22) Season 9 vs. Nevada (2-6-22) Caree 9 at Wyoming (2/28/22) 9 vs. Nevada (2-6-22) 9 vs. Arizona State (12/3/20)* 9 at UCLA (1/19/20)*

Free Throws

9 at Colorado State (2/4/22) Season 11 vs. Texas (11/22/19)*

Free Throws Attempted

10 vs. Fresno State (3/3/22) 10 vs. Nevada (2-6-22) 10 at Colorado State (2/4/22) 10 vs. Arizona State (11/18/21) Career 11 - 5x: last :at Washington (2/20/21)*

Steals

3 at Fresno State (2/19/22) 3 vs. Nevada (2/6/22) 4 vs. Colorado (3/13/19)* Career

Blocked Shots

1 6x; last vs. Fresno State (3/3/22) Career 2 vs. San Francisco (12/5/18)*

2 at Saint Mary's (12/1/18)*

Minutes Played

39:09 vs. Fresno State (3/3/22) Season 42 vs. Washington (2/27/20)*

*-at California

MATT BRADLEY



GUARD • 6-4 • 220 • SENIOR - TR SAN BERNARDINO, CALIF. (WASATCH ACADEMY (UTAH)/CALIFORNIA)

2021-22 - Mountain West Player of the Week (Jan. 10)

2020-21 - Second-Team All-Pac-12

2019-20 - Second-Team All-Pac-12, two-time Pac-12 Player of the Week

Rankings (through the games of March 3)

- NCAA No. 84 Points per Game (17.5), No. 130 Points (473), No. 147 Field Goal Attempts (365), No. 147 - Field Goals Made (164), No. 191 - Field Goal Percentage (.449), No. 163 - Free Throws Made (93), No. 191 - Free Throw Attempts (119), No. 206 - Free Throw Percentage (.782), No. 304 - 3-Point Field Goals per Game (1.9), No. 313 - Defensive Rebounds per Game (4.5), No. 338 - 3-Point Field Goals (52)
- MW No. 5 Free Throw Percentage (.782), No. 6 3-Point Field Goals (1.93/g), No. 9 Scoring (17.5/g), No. 10 - Field Goal Percentage (.449), No. 12 - Steals (1.15/g), No. 13 Defensive Rebounds (4.48/q), No. 14 - Rebounding (5.22/q), No. 15 - Assists (2.74/q)

Quick Hits

- In 2020-21, was 1-of-5 players in Division I to average 18.0 points per game, while shooting at least .455 from the field, .364 from the bonus distance, a minimum of .821 from the line, and grabbing 4.6 rebounds per game.
- 1,292 pts. in 85 career games entering 2021-22 (1-of 12 players nationally to score at least 1,290 points in the last three seasons) & left Cal as the No. 21 career scorer.
- Included on the Preseason Wooden, Naismith & Jerry West Shooting Guard Award watch lists.
- Among active Division I players, ranks No. 36 in points per game (15.8), No. 43 in free throws made (388) & No. 52 in total points (1,762).
- Vs. UNLY (1/24) became the first Aztec since at least 1996-97 to record the following in a game: 25+ points, 5+ rebounds, 4+ assists, 3+ 3PFG, 70.0+ FG Pct.

Season Highlights

- Led the Aztecs w/23 points vs. UC Riverside (11/9) the most in an Aztec debut since Jerome Habel scored 23 points vs. California on Nov. 18, 2006.
- Grabbed a season high 8 rebounds vs. Arizona State (11/18).
- Led SDSU w/ a then season-best 26 points vs. No. 20 Colorado State.
- Surpassed 1.500-career points vs. Boise State (1/22), 1.600 vs. Nevada (2/6) & 1.700 vs. San Jose State (2/25).
- Equaled his season-high with 27 points at Colorado State (2/4).
- Vs. Nevada (2/6), became just the fourth player in the Brian Dutcher/Steve Fisher era to post a game with at least 26 points, seven rebounds, three assists and three steals (also: Jalen McDaniels (1-26-19), Jamaal Franklin (12-30-11) and Brandon Heath (2-24-07).
- Set a new career-high with 30 points at Wyoming (2/28).
- Matched his career-best with 10 rebounds vs. Fresno State (3/3)

As a Junior at California (2020-21 Season)

Pac-12 Rankings: No. 3 in scoring, No. 8 in free throw percentage, No. 9 in 3-point field goals, No. 24 in 3-point field goal percentage

NCAA Rankings (top-200): No. 66 in points per game, No. 78 in free throws, No. 114 in free throw percentage, No. 115 in free throw attempts, No. 145 in points, No. 198 in field goal percentage

As a Sophomore at California (2019-20 Season)

Pac-12 Rankings: No. 2 in free throw percentage, No. 5 in scoring, No. 7 in 3-point field goals, No. 8 in minutes, No. 10 in 3-point field goal percentage

NCAA Rankings (top-200): No. 81 in points, No. 84 in free throws, No. 98 in points per game, No. 115

in field goal attempts, No. 144 in field goals, No. 161 in free throw attempts, No. 162 in minutes, No. 169 in 3-point field goals, No. 195 in field goal percentage

As a Freshman at California (2018-19 Season)

Pac-12 Rankings: No. 1 in 3-point field goal percentage, No. 10 in free throw percentage

- Has shot over 50 percent from the field in seven of the last 13 games and over 40 percent in 17-of-27 games this season.
- Since Jan. 24, is one of four players in the nation to average at least 20.1 points, 5.5 rebounds, 3.4 assists.
- The only active player in Division I, whose first collegiate season was in 2018-19, to have at least 1,762 points, 513 rebounds and has shot at least 4.400 in both the field and
- In 21 career games against MW competition, 5 of which were at California, he has averaged 18.6 points, 5.2 rebounds and 2.6 assists & has a 16-5 record.
- 81 points in the three games from 2/4-2/9 are the most in a three game stretch for an Aztec since Jamaal Franklin scored 84 points, Feb. 25-Mar. 3, 2012.

	2021-	22 (BAME	-BY-	GAM	E STAT	ISTI	CS				
Opponent	GS	MP	FG	3FG	FT	O-D-R	PF	TP	Α	TO	s	В
UC RIVERSIDE	*	33	8-13	0-0	7-9	1-1-2	1	23	1	3	1	_1
at Brigham Young	*	23	4-11	0-2	0-0	2-1-3	3	8	2	2	0	0
ARIZONA STATE	*	30	3-11	0-4	6-10	1-7-8	3	12	1	1	2	0
UT ARLINGTON	*	33	3-9	2-5	7-7	1-5-6	3	15	3	2	0	0
vs. Georgetown	*	31	7-16	1-5	3-5	0-7-7	2	18	3	4	0	_1
vs. Southern California	*	24	1-7	0-4	1-1	0-4-4	4	3	2	1	0	0
LONG BEACH STATE	*	25	4-8	1-2	3-4	0-7-7	4	12	2	3	1	0
at Michigan	*	33	9-16	2-5	2-3	0-4-4	3	22	2	5	2	0
CAL STATE FULLERTON	*	35	8-18	2-4	4-4	1-1-2	1	22	3	2	1	0
vs. Saint Mary's	*	36	5-14	0-3	4-4	1-1-2	1	14	2	3	2	0
UC SAN DIEGO	*	31	5-12	3-6	0-0	1-4-5	_1	13	6	3	2	0
SAN DIEGO CHRISTIAN	Car	nceled										
at UNLV	*	34	5-18	2-7	5-6	4-3-7	3	17	0	1	2	0
COLORADO STATE	*	32	10-17	4-6	2-2	1-6-7	2	26	0	3	2	0
at New Mexico		tponed										
BOISE STATE	*	35	3-13	1-6	0-0	2-4-6	2	7	2	3	0	0
UNLV	*	28	10-11	3-3	4-5	0-6-6	2	27	4	4	0	_1
at Utah State	*	31	8-12	0-1	3-4	0-6-6	1	19	6	1	2	1
NEW MEXICO	*	26	6-13	2-5	0-0	0-5-5	1	14	3	3	1	0
at Colorado State	*	31	7-18	4-7	9-10	1-3-4	3	27	0	2	1	1
NEVADA	*	33	7-15	5-9	7-10	1-6-7	3	26	3	3	3	0
at San Jose State	*	38	9-17	4-6	6-4	0-7-7	1	28	1	1	1	0
AIR FORCE	*	28	4-8	2-4	3-4	1-4-5	2	13	5	4	1	0
UTAH STATE	*	35	8-16	4-6	2-2	0-3-3	1	22	5	1	1	0
at Fresno State	*	33	1-8	0-2	0-0	0-7-7	1	2	4	1	3	0
at Boise State	*	30	4-13	2-4	2-5	1-5-6	3	12	5	3	1	0
SAN JOSE STATE	*	29	7-13	1-2	0-0	0-0-0	2	15	3	0	1	0
at Wyoming	*	33	10-20	5-9	5-7	0-5-5	2	30	4	4	0	0
FRESNO STATE	*	39	8-18	2-7	8-10	1-9-10	3	26	2	2	1	1
at Nevada												

MISCELLANEOUS STATS/CAL & SAN DIEGO STATE I	RECORD

2021-	22 Season		Career	
Category	Games	SDSU W/L	Games	SDSU/Cal W/L
Double-Figure Scoring	23	19-4	94	44-50
15-Point Games	15	13-2	58	31-27
Led SDSU in Scoring	16	13-3	61	28-33
Led SDSU in Rebounding	5	4-1	18	9-9
Led SDSU in Assists	12	8-4	27	15-12
Multiple Three-Pointers	16	13-3	64	31-33
One Turnover or Less	8	6-2	38	14-24

Consecutive Games	Current	Long
Consecutive Games Played	39	70
Without Fouling Out	27	27*
Scoring A Point	93	93*
At Least One Three-Pointer	4	20

^{* -} Denotes an active streak

BRAI	DLEY C	AREER STA	<u> ATISTICS</u>														*	- at Californ	nia
Year	G-GS	MinAvg.	FG-FGA	Pct.	3P-3PA	Pct.	FT-FTA	Pct.	OR	DR	Reb	Avg.	PF-D	ΑT	TO	BS	ST	Pts	Avg.
18-19*	31-19	880-28.0	108-263	.412	50-106	.472	68-86	.763	28	84	112	3.4	84-3	63	58	11	27	334	10.8
19-20*	32-30	1065-33.2	181-414	.437	66-172	.384	131-151	.868	22	136	158	4.9	89-3	49	75	7	15	559	17.5
20-21*	22-19	666-30.2	130-286	.455	40-110	.364	96-117	.821	23	79	102	4.6	59-2	37	61	4	8	396	18.0
21-22	27-27	854-31.6	164-365	.449	52-124	.419	93-119	.782	20	121	141	5.2	58-0	74	65	6	31	473	17.5
TOTAL	112-95	3,461-30.9	583-1,328	.439	208-512	.406	388-473	.820	93	420	513	4.5	290-8	222	259	28	81	1,762	15.7

Points

Season 16 vs. Long Beach State (11/30/21)
Career 18 vs. Boise State (2/25/21)
18 at Fresno State (2/18/21)
18 at UNLV (1/26/20)

Rebounds

Season 7 vs. Cal State Fullerton (12/8/21) Career 7 vs. Cal State Fullerton (12/8/21)

Assists

Season 8 at Fresno State (2/19/22) 8 vs. Georgetown (11/25/21) Career 8 at Fresno State (2/19/22) 8 vs. Georgetown (11/25/21) 8 at UNLV (3/3/21)

Field Goals

Season 7 vs. Long Beach State (11/30/21) 7 vs. UC Riverside (11/9/21) Career 8 at Fresno State (2/18/21)

Field Goals Attempted

Season 16 vs. UC Riverside (11/9/21)
Career 16 vs. UC Riverside (11/9/21)

Three-Point Field Goals

Season 2 at Wyoming (2/28/22) 2 vs. UT Arlington (11/20/21) Career 2 at Wyoming (2/28/22) 2 vs. UT Arlington (11/20/21) 2 vs. Boise State (2/25/21) 2 at Fresno State (2/18/21) 2 at UNLY (1/26/20)

Three-Point FG Attempted

Season 6 at Brigham Young (11/12/21) Career 6 at Brigham Young (11/12/21)

Free Throws

Season 5 vs. Air Force (2/12/22) 5 vs. UT Arlington (11/20/21) Career 5 vs. Air Force (2/12/22) 5 vs. UT Arlington (11/20/21)

Free Throws Attempted

Season 7 vs. Air Force (2/12/22)
Career 7 vs. Air Force (2/12/22)

Steals

Season

Season 4 vs. Cal State Fullerton (12/8/21)
Career 4 vs. Cal State Fullerton (12/8/21)
4 vs. St. Katherine (12/2/20)

1 vs. New Mexico (1/31/22)

Blocked Shots

1 vs. Cal State Fullerton (12/8/21)
1 vs. Georgetown (11/25/21)
Career 1 vs. New Mexico (1/31/22)
1 vs. Cal State Fullerton (12/8/21)
1 vs. Georgetown (11/25/21)
1 vs. Boise State (1/11/20)

1 vs. San Diego Christian (12/18/19)

Minutes Played

SINGLE SEASON

No. 11 - 30 (2019-20)

Victories

Season 38:45 vs. Fresno State (3/3/22) Career 38:45 vs. Fresno State (3/3/22)

IN THE SDSU RECORD BOOK

4 • TREY PULLIAM

GUARD ● 6-3 ● 180 ● SENIOR - 2L BRYAN, TEXAS (CONSOLIDATED HIGH/NAVARRO COLLEGE)

2020-21 - Honorable Mention All-Mountain West



- NCAA No. 203 Assists-to-Turnover Ratio (1.66:1), No. 245 Assists per Game (3.4), No. 310 Assists (88)
- MW No. 7 Assist-to-Turnover Ratio (1.66:1), No. 10 Assists (3.38/g), No. 14 Steals (1.08/g)

Quick Hits

- Can play both point and shooting guard & scores from all three levels.
- At the start of the 2021-22 season, among players who began their DI career in 2019-20 and are still competing, his 53 victories and .883 winning percentage (53-7) in his first two seasons rank 2nd in the NCAA and his 159 assists are tops among the group.
- Competed at Navarro College (Corsicana, Texas) for two seasons where he averaged 11.6 points, 4.9 assists and 3.6 rebounds in 58 games.
- Reached the NJCAA Division I Region XIV championship game in 2018-19.
- Finished his Navarro career ranked second in assists (283), fifth in steals (101) and 11th in scoring (671).

Season Highlights

- Scored 15 pts in the season opener vs. UC Riverside (11/9).
- In a career-high 35:55, he scored 12 points at Brigham Young (11/2) and it was the first time in his major college career the team lost when he reached double digits (8-1).
- Snatched a career-best six rebs. vs. Arizona State (11/18).
- Against UT Arlington (11/20) was 5-of-5 from the line, the first time in his major college career
 he had been perfect from the line w/ more than two attempts in a game & the 5 makes are a
 career-high.
- Recorded a season-high 16 points on 7-of-9 from the field, including 1-of-1 from the bonus distance and 1-of-2 from the line.
- Played a career-high 37:29 at Michigan (12/4).
- Grabbed a career-best 7 boards vs. Cal State Fullerton (12/8).
- Totaled 15 points each in the two games against vs. Cal State Fullerton (12/8) & Saint Mary's (12/17).
- Led the team with 7 assists vs. UC San Diego (12/22).
- Reached double-digit scoring for the 8th time this season, with 11 points vs. UNLV (1/24).
- Matched his career-high with 8 assists at Fresno State (2/19).
- Scored in double figures, 13 pts vs. San Jose State (2/25), for the first time in 10 games.

As a Senior (2020-21)

<u>MW Rankings:</u> 1st in assist-to-turnover ratio, 5th in steals, 6th in assists

<u>NCAA Rankings:</u> 43rd assist-to-turnover ratio, 102nd in steals, 117th in assists, 220th in assists per game, 225th in steals per game

As a Junior (2019-20)

- Made his major college debut vs. Texas Southern (11/5).
- Appeared in all 32 games as a reserve; one of six players who appeared in every contest.
- Scored a season-high 18 points on 6-of-6 shooting from the floor at UNLV (1/26), becoming the
 fifth player in the Dutcher/Fisher era, and first since Zylan Cheatham (vs. Savannah State, 11-28-

16), to score at least 18 points without missed a shot from the field (previous four players: Cheatham, Aerick Sanders, Kyle Spain and Billy White).

Trending

- In 11 away/neutral games this season, is averaging 8.1 points, 3.5 assists and 2.5 rebounds.
- For his career (86 games) has a 2.01:1 assist-to-turnover ratio.
- When he reaches double figure scoring, SDSU is 16-2 in his Aztec career.
- In his last 37 games, has averaged 8.9 points, 3.6 assists, 2.7 rebounds compared to 4.0 points, 2.3 assists and 2.3 rebounds in his first 49 games as an Aztec.
- In his SDSU career, when he totals at least four assists in a game, the Aztecs are 23-4 and he averages 5.3 dimes in those contests.
- In 56 career games vs. Mountain West competition (47-9) is averaging 5.8 points with 2.4 rebounds, 2.7 assists and 1.0 steals.
- His 30 points in the two games vs. Cal State Fullerton & Saint Mary's, is the highest two-game output of his major college career.
- 16 of his 18 career double figure scoring games have come in the last 36 contests.
- Has played 30+ minutes in 16-of-26 games this year, including six in a row to start the season.
- Missed the first game of his Aztecs career at UNLV (1/1), snapping a 71-game streak, which included 39 straight starts.

PHILLIAM CARFER STATISTICS

FULL	IAM C	<u>ANCEN JIF</u>	<u> </u>																
Year	G-GS	MinAvg.	FG-FGA	Pct.	3P-3PA	Pct.	FT-FTA	Pct.	OR	DR	Reb	Avg.	PF-D	AT	TO	BS	ST	Pts	Avg.
19-20	32-0	561-17.5	43-98	.439	7-21	.333	14-22	.636	12	48	60	1.9	42-1	60	28	2	19	107	3.3
20-21	28-28	730-26.1	85-207	.411	13-48	.271	20-30	.667	15	70	85	3.0	55-0	99	42	0	39	203	7.3
21-22	26-26	791-30.4	79-207	.382	18-52	.346	40-56	.714	5	62	67	2.6	67-0	88	53	3	28	216	8.3
TOTAL	86-54	2,082-24.2	207-512	.404	38-121	.314	74-108	.685	32	180	212	2.5	164-1	247	123	5	86	526	6.1

2	2021-	22 (SAME	-BY-	GAN	IE STA	rist	ICS				
Opponent	GS	MP	FG	3FG	FT	O-D-R	PF	TP	Α	то	s	В
UC RIVERSIDE	*	31	7-16	1-3	0-0	1-3-4	3	15	1	2	0	0
at Brigham Young	*	36	5-14	1-6	1-2	0-3-3	3	12	4	0	0	0
ARIZONA STATE	*	31	1-5	0-1	2-4	0-6-6	3	4	4	1	1	0
UT ARLINGTON	*	31	2-6	2-2	5-5	0-1-1	4	-11	2	1	1	0
vs. Georgetown	*	35	3-9	1-3	0-2	0-1-1	2	7	8	_1_	3	_1
vs. Southern California	*	34	4-10	1-2	2-4	0-3-3	4	-11	1	3	1	0
LONG BEACH STATE	*	24	7-9	1-1	1-2	0-1-1	2	16	5	2	2	0
at Michigan	*	37	2-9	0-2	3-4	1-4-5	4	7	2	2	2	0
CAL STATE FULLERTON	*	37	5-10	1-3	4-4	0-7-7	2	15	3	5	4	_1
vs. Saint Mary's	*	36	6-11	1-1	2-2	0-1-1	3	15	6	4	1	0
UC SAN DIEGO	*	33	1-6	1-2	1-2	0-2-2	2	4	7	2	1	0
SAN DIEGO CHRISTIAN	Ca	nceled										
at UNLV		INJ										
COLORADO STATE	*	23	1-4	0-0	0-0	0-2-2	4	2	4	3	0	0
at New Mexico		stponed										
BOISE STATE	*	20	2-6	0-1	0-0	0-0-0	1	4	1	2	1	0
UNLV	*	25	4-8	1-3	2-4	0-2-2	3	11	2	3	0	0
at Utah State	*	27	0-4	0-1	0-0	0-3-3	2	0	0	4	2	0
NEW MEXICO	*	28	1-3	1-2	0-0	0-4-4	0	3	6	1	0	_1
at Colorado State	*	36	2-7	0-2	0-0	0-4-4	1	4	3	4	1	0
NEVADA	*	36	4-9	1-4	0-0	0-1-1	3	9	3	_1_	0	0
at San Jose State	*	26	1-8	0-1	4-4	0-1-1	4	6	3	1	0	0
AIR FORCE	*	30	2-4	0-0	5-7	0-4-4	2	9	4	2	1	0
UTAH STATE	*	30	1-6	0-0	0-0	0-2-2	3	2	3	2	1	0
at Fresno State	*	34	3-8	1-2	2-2	1-0-1	2	9	8	2	1	0
at Boise State	*	22	1-4	0-0	2-2	0-1-1	3	4	1	0	0	0
SAN JOSE STATE	*	26	4-7	1-1	4-4	0-1-1	2	13	0	2	2	0
at Wyoming	*	28	6-11	2-5	0-0	2-3-5	2	14	3	1	1	0
FRESNO STATE	*	39	4-13	1-4	0-2	0-2-2	3	9	4	2	2	0
at Nevada												_

(tray pull-EE-yum)

MISCELLANEOUS STATS/SAN DIEGO STATE RECORD													
2021-22 Season Career Category Games SDSU W/L Games SDSU W/L Double-Figure Scoring 10 8-2 18 16-2													
10	8-2	18	16-2										
4	4-0	8	8-0										
3	2-1	3	3-1										
0	0-1	1	0-1										
15	12-3	35	27-8										
7	5-2	21	17-4										
9	7-2	52	44-8										
	22 Season Games 10 4 3 0 15	22 Season Games SDSU W/L 10 8-2 4 4-0 3 2-1 0 0-1 15 12-3 7 5-2	Z2 Season Games SDSU W/L Games 10 8-2 18 4 4-0 8 3 2-1 3 0 0-1 1 15 12-3 35 7 5-2 21										

Consecutive Games	Current	Long
Consecutive Games Played	15	71
Scoring A Point	10	28
One Turnover or Less	-	8

^{* -} Denotes an active streak

Points

Season 16 vs. Georgetown (11/25/21) Career 16 vs. Georgetown (11/25/21)

Rebounds

Season 6 vs. New Mexico (1/31/22) 6 vs. Colorado State (1/8/22) 6 vs. New Mexico (1/31/22)

6 vs. Colorado State (1/8/22)

Assists

Season 5 at Utah State (1/26/22) Career 6 vs. Wyoming (1/28/21)

Field Goals

Season 6 vs. Georgetown (11/25/21) Career 6 vs. Georgetown (11/25/21) 6 at Utah State (1/16/21)

Field Goals Attempted

Season 14 vs. Southern California (11/26/21) Career 10 vs. Arizona State (11/18/21)

Three-Point Field Goals

Season 3 vs. Georgetown (11/25/21)
Career 3 vs. Georgetown (11/25/21)

Three-Point FG Attempted

Season 6 vs. Arizona State (11/18/21) Career 6 vs. Arizona State (11/18/21)

Free Throws

Season 5 vs. UC Riverside (11/9/12) Career 5 vs. UC Riverside (11/9/12) 5 vs. Nevada (3/12/21)

Free Throws Attempted

Season 6 vs. Arizona State (11/18/21) 6 vs. UC Riverside (11/9/12) Career 7 vs. Nevada (3/12/21) 7 at Fresno State (2/20/21)

Steals

Season 4 vs. San Jose State (2/25/22) 4 at San Jose State (2/9/22) 4 vs. Colorado State (1/8/22) Career 5 at Utah State (1/16/21)

Blocked Shots

Season 1 at Utah State (1/26/22)
1 vs. Boise State (1/22/22)
1 vs. Colorado State (1/8/22)
1 vs. Long Beach State (11/30/21)
Career 1 at Utah State (1/26/22)
1 vs. Boise State (1/22/22)
1 vs. Colorado State (1/8/22)
1 vs. Long Beach State (11/30/21)

Minutes Played

Season 35:15 at San Jose State (2/9/22) Career 35:15 at San Jose State (2/9/22))

1 vs. Pepperdine (12/6/20)



5 • LAMONT BUTLER

GUARD • 6-2 • 200 • SOPHOMORE - 1L MORENO VALLEY, CALIF. (RIVERSIDE POLY HIGH)

2020-21 - Mountain West Scholar-Athlete, Academic All-Mountain West

2021-22 - Paycom Wooden Legacy All-Tournament Team

Rankings (through the games of March 3)

- NCAA- No. 52 Steals per Game (1.9), No. 186 Steals (42)
- MW No. 2 Steals (1.91/g)

Quick Hits

- A physical point guard, who is equally comfortable getting to the rim, shooting from midrange or dishing the ball to his teammates.
- Rated a four-star recruit by ESPN and three-star talent by Rivals.com and 247Sports.com.
- Named one of the class of 2020's top-50 point guards nationally by ESPN (No. 30).
- Passed NBA Hall of Famer Reggie Miller as Poly's all-time leading scorer with more than 1,800-career points, shooting .432 (642-of-1,485) from the floor, with 559 assists and 271 steals.
- Earned inclusion on the Paycom Wooden Legacy all-tournament team where he averaged 12.5 points, 2.5 rebounds, 2.0 assists & had a 4.0:1 assist to turnover ratio.

Season Highlights

- Equaled a career-high 5 FTs in the season-opener vs. UC Riverside (11/9).
- Scored a career-best 14 points vs. Arizona State (11/18), including a career-high 2 threes & 5
 FTs in 28:50
- Played a career-high 30:00 & led the team w/ 3 steals vs. UT Arlington (11/20).
- Scored a career-best 16 points (6-of-6 FG & 3-of-3 3FG) vs. Georgetown in the semifinal of the Paycom Wooden Legacy (the first SDSU player in 26 seasons to post a perfect night shooting from the field with at least six field goal attempts and at least three three-point field goal attempts).
- Against Long Beach State reached double figure scoring for the third time this year (3-0) & eighth time as an Aztec (7-1).
- Returned to action vs. No. 20 Colorado State (1/8) after a 40 day/5 game stretch due to a fractured wrist & finished with a career-high 6 rebounds and added 11 points.
- Led the team with 10 pts & 3 assists vs. Boise State (1/22).
- Notched a season-high 5 assists at Utah State (1/26).
- Equaled a season & career-best with 6 rebounds vs. New Mexico (1/31).

As a Freshman (2020-21 Season)

- Is the only player to compile at least 13 points & five steals off the bench (at Utah State on 1/16) for SDSU, regardless of class, in the last 25 years.
- Combine his 13 pts & 5 steals at Utah State & he is just the third San Diego State true freshman
 to have at least that many points and steals in a game since the start of the 1996-97 season
 (Kyle Saain & Richie Williams in 2005-06).
- Was the first Aztec true freshman to start back-to-back games since Nathan Mensah on March 15
 & 16, 2019 and is just the third freshman in the previous four seasons to start a game for SDSU (Matt Mitchell & Nathan Mensah).

Trendina

- The team is 39-11 in games in which he has played, and is 17-5 in his starts where he is averaging 7.0 points, 2.4 rebounds & 2.4 assists.
- In 13 career Mountain West road games is averaging 4.8 points, 2.1 rebounds and 1.8 assists.
- In his last 14 games against Mountain West opponents is averaging 5.4 points, 1.9 rebounds, 2.1
 assists, 1.8 steals and has two blocked shots.
- When he has three or more steals in a game, he averages 9.4 points, 3.6 steals, 2.6 rebounds, 2.9 assists.
- In games in which he has a minimum of 3 assists, SDSU is 14-2, and he averages 8.3 points, 2.8 assists, 2.8 rebounds and 4.0 steals.
- Scored in double figures (10.7 ppg) vs. Long Beach State, Colorado State & Boise State, the longest streak of consecutive double-digit scoring games in his career.
- Appeared in the first 35 games of his college career, including two starts in 2020-21 and five games this year before an injury vs. Long Beach State shelved him for 40 days/5 games.
- Scored in 25 straight games, the longest such streak in his college career and averaged 7.0 points, 2.1 assists, 2.0 rebounds and 1.8 steals, prior to the streak being snapped vs.
 Fresno State (3/3).
- In 19 Mountain West home games averages 5.7 points, 2.2 assists & 2.2 rebounds.

	2021-	22 (GAM	-BY-	GAN	NE STA	TIST	ICS				
Opponent	GS	MP	FG	3FG	FT	O-D-R	PF	TP	Α		S	В
UC RIVERSIDE		16	0-1	0-0	5-6	0-1-1	3	5	1	2	0	0
at Brigham Young		13	2-5	0-1	0-1	0-1-1	5	4	0	2	2	0
ARIZONA STATE	*	29	4-10	2-6	4-6	0-3-3	2	14	3	3	2	0
UT ARLINGTON	*	30	3-7	1-2	2-3	0-4-4	2	9	3	5	3	0
vs. Georgetown	*	20	6-6	3-3	1-2	0-2-2	4	16	3	1	3	0
vs. Southern California	*	35	4-14	1-3	0-0	0-3-3	1	9	1	0	1	0
LONG BEACH STATE	*	25	3-5	1-2	4-4	0-1-1	1	11	3	3	3	_1
at Michigan		INJ										
CAL STATE FULLERTON		INJ										
vs. Saint Mary's		INJ										
UC SAN DIEGO		INJ										_
SAN DIEGO CHRISTIAN	Car	nceled										_
at UNLV		INJ										
COLORADO STATE	*	28	4-12	1-3	2-2	1-5-6	3	11	3	2	4	_1
at New Mexico		stponed										
BOISE STATE	*	35	4-12	2-5	0-0	1-1-2	2	10	3	3	2	_1
UNLV	*	24	4-7	1-2	0-0	0-0-0	2	9	1	2	2	0
at Utah State	*	34	2-7	0-2	0-0	0-1-1	3	4	5	5	1	_1
NEW MEXICO	*	27	4-8	1-2	0-0	1-5-6	3	9	4	1	2	0
at Colorado State	*	26	3-9	2-4	0-0	2-3-5	2	8	1	1	1	0
NEVADA	*	24	2-5	0-2	3-3	0-0-0	3	7	2	1	1	0
at San Jose State	*	35	29	0-3	0-0	0-0-0	0	4	3	2	4	0
AIR FORCE	*	26	1-5	0-2	2-3	0-0-0	4	4	3	2	1	0
UTAH STATE	*	20	1-6	0-2	0-1	1-0-1	1	2	4	1	2	0
at Fresno State	*	20	1-4	1-2	0-0	0-2-2	3	3	0	1	0	0
at Boise State	*	26	2-4	1-2	0-0	0-0-0	3	5	0	1	0	0
SAN JOSE STATE	*	23	2-6	0-3	0-0	0-2-2	2	4	2	2	4	0
at Wyoming	*	23	2-6	0-1	2-2	3-2-5	3	6	1	1	2	0
FRESNO STATE	*	27	0-5	0-4	0-0	0-2-2	2	0	1	2	2	0
at Nevada												_

MISCELLANEOUS STATS/SDSU RECORD													
2021-22 Season													
Double-Figure Scoring	5	4-1	10	8-2									
Led SDSU in Scoring	2	1-1	2	1-1									
Led SDSU in Rebounding	0	0-0	0	0-0									
Led SDSU in Assists	3	2-1	7	6-1									
Multiple Three-Pointers	3	2-1	4	3-1									
One Turnover or Less	9	6-3	30	25-5									
Consecutive Games	Current	Long											

Consecutive Games	Current	Lone
Consecutive Games Played	15	3
Scoring A Point	27	27
One Turnover or Less	-	

^{* -} Denotes an active streak

RIITIFR CARFFR STATISTICS

POIL	FIX AVI	VEEIV SIVI	131143																
Year	G-GS	MinAvg.	FG-FGA	Pct.	3P-3PA	Pct.	FT-FTA	Pct.	OR	DR	Reb	Avg.	PF-D	AT	TO	BS	ST	Pts	Avg.
20-21	28-2	347-12.4	40-101	.396	9-31	.290	32-48	.667	5	43	48	1.7	49-1	43	35	1	24	121	4.3
21-22	22-20	567-25.8	56-153	.366	17-56	.304	25-33	.758	9	38	47	2.1	54-1	47	43	4	42	154	7.0
TOTAL	50-22	914-18.3	96-254	.378	26-87	.299	57-81	.704	14	81	95	1.9	103-2	90	78	5	66	275	5.5

12 vs. Long Beach State (11/30/21) 13 at Air Force (1/22/21) Career

Rebounds

2 vs. Boise State (1/22/22) 2 at UNLV (1/1/22) 2 vs. Saint Mary's (12/17/21) 2 at Michigan (12/4/21) 2 vs. Long Beach State (11/30/21) 2 vs. UT Arlington (11/20/21) Career 2 vs. Boise State (1/22/22)

2 at UNLV (1/1/22) 2 vs. Saint Mary's (12/17/21) 2 at Michigan (12/4/21) 2 vs. Long Beach State (11/30/21) 2 vs. UT Arlington (11/20/21)

Assists

2 at UNLV (1/1/22) Season Career 2 at UNLV (1/1/22) 2 at Air Force (1/22/21)

Field Goals

4 vs. Long Beach State (11/30/21) Season 5 at Air Force (1/22/21) Career

Field Goals Attempted

9 vs. Long Beach State (11/30/21) Career 9 vs. Long Beach State (11/30/21) 9 at Air Force (1/22/21) 9 vs. St. Katherine (12/2/20)

Three-Point Field Goals

2 vs. Colorado State (1/8/22) 2 at Michigan (12/4/21) 2 vs. Long Beach State (11/30/21) 4 vs. St. Katherine (12/2/20) Caree

Three-Point FG Attempted

7 vs. Long Beach State (11/30/21) Season 8 vs. St. Katherine (12/2/20) Career

2 vs. Long Beach State (11/30/21) Season Career 2 vs. Long Beach State (11/30/21)

Free Throws Attempted

2 at UNLV (1/1/22) 2 vs. Long Beach State (11/30/21) 2 at UNLV (1/1/22) 2 vs. Long Beach State (11/30/21)

Steals

Season 1 at Michigan (12/4/21) 1 vs. Long Beach State (11/30/21) 1 at Brigham Young (11/12/21) 1 vs. UC Riverside (11/9/21) Career 2 at Air Force (1/24/21)

Blocked Shots

Season

Career

Minutes Played

21:03 vs. Long Beach State (11/30/21) 21:03 vs. Long Beach State (11/30/21) Career



KEITH DINWIDDIE JR.

GUARD • 6-0 • 185 • SOPHOMORE - SQ LOS ANGELES, CALIF. (FAIRFAX SENIOR HIGH)

Quick Hits

- A shooting guard who can provide instant offense off the bench.
- Named a three-star recruit and one of the class of 2020's top-50 shooting guards nationally (No. 47) by Rivals.com.
- As a HS senior, he earned Western League Most Valuable Player honors as well as co-Player of the Year for both the All-City Open Division & All-CIF LA City Section.
- In two varsity seasons, as a junior and senior, his team went 53-8 overall, including 22-0 in Western League action which resulted in back-to-back league championships.
- As a junior, led his team to the Los Angeles City Section Open Division championship, the No. 5 ranking in the state and No. 22 in the nation.

Season Highlights

- Played 6 mins in the season opener vs. UC Riverside (11/9) and had one steal.
- Scored his first bucket of the campaign, a 3-pointer, at Brigham Young (11/12).
- Grabbed a career-high 2 rebounds vs. UT Arlington (11/20).
- Scored a season-high 12 points, one off his career best, vs. Long Beach State (11/30).
- Hit multiple 3-pointers in back-to-back games (vs. Long Beach State & at Michigan) for just the second time in his college career. (two in each game).
- Matched his career-best with two rebounds vs. Saint Mary's (12/17).
- Equaled his career-high with two assists at UNLV (1/1) where he also got his first career start.
- Versus No. 20 Colorado State (1/8), sank multiple 3-pointers (3rd time this season).

As A Freshman (2020-21 Season)

20-59

- Made his college debut vs. UC Irvine (11/27) & knocked down two 3-ptrs in just over a
- Averaged 0.818 points per minutes played, which was tops on the squad.
- Averaged 32.7 points per 40 minutes played.

Trendina

- For his career 69.0 percent of his buckets are from the bonus distance (20-of-29) and 69.4 percent of his shots (59-of-85) are from downtown.
- His .448 field goal & .455 3-point field goal percentages were the highest among SDSU's scholarship freshmen last season.
- Had appeared in 15 consecutive games to open the season, and including the NCAA tournament last year, had appeared in 16 straight games, a career-high, before missing the game at Utah
- Has played double figure minutes in eight of the last 13 games, including a run of five straight and a career-high 21:03 vs. Long Beach State (11/30).
- Per 40 minutes played, is averaging 14.5 points, 3.0 rebounds, 1.8 assists and 1.1 steals in 23
- In six games in which he has hit multiple 3-pointers during his career, the Aztecs are 5-1.
- In 8 career games against MW competition (7-1), is averaging 2.8 points with 5-of-8 made FGs Denotes an active streak coming from the bonus distance, and 0.8 assists and 0.8 rebounds.
- In three true MW road games (3-0), has averaged 5.3 points, 1.7 assists and 1.0 rebounds and set his single game career-high with 13 points at Air Force (1/22/21).

2021-22 GAME-BY-GAME STATISTICS													
Opponent	GS M	P	FG	3FG	FT	O-D-R	PF	TP	Α	TO	S	В	
UC RIVERSIDE		6 (0-1	0-0	0-0	0-0-0	1	0	0	0	1	0	
at Brigham Young	1	1 1	1-4	1-4	0-0	0-0-0	0	3	1	0	1	0	
ARIZONA STATE		4	1-1	0-0	0-0	0-0-0	0	2	0	1	0	0	
UT ARLINGTON	1	2	1-3	1-2	0-0	0-2-2	0	3	0	0	0	0	
vs. Georgetown			1-3	1-1	0-0	0-0-0	2	3	0	1	0	0	
vs. Southern California			0-5	0-4	0-0	0-0-0	2	0	1	1	0	0	
LONG BEACH STATE			4-9	2-7	2-2	0-2-2	1	12	1	1	1	0	
at Michigan	1	4 3	3-8	2-6	0-0	0-2-2	2	8	0	_1_	1	0	
CAL STATE FULLERTON		5 (0-1	0-1	0-0	0-1-1	2	0	0	_1_	0	0	
vs. Saint Mary's		8	1-4	0-0	0-0	0-2-2	1	2	0	0	0	0	
UC SAN DIEGO	1	6 5	2-3	1-2	0-0	0-1-1	1	5	1	1	0	0	
SAN DIEGO CHRISTIAN	Cancele	ed											
at UNLV	* 1	5 (0-5	0-3	1-2	0-2-2	_1_	_1_	2	0	0	0	
COLORADO STATE	1	0 2	2-3	2-3	0-0	0-0-0	1	6	1	0	0	0	
at New Mexico	Postpor	ned										_	
BOISE STATE		3 (0-1	0-0	0-0	0-2-2	0	0	0	0	0	0	
UNLV		8 (0-4	0-3	0-0	0-1-1	_1_	0	0	0	0	0	
at Utah State	DN	IP											
NEW MEXICO		9 (0-1	0-1	0-0	0-0-0	0	0	0	0	0	0	
at Colorado State	DN	IP											
NEVADA	DN	IP											
at San Jose State	DN	IP											
AIR FORCE	DN	IP											
UTAH STATE	DN	IP											
at Fresno State	DN	IT											
at Boise State	DN	IT											
SAN JOSE STATE	DN	IP											
at Wyoming	DN	IT											
FRESNO STATE	DN	IP										_	
at Nevada												_	

OOOL OO CALLE BY CALLE CTATICTICS

MISCELLANEOUS STATS/SDSU RECORD

Season	Career								
Games	SDSU W/L	Games	SDSU W/L						
1	1-0	3	3-0						
0	0-0	0	0-0						
0	0-0	0	0-0						
0	0-0	0	0-0						
3	2-1	6	5-1						
15	12-3	22	18-4						
	Season Games 1	Games SDSU W/L 1 1-0 0 0-0 0 0-0 0 0-0 3 2-1	Games SDSU W/L Games 1 1-0 3 0 0-0 0 0 0-0 0 0 0-0 0 0 0-0 0 3 2-1 6						

3	Consecutive Games	Current	Lone
	Consecutive Games Played	-	10
	Scoring A Point	-	
	One Turnover or Less	23	23

16-0

DINWIDDIE JR. CAREER STATISTICS Min.-Avg. FG-FGA 3P-3PA FT-FTA OR DR PF-D TO Year G-GS Pct. Pct. Pct. Reb Avg. AT BS ST Pts Avg. 20-21 7-0 13-29 0-0 0.3 44-6.3 .448 10-22 .455 .000 1-0 3 0 2 36 5.1 179-11.2 21-22 16-1 16-56 .286 10-37 .270 3-4 .750 0 15 15 0.9 15-0 0 45 2.8 **TOTAL** 23-1 223-9.7 29-85 .341 .339 3-4 .750 17 0.7 81

16

Points

Season 2 vs. San Jose State (2/25/22) 2 vs. UNLV (1/24/22) Career 6 vs. Wyoming (1/30/21)

Rebounds

Season 1 vs. San Jose State (2/25/22) 1 vs. Colorado State (1/8/22)

Career 2 at Air Force (1/24/21)

<u>Assists</u>

Season Career

Field Goals

Season 1 vs. San Jose State (2/25/22) 1 vs. UNLV (1/24/22) Career 2 vs. Wyoming (1/30/21)

2 at Air Force (1/24/21)

Field Goals Attempted

Season 3 vs. Long Beach State (11/30/21)
Career 3 vs. Long Beach State (11/30/21)
3 vs. Long Beach State (11/30/21)
3 at Air Force (1/24/21)

Three-Point Field Goals

Season Career

Three-Point FG Attempted

Season 1 vs. UNLV (1/24/22) Career 2 vs. Long Beach State (11/30/21)

Free Throws

Season

Career 2 vs. Wyoming (1/30/21)

Free Throws Attempted

Season Career

2 vs. Wyoming (1/30/21) 2 at Air Force (1/24/21)

<u>Steals</u>


| Season | 1 vs. Long Beach State (11/30/21) | 1 vs. Georgetown (11/25/21) | Career | 1 vs. Long Beach State (11/30/21) | 1 vs. Georgetown (11/25/21) |

Blocked Shots

Season 1 vs. UNLV (1/24/22) Career 1 vs. UNLV (1/24/22)

Minutes Played

Season 3:13 vs. New Mexico (1/31/22) Career 3:44 vs. St. Katherine (12/2/20)



14 • CADE ALGER

FORWARD • 6-9 • 190 • SOPHOMORE - SQ RIPON, CALIF. (RIPON CHRISTIAN HIGH/SEATTLE U)

2020-21 - Academic All-Mountain West

Quick Hits

A non-scholarship player in his second season and has 15 appearances as an Aztec.

Season Highlights

- Made his season debut vs. Georgetown (11/25) and picked up the first steal of his career.
- Played a season-best 2:53 vs. Long Beach State (11/30), where he matched his career-high with three shots.
- Scored his first bucket of the year vs. UNLV (1/24)

As a Sophomore (2021-22 Season)

Made his season debut vs. Georgetown (11/25) where he picked up the first steal of his career.

As a Redshirt Freshman (2020-21 Season)

- Made his collegiate debut vs. UC Irvine (11/27).
- Saw a season-high 3:44 of action vs. St. Katherine (12/2).
- Recorded his first collegiate points at Air Force (1/22).
- Scored four points and grabbed the first two rebounds of his career at Air Force (1/24).
- Went 2-of-2 from the floor & the line against Wyoming (1/30) to set a career-high w/ 6 pts.
- Scored in back-to-back games (at Air Force 1/22 & 1/24) for the first time in his college career.
- Five consecutive appearances (Jan. 22 at Air Force-to-Feb. 8 vs. San Jose State) are a career-high.

As a Freshman at Seattle U (2019-20 Season)

• Utilized his redshirt season.

High School

- A graduate of Ripon (Calif.) Christian High School.
- As a senior averaged 18.0 points, 13.2 rebounds and 3.0 assists (according to MaxPreps.com) and finished his career with more than 1,000 points.
- Led his team to a 20-11 record, 10-2 in Trans Valley League (TVL) play, and a berth in the CIF state tournament in 2018-19 and a two-time first-team All-TVL selection.
- In his senior year (2018-19) was named a first-team Front Row Preps All-Region and CallHiSports.
 com All-State performer as well as D5 Scholar Athlete of the Year.
- As a junior, led the team to the CIF Sac-Joaquin Division 6 Section championship, was named Modesto Bee All-District Team and earned the CIF Sac-Joaquin Sportsmanship Award.

2021-22 GAME-BY-GAME STATISTICS													
Opponent	GS MP	FG	3FG	FT	O-D-R	PF	TP	Α	TO	s	В		
UC RIVERSIDE	DNP												
at Brigham Young	DNP												
ARIZONA STATE	DNP												
UT ARLINGTON	DNP												
vs. Georgetown	1	0-0	0-0	0-0	0-0-0	0	0	0	0	1	0		
vs. Southern California	DNP										_		
LONG BEACH STATE	3	0-3	0-2	0-0	0-0-0	1	0	0	0	1	0		
at Michigan	DNP												
CAL STATE FULLERTON	DNP												
vs. Saint Mary's	DNP										_		
UC SAN DIEGO	11	0-0	0-0	0-0	0-0-0	0	0	0	_1_	0	0		
SAN DIEGO CHRISTIAN	Canceled												
at UNLV	DNP												
COLORADO STATE	2	0-0	0-0	0-0	0-1-1	0	0	0	0	0	0		
at New Mexico	Postponed										_		
BOISE STATE	DNP												
UNLV	2	1-2	0-1	0-0	0-0-0	0	2	0	0	0	_1		
at Utah State	DNP												
NEW MEXICO	3	0-1	0-0	0-0	0-0-0	0	0	0	0	0	0		
at Colorado State	DNP												
NEVADA	DNP												
at San Jose State	DNP												
AIR FORCE	DNP												
UTAH STATE	DNP												
at Fresno State	DNP												
at Boise State	DNP												
SAN JOSE STATE	2	1-2	0-0	0-0	0-1-1	0	2	0	0	0	0		
at Wyoming	DNP												
FRESNO STATE	DNP										_		
at Nevada											_		

(AL-jer)

MISCELLANEOUS	STATS/SA	N DIEGO STAT	E RECORD	
2020-2 Category	21 Season Games	SDSU W/L	Career Games	SDSU W/L
Oouble-Figure Scoring	0	0-0	0	0-0
5-Point Games	0	0-0	0	0-0
ed SDSU in Scoring ed SDSU in Rebounding	0	0-0 0-0	0	0-0 0-0
ed SDSU in Assists	0	0-0	0	0-0
Aultiple Three-Pointers	0	0-0	0	0-0
One Turnover or Less	7	7-0	15	14-1
Consecutive Games	Current	Long		
Consecutive Games Played		5		
Vithout Fouling Out	15	15*		
coring A Point	1	2		

At Least One Three-Pointer
One Turnover or Less
* - Denotes an active streak

ALGER CAREER STATISTICS

ALVE	II SAII	FEIL SIVII	01140																
Year	G-GS	MinAvg.	FG-FGA	Pct.	3P-3PA	Pct.	FT-FTA	Pct.	OR	DR	Reb	Avg.	PF-D	AT	TO	BS	ST	Pts	Avg.
20-21	8-0	17-2.1	5-6	.833	0-0	.000	3-5	.600	2	0	2	0.3	1-0	0	1	0	0	13	1.6
21-22	7-0	15-2.1	2-8	.250	0-3	.000	0-0	.000	0	2	2	0.3	1-0	0	1	1	2	4	0.6
TOTAL	15-0	32-2.1	7-14	.500	0-3	.000	3-5	.600	2	2	4	0.3	2-0	0	2	- 1	2	17	1.1

Points

Season 20 at Fresno State (2/19/22) Career 23 at Fordham (1/27/21)*

Rebounds

Season 6 vs. UC Riverside (11/9/21) 6 vs. UC Riverside (11/9/21) 6 vs. Rhode Island (2/27/21)*

Assists

Season 2 vs. Utah State (2/15/22) 2 at Utah State (1/26/22)

2 vs. Colorado State (1/8/22) 2 vs. UC San Diego (12/22/21) 2 vs. Cal State Fullerton (12/8/21)

Career 5 vs. Rhode Island (2/27/21)*

Field Goals

Season 6 vs. San Jose State (2/25/22) 6 at Fresno State (2/19/22)

Career 8 at Fordham (1/27/21)*

Field Goals Attempted

12 vs. San Jose State (2/25/22) 15 at Fordham (1/27/21)*

Three-Point Field Goals

Season 4 at Fresno State (2/19/22) Career 7 at Fordham (1/27/21)*

Three-Point FG Attempted

5 vs. San Jose State (2/25/22) 5 at Fresno State (2/19/22) 5 at Utah State (1/26/22)

Career 11 at Fordham (1/27/21)*

Free Throws

Season 5 vs. Colorado State (1/8/22) Career 8 vs. Rhode Island (2/27/21)*

Free Throws Attempted

Season 6 vs. Colorado State (1/8/22) Career 9 vs. Rhode Island (2/27/21)*

<u>Steals</u>

Season 3 vs. San Jose State (2/25/22) 3 vs. New Mexico (1/31/22)

Career 3 vs. San Jose State (2/25/22)

3 vs. New Mexico (1/31/22)

3 vs. Richmond (3/4/21)*

Blocked Shots

Season 2 vs. Colorado State (1/8/22)

2 at UNLV (1/1/22)

2 vs. Long Beach State (11/30/21)

Career 3 vs. Rhode Island (2/27/21)*

Minutes Played

Season 22:26 vs. San Jose State (2/25/22) Career 34 vs. Rhode Island (2/27/21)*

* - at Duquesne



20 • CHAD BAKER-MAZARA

GUARD ● 6-7 ● 190 ● SOPHOMORE - TR SANTO DOMINGO, DOMINICAN REPUBLIC (SPIRE ACADEMY (OHIO)/DUQUESNE)

Quick Hits

- One of 15 players nationally to average 15.6 points, 4.7 rebounds, 1.9 assists, 1.6 steals and 1.4 blocks per 40 minutes played, 1-of-4 to return this season and the only underclassman in the aroup.
- His 41.7 percent from the bonus distance last year was the second highest for a freshman in Duquesne history, led the team, and would have ranked No. 4 on SDSU's Division I freshman record book
- One of two players in the nation last year to go at least 5-of-5 from distance, dish out at least five assists and nab at least three steals in a game. Baker-Mazara did it against Rhode Island (1/20/21).
- Is believed to be the first Aztecs basketball player to hail from the Dominican Republic.
- A pure scorer who can score points in bunches

Season Highlights

- Made his Aztec debut vs. UC Riverside (11/9) where he equaled his career-best w/ 6 rebs.
- Against UT Arlington (11/20), picked up his first assist as an Aztec.
- Recorded season-bests in points (7), 3-pointers (1), minutes (18) & blocks (2) vs. Long Beach State (11/30)
- Matched his season bests w/ 7 points & one 3-pointer at Michigan (12/4).
- Set season-highs in FGs (3) & assists (2) vs. UC San Diego (12/22).
- Notched a season-high with 11 points at UNLV (1/1) where he was 5-of-6 from the floor, including going 1-of-1 from thet bonus distance.
- Set new season-best w/ 14 points vs. No. 20 Colorado State (1/8).
- Matched a season-best with two steals vs. UNLV (1/24).
- Notched a season-best 15 points and sank multiple 3-pointers for the first time as an Aztec at Utah State (1/26).
- Totaled a season-best 20 points at Fresno State (2/19) on 6-of-7 shooting, including 4-of-5 from distance and 4-of-4 from the line equaling his best percentage shooting effort)also: vs. Rhode Island - 1/20/21)

As a Freshman at Duquesne (2020-21 Season)

<u>A-10 Rankings:</u> 3rd in 3-point field goal percentage. 11th in blocked shots <u>NCAA Rankings:</u> 268 in blocked shots per game

Trending

- In 6 conference road games this year is shooting .512 (21-of-41) from the field and .563 (9-of-16) while averaging 8.7 points, 2.3 rebounds, 0.8 blocks & 0.8 steals.
- In 15 true career road games averages 8.4 points & 2.2 rebounds while shooting 44-of-99 (.444) from the field. 22-of-48 (.458) from beyond the arc and 16-of-21 (.762) from the line.
- In eight MW home games is shooting .435 (20-of-46) & averaging 7.1 points, 2.0 boards & 0.9 assists.
- In his last five contests has averaged 9.0 points, 2.6 rebounds and 0.8 steals compared to 5.5 points, 1.7 boards and 0.7 steals in his first 21 games as an Aztec.
- Through his first 15 MW games, he's averaging 7.9 points, 2.1 boards, 0.6 blocks and 1.0 steals, while shooting 41-of-87 FG (.471).
- Has scored 146 of his 160 points this season in the last 20 games and 118 in the last 15 games.
- Has appeared in the scoring column in 35 of his 41 career games, including 21 of 26 games as an Aztec.
- In 22 career games in which he has made at least one 3-pointer his team is 16-6, including 9-3 as an Azter, and in those games he is shooting .549 from the bonus distance (45-of-82).

2021-22 GAME-BY-GAME STATISTICS													
Opponent	GS MP	FG	3FG	FT	O-D-R	PF	TP	Α	TO	s	В		
UC RIVERSIDE	14	1-4	0-1	4-5	0-6-6	0	6	0	0	0	_1		
at Brigham Young	7	1-5	0-2	0-0	0-1-1	2	2	0	_1_	0	0		
ARIZONA STATE	11	1-4	0-1	2-2	1-1-2	1	4	0	0	1	_1		
UT ARLINGTON	10	0-3	0-1	2-2	0-0-0	2	2	1	1	0	_1		
vs. Georgetown	6	0-1	0-0	0-0	0-1-1	0	0	0	0	0	0		
vs. Southern California	6	0-1	0-1	0-0	0-0-0	_1_	0	0	0	0	0		
LONG BEACH STATE	18	2-7	1-3	2-2	0-2-2	0	7	1	1	1	2		
at Michigan	8	2-4	1-2	2-2	0-1-1	1	7	0	0	0	0		
CAL STATE FULLERTON	13	2-5	1-2	0-0	0-3-3	1	5	2	1	0	0		
vs. Saint Mary's	8	1-2	1-1	0-0	0-1-1	2	3	0	0	0	0		
UC SAN DIEGO	10	3-6	0-1	0-0	0-0-0	0	6	2	0	2	0		
SAN DIEGO CHRISTIAN	Canceled												
at UNLV	18	5-6	1-1	0-0	0-5-5	2	-11	0	3	1	2		
COLORADO STATE	21	4-8	1-4	5-6	2-0-2	2	14	2	1	1	2		
at New Mexico	Postponed												
BOISE STATE	DNP												
UNLV	9	1-3	0-1	0-0	0-2-2	2	2	1	1	2	_1		
at Utah State	17	5-9	3-5	2-4	0-0-0	2	15	2	1	2	_1		
NEW MEXICO	11	3-6	2-3	0-0	0-2-2	2	8	0	2	3	0		
at Colorado State	8	0-4	0-2	0-0	1-1-2	1	0	0	0	1	0		
NEVADA	10	0-2	0-2	0-0	0-2-2	_1_	0	0	0	0	0		
at San Jose State	13	3-6	0-1	2-2	0-2-2	3	8	0	0	0	2		
AIR FORCE	15	2-5	2-3	3-3	0-0-0	1	9	0	_1_	0	0		
UTAH STATE	14	3-6	0-2	0-0	0-2-2	1	6	2	0	1	0		
at Fresno State	21	6-7	4-5	4-4	0-3-3	2	20	1	1	1	0		
at Boise State	19	2-5	1-2	2-2	0-1-1	2	7	0	0	0	0		
SAN JOSE STATE	22	6-12	2-5	2-2	1-3-4	3	16	1	_1_	3	0		
at Wyoming	9	0-4	0-0	0-0	1-2-3	0	0	1	2	0	0		
FRESNO STATE	13	1-4	0-0	0-0	0-2-2	1	2	1	0	0	0		
at Nevada													

(MUH-zar-uh)

MISCELLANEOUS STATS/SAN DIEGO STATE & DUQUESNE RECORD

2021-	22 Season		Career					
Category	Games	SDSU W/L	Games	SDSU & DU W/L				
Double-Figure Scoring	5	4-1	10	8-2				
15-Point Games	3	2-1	7	6-1				
Led SDSU in Scoring	2	2-0	5	5-0				
Led SDSU in Rebounding	0	0-0	0	0-0				
Led SDSU in Assists	0	0-0	1	1-0				
Multiple Three-Pointers	5	4-1	11	8-3				
One Turnover or Less	21	16-5	33	21-12				

Consecutive Games	Current	Long
Consecutive Games Played	13	16
Without Fouling Out	28	28*
Scoring A Point	1	17
At Least One Three-Pointer	-	4
One Turnover or Less	1	11

- Denotes an active streak

is an Aztec.

BAKER-MAZARA CAREER STATISTICS *- at D															at Duquesi	ne			
Year	G-GS	MinAvg.	FG-FGA	Pct.	3P-3PA	Pct.	FT-FTA	Pct.	OR	DR	Reb	Avg.	PF-D	AT	TO	BS	ST	Pts	Avg.
20-21*	15-13	366-24.4	46-105	.438	25-60	.417	26-32	.813	10	33	43	2.9	45-4	17	13	13	15	143	9.5
21-22	26-0	327-12.6	54-129	.419	20-51	.392	32-36	.889	6	43	49	1.9	35-0	17	17	13	19	160	6.2
TOTAL	41-13	605 ₋ 17 0	100-224	127	45-111	405	59_69	952	16	76	02	22	20_4	22	30	26	2/1	303	7 /

Points

Season 2 vs. New Mexico (1/31/22) 2 vs. UNLV (1/24/22)

Career 2 vs. New Mexico (1/31/22) 2 vs. UNLV (1/24/22) 2 vs. San Jose State (2/8/21)

2 vs. San Jose State (2/8/21) 2 vs. Texas Southern (11/5/19)

Rebounds

Season 1 vs. UNLV (1/24/22) 1 vs. Colorado State (1/8/22) Career 1 vs. UNLV (1/24/22)

1 vs. Colorado State (1/8/22) 1 vs. San Jose State (2/8/21) 1 vs. UC Irvine (11/27/20)

Assists

Season Career

1 vs. New Mexico (1/31/22) 1 vs. New Mexico (1/31/22) 1 vs. Wyoming (1/30/21)

1 at Air Force (1/22/21) 1 vs. St. Katherine (12/2/20) 1 vs. New Mexico (2/11/20)

1 vs. Cal Poly (12/28/19)

Field Goals

Career

Season 1 vs. New Mexico (1/31/22) 1 vs. UNLV (1/24/22)

1 vs. New Mexico (1/31/22) 1 vs. UNLV (1/24/22)

1 vs. San Jose State (2/8/21) 1 vs. Wyoming (1/28/21) 1 vs. Texas Southern (11/5/19)

Field Goals Attempted

Season 1 vs. New Mexico (1/31/22) 1 vs. UNLV (1/24/22)

1 vs. Long Beach State (11/30/21)

1 vs. Georgetown (11/25/21) Career 2 vs. San Diego Christian (12/18/19) 2 vs. Texas Southern (11/5/19)

Three-Point Field Goals

Season Career

Three-Point FG Attempted

Season

Career 1 vs. San Diego Christian (12/18/19)

Free Throws

Season Career

1 vs. Cal Poly (12/28/19)

Free Throws Attempted

Season

Career 2 vs. Cal Poly (12/28/19)

Steals

Season 1 vs. UNLV (1/24/22) Career 1 vs. UNLV (1/24/22)

1 vs. San Jose State (2/8/21) 1 vs. Wyoming (1/30/21)

1 at Air Force (1/22/21) 1 vs. Texas Southern (11/5/19)

Blocked Shots

Season Career

Minutes Played

Season 3:13 vs. New Mexico (1/31/22)
Career 4 vs. San Diego Christian (12/18/19)



21 • JARED BARNETT

GUARD ● 6-1 ● 145 ● JUNIOR - SQ PLAYA VISTA, CALIF. (WESTCHESTER HIGH)

2020-21 - Mountain West Scholar-Athlete, Academic All-Mountain West

Quick Hits

A non-scholarship player who has appeared in 26 games in two-plus seasons as an Aztec.

Season Highlights

- Made his season debut vs. Georgetown (11/25) and attempted his first shot of the campaign.
- Played a season-best 2:53 vs. Long Beach State (11/30).
- Scored his first bucket of the season vs. UNLV (1/24).

As a Junior (2021-22 Season)

Made his season debut vs. Georgetown (11/25) where he attempted his first shot of the campaign.

As A Sophomore (2020-21 Season)

- Made his season debut vs. UC Irvine (11/27) and grabbed his first collegiate rebound.
- In a season-high 3:44 vs. St. Katherine (12/2) picked up his first assist and attempted his first shot of the season.
- Scored vs. Wyoming (1/28) & vs. San Jose State (2/8).

As A Freshman (2019-20 Season)

- Made his collegiate debut vs. Texas Southern (11/5).
- Bucket came vs. Texas Southern where he also picked up his steal.

High School

- A 2019 graduate of Westchester High School in Los Angeles, Calif.
- Earned second-team All-Western League honors as a senior after averaging 13.0 points, 6.0 assists and 3.0 rebounds per game.

	2021-22 G	AMI	-BY-	GAN	NE STA	TIST	ICS				
Opponent	GS MP	FG	3FG	FT	O-D-R	PF	TP	Α	TO	s	В
UC RIVERSIDE	DNP										
at Brigham Young	DNP										
ARIZONA STATE	DNP										
UT ARLINGTON	DNP										
vs. Georgetown]	0-1	0-0	0-0	0-0-0	0	0	0	0	0	0
vs. Southern California	DNP										
LONG BEACH STATE	3	0-1	0-0	0-0	0-0-0	0	0	0	0	0	0
at Michigan	DNP										
CAL STATE FULLERTON	DNP										
vs. Saint Mary's	DNT										
UC SAN DIEGO	2	0-0	0-0	0-0	0-0-0	0	0	0	0	0	0
SAN DIEGO CHRISTIAN	Canceled										
at UNLV	2	0-0	0-0	0-0	0-0-0	0	0	0	1	0	0
COLORADO STATE	2	0-0	0-0	0-0	0-1-1	0	0	0	0	0	0
at New Mexico	Postponed										
BOISE STATE	DNP										
UNLV	2	1-1	0-0	0-0	1-0-1	0	2	0	0	1	0
at Utah State	DNP										
NEW MEXICO	3	1-1	0-0	0-0	0-0-0	0	2	-1	0	0	0
at Colorado State	DNP										
NEVADA	DNP										
at San Jose State	DNP										
AIR FORCE	DNP										
UTAH STATE	DNP										
at Fresno State	DNP										
at Boise State	DNP										
SAN JOSE STATE	2	0-0	0-0	0-0	0-0-0	0	0	0	0	0	0
at Wyoming	DNP										
FRESNO STATE	DNP										
at Nevada											

MISCELLANEOUS STATS/SAN DIEGO STATE RECORD 2020-21 Season <u>Category</u> <u>Double-Figure Scoring</u> SDSU W/L Games SDSU W/I Games 0-0 0-0 15-Point Games 0-0 0-0 Led SDSU in Scoring 0-0 0-0 Led SDSU in Rebounding 0-0 0-0 Led SDSU in Assists 0-0 0-0 **Multiple Three-Pointers** 0-0 0-0 One Turnover or Less 8-0 **Consecutive Games** Current Long Consecutive Games Played Without Fouling Out 26 26* Scoring A Point 2* At Least One Three-Pointer 26* One Turnover or Less

BARNETT CAREER STATISTICS

PANI	ILII V	ANLLN JIF	11121162																
Year	G-GS	MinAvg.	FG-FGA	Pct.	3P-3PA	Pct.	FT-FTA	Pct.	OR	DR	Reb	Avg.	PF-D	AT	TO	BS	ST	Pts	Avg.
19-20	10-0	16-1.6	1-6	.167	0-1	.000	1-2	.500	0	0	0	0.0	5-0	2	2	0	1	3	0.3
20-21	8-0	17-2.1	2-3	.667	0-0	.000	0-0	.000	0	2	2	0.3	1-0	4	3	0	3	4	0.5
21-22	8-0	18-2.3	2-4	.500	0-0	.000	0-0	.000	1	1	2	0.3	0-0	1	1	0	1	4	0.5
TOTAL	26-0	51-2.0	5-13	.385	0-1	.000	1-2	.500	1	3	4	0.2	6-0	7	6	0	5	- 11	0.4

Points

Season 9 vs. Air Force (2/12/22)
Career 25 at Pepperdine (1/25/20)*

Rebounds

Season 7 vs. Fresno State (3/3/22) Career 11 vs. Santa Clara (2/15/18)*

<u>Assists</u>

Season 1 at Utah State (1/26/22)
Career 2 vs. Pacific (1/16/20)*
2 vs. Grambling (12/15/18)*

Field Goals

Season 4 vs. Georgetown (11/25/21)
Career 9 at Pepperdine (1/25/20)*
9 vs. Maine (11/16/19)*

Field Goals Attempted

Season 7 vs. Georgetown (11/25/21) Career 12 at Pepperdine (1/25/20)*

Three-Point Field Goals

Season Career

1 at San Francisco (2/27/20)* 1 at Pepperdine (1/25/20)* 1 vs. Pepperdine (2/1/18)*

Three-Point FG Attempted

Season 1 at Wyoming (2/28/22)
1 vs. UC Riverside (11/9/21)
Career 1 at Wyoming (2/28/22)
1 vs. UC Riverside (11/9/21)
1 vs. Santa Clara (3/5/20)*
1 at San Francisco (2/27/20)*
1 at Pepperdine (1/25/20)*
1 vs. Pepperdine (2/1/18)*
1 at San Diego (1/18/18)*
1 vs. Oklahoma (11/24/17)*
1 vs. Walla Walla (11/14/17)*

Free Throws

Season 3 vs. Fresno State (3/3/22) 3 vs. Air Force (2/12/22) 3 vs. New Mexico (1/31/22) Career 6 at Pepperdine (1/25/20)* 6 at San Diego (2/21/19)*

Free Throws Attempted

Season 8 vs. Fresno State (3/3/22)
Career 12 vs. Florida A&M (12/16/19)*

Steals

Season 1 vs. Utah State (2/15/22) 1 at Utah State (1/26/22)

Career 4 vs. Ball State (12/25/19)*

Blocked Shots

Season 111x; last vs. Fresno State (3/3/22)
Career 4 at Saint Mary's (1/30/20)*
4 at Santa Clara (1/6/18)*

Minutes Played

Season 22:23 vs. Fresno State (3/3/22) Career 38 at Santa Clara (1/6/18)*

* - at Portland



22 • TAHIROU DIABATE

FORWARD • 6-9 • 225 • SENIOR - TR (tuh-HERO DEE-uh-BOT-aye)
BAMAKO, MALI (TEIKYO NAGAOKA HIGH (NIIGATA, JAPAN)/PORTLAND)

Quick Hits

- A transfer who is immediately available and has one year of eligibility remaining.
- Opted out of the 2020-21 season.
- Has appeared in the scoring column in 100-of-111 career games & 67 of the last 73 games in
 which be has competed.
- Speaks five languages: Bambara (native language of Mali), English, French, Spanish and Japanese.

Season Highlights

- Made his Aztec debut vs. UC Riverside (11/9) with a block, two boards and one point.
- Versus Georgetown (11/25), had his best outing as an Aztec with 8 pts (4-of-7 FG) & 3 rebs (2 on the offensive glass) in 11 mins.
- Grabbed a season-high four rebounds vs. Long Beach State (11/30).
- Equaled his season-best with four rebounds at UNLV (1/1).
- Played a season-high 11:21 vs. UNLV (1/24) where he also grabbed a season-best 5 boards.
- Set a season-high playing 11:23 at Utah State (1/26) where he also established season-highs in steals and equaled a season-best in blocks.
- Played a season-high 15:03 vs. New Mexico (1/31).
- Snatched season-best of five offensive and seven boards overall against Fresno State (3/3) where
 he also recorded a season-high 22:23 of floor time.

As A Senior at Portland (2020-21 Season)

Did not compete.

As A Junior at Portland (2019-20 Season)

WCC Rankings: No. 7 in offensive rebounds, No. 8 in blocks, No. 17 in rebounds

- A starter in all 31 games in which he appeared.
- Shot .500+ in 23 games, including a streak of 15 games from: at San Jose State (11/10)-to-vs.
 San Francisco (1/4).
- Led the team in offensive boards and ranked No. 2 in FG%, blocks, rebounds, defensive boards, FTA, FTM & FGM.

As A Sophomore at Portland (2018-19 Season)

WCC Rankings: No. 13 in blocks

- Led the team with a .544 FG% and ranked No. 2 in offensive rebounds & blocks.
- Ranked in the top-5 on the squad in steals, rebounds, points, FGA, FGM, FTM.

As A Freshman at Portland (2017-18 Season)

WCC Rankings: No. T-11 in blocks

- Made his collegiate debut vs. Portland State (11/11).
- Reached double-figure scoring eight times, including a season-high 19 points vs. Pepperdine (2/1).

Trending

- Per 40 minutes played this season is averaging 10.7 points, 11.4 rebounds and 2.5 blocks.
- In 18 career games against Mountain West opposition, four of which came while he was at Portland, shoots 47.7 percent (21-of-44 FG) and averages 3.1 points and 2.8 rebounds.
- One of four active 6-9 or taller players who began their collegiate career in 2017-18 to have a
 career field goal percentage of at least .539, 3-point percentage of at least .333 and a minimum of 428 rebounds.
- In 60 home games in his career averages 6.2 points, 3.7 rebounds and 0.9 blocks.
- In 41 career true road games, is shooting .513 (115-of-224) and averages 6.9 points & 4.0 rebounds.
- In games in which he has at least one block, averages 7.0 points, 4.4 boards, and 1.5 swats.
- Did not play from Dec. 4 (at Michigan) to Dec. 17 (vs. Saint Mary's), a span of three games. It's the first time in his collegiate career that he had missed consecutive games.

Opponent	GS MP	FG	3FG	FT	O-D-R	PF	TP	Α	TO	S	В
UC RIVERSIDE	10	0-1	0-1	1-2	0-2-2	1	1	0	0	0	_ <u>-</u>
at Brigham Young	10	0-1	0-0	1-2	0-3-3	1	1	0	0	0	0
ARIZONA STATE	4	0-2	0-0	0-0	0-0-0	1	0	0	0	0	0
UT ARLINGTON	DNP										
vs. Georgetown	11	4-7	0-0	0-0	2-1-3	2	8	0	1	0	0
vs. Southern California	3	0-0	0-0	0-0	0-1-1	1	0	0	1	0	0
LONG BEACH STATE	10	1-4	0-0	1-2	2-2-4	_1_	3	0	0	0	_1
at Michigan	INJ										_
CAL STATE FULLERTON	INJ										
vs. Saint Mary's	DNP										
UC SAN DIEGO	5	1-1	0-0	0-0	1-0-1	0	2	0	0	0	_1
SAN DIEGO CHRISTIAN	Canceled										_
at UNLV	5	0-4	0-0	0-0	2-2-4	0	0	0	0	0	0
COLORADO STATE	8	0-0	0-0	0-0	0-2-2	4	0	0	0	0	_1
at New Mexico	Postponed										_
BOISE STATE	5	1-1	0-0	0-0	0-1-1	0	2	0	0	0	_1
UNLV	11	1-1	0-0	0-0	1-4-5	4	2	0	0	0	_1
at Utah State	- 11	1-2	0-0	0-0	0-2-2	2	2	1	_1_	1_	0
NEW MEXICO	15	1-3	0-0	3-4	0-3-3	4	5	0	0	0	_1
at Colorado State	9	2-6	0-0	0-0	3-1-4	3	4	0	_1_	0	0
NEVADA	6	1-3	0-0	0-0	1-0-1	2	2	0	1	0	_1
at San Jose State	DNT										_
AIR FORCE	9	3-3	0-0	3-4	1-4-5	2	9	0	_1_	0	_1
UTAH STATE	6	0-2	0-0	0-0	0-1-1	_1_	0	0	0	1	0
at Fresno State	8	0-1	0-0	0-0	0-0-0	2	0	0	0	0	0
at Boise State	4	0-0	0-0	0-0	0-1-1	1	0	0	0	0	0
SAN JOSE STATE	DNP										_
at Wyoming	9	1-2	0-1	0-2	0-1-1	1	2	0	0	0	_1
FRESNO STATE	22	1-3	0-0	3-8	5-2-7	4	5	0	2	0	_1
at Nevada											

MISCELLANEOUS STATS/PORTLAND & SAN DIEGO STATE RECORD

2021-	22 Season		Career	
Category	Games	SDSU W/L	Games	SDSU & UP W/L
Double-Figure Scoring	0	0-0	26	7-19
15-Point Games	0	0-0	7	2-5
Led SDSU in Scoring	0	0-0	8	1-7
Led SDSU in Rebounding	0	0-0	20	4-16
Led SDSU in Assists	0	0-1	1	0-1
One Turnover or Less	20	14-6	69	32-37

	Consecutive Games	Current	Lone
	Consecutive Games Played	2	7
•	Without Fouling Out	21	28
	Scoring A Point	2	3.
	One Turnover or Less	-	20

^{* -} Denotes an active streak

DIAB	ATE CA	<u>REER STA</u>	<u> </u>															* - at Po	rtland
Year	G-GS	MinAvg.	FG-FGA	Pct.	3P-3PA	Pct.	FT-FTA	Pct.	OR	DR	Reb	Avg.	PF-D	ΑT	TO	BS	ST	Pts	Avg.
17-18*	30-22	593-19.8	80-142	.563	1-4	.250	30-57	.526	43	82	125	4.2	73-2	4	34	24	19	191	6.4
18-19*	32-17	443-13.8	74-136	.544	0-0	.000	33-65	.508	32	70	102	3.2	85-2	4	45	24	17	181	5.7
19-20*	31-31	635-20.5	118-214	.551	2-3	.667	61-107	.570	55	102	157	5.1	93-5	13	62	25	19	299	9.6
21-22	21-0	181-8.6	18-47	.383	0-2	.000	12-24	.500	18	33	51	2.4	37-0	1	8	- 11	2	48	2.3
TOTAL	114-70	1,850-16.2	290-539	.538	3-9	.333	136-253	.538	148	287	435	3.8	284-9	22	149	84	57	719	6.3

SFASON/CARFFR HIGHS

9 vs. UT Arlington (11/20/21) Season 12 vs. San Jose State (2/8/21)

Rebounds

8 at San Jose State (2/9/22) 8 at San Jose State (2/9/22) 8 vs. Catholic University (12/12/17)*

Assists

2 vs. Utah State (2/15/22) 2 at San Jose State (2/9/22) 3 vs. UC Irvine (11/27/20) Career

Field Goals

3 at Boise State (2/22/22) 3 at Fresno State (2/19/22) 3 at San Jose State (2-9-22) 3 vs. Nevada (2/6/22) 5 vs. Pepperdine (12/6/20)

Field Goals Attempted

5 vs. Cal State Fullerton (12/8/21) 7 at Utah State (1/16/21)

Three-Point Field Goals

1 at Boise State (2/22/22) 1 at Fresno State (2/19/22) 1 vs. New Mexico (1/31/22) 1 vs. UNLV (1/24/22) 1 vs. Saint Mary's (12/17/21) 1 vs. Cal State Fullerton (12/8/21) 1 vs. Arizona State (11/18/21) 1 vs. UC Riverside (11/9/21)

1-19x; last: at Boise State (2/22/22)

Three-Point FG Attempted

Career

3 vs. Cal State Fullerton (12/8/21) 3 vs. Georgetown (11/25/21) 3 vs. UC Riverside (11/9/21) 3 vs. Cal State Fullerton (12/8/21) Career 3 vs. Georgetown (11/25/21) 3 vs. UC Riverside (11/9/21) 3 vs. Boise State (2/25/21) 3 at Utah State (1/14/21) 3 vs. UC Irvine (11/27/20)

Free Throws

5 vs. UT Arlington (11/20/21) Season 8 vs. San Jose State (2/8/21) Career

Free Throws Attempted

6 vs. UT Arlington (11/20/21) Season Career 10 vs. San Jose State (2/8/21)

Career

Steals 1 at Wyoming (2/28/22) Season 1 vs. San Jose State (2/25/22) 1 vs. Utah State (2/15/22)

1 at San Jose State (2/9/22) 1 vs. Boise State (1/22/22) 1 vs. Saint Mary's (12/17/21)

1 vs. Cal State Fullerton (12/8/21) 3 vs. Pepperdine (12/6/20)

Blocked Shots

3 vs. UC Riverside (11/9/21) 3 vs. UC Riverside (11/9/21)

Minutes Played

29:20 vs. Cal State Fullerton (12/8/21) 29:20 vs. Cal State Fullerton (12/8/21)

*-at Maryland

23 • JOSHUA TOMAIC

FORWARD • 6-9 • 230 • SENIOR - 1L LANZAROTE, CANARY ISLANDS, SPAIN (CANARIAS ACADEMY/MARYLAND)

2020-21 - Mountain West Scholar-Athlete, Academic All-Mountain West, Aztec Scholar-Athlete

Quick Hits

- Is reported to be the first Canarian to compete for an NCAA collegiate basketball program.
- Speaks Spanish, English, German and Croatian.
- Has a 7-1 wing span and can play with his back to the basket, step out and hit from long range as well as run the floor.
- In his first 28 games at SDSU had 128 pts. versus 83 total points in 62 appearances in his three seasons at Maryland and, through his first 24 games as an Aztec had more than doubled his highest single-season point total (57 pts as a freshman in 26 games).

Season Highlights

- Set a career-high with three blocks in the season opener vs. UC Riverside (11/9).
- Was 5-of-6 from the line, scored 9 points and grabbed 4 boards, all season-bests vs. UT Arlington
- Logged a career-high 29:20 vs. Cal State Fullerton (12/8).
- Scored seven points in nine minutes vs. UNLV (1/24) where he was 2-of-4 from the floor, had a 3-pointer and was 2-of-2 from the charity stripe.
- Against New Mexico (1/31), had his third game of the year with multiple blocks 2 vs. the Lobos.
- Had arguably his best game of the year vs. Nevada (2/6) with 8 points, 5 boards and a block and shots .750 (3-of-4) FG.
- At San Jose State (2/9) equaled his career-high with 8 rebounds.
- Was 3-of-3 at Fresno State (2/19), his best percentage shooting game of the season.

As a Senior (2020-21 Season)

- Made Aztec debut vs. No. 22/21 UCLA (11/25) & in 15 minutes grabbed 3 rebs, had one assist and one steal along with 9 pts.
- Set a career-best with 12 points vs. San Jose State (2/8), including going 8-of-10 from the line and equaled his season-high with 7 rebounds.
- .505 FG percentage ranked No. 2 on the team among those with at least double-digit FG attempts.

As a Junior at Maryland (2019-20 Season)

- Appeared in 16 games, all off the bench.
- Shot .727 (8-of-11) from the floor.
- Scored eight of his 18 points on the season (44.4 percent) in the final three games of the year.
- Played a key role in helping Maryland win a share of the 2020 Big Ten RS championship.

As A Sophomore at Maryland (2018-19 Season)

- Appeared in 21 games with one starting assignment, vs. Radford.
- Grabbed a season-high five boards vs. North Carolina A&T, which included a season-best two on the offensive glass.

As A Redshirt Freshman at Maryland (2017-18 Season)

- Appeared in 26 games with one start coming at Indiana.
- Totaled four games with five or more rebounds, including a career-best eight vs. Catholic University.
- In three games, vs. Catholic University, Iowa and Wisconsin, ripped down a season and career-high three offensive rebounds.

As A Freshman at Maryland (2016-17 Season)

- Utilized his redshirt season.
- Represented Spain in the 2017 FIBA Americas U19 Championships in Cairo, Egypt.

- In his last 9 games is averaging 4.2 points on 16-of-22 FG (.727), 2-of-3 from distance and 4-of-5 FT (.800), with 2.7 rebounds and 0.4 blocks.
- This season, per 40 minutes, averages 9.6 points, 6.3 rebounds, 1.5 blocks and 1.4 assists.
- When he has multiple blocks in his career, the team is undefeated, and shoots .563 from the field, averages 2.1 blocks and is 8-0.
- In games in which he has grabbed a minimum of 4 rebounds, his team is 19-4 & he is averaging 6.2 points on 50-of-77 shooting (.649) in those contests & 5.1 boards.

	2021-22	GAM	E-BY	GAN	ae sta	TIST	ICS				
Opponent	GS MP	FG	3FG	FT	O-D-R	PF	TP	Α	TO	s	В
UC RIVERSIDE	18	1-3	1-3	1-2	0-1-1	-1	4	1	1	0	3
at Brigham Young	15	0-1	0-1	0-0	0-3-3	0	0	0	0	0	0
ARIZONA STATE	11	1-2	1-1	0-0	1-0-1	1	3	0	1	0	0
UT ARLINGTON	22	2-2	0-0	5-6	3-1-4	2	9	0	3	0	0
vs. Georgetown	10		0-3	0-0	0-1-1	0	0	0	0	0	_1
vs. Southern California	8	0-3	0-1	0-0	0-0-0	1	0	1	0	0	0
LONG BEACH STATE	17	0-1	0-1	0-0	1-0-1	2	0	0	0	0	2
at Michigan	16		0-0	0-1	1-1-2	1	2	1	1	0	_1
CAL STATE FULLERTON	29		1-3	0-2	2-2-4	1	5	1	1	1	0
vs. Saint Mary's	8		1-1	0-0	0-0-0	3	3	0	_1_	1	0
UC SAN DIEGO	12	1-1	0-0	0-0	1-2-3	0	2	1	0	0	0
SAN DIEGO CHRISTIAN	Canceled										
at UNLV	8	0-0	0-0	0-0	0-0-0	2	0	0	0	0	0
COLORADO STATE	INJ										
at New Mexico	Postpone										
BOISE STATE	6		0-1	0-0	1-0-1	_1_	0	0	0	1	0
UNLV	9		1-2	2-2	1-2-3	0		1	_1_	0	0
at Utah State	6		0-0	0-0	0-0-0	1	0	0	2	0	0
NEW MEXICO	14		1-2	2-2	0-2-2	2	5	_1	0	0	2
at Colorado State	7	0-3	0-1	0-0	0-1-1	0	0	0	_1_	0	0
NEVADA	21	3-4	0-0	2-3	2-3-5	0	8	0	0	0	_1
at San Jose State	17	3-4	0-0	2-2	2-6-8	4	8	2	_1_	0	_1
AIR FORCE	9		0-0	0-0	0-2-2	1	4	0	2	0	0
UTAH STATE	5		0-0	0-0	1-0-1	_1_	2	2	_1_	1	_1
at Fresno State	12	3-3	1-1	0-0	1-1-2	2	7	0	2	0	0
at Boise State	13		1-1	0-0	2-0-2	3	7	0	3	0	0
SAN JOSE STATE	14		0-0	0-0	0-1-1	2	2	0	_1_	1	0
at Wyoming	5		0-0	0-0	0-0-0	3	0	0	0	1	0
FRESNO STATE	11	0-2	0-1	0-0	0-3-3	0	0	0	1	0	0
at Nevada											

(toe-MY-itch)

MISCELLANEOUS STATS/MARYLAND & SAN DIEGO STATE RECORD

2021-	22 Season		Career	
Category	Games	SDSU W/L	Games	UM & SDSU W/L
Double-Figure Scoring	0	0-0	3	2-1
15+ Point Games	0	0-0	0	0-0
Led SDSU in Scoring	0	0-0	0	0-0
Led SDSU in Rebounding	1	1-0	4	4-0
Led SDSU in Assists	0	0-0	1	1-0
10+ Rebound Games	0	0-0	0	0-0

Consecutive Games	Current	Long
Consecutive Games Played	14	43
Without Fouling Out	40	75
Scoring A Point	-	14
Double Figure Scoring	-	1
With At Least One Assist	-	4
Consecutive Starts	-	

^{* -} Denotes an active streak

TOM	AIĆ CAI	REER STAT	ISTICS															* - at /	<u>Naryland</u>
Year	G-GS	MinAvg.	FG-FGA	Pct.	3P-3PA	Pct.	FT-FTA	Pct.	OR	DR	Reb	Avg.	PF-D	AT	TO	BS	ST	Pts	Avg.
17-18*	26-1	230-8.8	20-31	.645	7-15	.467	10-17	.588	17	30	47	1.8	21-0	8	10	6	0	57	2.2
18-19*	20-1	71-3.6	4-9	.444	0-1	.000	0-1	.000	5	11	16	0.8	10-0	0	5	3	0	8	0.4
19-20*	16-0	71-4.4	8-11	.727	0-2	.000	2-4	.500	4	4	8	0.5	12-0	0	0	1	0	18	1.1
20-21	28-1	443-15.8	49-97	.505	5-23	.217	25-36	.694	40	53	93	3.3	74-1	17	22	12	17	128	4.6
21-22	26-0	322-12.4	28-58	.483	8-23	.348	14-20	.700	19	32	51	2.0	34-0	- 11	23	12	6	78	3.0
TOTAL	116-3	1,139-9.8	109-206	.529	20-64	.313	51-78	.654	85	130	215	1.9	151-1	36	60	34	23	289	2.5

Season 19 vs. UC San Diego (12/22/21) Career 19 vs. UC San Diego (12/22/21)

Rebounds

13 vs. San Jose State (2/25/22) Season 13 vs. Saint Mary's (12/17/21) Career 15 at Arizona State (12/10/20)

<u>Assists</u>

2 vs. Air Force (2/12/22) 2 at Colorado State (2/4/22) 2 vs. Cal State Fullerton (12/8/21) 2 vs. Long Beach State (11/30/21)

2 vs. UC Riverside (11/9/21) 4 vs. San José State (3/2/19)

Field Goals

9 vs. UC San Diego (12/22/21) Season Career 9 vs. UC San Diego (12/22/21)

Field Goals Attempted

14 at UNLV (1/1/22) Season Career 14 at UNLV (1/1/22)

Three-Point Field Goals

1 vs. Arizona State (11/18/21) Season 1 vs. Arizona State (11/18/21)

Three-Point FG Attempted

1 at Fresno State (2/19/22) 1 at Michigan (12/4/21) 1 vs. Long Beach State (11/30/21) 1 vs. Arizona State (11/18/21)

2 at Arizona State (12/10/20) Career

Free Throws

6 at Wyoming (2/28/22) 6 at Brigham Young (11/12/21) 8 vs. Nevada (1/7/21) Caree

Free Throws Attempted

12 at Brigham Young (11/12/21) 10 vs. Nevada (1/7/21) Career

Steals

5 vs. New Mexico (1/31/22) Season 5 vs. New Mexico (1/31/22) Career

Blocked Shots

4 vs. New Mexico (1/31/22) 4 at UNLV (1/1/22) 4 vs. Georgetown (11/25/21)

Career 6 vs. Saint Mary's (12/22/20)

Minutes Played

34:12 vs. Utah State (2/15/22) Season 34:12 vs. Utah State (2/15/22) Career

IN THE SDSU RECORD BOOK

CAREER

Blocked Shots

No. 3 - 157

FRESHMAN

Blocked Shots

No 4 - 39 Rebounds

No. 8 - 187

NATHAN MENSAH

FORWARD • 6-10 • 230 • SENIOR - 3L LABADI, ACCRA, GHANA (FINDLEY PREP (NEV.)) (MENSE-ah)

2020-21 - Honorable Mention All-Mountain West, Mountain West All-Defensive Team, Dr. Jim Malik Academic Achievement Award. Aztec Scholar-Athlete

2019-20 - Aztec Scholar-Athlete; 2018-19 - Aztec Scholar-Athlete

Rankings (through the games of March 3)

- NCAA No. 36 Blocks per Game (2.1), No. 39 Blocks (57), No. 148 Rebounds per Game (7.1), No. 178 - Offensive Rebounds per Game (2.3), No. 183 - Rebounds (193), No. 211 -Defensive Rebounds per Game (4.9)
- MW No. 1 Blocks (2.11/q), No. 6 Offensive Rebounds (2.26/q), No. 7 Rebounds (7.15/q), No. 8 - Defensive Rebounds (4.89/q)

- With 11 rebounds vs. Long Beach State (11/30) became the seventh player in the Dutcher/Fisher era (since the start of the 1999-00 season) to score 500 points, grab 500 rebounds and block 100 shots as an Aztec.
- Enters the Nevada game No. 3 on the program's career blocks list with 157 and is No. 39 among active Division I shot blockers.
- Against Long Beach State grabbed 11 rebounds without scoring a point. He is the only Aztec, since the start of the 1996-97 season, to grab double-digit rebounds in a game but not appear in the
- At UNLV (1/1), defensively, according to Synergy Sports, did not allow a point, with his defensive assignment going 0-for-6 from the field in 28:43 of action.

Season Highlights

- Led the team, and equaled his career-high with 18 points at Brigham Young (11/12).
- Was a rebound shy of a double double (10 pts, 9 rebs) vs. Arizona State (11/18).
- In two games in the Paycom Wooden Legacy averaged 6.0 pts, 6.5 rebounds, 3.5 blocks & 1.0 steals in 25 mins per game and shot .455 from the floor.
- Had seven blocks in two games (50 minutes played) in the Paycom Wooden Legacy, an average of 5.6 blocks per 40 minutes played.
- Snatched a then season-best 11 rebounds vs. Long Beach State (11/30).
- Pulled down a season-high 13 boards vs. Saint Mary's (12/17).
- Set a career-best with 19 points vs. UC San Diego (12/22) where he sank a single-game high 9 FGs.
- Scored 10 points & grabbed 9 boards vs. Boise State (1/22).
- Established a career-best with 5 steals vs. New Mexico (1/31) and added four blocks.
- Had back-to-back double digit rebounding games (at Boise State 2/22 & vs. San Jose State 2/25).

As A Junior (2020-21 Season)

MW Rankings: 3rd in blocks, 9th in offensive rebounds, 9th in rebounds, 14th in defensive rebounds NCAA Rankings: 64th in blocks, 97th in blocks per game, 170th in rebounds, 251st in offensive rebounds per game, 314th in rebounds per game, 333rd in double doubles

Was one of three players in Div. I to record at least 18 points, 13 rebounds and 6 blocks in a game (vs. Saint Mary's, 12/22) and among them had the best shooting .889 (8-of-9 FGs) & free throw percentage 1.000 (2-of-2).

As A Sophomore (2019-20 Season)

- Due to an injury, was limited to competition in the first 13 games of the season, all starts.
- Despite the limited number of games he played, his 22 blocks would have still ranked ninth in the MW and extrapolated out to 32 games, he would have led the league with 54 blocks.

As A Freshman (2018-19 Season)

MW Rankings: 5th in blocks, 10th in offensive rebounds, 16th in rebounds.

- Made his collegiate debut against Arkansas-Pine Bluff.
- 187 rebounds and a team-leading 39 blocks rank eighth and fourth, respectively, in SDSU's Division I freshman record book.

- One of five player overall, and one of four 6-10 or taller players nationally who in 27 or fewer games has blocked at least 55 shots and has at least one made 3-pointer.
- The only player who stands 6-10 or taller with a game with at least five steals and four blocks (vs. New Mexico, 1/31/22) and since the 1996-97 season is the second Aztec (Matt Watts vs. San Jose State. 2/27/99).
- Had at least one block (50 total) in 24 straight games, snapped at Colorado State (2/4), & has at least one block in 35 of his last 38 contests.
- His 1.53 blocks per game for his career is the fourth highest among Aztecs who have at least 100 rejections and is higher than SDSU Hall of Fame inductee Michael Cage (1.05).
- Has recorded multiple blocks in 17 of the last 24 games for a total of 53 swats in that time (2.2 blocks per contest). Has at least one block in 42-of-53 MW games & has multiple blocks in 23 of those 42, including matching his career-high 4 in a MW game: at UNIV (1/1) & vs. New Mexico (1/31).

MENCAH CARFER STATISTICS

IAIFIA	JAII V	ANLLN JIA																	
Year	G-GS	MinAvg.	FG-FGA	Pct.	3P-3PA	Pct.	FT-FTA	Pct.	OR	DR	Reb	Avg.	PF-D	AT	TO	BS	ST	Pts	Avg.
18-19	34-20	642-18.9	72-133	.541	0-0	.000	46-65	.708	80	107	187	5.5	94-4	20	22	39	9	190	5.6
19-20	13-13	263-20.2	37-60	.617	0-0	.000	16-25	.640	27	62	89	6.8	30-0	4	14	22	10	90	6.9
20-21	28-27	600-21.4	88-152	.579	0-3	.000	51-85	.600	56	114	170	6.1	75-2	16	32	39	16	227	8.1
21-22	27-27	675-25.0	80-166	.482	1-4	.250	38-69	.551	61	132	193	7.1	71-2	17	37	57	25	199	7.4
TOTAL	102-87	2,181-21.4	277-511	.542	1-7	.143	151-244	.619	224	415	639	6.3	270-8	57	105	157	60	706	6.9

	2021-	-22 (SAMI	E-BY-	GAN	ne sta	TIST	ICS				
Opponent	GS	MP	FG	3FG	FT	O-D-R	PF	TP	Α	то	s	В
UC RIVERSIDE	*	24	4-4	0-0	0-2	1-9-10	1	8	2	1	1	2
at Brigham Young	*	23	6-7	0-0	6-12	4-4-8	4	18	0	2	0	1
ARIZONA STATE	*	30	3-5	1-1	3-4	2-7-9	2	10	1	1	0	_1
UT ARLINGTON	*	21	3-8	0-0	3-5	2-2-4	3	9	1	5	0	3
vs. Georgetown	*	23	1-5	0-0	2-2	2-4-6	2	4	0	2	1	4
vs. Southern California	*	27	4-6	0-0	0-3	1-6-7	2	8	0	0	1	3
LONG BEACH STATE	*	22	0-3	0-1	0-0	2-9-11	4	0	2	2	2	2
at Michigan	*	26	2-5	0-1	0-0	1-4-5	2	4	0	2	0	2
CAL STATE FULLERTON	*	32	2-5	0-0	2-4	5-4-9	1	6	2	4	2	3
vs. Saint Mary's	*	30	2-10	0-0	1-2	5-8-13	3	5	0	2	2	3
UC SAN DIEGO	*	26	9-12	0-0	1-2	2-7-9	1	19	0	0	0	2
SAN DIEGO CHRISTIAN	Ca	nceled										_
at UNLV	*	29	3-14	0-0	4-8	5-2-7	2	10	1	1	0	4
COLORADO STATE	*	23	0-2	0-0	0-0	0-3-3	4	0	0	1	2	_1
at New Mexico		stponed										
BOISE STATE	*	33	5-11	0-0	0-1	2-7-9	2	10	0	1	0	_1
UNLV	*	24	4-10	0-0	0-0	0-5-5	2	8	1	1	0	3
at Utah State	*	19	2-3	0-0	0-0	0-4-4	4	4	0	1	2	2
NEW MEXICO	*	20	1-4	0-0	3-4	1-2-3	2	5	1	3	5	4
at Colorado State	*	23	2-5	0-0	0-0	4-3-7	3	4	2	0	1	0
NEVADA	*	17	1-3	0-0	2-2	1-1-2	4	4	0	3	0	_1
at San Jose State	*	23	3-4	0-0	1-2	3-3-6	2	7	0	2	1	_1
AIR FORCE	*	28	6-7	0-0	2-2	4-2-6	2	14	2	0	1_	3
UTAH STATE	*	34	4-7	0-0	0-2	3-5-8	1	8	0	1	1	0
at Fresno State	*	20	2-4	0-1	0-1	1-2-3	4	4	0	1	2	3
at Boise State	*	27	6-10	0-0	1-2	3-8-11	5	13	0	0	1	3
SAN JOSE STATE	*	25	4-6	0-0	0-2	4-9-13	1	8	1	0	0	_1
at Wyoming	*	27	0-2	0-0	6-6	1-8-9	3	6	0	0	0	2
FRESNO STATE	*	18	1-4	0-0	1-1	2-4-6	5	3	1	1	0	2
at Nevada												_

MISCELLANEOUS STATS/SAN DIEGO	STATE RECORD
2021-22 Season	Career

Category	Games	SDSU W/L	Games	SDSU W/L
Double-Figure Scoring	7	4-3	27	22-5
15-Point Games	2	1-1	7	6-1
Double-Doubles	1	0-1	6	5-1
10-Rebounding Games	5	4-1	14	13-1
Led SDSU in Scoring	5	2-3	8	4-4
Led SDSU in Rebounding	14	10-4	38	29-9
Led SDSU in Assists	11	1-0	11	1-0
One Turnover or Less	17	12-5	73	53-20

Consecutive Games	Current	Lon
Double-Figure Scoring	-	
Double-Figure Rebounding		
Consecutive Games Played	55	55
Without Fouling Out	-	2
Scoring A Point	14	3
With A Block	5	2
One Turnover or Less	7	1

^{* -} Denotes an active streak

Points

Season 10 vs. Colorado State (1/8/22) Career 14 at Air Force (1/22/21)

Rebounds

Season 8 at Colorado State (2/4/22) 8 vs. Colorado State (1/8/22) 8 at UNLY (1/1/22)

8 at Colorado State (2/4/22) 8 vs. Colorado State (1/8/22) 8 at UNLV (1/1/22)

<u>Assists</u>

Career

Season 3 vs. Colorado State (1/8/22)
Career 3 vs. Colorado State (1/8/22)
3 vs. Pepperdine (12/6/20)
3 at UNIV (3/14/19)
3 at Utah State (2/26/19)
3 at Colorado State (2/12/19)

Field Goals

Season 4 vs. Colorado State (1/8/22) 4 at UNLV (1/1/22) 4 vs. Southern California (11/26/21)

Career 5 at Air Force (1/22/21)

Field Goals Attempted

Season 8 vs. Colorado State (1/8/22) 8 at UNLV (1/1/22) Career 9 vs. UCLA (11/25/20) 9 at Brigham Young (11/9/19)

Three-Point Field Goals

| Season | 1 vs. Long Beach State (11/30/21) |
| 1 vs. Southern California (11/26/21) |
| 1 vs. Long Beach State (11/30/21) |
| 1 vs. Southern California (11/26/21) |
| 1 vs. Nevada (11/7/21) |
| 1 vs. Pepperdine (12/6/20) |
| 1 vs. UNLV (1/26/19) |
| 1 vs. New Mexico (1/15/19) |
| 1 vs. Brown (12/29/18) |

Three-Point FG Attempted

Season 2 vs. Long Beach State (11/30/21)
Career 3 vs. Pepperdine (12/6/20)

Free Throws

Season 2 vs. UNLV (1/24/22) 2 vs. Colorado State (1/8/22) Career 4 at Air Force (1/22/21) 4 vs. UC Irvine (11/27/20) 4 vs. Brown (12/29/18)

Free Throws Attempted

Season 4 vs. Boise State (1/22/22) 4 vs. Colorado State (1/8/22) Career 8 vs. UC Irvine (11/27/20)

<u>Steals</u>

Season 4 at UNLV (1/1/22) Career 4 at UNLV (1/1/22) 4 at Colorado State (2/12/19)

Blocked Shots

Season 2 at Wyoming (2/28/22) 2 vs. Colorado State (1/8/22)

Career 2 - 8x; last: at Wyoming (2/28/22)

Minutes Played

Season 26:23 vs. Colorado State (1/8/22) Career 26:23 vs. Colorado State (1/8/22)



33 • AGUEK AROP

FORWARD ● 6-6 ● 220 ● SENIOR - 3L OMAHA, NEB. (OMAHA SOUTH HIGH) (ah-GWUK ah-ROPE)

Rankings (through the games of March 3)

• MW - No. 10 - Offensive Rebounds (1.57/g)

Quick Hits

- Only Aztec in the previous two years (2019-20 & 2020-21) to grab more offensive than defensive rebounds (56 offensive, 40 defensive).
- Grabbed 56 offensive rebounds in 496 minutes in the last two seasons, an average of 4.5 offensive boards per 40 minutes played.
- For his career, has offensive (123) and defensive rebounds (127).
- Named the 2016 Nebraska Gatorade Player of the Year after leading Omaha South Prep to a Class
 A state title and a 28-1 record as a junior in high school.

Season Highlights

- Made his season debut at Brigham Young (11/12) where he was 2-of-2 from the field (4 pts), grabbed three boards, had two steals and an assist.
- In the Paycom Wooden Legacy averaged 6.5 pts. 4.5 rebs. & 1.5 steals in 17.5 minutes & shot .600 from the floor, incl. his first 3-pointer in the last 15 appearances.
- Played a season-high 22:06 at UNLV (1/1), grabbed a career-high 8 rebs & matched a career-high 4 steals

As a Junior in 2020-21

- Limited to 20 games, including earning his first seven career starts.
- In 9-of-20 games, totaled more offensive than defensive boards, including a season and career-high five offensive boards vs. San Jose State (2/8).
- For the second consecutive season grabbed more offensive (30) than defensive rebounds (16).
- Scored a career-high 14 points at Air Force (1/22) where he went 5-of-5 from the floor and 4-of-6 from the line

As a Sophomore in 2019-20

- Due to injury was limited to 22 games, all off the bench.
- From the floor shot 50.0 percent (32-of-64).
- The only Aztec to record more offensive rebounds (26) than defensive boards (24).
- In 11-of-22 games he had either more offensive than defensive rebounds or the two stats were
 equal.
- In the final six games of the season went 12-of-17 (70.6 percent) from the floor with 12 rebounds, seven on the offensive class. four blocks and three steals in 12.4 minutes per game.

As a Freshman in 2018-19

- Made his collegiate debut in the opener vs. Arkansas Pine-Bluff grabbing 2 boards in nine minutes.
- Had at least one offensive rebound in 10-of-11 games to finish the season.
- Had 83 rebounds in just 453 minutes during the season (7.3 rebounds per 40 minutes).

Trending

- In 13 MW games this year, is averaging 3.2 points, 3.6 rebounds, 0.9 steals, 0.7 assists & 0.5 blocks in 14.9 minutes per game.
- In his last 18 games has gone 23-of-53 (.434) from the field, has grabbed 63 rebounds (3.5/g), 28 on the offensive glass, and totaled 18 steals.
- In 55-of-94 career games, his defensive boards are fewer than or equal to his offensive rebounds.
- When he totals more offensive than defensive boards in a game (29 times), SDSU is 24-5 and in games where his offensive rebounds are greater than or equal his defensive numbers (55 times) SDSU is 44-11.
- Per 40 minutes played this year, is averaging 9.4 points, 9.9 rebounds, 2.9 steals & 1.5 assists.

	ZUZ1-ZZ G	AMI	-R J-	UAN	IF 214	1121	IC				
Opponent	GS MP	FG	3FG	FT	O-D-R	PF	TP	Α	TO	S	В
UC RIVERSIDE	DNP										
at Brigham Young	13	2-2	0-0	0-0	1-2-3	3	4	1	0	2	0
ARIZONA STATE	6	0-1	0-1	0-0	2-0-2	0	0	0	2	0	0
UT ARLINGTON	DNP										_
vs. Georgetown	14	2-3	0-0	0-3	2-1-3	0	4	0	1	1	0
vs. Southern California	21	4-7	1-1	0-0	3-3-6	4	9	0	0	2	0
LONG BEACH STATE	10	1-3	1-2	0-0	1-0-1	_1_	3	0	0	0	0
at Michigan	11	0-1	0-0	0-0	1-3-4	0	0	0	1	0	0
CAL STATE FULLERTON	INJ										
vs. Saint Mary's	11	1-5	0-0	1-2	3-2-5	1	3	1	2	2	0
UC SAN DIEGO	7	1-2	0-0	1-1	0-0-0	2	3	0	1	2	0
SAN DIEGO CHRISTIAN	Canceled										_
at UNLV	22	4-8	0-1	1-3	2-6-8	3	9	0	1	4	0
COLORADO STATE	26	4-8	0-1	2-4	5-3-8	2	10	3	2	1	2
at New Mexico	Postponed										_
BOISE STATE	22	0-1	0-1	1-4	1-1-2	4	1	2	0	3	0
UNLV	10	0-0	0-0	2-2	1-2-3	0	2	1	_1_	0	0
at Utah State	8	0-0	0-0	0-0	0-0-0	1	0	0	0	0	0
NEW MEXICO	INJ										_
at Colorado State	23	2-4	0-0	0-0	4-4-8	4	4	0	2	0	1
NEVADA	DNP										_
at San Jose State	DND										_
AIR FORCE	8	0-0	0-0	0-0	0-1-1	1	0	0	1	0	_1
UTAH STATE	16	3-3	0-0	2-2	2-3-5	2	8	1	0	0	0
at Fresno State	8	0-0	0-0	0-0	0-0-0	0	0	0	0	0	0
at Boise State	15	1-4	0-0	0-0	1-3-4	0	2	0	0	2	0
SAN JOSE STATE	10	0-1	0-0	0-1	2-0-2	0	0	2	0	0	0
at Wyoming	20	0-3	0-0	0-0	1-3-4	1	0	0	1	1	2
FRESNO STATE	7	2-3	0-0	1-2	1-1-2	0	5	0	1	1	0
at Nevada											

2021 22 CAME BY CAME STATISTICS

MISCELLANEOUS	STATS/SA	AN DIEGO STAT	TE RECORD	
	22 Season		Career	
Category	Games	SDSU W/L	Games	SDSU W/L
Double-Figure Scoring	1	1-0	5	4-1
15-Point Games	0	0-0	0	0-0
Led SDSU in Scoring	0	0-0	0	0-0
Led SDSU in Rebounding	2	1-1	4	2-2
Led SDSU in Assists	0	0-0	3	2-1
Multiple Steals	7	3-4	12	7-5

12-5

Consecutive Games	Current	Long
Consecutive Games Played	7	17
Without Fouling Out	91	91*
Scoring A Point	1	16
One Turnover or Less	7	12

^{&#}x27; - Denotes an active streak

One Turnover or Less

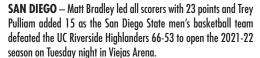
AROP CAREER STATISTICS

Year	G-GS	MinAvg.	FG-FGA	Pct.	3P-3PA	Pct.	FT-FTA	Pct.	OR	DR	Reb	Avg.	PF-D	AT	TO	BS	ST	Pts	Avg.
18-19	31-0	453-14.6	37-83	.446	3-15	.200	19-31	.613	34	49	83	2.7	48-1	30	26	18	17	96	3.1
19-20	22-0	218-9.9	32-64	.500	0-6	.000	5-8	.625	26	24	50	2.3	23-0	8	13	5	8	69	3.1
20-21	20-7	278-13.9	33-68	.485	2-13	.154	15-31	.484	30	16	46	2.3	45-0	13	18	3	14	83	4.2
21-22	21-0	287-13.7	27-59	.458	2-7	.286	11-24	.458	33	38	71	3.4	29-0	- 11	16	6	21	67	3.2
TOTAL	94-7	1,236-13.1	129-274	.471	7-41	.171	50-94	.532	123	127	250	2.7	145-1	62	73	32	60	315	3.4



San Diego State 66 UC Riverside 53

Nov. 9, 2021 | San Diego, Calif. Viejas Arena | Att: 11,729



"Obviously, it's a very good Riverside team and we knew this would be a test,"Aztecs coach Brian Dutcher said. "We prepared hard for it. They were good, but our defense over the years has been good and it was good again tonight. We knew they had to make a lot of threes to beat us. They caught us in some help situations where they kicked it out. They're well coached and they're disciplined, and they play the right way. We had enough grit and toughness about us to be productive at both ends of the floor. I thought Trey Pulliam did a good job getting to his mid-range game and Matt Bradley attacked the paint well. We played downhill against them and we weren't just stuck on the perimeter. We were aggressive getting downhill to the basket and I thought that helped

Bradley's 23 points are the most for an Aztecs (1-0) in his debut since Jerome Habel scored 23 against California on Nov. 18, 2006. Bradley has scored in double figures in 14 straight games.

San Diego State's win over UC Riverside (0-1) was its 12th in as many tries and is the second longest active winning streak for the program against any opponent. It is also the 16th straight victory against an in-state opponent, the 20th straight against a Big West foe and the ninth consecutive season opening win.

The lead changed five times in the first 13 minutes, but a layup by Keshad Johnson with 6:55 to go in the half gave San Diego State a 22-20 lead, one it would not relinquish. The Aztecs used a 10-0 run late in the half to build a double-digit lead and took a 40-30 advantage into halftime.

UC Riverside got the lead down to four points three times in the second half before the Aztecs put the game away and won by 13.

Pulliam reached double figure scoring for the fifth time in the last six games and Nathan Mensah added eight points, 10 rebounds and a pair of blocks. He has 102 blocks in his career and is now tied with Billy White for No. 8 on the program's career blocked shots list.

San Diego State next travels to Brigham Young for a Friday matchup with the Cougars in Provo. The tip is scheduled for 7 p.m. MT.

UC Riverside	FG	3FG	FT	R	F	TP	Α	TO	S	В	MP
Moorman II *	4-11	1-6	0-1	5	4	9	2	1	2	0	33
McRae *	6-10	0-0	1-1	4	2	13	1	_1_	0	0	26
Pullin *	3-8	1-3	2-2	5	2	9	4	5	0	0	37
Cameron *	1-7	0-4	2-2	4	4	4	1	3	1	0	33
Pickett *	2-3	2-2	1-2	4	4	7	1_	1_	2	0	36
Mading	1-3	1-3	0-0	0	0	3	0	1	0	0	6
Tattersall	1-4	1-4	1-1	1	2	4	_1_	_1_	1	0	12
Martinez	2-5	0-0	0-0	3	2	4	0	2	0	0	14
Elkaz	0-0	0-0	0-0	0	1	0	0	0	0	0	3
TEAM			0					0			
Totals 20-51	6-22	7-9	26	21	53	12	15	6	0	0	200
San Diego St		3FG	FT	R	F	TP	A	TO	S	В	MP
Johnson *	2-4	0-1	0-3	2	2	4	0	2	1	0	18
Johnson * Mensah *	2-4 4-4	0-1 0-0	0-3 0-2	10	2	4 8	0	2	1	0	18 24
Johnson * Mensah * Seiko *	2-4	0-1	0-3	2 10 4	2	4 8 0	0	2 1 1	1	0	18 24 29
Johnson * Mensah * Seiko * Bradley *	2-4 4-4	0-1 0-0	0-3 0-2	10	1 1	4 8	0	2 1 1 3	1	0	18 24 29 33
Johnson * Mensah * Seiko *	2-4 4-4 0-2 8-13 7-16	0-1 0-0 0-2 0-0 1-3	0-3 0-2 0-0 7-9 0-0	2 10 4 2 4	2 1 1 1 3	4 8 0 23 15	0 2 1	2 1 1	1 0 1 0	0 2 0 1	18 24 29 33 31
Johnson * Mensah * Seiko * Bradley * Pulliam * Tomaic	2-4 4-4 0-2 8-13 7-16 1-3	0-1 0-0 0-2 0-0	0-3 0-2 0-0 7-9	2 10 4 2	2 1 1 1 3	4 8 0 23 15 4	0 2 1	2 1 1 3 2	1 0 1	0 2 0 1 0 3	18 24 29 33
Johnson * Mensah * Seiko * Bradley * Pulliam * Tomaic Butler	2-4 4-4 0-2 8-13 7-16	0-1 0-0 0-2 0-0 1-3	0-3 0-2 0-0 7-9 0-0	2 10 4 2 4 1	2 1 1 1 3	4 8 0 23 15	0 2 1 1	2 1 1 3 2	1 0 1 0	0 2 0 1	18 24 29 33 31
Johnson * Mensah * Seiko * Bradley * Pulliam * Tomaic	2-4 4-4 0-2 8-13 7-16 1-3	0-1 0-0 0-2 0-0 1-3 1-3	0-3 0-2 0-0 7-9 0-0 1-2	2 10 4 2 4	2 1 1 1 3	4 8 0 23 15 4	0 2 1 1 1	2 1 1 3 2	1 1 0 1 0	0 2 0 1 0 3	18 24 29 33 31 18
Johnson * Mensah * Seiko * Bradley * Pulliam * Tomaic Butler	2-4 4-4 0-2 8-13 7-16 1-3 0-1	0-1 0-0 0-2 0-0 1-3 1-3 0-0	0-3 0-2 0-0 7-9 0-0 1-2 5-6	2 10 4 2 4 1	2 1 1 1 3 1 3	4 8 0 23 15 4 5	0 2 1 1 1 1	2 1 3 2 1 2	1 1 0 1 0 0	0 2 0 1 0 3	18 24 29 33 31 18 16
Johnson * Mensah * Seiko * Bradley * Pulliam * Tomaic * Butler * Diabate *	2-4 4-4 0-2 8-13 7-16 1-3 0-1	0-1 0-0 0-2 0-0 1-3 1-3 0-0	0-3 0-2 0-0 7-9 0-0 1-2 5-6 1-2	2 10 4 2 4 1 1	2 1 1 3 1 3	4 8 0 23 15 4 5	0 2 1 1 1 1 1 0	2 1 1 3 2 1 2 0	1 1 0 1 0 0 0	0 2 0 1 0 3 0	18 24 29 33 31 18 16
Johnson	2-4 4-4 0-2 8-13 7-16 1-3 0-1 0-1 1-4	0-1 0-0 0-2 0-0 1-3 1-3 0-0 0-1	0-3 0-2 0-0 7-9 0-0 1-2 5-6 1-2 4-5	2 10 4 2 4 1 1 2 6	2 1 1 1 3 1 3 1	4 8 0 23 15 4 5	0 2 1 1 1 1 1 0	2 1 1 3 2 1 2 0	1 0 1 0 0 0 0	0 2 0 1 0 3 0	18 24 29 33 31 18 16 10

Halftime: San Diego State 40, UC Riverside 30. FG%: San Diego State 46.9, UC Riverside 39.2. 3FG%: UC Riverside 27.3, San Diego State 18.2. FT%: UC Riverside 77.8, San Diego State 62.1. Officials: Tony Padilla. James Ford. Johnny Harrinaton. Technicals: none.



GAME 2

Brigham Young 66 San Diego State 60

Nov. 12, 2021 | Provo, Utah Marriott Center | Att.: 16,470

PROVO, Utah -- Aztec senior Nathan Mensah tied a career-high with 18 points and eight rebounds and classmate Trey Pulliam added 12 points and four assists but it was not enough as Brigham Young defeated San Diego State 66-60 on Friday evening.

"Well, obviously this is a major road game played in second game of the year," Aztec head coach Brian Dutcher said. "And I knew we weren't playing up to what we're going to be down this down the road, but I thought we competed hard enough to keep ourselves in the game and give ourselves a chance to win. We have to execute better at times. But I liked our grit. I liked our fight, like the way we got on the ball after loose balls, got on the floor, dove after it, and competed at a high level. Obviously, the keys of the game were trying to contain Barcello. He made the big basket at the end and to keep Lohner off the glass and he had the big tip and at the end. So we worked hard all game to prevent those things, but at the end those are the two players that made the plays that kind of sealed the victory for them."

In a closely contested game in which neither team led by more than six points, sophomore Keith Dinwiddie Jr. connected on a three-point field goal to give the Aztecs a 54-53 lead with 6:19 to play. It was San Diego State's final lead of th evening.

Brigham Young responded with an 8-2 run. Alex Barcello, who scored a team-high 17 points, scored six points during that spurt that put the Cougars up 61-56.

The Aztecs cut the deficit to three points on two occasions but was unable to draw any closer.

NATHAN CAN'T MISS

As previously mentioned, Nathan Mensah tied a career-high with 18 points on the strength of 6-of-7 shooting from the field. The senior is now 10-for-11 from the floor in his two games this season. He went 4-for-4 from the field in the season opener against UC Riverside.

DEFENSE RULES

San Diego State limited Brigham Young to 38.6 percent field goal shooting. It marked just the second time in the last 43 games (41-2) that the Aztecs have lost when limiting the opposition to 40 percent or less from the field.

San Diego St	ate FG	3FG	FT	R	F	TP	Α	TO	S	В	MP
Johnson *	1-4	0-1	1-2	6	1	3	0	3	0	0	19
Mensah *	6-7	0-0	6-12	8	4	18	0	2	0	_1_	23
Seiko *	2-7	1-5	0-0	3	1	5	_1_	0	1_	0	30
Bradley *	4-11	0-2	0-0	3	3	8	2	2	0	0	23
Pulliam *	5-14	1-6	1-2	3	3	12	4	0	0	0	36
Butler	2-5	0-1	0-1	_1_	5	4	0	2	2	0	13
Baker-Mazara	1-5	0-2	0-0	_1_	2	2	0	_1_	0	0	7
<u>Tomaic</u>	0-1	0-1	0-0	3	0	0	0	0	0	0	15
<u>Diabate</u>	0-1	0-0	1-2	3	1	1	0	0	0	0	10
Arop	2-2	0-0	0-0	3	3	4	1	0	2	0	12
Dinwiddie Jr.	1-4	1-4	0-0	0	0	3	_1_	0	_1_	0	11
TEAM				4				1			
Table 1	24-61	3-22	9-19	38	23	60	9	11	6	1	200
Totals	24-0 I	3-77	9-19	30	23	OU	7	- 11	0		200
Iotals	24-01	3-22	9-19	30	23	00	7	"	0	'	200
Brigham You	ng FG	3FG	FT	R	F	TP	A	TO	s	В	MP
Brigham You George *				R		<u>TP</u>	-		-	-	
Brigham You	ng FG	3FG 0-1 0-4	FT	R	F 1 4	TP	A	TO	s	В	MP
Brigham You George * Lohner * Baxter *	ng FG 1-3	3FG 0-1	FT 2-4	R 3 8 4	F	TP 4 7 6	A 1 0	TO	S	B	MP 17
Brigham Your George * Lohner * Baxter * Lucas *	ng FG 1-3 3-12	3FG 0-1 0-4 0-0 1-3	2-4 1-2 0-0 8-8	R 3 8 4 3	F 1 4	TP 4 7 6 13	A 1 0 1 5	1 2 0	S 0	B 2	MP 17 31 10 32
Brigham Your George * Lohner * Baxter * Lucas * Barcello *	ng FG 1-3 3-12 3-4	3FG 0-1 0-4 0-0	FT 2-4 1-2 0-0	R 3 8 4	F 1 4 2	TP 4 7 6	A 1 0	TO 1 2 0	\$ 0 0	B 2 0 1	MP 17 31 10
Brigham Your George * Lohner * Baxter * Lucas *	ng FG 1-3 3-12 3-4 2-12	3FG 0-1 0-4 0-0 1-3	2-4 1-2 0-0 8-8	R 3 8 4 3	F 1 4 2 1 1	TP 4 7 6 13 17 8	A 1 0 1 5 3 0	1 2 0	\$ 0 0 0	B 2 0 1 0	MP 17 31 10 32
Brigham Your George * Lohner * Baxter * Lucas * Barcello *	ng FG 1-3 3-12 3-4 2-12 6-10	3FG 0-1 0-4 0-0 1-3 3-5	FT 2-4 1-2 0-0 8-8 2-2	R 3 8 4 3	F 1 4 2 1	TP 4 7 6 13 17	A 1 0 1 5 3	TO 1 2 0 1 3	\$ 0 0 0	B 2 0 1 0 0 0	MP 17 31 10 32 34
Brigham Your George * Lohner * Baxter * Lucas * Barcello * Knight	1-3 3-12 3-4 2-12 6-10 3-7	3FG 0-1 0-4 0-0 1-3 3-5 0-2	FT 2-4 1-2 0-0 8-8 2-2 2-4	R 3 8 4 3 2 6	F 1 4 2 1 1	TP 4 7 6 13 17 8	A 1 0 1 5 3 0	10 1 2 0 1 3	S 0 0 0 0	B 2 0 1 0 0	MP 17 31 10 32 34 24
Brigham Your George * Lohner * Baxter * Lucas * Barcello * Knight Traore Knell	1-3 3-12 3-4 2-12 6-10 3-7 4-6	3FG 0-1 0-4 0-0 1-3 3-5 0-2 0-0	2-4 1-2 0-0 8-8 2-2 2-4 1-1	R 3 8 4 3 2 6 8	F 1 4 2 1 1 1 3	TP 4 7 6 13 17 8 9 0 2	A 1 0 1 5 3 0 2 0	TO 1 2 0 1 3 1 0	\$ 0 0 0 0 1	B 2 0 1 0 0 1 0 0	MP 17 31 10 32 34 24 27 14 7
Brigham Your George * Lohner * Baxter * Lucas * Barcello * Knight Traore Knell	1-3 3-12 3-4 2-12 6-10 3-7 4-6 0-3	3FG 0-1 0-4 0-0 1-3 3-5 0-2 0-0 0-3	2-4 1-2 0-0 8-8 2-2 2-4 1-1 0-0	R 3 8 4 3 2 6 8	F 1 4 2 1 1 1 3 3	TP 4 7 6 13 17 8 9 0	A 1 0 1 5 3 0 2	10 2 0 1 3 1 0	\$ 0 0 0 0 1 0	B 2 0 1 0 0 1 0	MP 17 31 10 32 34 24 27 14
Brigham Your George * Lohner * Baxter * Lucas * Barcello * Knight Traore Knell	ng FG 1-3 3-12 3-4 2-12 6-10 3-7 4-6 0-3 0-0	3FG 0-1 0-4 0-0 1-3 3-5 0-2 0-0 0-3 0-0	2-4 1-2 0-0 8-8 2-2 2-4 1-1 0-0 2-2	R 3 8 4 3 2 6 8 2	F 1 4 2 1 1 1 3 3	TP 4 7 6 13 17 8 9 0 2	A 1 0 1 5 3 0 2 0	TO 1 2 0 1 3 1 0 1 1 1	\$ 0 0 0 0 1 0 0	B 2 0 1 0 0 1 0 0	MP 17 31 10 32 34 24 27 14 7

Halftime: Brigham Young 32, San Diego State 30. FG%: San Diego State 39.3, Brigham Young 38.6. 3FG%: Brigham Young 22.2, San Diego State 13.6. FT%: Brigham Young 78.3, San Diego State 47.4. Officials: David Hall, Eric Curry, Larry Spaulding. Technicals: none.



GAME 3 San Diego State 65 Arizona State 63

Nov. 18, 2021 | San Diego, Calif. Viejas Arena | Att.: 12,414

SAN DIEGO — Trey Pulliam made a go-ahead floater in the lane with 1:05 left and San Diego State held off Arizona State 65-63 Thursday night.

"All right. Good game. That's my statement," Aztec head coach Brian Dutcher said. "No, no, it was a hard-fought game. You know, I don't know if either team played up to what the coaches think their potential is, but both teams played hard and they competed at a high level. Sometimes that's enough and it was tonight. We competed and fought and toughed out a win. So we have lessons to learn, we'll get better, but it's an exciting way in front of a fantastic crowd. I forget what this crowd is like when you miss it for a whole year and then to get into the building and have this kind of Aztec support, I don't think anyone in the country has it like this. It was fantastic. You think the back-toback games, we had at BYU 20,000 and 12,000 plus here tonight. That's the kind of atmosphere any kid dreams to play in front of and you know, our team had it back-to-back games."

Lamont Butler scored 14 points for SDSU (2-1), which beat the Sun Devils (2-2) for the second straight year. Matt Bradley scored 12 and Keshad Johnson and Nathan Mensah had 10 each for the Aztecs.

Pulliam's floater gave the Aztecs a 64-63 lead.

ASU missed three 3-pointers in the final 16 seconds, including a desperation shot by Jamiya Neal with three seconds left, after Bradley made one of two free throws.

Marreon Jackson scored 16 and Kimani Lawrence had 14 points and 12 rebounds for ASU.

Arizona State took a 39-30 lead early in the second half before SDSU used a 12-0 run to take the lead. Butler and Adam Seiko had 3-pointers and Mensah a slam dunk after rebounding a missed free throw by Butler.

ASU worked the lead back to four before SDSU came back on 3-pointers by Butler and Seiko. ASU's last lead was 63-61 on Jackson's jumper with 1:43 left.

Both teams shot poorly. SDSU shot 39.2% while ASU shot 37.3%. ASU made only 6 of 28 3-pointers (21.4%) while SDSU made 6 of 21 (28.6%).

ASU led 30-28 at halftime.

Arizona Stat	e FG	3FG	FT	R	F	TP	Α	TO	S	В	MP
Graham *	3-8	0-2	0-4	4	4	6	1	2	0	2	26
Lawrence *	7-10	0-0	0-0	12	2	14	3	2	0	- 1	33
Horne *	3-8	1-5	2-2	_1_	4	9	0	2	0	0	25
Muhammad *	2-8	2-5	3-3	1	2	9	0	0	2	0	30
Jackson *	5-18	2-12	4-5	7	1	16	7	2	3	0	35
Heath	1-5	1-3	2-2	1	2	5	0	2	1	0	14
Gaffney	0-0	0-0	0-0	_1_	4	0	_1_	1_	2	_1_	19
Neal	1-2	0-1	2-2	_1_	_1_	4	_1_	0	0	0	17
Boakye	0-0	0-0	0-0	1	0	0	0	0	0	0	2
TEAM				2				0			
Totals	22-59	6-28	13-18	31	20	63	13	11	8	4	200
San Diego St	ate FG	3FG	FT	R	F	TP	Α	TO	S	В	MP
Johnson *	4-6	0-2	2-2	3	3	10	2	1	1	1	23
Mensah *	ე-ე	1-1	3-4	9	2	10	1	1	0	1	30
Bradley *	3-11	0-4	6-10	8	3	12	1_	1	2	0	30
DII: *											
Pulliam *	1-5	0-1	2-4	6	3	4	4	1	1	0	31
Pulliam * Butler *	1-3	0-1 2-6	2-4 4-6	6 3	3 2	4 14	3	1 3	1 2	0	31 29
ruillam	1-3									_	
Butler *	4-10 2-4 1-2	2-6	4-6	3 1 1	2	14 6 3	3 0 0	3 0 1	1 0	0	29 22 11
Butler * Seiko	4-10 2-4	2-6 2-4	4-6 0-0	3	2	14	3	3	2	0	29 22
Butler * Seiko Tomaic	4-10 2-4 1-2	2-6 2-4 1-1	4-6 0-0 0-0	3 1 1	2 1	14 6 3	3 0 0	3 0 1	1 0	0 0	29 22 11
Butler * Seiko Tomaic Baker-Mazara	4-10 2-4 1-2 1-4	2-6 2-4 1-1 0-1	4-6 0-0 0-0 2-2	3 1 1 2	2 1 1	14 6 3 4	3 0 0	3 0 1 0	2 1 0	0 0 0	29 22 11 11
Butler * Seiko Tomaic Baker-Mazara Diabate	4-10 2-4 1-2 1-4 0-2	2-6 2-4 1-1 0-1 0-0	4-6 0-0 0-0 2-2 0-0	3 1 1 2 0	2 1 1 1 0	14 6 3 4 0	3 0 0 0	3 0 1 0	2 1 0 1	0 0 0 1	29 22 11 11 4
Butler * Seiko Tomaic Baker-Mazara Diabate Dinwiddie Jr.	1-3 4-10 2-4 1-2 1-4 0-2 1-1	2-6 2-4 1-1 0-1 0-0 0-0	4-6 0-0 0-0 2-2 0-0 0-0	3 1 1 2 0	2 1 1 1 0	14 6 3 4 0 2	3 0 0 0 0	3 0 1 0 0	2 1 0 1 0	0 0 0 1 0	29 22 11 11 4 3
Butler * Seiko Tomaic Baker-Mazara Diabate Dinwiddie Jr. Arop	1-3 4-10 2-4 1-2 1-4 0-2 1-1	2-6 2-4 1-1 0-1 0-0 0-0	4-6 0-0 0-0 2-2 0-0 0-0	3 1 1 2 0 0	2 1 1 1 0	14 6 3 4 0 2	3 0 0 0 0	3 0 1 0 0 1 2	2 1 0 1 0	0 0 0 1 0	29 22 11 11 4 3

Halftime: Arizona State 30, San Diego State 28. FG%: San Diego State 39.2, Arizona State 37.3.
3FG%: San Diego State 28.6, Arizona State 21.4. FT%: Arizona State 72.2, San Diego State 67.9. Officials: Randy McCall. Chris Rastatter, Mike Reed. Technicals: Bradley (San Diego State).



San Diego State 68 UT Arlington 62

Nov. 20, 2021 | San Diego, Calif. Viejas Arena | Att.: 11,903

SAN DIEGO -- Senior Matt Bradley had 15 points and six rebounds and senior Trey Pulliam added 11 points as San Diego State defeated UT Arlington, 68-62, at Viejas Arena on Saturday night.

"We did everything we had to do to try to get them ready to play tonight," Aztec head coach Brian Dutcher said. "It's the first time in a long time where we've actually played live (at shootaround), because I didn't think they were engaged enough and mentally ready to play and that's on me. That's my job as the head coach. One of my job's is to get them ready to play and the other is to put them in a position to win and I have to do a better job of both. I always say it's better to learn in a win rather than a defeat, and that's what we did. We have a lot of lessons to learn."

The Aztecs (3-1) connected on 30-of-34 free throw attempts in the contest. The 30 makes were the most since March 1, 2006 and the 88.2 percent from the line on at least 30 attempts was its highest in the last 26 seasons.

The Mavs (1-4) kept the game close throughout, with San Diego State never building an advantage greater than 10 points.

The game was tied at 46 with 8:38 to play, when the Aztecs went on a 9-0 run. Nathan Mensah and Bradley combined for three free throws and Lamont Butler followed with a three-pointer in transition and Bradley capped the run with a trey of his own.

"We've just got to pay respects to Texas Arlington," senior guard Matt Bradley said. "They came in here and really battled. It was a battle from the start to the end and, I think it took certain plays for us to wake up. They were crashing the glass hard, something we've been working on throughout the season. And I think we've just got to continue to keep our mental (state) right, and just get better every day."

For the fourth game this season, San Diego State held its opponent to under 70 points, and less than 40 percent shooting from the floor. The Aztecs are 65-5 in the Dutcher era (since the start of the 2017-18 season) when they limit the opponents to less than 40 percent shooting and are 31-8 when they hold an opponent to between 60-69 points.

THE NOTE

San Diego State is now 35-1 the last 36 times it has attempted more free throws than its opponent.

					_	_					_	
UT Arling		FG	3FG	FT	R	F	TP	A_	TO_	S	В	MP
<u>Ehiogu</u>	*	0-3	0-0	0-0	_1_	4	0	0	1_	0	4	20
Young Jr.	*	0-6	0-1	0-0	10	0	0	3	1_	2	0	26
Levi	*	2-8	0-0	1-4	4	2	5	4	2	2	0	32
Azore	*	5-16	0-2	5-7	2	5	15	0	4	1	0	37
Castro	*	7-15	3-7	0-0	5	1	17	2	3	1	1	35
Wilson		2-2	0-0	0-0	2	5	4	0	- 1	0	0	12
Hoiberg		3-6	2-3	0-0	2	2	8	1	0	0	0	19
Elame		5-8	0-1	1-2	3	4	-11	0	- 1	0	0	- 11
Rojas		1-1	0-0	0-0	0	3	2	0	0	0	0	8
TEAM					5				0			
Totals		25-65	5-14	7-13	34	26	62	10	13	56	5	200
San Diego	Sta	te FG	3FG	FT	R	F	TP	A	TO	s	В	MP
San Diego Johnson	Sta *	te FG 2-4	3FG 0-0	FT 4-4	R 7	<u>F</u> 2	<u>TP</u>	A 3	TO	S	<u>B</u>	
												25
Johnson	*	2-4	0-0	4-4	7	2	8	3	0	0	1	25 21
Johnson Mensah	*	2-4 3-8	0-0 0-0	4-4 3-5	7 4	2	8 9	3	0 5	0	1	25 21 33
Johnson Mensah Bradley	*	2-4 3-8 3-9	0-0 0-0 2-5	4-4 3-5 7-7	7 4 6	3 3	8 9 15	3 1 3	0 5 2	0 0	1 3 0	25 21 33 31
Johnson Mensah Bradley Pulliam	* * *	2-4 3-8 3-9 2-6	0-0 0-0 2-5 2-2	4-4 3-5 7-7 5-5	7 4 6	2 3 3 4	8 9 15 11	3 1 3 2	0 5 2 1	0 0 0	1 3 0	25 21 33 31 30
Johnson Mensah Bradley Pulliam Butler	* * * * *	2-4 3-8 3-9 2-6 3-7	0-0 0-0 2-5 2-2 1-2	4-4 3-5 7-7 5-5 2-3	7 4 6 1 4	2 3 3 4 2	8 9 15 11 9	3 1 3 2 3	0 5 2 1 5	0 0 0 1 3	1 3 0 0	25 21 33 31
Johnson Mensah Bradley Pulliam Butler Seiko	* * * * *	2-4 3-8 3-9 2-6 3-7 0-4	0-0 0-0 2-5 2-2 1-2 0-3	4-4 3-5 7-7 5-5 2-3 2-2	7 4 6 1 4	2 3 3 4 2	8 9 15 11 9	3 1 3 2 3 0	0 5 2 1 5	0 0 0 1 3	1 3 0 0 0	25 21 33 31 30 16 10
Johnson Mensah Bradley Pulliam Butler Seiko Baker-Mazi	* * * * *	2-4 3-8 3-9 2-6 3-7 0-4 0-3 2-2	0-0 0-0 2-5 2-2 1-2 0-3 0-1 0-0	4-4 3-5 7-7 5-5 2-3 2-2 2-2 5-6	7 4 6 1 4 1 0	2 3 3 4 2 0	8 9 15 11 9 2	3 1 3 2 3 0	0 5 2 1 5 0	0 0 0 1 3 0	1 3 0 0 0	25 21 33 31 30 16 10 22
Johnson Mensah Bradley Pulliam Butler Seiko Baker-Mazi	* * * * *	2-4 3-8 3-9 2-6 3-7 0-4 0-3	0-0 0-0 2-5 2-2 1-2 0-3 0-1	4-4 3-5 7-7 5-5 2-3 2-2 2-2	7 4 6 1 4 1 0 4	2 3 3 4 2 0 2	8 9 15 11 9 2 2 9	3 1 3 2 3 0 1	0 5 2 1 5 0 1 3	0 0 0 1 3 0 0	1 3 0 0 0 0	25 21 33 31 30 16 10

Halftime: San Diego State 31, UT Arlington 28. FG%: UT Arlington 38.5, San Diego State 34.8. 3FG%: San Diego State 40.0, UT Arlington 35.7. FT%: San Diego State 88.2, UT Arlington 53.8. Officials: Tony Padilla, Glen Mayberry, Shawn Lehigh. Technicals: Johnson, Mensah (San Diego State); Wilson (UT Arlington).



GAME 5

San Diego State 73 Georgetown 56

Nov. 25, 2021 | Anaheim, Calif. Anaheim Arena | Att.: 1.402

ANAHEIM, Calif. — Matt Bradley scored 18 points, Lamont Butler added a career-high 16 and the San Diego State Aztecs used a 15-to-1 second half run to pull away from the Georgetown Hoyas and give head coach Brian Dutcher the 100th victory of his career in a 73-56 win in the semifinal game of the Paycom Wooden Legacy in Anaheim Arena.

Coach Dutcher reached the milestone in his 132nd game leading the Aztecs. In comparison, Aztec Hall of Fame coach Steve Fisher reached 100 victories at San Diego State in his 205th game on the Mesa.

San Diego State (4-1) shot a season-high 48.3 percent (29-of-60) from the floor which included seven three pointers. Butler was perfect from the field going 6-of-6, including three 3-pointers. He is the first Aztec in 26 seasons to be perfect from the field, sinking at least six field goals, three from the bonus distance.

The game went back and forth for the first 15 minutes. But tied at 28-28 and 4:07 to go before the intermission, the Aztecs went on a 12-4 run to close the half and take a 40-32 lead into the break. Four players contributed to the run with the last five coming from Adam Seiko, who hit a three at the buzzer. SDSU shot 54.8 percent in the first 20 minutes and had 12 assists on 17 made buckets.

The second half saw SDSU open with a 14-7 spurt to increase the advantage to 15 points, 54-39 with 15:14 to play. Butler contributed 10 points in the run. The game looked to be in hand, but the Hoyas made a run over the following five and a half minutes and cut the lead to 57-53 with 9:39 to play.

However, from there the vaunted Aztec defense took over. San Diego State did not surrender a field goal for the remainder of the game. The Hoyas (2-2) missed seven shots, SDSU forced them into seven turnovers and used a 15-1 run to blow the game open, en route to the 17-point victory.

San Diego State will play for the championship of the Paycom Wooden Legacy on Friday, Nov. 26 against Southern California. Tip is scheduled for 8:30 p.m. and the game will be broadcast on ESPN2.

Georgetown	FG	3FG	FT	R	F	TP	Α	TO	S	В	MP
Ighoefe *	0-2	0-0	0-0	7	2	0	0	2	0	3	17
Mohammed *	8-12	1-4	3-5	4	2	20	0	1	1	0	32
Harris *	8-17	1-6	2-2	2	3	19	3	4	2	0	35
Rice *	2-9	2-7	2-3	4	2	8	0	0	0	1	29
Carey *	0-7	0-2	4-4	9	1	4	3	2	1	0	32
Wilson	0-0	0-0	0-1	1	0	0	0	0	0	0	7
Billingsley	1-2	0-0	1-2	_1_	5	3	0	0	0	0	12
Riley	0-2	0-1	0-0	1	0	0	0	0	0	0	9
Mutombo	1-4	0-0	0-1	4	1	2	0	1	0	2	13
Beard	0-0	0-0	0-0	1	0	0	0	1	0	0	4
Holloway	0-2	0-0	0-0	1	5	0	0	3	1	0	9
<u>Clark</u>	0-0	0-0	0-0	1	0	0	0	1	0	0	1
TEAM				2				0			
Totals	20-57	4-20	12-18	38	21	56	6	15	5	6	200
C D' C		250				TD		τ0			44.0
San Diego St		3FG	FT	R	F	TP	<u>A</u>	TO	S	В	MP
Johnson *	3-4	0-0	2-3	4	2	8	0	1	0	0	20
Johnson * Mensah *	3-4 1-5	0-0 0-0	2-3 2-2	4	2	8	0	1 2	0	0	20 23
Johnson * Mensah * Bradley *	3-4 1-5 7-16	0-0 0-0 1-5	2-3 2-2 3-5	4 6 7	2 2 2	8 4 18	0 0 3	1 2 4	0 1 0	0 4 1	20 23 31
Johnson * Mensah * Bradley * Pulliam *	3-4 1-5 7-16 3-9	0-0 0-0 1-5 1-3	2-3 2-2 3-5 0-2	4 6 7	2 2 2 2	8 4 18 7	0 0 3 8	1 2 4 1	0 1 0 3	0 4 1	20 23 31 35
Johnson * Mensah * Bradley * Pulliam * Butler *	3-4 1-5 7-16 3-9 6-6	0-0 0-0 1-5 1-3 3-3	2-3 2-2 3-5 0-2 1-2	4 6 7 1 2	2 2 2 2 4	8 4 18 7 16	0 0 3 8 3	1 2 4 1	0 1 0 3 3	0 4 1 1 0	20 23 31 35 20
Johnson	3-4 1-5 7-16 3-9 6-6 0-3	0-0 0-0 1-5 1-3 3-3 0-3	2-3 2-2 3-5 0-2 1-2 0-0	4 6 7 1 2	2 2 2 2 4 0	8 4 18 7 16 0	0 0 3 8 3 0	1 2 4 1 1 0	0 1 0 3 3	0 4 1 1 0	20 23 31 35 20 10
Johnson	3-4 1-5 7-16 3-9 6-6 0-3 2-2	0-0 0-0 1-5 1-3 3-3 0-3	2-3 2-2 3-5 0-2 1-2 0-0	4 6 7 1 2 1 2	2 2 2 2 4 0	8 4 18 7 16 0 5	0 0 3 8 3 0	1 2 4 1 1 0 0	0 1 0 3 3 0	0 4 1 1 0 1	20 23 31 35 20 10
Johnson * Mensah * Bradley * Pulliam * Butler * Tomaic Seiko Dinwiddie Jr.	3-4 1-5 7-16 3-9 6-6 0-3 2-2 1-3	0-0 0-0 1-5 1-3 3-3 0-3 1-1	2-3 2-2 3-5 0-2 1-2 0-0 0-0	4 6 7 1 2 1 2	2 2 2 2 4 0	8 4 18 7 16 0 5	0 0 3 8 3 0 0	1 2 4 1 1 0 0	0 1 0 3 3 0 1	0 4 1 1 0 1 0	20 23 31 35 20 10 10
Johnson	3-4 1-5 7-16 3-9 6-6 0-3 2-2 1-3 4-7	0-0 0-0 1-5 1-3 3-3 0-3 1-1 1-1 0-0	2-3 2-2 3-5 0-2 1-2 0-0 0-0 0-0	4 6 7 1 2 1 2 0 3	2 2 2 2 4 0 1 2	8 4 18 7 16 0 5 3	0 0 3 8 3 0 0	1 2 4 1 1 0 0	0 1 0 3 3 0 1 0	0 4 1 1 0 1 0 0	20 23 31 35 20 10 10 18
Johnson * Mensah * Bradley * Pulliam * Butler * Tomaic Seiko Dinwiddie Jr. Diabate Baker-Mazara	3-4 1-5 7-16 3-9 6-6 0-3 2-2 1-3 4-7 0-1	0-0 0-0 1-5 1-3 3-3 0-3 1-1 1-1 0-0	2-3 2-2 3-5 0-2 1-2 0-0 0-0 0-0 0-0	4 6 7 1 2 1 2 0 3	2 2 2 2 4 0 1 2 2	8 4 18 7 16 0 5 3 8	0 0 3 8 3 0 0 0	1 2 4 1 1 0 0 0	0 1 0 3 3 0 1 0 0	0 4 1 1 0 1 0 0 0	20 23 31 35 20 10 10 18 11 6
Johnson * Mensah * Bradley * Pulliam * Butler * Tomaic Seiko Dinwiddie Jr. Diabate Baker-Mazara Arop	3-4 1-5 7-16 3-9 6-6 0-3 2-2 1-3 4-7 0-1 2-3	0-0 0-0 1-5 1-3 3-3 0-3 1-1 1-1 0-0 0-0	2-3 2-2 3-5 0-2 1-2 0-0 0-0 0-0 0-0 0-0	4 6 7 1 2 1 2 0 3 1	2 2 2 2 4 0 1 2 2 0	8 4 18 7 16 0 5 3 8 0 4	0 0 3 8 3 0 0 0 0	1 2 4 1 1 0 0 0 1 1 1 0	0 1 0 3 3 0 1 0 0	0 4 1 1 0 1 0 0 0 0	20 23 31 35 20 10 10 18 11 6
Johnson * Mensah * Bradley * Pulliam * Butler * Tomaic Seiko Dinwiddie Jr. Diabate Baker-Mazara Arop Alger	3-4 1-5 7-16 3-9 6-6 0-3 2-2 1-3 4-7 0-1 2-3 0-0	0-0 0-0 1-5 1-3 3-3 0-3 1-1 1-1 0-0 0-0 0-0	2-3 2-2 3-5 0-2 1-2 0-0 0-0 0-0 0-0 0-0 0-3	4 6 7 1 2 1 2 0 3 1 3	2 2 2 2 4 0 1 2 2 0 0	8 4 18 7 16 0 5 3 8 0 4	0 0 3 8 3 0 0 0 0	1 2 4 1 1 0 0 0 1 1 1 0	0 1 0 3 3 0 1 0 0 0	0 4 1 1 0 1 0 0 0 0	20 23 31 35 20 10 10 18 11 6
Johnson * Mensah * Bradley * Pulliam * Butler * Tomaic Seiko Dinwiddie Jr. Diabate Baker-Mazara Arop	3-4 1-5 7-16 3-9 6-6 0-3 2-2 1-3 4-7 0-1 2-3	0-0 0-0 1-5 1-3 3-3 0-3 1-1 1-1 0-0 0-0	2-3 2-2 3-5 0-2 1-2 0-0 0-0 0-0 0-0 0-0	4 6 7 1 2 1 2 0 3 1	2 2 2 2 4 0 1 2 2 0	8 4 18 7 16 0 5 3 8 0 4	0 0 3 8 3 0 0 0 0	1 2 4 1 1 0 0 0 1 1 1 0	0 1 0 3 3 0 1 0 0	0 4 1 1 0 1 0 0 0 0	20 23 31 35 20 10 10 18 11 6

Halftime: San Diego State 40, Georgetown 32. F6%: San Diego State 48.3, Georgetown 35.1.
3FG%: San Diego State 43.8, Georgetown 20.0. FT%: Georgetown 66.7, San Diego State 47.1.
Officials: Pat Driscoll, Darron George, Deron White. Technicals: none.



GAME 6

No. 24 Southern California 58 San Diego State 43

Nov. 26, 2021 | Anaheim, Calif Anaheim Arena | Att.: 2,890

ANAHEIM, Calif. - Trey Pulliam scored 11 points, while Lamont Butler and Aguek Arop each had nine, but the No. 24 Southern California Trojans, were able to limit the San Diego State Aztecs to 32.1 percent shooting and defeated SDSU 58-43 in the championship game of the Paycom Wooden Legacy on Friday night.

"It was a defensive struggle in the first half, no question about that," Aztec head coach Brian Dutcher said. "The only separation we gave them was that we missed three one-on-ones in a row and they had a basket right before the half, which gave them a little lead. I tried to encourage the team, a seven-point game at halftime is nothing in college basketball. But we let them come out and get a run on us early in the second half and they built a 15-point lead. We fought, cut it back to eight, but they're a good defensive team, they played good defense on us."

Isaiah Mobley scored 18 points and had 12 rebounds, Drew Peterson added 16 points and Chevez Goodwin finished with 10 as the Trojans improved to 6-0. They held the Aztecs to just 15 points in the first half.

San Diego State (4-2) was held to its lowest-scoring opening half since 14 points against Air Force on Jan. 12, 2019.

The Aztecs had just one first-half assist on six made baskets, and seven total assists in the game. San Diego State also lost the rebounding battle, with USC pulling down 49 to SDSU's 33.

Both teams struggled to score before halftime, but the Trojans went on an 8-0 run in the final 5:29 to lead 22-15 at the break. San Diego State shot just 23.1% from the field in the first half, while USC was not much better at 33.3%.

USC started the second half on a 10-2 run to take a 32-17 lead with 15:56 remaining in the game. The Aztecs didn't reach the 20-point mark until a 3-pointer by Aguek Arop with 15:03 to play.

Boogie Ellis, who started the game leading USC in scoring at 17.0 points per game, was held to just two points on 1-of-6 shooting.

BIG PICTURE

San Diego State: A three-game winning streak against Top 25 teams came to an end for the Aztecs, who face Long Beach State at home Tuesday before a trip to Ann Arbor to face No. 20 Michigan on Dec. 4.. San Diego State had a 10-2 record in neutral-site games before losing Friday.

Southern California FG 3FG FT R F TP A TO S

Goodwin	*	5-6	0-0	0-4	5	2	10	0	1	0	2	19
Mobley	*	7-19	1-5	3-8	12	2	18	1	0	1	2	37
Ellis	*	1-6	0-2	0-2	4	3	2	0	1	0	0	35
Peterson	*	6-10	1-2	3-3	6	3	16	3	3	2	1	36
Anderson	*	3-8	2-3	0-0	6	_1_	8	4	1	1	0	30
<u>Agbonkpolo</u>		1-3	0-1	0-0	_1_	_1_	2	0	2	0	_1_	12
Morgan		1-3	0-0	0-0	8	2	2	_1_	0	0	_1_	20
Dixon-Water	s	0-2	0-1	0-1	3	2	0	1	0	0	0	10
TEAM					4				0			
Totals		24-57	4-14	6-18	49	16	58	10	8	4	7	200
San Diego	Sta	te FG	3FG	FT	R	F	TP	Α	TO	S	В	MP
Johnson	*	1-3	0-1	1-3	3	- 1	3	1	0	0	0	00
Journson		1-0	U-1	1-3	<u> </u>		<u> </u>		U	U	U	22
Mensah	*	4-6	0-1	0-3	7	2	8	0	0	1	3	27
Mensah Bradley	*				7	2	8		0			27 24
Mensah		4-6	0-0	0-3	7	2	8	0	0	1	3	27
Mensah Bradley	*	4-6 1-7	0-0 0-4	0-3 1-1	7	2	8	0	0	1	3	27 24
Mensah Bradley Pulliam	*	4-6 1-7 4-10	0-0 0-4 1-2	0-3 1-1 2-4	7 4 3	2 4 4	8 3 11 9	0 2 1	0 1 3	1 0 1 1 0	3 0 0	27 24 34 35 20
Mensah Bradley Pulliam Butler	*	4-6 1-7 4-10 4-14	0-0 0-4 1-2 1-3	0-3 1-1 2-4 0-0	7 4 3 3	2 4 4	8 3 11 9	0 2 1	0 1 3	1 0 1	3 0 0	27 24 34 35 20 21
Mensah Bradley Pulliam Butler Dinwiddie Jr.	*	4-6 1-7 4-10 4-14 0-5	0-0 0-4 1-2 1-3 0-4	0-3 1-1 2-4 0-0 0-0	7 4 3 3 0	2 4 4 1 2	8 3 11 9	0 2 1 1	0 1 3 0	1 0 1 1 0	3 0 0 0	27 24 34 35 20 21
Mensah Bradley Pulliam Butler Dinwiddie Jr. Arop	* *	4-6 1-7 4-10 4-14 0-5 4-7	0-0 0-4 1-2 1-3 0-4 1-1	0-3 1-1 2-4 0-0 0-0 0-0	7 4 3 3 0 6	2 4 4 1 2 4	8 3 11 9 0 9	0 2 1 1 1 0	0 1 3 0 1	1 0 1 1 0 2	3 0 0 0 0	27 24 34 35 20 21
Mensah Bradley Pulliam Butler Dinwiddie Jr. Arop Diabate	* *	4-6 1-7 4-10 4-14 0-5 4-7 0-0	0-0 0-4 1-2 1-3 0-4 1-1 0-0	0-3 1-1 2-4 0-0 0-0 0-0 0-0	7 4 3 3 0 6	2 4 4 1 2 4	8 3 11 9 0 9	0 2 1 1 0 0	0 1 3 0 1 0	1 0 1 1 0 2	3 0 0 0 0	27 24 34 35 20 21
Mensah Bradley Pulliam Butler Dinwiddie Jr. Arop Diabate Baker-Mazai	* *	4-6 1-7 4-10 4-14 0-5 4-7 0-0	0-0 0-4 1-2 1-3 0-4 1-1 0-0 0-1	0-3 1-1 2-4 0-0 0-0 0-0 0-0 0-0	7 4 3 3 0 6 1	2 4 4 1 2 4	8 3 11 9 0 9	0 2 1 1 1 0 0	0 1 3 0 1 0	1 0 1 1 0 2 0	3 0 0 0 0 0	27 24 34 35 20 21 3

Halftime: Southern California 22, San Diego State 15. FG%: Southern California 42.1, San Diego State 32.1. 3FG%: Southern California 28.6, San Diego State 17.6. FT%: San Diego State 36.4, Southern California 33.3. Officials: Larry Spaulding, Deron White, Chris Rastatter. Technicals: name



San Diego State 72 Long Beach State 47

Nov. 30, 2021 | San Diego, Calif. Viejas Arena | Att.: 11,917

SAN DIEGO - Trey Pulliam scored 16 points, including the first four in an 18-2 run in the first half that gave San Diego State control en route to a 72-47 win against Long Beach State on Tuesday night at Vieias Arena.

"It was nice to have a little breathing room today," Aztecs head coach Brian Dutcher said. "We created a lead, maintained it, built on it, so we weren't playing in a nail-biter like we've played in the last couple of games. It was good to get out on the break; we worked hard on that. I told the guys if we got stops and rebounds, we'd have the opportunity to run. We've been getting stops, but we haven't been rebounding. We did a little better job of rebounding until the very end, and that allowed us to get out on the fast break."

Matt Bradley had 12 points and Keith Dinwiddie scored 12 off the bench for SDSU (5-2), which beat Long Beach State (2-5) for the seventh straight time and the 15th time in 16 games. Lamont Butler scored 11.

Colin Slater led Long Beach State with eight points.

The Aztecs bounced back from a rough performance in a 58-43 loss to No. 20 Southern California on Friday night in the title game of the Wooden Legacy in Anaheim.

San Diego State will play at No. 24 Michigan on Saturday. It will be coach Brian Dutcher's first time back at Crisler Center since he was on the staffs of Bill Frieder and Steve Fisher from the 1988-89 season until Fisher was fired before the 1997-98 season. Dutcher had a hand in recruiting the Fab Five, including Juwan Howard, who is in his third season as Michigan's coach.

Dutcher followed Fisher to SDSU in 1999 and was elevated to head coach after Fisher retired following the 2016-17 season.

The Aztecs trailed 13-12 when they went on an 18-2 run to take control. Pulliam scored the first four points of the run, on a reverse layup off a turnover and a floater after Lamont Butler stole the ball.

Butler and Chad Baker-Mazara made 3-pointers and Keshad Johnson had a windmill slam dunk to make it 28-15. Dinwiddie made two free throws to finish the run.

Long Beach Stat		3FG	FT	R	F	TP	A	TO	S	В	MP
Roberts *	2-5	0-0	1-3	6	0	5	0	2	0	0	20
Copp *	1-2	0-1	2-2	4	0	4	0	1	0	0	20
Murray *	3-13	0-1	0-0	_1_	0	6	2	3	_1_	0	26
Jones *	3-9	0-4	0-0	4	2	6	0	3	_1_	_1_	24
Traore *	3-5	0-0	0-4	7	4	6	_1_	_1_	0	_1_	20
<u>Hampton</u>	1-5	0-1	3-5	4	2	5	0	4	1	0	19
Scott	1-1	0-0	0-0	_1_	3	2	_1_	0	0	0	11
Slater	3-8	0-2	2-2	1	1	8	0	3	0	0	21
Mansel	1-2	0-0	0-2	1	1	2	2	0	0	0	12
Rotegaard	0-1	0-1	1-2	_1_	_1_	1	0	0	0	0	9
Neal	0-3	0-1	2-2	1	1	2	0	1	1	0	11
Rhoden	0-0	0-0	0-0	0	0	0	0	1	0	0	4
Yan	0-1	0-0	0-0	_1_	0	0	0	0	0	0	4
TEAM				4				0			
Totals	18-55	0-11	11-22	36	15	47	6	19	4	2	200
San Dieno Str	nte FG	3FG	FT	R	F	TP	Δ	TO	ς	R	MP
San Diego Sto		3FG	FT	R 3	F 4	TP 8	A 1	TO	<u>\$</u>	B	MP 18
Johnson *	4-6	0-0	0-0	3	4	8	1	1	2	0	18
Johnson * Mensah *	4-6 0-3	0-0 0-1	0-0 0-0	3	4	8	1 2	1 2	2	0	18 22
Johnson * Mensah * Bradley *	4-6 0-3 4-8	0-0 0-1 1-2	0-0 0-0 3-4	3 11 7	4 4	8 0 12	1 2 2	1 2 3	2 2	0 0	18 22 25
Johnson * Mensah * Bradley * Pulliam *	4-6 0-3 4-8 7-9	0-0 0-1 1-2 1-1	0-0 0-0 3-4 1-2	3	4	8 0 12 16	1 2 2 5	1 2 3 2	2 2 1 2	0 0 0	18 22 25 24
Johnson * Mensah *	4-6 0-3 4-8	0-0 0-1 1-2	0-0 0-0 3-4	3 11 7	4 4 2	8 0 12	1 2 2 5 3	1 2 3	2 2	0 0	18 22 25 24 25
Johnson * Mensah * Bradley * Pulliam *	4-6 0-3 4-8 7-9 3-5	0-0 0-1 1-2 1-1 1-2	0-0 0-0 3-4 1-2 4-4	3 11 7 1	4 4 4 2	8 0 12 16	1 2 2 5	1 2 3 2 3	2 2 1 2 3	0 0 0 0	18 22 25 24 25 17
Johnson * Mensah * Bradley * Pulliam * Butler * Tomaic	4-6 0-3 4-8 7-9 3-5 0-1	0-0 0-1 1-2 1-1 1-2 0-0	0-0 0-0 3-4 1-2 4-4 0-0	3 11 7 1 1	4 4 4 2 1 2	8 0 12 16 11 0	1 2 2 5 3	1 2 3 2 3 0	2 2 1 2 3 0	0 0 0 0 1 2	18 22 25 24 25
Johnson * Mensah * Bradley * Pulliam * Butler * Tomaic Dinwiddie Diabate	4-6 0-3 4-8 7-9 3-5 0-1 4-9	0-0 0-1 1-2 1-1 1-2 0-0 2-7	0-0 0-0 3-4 1-2 4-4 0-0 2-2	3 11 7 1 1 1 2	4 4 4 2 1 2	8 0 12 16 11 0	1 2 2 5 3 0	1 2 3 2 3 0	2 2 1 2 3 0	0 0 0 0 1 2	18 22 25 24 25 17 21
Johnson * Mensah * Bradley * Pulliam * Butler * Tomaic Dinwiddie	4-6 0-3 4-8 7-9 3-5 0-1 4-9 1-4	0-0 0-1 1-2 1-1 1-2 0-0 2-7 0-0	0-0 0-0 3-4 1-2 4-4 0-0 2-2 1-2	3 11 7 1 1 1 2 4	4 4 4 2 1 2 1	8 0 12 16 11 0 12 3	1 2 2 5 3 0	1 2 3 2 3 0 1	2 2 1 2 3 0	0 0 0 0 1 2 0	18 22 25 24 25 17 21 10
Johnson * Mensah * Bradley * Pulliam * Butler * Tomaic Dinwiddie Diabate Baker-Mazara Arop	4-6 0-3 4-8 7-9 3-5 0-1 4-9 1-4 2-7	0-0 0-1 1-2 1-1 1-2 0-0 2-7 0-0 1-3	0-0 0-0 3-4 1-2 4-4 0-0 2-2 1-2 2-2	3 11 7 1 1 1 2 4	4 4 4 2 1 2 1 1 0	8 0 12 16 11 0 12 3	1 2 2 5 3 0 1 0	1 2 3 2 3 0 1	2 2 1 2 3 0 1 0	0 0 0 0 1 2 0	18 22 25 24 25 17 21 10 18
Johnson * Mensah * Bradley * Pulliam * Butler * Tomaic Dinwiddie Diabate Baker-Mazara	4-6 0-3 4-8 7-9 3-5 0-1 4-9 1-4 2-7 1-3	0-0 0-1 1-2 1-1 1-2 0-0 2-7 0-0 1-3 1-2	0-0 0-0 3-4 1-2 4-4 0-0 2-2 1-2 2-2 0-0	3 11 7 1 1 1 2 4 2	4 4 4 2 1 2 1 0	8 0 12 16 11 0 12 3 7	1 2 2 5 3 0 1 0	1 2 3 2 3 0 1 0	2 2 1 2 3 0 1 0	0 0 0 0 1 2 0 1 2	18 22 25 24 25 17 21 10 18 10
Johnson * Mensah * Bradley * Pulliam * Butler * Tomaic Dinwiddie Diabate Baker-Mazara Arop Alger Barnett	4-6 0-3 4-8 7-9 3-5 0-1 4-9 1-4 2-7 1-3 0-3	0-0 0-1 1-2 1-1 1-2 0-0 2-7 0-0 1-3 1-2 0-2	0-0 0-0 3-4 1-2 4-4 0-0 2-2 1-2 2-2 0-0	3 11 7 1 1 2 4 2 1	4 4 4 2 1 2 1 0 1	8 0 12 16 11 0 12 3 7	1 2 2 5 3 0 1 0 1 0	1 2 3 2 3 0 1 0 1 0	2 2 1 2 3 0 1 0	0 0 0 0 1 2 0 1 2 0	18 22 25 24 25 17 21 10 18 10 3
Johnson * Mensah * Bradley * Pulliam * Butler * Tomaic Dinwiddie Diabate Baker-Mazara Arop Alger Barnett Broughton, Ty.	4-6 0-3 4-8 7-9 3-5 0-1 4-9 1-4 2-7 1-3 0-3	0-0 0-1 1-2 1-1 1-2 0-0 2-7 0-0 1-3 1-2 0-2	0-0 0-0 3-4 1-2 4-4 0-0 2-2 1-2 2-2 0-0 0-0	3 11 7 1 1 1 2 4 2 1 0	4 4 4 2 1 2 1 1 0 1	8 0 12 16 11 0 12 3 7 3 0	1 2 2 5 3 0 1 0 1 0 0	1 2 3 2 3 0 1 0 1 0 0	2 2 1 2 3 0 1 0 1 0	0 0 0 0 1 2 0 1 2 0 0	18 22 25 24 25 17 21 10 18 10
Johnson * Mensah * Bradley * Pulliam * Butler * Tomaic Dinwiddie Diabate Baker-Mazara Arop Alger Barnett	4-6 0-3 4-8 7-9 3-5 0-1 4-9 1-4 2-7 1-3 0-3 0-0	0-0 0-1 1-2 1-1 1-2 0-0 2-7 0-0 1-3 1-2 0-2 0-0	0-0 0-0 3-4 1-2 4-4 0-0 2-2 1-2 2-2 0-0 0-0 0-0	3 11 7 1 1 2 4 2 1 0	4 4 4 2 1 2 1 1 0 1 1 0	8 0 12 16 11 0 12 3 7 3 0 0	1 2 2 5 3 0 1 0 1 0 0 0	1 2 3 2 3 0 1 0 1 0 0 0	2 2 1 2 3 0 1 0 1 0 1	0 0 0 0 1 2 0 1 2 0 0	18 22 25 24 25 17 21 10 18 10 3 3

Halftime: San Diego State 35, Long Beach State 21. FG%: San Diego State 43.3, Long Beach State 32.7. 3FG%: San Diego State 33.3, Long Beach State 00.0. FT%: San Diego State 81.3, Long Beach State 50.0 Officials: Gregory Nixon, Shawn Lehigh, Nate Harris. Technicals: none.



GAME 8

No. 24 Michigan 72 San Diego State 58

Dec. 4, 2021 | Ann Arbor, Mich Crisler Center | Att.: 12.523

ANN ARBOR, Mich. - Matt Bradley scored 22 points, one of his season high, but it wasn't enough in San Diego State's 72-58 loss at No. 24 Michigan on Saturday afternoon in the Crisler Center.

"I've challenged this team," Aztecs head coach Brian Dutcher said. "I've given us a really difficult schedule. We set a game plan. Michigan had been struggling from three; they were shooting I think 29 percent for the year. (Michigan center Hunter) Dickinson had made one three all year and people basically weren't guarding him. And to his credit, he stepped up and made three today. They (average) five as a team. I think they hit 11 today...11-for-20. So when you run into a team that shoots that high percentage from three, especially in their home gym, it's hard to get a win."

Aztec senior forward Nathan Mensah had two blocks and moved into a tie with San Diego State Hall of Famer Michael Cage for fourth place on the program's career blocks list with 118.

Dickinson had 23 points and 14 rebounds, freshman Caleb Houstan scored a season-high 17 points for the Wolverines.

The Wolverines (5-3) led by just two points at halftime, coming off a 21-point loss at North Carolina. They bounced back and pulled away with a 17-2 run to take a 64-45 lead.

The Aztecs (5-3) were led by Bradley's 22 points and Keshad Johnson had seven rebounds to lead SDSU.

"We played a solid first half," Dutcher said. "We wore down. Trey (Pulliam) wore down. All the things we put on the board; win the free throw battle, we led that at half (and) won that for the game. Win the rebounding war. We were up two rebounds in the first half, and I think they outrebounded us by three. So, we had some keys to the game. Taking away the three was not one of them. That was intentional. Obviously, we rolled the dice, and they made a lot of threes today and that always wins college games. I don't think we give up more than five a game when we concentrate on that. We had a different set of thoughts about this game. We're going to give them some threes, and to their credit they stepped up and made them."

FAMILIAR FACE

San Diego State coach Brian Dutcher helped recruit Michigan coach Juwan Howard to play for the Wolverines three decades ago when he was an assistant under Steve Fisher. Dutcher 10 seasons as an assistant at Michigan from 1988-89 through 1997-98. He succeeded Fisher at San Diego State in 2017.

San Diego S	tate FG	3FG	FT	R	F	TP	Α	TO	S	В	MP
Johnson 3	* 2-6	0-2	1-2	7	0	5	0	- 1	0	- 1	22
Mensah 3	* 2-5	0-1	0-0	5	2	4	0	2	0	2	26
Seiko ³	1-5	1-5	0-0	2	0	3	1	1	1	0	32
Bradley 3	9-16	2-5	2-3	4	3	22	2	5	2	0	33
Pulliam ³	* 2-9	0-2	3-4	5	4	7	2	2	2	0	37
Dinwiddie Jr.	3-8	2-6	0-0	2	2	8	0	1_	_1_	0	14
Tomaic	1-2	0-0	0-1	2	1	2	1	1_	0	1	16
Arop	0-1	0-0	0-0	4	0	0	0	1	0	0	11
Baker-Mazara	2-4	1-2	2-2	1	_1_	7	0	0	0	0	8
TEAM				_1_				2			
Totals	22-56	6-23	8-12	33	13	58	6	16	6	4	200
Michigan	FG	3FG	FT	R	F	TP	Α	TO	S	В	MP
Diabate 3	1-3	0-0	0-0	0	0	2	0	1	0	1	7
Dickinson 3	10-16	3-3	0-0	14	3	23	3	0	3	_1_	39
Jones '	2-4	0-1	0-0	1	3	4	1_	1_	0	0	17
Houstan 3	* 6-10	4-5	1-2	5	2	14	1	2	2	0	35
Brooks 3	* 3-11	2-6	2-3	4	2	10	5	3	3	1	39
Johns Jr.	1-2	1-2	0-0	0	_1_	3	0	1_	0	0	14
Collins	3-7	0-0	2-6	4	2	8	3	_1_	_1_	0	24
Williams II	2-5	1-2	0-0	6	_1_	5	0	2	0	0	21
Jackson	0-2	0-1	0-0	0	0	0	0	0	0	0	3
	U-Z										
TEAM		11 20	<i>E</i> 11	2	14	70	12	2	•		200

Halftime: Michigan 36, San Diego State 34. FG%: Michigan 46.7, San Diego State 39.3. 3FG%: Michigan 55.0, San Diego State 26.1. FT%: San Diego State 66.7, Michigan 45.5. Officials: Kelly Pfeifer, Lewis Garrison, Deldre Carr. Technicals: none.



GAME 9 San Diego State 66 Cal State Fullerton 56

Dec. 8, 2021 | San Diego, Calif. Vieias Arena | Att.: 11.823

SAN DIEGO - Three Aztecs scored in double figures and the San Diego State men's basketball team hit a season-best eight three pointers in a 66-56 victory over the Cal State Fullerton Titans on Wednesday night in Viejas Arena.

"I know I've said this before and I'm going say it again. 'It's hard to win a college basketball game,'" Aztec head coach Brian Dutcher said. "I don't care where you're playing, who you're playing, it's hard to win a game. And to our credit, we found a way to win. Everybody deals with adversity. You know, not having Lamont (Butler); Tairou (Daibate) is out; AG (Aguek Arop), he couldn't go. At pregame meal today, Josh (Tomaic) said he didn't think he could play because his hip was bothering him. He missed two days of practice and just went to walk-through today and he found a way to gut it out and give us valuable minutes when Keshad got in foul trouble. So, can we play better? 100 percent we can play better. But did we play good enough to win tonight? Yes, we did. And so, I'm happy with that."

Matt Bradley led the offensive charge with his second consecutive game with 22 points. He also chipped in with a share of the team lead with three assists and added two rebounds and a steal. Trey Pulliam finished with 15 points, career-bests with seven boards and four steals as well as three assists and a block. Adam Seiko with 11 points, his first double digit scoring effort of the year and chipped in with three rebounds, two steals and an assist.

Leading by a point, 52-51 with 3:57 to play, Bradley took over. He made the second and third of three straight buckets from the San Bernardino native, and he then assisted on a Seiko 3-pointer to give San Diego State (6-3) a six-point cushion which it pushed to double digits by the final horn.

The Aztecs limited the Cal State Fullerton (4-5) to 38.9 percent shooting in the game; the sixth time in eight games this season SDSU has held its opponent to less than 40 percent from the floor. San Diego State equaled a season-best with 15 assists and used those on 24 made baskets.

Both its 11 steals and 16 turnovers forced are the second most in a game this year by the Aztecs and led to 21 points for San Diego State.

The Titan offense was led by Tray Maddox Jr.'s 15 points and Vincent Lee topped the squad with seven rebounds.

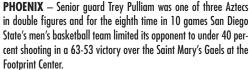
Cal State Fu												
	ılle	rton FG	3FG	FT	R	F	TP	Α	TO	S	В	MP
Lee	*	3-4	0-0	1-2	7	2	7	1	1	0	0	35
Anosike	*	4-9	0-1	1-2	6	4	9	3	4	1	0	34
Maddox Jr., T	*	6-14	3-8	0-0	0	4	15	1	2	1	0	29
Milstead	*	1-4	0-2	2-2	0	4	4	3	2	1	0	17
San Antonio	*	1-3	1-2	0-0	2	0	3	1	1	1	0	20
Wrightsell Jr.		0-5	0-3	2-2	4	2	2	0	5	1	0	26
Maddox Jr.,	D	4-8	3-5	0-0	3	3	-11	- 1	0	1	0	22
Doumbia		0-1	0-1	0-0	0	0	0	0	1	1	0	6
Laku		1-1	0-0	0-0	0	0	2	0	0	0	0	5
Harris		1-5	0-0	1-2	2	0	3	0	0	1	0	6
ΓΕΑΜ					5				0			
Totals		21-54	7-22	7-10	29	19	56	10	16	8	0	200
San Diego	۲ŧ۶	ate FG	3FG	FT	R	F	TP	Α	TO	S	В	MP
Johnson	*	1-3	0-1	0-0	2	4	2	3	2	1	1	16
Johnson Mensah	*		0-1 0-0		2 9	4 1	2 6	3		1 2	1	16 32
	*	1-3		0-0					2	<u> </u>	3	
Mensah	*	1-3 2-5	0-0	0-0 2-4	9	1	6		2	2		32
Mensah Seiko	*	1-3 2-5 4-6	0-0 3-4	0-0 2-4 0-0	9	1 0	6 11	2	2 4 0	2	0	32 35
Mensah Seiko Bradley	* *	1-3 2-5 4-6 8-18	0-0 3-4 2-4	0-0 2-4 0-0 4-4	9 3 2	0	6 11 22	1 3	2 4 0 2	2 2	0	32 35 35
Mensah Seiko Bradley Pulliam	* *	1-3 2-5 4-6 8-18 5-10	0-0 3-4 2-4 1-3	0-0 2-4 0-0 4-4 4-4	9 3 2 7	1 0 1 2	6 11 22 15	2 1 3 3	2 4 0 2 5	2 2 1 4	0 0	32 35 35 37
Mensah Seiko Bradley Pulliam Tomaic	* * *	1-3 2-5 4-6 8-18 5-10 2-5	0-0 3-4 2-4 1-3 1-3	0-0 2-4 0-0 4-4 4-4 0-2	9 3 2 7 4	1 0 1 2	6 11 22 15 5	2 1 3 3	2 4 0 2 5	2 2 1 4	0 0 1 0	32 35 35 37 29
Mensah Seiko Bradley Pulliam Tomaic Dinwiddie	* * *	1-3 2-5 4-6 8-18 5-10 2-5 0-1	0-0 3-4 2-4 1-3 1-3 0-1	0-0 2-4 0-0 4-4 4-4 0-2 0-0	9 3 2 7 4	1 0 1 2 1	6 11 22 15 5 0	2 1 3 3 1 0	2 4 0 2 5	2 2 1 4 1	0 0 1 0	32 35 35 37 29 5
Mensah Seiko Bradley Pulliam Tomaic Dinwiddie Baker-Mazar	* * *	1-3 2-5 4-6 8-18 5-10 2-5 0-1	0-0 3-4 2-4 1-3 1-3 0-1	0-0 2-4 0-0 4-4 4-4 0-2 0-0	9 3 2 7 4 1 3	1 0 1 2 1	6 11 22 15 5 0	2 1 3 3 1 0	2 4 0 2 5 1 1	2 2 1 4 1	0 0 1 0	32 35 35 37 29 5

Halftime: San Diego State 32, Cal State Fullerton 22. FG%: San Diego State 45.3, Cal State Fullerton 38.9. 3FG%: San Diego State 44.4, Cal State Fullerton 31.8. FT%: San Diego State 71.4, Cal State Fullerton 70.0 Officials: Mike Scyphers, Frank Harvey III, Casey McCellan. Technicals: none



GAME 10 San Diego State 63 Saint Mary's 53

Dec. 17, 2021 | Phoenix, Ariz. Footpring Center | Att.: 1,500



Pulliam led all scorers with 15 points on 6-of-11 shooting from the field, including going 1-of-1 from the bonus distance and was 2-of-2 from the line. In addition, he totaled a game-high six assists and had a steal. Matt Bradley recorded 14 points to go along with two assists, two rebounds and two steals and Adam Seiko equaled a career-best four 3-pointers on four attempts and finished with a season-high 12 points.

Leading 26-25 at the half, San Diego State (7-3) came out in the second half and built an 11-point advantage, 46-35 with 14:23 to play. It looked like SDSU would run away with the game, but Saint Mary's (10-3) had other ideas.

The Gaels went on a 13-3 run over the next seven minutes to slice the Aztecs' lead to a single point, 49-48 with 7:33 to go.

SDSU then sank five free throws followed by a Seiko three to push its advantage back to nine points. Saint Mary's then hit five unanswered points to cut its deficit to four, 57-53 with 2:49 left. From there Bradley hit a layup, and Pulliam added two free throws and another layup to secure the 63-53 victory.

Senior Forward Nathan Mensah dominated on the defensive end finishing with 13 rebounds, five points and three blocks. In two games against Saint Mary's, in the last two years, Mensah scored 23 points, grabbed 26 rebounds and blocked nine shots.

San Diego State returns to action on Wednesday, Dec. 22, when it hosts UC San Diego in Viejas Arena.

San Diego St	ate FG	3FG	FT	R	F	TP	Α	TO	S	В	MP
Johnson *	2-3	0-0	2-3	2	0	6	0	1	2	0	30
Mensah *	2-10	0-0	1-2	13	3	5	0	2	2	3	30
Seiko *	4-4	4-4	0-1	2	2	13	1	1	0	0	32
Bradley *	5-14	0-3	4-4	2	1	14	2	3	2	0	36
Pulliam *	6-11	1-1	2-2	1	3	15	6	4	1	0	37
Dinwiddie Jr.	1-4	0-0	0-0	2	_1_	2	0	0	0	0	8
Tomaic	1-1	1-1	0-0	0	3	3	0	1_	_1_	0	8
Arop	1-5	0-0	1-2	5	1	3	1	2	2	0	11
Baker-Mazara	1-2	1-1	0-0	1	2	3	0	0	0	0	8
TEAM				7				0			
Totals	23-54	7-10	10-14	35	16	63	10	14	10	3	200
Saint Mary's	FG	3FG	FT	R	F	TP	A	TO	s	В	MP
Tass *	FG 4-7	3FG 0-0	FT 4-4	4	F		A 2	TO	0	B	
Tass * Bowen *				4 8	3	TP 12 3					MP 29 38
Tass *	4-7	0-0	4-4	4	3	TP	2	4	0	3	MP 29
Tass * Bowen *	4-7 1-4	0-0 1-2	4-4 0-0	4 8	3	TP 12 3	2	4 0	0	3	MP 29 38
Tass * Bowen * Johnson *	4-7 1-4 2-6	0-0 1-2 0-0	4-4 0-0 0-2	4 8 7	3 0 4	TP 12 3 4	2 2 0	4 0 1	0 2 0	3 0 0	MP 29 38 23
Tass *	4-7 1-4 2-6 6-14	0-0 1-2 0-0 1-3	4-4 0-0 0-2 0-0	4 8 7 3	3 0 4 3	TP 12 3 4 13	2 2 0 2	4 0 1 2	0 2 0	3 0 0	MP 29 38 23 31
Tass * Bowen * Johnson * Kuhse * Ducas *	4-7 1-4 2-6 6-14 1-6	0-0 1-2 0-0 1-3 1-5	4-4 0-0 0-2 0-0 2-2	4 8 7 3 6	3 0 4 3	TP 12 3 4 13	2 2 0 2 0	4 0 1 2	0 2 0 0	3 0 0 0	MP 29 38 23 31 29
Tass * Bowen * Johnson * Kuhse * Ducas *	4-7 1-4 2-6 6-14 1-6 0-4	0-0 1-2 0-0 1-3 1-5 0-3	4-4 0-0 0-2 0-0 2-2 2-4	4 8 7 3 6	3 0 4 3 3	TP 12 3 4 13 5	2 2 0 2 0 0	4 0 1 2 1 4	0 2 0 0 0	3 0 0 0 0	MP 29 38 23 31 29
Tass * Bowen * Johnson * Kuhse * Ducas * Fotu Marciulionis	4-7 1-4 2-6 6-14 1-6 0-4 4-9	0-0 1-2 0-0 1-3 1-5 0-3 1-5	4-4 0-0 0-2 0-0 2-2 2-4 0-0	4 8 7 3 6 1 2	3 0 4 3 3 1	TP 12 3 4 13 5 2	2 0 2 0 0 0	4 0 1 2 1 4	0 2 0 0 0 0	3 0 0 0 0	MP 29 38 23 31 29 12 26
Tass * Bowen * Johnson * Kuhse * Ducas * Fotu Marciulionis Mullins	4-7 1-4 2-6 6-14 1-6 0-4 4-9 1-2	0-0 1-2 0-0 1-3 1-5 0-3 1-5 1-2	4-4 0-0 0-2 0-0 2-2 2-4 0-0 2-2	4 8 7 3 6 1 2	3 0 4 3 3 1 3	TP 12 3 4 13 5 2 9	2 2 0 2 0 0 0	4 0 1 2 1 4 1 0	0 2 0 0 0 0 4 1	3 0 0 0 0 0	29 38 23 31 29 12 26

Halftime: San Diego State 26, Saint Mary's 25. FG%: San Diego State 42.6, Saint Mary's 36.5. 3FG%: San Diego State 70.0, Saint Mary's 25.0. FT%: San Diego State 71.4, Saint Mary's 71.4 Officials: Keith Kimble, DJ Carstensen, Rob Riley. Technicals: none.



GAME 11

San Diego State 78 UC San Diego 57

Dec. 22, 2021 | San Diego, Calif. Viejas Arena | Att.: 10,912

SAN DIEGO — Four Aztecs scored in double figures led by Nathan Mensah's career-high 19 points as the San Diego State men's basketball team cruised to a 78-57 victory over the UC San Diego Tritons 78-57 on Wednesday night at Viejas Arena.

"We shot the ball very well," Aztec head coach Brain Dutcher said. "I think it's the third or fourth game in a row where we really shot the three well. When we do that, we're a lot more dangerous. It opens everything up. Nathan Mensah was good around the basket today. He had the same looks against Saint Mary's and couldn't get them to fall. But to his credit, he kept his confidence up."

Mensah scored the game's first bucket, six of the team's first 10 points and finished the night 9-of-12 from the floor and 1-of-2 from the line. He added a game-high nine rebounds and blocked two shots. It was the 18th consecutive game the Accra, Ghana native has had at least one blocked shot and the eighth straight with multiple blocked shots.

In the first 20 minutes, San Diego State (8-3) hit 19-of-33 field goals for a season-best 57.6 percent for the half and finished the game shooting 54.1 percent (33-of-61), also a season high.

The Aztecs had 23 assists on 33 made baskets and hit a season-high nine 3-pointers. They outrebounded the Tritons 33-to-29, including 8-to-7 on the offensive glass and had a 7-to-2 advantage in second-chance points. SDSU forced 18 UCSD turnovers which they converted into 21 points.

SDSU used a 10-0 run in the first half to turn a seven-point game, 33-26 with 4:07 to go before halftime into a 17-point advantage with just under a 1:30 to go before intermission and took a 15 point, 45-30 lead into the break.

The Aztecs maintained its double-digit lead throughout the second half, with UC San Diego (6-5) get as close as 10 points with just under 12 minutes to play, but SDSU then went on a 14-0 run to blow the game open and cruised to the 21-point victory.

Joining Mensah in double figures were Keshad Johnson with 13 points on 6-of-8 from the field, including 1-of-2 from distance. He added seven rebounds, four assists and a career-best with three blocks. Matt Bradley also finished with 13 points, five rebounds, six assists and two steals. Adam Seiko wound up with 11 points, two assists, a steal.

UC San Diego	16	316	- 11	K	_ t	I۲	A	10	٥_	B	MP
Rocak *	4-15	0-1	2-2	6	2	10	2	4	0	0	27
Nwaokorie *	4-6	1-3	0-0	4	5	9	0	4	1	0	21
Pope *	2-5	1-1	5-5	4	0	10	0	1	0	1	31
Killingsworth *	2-5	0-2	0-0	6	2	4	2	2	0	0	32
Roquemore *	1-4	0-2	1-1	_1_	_1_	3	4	2	_1_	0	32
Kosakowski	6-9	6-9	0-1	1	0	18	0	3	0	0	26
Gray	0-1	0-0	0-0	0	0	0	2	0	0	0	13
Vulikic	1-6	1-4	0-0	0	1	3	2	0	0	0	16
Pearson Jr.	0-0	0-0	0-0	0	0	0	0	0	_1_	0	1
DeGraaf	0-0	0-0	0-0	0	0	0	_1_	0	0	0	1
TEAM				7				2			
Totals	20-51	9-22	8-9	29	11	57	13	18	3	1	200
San Diego St	ate FG	3FG	FT	R	F	TP	Α	TO.	S	В	MP
Johnson *	6-8	1-2	0-2	7	0	13	4	1	0	3	27
Mensah *	9-12	0-0	1-2	9	1	19	0	0	0	2	26
Seiko *	4-10	3-6	0-0	1	1	11	2	0	1_	0	30
Bradley *	5-12	3-6	0-0	5	1	13	6	3	2	0	31
Pulliam *	1-6	1-2	1-1	2	2	4	7	2	1_	0	33
Dinwiddie Jr.	2-3	1-2	0-0	1	1	5	1	1	0	0	16
Baker-Mazara	3-6	0-1	0-0	0	0	6	2	0	2	0	10
Tomaic	1-1	0-0	0-0	3	0	2	1	0	0	0	12
Arop	1-2	0-0	1-1	0	2	3	0	1	2	0	8
Diabate	1-1	0-0	0-0	_1_	0	2	0	0	0	_1_	5
Barnett	0-0	0-0	0-0	0	0	0	0	0	0	0	2
Alger	0-0	0-0	0-0	0	0	0	0	_1_	0	0	1
Broughton, Ty.	0-0	0-0	0-0	1	0	0	0	0	0	0	1
TEAM				3				0			
Totals	33-61	9-19	3-7	33	8	78	23	9	8	6	200

Halftime: San Diego State 45, UC San Diego 30. FG%: San Diego State 54.1, UC San Diego 39.2. 3FG%: San Diego State 47.4, UC San Diego 40.9. FT%: UC San Diego 88.9, San Diego State 42.9. Officials: Eric Curry, Scott Brown, Ryan Holmes. Technicals: none.



GAME 12

San Diego State 62 UNLV 55

Jan. 1, 2022 | Las Vegas, Nev. Thomas & Mack Center | Att.: 5,082

LAS VEGAS - Matt Bradley had 17 points and seven rebounds and Keshad Johnson recorded his first career double double, 10 points and 11 rebounds, to carry San Diego State to a 62-55 win over UNLV on Saturday in each program's Mountain West Conference opener. The victory was San Diego State's 15th-straight against Mountain West Conference opponents and its 12th win against UNLV in Thomas & Mack Center in its last 13 tries.

San Diego State (9-3, 1-0) earned its fourth consecutive victory. Chad Baker added 11 points. Nathan Mensah had 10 points, seven rebounds and four blocks to move in to third place on the program's career blocked shots list. He has 130 rejections in his Aztecs career.

The Aztecs held UNLV to 29.7 percent field goal shooting. That is the lowest for the Runnin' Rebels since they shot 29.0 percent against No. 14 North Carolina on Nov. 30, 2020 (neutral site game). The last time they were held to this percentage or lower at Thomas & Mack Center was Jan. 4, 2017, against Boise State

Trailing by as many as seven points, 20-13, midway through the first half, SDSU used a 22-12 run in the final nine minutes to take a three-point, 35-32 advantage into the intermission.

The San Diego State defense limited UNLV to 23 points in the second half, a season low for the team, and built a 10-point lead with just over half a minute to play before earning the seven point victory.

SDSU dominated the paint, outscoring UNLV 30-16 and it outrebounded the Runnin' Rebels, 55-42. For the Aztecs, it enjoyed season highs in offensive rebounds (19), defensive rebounds (36), total rebounds (55) and rebound margin (+13).

Donovan Williams had 16 points and three blocks for the Runnin' Rebels (8-6, 0-1), whose four-game win streak ended. Bryce Hamilton added 15 points. Royce Hamm Jr. had 14 rebounds.

San Diego State won the game despite being with out two starting guards in Trey Pulliam and Lamont Butler. The pair are averaging 20.3 of the team's 64.5 points per game.

THE BIG NOTE

Brian Dutcher has been on the SDSU sidelines for 35 of SDSU's 39 victories in the series. Those 35 wins have come against 10 different UNLV head coaches (Bill Bayno, Max Good, Charlie Spoonhour, Jay Spoonhour, Lon Kruger, Dave Rice, Todd Simon, Marvin Menzies, T.J. Otzelberger and Kevin Kruger).

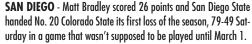
San Diego	Sto	ate FG	3FG	FT	R	F	TP	Α	TO	S	В	MP
Johnson	*	4-8	0-2	2-3	11	3	10	0	1	0	1	30
Mensah	*	3-14	0-0	4-8	7	2	10	1	1	0	4	29
Seiko	*	1-2	0-1	2-2	7	2	4	3	2	0	0	38
Bradley	*	5-18	2-7	5-6	7	3	17	0	1	2	0	34
Dinwiddie Jr	r. *	0-5	0-3	1-2	2	1	1	2	0	0	0	15
Baker-Maza	ra	5-6	1-1	0-0	5	2	11	0	3	1	2	18
Arop		4-8	0-1	1-3	8	3	9	0	1	4	0	22
Tomaic		0-0	0-0	0-0	0	2	0	0	0	0	0	8
Barnett		0-0	0-0	0-0	0	0	0	0	- 1	0	0	2
Diabate		0-4	0-0	0-0	4	0	0	0	0	0	0	5
TEAM					4				0			
Totals		22-65	3-15	15-24	55	18	62	6	10	7	7	200
UNLV		FG	3FG	FT	R	F	TP	Α	то	s	В	MP
UNLV Williams	*	FG 5-13	3FG	FT 5-9	<u>R</u>	F 2	TP	A	TO	S		<u>MP</u> 26
UNLV Williams Hamm Jr.	*	FG 5-13 2-5		FT 5-9 1-3			TP 16				B 3	26
Williams		5-13	1-1	5-9	4	2	16	1	1	0	3	26 22
Williams Hamm Jr.	*	5-13 2-5	1-1 0-1	5-9 1-3	4 14	2	16 5	1 1	1 2	0	3	26
Williams Hamm Jr. McCabe	*	5-13 2-5 1-8	1-1 0-1 1-5	5-9 1-3 0-0	14 1	5 3	16 5 3	1 1 5	1 2 3	0 0	3 0 0	26 22 36
Williams Hamm Jr. McCabe Hamilton	*	5-13 2-5 1-8 6-19	1-1 0-1 1-5 3-11	5-9 1-3 0-0 0-0	14 1 1 3	2 5 3 2	16 5 3 15	1 1 5 3	1 2 3 3	0 0 0 0	3 0 0	26 22 36 37 26
Williams Hamm Jr. McCabe Hamilton Baker Iwuakor	*	5-13 2-5 1-8 6-19 2-6	1-1 0-1 1-5 3-11 1-5	5-9 1-3 0-0 0-0 2-2	14 1 3 1	2 5 3 2	16 5 3 15 7	1 1 5 3 2	1 2 3 3	0 0 0 0 0	3 0 0 0	26 22 36 37 26 13
Williams Hamm Jr. McCabe Hamilton Baker	*	5-13 2-5 1-8 6-19 2-6 0-1	1-1 0-1 1-5 3-11 1-5 0-0	5-9 1-3 0-0 0-0 2-2 0-0	4 14 1 3 1 4	2 5 3 2 1 4	16 5 3 15 7	1 1 5 3 2 0	1 2 3 3 1 0	0 0 0 0 0	3 0 0 0 0 0	26 22 36 37 26
Williams Hamm Jr. McCabe Hamilton Baker Iwuakor Nuga	*	5-13 2-5 1-8 6-19 2-6 0-1 3-9	1-1 0-1 1-5 3-11 1-5 0-0 1-5	5-9 1-3 0-0 0-0 2-2 0-0 0-0	4 14 1 3 1 4 5	2 5 3 2 1 4 2	16 5 3 15 7 0	1 5 3 2 0	1 2 3 3 1 0	0 0 0 0 0 1	3 0 0 0 0 0 2	26 22 36 37 26 13
Williams Hamm Jr. McCabe Hamilton Baker Iwuakor Nuga Muoka	*	5-13 2-5 1-8 6-19 2-6 0-1 3-9 0-2	1-1 0-1 1-5 3-11 1-5 0-0 1-5 0-0	5-9 1-3 0-0 0-0 2-2 0-0 0-0	4 14 1 3 1 4 5	2 5 3 2 1 4 2	16 5 3 15 7 0 7	1 1 5 3 2 0 0	1 2 3 3 1 0	0 0 0 0 1 1 1	3 0 0 0 0 2 0 2	26 22 36 37 26 13 21

Halftime: San Diego State 35, UNLV 32. FG%: San Diego State 33.8, UNLV 29.7. 3FG%: UNLV 25.0, San Diego State 20.0. FT%: San Diego State 62.5, UNLV 62.5. Officials: Eric Curry, Gergory Nixon, Rob Kueneman. Technicals: none.



San Diego State 79 No. 20 Colorado State 49

Jan. 8, 2022 | San Diego, Calif. Viejas Arena | Att.: 10,323



Chad Baker-Mazara added 14 points for SDSU, (10-3, 2-0 Mountain West), which outscored the Rams 43-17 in the second half for its largest victory margin ever against a ranked team. Colorado State had been one of three undefeated teams left in Division I coming into Saturday.

The Aztecs originally were scheduled to play Nevada on Saturday but that game was postponed due to COVID-19 issues with the Wolf Pack. The Rams (11-1, 1-1) were supposed to have played at Boise State on Friday night, but that game was postponed due to COVID-19 concerns with the Broncos. The Mountain West adjusted the schedule on Wednesday and sent the Rams to San Diego.

Isaiah Stevens had 19 and David Roddy 17 for Colorado State. Lamont Butler, who returned from a broken wrist, had 11 for SDSU while Aguek Arop had 10.

SDSU held the Rams to just 27.9% shooting from the field.

Bradley, a transfer from California, came on strong late in the first half and stayed hot in the second half in his highest-scoring game of the year. He hit consecutive 3-pointers to help SDSU push a four-point halftime lead to 40-34, and just a few minutes later made consecutive turnaround jumpers to push the lead to 49-36.

Bradley hit a 3-pointer to give SDSU a 19-12 lead with just more than nine minutes left. The Rams came back to tie it several times, the last at 30-30 on two free throws by Roddy with 2:03 left. Bradley then hit a jumper to put the Aztecs ahead and then had a layup right before the buzzer to give him 14 points at the break.

Baker-Mazara scored seven straight points late in the game, on consecutive dunks and then a 3-pointer. The first dunk was set up when Butler blocked a 3-pointer by John Tonje and the second one came after Baker-Mazara's steal.

BIG PICTURE

San Diego State: Butler returned after missing five games with a broken left wrist. But Adam Seiko and Joshua Tomaic, regulars in the rotation, were among several members of the SDSU program who missed the game due to the COVID-19 protocol.

Colorado Sta		3FG	FT	R	F	TP	Α	TO	S	В	MP
Thomas *	0-4	0-2	0-0	0	2	0	1	_1_	2	2	20
Roddy *	4-9	1-3	8-10	4	3	17	1	5	1	2	33
Thistlewood *	U-1	0-1	0-0	_1_	3	0	0	0	0	0	11
Moore *	1-3	0-2	0-0	3	2	2	0	1_	_1_	0	22
Stevens *	J-11	2-5	7-7	3	2	19	0	2	_1_	0	36
<u>Tonje</u>	2-7	0-4	4-5	0	2	8	0	2	0	0	20
Moors	0-0	0-0	1-2	2	_1_	_1_	_1_	2	_1_	0	7
Jacobs	0-5	0-2	2-2	3	3	2	0	2	2	1	24
Lake	0-2	0-1	0-0	0	_1_	0	0	1_	0	0	12
Rivera	0-0	0-0	0-0	0	0	0	2	0	_1_	0	13
Baylor	0-1	0-0	0-0	0	0	0	0	0	0	0	2
TEÁM				5				1			
Totals	12-43	3-20	22-26	21	19	49	5	17	9	5	200
San Diego St		3FG	FT	R	F	TP	A	то	s	В	MP
Johnson *	3-4	0-0	4-6	3	2	10	1	2	1	1	27
Johnson * Mensah *	3-4 0-2	0-0 0-0	4-6 0-0	3	2	10	1 0	2	1 2	1	27 23
Johnson * Mensah * Bradley *	3-4 0-2 10-17	0-0 0-0 4-6	4-6 0-0 2-2	3 3 7	2 4 2	10 0 26	1 0 0	2 1 3	1 2 2	1 0	27 23 32
Johnson * Mensah *	3-4 0-2 10-17	0-0 0-0	4-6 0-0	3	2 4 2 4	10	1 0 0 4	2 1 3 3	1 2	1	27 23
Johnson * Mensah * Bradley *	3-4 0-2 10-17 1-4 4-12	0-0 0-0 4-6	4-6 0-0 2-2	3 3 7 2 6	2 4 2 4 3	10 0 26	1 0 0 4 3	2 1 3	1 2 2	1 0	27 23 32 23 28
Johnson * Mensah * Bradley * Pulliam * Butler * Baker-Mazara	3-4 0-2 10-17 1-4 4-12 4-8	0-0 0-0 4-6 0-0 1-3 1-4	4-6 0-0 2-2 0-0	3 3 7 2 6 2	2 4 2 4 3 2	10 0 26 2 11	1 0 0 4 3 2	2 1 3 3 2	1 2 2 0 4	1 1 0 0 1 2	27 23 32 23 28 21
Johnson * Mensah * Bradley * Pulliam * Butler *	3-4 0-2 10-17 1-4 4-12	0-0 0-0 4-6 0-0 1-3	4-6 0-0 2-2 0-0 2-2	3 3 7 2 6	2 4 2 4 3 2 4	10 0 26 2	1 0 0 4 3 2	2 1 3 3 2 1 0	1 2 2 0 4	1 1 0 0	27 23 32 23 28
Johnson * Mensah * Bradley * Pulliam * Butler * Baker-Mazara	3-4 0-2 10-17 1-4 4-12 4-8	0-0 0-0 4-6 0-0 1-3 1-4	4-6 0-0 2-2 0-0 2-2 5-6	3 3 7 2 6 2	2 4 2 4 3 2	10 0 26 2 11	1 0 0 4 3 2	2 1 3 3 2	1 2 2 0 4	1 1 0 0 1 2	27 23 32 23 28 21
Johnson * Mensah * Bradley * Pulliam * Butler * Baker-Mazara Diabate	3-4 0-2 10-17 1-4 4-12 4-8 0-0	0-0 0-0 4-6 0-0 1-3 1-4 0-0	4-6 0-0 2-2 0-0 2-2 5-6 0-0	3 3 7 2 6 2 2	2 4 2 4 3 2 4	10 0 26 2 11 14 0	1 0 0 4 3 2	2 1 3 3 2 1 0	1 2 2 0 4 1	1 1 0 0 1 2	27 23 32 23 28 21 8
Johnson * Mensah * Bradley * Pulliam * Butler * Baker-Mazara Diabate Arop	3-4 0-2 10-17 1-4 4-12 4-8 0-0 4-8	0-0 0-0 4-6 0-0 1-3 1-4 0-0	4-6 0-0 2-2 0-0 2-2 5-6 0-0 2-4	3 3 7 2 6 2 2 8	2 4 2 4 3 2 4 2	10 0 26 2 11 14 0	1 0 0 4 3 2 0	2 1 3 3 2 1 0	1 2 2 0 4 1 0	1 0 0 1 2 1	27 23 32 23 28 21 8 26
Johnson * Mensah * Bradley * Pulliam * Butler * Baker-Mazara Diabate Arop Dinwiddie Jr.	3-4 0-2 10-17 1-4 4-12 4-8 0-0 4-8 2-3	0-0 0-0 4-6 0-0 1-3 1-4 0-0 0-1 2-3	4-6 0-0 2-2 0-0 2-2 5-6 0-0 2-4 0-0	3 3 7 2 6 2 2 8 0	2 4 2 4 3 2 4 2 1	10 0 26 2 11 14 0	1 0 0 4 3 2 0 3	2 1 3 3 2 1 0 2	1 2 2 0 4 1 0	1 0 0 1 2 1 2	27 23 32 23 28 21 8 26
Johnson * Mensah * Bradley * Pulliam * Butler * Baker-Mazara Diabate Arop Dinwiddie Jr. Alger	3-4 0-2 10-17 1-4 4-12 4-8 0-0 4-8 2-3 0-0	0-0 0-0 4-6 0-0 1-3 1-4 0-0 0-1 2-3 0-0	4-6 0-0 2-2 0-0 2-2 5-6 0-0 2-4 0-0	3 3 7 2 6 2 2 2 8 0	2 4 2 4 3 2 4 2 1 0	10 0 26 2 11 14 0 10 6	1 0 0 4 3 2 0 3 1	2 1 3 3 2 1 0 2 0	1 2 2 0 4 1 0 1 0	1 0 0 1 2 1 2 0	27 23 32 23 28 21 8 26 10

Halltime: San Diego State 36, Colorado State 32. FG%: San Diego State 48.3, Colorado State 27.9. 3FG%: San Diego State 47.1, Colorado State 15.0. FT%: Colorado State 84.6, San Diego State 75.0. Officials: David Hall, Michael Irving, Eric Curry . Technicals: none.



GAME 14 Boise State 42 San Diego State 37

Jan. 22, 2022 | San Diego, Calif. Viejas Arena | Att.: 11,357

SAN DIEGO — Playing its first game since Jan. 8, San Diego State dropped a 42-37 decision to visiting Boise State in a defensive struggle Saturday night at Vieias Arena.

The Aztecs (10-4, 2-1 MW) utilized a 13-0 run, capped by Lamont Butler's three-pointer to grab a 37-35 lead with 2:48 to go. However, the Broncos (15-4, 6-0 MW) closed with seven straight points over the final 1:04 to escape with their 12th straight victory and remain undefeated in conference play.

SDSU was led by Nathan Mensah and Lamont Butler, who scored 10 points apiece, while Matt Bradley finished with seven points in the defeat. Mensah just missed out on a double-double, leading all players with nine rebounds while Butler grabbed seven boards.

Neither team shot the ball well, with the Aztecs connecting on 28.1 percent of their field goals (16-57), while Boise State mustered a 31.1 percent clip from the floor (14-45). Despite committing four more turnovers for the contest (16-12), the Broncos maintained a 39-33 rebounding advantage and sank 9 of 11 free throws to help snap a six-game slide against SDSU.

The Aztecs trailed 6-0 after missing their first eight shots of the first half while committing three turnovers. However, SDSU battled back, forging a trio of ties, including a 17-17 deadlock on a three-pointer by Adam Seiko at the 3:51 mark and took its first lead on a Trey Pulliam floater with two tick left on the clock for a 23-22 halftime lead.

SDSU misfired on its first nine shots of teh second half, as Boise State fashioned a 13-1 run to surge in front, 35-24, by the 10:55

The Aztecs then flashed their resiliency, erupting for 13 straight points over an eight-minute stretch to forge a slim 37-35 advantage. Butler scored five points during the run, including the aforementioned triple that put the Scarlet and Black in front, while Mensah and Bradley added four points each.

Tyson Degenhart then drew a foul and drained both free throws to tie the game at 37-37 with 1:04 to go.

The Aztecs came up empty on their next trip down the court, setting the stage for Shavers' heroics. Degenhart then sank two foul shot to account for the final score.

With the loss, SDSU had its 16-game home court winning streak halted, as well as a 16-game victory streak against Mountain West Conference opponents, including the 2021 league tournament.

Boise State	FG	3FG	FT	R	F	TP	Α	TO	S	В	MP
Degenhart 3	3-6	0-0	8-8	4	4	14	0	5	1	- 1	29
Kigab	2-5	0-3	1-3	4	0	5	1	2	0	0	28
Armus 3	0-5	0-0	0-0	8	3	0	0	2	1	2	24
Shaver Jr.	5-12	3-6	0-0	4	2	13	0	_1_	0	0	37
Akot	* 3-13	1-5	0-0	8	_1_	7	2	4	2	0	34
Rice	1-4	1-2	0-0	2	0	3	0	1	0	0	17
Smith	0-0	0-0	0-0	1	0	0	1	0	0	1	18
Milner	0-0	0-0	0-0	2	0	0	1	0	0	1	8
Prior	0-0	0-0	0-0	2	0	0	0	0	0	1	4
TEAM				4				1_			
Totals	14-45	5-16	9-11	39	10	42	5	16	4	5	200
San Diego S		3FG	FT	R	F	TP	Α	TO	S	В	MP
Johnson 3	* 0-6	0-1	0-0	5	i	0	0	TO 2	0	0	16
Johnson 'Mensah	* 0-6 * 5-11	0-1 0-0	0-0 0-1	5	1 2	0 10	0	2 1	0	0	16 33
Johnson 3 Mensah 3 Bradley 3	* 0-6 * 5-11 * 3-13	0-1 0-0 1-6	0-0	5 9 6	2 2	0 10 7	0 0 2	2 1 3	0 0	0 1 0	16 33 35
Johnson 'Mensah 'Bradley 'Pulliam '	* 0-6 * 5-11 * 3-13 * 2-6	0-1 0-0 1-6 0-1	0-0 0-1 0-0 0-0	5 9 6 0	1 2 2	0 10 7 4	0 0 2	2 1 3 2	0 0 0 0	0 1 0	16 33 35 20
Johnson Mensah Bradley Pulliam Butler	* 0-6 * 5-11 * 3-13 * 2-6 * 4-12	0-1 0-0 1-6 0-1 2-5	0-0 0-1 0-0 0-0 0-0	5 9 6 0	1 2 2 1 2	0 10 7 4 10	0 0 2 1 3	2 1 3 2 3	0 0 0 1 2	0 1 0 0	16 33 35 20 35
Johnson 'Mensah 'Bradley 'Pulliam '	0-6 5-11 3-13 2-6 4-12 1-4	0-1 0-0 1-6 0-1 2-5 1-4	0-0 0-1 0-0 0-0 0-0 0-0	5 9 6 0 2	1 2 2 1 2	0 10 7 4 10 3	0 0 2 1 3	2 1 3 2 3 1	0 0 0 1 2	0 1 0 0 1	16 33 35 20 35 27
Johnson Mensah Bradley Pulliam Butler	* 0-6 * 5-11 * 3-13 * 2-6 * 4-12 1-4 0-1	0-1 0-0 1-6 0-1 2-5	0-0 0-1 0-0 0-0 0-0	5 9 6 0 2 2 2	1 2 2 1 2 2 2	0 10 7 4 10 3	0 0 2 1 3	2 1 3 2 3 1 0	0 0 0 1 2 0 3	0 1 0 0 1 0	16 33 35 20 35 27 27
Johnson Mensah Bradley Pulliam Butler Seiko Arop Diabate	0-6 5-11 3-13 2-6 4-12 1-4	0-1 0-0 1-6 0-1 2-5 1-4	0-0 0-1 0-0 0-0 0-0 0-0	5 9 6 0 2	1 2 2 1 2	0 10 7 4 10 3	0 0 2 1 3	2 1 3 2 3 1	0 0 0 1 2	0 1 0 0 1	16 33 35 20 35 27 22 5
Johnson Mensah Bradley Pulliam Butler Seiko Arop	* 0-6 * 5-11 * 3-13 * 2-6 * 4-12 1-4 0-1	0-1 0-0 1-6 0-1 2-5 1-4 0-1	0-0 0-1 0-0 0-0 0-0 0-0 1-4	5 9 6 0 2 2 2	1 2 2 1 2 2 2	0 10 7 4 10 3	0 0 2 1 3	2 1 3 2 3 1 0	0 0 0 1 2 0 3	0 1 0 0 1 0	16 33 35 20 35 27 22 5
Johnson Mensah Bradley Pulliam Butler Seiko Arop Diabate Dinwiddie Jr. Tomaic	* 0-6 * 5-11 * 3-13 * 2-6 * 4-12 1-4 0-1 1-1	0-1 0-0 1-6 0-1 2-5 1-4 0-1	0-0 0-1 0-0 0-0 0-0 0-0 1-4	5 9 6 0 2 2 2 1 2	1 2 2 1 2 2 4 0	0 10 7 4 10 3 1	0 0 2 1 3 1 2	2 1 3 2 3 1 0 0	0 0 0 1 2 0 3	0 1 0 0 1 0 0	16 33 35 20 35 27 22 5
Johnson Mensah Bradley Pulliam Butler Seiko Arop Diabate Dinwiddie Jr.	* 0-6 * 5-11 * 3-13 * 2-6 * 4-12 1-4 0-1 1-1 0-1	0-1 0-0 1-6 0-1 2-5 1-4 0-1 0-0	0-0 0-1 0-0 0-0 0-0 0-0 1-4 0-0	5 9 6 0 2 2 2 1	1 2 2 1 2 2 4 0	0 10 7 4 10 3 1 2	0 0 2 1 3 1 2 0	2 1 3 2 3 1 0 0	0 0 0 1 2 0 3	0 1 0 0 1 0 0	16 33 35 20 35 27 22 5

Halftime: San Diego State 23, Boise State 22. FG%: Boise State 31.1, San Diego State 28.1.
3FG%: Boise State 31.3, San Diego State 21.1. FT%: Boise State 81.8, San Diego State 20.0.
Officials: Tony Padilla, Kevin Brill, Nate Harris . Technicals: none.



GAME 15 San Diego State 80

Jan. 24, 2022 | San Diego, Calif. Viejas Arena | Att.: 10,528

UNLV 55

SAN DIEGO — Bolstered by Matt Bradley's season-high 27 points, San Diego State earned an impressive 80-55 victory over UNLV on Monday at Vieias Arena.

The Aztecs connected on 52.9 percent of their field-goal attempts (31-of-59) and outscored the Runnin' Rebels 48-20 in the paint to improve their record to 11-4 on the season and 3-1 in Mountain West play.

In addition, SDSU maintained a comfortable 43-33 advantage in rebounds, including a 34-21 spread on the defensive glass, while recording a season-best 15 steals to secure the program's 300th win at Viejas Arena, which opened for the 1997-98 campaign.

Bradley tied his career high with 10 field goals, matching the highest shooting percentage (10-of-11, .909) by an Aztec (min. 11 FG att.) since Nov. 28, 2009, when Matt Thomas put up the same numbers in a 21-point effort vs. Northern Arizona.

Along with Bradley's heroics, SDSU got double-digits from Trey Pulliam, who scored 11 points, while Lamont Butler finished with nine. The SDSU cause was also aided by Keshad Johnson's teamhigh seven rebounds, while Nathan Mensah came through with three blocks.

The Aztecs, who never trailed in the contest, raced to a 15-5 lead on a Pulliam layup with nearly six minutes elapsed in the first half. UNLV (11-9, 3-4 MW) responded with six straight points over a 2:37 span to cut the deficit to four points but could draw no closer.

SDSU shifted into overdrive at that juncture with a 27-12 surge over the final 11:33 of the half to build a comfortable 42-33 advantage by intermission. Bradley fueled the blitz with 12 points, while Butler tallied all nine of his points in that stretch.

The Aztecs headed into the locker room with their biggest halftime lead of the season, while their 42 points were more than they scored in the entire game vs. Boise State (37) two nights early. In addition, the Scarlet and Black posted its highest first-half field-goal percentage of the year (.621) after draining 18 of 29 attempts.

UNLV was led by Bryce Hamilton's 23 points.

0-0

With the victory, SDSU raised its record to 12-1 in its last 13 games immediately following a loss and improved to 19-2 in is last 21outings against UNLV.

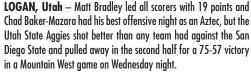
Nuga	*	0-5	0-3	0-0	3	_1_	0	1	3	0	0	22
McCabe	*	4-8	2-6	0-0	0	4	10	5	3	0	0	29
патиноп	*	8-17	4-9	3-5	6	2	23	0	1	2	0	32
Webster		2-7	1-4	2-2	2	1	7	0	0	0	0	18
Gilbert		1-7	0-2	3-6	5	4	5	1	2	2	0	21
Muoka		1-3	0-0	0-0	8	0	2	0	0	3	1	17
lwuakor		1-2	0-0	1-3	0	3	3	1	2	1	1	19
Brown		0-0	0-0	0-0	2	0	0	0	0	0	0	2
TEAM					2				1_			
Totals		19-60	7-25	10-18	33	17	55	11	15	9	3	200
San Diego S			3FG	FT	R	F	TP	Α	TO	S	В	MP
Jonnson	*	1-2	0-0	2-2	7	0	4	_1_	0	1	0	21
Melisuli	*	4-10	0-0	0-0	5	2	8	1	1	0	3	24
bradley	*	10-11	3-3	4-5	6	2	27	4	4	0	1	28
<u>Pulliam</u>	*	4-8	1-3	2-4	2	3	- 11	2	3	0	0	25
DUITEL	*	4-7	1-2	0-0	0	2	9	1	2	2	0	24
Seiko		2-4	0-2	0-0	2	_1_	4	_1_	2	0	0	21
Arop		0-0	0-0	2-2	3	0	2	1	1	0	0	10
Baker-Mazara	1	1-3	0-1	0-0	2	2	2	1	1	2	1	9
Diabate		1-1	0-0	0-0	5	4	2	0	0	0	_1_	11
Tomaic		2-4	1-2	2-2	3	0	7	_1_	1	0	0	9
Dinwiddie Jr.		0-4	0-3	0-0	_1_	_1_	0	0	0	0	0	8
Alger		1-2	0-1	0-0	0	0	2	0	0	0	1	2
Barnett		1-1	0-0	0-0	_1_	0	2	0	0	1_	0	2
Broughton, Ty	<i>l</i> .	0-0	0-0	0-0	_1_	0	0	0	0	0	0	2
Broughton, Tr		0-2	0-0	0-0	0	1	0	_1_	0	0	0	2
TEAM					5				0			
Totals		31-59	6-17	12-15	43	18	80	14	15	7	7	200

Halftime: San Diego State 42, UNLY 23. FG%: San Diego State 52.5, UNLY 31.7. 3FG%: San Diego State 35.3, UNLY 28.0. FT%: San Diego State 80.0, UNLY 55.6. Officials: David Hall, Kelly Pfeofer. Scatt Brown. Technicals: Gilbert (UNLY). Baker-Mazara (San Diego State).



GAME 16 Utah State 75 San Jose State 57

Jan. 26, 2022 | Logan, Utah Dee Glen Smith Spectrum | Att.: 7,312



"They put six days of work to good use," Aztec coach Brian Duthcer said. "They moved at a pace they hadn't moved at all year. They were sensational and we did what you can't do on the road. We let them get out early on the break, build an early lead and to our credit, we fought our way back into it. It was a one-point game at halftime, and they have struggled in close games. We used two timeouts in the first half. We started the second half, and they get off running again. So, I burned a time out and you can't start like that on the road. We chipped our way back and I think maybe we got as close as seven with maybe six minutes to go. We had a chance to get back in the game and then they went on another run, and it was over after that because they were running the clock, and they spread us out."

In addition to Bradley's 19 points, he added six rebounds and six assists to lead the team in all three categories.

Utah State shot 49.1 percent from the field (27-of-55), becoming just the fourth team in 16 games to crack the 40 percent mark against SDSU and just the second team this season to amass more than 66 points against the Aztecs, who rank second in the nation in scoring defense, allowing 56.4 points per game in its first 15 contest.

Both teams shot the ball well, SDSU finished the game at 48.9 percent (23-of-47), but Utah State 10 3-pointers to the Aztecs five and beat SDSU on second chance points 9-to-0.

Utah State was up 32-31, but the Aggies opened the second half with a 13-2 run in the first four minutes to build a 12-point advantage. SDSU cut the lead to seven points on three occasions, the last coming at 62-55 with 5:19 to play, but could not get any closer.

Utah State, led by 17 points from Steven Ashworth, closed the contest with its second 13-2 run of the half and won the game 75-57.

San Diego	Sto	ate FG	3FG	FT	R	F	TP	<u> </u>	TO.	S	В	MP
Johnson	*	3-5	0-1	1-2	2	0	7	0	0	0	0	21
Mensah	*	2-3	0-0	0-0	4	4	4	0	_1_	2	2	19
Bradley	*	8-12	0-1	3-4	6	1	19	6	1_	2	1	31
Pulliam	*	0-4	0-1	0-0	3	2	0	0	4	2	0	28
Butler	*	2-7	0-2	0-0	_1_	3	4	5	5	_1_	1_	34
Seiko		2-5	2-5	0-0	1	1	6	0	0	1	0	26
<u>Diabate</u>		1-2	0-0	0-0	2	2	2	_1_	_1_	_1_	0	11
Arop		0-0	0-0	0-0	0	1	0	0	0	0	0	8
Baker-Mazar	a	5-9	3-5	2-4	0	2	15	2	1_	2	1	16
Tomaic		0-0	0-0	0-0	0	_1_	0	0	2	0	0	6
TEAM					2				0			
Totals		23-47	5-15	6-10	21	17	57	14	15	11	5	200
											-	
Utah State	*	FG	3FG	FT	R	F	TP	Α	TO	s	В	MP
Utah State Horvath		FG 5-11	3FG	FT 1-1	R	F	TP	A	TO	S	B	MP 30
Utah State Horvath Bean	*	FG 5-11 4-11	3FG 1-4 1-3	FT 1-1 4-4	R 5	F 1	TP 12 13	A 1 5	TO	S 0 2	B 0	MP 30 37
Utah State Horvath Bean Bairstow	*	FG 5-11 4-11 4-7	3FG 1-4 1-3 0-0	FT 1-1 4-4 2-2	R 5 13 2	F	TP 12 13 10	A 1 5	TO 5 1	\$ 0 2	B 0 0 0	MP 30 37 25
Utah State Horvath Bean Bairstow Ashworth	*	FG 5-11 4-11 4-7 5-10	3FG 1-4 1-3	FT 1-1 4-4 2-2 2-2	R 5	F 1 1 3	TP 12 13	A 1 5	TO 5	S 0 2	B 0	MP 30 37 25 37
Utah State Horvath Bean Bairstow Ashworth Eytle-Rock	* * *	5-11 4-11 4-7 5-10 3-8	3FG 1-4 1-3 0-0 5-10	FT 1-1 4-4 2-2 2-2 0-1	R 5 13 2	F 1 1 3 1	TP 12 13 10 17	A 1 5 2 5	10 5 1 1 2	\$ 0 2 2	B 0 0 0 0	MP 30 37 25 37 32
Utah State Horvath Bean Bairstow Ashworth Eytle-Rock Hamoda	* * *	5-11 4-11 4-7 5-10 3-8 0-1	3FG 1-4 1-3 0-0 5-10 1-4	1-1 4-4 2-2 2-2 0-1 0-0	R 5 13 2 2 4	F 1 3 1 2	TP 12 13 10 17 7	A 1 5 2 5 4	5 1 2 4	\$ 0 2 2 2 2	B 0 0 0 0 0 0 0	MP 30 37 25 37 32 5
Utah State Horvath Bean Bairstow Ashworth Eytle-Rock Hamoda Dorius	* * *	5-11 4-11 4-7 5-10 3-8 0-1 3-4	3FG 1-4 1-3 0-0 5-10 1-4 0-1	1-1 4-4 2-2 2-2 0-1 0-0 2-4	R 5 13 2 2 4 0	F 1 1 3 1 2	TP 12 13 10 17 7	A 1 5 2 5 4	10 5 1 2 4 0	\$ 0 2 2 2 2	B 0 0 0 0	MP 30 37 25 37 32 5
Utah State Horvath Bean Bairstow Ashworth Eytle-Rock Hamoda	* * *	5-11 4-11 4-7 5-10 3-8 0-1	3FG 1-4 1-3 0-0 5-10 1-4 0-1	1-1 4-4 2-2 2-2 0-1 0-0	R 5 13 2 2 4 0 4	F 1 3 1 2 0	TP 12 13 10 17 7 0	A 1 5 2 5 4 1	10 5 1 1 2 4 0	\$ 0 2 2 2 2 2 0	B 0 0 0 0 0	MP 30 37 25 37 32 5

Halftime: Utah State 32, San Diego State 31. FG%: Utah State 49.1, San Diego State 48.9.
3FG%: Utah State 41.7, San Diego State 33.3. FT%: Utah State 78.6, San Diego State 60.0.
Officials: Randy McCall, Chris Rastatter, Michael Irving. Technicals: Odom (Utah State).



GAME 17

San Diego State 72 New Mexico 47

Jan. 31, 2022 | San Diego, Calif. Viejas Arena | Att.: 10,951

SAN DIEGO — San Diego State got a dominating performance on its return to Viejas Arena Monday, cruising past New Mexico, 72-47, as the duo of Keshad Johnson and Matt Bradley scored 14 points apiece to help spark the victory.

With the win, the Aztecs (12-5, 4-2 Mountain West) won 15 of the last 19 meetings against the Lobos and became the first team in the last 42 seasons to defeat UNM by 20 or more points in three consecutive meetings. In addition, SDSU improves to 13-1 in its last 14 games immediately following a loss.

Johnson, who set a season-best for points on 6-of-10 shooting, also pulled down 10 rebounds for his second career double-double. Lamont Butler finished with nine points and matched his personal best with six boards while adding four assists.

In addition, Trey Pulliam led all players with six assists, while Nathan Mensah came up with a career-best five steals to go with a aame-high four blocks.

Collectively, SDSU connected on 26-of-58 of its field-goal attempts (.448) while sinking 11-of-14 free throws (.786). The Aztecs also had a 19-8 advantage in assists and while outscoring UNM on the fastbreak by a 25-1 margin.

San Diego State led throughout, but the Lobos (8-14, 1-8 MW) remained within striking distance for much of the first half, narrowing the gap to 25-20 on a three-pointer by Jamal Mashburn, Jr. with just under eight minutes left.

The Aztec defense clamped down for the rest of the periodas the visitors misfired on six straight shots and sank just two free throws during an 11-2 surge that gave the SDSU a 36-22 lead by intermission.

SDSU maintained the momentum in the early stages of the second half, using 13-4 run over the first 4:16 to build an insurmountable 49-26 advantage.

The Aztecs enjoyed their biggest lead of the night at 67-39 following a Chad Baker-Mazara dunk with 4:27 remaining.

New Mexico was led by KJ Jenkins' game-high 16 points, while Mashburn, Jr. added 10 points in the defeat.

New Mexico	FG	3FG	FT	R	F	TP	Α	TO	S	В	MP
Allen-Tovar *	1-6	1-3	0-0	3	0	3	1	1	0	1	26
Forsling *	1-3	0-0	0-0	6	2	2	1_	3	0	0	21
Mashburn Jr. *	3-11	1-5	3-4	2	2	10	3	4	1	0	28
House *	1-4	1-3	0-0	2	3	3	0	5	_1_	0	19
Johnson *	1-4	1-2	0-0	2	1	3	1	0	0	0	19
Jenkins	6-13	3-8	1-1	9	1	16	0	2	_1_	0	28
Singleton	0-3	0-0	0-0	2	4	0	0	1_	2	0	20
Arroyo	0-0	0-0	0-0	_1_	2	0	0	0	_1_	2	8
Seck	0-2	0-0	0-0	2	_1_	0	_1_	1_	0	0	13
Todd	2-4	0-0	4-5	1	0	8	0	0	1	0	10
<u>Francis</u>	1-2	0-1	0-0	1	0	2	1	0	0	0	7
TEAM				2				2			
Totals	16-52	7-22	8-10	33	16	47	8	19	7	3	200
San Diego St	ate FG	3FG	FT	R	F	TP	Α	TO	s	В	MP
Johnson *	6-10	0-1	2-3	10	1	14	2	1	1	0	26
Mensah *	1-4	0-0	3-4	3	2	5	1	3	5	4	20
Bradley *	6-13	2-5	0-0	5	1	14	3	3	1	0	26
Pulliam *	1-3	1-2	0-0	4	0	3	6	- 1	0	- 1	28
Butler *	4-8	1-2	0-0	6	3	9	4	1	2	0	27
Seiko	2-5	2-4	1-1	0	0	7	1	1	0	0	16
Baker-Mazara	3-6	2-3	0-0	2	2	8	0	2	3	0	11
Diabate	1-3	0-0	3-4	3	4	5	0	0	0	1	15
Tomaic	1-3	1-2	2-2	0	2	5	1	0	0	2	14
Dinwiddie Jr.	0-1	0-1	0-0	0	0	0	0	0	0	0	9
Alger	0-1	0-0	0-0	0	0	0	0	0	0	0	3
Barnett	1-1	0-0	0-0	0	0	2	1	0	0	0	3
Broughton, Ty.	0-0	0-0	0-0	0	0	0	0	0	0	0	1
Broughton, Tr.	0-0	0-0	0-0	0	0	0	0	0	0	0	1
TEAM				1				0			
Totals	2	9-20	11-14	36	15	72	19	12	12	8	200

Halftime: San Diego State 36, New Mexico 22. FG%: San Diego State 44.8, New Mexico 30.8. 3FG%: San Diego State 45.0, New Mexico 31.8. FT%: New Mexico 80.0, San Diego State 78.6. Officials: Vern Harris, David Hall, Nate Harris. Technicals: Singleton (New Mexico), Baker-Mazara (San Diego State).



GAME 18 Colorado State 58 San Diego State 57

Feb. 4, 2022 | Fort Collins, Colo. Moby Arena | Att.: 8,083

FORT COLLINS, Colo. — Lamont Butler hit a go-ahead 3-pointer with 14 seconds to play to give the San Diego State men's basket-ball team a 57-56 lead, but Colorado State answered five seconds later and defeated the Aztecs 58-57 on Friday night in Moby Arena.

The Aztecs (12-6, 4-3 MW) trailed by 20 points, 47-27 with 10:15 to play. But a 27-to-9 run over the next 10 minutes, led by 15 of Matt Bradley's game-high 27 points, trimmed the Colorado State advantage to just a bucket, 56-54 with 1:05 to play.

Butler, who finished 2-of-4 from the bonus distance and had eight points, then drained a three from the wing to give SDSU its first lead of the game, 57-65, with 14 seconds to go. Colorado State (17-3, 7-3 MW) came right back down the floor and got a David Roddy jumper in the lane with nine ticks left on the clock to regain the lead for the Rams.

On the ensuing possession, Bradley then got the ball on the right wing, drove to the bucket and appeared to get fouled on his shot attempt, but there was no whistle and Colorado State escaped losing its third game in a row with the one-point victory.

"Lamont hit a big three to take the lead," Aztec head coach Brian Dutcher said "Their last play, they fumbled the ball, and it went right to (David) Roddy. He had a little runner in the front (of the basket) and then I couldn't seethe play at the end. Matt (Bradley) thought he was fouled. I don't know if he was or not. I'll look at the tape. I tried to take a timeout but that'sprobably what I would try to draw up anyway; a guard downhill to the basket through contact to try to win the game. We had Matt with the ball downhill in contact and we didn't aet the call. So that's basketball."

The Aztecs dominated the boards 43-to-31 and had won 29 straight games in which it outrebounded its opponent before to-night. Aguek Arop led San Diego State and equaled his career high with eight rebounds. Nathan Mensah had seven, Keshad Johnson six, Butler finished with five and Bradley, Trey Pulliam and Tahirou Diabate grabbed four each.

Offensively the Aztecs suffered their second toughest shooting night of the season hitting 19-of-63 shots (30.2 percent) including just 6-of-28 in the first half (21.4 percent).

Johnson	*	1-6	0-3	3-5	6		5		3	3	0	20
Mensah	*	2-5	0-0	0-0	7	3	4	2	0	1	0	23
Bradley	*	7-18	4-7	9-10	4	3	27	0	2	1	- 1	34
Pulliam	*	2-7	0-2	0-0	4	1	4	3	4	1	0	36
Butler	*	3-9	2-4	0-0	5	2	8	1	1	1	0	26
Arop		2-4	0-0	0-0	8	4	4	0	2	0	1	24
Seiko		0-1	0-0	1-2	2	0	4	4	2	_1_	0	14
Diabate		2-6	0-0	0-0	4	3	4	0	_1_	0	0	9
Baker-Maza	ra	0-4	0-2	0-0	2	1	0	0	0	1	0	8
Tomaic		0-3	0-1	0-0	1	0	0	0	1	0	0	7
TEAM					0				1			
Totals		19-63	6-19	13-17	43	18	57	8	17	9	2	200
Colorado S	tate	FG	3FG	FT	R	F	TP	Α	TO	S	В	MP
Colorado S Thomas	tate	FG 0-1	3FG 0-1	FT 0-0	R	F 2	TP 0	A 2	TO	S	B	MP 12
Thomas	*	0-1	0-1	0-0	1 9 2	2	0 22 16	2 4 0	1 5 1	1	0	12 33 30
Thomas Roddy	*	0-1 9-17	0-1 2-5	0-0 2-3	1 9	2	0 22	2 4	1 5	1	0	12 33
Thomas Roddy Tonje	*	0-1 9-17 4-8	0-1 2-5 3-4	0-0 2-3 5-6	1 9 2	2 2	0 22 16	2 4 0	1 5 1	1 1 0	0 3 0	12 33 30
Thomas Roddy Tonje Moore	* * *	0-1 9-17 4-8 1-3	0-1 2-5 3-4 0-2	0-0 2-3 5-6 0-0	1 9 2 2	2 2 1	0 22 16 2	2 4 0 3	1 5 1 2	1 1 0	0 3 0	12 33 30 26
Thomas Roddy Tonje Moore Stevens	* * *	0-1 9-17 4-8 1-3 1-8	0-1 2-5 3-4 0-2 0-3	0-0 2-3 5-6 0-0 2-4	1 9 2 2	2 2 1 1 3	0 22 16 2 4	2 4 0 3 4	1 5 1 2 2	1 1 0 0	0 3 0 0	12 33 30 26 32 22 6
Thomas Roddy Tonje Moore Stevens Moors	* * *	0-1 9-17 4-8 1-3 1-8 3-3	0-1 2-5 3-4 0-2 0-3 0-0	0-0 2-3 5-6 0-0 2-4 4-5	1 9 2 2 1 8	2 2 1 1 3	0 22 16 2 4 10	2 4 0 3 4	1 5 1 2 2	1 1 0 0 0	0 3 0 0	12 33 30 26 32 22
Thomas Roddy Tonje Moore Stevens Moors Lake	* * *	0-1 9-17 4-8 1-3 1-8 3-3 0-2	0-1 2-5 3-4 0-2 0-3 0-0 0-1	0-0 2-3 5-6 0-0 2-4 4-5 0-0	1 9 2 2 1 8	2 2 1 1 3 2 0	0 22 16 2 4 10	2 4 0 3 4 0	1 5 1 2 2 1	1 0 0 0 1	0 3 0 0 1 1	12 33 30 26 32 22 6
Thomas Roddy Tonje Moore Stevens Moors Lake Rivera	* * *	0-1 9-17 4-8 1-3 1-8 3-3 0-2 0-1	0-1 2-5 3-4 0-2 0-3 0-0 0-1	0-0 2-3 5-6 0-0 2-4 4-5 0-0 0-0	1 9 2 2 1 8 1 2	2 2 1 1 3 2 0	0 22 16 2 4 10 0	2 4 0 3 4 0 0	1 5 1 2 2 1 1	1 0 0 0 1 0	0 3 0 0 1 1 0	12 33 30 26 32 22 6 9
Thomas Roddy Tonje Moore Stevens Moors Lake Rivera Jacobs	* * *	0-1 9-17 4-8 1-3 1-8 3-3 0-2 0-1 1-3	0-1 2-5 3-4 0-2 0-3 0-0 0-1 0-0	0-0 2-3 5-6 0-0 2-4 4-5 0-0 0-0	1 9 2 2 1 8 1 2 3	2 2 1 1 3 2 0 2	0 22 16 2 4 10 0	2 4 0 3 4 0 0 0	1 5 1 2 2 1 1 1	1 0 0 0 1 0 0	0 3 0 0 1 1 0 0	12 33 30 26 32 22 6 9

Halftime: Colorado State 23, San Diego State 18. FG%: Colorado State 40.8, San Diego State 30.2. 3FG%: San Diego State 31.6, Colorado State 26.3. FT%: San Diego State 76.5, Colorado State 72.2. Officials: Chris Rastater, Eric Curry, Paul Szelc. Technicals: Tonje, Stevens (Colorado State), Arop, Pulliam (San Diego State).



GAME 19 San Diego State 65

Nevada 63

Feb. 6. 2022 | San Diego, Calif. Viejas Arena | Att.: 10,330

SAN DIEGO — Behind Matt Bradley's game-high 26 points, San Diego State defeated Nevada, 65-63, on Sunday at Viejas Arena.

The Aztecs (13-6, 5-3 MW) overcame a pair of 13-point deficits in the first half to post their seventh consecutive victory over the Wolf Pack and raise their record to 14-1 in their last 15 games immediately following a loss.

Bradley tied his career-high with five 3-pointers and sank seven of 10 free throws. In addition, he pulled down a team-high seven rebounds and totaled three assists and three steals, becoming just the fourth Aztec player in the Brian Dutcher/Steve Fisher era to post a game with at least 26 points, seven rebounds, three assists and three steals.

SDSU got nine points and three assists from Trey Pulliam, while Joshua Tomaic scored eight and had a season-best five boards.

San Diego State found itself trailing 22-9 with 12:46 left in the first half. But, SDSU used a 19-2 run over the next 8:48 to take a 28-24 lead. Bradley exploded for 12 points during the outburst, highlighted by a pair of triples. Conversely, the Wolf Pack connected on just one of nine in that span and committed seven turnovers.

Nevada pulled to within 28-27 following a free throw and a layup by Alem Huseinovic as time expired in the half.

The second half was another closely contested affair, as the two sides combined for eight lead changes and four ties.

Desmond Cambridge Jr. hit a layup to give the visitors a 43-39 advantage by the 13:52 mark.

The Aztecs responded outscoring Nevada 19-7 over the next 7:07 to grab a 58-50 lead.

The Wolf Pack kept within striking distance with a 7-0 spurt. Clinging to a 58-57 lead, SDSU gave itself some more breathing room on a pair of Butler free throws and a dunk by Nathan Mensah with 2:59 to go which increased the host school's advantage to 62-

The Aztecs were held without a field goal for the remainder of the contest; however, two more Butler foul shots and one other by Bradley with nine seconds left were enough to keep the Wolf Pack

Nevada had one last chance to win the game, but Baker stepped out of bounds attempting a three-point shot from the right corner, which allowed the Scarlet and Black to escape with a 65-63 victory.

Nevada		FG	3FG	FT	R	F	TP	Α	TO	S	В	MP
Coleman	*	2-9	1-2	2-2	8	4	7	4	2	1	0	33
Baker	*	6-8	2-3	0-0	8	0	14	2	3	0	0	31
Blackshear	*	4-12	2-4	0-0	3	4	10	6	3	0	1	33
Cambridge	*	6-16	5-10	1-2	4	3	18	_1_	2	_1_	2	40
Foster	*	2-3	0-0	2-2	_1_	5	6	_1_	_1_	0	_1_	20
Huseinovic		1-1	0-0	0-0	1	3	2	0	2	1	0	16
Hymes		1-1	0-0	1-2	3	3	3	0	1	0	0	11
Henry		1-1	0-0	1-1	3	0	3	0	0	0	0	9
Weaver		0-1	0-0	0-0	0	0	0	0	0	_1_	0	7
TEAM					4				2			
Totals		23-52	10-19	7-9	35	22	63	14	16	4	4	200
San Diego	Sto	ite FG	3FG	FT	R	F	TP	A	TO	s	В	MP
San Diego Johnson	Sto	ite FG 3-6	3FG 0-1	FT	R 5	F	TP 7	A	TO	S	B	
												MP
Johnson	*	3-6	0-1	1-1	5	0	7	1	0	1	2	MP 31
Johnson Mensah	* * *	3-6 1-3	0-1 0-0	1-1 2-2	5	0 4 3 3	7 4 26 9	1 0 3 3	0	0	2	MP 31 17 33 36
Johnson Mensah Bradley	*	3-6 1-3 7-15	0-1 0-0 5-9	1-1 2-2 7-10	5 2 7	0 4 3	7 4 26	1 0 3	3	0 3	1 0	MP 31 17 33
Johnson Mensah Bradley Pulliam	* * *	3-6 1-3 7-15 4-9	0-1 0-0 5-9 1-4	1-1 2-2 7-10 0-0	5 2 7 1	0 4 3 3	7 4 26 9	1 0 3 3	0 3 3 1	1 0 3 0	2 1 0	MP 31 17 33 36
Johnson Mensah Bradley Pulliam Butler	* * * * *	3-6 1-3 7-15 4-9 2-5	0-1 0-0 5-9 1-4 0-2	1-1 2-2 7-10 0-0 3-3	5 2 7 1	0 4 3 3	7 4 26 9 7	1 0 3 3	0 3 3 1	1 0 3 0	2 1 0 0	MP 31 17 33 36 24
Johnson Mensah Bradley Pulliam Butler Seiko	* * * * *	3-6 1-3 7-15 4-9 2-5 0-5	0-1 0-0 5-9 1-4 0-2 0-3	1-1 2-2 7-10 0-0 3-3 2-4	5 2 7 1 0	0 4 3 3 3 0	7 4 26 9 7 2	1 0 3 3 2 2	0 3 3 1 1 0	1 0 3 0 1	2 1 0 0 0	MP 31 17 33 36 24 21
Johnson Mensah Bradley Pulliam Butler Seiko Baker-Maza	* * * * *	3-6 1-3 7-15 4-9 2-5 0-5 0-2	0-1 0-0 5-9 1-4 0-2 0-3 0-2	1-1 2-2 7-10 0-0 3-3 2-4 0-0	5 2 7 1 0 1 2	0 4 3 3 3 0	7 4 26 9 7 2	1 0 3 3 2 2 0	0 3 3 1 1 0	1 0 3 0 1 1	2 1 0 0 0	MP 31 17 33 36 24 21
Johnson Mensah Bradley Pulliam Butler Seiko Baker-Maza Diabate	* * * * *	3-6 1-3 7-15 4-9 2-5 0-5 0-2 1-3	0-1 0-0 5-9 1-4 0-2 0-3 0-2	1-1 2-2 7-10 0-0 3-3 2-4 0-0	5 2 7 1 0 1 2	0 4 3 3 3 0 1 2	7 4 26 9 7 2 0	1 0 3 3 2 2 2 0	0 3 3 1 1 0 0	1 0 3 0 1 1 0 0	2 1 0 0 0 0	MP 31 17 33 36 24 21 10 5

Halftime: San Diego State 28, Nevada 27. FG%: Nevada 44.2, San Diego State 40.4. 3FG%: Nevada 52.6, San Diego State 28.6. FT%: Nevada 77.8, San Diego State 73.9. Officials: Tony Padilla, Mike Reed, Frank Harvey III. Technicals: Blackshear (Nevada).



GAME 20

San Diego State 72 San Jose State 62

Feb. 9. 2022 | San Jose, Calif. Provident Credit Union Event Center | Att.: 2,541

SAN JOSE, Calif. — Matt Bradley, scored a season-high 28 points and the San Diego State men's basketball team shot 45.6 percent from the field to secure a 72-62 road win in the Provident Credit Union Event Center on Wednesday night.

Bradlev led all scorers on 9-of-17 shooting, including 4-of-6 from distance, was 6-of-7 from the line and arabbed seven rebounds. His 81 points in his last three games are the highest threegame total for an Aztec since Jamaal Franklin scored 84 points, Feb. 25-Mar. 3, 2012.

Bradley hit the first bucket of the contest, a jumper in the paint 12 seconds in and SDSU never looked back securing its fifth win overall and third in conference play without trailing in the contest.

By the second media timeout, at the 11:15 mark, San Diego State (14-6, 6-3 MW) built its first double digit lead, 14-3, and had limited the Spartans to 1-of-7 shooting and had forced seven

It looked like it was going to be an easy night, but SJSU would not make it easy.

They went on a 9-3 mini spurt to cut the lead to five, 18-13 with 7:19 to go before the break. The Aztecs responded with a 7-0 run to push the lead back to double digits at 25-13 with Bradley picking up five of the seven points.

SDSU was up 11 with 3:05 to go before intermission, but the Spartans (7-16, 0-11 MW) scored seven of the last nine points in the half and trailed by six, 28-22 at the intermission.

SJSU got the lead down to four points three times early in the second half and at the first media timeout trailied, 38-34. Bradley then hit back-to-back threes, converting a four-point play on the second triple to push the advantage back to double digits at 45-34 with 12:50 to play.

San Diego State had as high as a 15-point lead with just over five minutes to play and from there cruised to the 10-point victory.

The Aztecs forced the Spartans into 17 turnovers, eight coming on steals, and used those to score 22 points and its bench outscored SJSU 19-to-1.

In addition to Bradley's season high in points, Joshua Tomaic equaled his career-high with eight rebounds and also had a season-best two assists. Lamont Butler tied his season high with four steals and Chad Baker-Mazara's two blocks were the most for him in a game this season.

San Diego	State		3FG	FT	R	F	TP	A	TO.	S	В	MP
<u>Johnson</u>	*	4-6	0-1	0-2	6	1	8	0	2	2	1	33
Mensah	*	3-4	0-0	1-2	6	2	7	0	2	1	1	23
Bradley	*	9-17	4-6	6-7	7	1	28	1	- 1	1	0	38
Pulliam	*	1-8	0-1	4-4	1	4	6	3	- 1	0	0	26
Butler	*	2-9	0-3	0-0	0	0	4	3	2	4	0	35
Tomaic		3-4	0-0	2-2	8	4	8	2	1	0	1	17
Seiko		1-3	1-3	0-0	1	2	3	0	0	0	0	15
Baker-Maz	ara	3-6	0-1	2-2	2	3	8	0	0	0	2	13
TEAM					3				0			
Totals	2	6-57	5-15	15-19	34	17	72	9	9	8	5	200
								-	•	•	-	
San Jose	State	FG	3FG	FT	R	F	TP	A	TO	s	В	MP
San Jose Anderson	State *	FG 3-7	3FG	FT 3-5	R 4	F		A 2	-	-	B	
							TP		-	s		MP
Anderson	*	3-7	1-4	3-5	4	3	TP	2	TO	S	0	MP 37
Anderson Gorener	*	3-7 3-8	1-4 2-7	3-5 0-0	4	3	TP 10 8	2	TO	\$ 1 0	0	MP 37 34
Anderson Gorener Amey Jr.	* *	3-7 3-8 8-16	1-4 2-7 3-6	3-5 0-0 4-5	4 7 12	3 3 1	TP 10 8 23	1 2	10 1	\$ 1 0	0 0	MP 37 34 37
Anderson Gorener Amey Jr. Moore	* * * *	3-7 3-8 8-16 4-10	1-4 2-7 3-6 1-3	3-5 0-0 4-5 2-5	4 7 12 2	3 3 1 3	TP 10 8 23 11	2 1 2 3	1 1 1 1 4	\$ 1 0 0	0 0 0	MP 37 34 37 38
Anderson Gorener Amey Jr. Moore Cardenas	* * * *	3-7 3-8 8-16 4-10 3-8	1-4 2-7 3-6 1-3 2-6	3-5 0-0 4-5 2-5 1-1	4 7 12 2 2	3 3 1 3 3	TP 10 8 23 11 9	2 1 2 3	1 1 1 4 4	\$ 1 0 0 1 1 0	0 0 0 1	MP 37 34 37 38 30
Anderson Gorener Amey Jr. Moore Cardenas Simmons O'Garro	* * * *	3-7 3-8 8-16 4-10 3-8 0-0	1-4 2-7 3-6 1-3 2-6 0-0	3-5 0-0 4-5 2-5 1-1 0-0	4 7 12 2 2 0	3 3 1 3 3 0	TP 10 8 23 11 9 0	2 1 2 3 1 0	10 1 1 1 4 4	\$ 1 0 0 1 0 0 0 0	0 0 0 1 0	MP 37 34 37 38 30 2
Anderson Gorener Amey Jr. Moore Cardenas Simmons	* * * *	3-7 3-8 8-16 4-10 3-8 0-0 0-0	1-4 2-7 3-6 1-3 2-6 0-0 0-0	3-5 0-0 4-5 2-5 1-1 0-0	4 7 12 2 2 0	3 3 1 3 3 0	TP 10 8 23 11 9 0	2 1 2 3 1 0	10 1 1 4 4 2	\$ 1 0 0 1 0 0 0 0 0 0 0 0	0 0 0 1 0 0	MP 37 34 37 38 30 2 12

Halftime: San Diego State 28, San Jose State 22. FG%: San Diego State 45.6, San Jose State 41.2. 3FG%: San Jose State 34.6, San Diego State 33.3. FT%: San Diego State 78.9, San Jose State 61.1. Officials: Gregory Nixon, Kevin Brill, Mike Scyphers. Technicals: none.



GAME 21

San Diego State 76 Air Force 64

Feb. 12. 2022 | San Diego, Calif. Vieigs Arena | Att.: 10.784

SAN DIEGO — San Diego State utilized a 12-0 second-half blitz to en route to a 76-64 win over Air Force on Saturday at Viejas Arena.

SDSU (15-6, 7-3 MW) got balanced scoring as six players scored at least nine points, including Nathan Mensah's team highs of 14 points, six rebounds and three blocked shots. Matt Bradley added 13 points and a game-best five assists to go with five boards.

Keshad Johnson had 11 points and four rebounds, while Trey Pulliam, Tahirou Diabate and Chad Baker-Mazara chipped in nine points, helping the Aztecs claim its sixth consecutive victory over the Falcons (10-13, 3-9 MW) and 15th straight in San Diego dating back to Feb. 28, 2005.

The Aztecs posted their highest field-goal percentage in a game since Feb. 19, 2013, draining 25-of-40 shots for a .625 clip, while Air Force finished with a .490 pace.

In addition to their offensive efficiency, SDSU had a 29-to-18 advantage in rebounds, including a 23-to-14 on the offensive glass.

The first half saw the teams combine for seven ties and eight lead changes. Off a Johnson dunk, the Aztecs built a four-point bulge at 12-8 with just over six minutes elapsed but could not extend the advantage, as the teams traded proverbial punches for the remainder of the period.

With Air Force clinging to a 33-32 lead at the 2:00 mark, SDSU scored the final five points of the half on Baker-Mazara's triple from the right wing followed by Pulliam's buzzer-beating jumper, which gave SDSU a 37-33 lead at intermission.

After the Falcons shot 63.2 percent from the field in the first half, the Aztec defense clamped down and limited the visitors to a 40 percent pace in the second period.

Air Force remained close to open the second half before SDSU scored 12 straight points over a span of 5:44 to seize control at 51-36. Mensah keyed the run with six points during that stretch, while the Falcons committed four turnovers and missed four shots.

The Aztecs eventually expanded their lead to 56-40 by the 10:43 mark. Air Force utilized a 6-1 spurt to trim the margin to 57-46 with just under nine minutes to go. However, Baker-Mazara converted a four-point play on the ensuing possession, which cast a pall on the Falcons' comeback hopes.

SDSU enjoyed its largest lead of the night at 68-50 after two additional free throws by Baker-Mazara with 4:31 to go.

Air Force managed to whittle the deficit to single digits at 68-59, but would get no closer in the 12-point Aztecs win.

Air Force		FG	3FG	FT	R	F	TP	Α	TO	S	В	MP
Jackson	*	4-6	0-1	5-6	2	3	13	3	1	0	1	33
Heidbreder	*	5-9	0-2	0-0	5	4	10	2	3	0	0	33
Taylor	*	2-7	2-5	0-0	2	4	6	3	3	4	1	39
Walker	*	10-16	2-5	5-6	3	2	27	0	2	0	0	40
Vander Zwaag	*	1-2	0-1	2-2	0	_1_	4	0	_1_	0	0	22
Murphy		0-4	0-3	0-1	0	1	0	0	0	1	0	7
Moerman		0-0	0-0	0-0	1	4	0	0	0	1	0	7
Mills		2-5	0-1	0-0	3	2	4	3	1_	0	0	19
TEAM					2				0			
Totals		24-49	4-18	12-15	18	21	64	11	11	6	2	200
San Diego S		ate FG	3FG	FT	R	F	TP	Α	TO	S	В	MP
<u>Johnson</u>	*	4-4	0-0	3-4	4	2	11	3	2	0	0	30
Mensah	*	6-7	0-0	2-2	6	2	14	2	0	1_	3	28
Bradley	*	4-8	2-4	3-4	5	2	13	5	4	_1_	0	28
Pulliam	*	2-4	0-0	5-7	4	2	9	4	2	1	0	30
Butler	*	1-5	0-2	2-3	0	4	4	3	2	1	0	26
Seiko		1-1	1-1	0-0	0	1	3	0	1	1	0	17
Baker-Mazar	α	2-5	2-3	3-3	0	1	9	0	1	0	0	15
<u>Tomaic</u>		2-3	0-0	0-0	2	1	4	0	2	0	0	9
Arop		0-0	0-0	0-0	1	1	0	0	1	0	1	8
Diabate		3-3	0-0	3-4	5	2	9	0	1	0	1	9
TEAM					2				0			
Totals		25-40	5-10	21-27	29	18	76	17	16	5	5	200

Halftime: San Diego State 37, Air Force 33. FG%: San Diego State 62.5, Air Force 49.0. 3FG%: San Diego State 50.0, Air Force 22.2. FT%: Air Force 80.0, San Diego State 77.8. Officials: Randy McCall, Larry Spaulding, Ruben Ramos. Technicals: none.



GAME 22 San Diego State 75 Utah State 56

Feb. 15, 2022 | San Diego, Calif. Viejas Arena | Att.: 10,516



With the win, the Aztecs (16-6, 8-3 MW) nearly flipped the score from a road loss to the Aggies last month, avenging a 75-57 defeat on Jan. 26, to pull within 1 $\frac{1}{2}$ games of first place in the Mountain West standings. In addition, SDSU extended its winning streak against Utah State (15-12, 6-8 MW) in San Diego to eight games.

Bradley recorded his ninth 20-point game of the season and 19th of his career.

In addition, the Aztecs received another consistent performance from Keshad Johnson, who tied his season high with 14 points, while Adam Seiko finished with 11 points, highlighted by a 3-for-4 effort from 3-point territory.

Nathan Mensah totaled eight points and a game-high eight rebounds, while Aguek Arop led the SDSU bench with eight points and five boards.

The Scarlet and Black drained 51.7 percent of its attempts from the field, including a 7-for-14 clip from distance.

The Aggies, who drained 10 triples in the Jan. 26 victory in Logan, made just 5-of-18 shots from beyond the arc on Tuesday. After shooting 47.8 percent in the first half, the SDSU defense limited Utah State to a 34.5 percent in the second period and 40.4 percent for the game.

The Aztecs, who committed two turnovers and missed four of six shots in the first five minutes, overcame an early 10-4 deficit with a 10-2 run in just 1:40, vaulting in front, 14-12, following a Mensah layup at the 13:30 mark.

Later in the period, SDSU found itself down 26-23 after a 3-pointer by the Aggies' Justin Bean with 8:18 left. The Aztecs responded with a 17-3 run to grab a 40-29 lead. Bradley sparked the run with 13 points, punctuated by a triple with 1:35 remaining.

Utah State trimmed the margin to 42-34 by intermission and remained in contention during the early stages of the second half. The Aggies twice narrowed the gap to six, including a 48-42 spread at the 14:39 mark.

SDSU withstood the challenge, going on a 9-0 blitz over the ensuing 3:44 to seize control, 57-42.

The Aztecs quashed any comeback hopes with a stifling defense, to earn the 75-56 victory.

Utah State	9	FG	3FG	FT	R	F	TP	Α	TO	S	В	MP
Horvath	*	3-10	1-5	3-4	4	1	10	- 1	3	0	- 1	33
Bean	*	7-14	1-3	3-4	8	1	18	4	2	2	1	37
Bairstow	*	4-7	0-0	1-2	2	2	9	0	2	0	0	33
Ashworth	*	2-8	1-4	0-0	4	0	5	4	0	0	0	31
Eytle-Rock	*	2-7	1-4	0-0	_1_	2	5	0	4	0	0	21
Shulga		0-1	0-1	2-2	1	1	2	0	2	0	0	13
Jones		2-4	1-1	0-0	4	0	5	5	0	0	0	22
Dorius		0-0	0-0	0-0	0	2	0	0	1	0	0	1
Zapala		1-1	0-0	0-0	1	1	2	0	0	0	1	9
TEAM					3				1			
Totals		21-52	5-18	9-12	28	11	56	14	15	2	3	200
San Diego			3FG	FT	R	F	TP	A	TO	s	В	MP
Johnson	*	5-6	0-0	4-4	4	2	14	0	0	0	0	19
Johnson Mensah	*	5-6 4-7	0-0 0-0	4-4 0-2	4 8	2	14 8	0	0	0	0	19 34
Johnson Mensah Bradley	*	5-6	0-0	4-4	4 8 3	1	14 8 22	0 0 5	0 1 1	0	0 0	19 34 35
Johnson Mensah	*	5-6 4-7	0-0 0-0	4-4 0-2	4 8	2	14 8	0	0	0	0	19 34
Johnson Mensah Bradley Pulliam Butler	*	5-6 4-7 8-16 1-6 1-6	0-0 0-0 4-6 0-0 0-2	4-4 0-2 2-2	4 8 3 2	2 1 1 3	14 8 22 2 2	0 0 5 3 4	0 1 1	0 1 1	0 0 0 0	19 34 35 29 20
Johnson Mensah Bradley Pulliam	* * *	5-6 4-7 8-16 1-6 1-6 4-5	0-0 0-0 4-6 0-0	4-4 0-2 2-2 0-0	4 8 3 2 1 2	2 1 1 3 1	14 8 22 2 2 11	0 0 5 3 4 2	0 1 1 2	0 1 1 1 2 0	0 0 0 0 0	19 34 35 29 20 22
Johnson Mensah Bradley Pulliam Butler Seiko Arop	* * * * *	5-6 4-7 8-16 1-6 1-6	0-0 0-0 4-6 0-0 0-2	4-4 0-2 2-2 0-0 0-1	4 8 3 2 1 2 5	2 1 1 3	14 8 22 2 2 2 11 8	0 0 5 3 4 2	0 1 1 2	0 1 1 1 2	0 0 0 0	19 34 35 29 20 22 16
Johnson Mensah Bradley Pulliam Butler Seiko	* * * * *	5-6 4-7 8-16 1-6 1-6 4-5	0-0 0-0 4-6 0-0 0-2 3-4	4-4 0-2 2-2 0-0 0-1 0-0	4 8 3 2 1 2	2 1 1 3 1	14 8 22 2 2 11	0 0 5 3 4 2	0 1 1 2 1	0 1 1 1 2 0	0 0 0 0 0	19 34 35 29 20 22
Johnson Mensah Bradley Pulliam Butler Seiko Arop	* * * * *	5-6 4-7 8-16 1-6 1-6 4-5 3-3	0-0 0-0 4-6 0-0 0-2 3-4 0-0	4-4 0-2 2-2 0-0 0-1 0-0 2-2	4 8 3 2 1 2 5	2 1 1 3 1 1 2	14 8 22 2 2 2 11 8	0 0 5 3 4 2	0 1 1 2 1 1 0	0 1 1 1 2 0	0 0 0 0 0	19 34 35 29 20 22 16
Johnson Mensah Bradley Pulliam Butler Seiko Arop Baker-Maza	* * * * *	5-6 4-7 8-16 1-6 1-6 4-5 3-3 3-6	0-0 0-0 4-6 0-0 0-2 3-4 0-0 0-2	4-4 0-2 2-2 0-0 0-1 0-0 2-2 0-0	4 8 3 2 1 2 5 2	2 1 1 3 1 1 2	14 8 22 2 2 11 8 6	0 0 5 3 4 2 1	0 1 1 2 1 1 0	0 1 1 2 0 0	0 0 0 0 0 0	19 34 35 29 20 22 16 14
Johnson Mensah Bradley Pulliam Butler Seiko Arop Baker-Maza Diabate	* * * * *	5-6 4-7 8-16 1-6 1-6 4-5 3-3 3-6 0-2	0-0 0-0 4-6 0-0 0-2 3-4 0-0 0-2 0-2	4-4 0-2 2-2 0-0 0-1 0-0 2-2 0-0 0-0	4 8 3 2 1 2 5 2	2 1 1 3 1 1 2 1	14 8 22 2 2 11 8 6	0 0 5 3 4 2 1 2	0 1 1 2 1 1 0 0	0 1 1 1 2 0 0	0 0 0 0 0 0 0	19 34 35 29 20 22 16 14

Halftime: San Diego State 42, Utah State 34. FG%: San Diego State 51.7, Utah State 40.4.
3FG%: San Diego State 50.0, Utah State 27.8. FT%: Utah State 75.0, San Diego State 72.7.
Officials: Tony Padilla. Mike Reed. Deron White. Technicals: Odom (Utah State).



GAME 23

San Diego State 61 Fresno State 44

Feb. 19, 2022 | Fresno, Calif. Save Mart Center | Att.: 7.261

FRESNO, Calif. — Chad Baker-Mazara scored a season-high 20 points, the San Diego State Aztecs held the Fresno State Bulldogs to its fourth lowest shooting performance of the season and SDSU cruised to a 61-44 victory on Saturday night in the Save Mart Center.

Baker-Mazara was 6-of-7 from the field, including 4-of-5 from the bonus distance and 4-of-4 from the line. Keshad Johnson also reached double figures finishing with 13 points on 6-of-10 shooting, including his second 3-pointer of the campaign.

"To be honest," Baker-Mazara said, "the way Fresno (State) was playing defense they were really tilting toward Matt Bradley. That left guys wide open. Matt made the right play every time and got us wide open shots and we were ready to knock them down."

Bradley, the team's top scorer, at 17.6 points per game, was limited to two against Fresno State on 1-of-8 shooting from the field and 0-of-2 from distance. He did contribute a team-high seven rebounds. had four assists and three steals.

"This is not a one man team," Baker-Mazara added. "Everybody can come any day and drop 20 and have the best performance because we are all training for that."

San Diego State (17-6, 9-3 Mountain West) missed eight of its first 11 shots and found itself down 13-6 at the 10:32 mark. The Aztecs then hit eight of its next 10 shots. They put together an 11-point run which was sparked by a Baker-Mazara jumper. He totaled five points in the run and his first of three triples in the half.

By the 2:54 mark, SDSU completed a 22-4 run and led 28-17 and by the time the half had expired, the Aztecs led 30-20.

Fresno State (16-10, 6-7 Mountain West) cut the lead to single digits twice early in the second half, the last at 33-25 with 16:35 to play.

From there San Diego State built an 18-point advantage, 43-25, with 13:45 to play and cruised to the 17-point victory.

Trey Pulliam equaled his career-best with eight assists and added nine points and a steal and off the bench Joshua Tomaic was 3-of-3, including knocking down a 3-pointer on his way to seven points.

The Aztecs held Fresno State to just 34.1 percent shooting (14-of-41), marking the seventh time this season, SDSU's opponent failed to reach at 35.0 percent and the 15th time its opponent failed to shoot at least 40.0 percent.

San Diego	Sto	ite FG	3FG	FT	R	F	TP	Α	TO	S	В	MP
Johnson	*	6-10	1-4	0-0	5	0	13	1	- 1	0	1	31
Mensah	*	2-4	0-1	0-0	3	4	4	0	1	2	3	20
Bradley	*	1-8	0-2	0-0	7	_1_	2	4	_1_	3	0	33
Pulliam	*	3-8	1-2	2-2	1	2	9	8	2	1	0	34
Butler	*	1-4	1-2	0-0	2	3	3	0	1	0	0	20
Diabate		0-1	0-0	0-0	0	2	0	0	0	0	0	8
Seiko		1-3	1-3	0-0	0	0	3	0	0	0	0	14
Arop		0-0	0-0	0-0	0	0	0	0	0	0	0	7
Baker-Maza	ıra	67	4-5	4-4	3	2	20	1	1	1	0	21
Tomaic		3-3	1-1	0-0	2	2	7	0	2	0	0	12
TEAM					3				2			
Totals		23-48	9-20	6-7	26	16	61	14	-11	7	4	200
Fresno Sto	ate	FG	3FG	FT	R	F	TP	A	TO	s	В	MP
Robinson	*	FG 3-10	0-2	FT 3-7	8	i	TP 9	1	4	S	B	38
Robinson	*	3-10	0-2	3-7	8	i	9	1	4	0	1	38
Robinson Hill	*	3-10 4-9	0-2 4-8	3-7 3-4	8	1 2	9 15	1 2	4	0	1 0	38 37
Robinson Hill Campbell	*	3-10 4-9 2-8	0-2 4-8 0-3	3-7 3-4 0-0	8 3 1	1 2 2	9 15 4	1 2 0	4 3 3	0 0	1 0 1	38 37 23
Robinson Hill Campbell Colimerio	* * *	3-10 4-9 2-8 1-3	0-2 4-8 0-3 0-0	3-7 3-4 0-0 0-0	8 3 1 3	1 2 2	9 15 4 2	1 2 0	4 3 3 1	0 0 0 0	1 0 1 0	38 37 23 15
Robinson Hill Campbell Colimerio Holland	* * *	3-10 4-9 2-8 1-3 2-4	0-2 4-8 0-3 0-0 2-4	3-7 3-4 0-0 0-0 1-2	8 3 1 3 5	1 2 2 1	9 15 4 2 7 0 4	1 2 0 1 0	4 3 3 1 0	0 0 0 2	1 0 1 0	38 37 23 15 33
Robinson Hill Campbell Colimerio Holland Ballard	* * *	3-10 4-9 2-8 1-3 2-4 0-2	0-2 4-8 0-3 0-0 2-4 0-1	3-7 3-4 0-0 0-0 1-2 0-0	8 3 1 3 5	1 2 2 1 1 2	9 15 4 2 7 0	1 2 0 1 0	4 3 3 1 0	0 0 0 2 1	1 0 1 0 0	38 37 23 15 33 15
Robinson Hill Campbell Colimerio Holland Ballard Vaihola	* * *	3-10 4-9 2-8 1-3 2-4 0-2 2-2	0-2 4-8 0-3 0-0 2-4 0-1 0-0	3-7 3-4 0-0 0-0 1-2 0-0 0-0	8 3 1 3 5 1 2	1 2 2 1 1 2	9 15 4 2 7 0 4	1 2 0 1 0	4 3 3 1 0 0	0 0 0 2 1 0	1 0 1 0 0	38 37 23 15 33 15
Robinson Hill Campbell Colimerio Holland Ballard Vaihola Stroud	* * *	3-10 4-9 2-8 1-3 2-4 0-2 2-2 0-2	0-2 4-8 0-3 0-0 2-4 0-1 0-0 0-2	3-7 3-4 0-0 0-0 1-2 0-0 0-0 3-4	8 3 1 3 5 1 2	1 2 2 1 1 2	9 15 4 2 7 0 4 3	1 2 0 1 0 1 0 2	4 3 3 1 0 0 1	0 0 0 2 1 0 0	1 0 1 0 0 0	38 37 23 15 33 15 17
Robinson Hill Campbell Colimerio Holland Ballard Vaihola Stroud Meah	* * *	3-10 4-9 2-8 1-3 2-4 0-2 2-2 0-2 0-0	0-2 4-8 0-3 0-0 2-4 0-1 0-0 0-2 0-2	3-7 3-4 0-0 0-0 1-2 0-0 0-0 3-4 0-0	8 3 1 3 5 1 2 1	1 2 2 1 1 2 1 1	9 15 4 2 7 0 4 3	1 2 0 1 0 1 0 2	4 3 3 1 0 0 1 1	0 0 0 2 1 0 0	1 0 1 0 0 0 0	38 37 23 15 33 15 17 17 2

Halftime: San Diego State 30, Fresno State 20. FG%: San Diego State 47.9, Fresno State 34.1.
3FG%: San Diego State 45.0, Fresno State 30.0. FT%: San Diego State 85.7, Fresno State 58.8.
Officials: Chris Rastatter, Kevin Brill, Jim Schipper. Technicals: none.



GAME 24 Boise State 58 San Diego State 57

Feb. 22, 2022 | Boise, Idaho ExtraMile Arena | 9,193

BOISE, Idaho - The San Diego State men's basketball team had a one-point lead with 24 second to play but couldn't convert a pair of free throws with seven seconds left, which would have given it a three-point lead and lost 58-57 to the Boise State Broncos on Tuesday night in ExtraMile Arena.

Nine of the 10 Aztecs who played appeared in the scoring column led by Nathan Mensah's first double double of the season, 13 points and 11 rebounds, and Matt Bradley added 12 points, six boards and a team-leading five assists.

SDSU jumped on the Broncos early and had an 8-2 lead at the first timeout, sinking four of its first seven shots, but for the remainder of the half hit just six of 18 finishing the first period shooting 40.0 percent. The Broncos matched SDSU's shooting percentage, 40.7 percent, but also knocked down four 3-pointers and made four free throws. San Diego State was 0-4 from distance and did not attempt a free throw in the first half and trailed by as many as 12 points before heading to the break, down 30-20.

In the second half, the Aztecs slowly chipped away at the Bronco advantage. Boise State had its last double-digit lead, 36-25, with 17:18 to play. From there it was like a pair of heavyweight boxers trading punches and from the 12:35 mark on, neither team had more than a five-point lead.

San Diego State, which had not led since the 10:41 mark of the first half, drew even twice in the second half, at 44-44 with 7:21 to play and again at 47-47 with 5:23 to go.

SDSU retook the lead, 55-53, on a Chad Baker-Mazara three from the corner with 1:04 to play. The Broncos retook the lead, 56-55 off a triple from Emmanuel Akot with just 35 seconds to go.

Aztec coach Brian Dutcher called timeout and on the ensuing play, Bradley drove into the lane from the right elbow. As the defense collapsed on him he lobbed the ball up and Mensah slammed it home to give SDSU a 56-57 lead with 24 seconds left.

After a Broncos' timeout, Marcus Shaver Jr. missed a stepback jumper with 11 ticks on the clock. Bradley grabbed the rebound, was fouled and went to the line with seven seconds left.

He could not convert on either of his attempts and with no timeouts the Broncos had to go the length of the court. But Mensah's feet got tangled up with a Bronco and he was whistled for his fifth foul with just 1.7 seconds to go and SDSU still leading 57-56. Boise State's Abu Kigab made both of his free throws to give the lead back to the Broncos. A last second half-court shot by Bradley came up short as did the Aztecs 58-57.

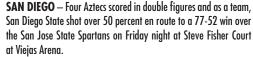
San Diego	Sto	ate FG	3FG	FT	R	F	TP	Α	TO	S	В	MP
Johnson	*	2-3	1-1	0-0	3	2	5	0	1	0	0	25
Mensah	*	6-10	0-0	1-2	11	5	13	0	0	1	3	27
Bradley	*	4-13	2-4	2-5	6	3	12	5	3	1	0	30
Pulliam	*	1-4	0-0	2-2	_1_	3	4	_1_	0	0	0	22
Butler	*	2-4	1-2	0-0	0	3	5	0	_1_	0	0	26
Seiko		1-2	0-1	0-0	1	2	2	0	3	0	0	19
Baker-Maza	ra	2-5	1-2	2-2	1	2	7	0	0	0	0	19
Diabate		0-0	0-0	0-0	1	1	0	0	0	0	0	4
Arop		1-4	0-0	0-0	4	0	2	0	0	2	0	15
Tomaic		3-3	1-1	0-0	2	3	7	0	3	0	0	13
TEAM					-1				1			
Totals		22-48	6-11	7-11	31	24	57	6	12	4	3	200
Totals Boise Stat	e	22-48 FG	6-11 3FG	7-11 FT	31 R	24 F	57 TP	6 A	12 TO	4 S	3 B	200 MP
	e *							-			-	
Boise Stat Degenhart		FG	3FG	FT	R	F	TP	A	TO	s	В	MP
Boise Stat	*	FG 2-8	3FG	FT 1-1	R 7	F	TP 6	A	TO	S	B	MP 33
Boise Stat Degenhart Kigab	*	FG 2-8 5-8	3FG 1-3 2-3	FT 1-1 9-11	R 7 3	F 1 2	TP 6 21	A 0	TO	S 0	B 0	MP 33 33
Boise Stat Degenhart Kigab Armus	*	FG 2-8 5-8 1-3	3FG 1-3 2-3 0-0	FT 1-1 9-11 0-2	R 7 3 7	F 1 2 4	TP 6 21 2	A 0 1	1 1 1 3	\$ 0 1	0 0	MP 33 33 25
Boise Stat Degenhart Kigab Armus Shaver Jr.	* * *	FG 2-8 5-8 1-3 4-14	3FG 1-3 2-3 0-0 1-4	9-11 0-2 3-4	R 7 3 7 7	F 1 2 4 2	TP 6 21 2 12	A 0 1 0 2	1 1 3 0	\$ 0 1 0 3	B 0 0 1 0 0	MP 33 33 25 38
Boise Stat Degenhart Kigab Armus Shaver Jr. Rice	* * *	FG 2-8 5-8 1-3 4-14 0-4	3FG 1-3 2-3 0-0 1-4 0-3	9-11 0-2 3-4 0-0	R 7 3 7 7 3	F 1 2 4 2	TP 6 21 2 12 1	A 0 1 0 2 0 0	1 1 3 0	\$ 0 1 0 3	B 0 0 1 0 0 0 0	MP 33 33 25 38 27
Boise Stat Degenhart Kigab Armus Shaver Jr. Rice Akot	* * *	2-8 5-8 1-3 4-14 0-4 1-7	3FG 1-3 2-3 0-0 1-4 0-3 1-1	9-11 0-2 3-4 0-0 1-3	R 7 3 7 7 3 1	F 1 2 4 2 1 4	TP 6 21 2 12 1 4	A 0 1 0 2 0 1 1	1 1 3 0 0	\$ 0 1 0 3 0	B 0 0 1 0 0	MP 33 33 25 38 27 23

Halftime: Boise State 30, San Diego State 20. FG%: San Diego State 45.8, Boise State 34.0.
3FG%: San Diego State 54.5, Boise State 43.8. FT%: Boise State 65.4, San Diego State 63.6
Officials: Verne Harris, Eric Curry, Gregory Nixon. Technicals: none.



GAME 25 San Diego State 77 San Jose State 52

Feb. 25, 2022 | San Diego, Calif. Viejas Arena | Att.: 12,071



Chad Baker-Mazara led the charge with 16 points, on 6-of-12 shooting from the field, including 2-of-5 from distance. He added four rebounds, three steals and an assist. Matt Bradley was 7-of-13 from the floor, totaled 15 points and dished out a game-high 3 assists to equal Keshad Johnson in that category. Johnson finished with 14 points, made 4-of-5 shots, was a perfect 6-of-6 from the line and added five boards. Trey Pulliam reached double figures for the first time in 10 games, finishing with 13 points. It's his highest total in the last 14 games.

Nathan Mensah recorded double-digit rebounds for the fifth time this season and second straight game and added eight points and a block. It's the third time in his career he has back-to-back games with at least 10 rebounds. He finished with 13 boards. He has recorded at least one block in 40 of his 51 career Mountain West games.

The Aztecs took control with 14:10 to play in the first. Leading 13-11, San Diego State (18-7, 10-4 Mountain West) went on an 11-4 run sparked by seven points from Baker-Mazara and capped by a 3-pointer from the sophomore.

San Jose State (8-20, 1-15 Mountain West) hung around, getting as close as seven points twice, before Lamont Butler and Bradley hit back-to-back buckets to send the Aztecs to the intermission up by 11 points, 36-25.

A 10-4 run to open the second half, led by four points from Pulliam, made it 46-29 with 17:22 to play. The Spartans got as close as 13 points before the first media timeout, but from there it was all Aztecs. SDSU led by as many as 26, 75-49, with just over two minutes to go and won by 25, 77-52.

The Aztecs shot over 50 percent for the fifth time this year, and fourth time in Mountain West play, hitting on 30-of-59 attempts.

San Diego State used a suffocating defense and offensive rebounding to keep the Spartans in check. SDSU forced 11 turnovers in the first half, 19 for the game, which it used to score 18 points. It had a 12-to-6 advantage on the offensive glass which resulted in a 13-to-2 difference in second chance points.

u . o . o					u		Po	٠.				
San Jose S	State	FG.	3FG	FT	R	F	TP	Α	TO	S	В	MP
Anderson	*	3-6	0-0	1-2	2	3	7	1	2	0	0	29
Gorener	*	1-5	0-4	4-5	2	1	6	1	1	0	0	35
Diallo	*	3-6	0-0	0-0	6	2	6	0	2	0	2	26
Moore	*	7-11	1-3	5-5	2	- 1	20	2	5	2	1	37
Cardenas	*	4-13	1-8	0-0	3	5	9	_1_	3	3	0	33
Robinson		1-3	0-2	2-2	5	3	4	3	2	0	0	25
Simmons		0-2	0-1	0-0	1	1	0	1	1	0	0	9
O'Garro		0-2	0-1	0-0	2	0	0	0	2	0	0	4
Dhaliwal		0-0	0-0	0-0	0	0	0	0	0	0	0	2
TEAM					2				1			
Totals		19-48	2-19	12-14	25	16	52	9	19	5	3	200
San Diego		te FG	3FG	FT	R	F	TP	Α	TO.	S	В	MP
<u>Johnson</u>	*	4-5	0-0	6-6	5	1	14	3	2	0	1_	23
Mensah	*	4-6	0-0	0-2	13	_1_	8	_1_	0	0	_1_	25
Bradley	*	7-13	1-2	0-0	0	2	15	3	0	1	0	29
Pulliam	*	4-7	1-1	4-4	1	2	13	0	2	2	0	26
Butler	*	2-6	0-3	0-0	2	2	4	2	2	4	0	23
Seiko		1-4	1-3	0-0	2	1	3	1	2	1	0	19
Baker-Maza	ıra	6-12	2-5	2-2	4	3	16	_1_	1	3	0	22
Tomaic		1-2	0-0	0-0	1	2	2	0	1	1	0	14
Arop		0-1	0-0	0-1	2	0	0	2	0	0	0	10
Alger		1-2	0-0	0-0	1	0	2	0	0	0	0	2
Barnett		0-0	0-0	0-0	0	0	0	0	0	0	0	2
Broughton,	Ty.	0-0	0-0	0-0	1	0	0	_1_	0	_1_	0	2
Broughton,	Tr.	0-1	0-1	0-0	1	0	0	0	0	0	0	2
TEAM					3				0			
Totals		30-59	5-15	12-15	36	14	77	14	10	13	2	200

Halftime: San Diego State 36, San Jose State 25. FG%: San Diego State 50.8, San Jose State 39.6. 3FG%: San Diego State 33.3, San Jose State 10.5. FT%: San Jose State 85.7, San Diego State 80.0. Officials: Tony Padilla, John Higgins, Larry Spaulding. Technicals: none.



GAME 26

San Diego State 73 Wyoming 66

Feb. 28, 2022 | Laramie, Wyo. Arena-Auditorium | Att.: 5,438

LARAMIE, Wyo. - Matt Bradley matched his career-best with five 3-pointers and totaled 30 points, a career-best, to lead the San Diego State men's basketball team to a 73-66 victory at the Arena-Auditorium on Monday night.

With the victory, the Aztecs are in a three-way tie in the loss column for second place in Mountain West Conference play, but now hold the tiebreaker over the Cowboys and split its series with Colorado State, the two teams with which it is tied. In addition, SDSU is the only team to defeat the Cowboys on their home court in its last 14 games this year (13-1), and snaps Wyoming's 14 home game win streak which was tied for 13th best nationally. The Cowboys had not lost a home game since March 6, 2021.

The Aztecs (19-7, 11-4 Mountain West) have won at least 19 games for the 17th straight season. SDSU is tied for the third longest active Division I streak for consecutive seasons with at least 19 victories, trailing only Kansas (35 seasons) and Gonzaga (25 seasons) and tied with Belmont and Brigham Young with 17. All five schools on the list have reached at least 19 wins this season.

Both teams came out firing, shooting a combined 28-of-56 (50.0 percent) in the first 20 minutes. Eighteen of the 28 field goals came from beyond the arc with the Aztecs hitting 10 of the 18. SDSU equaled the team's season-high for threes in a game, nine, in first 16:16 and finished the period with 10. Ultimately, San Diego State had 12 threes for the game.

Bradley started off red hot connecting on his first five shots, including his first four from distance, and was in double figures with 7:08 to play in the half.

At the break, San Diego State was shooting 53.6 percent from the field (15-of-28) and held a 16-to-12 advantage on the boards. Wyoming (23-6, 12-4 Mountain West) was nearly as accurate from the floor, connecting 13-of-28 shots (46.7 percent) and 8-of-17 three-pointers (47.1 percent). Despite the Cowboys hot shooting and a raucous crowd to cheer them on, SDSU led by as many as 10 points before taking a 44-37 lead into the intermission.

In the second half, the team's shooting cooled off, but the Aztecs never relinquished the lead. San Diego State took its largest advantage of the game, 11 points at 50-39, with 17:45 to play and still held a nine-point lead, 58-49, with 9:14 remaining.

Wyoming trimmed its deficit to a single point with with 1:20 to go, but Pulliam took over. He scored four of the team's final six points to secure the 73-66 victory.

San Diego	Sta	ite FG	3FG	FT	R	F	TP	Α	TO	S	В	MP
Johnson	*	2-4	2-2	0-0	3	2	6	0	0	1	0	18
Mensah	*	0-2	0-0	6-6	9	3	6	0	0	0	2	27
Bradley	*	10-20	5-9	5-7	5	2	30	4	4	0	0	33
Pulliam	*	6-11	2-5	0-0	5	2	14	3	1	_1_	0	28
Butler	*	2-6	0-1	2-2	5	3	6	_1_	_1_	2	0	23
Seiko		3-6	3-4	0-0	2	_1_	9	_1_	0	0	0	27
<u>Diabate</u>		1-2	0-1	0-2	1	1	2	0	0	0	1	9
Arop		0-3	0-0	0-0	4	1	0	0	14	1	2	20
Baker-Mazar	α	0-4	0-0	0-0	3	0	0	1	2	0	0	9
Tomaic		0-0	0-0	0-0	0	3	0	0	0	_1_	0	5
TEAM					3				_1_			
T . I											-	
Totals		24-58	12-22	13-17	40	18	73	10	10	6	5	200
Wyoming		24-58 FG	12-22 3FG	13-17 FT	40 R	18 F	73 TP	10 A	10 TO	6 S	5 B	200 MP
	*									-	-	
Wyoming	*	FG	3FG	FT	R	F	TP	A	TO	s	В	MP
Wyoming Oden	_	FG 5-10	3FG 3-8	FT 4-4	R 1	F	TP	A	TO	S	<u>В</u>	MP 24
Wyoming Oden Ike	*	FG 5-10 4-12	3FG 3-8 0-0	FT 4-4 2-2	R 1	F 0 3	TP 17 10	A 0 0	TO 0 2	\$ 1	B 1 0	MP 24 39
Wyoming Oden Ike Jeffries	*	FG 5-10 4-12 4-8	3FG 3-8 0-0 4-8	FT 4-4 2-2 2-2	R 1 10 2	F 0 3	TP 17 10 14	A 0 0 0	TO 0 2 0	\$ 1	B 1 0	MP 24 39 40
Wyoming Oden Ike Jeffries Maldonado	*	FG 5-10 4-12 4-8 6-17	3FG 3-8 0-0 4-8 0-2	FT 4-4 2-2 2-2 1-4	R 1 10 2	F 0 3 1 4	TP 17 10 14 13	0 0 0 0	TO 0 2 0 3	\$ 1 1 0	B 1 0 2	MP 24 39 40 40
Wyoming Oden Ike Jeffries Maldonado DuSell	*	FG 5-10 4-12 4-8 6-17 0-3	3FG 3-8 0-0 4-8 0-2 0-3	FT 4-4 2-2 2-2 1-4 0-0	R 1 10 2 11	F 0 3 1 4 2	TP 17 10 14 13 0	0 0 0 11	TO 0 2 0 3 0 0	\$ 1 0 0 1 0 0	B 1 0 2 0	MP 24 39 40 40 21
Wyoming Oden Ike Jeffries Maldonado DuSell Wenzel	*	FG 5-10 4-12 4-8 6-17 0-3 2-3	3FG 3-8 0-0 4-8 0-2 0-3 2-3	FT 4-4 2-2 2-2 1-4 0-0 0-0	R 1 10 2 11 1 6	F 0 3 1 4 2 0	TP 17 10 14 13 0 6	A 0 0 0 11 1 1 1	TO 0 2 0 3 0 1	\$ 1 0 0 0 0	B 1 0 2 0 0	MP 24 39 40 40 21 16
Wyoming Oden Ike Jeffries Maldonado DuSell Wenzel Reynolds	*	FG 5-10 4-12 4-8 6-17 0-3 2-3 2-5	3FG 3-8 0-0 4-8 0-2 0-3 2-3 1-3	FT 4-4 2-2 2-2 1-4 0-0 0-0 1-3	R 1 10 2 11 1 6	F 0 3 1 4 2 0 2	TP 17 10 14 13 0 6	A 0 0 0 11 1	TO 0 2 0 3 0 1 2	\$ 1 1 0 1 0 0 2	B 1 0 2 0 0 0	MP 24 39 40 40 21 16

Halftime: San Diego State 44, Wyoming 37. FG%: San Diego State 41.4, Wyoming 39.7. 3FG%: San Diego State 54.5, Wyoming 37.0. FT%: San Diego State 76.5, Wyoming 66.7. Officials: David Hall, Michael Irving, Mike Reed. Technicals: none.



GAME 24

20T - San Diego State 65 Fresno State 64

March 3, 2022 | San Diego, Calif. Viejas Arena | Att.: 12,414

SAN DIEGO — San Diego State celebrated Senior Night with a thrilling 65-64 victory over Fresno State in double overtime on Thursday in front of a sellout crowd at Viejas Arena.

Matt Bradley recorded his first double-double as an Aztec with a team-high 24 points and 10 rebounds, helping SDSU (20-7, 12-4 MW) secure its fifth straight 20-win season.

In addition, the Aztecs received nine points apiece from Keshad Johnson and Trey Pulliam, while Tahirou Diabate grabbed a season-high seven rebounds, including five on the offensive glass.

Bradley accounted for SDSU's winning margin after sinking two free throws with 2:17 left in the second overtime period.

Johnson blocked Isaiah Hill's jumper in the paint with 14 seconds remaining. However, Pulliam missed two free throws following a backcourt foul, setting the stage for one final shot. The SDSU defense held firm, forcing an off-target three-point attempt from Hill as the horn sounded.

The teams were locked in a defensive battle for most of the game, combining for five ties and 12 lead changes. Neither side was efficient from the floor, as the Aztecs connected on 36.1 percent of their shots, compared to the Bulldogs' 33.9 percent clip. SDSU built a pair of 10-point leads in the first half. However, Fresno State responded with eight straight points over the next 4:21 to crawl back into contention..

The Bulldogs cut the margin to one on three occasions but could not seize the upper hand and the Aztecs a 27-24 led heading into the locker room.

SDSU led by as many as seven points in the second half but could not give itself further separation.

Fresno State built its biggest lead of the night at 46-41 by the 7:10 mark.

SDSU was plagued by inconsistency at the free-throw line down the stretch, missing four shots from the charity stripe. However, the Aztecs still managed to fight back, reclaiming a 52-49 advantage with 1:17 left in regulation. But when Junior Ballard hit a 3-pointer with no time on the clock to the game was headed to overtime.

After the first extra period, in which the teams combined to score 12 points, Fresno State had another chance to win at the buzzer of the second extra period, but Deon Stroud's three-point attempt, with senior Joshua Tomaic's hand in his face went awry and San Diego State came away with the 65-64 victory.

 Fresno State
 FG
 3FG
 FT
 R
 F
 TP
 A

 Robinson
 *
 4-13
 0-3
 9-12
 11
 2
 17
 1

KODIIIZOII		4-17	0-0	7"12			17				U	70
Hill	*	1-10	0-3	2-2	4	4	4	4	4	0	0	45
<u>Campbell</u>	*	7-13	3-5	2-2	0	4	19	0	1_	2	0	31
Colimerio	*	0-2	0-0	0-0	2	3	0	0	0	0	0	9
Holland	*	4-8	4-7	2-2	8	2	14	1	2	1	0	37
Ballard		1-3	1-2	0-2	_1_	2	3	_1_	0	1	0	25
<u>Vaihola</u>		0-0	0-0	0-0	0	0	0	0	0	0	0	2
Meah		1-1	0-0	2-2	8	4	4	0	3	0	2	28
Stroud		1-6	0-2	0-2	1	3	2	3	0	0	0	22
Yap		0-0	0-0	1-2	1	1	1	0	1	2	0	4
TEAM					3				1			
Totals		19-56	8-22	18-26	39	25	64	10	16	8	2	200
San Diego	Sto	ite FG	3FG	FT	R	F	TP	Α	TO	S	В	MP
Johnson _	*	3-5	0-0	3-4	2	0	9	0	2	0	1	42
Mensah	*	1-4	0-0	1-1	6	5	3	1	1	0	2	18
Bradley	*	8-18	2-7	8-10	10	3	26	2	2	1_	_1_	39
<u>Pulliam</u>	*	4-13	1-4	0-2	2	3	9	4	2	2	0	39
Butler	*	0-5	0-4	0-0	2	2	0	1	2	2	0	27
Diabate		1-3	0-0	3-8	7	4	5	0	2	0	1	22
<u>Seiko</u>		2-4	2-4	0-0	4	2	6	0	1	0	0	33
Arop		2-3	0-0	1-2	2	0	5	0	1	1_	0	7
Baker-Mazi	ara	1-4	0-0	0-0	2	_1_	2	_1_	0	0	0	13
Tomaic		0-2	0-1	0-0	3	0	0	0	1	0	0	11
TEAM					4				0			
Totals								-			-	
IUIUIS		22-61	5-20	16-27	44	20	65	9	14	6	5	200

Halftime: San Diego State 27, Fresno State 24. FG%: San Diego State 36.1, Fresno State 33.9.
3FG%: Fresno State 36.4, San Diego State 25.0. FT%: Fresno State 69.2, San Diego State 59.3
Officials: Mike Scyphers, D.G. Nelson, Tommy Nunez. Technicals: none.

Individual Season Records

Poi	nts			
Rk	DI	Name	Pts.	Yr.
1.	1.	Michael Cage (Sr.)	686	84
2.	2.	Brandon Heath (Sr.)	637	07
3.	3.	Xavier Thames (Sr.)	633	14
4.	4.	Anthony Watson (Sr.)	630	86
5.	5.	Brandon Heath (Jr.)	607	06
6.	-	Bob Brady (Jr.)	585	53
7.	6.	Malachi Flynn (Jr.)	564	20
8.	7.	Jamaal Franklin (Jr.)	560	13
9.	8.	Randy Holcomb (Sr.)	558	02
10.	9.	Jamaal Franklin (So.)	557	12
		Kawhi Leonard (So.)	557	- 11
12.	11.	Michael Cage (Jr.)	547	83
13.	12.	Anthony Watson (Jr.)	544	85
14.	13.	Devin Watson (Sr.)	543	19
15.	14.	Jalen McDaniels (So.)	541	19
16.	15.	Chase Tapley (Jr.)	537	12
17.	16.	Brandon Heath (So.)	532	05
		Kim Goetz (Sr.)	532	79
19.	-	Tony Pinkins (Sr.)	529	57
20.	-	Bernie Finlay (Sr.)	522	60
	-	Tony Pinkins (Jr.)	522	56
22.	18.	Shawn Jamison (Jr.)	520	90
		Steve Copp (Sr.)	520	76
24.	20.	Tony Bland (Jr.)	519	02
25.	21.	Mohamed Abukar (Sr.)	505	07
26.	22.	Kyle Spain (Sr.)	504	09
27.	23.	Marcus Slaughter (Jr.)	494	06
		Al Faux (Sr.)	494	02
		Marty Dow (Sr.)	494	91
30.	26.	Tony Bland (Sr.)	493	03
		Matt Pradley (Cr.)	479	22

•	•	A
•	COLING	Average
•	CULING	AVCIUGE

	3			
Rk	DI	Name (Class)	PPG	Yr.
1.	1.	Michael Cage (Sr.)	24.5	84
2.	2.	Anthony Watson (Sr.)	22.5	86
3.	-	Bob Brady (Jr.)	20.9	53
4.	3.	Kim Goetz (Sr.)	20.5	79
5.	-	Bernie Finlay (Sr.)	20.1	60
6.	-	Tony Pinkins (Sr.)	19.6	57
7.	4.	Michael Cage (Jr.)	19.5	83
8.	5.	Brandon Heath (Sr.)	19.3	07
9.	-	Bob Brady (Sr.)	18.7	54
10.	6.	Brandon Heath (Jr.)	18.4	06
	-	Von Jacobsen (So.)	18.4	69
12.	7.	Brandon Heath (So.)	18.34	05
13.	8.	Carlus Groves (Sr.)	18.27	94
14.	-	Tony Pinkins (Jr.)	18.0	56
15.	9.	Steve Copp (Sr.)	17.9	76
16.	10.	Marcus Slaughter (So.)	17.8	05
17.	11.	Will Connelly (So.)	17.7	75
18.	12.	Malachi Flynn (Jr.)	17.63	20
19.	13.	Jason Richey (Jr.)	17.6	97
20.	14.	Xavier Thames (Sr.)	17.58	14
21.	15.	Matt Bradley (Sr.)	17.52	22
22.	16.	Anthony Watson (Jr.)	17.5	85
23.	17.	Steve Malovic (Sr.)	17.44	79
24.	18.	Jamaal Franklin (So.)	17.41	12
25.	19.	Jason Richey (Sr.)	17.36	98
26.	20.	Zach Jones (Jr.)	17.1	81
27.	21.	Al Faux (Sr.)	17.0	02
28.		Marty Dow (Sr.)	17.0	91
29.	23.	Jamaal Franklin (Jr.)	16.97	13
30.	24.	Randy Holcomb (Sr.)	16.91	02
31.	25.	Kim Goetz (Jr.)	16.89	78
32.	26.	Shawn Jamison (Jr.)	16.8	90
33.	27.	Will Connelly (Jr.)	16.6	76

Rebounds

	Rk	DI	Name (Class)	Rebs.	Yr.
	1.	-	Al Skalecky (Jr.)	394	67
	2.	1.	Kawhi Leonard (So.)	380	11
	3.	-	Al Skalecky (So.)	356	66
	4.	2.	Michael Cage (Fr.)	355	81
	5.	3.	Michael Cage (Jr.)	354	83
	6.	4.	Michael Cage (Sr.)	352	84

_7.	5.	Chris McMurray (Jr.)	350	72
8.	-	Tony Pinkins (Jr.)	346	56
9.	6.	Josh Davis (Sr.)	342	14
10.	-	Al Skalecky (Sr.)	340	68
11.	7.	Kawhi Leonard (Fr.)	336	10
12.	8.	Marcus Slaughter (Jr.)	329	06
13.	9.	Jamaal Franklin (Jr.)	312	13
14.	10.	Malcolm Thomas (Sr.)	301	11
15.	11.	Randy Holcomb (Sr.)	296	02
16.	12.	Aerick Sanders (Sr.)	295	04
17.	13.	Jalen McDaniels (So.)	281	19
18.	-	Eric Martensen (Jr.)	278	69
19.	-	Larry Meek (So.)	277	63
20.	14.	Marty Dow (Sr.)	274	91
21.	15.	Steve Malovic (Sr.)	265	79
22.	16.	Malcolm Thomas (Jr.)	260	10
23.	17.	Will Connelly (Jr.)	258	76
24.	18.	Joel Kramer (Jr.)	257	77
25.	19.	Michael Cage (So.)	256	82
26.	20.	Joel Kramer (Sr.)	255	78
27.	21.	Jamaal Franklin (So.)	252	12
		Leonard Allen (Sr.)	252	85
29.	23.	Jalen McDaniels (Fr.)	248	18
		Steve Copp (Sr.)	248	76
		Will Connelly (So.)	248	75
		Nathan Mensah (Sr.)	193	22

Rebound Average

2. - Al Skalecky (Jr.) 13.6 67 3. 1. Michael Cage (Fr.) 13.1 81 4. 2. Michael Cage (Jr.) 12.64 83 5. - Al Skalecky (Sr.) 12.59 68 6. 3. Michael Cage (Sr.) 12.57 84 7. 4. Chris McMurray (Jr.) 11.50 72 8. - Tony Pinkins (Jr.) 11.9 56 9. 5. Marcus Slaughter (Jr.) 11.0 06 10. - Larry Meek (Sr.) 10.68 65 11. - Larry Meek (So.) 10.654 63 12. 6. Kawhi Leonard (So.) 10.654 63 12. 6. Kawhi Leonard (So.) 10.1 73 14. 8. Josh Davis (Sr.) 10.0 14 15. 9. Kawhi Leonard (Fr.) 9.9 10 16. 10. Aerick Sanders (Sr.) 9.83 04 17. 11. Steve Malovic (Sr.) 9.81 79 18. 12. Jornad Franklin (Jr.) 9.45	Rk	DI	Name (Class)	RPG	Yr.
3. 1. Michael Cage (Fr.) 13.1 81 4. 2. Michael Cage (Jr.) 12.64 83 5. - Al Skalecky (Sr.) 12.59 68 6. 3. Michael Cage (Sr.) 12.57 84 7. 4. Chris McMurray (Jr.) 11.57 84 7. 4. Chris McMurray (Jr.) 11.9 56 8. - Tony Pinkins (Jr.) 11.9 56 9. 5. Marcus Slaughter (Jr.) 10.68 65 10. - Larry Meek (Sr.) 10.68 65 11. - Larry Meek (So.) 10.654 63 12. - 6. Kawhi Leonard (So.) 10.56 11 13. 7. Chris McMurray (Sr.) 10.1 73 14. 8. Josh Davis (Sr.) 10.06 14 15. 9. Kawhi Leonard (Fr.) 9.9 10 16. 10. Aerick Sanders (Sr.) 9.83 04 17.	_1.	-	Al Skalecky (So.)	13.7	66
4. 2. Michael Cage (Jr.) 12.64 83 5. - Al Skalecky (Sr.) 12.59 68 6. 3. Michael Cage (Sr.) 12.57 84 7. 4. Chris McMurray (Jr.) 11.50 72 8. - Tony Pinkins (Jr.) 11.9 56 9. 5. Marcus Slaughter (Jr.) 11.0 06 10. - Larry Meek (Sr.) 10.68 65 11. - Larry Meek (So.) 10.654 63 12. 6. Kawhi Leonard (So.) 10.654 63 12. 6. Kawhi Leonard (So.) 10.1 73 14. 8. Josh Davis (Sr.) 10.0 14 15. 9. Kawhi Leonard (Fr.) 9.9 10 16. 10. Aerick Sanders (Sr.) 9.83 04 17. 11. Steve Malovic (Sr.) 9.81 79 18. 12. Jamaal Franklin (Jr.) 9.45 13 19.	2.	-	Al Skalecky (Jr.)	13.6	67
5. - Al Skalecky (Sr.) 12.59 68 6. 3. Michael Cage (Sr.) 12.57 84 7. 4. Chris McMurray (Jr.) 11.50 72 8. - Tony Pinkins (Jr.) 11.9 56 9. 5. Marcus Slaughter (Jr.) 11.0 06 10. - Larry Meek (Sr.) 10.68 65 11. - Lorry Meek (So.) 10.654 63 12. 6. Kawhi Leonard (So.) 10.56 11 13. 7. Chris McMurray (Sr.) 10.1 73 14. 8. Josh Davis (Sr.) 10.06 14 15. 9. Kawhi Leonard (Fr.) 9.9 10 16. 10. Aerick Sanders (Sr.) 9.83 04 17. 11. Steve Malovic (Sr.) 9.81 79 18. 12. Jamaal Franklin (Jr.) 9.45 13 19. 13. Marty Dow (Sr.) 9.4 91 20.	3.	1.	Michael Cage (Fr.)	13.1	81
5. - Al Skalecky (Sr.) 12.59 68 6. 3. Michael Cage (Sr.) 12.57 84 7. 4. Chris McMurray (Jr.) 11.50 72 8. - Tony Pinkins (Jr.) 11.9 56 9. 5. Marcus Slaughter (Jr.) 11.0 06 10. - Larry Meek (Sr.) 10.68 65 11. - Lorry Meek (So.) 10.654 63 12. 6. Kawhi Leonard (So.) 10.56 11 13. 7. Chris McMurray (Sr.) 10.1 73 14. 8. Josh Davis (Sr.) 10.06 14 15. 9. Kawhi Leonard (Fr.) 9.9 10 16. 10. Aerick Sanders (Sr.) 9.83 04 17. 11. Steve Malovic (Sr.) 9.81 79 18. 12. Jamaal Franklin (Jr.) 9.45 13 19. 13. Marty Dow (Sr.) 9.4 91 20.	4.	2.	Michael Cage (Jr.)	12.64	83
7. 4. Chris McMurray (Jr.) 12.50 72 8. - Tony Pinkins (Jr.) 11.9 56 9. 5. Marcus Slaughter (Jr.) 11.0 06 10. - Larry Meek (Sc.) 10.684 65 11. - Larry Meek (So.) 10.564 63 12. 6. Kowhi Leonard (So.) 10.56 11 13. 7. Chris McMurray (Sr.) 10.1 73 14. 8. Josh Davis (Sr.) 10.06 14 15. 9. Kowhi Leonard (Fr.) 9.9 10 16. 10. Aerick Sanders (Sr.) 9.83 04 17. 11. Steve Konders (Sr.) 9.83 04 17. 11. Steve Molovic (Sr.) 9.81 79 18. 12. Jamaal Franklin (Jr.) 9.45 13 19. 13. Marty Dow (Sr.) 9.4 91 20. 14. Will Connelly (So.) 9.19 75	5	-		12.59	68
8. - Tony Pinkins (Jr.) 11.9 56 9. 5. Marcus Slaughter (Jr.) 11.0 06 10. - Larry Meek (Sr.) 10.68 65 11. - Larry Meek (So.) 10.654 63 12. 6. Kawhi Leonard (So.) 10.56 63 13. 7. Chris McMurray (Sr.) 10.1 73 14. 8. Josh Davis (Sr.) 10.06 14 15. 9. Kawhi Leonard (Fr.) 9.9 10 16. 10. Aerick Sanders (Sr.) 9.83 04 17. 11. Steve Malovic (Sr.) 9.81 79 18. 12. Jamaal Franklin (Jr.) 9.45 13 19. 13. Marty Dow (Sr.) 9.4 91 20. 14. Will Connelly (So.) 9.19 75 21. 15. Joel Kramer (Jr.) 9.18 77 22. 16. Steve Copp (Jr.) 9.15 75 23. 17. Joel Kramer (Sr.) 9.11 78 24. 18. Randy Holcomb (Sr.) 8.97	6.	3.	Michael Cage (Sr.)	12.57	84
9. 5. Marcus Slaughter (Jr.) 11.0 06 10 Larry Meek (Sr.) 10.68 65 11 Larry Meek (So.) 10.654 63 12. 6. Kawhi Leonard (So.) 110.56 11 13. 7. Chris McMurray (Sr.) 10.1 73 14. 8. Josh Davis (Sr.) 10.06 14 15. 9. Kawhi Leonard (Fr.) 9.9 10 16. 10. Aerick Sanders (Sr.) 9.83 04 17. 11. Steve Malovic (Sr.) 9.81 79 18. 12. Jamaal Franklin (Jr.) 9.45 13 19. 13. Marty Dow (Sr.) 9.4 91 20. 14. Will Connelly (So.) 9.19 75 21. 15. Joel Kramer (Jr.) 9.18 77 22. 16. Steve Copp (Jr.) 9.15 75 23. 17. Joel Kramer (Sr.) 9.11 78 24. 18. Randy Holcomb (Sr.) 8.97 02 25. 19. Marcus Slaughter (So.) 8.96 05 26. 20. Will Connelly (Jr.) 8.90 76 27. 21. Eddy Gordon (Fr.) 8.85 80 28. 22. Michael Cage (So.)<	_7	4.	Chris McMurray (Jr.)	12.50	72
10.	8.	-	Tony Pinkins (Jr.)	11.9	56
11. - Larry Meek (So.) 10.654 63 12. 6. Kawhi Leonard (So.) 10.56 11 13. 7. Chris McMurray (Sr.) 10.1 73 14. 8. Josh Davis (Sr.) 10.06 14 15. 9. Kawhi Leonard (Fr.) 9.9 10 16. 10. Aerick Sonders (Sr.) 9.83 04 17. 11. Steve Malovic (Sr.) 9.81 79 18. 12. Jamaal Franklin (Jr.) 9.45 13 19. 13. Morty Dow (Sr.) 9.4 91 20. 14. Will Connelly (So.) 9.19 75 21. 15. Joel Kramer (Jr.) 9.18 77 22. 16. Steve Copp (Jr.) 9.18 77 23. 17. Joel Kramer (Sr.) 9.11 78 24. 18. Randy Holcomb (Sr.) 8.97 02 25. 19. Morcus Slaughter (So.) 8.96	9	5.	Marcus Slaughter (Jr.)	11.0	06
12. 6. Kawhi Leonard (So.) 10.56 11 13. 7. Chris McMurray (Sr.) 10.1 73 14. 8. Josh Davis (Sr.) 10.06 14 15. 9. Kawhi Leonard (Fr.) 9.9 10 16. 10. Aerick Sanders (Sr.) 9.83 04 17. 11. Steve Molovic (Sr.) 9.81 79 18. 12. Jamaal Franklin (Jr.) 9.45 13 19. 13. Marty Dow (Sr.) 9.4 91 20. 14. Will Connelly (So.) 9.19 75 21. 15. Joel Kramer (Jr.) 9.18 77 22. 16. Steve Copp (Jr.) 9.15 75 23. 17. Joel Kramer (Sr.) 9.11 78 24. 18. Randy Holcomb (Sr.) 8.97 02 25. 19. Marcus Slaughter (So.) 8.96 05 26. 20. Will Connelly (Jr.)	_10.	-	Larry Meek (Sr.)	10.68	65
13. 7. Chris McMurray (Sr.) 10.1 73 14. 8. Josh Davis (Sr.) 10.06 14 15. 9. Kowhi Leonard (Fr.) 9.9 10 16. 10. Aerick Sanders (Sr.) 9.83 04 17. 11. Steve Molovic (Sr.) 9.81 79 18. 12. Jamaal Franklin (Jr.) 9.45 13 19. 13. Marty Dow (Sr.) 9.4 91 20. 14. Will Connelly (So.) 9.19 75 21. 15. Joel Kramer (Jr.) 9.18 77 22. 16. Steve Copp (Jr.) 9.15 75 23. 17. Joel Kramer (Sr.) 9.11 78 24. 18. Randy Holcomb (Sr.) 8.97 02 25. 19. Marcus Slaughter (So.) 8.96 05 26. 20. Will Connelly (Jr.) 8.90 76 27. 21. Eddy Gordon (Fr.) <	_11	-	Larry Meek (So.)	10.654	63
14. 8. Josh Davis (Sr.) 10.06 14 15. 9. Kawhi Leonard (Fr.) 9.9 10 16. 10. Aerick Sanders (Sr.) 9.83 04 17. 11. Steve Malovic (Sr.) 9.81 79 18. 12. Jamaal Franklin (Jr.) 9.45 13 19. 13. Marty Dow (Sr.) 9.4 91 20. 14. Will Connelly (So.) 9.19 75 21. 15. Joel Kramer (Jr.) 9.18 77 22. 16. Steve Copp (Jr.) 9.15 75 23. 17. Joel Kramer (Sr.) 9.11 78 24. 18. Randy Holcomb (Sr.) 8.97 02 25. 19. Marcus Slaughter (So.) 8.96 05 26. 20. Will Connelly (Jr.) 8.90 76 27. 21. Eddy Gordon (Fr.) 8.85 80 28. 22. Michael Cage (So.) <t< td=""><td>12.</td><td>6.</td><td>Kawhi Leonard (So.)</td><td>10.56</td><td>11</td></t<>	12.	6.	Kawhi Leonard (So.)	10.56	11
15. 9. Kawhi Leonard (Fr.) 9.9 10 16. 10. Aerick Sanders (Sr.) 9.83 04 17. 11. Steve Molovic (Sr.) 9.81 79 18. 12. Jamaal Franklin (Jr.) 9.45 13 19. 13. Morty Dow (Sr.) 9.4 91 20. 14. Will Connelly (So.) 9.19 75 21. 15. Joel Kramer (Jr.) 9.18 77 22. 16. Steve Copp (Jr.) 9.15 75 23. 17. Joel Kramer (Sr.) 9.11 78 24. 18. Randy Holcomb (Sr.) 8.97 02 25. 19. Marcus Slaughter (So.) 8.96 05 26. 20. Will Connelly (Jr.) 8.90 76 27. 21. Eddy Gordon (Fr.) 8.85 80 28. 22. Michael Cage (So.) 8.83 82 29. 23. Garry Schneider (Sr.)	13.	7.	Chris McMurray (Sr.)	10.1	73
16. 10. Aerick Sanders (Sr.) 9.83 04 17. 11. Steve Malovic (Sr.) 9.81 79 18. 12. Jomand Franklin (Jr.) 9.45 13 19. 13. Marty Dow (Sr.) 9.4 91 20. 14. Will Connelly (So.) 9.19 75 21. 15. Joel Kramer (Jr.) 9.18 77 22. 16. Steve Copp (Jr.) 9.15 75 23. 17. Joel Kramer (Sr.) 9.11 78 24. 18. Randy Holcomb (Sr.) 8.97 02 25. 19. Marcus Slaughter (So.) 8.96 05 26. 20. Will Connelly (Jr.) 8.90 76 27. 21. Eddy Gordon (Fr.) 8.85 80 28. 22. Michael Cage (So.) 8.83 82 29. 23. Gary Schneider (Sr.) 8.87 72 30. 24. Larry Jones (Jr.)	_14	8.	Josh Davis (Sr.)	10.06	14
17. 11. Steve Malovic (Sr.) 9.81 79 18. 12. Jamaal Franklin (Jr.) 9.45 13 19. 13. Marty Dow (Sr.) 9.4 91 20. 14. Will Connelly (So.) 9.19 75 21. 15. Joel Kramer (Jr.) 9.18 77 22. 16. Steve Copp (Jr.) 9.15 75 23. 17. Joel Kramer (Sr.) 9.11 78 24. 18. Randy Holcomb (Sr.) 8.97 02 25. 19. Marcus Slaughter (So.) 8.96 05 26. 20. Will Connelly (Jr.) 8.90 76 27. 21. Eddy Gordon (Fr.) 8.85 80 28. 22. Michael Cage (So.) 8.83 32 29. 23. Gary Schneider (Sr.) 8.80 71 30. 24. Larry Jones (Jr.) 8.7 72	15.	9.	Kawhi Leonard (Fr.)	9.9	10
18. 12. Jamaal Franklin (Jr.) 9.45 13 19. 13. Marty Dow (Sr.) 9.4 91 20. 14. Will Connelly (So.) 9.19 75 21. 15. Joel Kramer (Jr.) 9.18 77 22. 16. Steve Copp (Jr.) 9.15 75 23. 17. Joel Kramer (Sr.) 9.11 78 24. 18. Randy Holcomb (Sr.) 8.97 02 25. 19. Marcus Slaughter (So.) 8.96 05 26. 20. Will Connelly (Jr.) 8.90 76 27. 21. Eddy Gordon (Fr.) 8.85 80 28. 22. Michael Cage (So.) 8.83 32 29. 23. Gary Schneider (Sr.) 8.80 71 30. 24. Larry Jones (Jr.) 8.7 72	_16.	10.	Aerick Sanders (Sr.)	9.83	04
19. 13. Marty Dow (Sr.) 9.4 91 20. 14. Will Connelly (So.) 9.19 75 21. 15. Joel Kramer (Jr.) 9.18 77 22. 16. Steve Copp (Jr.) 9.15 75 23. 17. Joel Kramer (Sr.) 9.11 78 24. 18. Randy Holcomb (Sr.) 8.97 02 25. 19. Marcus Slaughter (So.) 8.96 05 26. 20. Will Connelly (Jr.) 8.90 76 27. 21. Eddy Gordon (Fr.) 8.85 80 28. 22. Michael Cage (So.) 8.83 32 29. 23. Gary Schneider (Sr.) 8.80 71 30. 24. Larry Jones (Jr.) 8.7 72	_17	11.	Steve Malovic (Sr.)	9.81	79
20. 14. Will Connelly (So.) 9.19 75 21. 15. Joel Kramer (Jr.) 9.18 77 22. 16. Steve Copp (Jr.) 9.15 75 23. 17. Joel Kramer (Sr.) 9.11 78 24. 18. Randy Holcomb (Sr.) 8.97 02 25. 19. Marcus Slaughter (So.) 8.96 05 26. 20. Will Connelly (Jr.) 8.90 76 27. 21. Eddy Gordon (Fr.) 8.85 80 28. 22. Michael Cage (So.) 8.83 82 29. 23. Gary Schneider (Sr.) 8.80 71 30. 24. Larry Jones (Jr.) 8.7 72	18.	12.	Jamaal Franklin (Jr.)	9.45	13
21. 15. Joel Kramer (Jr.) 9.18 77 22. 16. Steve Copp (Jr.) 9.15 75 23. 17. Joel Kramer (Sr.) 9.11 78 24. 18. Randy Holcomb (Sr.) 8.97 02 25. 19. Marcus Slaughter (So.) 8.96 05 26. 20. Will Connelly (Jr.) 8.90 76 27. 21. Eddy Gordon (Fr.) 8.85 80 28. 22. Michael Cage (So.) 8.83 82 29. 23. Gary Schneider (Sr.) 8.80 71 30. 24. Larry Jones (Jr.) 8.7 72	_19.	13.	Marty Dow (Sr.)	9.4	91
22. 16. Steve Copp (Jr.) 9.15 75 23. 17. Joel Kramer (Sr.) 9.11 78 24. 18. Rondy Holcomb (Sr.) 8.97 02 25. 19. Marcus Slaughter (So.) 8.96 05 26. 20. Will Connelly (Jr.) 8.90 76 27. 21. Eddy Gordon (Fr.) 8.85 80 28. 22. Michael Cage (So.) 8.83 82 29. 23. Gary Schneider (Sr.) 8.80 71 30. 24. Larry Jones (Jr.) 8.7 72	20.	14.	Will Connelly (So.)	9.19	75
23. 17. Joel Kramer (Sr.) 9.11 78 24. 18. Randy Holcomb (Sr.) 8.97 02 25. 19. Marcus Slaughter (So.) 8.96 05 26. 20. Will Connelly (Jr.) 8.90 76 27. 21. Eddy Gordon (Fr.) 8.85 80 28. 22. Michael Cage (So.) 8.83 82 29. 23. Gary Schneider (Sr.) 8.80 71 30. 24. Larry Jones (Jr.) 8.7 72	21.	15.	Joel Kramer (Jr.)	9.18	77
24. 18. Randy Holcomb (Sr.) 8.97 02 25. 19. Marcus Slaughter (So.) 8.96 05 26. 20. Will Connelly (Jr.) 8.90 76 27. 21. Eddy Gordon (Fr.) 8.85 80 28. 22. Michael Cage (So.) 8.83 82 29. 23. Gary Schneider (Sr.) 8.80 71 30. 24. Larry Jones (Jr.) 8.7 72	22.	16.	Steve Copp (Jr.)	9.15	75
25. 19. Marcus Slaughter (So.) 8.96 05 26. 20. Will Connelly (Jr.) 8.90 76 27. 21. Eddy Gordon (Fr.) 8.85 80 28. 22. Michael Cage (So.) 8.83 82 29. 23. Garry Schneider (Sr.) 8.80 71 30. 24. Larry Jones (Jr.) 8.7 72	23.	17.	Joel Kramer (Sr.)	9.11	78
26. 20. Will Connelly (Jr.) 8.90 76 27. 21. Eddy Gordon (Fr.) 8.85 80 28. 22. Michael Cage (So.) 8.83 82 29. 23. Gary Schneider (Sr.) 8.80 71 30. 24. Larry Jones (Jr.) 8.7 72	24.	18.	Randy Holcomb (Sr.)	8.97	02
27. 21. Eddy Gordon (Fr.) 8.85 80 28. 22. Michael Cage (So.) 8.83 82 29. 23. Gary Schneider (Sr.) 8.80 71 30. 24. Larry Jones (Jr.) 8.7 72	25.	19.	Marcus Slaughter (So.)	8.96	05
28. 22. Michael Cage (So.) 8.83 82 29. 23. Gary Schneider (Sr.) 8.80 71 30. 24. Larry Jones (Jr.) 8.7 72	26.	20.	Will Connelly (Jr.)	8.90	76
29. 23. Gary Schneider (Sr.) 8.80 71 30. 24. Larry Jones (Jr.) 8.7 72	27.	21.	Eddy Gordon (Fr.)	8.85	80
30. 24. Larry Jones (Jr.) 8.7 72	28.	22.	Michael Cage (So.)	8.83	82
	29.	23.	Gary Schneider (Sr.)	8.80	71
31 25 Steve Conn (Sr.) 8.6 7.6	30.	24.	Larry Jones (Jr.)	8.7	72
0.0 70	_31.	25.	Steve Copp (Sr.)	8.6	76

Assists

in existence since 1972-73 season

Rk	Name (Class)	Assts.	Yr.
_1.	Tony Gwynn (Jr.)	221	80
2.	Keith Smith (Jr.)	212	82
3.	Dean Decker (Sr.)	176	78
4.	Wesley Stokes (Jr.)	175	04
5.	Creon Dorsey (Jr.)	171	85
6.	Tony Gwynn (Sr.)	164	81
7.	Malachi Flynn (Jr.)	163	20
	Ray Leary (Sr.)	163	76
9.	Tony Gwynn (So)	153	79
10.	Richie Williams (So.)	151	07
11.	Raymond King (Fr.)	150	96
12.	Bryan Williams (Jr.)	148	88
13.	Devin Watson (Sr.)	142	19
14.	Arthur Massey (Sr.)	139	91
15.	Keith Smith (Sr.)	137	83

16.	Jeff Konek (Jr.)	132	84
17.	Dean Decker (Jr.)	131	77
18.	Xavier Thames (So.)	128	12
19.	Richie Williams (Fr.)	127	06
20.	Richie Williams (Sr.)	126	09
21.	Michael Best (Sr.)	125	90
22.	Devin Watson (Jr.)	124	18
	Deandre Moore (So.)	124	03
24.	Deandre Moore (Sr.)	122	01
	Chad Nelson (Jr.)	122	96
	Trey Pulliam (Sr.)	88	22

Assist Average

in existence since 19/2-/3 season				
Rk	Name (Class)	APG	Yr.	
1.	Tony Gwynn (Jr.)	8.2	80	
2.	Keith Smith (Jr.)	7.3	82	
3.	Tony Gwynn (Sr.)	6.31	81	
4.	Dean Decker (Sr.)	6.28	78	
5.	Wesley Stokes (Jr.)	5.8	04	
6.	Bryan Williams (Jr.)	5.8	88	
7.	Keith Smith (Sr.)	5.71	83	
8.	Tony Gwynn (So.)	5.67	79	
9.	Ray Leary (Sr.)	5.6	76	
10.	Creon Dorsey (Jr.)	5.5	85	

Field Goals

Rk	DI	Name (Class)	FG	Yr.
1.	1.	Michael Cage (Sr.)	250	84
2.	2.	Anthony Watson (Sr.)	246	86
3.	3.	Kim Goetz (Sr.)	229	79
4.	4.	Brandon Heath (Sr.)	225	07
5.	5.	Anthony Watson (Jr.)	222	85
6.	6.	Randy Holcomb (Sr.)	220	02
7.	7.	Jalen McDaniels (So.)	212	19
8.	8.	Kawhi Leonard (So.)	211	- 11
9.	9.	Marty Dow (Sr.)	207	91
		Steve Copp (Sr.)	207	76
11.	11.	Kim Goetz (Jr.)	206	78
12.	12.	Brandon Heath (Jr.)	204	06
13.	13.	Shawn Jamison (Jr.)	203	90
14.	14.	Chase Tapley (Jr.)	200	12
		Aerick Sanders (Sr.)	200	04
16.	16.	Will Connelly (So.)	196	75
17.	17.	Steve Malovic (Sr.)	192	79
18.	18.	Michael Cage (Jr.)	191	83
19.	19.	Xavier Thames (Sr.)	188	14
20.	20.	Will Connelly (Jr.)	187	76
21.	21.	Mohamed Abukar (Sr.)	185	07
22.	22.	Tony Bland (Jr.)	185	02
23.	23.	Malachi Flynn (Jr.)	184	20
24.	24.	Zach Jones (Jr.)	183	81
25.	25.	Tony Bland (Sr.)	180	03
26.	26.	Jimmy Harris (Sr.)	179	72
		Matt Bradley (Sr.)	164	22

Field Goal Attempts

DI	Name (Class)	FGA	Yr.
1.	Brandon Heath (Sr.)	534	07
2.	Anthony Watson (Sr.)	520	86
3.	Brandon Heath (Jr.)	481	06
4.	Kawhi Leonard (So.)	475	11
	Anthony Watson (Jr.)	475	85
6.	Xavier Thames (Sr.)	457	14
7.	Jalen McDaniels (So.)	455	19
8.	Kim Goetz (Sr.)	451	79
9.	Michael Cage (Sr.)	445	84
10.	Chase Tapley (Jr.)	440	12
11.	Brandon Heath (So.)	432	05
12.	Chris McMurray (Jr.)	428	72
13.	Randy Holcomb (Sr.)	426	02
14.	Devin Watson (Sr.)	421	19
15.	Malachi Flynn (Jr.)	417	20
	Steve Copp (Sr.)	417	76
17.	Tony Bland (Jr.)	416	02
18.	Jimmy Harris (Sr.)	413	72
	,		

Individual Season Records

19.	Will Connelly (So.)	410	75
20.	Jamaal Franklin (Jr.)	409	13
21.	Kim Goetz (Jr.)	401	78
22.	Jamaal Franklin (So.)	400	12
23.	Will Connelly (Jr.)	397	76
24.	Mohamed Abukar (Sr.)	392	07
25.	Tony Bland (Sr.)	392	03
26.	Trey Kell (So.)	390	16
	Matt Bradley (Sr.)	365	22

Field Goal Percentage

		•	min. 5 FGA per game	
Rk	DI	Name (Class)	Pct.	Yr.
_1.	-	Danny Newport (Fr.)	79.9	54
2.	1.	Billy White (So.)	66.3	09
3	2.	Billy White (Fr.)	61.5	08
4.	3.	Leon Carter (Sr.)	60.5	96
5	4.	Leonard Allen (Sr.)	60.1	85
6.	5.	Kevin Betts (Sr.)	59.8	98
_ 7.	6.	Jerome Habel (Jr.)	59.6	07
8.	7.	Yanni Wetzell (Sr.)	59.2	20
9.	8.	Jalen McDaniels (Fr.)	58.6	18
10.	9.	Billy White (Jr.)	58.3	10
11.	10.	Mitch McMullen (Sr.)	58.0	89
12.	11.	Joe McNaull (So.)	57.9	92
13.	12.	Nathan Mensah (Jr.)	57.8	21
14.	13.	Von Jacobsen (Sr.)	57.3	71
15.	14.	Marty Dow (Sr.)	57.2	91
16.	15.	Michael Cage (Jr.)	57.0	83
17.	16.	Kevin Betts (Jr.)	56.9	97
18.	17.	Shawn Jamison (Jr.)	56.23	90
19.	18.	Leonard Allen (So.)	56.20	83
20.	19.	Billy White (Sr.)	56.18	11
		Michael Cage (Sr.)	56.18	84
22.	21.	Steve Malovic (Jr.)	56.0	78
23.	22.	Michael Kennedy (Sr.)	55.93	85
24.	23.	Leonard Allen (Jr.)	55.88	84
25.	24.	Roy Kruiswyk (Sr.)	55.84	98
26.	25.	Michael Cage (Fr.)	55.83	81
		 Nathan Mensah (Sr.)	- 48.19	22

Three-Point Field Goals

in existence since 1986-87 season				
Rk	Name (Class)	3FGs	Yr.	
1.	Tony Ross (Fr.)	104	87	
2.	Tony Ross (So.)	100	88	
3.	Brandon Heath (Jr.)	98	06	
4.	Devin Watson (Sr.)	89	19	
5.	Brandon Heath (Sr.)	87	07	
6.	Jordan Schakel (Sr.)	83	21	
7.	John Sharper (Sr.)	79	06	
8.	Chase Tapley (Jr.)	77	12	
9.	Malachi Flynn (Jr.)	76	20	
10.	D.J. Gay (Sr.)	73	11	
11.	Jason Richey (Sr.)	72	98	
12.	Jordan Schakel (Jr.)	71	20	
	Trey Kell (So.)	71	16	
14.	Chase Tapley (Sr.)	70	13	
15.	Kyle Spain (Sr.)	67	09	
16.	Al Faux (Sr.)	66	02	
	Tony Ross (Jr.)	66	89	
18.	Jason Richey (Jr.)	64	97	
19.	Xavier Thames (Sr.)	61	14	
	D.J. Gay (Jr.)	61	10	
21.	Jeremy Hemsley (So.)	56	17	
	Michael Best (Sr.)	56	90	
23.	Josko Visnjic (Jr.)	55	98	
24.	Ageel Quinn (Sr.)	54	15	
25.	James Rahon (So.)	53	11	
	Matt Bradley (Sr.)	52	22	

Three-Point Field Goal Atts. in existence since 1986-87 season

Rk	Name (Class)	3FGA	Yr.
1.	Brandon Heath (Sr.)	247	07
2	Rrandon Heath (Ir)	240	06

3.	Devin Watson (Sr.)	233	19
4.	Tony Ross (Fr.)	223	87
5.	Tony Ross (So.)	213	88
6.	Malachi Flynn (Jr.)	204	20
	D.J. Gay (Sr.)	204	11
8.	Jason Richey (Sr.)	202	98
9.	John Sharper (Sr.)	188	06
10.	Chase Tapley (Sr.)	186	13
11.	Trey Kell (So.)	185	16
12.	Jordan Schakel (Sr.)	180	21
13.	Josko Visnjic (Jr.)	179	98
	Jason Richey (Jr.)	179	97
15.	Chase Tapley (Jr.)	178	12
16.	Michael Best (Sr.)	173	90
17.	Kyle Spain (Sr.)	171	09
18.	Xavier Thames (Sr.)	164	14
19.	Jordan Schakel (Jr.)	163	20
20.	Al Faux (Sr.)	161	02
21.	D.J. Gay (Jr.)	160	10
	Brandon Heath (Fr.)	160	04
23.	Jamaal Franklin (So.)	157	12
24.	Tony Ross (Jr.)	153	89
25.	Derric Croft (Jr.)	152	94
	Matt Bradley (Sr.)	119	22

Three-Point FG Percentage min. 20 3FGs; in existence since 1986-87 season

2. Tony Ross (So.) 46.9 8 3. Chad Nelson (Fr.) 46.7 9 4. Tony Ross (Fr.) 46.6 8 5. Jordan Schakel (Sr.) 46.1 2 6. Richie Williams (So.) 43.8 2 7. Jordan Schakel (Jr.) 43.6 2 8. James Rahon (So.) 43.4 1 9. Chase Tapley (Jr.) 43.3 1 10. Tony Ross (Jr.) 43.1 8 11. Michael Best (Jr.) 42.9 8 12. Adam Seiko (Sr.) 42.1 2 12. Adam Seiko (Sr.) 42.1 2 13. Al Faux (Ir.) 42.1 2 14. John Sharper (Sr.) 42.0 0 15. Matt Bradley (Sr.) 41.9 2 16. Jordan Schakel (So.) 41.5 1 17. Al Faux (Sr.) 41.0 0 18. Brady Trenkle (So.)	Rk	Name (Class)	Pct.	Yr.
3. Chad Nelson (Fr.) 46.7 9 4. Tony Ross (Fr.) 46.6 8 5. Jordan Schakel (Sr.) 46.1 2 6. Richie Williams (So.) 45.8 0 7. Jordan Schakel (Jr.) 43.6 0 8. James Rahon (So.) 43.4 1 9. Chase Tapley (Jr.) 43.3 1 10. Tony Ross (Jr.) 43.1 8 11. Michael Best (Jr.) 42.9 8 12. Adam Seiko (Sr.) 42.1 2 13. Al Faux (Jr.) 42.1 2 14. John Sharper (Sr.) 42.0 0 15. Matt Bradley (Sr.) 41.9 2 15. Matt Bradley (Sr.) 41.9 2 16. Jordan Schakel (So.) 41.5 1 17. Al Faux (Sr.) 41.0 0 18. Brady Trenkle (So.) 40.84 9 19. Brandhel Heath (Jr.)	1.	Jason Hamilton (Fr.)	50.0	93
3. Chad Nelson (Fr.) 46.7 9 4. Tony Ross (Fr.) 46.6 8 5. Jordan Schakel (Sr.) 46.1 2 6. Richie Williams (So.) 45.8 0 7. Jordan Schakel (Jr.) 43.6 2 8. James Rahon (So.) 43.4 1 9. Chase Tapley (Jr.) 43.3 1 10. Tony Ross (Jr.) 43.1 8 11. Michael Best (Jr.) 42.9 8 11. Michael Best (Jr.) 42.9 1 12. Adam Seiko (Sr.) 42.1 2 13. Al Faux (Jr.) 42.1 2 14. John Sharper (Sr.) 42.0 0 15. Matt Bradley (Sr.) 41.9 1 16. Jordan Schakel (So.) 41.5 1 17. Al Faux (Sr.) 41.0 0 18. Brady Trenkle (So.) 40.84 9 19. Brandon Heath (Jr.) 40.83 0 20. Steve Sir (Fr.) 40.4 0 21. Terrell Gomez (Sr.) 40.0 0 22. John Sharper (So.) 40.0 0 23. Matt Mitchell (Jr.) 39.3 2 24. Malik Pope (Jr.) 39.3 2 25. Kyle Spain (Sr.) 39.18 0 26. Deandre Moore (Jr.) 39.18	2.	Tony Ross (So.)	46.9	88
5. Jordan Schakel (Sr.) 46.1 2 6. Richie Williams (So.) 45.8 0 7. Jordan Schakel (Jr.) 43.6 2 8. James Rahon (So.) 43.4 1 9. Chose Tapley (Jr.) 43.3 1 10. Tony Ross (Jr.) 43.1 8 11. Michael Best (Jr.) 42.9 8 12. Adam Seiko (Sr.) 42.1 2 13. Al Faux (Jr.) 42.1 2 14. John Sharper (Sr.) 42.0 0 15. Matt Bradley (Sr.) 41.9 2 16. Jordan Schakel (So.) 41.5 1 17. Al Faux (Sr.) 41.0 0 18. Brady Trenkle (So.) 40.84 9 19. Brandon Heath (Jr.) 40.83 0 20. Steve Sir (Fr.) 40.4 0 21. Terrell Gomez (Sr.) 40.2 2 22. John Sharper (So.)	3.		46.7	94
6. Richie Williams (So.) 45.8 0 7. Jordan Schakel (Jr.) 43.6 2 8. James Rahon (So.) 43.4 1 9. Chase Tapley (Jr.) 43.3 1 10. Tony Ross (Jr.) 43.1 8 11. Michael Best (Jr.) 42.9 8 12. Adam Seiko (Sr.) 42.1 2 13. Al Faux (Jr.) 42.1 0 14. John Sharper (Sr.) 42.0 0 15. Mott Bradley (Sr.) 41.9 2 16. Jordan Schakel (So.) 41.5 1 17. Al Faux (Sr.) 41.0 0 18. Brady Trenkle (So.) 40.84 9 19. Brandon Heath (Jr.) 40.83 0 20. Steve Sir (Fr.) 40.4 0 21. Terrell Gomez (Sr.) 40.2 2 22. John Sharper (So.) 40.0 0 23. Mott Mitchell (Jr.)	4.	Tony Ross (Fr.)	46.6	87
7. Jordan Schakel (Jr.) 43.6 2 8. James Rahon (So.) 43.4 1 9. Chase Tapley (Jr.) 43.3 1 10. Tony Ross (Jr.) 43.1 8 11. Michael Best (Jr.) 42.9 8 12. Adam Seiko (Sr.) 42.1 2 13. Al Faux (Jr.) 42.1 0 14. John Sharper (Sr.) 42.0 0 15. Mott Bradley (Sr.) 41.9 2 16. Jordan Schakel (So.) 41.5 1 17. Al Faux (Sr.) 41.0 0 18. Brady Trenkle (So.) 40.84 9 19. Brandon Heath (Jr.) 40.83 0 20. Steve Sir (Fr.) 40.4 0 21. Terrell Gomez (Sr.) 40.2 2 22. John Sharper (So.) 40.0 0 23. Matt Mitchell (Jr.) 39.3 2 24. Malik Pope (Jr.)	5.	Jordan Schakel (Sr.)	46.1	21
8. James Rahon (So.) 43.4 1 9. Chase Tapley (Jr.) 43.3 1 10. Tony Ross (Jr.) 43.1 8 11. Michael Best (Jr.) 42.9 8 12. Adam Seiko (Sr.) 42.1 2 13. Al Faux (Jr.) 42.1 0 14. John Sharper (Sr.) 42.0 0 15. Matt Bradley (Sr.) 41.9 2 16. Jordan Schakel (So.) 41.5 1 17. Al Faux (Sr.) 41.0 0 18. Brady Trenkle (So.) 40.84 9 19. Brandon Heath (Jr.) 40.83 0 20. Steve Sir (Fr.) 40.4 0 21. Terrell Gomez (Sr.) 40.2 2 22. John Sharper (So.) 40.0 0 23. Matt Mitchell (Jr.) 39.3 2 24. Malik Pope (Jr.) 39.21 2 25. Kyle Spain (Sr.)	6.	Richie Williams (So.)	45.8	07
9. Chase Tapley (Jr.) 43.3 1 10. Tony Ross (Jr.) 43.1 8 11. Michael Best (Jr.) 42.9 8 12. Adam Seiko (Sr.) 42.1 2 13. Al Faux (Jr.) 42.1 2 14. John Sharper (Sr.) 42.0 0 15. Matt Bradley (Sr.) 41.9 2 16. Jordan Schakel (So.) 41.5 1 17. Al Faux (Sr.) 41.0 0 18. Brady Trenkle (So.) 40.84 9 19. Brandon Heath (Jr.) 40.83 0 20. Steve Sir (Fr.) 40.4 0 21. Terrell Gomez (Sr.) 40.2 2 22. John Sharper (So.) 40.0 0 23. Matt Mitchell (Jr.) 39.3 2 24. Malik Pope (Jr.) 39.21 2 25. Kyle Spain (Sr.) 39.18 0 26. Deandre Moore (Jr.)	7.	Jordan Schakel (Jr.)	43.6	20
10. Tony Ross (Jr.) 43.1 88 11. Michael Best (Jr.) 42.9 88 12. Adam Seiko (Sr.) 42.1 22 13. Al Faux (Jr.) 42.1 00 14. 15. 14. John Sharper (Sr.) 41.0 00 15. Mott Bradley (Sr.) 41.9 22 16. Jordan Schakel (So.) 41.5 17. Al Faux (Sr.) 41.0 00 18. Brady Trenkle (So.) 40.84 99 99 99 99 90 90 90 9	8.	James Rahon (So.)	43.4	11
10. Tony Ross (Jr.) 43.1 88 11. Michael Best (Jr.) 42.9 88 12. Adam Seiko (Sr.) 42.1 22 13. Al Faux (Jr.) 42.1 00 14. 15. 14. John Sharper (Sr.) 41.0 00 15. Mott Bradley (Sr.) 41.9 22 16. Jordan Schakel (So.) 41.5 17. Al Faux (Sr.) 41.0 00 18. Brady Trenkle (So.) 40.84 99 99 99 99 90 90 90 9	9.		43.3	12
11. Michael Best (Jr.) 42.9 8 12. Adom Seiko (Sr.) 42.1 2 13. Al Faux (Jr.) 42.1 0 14. John Sharper (Sr.) 42.0 0 15. Mott Bradley (Sr.) 41.9 2 16. Jordan Schakel (So.) 41.5 1 17. Al Faux (Sr.) 41.0 0 18. Brady Trenkle (So.) 40.84 9 19. Brandon Heath (Jr.) 40.83 0 20. Steve Sir (Fr.) 40.4 0 21. Terrell Gomez (Sr.) 40.2 2 22. John Sharper (So.) 40.0 0 23. Mott Mitchell (Jr.) 39.3 2 24. Malik Pope (Jr.) 39.21 1 25. Kyle Spain (Sr.) 39.18 0 26. Deandre Moore (Jr.) 39.0 0	10.		43.1	89
13. Al Faux (Jr.) 42.1 0 14. John Sharper (Sr.) 42.0 0 15. Mott Bradley (Sr.) 41.9 2 16. Jordan Schakel (So.) 41.5 1 17. Al Faux (Sr.) 41.0 0 18. Brady Trenkle (So.) 40.84 9 19. Brandon Heath (Jr.) 40.83 0 20. Steve Sir (Fr.) 40.4 0 21. Terrell Gomez (Sr.) 40.2 2 22. John Sharper (So.) 40.0 0 23. Matt Mitchell (Jr.) 39.3 3 24. Malik Pope (Jr.) 39.21 1 25. Kyle Spain (Sr.) 39.18 0 26. Deandre Moore (Jr.) 39.0 0		Michael Best (Jr.)	42.9	89
13. Al Faux (Jr.) 42.1 0 14. John Sharper (Sr.) 42.0 0 15. Mott Bradley (Sr.) 41.9 2 16. Jordan Schakel (So.) 41.5 1 17. Al Faux (Sr.) 41.0 0 18. Brady Trenkle (So.) 40.84 9 19. Brandon Heath (Jr.) 40.83 0 20. Steve Sir (Fr.) 40.4 0 21. Terrell Gomez (Sr.) 40.2 2 22. John Sharper (So.) 40.0 0 23. Matt Mitchell (Jr.) 39.3 3 24. Malik Pope (Jr.) 39.21 1 25. Kyle Spain (Sr.) 39.18 0 26. Deandre Moore (Jr.) 39.0 0	12.	Adam Seiko (Sr.)	42.1	22
14. John Sharper (Sr.) 42.0 0 15. Matt Bradley (Sr.) 41.9 2 16. Jordan Schakel (So.) 41.5 1 17. Al Faux (Sr.) 41.0 0 18. Brady Trenkle (So.) 40.84 0 19. Brandon Heath (Jr.) 40.83 0 20. Steve Sir (Fr.) 40.4 0 21. Terrell Gomez (Sr.) 40.2 2 22. John Sharper (So.) 40.0 0 23. Matt Mitchell (Jr.) 39.3 2 24. Malik Pope (Jr.) 39.21 2 25. Kyle Spain (Sr.) 39.18 0 26. Deandre Moore (Jr.) 39.0 0		Al Faux (Jr.)	42.1	01
15. Matt Bradley (Sr.) 41.9 2 16. Jordan Schakel (So.) 41.5 1 17. Al Faux (Sr.) 41.0 0 18. Brady Trenkle (So.) 40.84 9 19. Brandon Heath (Jr.) 40.83 0 20. Steve Sir (Fr.) 40.4 0 21. Terrell Gomez (Sr.) 40.2 2 22. John Sharper (So.) 40.0 0 23. Matt Mitchell (Jr.) 39.3 2 24. Malik Pope (Jr.) 39.21 25. Kyle Spain (Sr.) 39.18 0 26. Deandre Moore (Jr.) 39.0 0	14.	John Sharper (Sr.)	42.0	06
16. Jordan Schakel (So.) 41.5 1 17. Al Faux (Sr.) 41.0 0 18. Brady Trenkle (So.) 40.84 9 19. Brandon Heath (Jr.) 40.83 0 20. Steve Sir (Fr.) 40.4 0 21. Terrell Gomez (Sr.) 40.2 2 22. John Sharper (So.) 40.0 0 23. Mott Mitchell (Jr.) 39.3 2 24. Malik Pope (Jr.) 39.21 1 25. Kyle Spain (Sr.) 39.18 0 26. Deandre Moore (Jr.) 39.0 0	15.		41.9	22
18. Brady Trenkle (So.) 40.84 9 19. Brandon Heath (Jr.) 40.83 0 20. Steve Sir (Fr.) 40.4 0 21. Terrell Gomez (Sr.) 40.2 2 22. John Sharper (So.) 40.0 0 23. Matt Mitchell (Jr.) 39.3 2 24. Molik Pope (Jr.) 39.21 1 25. Kyle Spain (Sr.) 39.18 0 26. Deandre Moore (Jr.) 39.0 0	16.	Jordan Schakel (So.)	41.5	19
19. Brandon Heath (Jr.) 40.83 0 20. Steve Sir (Fr.) 40.4 0 21. Terrell Gomez (Sr.) 40.2 2 22. John Sharper (So.) 40.0 0 23. Matt Mitchell (Jr.) 39.3 3 24. Molik Pope (Jr.) 39.21 1 25. Kyle Spain (Sr.) 39.18 0 26. Deandre Moore (Jr.) 39.0 0	17.	Al Faux (Sr.)	41.0	02
19. Brandon Heath (Jr.) 40.83 0 20. Steve Sir (Fr.) 40.4 0 21. Terrell Gomez (Sr.) 40.2 2 22. John Sharper (So.) 40.0 0 23. Matt Mitchell (Jr.) 39.3 3 24. Molik Pope (Jr.) 39.21 1 25. Kyle Spain (Sr.) 39.18 0 26. Deandre Moore (Jr.) 39.0 0	18.	Brady Trenkle (So.)	40.84	97
21. Terrell Gomez (Sr.) 40.2 2 22. John Sharper (So.) 40.0 0 23. Mort Mitchell (Jr.) 39.3 2 24. Malik Pope (Jr.) 39.21 1 25. Kyle Spain (Sr.) 39.18 0 26. Deandre Moore (Jr.) 39.0 0	19.		40.83	06
22. John Sharper (So.) 40.0 0 23. Matt Mitchell (Jr.) 39.3 2 24. Malik Pope (Jr.) 39.21 1 25. Kyle Spain (Sr.) 39.18 0 26. Deandre Moore (Jr.) 39.0 0	20.	Steve Sir (Fr.)	40.4	03
23. Mott Mitchell (Jr.) 39.3 2 24. Molik Pope (Jr.) 39.21 1 25. Kyle Spain (Sr.) 39.18 0 26. Deandre Moore (Jr.) 39.0 0	21.	Terrell Gomez (Sr.)	40.2	21
24. Malik Pope (Jr.) 39.21 1 25. Kyle Spain (Sr.) 39.18 0 26. Deandre Moore (Jr.) 39.0 0	22.	John Sharper (So.)	40.0	04
25. Kyle Spain (Sr.) 39.18 0 26. Deandre Moore (Jr.) 39.0 0	23.	Matt Mitchell (Jr.)	39.3	20
25. Kyle Spain (Sr.) 39.18 0 26. Deandre Moore (Jr.) 39.0 0	24.	Malik Pope (Jr.)	39.21	17
26. Deandre Moore (Jr.) 39.0 0	25.		39.18	09
	26.		39.0	02
	27.	Devin Watson (Jr.)	38.9	18

Free Throws

rree inrows				
Rk	DI	Name (Class)	FT	Yı
1.	-	Bob Brady (Jr.)	213	5
2.	1.	Xavier Thames (Sr.)	196	1-
3.	2.	Marcus Slaughter (Jr.)	192	0
4.	3.	Michael Cage (Sr.)	186	8
	-	Bernie Finlay (Sr.)	186	6
6.	4.	Jamaal Franklin (Jr.)	180	1
_7.	-	Tony Pinkins (So.)	170	5
8.	5.	Michael Cage (Jr.)	165	8
	-	Tony Pinkins (Sr.)	165	5
10.	6.	Jamaal Franklin (So.)	160	1:
	-	Tony Pinkins (Jr.)	150	5
12.	-	Bob Brady (Sr.)	145	5
13.	7.	Chad Nelson (Sr.)	142	9
_14.	8.	Marcus Slaughter (So.)	141	0
15.	9.	Anthony Watson (Sr.)	138	8
16.	10.	Winston Shepard (Sr.)	137	1
		Kyle Spain (Sr.)	137	0
		Leonard Allen (Sr.)	137	8
19.	13.	Brandon Heath (So.)	132	0
20.	14.	John Martens (Sr.)	130	8

22.	16.	Jason Richey (Jr.)	122	97
		Chad Nelson (So.)	122	95
24.	18.	Malachi Flynn (Jr.)	120	20
		Tony Bland (Jr.)	120	02
		Devin Watson (Sr.)	118	19
		H in D. H. ICA	00	00

Free Throw Attempts

riee ii	now Amempis		
DI	Name (Class)	FTA	Yr.
1.	Marcus Slaughter (Jr.)	252	06
2.	Michael Cage (Sr.)	251	84
3.	Xavier Thames (Sr.)	235	14
4.	Shawn Jamison (Jr.)	232	90
5.	Jamaal Franklin (Jr.)	229	13
6.	Michael Cage (Jr.)	221	83
7.	Leonard Allen (Sr.)	204	85
8.	Winston Shepard (So.)	202	14
	Marcus Slaughter (So.)	202	05
10.	Jamaal Franklin (So.)	200	12
11.	Winston Shepard (Sr.)	194	16
12.	John Martens (Sr.)	183	86
13.	Anthony Watson (Sr.)	182	86
14.	Mitch McMullen (Jr.)	181	88
15.	Mitch McMullen (Sr.)	175	89
16.	Lorrenzo Wade (Jr.)	173	08
17.	Myron Epps (So.)	172	00
18.	Tony Bland (Sr.)	171	03
19.	Tony Bland (Jr.)	169	04
20.	Malcolm Thomas (Jr.)	167	10
	Randy Holcomb (Sr.)	167	02
22.	Chad Nelson (Sr.)	166	97
23.	Kyle Spain (Sr.)	164	09
24.	Mike Mackell (Sr.)	164	03
25.	Malcolm Thomas (Sr.)	162	11
	Matt Bradley (Sr.)	119	22

Free Throw Percentage

			min. 3 FTA per game	
Rk	DI	Name (Class)	Pct.	Yr.
1.	1.	Kim Goetz (Sr.)	90.2	79
2.	2.	Matt Mitchell (Jr.)	87.3	20
3.	3.	Jason Richey (Sr.)	85.7	98
4.	4.	Malachi Flynn (Jr.)	85.7	20
5.	5.	Chad Nelson (Sr.)	85.5	97
6.	6.	Gary Schneider (Sr.)	85.2	71
7.	7.	Brandon Heath (Jr.)	84.9	06
8.	8.	Steve Malovic (Sr.)	83.7	79
9.	9.	Kyle Spain (Sr.)	83.5	09
10.	10.	Xavier Thames (Sr.)	83.4	14
11.	-	Mike Spilger (Sr.)	83.3	70
		Bob Brady (Sr.)	83.3	54
13.	11.	Mohamed Abukar (Sr.)	82.9	07
14.	12.	Xavier Thames (So.)	82.8	12
15.	-	Bernie Finlay (So.)	82.6	59
16.	13.	Brandon Heath (So.)	82.0	05
17.	14.	Courtie Miller (Jr.)	81.7	93
18.	15.	Mark Delsman (Sr.)	81.3	77
19.	16.	Courtie Miller (Sr.)	81.1	94
		Steve Malovic (Jr.)	81.1	78
21.	18.	Matt Mitchell (Sr.)	80.9	21
22.	19.	Jamaal Franklin (So.)	80.0	12
		Kyle Spain (Jr.)	80.0	08
24.	21.	Chad Nelson (Jr.)	79.8	96
25.	22.	Tony Gwynn (Jr.)	79.0	80
		-		
		Matt Bradley (Sr.)	78.2	22

Blocks

in	existence	since	1978-79	season

Rk	Name (Class)	Blks.	Yr.
1.	Skylar Spencer (Jr.)	91	15
2.	Skylar Spencer (So.)	89	14
3.	Leonard Allen (Sr.)	82	85
4.	Malcolm Thomas (Sr.)	75	11
5.	Skylar Spencer (Sr.)	72	16
6.	Nathan Mensah (Sr.)	57	22
7.	Valentine Izundu (Sr.)	53	17

Individual Season Records

8.	Malcolm Thomas (Jr.)	52	10
9.	Skylar Spencer (Fr.)	51	13
10.	Michael Cage (Sr.)	47	84
11.	Marty Dow (Sr.)	46	91
	Leonard Allen (Jr.)	46	84
13.	Leonard Allen (Fr.)	45	82
14	Eddy Gordon (Fr.)	43	ደበ

Steals

	in existence since 1978-79 season		
Rk	Name (Class)	Stls.	Yr.
1.	Richie Williams (Sr.)	77	09
2.	Anthony Watson (Jr.)	74	85
3.	Richie Williams (So.)	69	07
4.	Matt Watts (Sr.)	65	99
	Michael Best (Sr.)	65	90
6.	Brandon Heath (Sr.)	64	07
7.	Brandon Heath (So.)	63	05
	Raymond King (Fr.)	63	96
	Creon Dorsey (Jr.)	63	85
10.	Lorrenzo Wade (So.)	62	07

Minutes Played

MILLO	ies i luyeu		
	=	since 1978-79 season	
Rk	Name (Class)	Min.	Yr.
_1	D.J. Gay (Sr.)	1,302	11
2.	Brandon Heath (Sr.)	1,217	07
3.	JJ O'Brien (Sr.)	1,183	15
4.	D.J. Gay (Jr.)	1,175	10
5.	Kawhi Leonard (So.)	1,172	- 11
6.	Brandon Heath (Jr.)	1,164	06
7.	Chase Tapley (Jr.)	1,157	12
8.	Devin Watson (Sr.)	1,155	19
9.	Tony Bland (Jr.)	1,140	02
10.	Malcolm Thomas (Sr.)	1,126	11
11.	Xavier Thames (Sr.)	1,126	14
12.	Richie Williams (So.)	1,123	07
13.	Jamaal Franklin (Jr.)	1,091	13
14.	Richie Williams (Sr.)	1,090	09
15.	Michael Cage (Sr.)	1,085	84
16.	Trey Kell (So.)	1,084	16
17.	Shawn Jamison (Jr.)	1,082	90
18.	Michael Cage (So.)	1,076	82
19.	Malachi Flynn (Jr.)	1,072	20
20.	Michael Cage (Jr.)	1,070	83
21.	Winston Shepard (Sr.)	1,067	16
	Randy Holcomb (Sr.)	1,067	02
23.	Kawhi Leonard (Fr.)	1,064	10
24.	Malcolm Thomas (Jr.)	1,063	10
25.	Mohamed Abukar (Sr.)	1,061	07
	Matt Pradlov (Cr.)	851	22

Efficiency Points

		since 1978-79 season	978-79 season		
Rk	Name (Class)	Pts.	Yr.		
_1.	Michael Cage (Sr.)	820	84		
2.	Kawhi Leonard (So.)	725	11		
3.	Michael Cage (Jr.)	717	83		
4.	Jamaal Franklin (Jr.)	659	13		
5.	Marcus Slaughter (Jr.)	643	06		
6.	Aerick Sanders (Sr.)	634	04		
7.	Malcolm Thomas (Sr.)	628	11		
8.	Steve Malovic (Sr.)	620	79		
9.	Malachi Flynn (Sr.)	619	20		
10.	Kawhi Leonard (Fr.)	597	10		
11.	Jalen McDaniels (So.)	589	19		
	Marty Dow (Sr.)	589	91		
13.	Randy Holcomb (Sr.)	584	02		
14.	Leonard Allen (Sr.)	584	85		
15.	Xavier Thames (Sr.)	558	14		
16.	Jamaal Franklin (So.)	545	12		
17.	Michael Cage (Fr.)	537	81		
18.	Anthony Watson (Sr.)	527	86		
19.	Malcolm Thomas (Jr.)	525	10		
20.	Jalen McDaniels (Fr.)	519	18		
21.	Chase Tapley (Jr.)	517	12		
22.	Leon Carter (Sr.)	504	96		

23.	Brandon Heath (Sr.)	503	07
24.	Rodney Hawkins (Sr.)	503	98
25.	Marcus Slaughter (So.)	492	05
	Matt Bradley (Sr.)	433	22
	Nathan Mensah (Sr.)	337	22

Efficiency Average

		since 1978-79 season	
Rk	Name (Class)	EPG	Yr.
1.	Michael Cage (Sr.)	29.29	84
2.	Michael Cage (Jr.)	25.61	83
3.	Steve Malovic (Sr.)	22.96	79
4.	Marcus Slaughter (Jr.)	21.43	06
5	Aerick Sanders (Sr.)	21.13	04
6.	Marty Dow (Sr.)	20.31	91
7	Kawhi Leonard (So.)	20.14	11
8.	Jamaal Franklin (Jr.)	19.97	13
9.	Michael Cage (Fr.)	19.89	81
10.	Malachi Flynn (Jr.)	19.34	20
11.	Leonard Allen (Sr.)	18.84	85
12.	Anthony Watson (Sr.)	18.82	86
13.	Kim Goetz (Sr.)	18.23	79
14.	Marcus Slaughter (So.)	18.22	05
15.	Randy Holcomb (Sr.)	17.70	02
16.	Kawhi Leonard (Fr.)	17.55	10
_17	Leon Carter (Sr.)	17.38	96
18.	Rodney Hawkins (Sr.)	17.34	88
19.	Jalen McDaniels (So.)	17.32	19
20.	Jamaal Franklin (So.)	17.03	12
21.	Malcolm Thomas (Sr.)	16.97	11
22.	Eddy Gordon (Fr.)	16.78	80
23.	Matt Bradley (Sr.)	16.04	22
24.	Joe McNaull (So.)	15.93	92
25.	Michael Cage (So.)	15.86	82
26.	Jalen McDaniels (Fr.)	15.73	18
	-		
	Nathan Mensah (Sr.)	12.48	22

Pts.-Rebs.-Assists (PRA)

	since 1972-73 season				
Rk	Name (Class)	PRA	Yr.		
1.	Michael Cage (Sr.)	1,050	84		
2.	Kawhi Leonard (So.)	1,028	11		
3.	Jamaal Franklin (Jr.)	981	13		
4.	Michael Cage (Jr.)	932	83		
5.	Randy Holcomb (Sr.)	911	02		
6.	Jalen McDaniels (So.)	894	19		
7.	Brandon Heath (Sr.)	884	07		
8.	Marcus Slaughter (Jr.)	879	06		
9.	Malachi Flynn (Jr.)	870	20		
10.	Anthony Watson (Sr.)	868	86		
_11.	Jamaal Franklin (So.)	856	12		
12.	Xavier Thames (Sr.)	853	14		
13.	Kawhi Leonard (Fr.)	834	10		
14.	Brandon Heath (Jr.)	832	06		
	Steve Copp (Sr.)	832	76		
16.	Aerick Sanders (Sr.)	808	04		
17.	Malcolm Thomas (Sr.)	807	11		
18.	Steve Malovic (Sr.)	793	79		
19.	Devin Watson (Sr.)	791	19		
20.	Marty Dow (Sr.)	786	91		
21.	Will Connelly (Jr.)	771	76		
22.	Winston Shepard (Sr.)	768	16		
23.	Tony Bland (Jr.)	762	02		
24.	Chase Tapley (Jr.)	760	12		
25.	Shawn Jamison (Jr.)	759	90		
	Matt Bradley (Sr.)	688	22		
	Nathan Mensah (Sr.)	409	22		

PRA Average

	since 19/2-/3 season				
Rk	Name (Class)	PRA/G	Yr.		
_1.	Michael Cage (Sr.)	37.50	84		
2.	Michael Cage (Jr.)	33.29	83		
3.	Anthony Watson (Sr.)	31.00	86		
4.	Jamaal Franklin (Jr.)	29.73	13		
5.	Steve Malovic (Sr.)	29.37	79		

6.	Marcus Slaughter (Jr.)	29.30	06
7.	Steve Copp (Sr.)	28.69	76
8.	Chris McMurray (Jr.)	28.64	72
9.	Kawhi Leonard (So.)	28.56	11
10.	Marcus Slaughter (So.)	28.04	05
11.	Randy Holcomb (Sr.)	27.61	02
12.	Will Connelly (So.)	27.52	75
13.	Malachi Flynn (Jr.)	27.19	20
14.	Marty Dow (Sr.)	27.10	91
15.	Aerick Sanders (Sr.)	26.93	04
16.	Brandon Heath (Sr.)	26.78	07
17.	Kim Goetz (Sr.)	26.77	79
18.	Jamaal Franklin (So.)	26.75	12
19.	Will Connelly (Jr.)	26.59	76
20.	Jalen McDaniels	26.29	19
21.	Carlus Groves (Sr.)	25.95	94
22.	Brandon Heath (So.)	25.52	05
23.	Jason Richey (Jr.)	25.48	97
24.	Brandon Heath (Jr.)	25.21	06
25.	Steve Copp (Jr.)	25.11	75
	Matt Bradley (Sr.)	25.48	22
	Nathan Mensah (Sr.)	15.15	22

	es		
DI_	Name (Class)	Wins	Yr.
1.	Brian Carlwell (Sr.)	34	- 11
	D.J. Gay (Sr.)	34	11
	James Rahon (So.)	34	11
	Malcolm Thomas (Sr.)	34	- 11
5.	Kawhi Leonard (So.)	33	11
	Billy White (Sr.)	33	11
7.	Matt Shrigley (Fr.)	31	14
	Skylar Spencer (So.)	31	14
	Xavier Thames (Sr.)	31	14
	Chase Tapley (So.)	31	11
11.	Josh Davis (Sr.)	30	14
	JJ O'Brien (So.)	30	14
	Winston Shepard (So.)	30	14
	KJ Feagin (Sr.)	30	20
	Malachi Flynn (Jr.)	30	20
	Matt Mitchell (Jr.)	30	20
	Jordan Schakel (Jr.)	30	20
	Yanni Wetzell (Sr.)	30	20
19.	Dwayne Polee II (Jr.)	29	14
	Ageel Quinn (Jr.)	29	14
21.	Dakarai Allen (Jr.)	28	16
	Angelo Chol (Sr.)	28	16
	Zylan Cheatham (Fr.)	28	16
	Trey Kell (So.)	28	16
	Malik Pope (So.)	28	16
	Skylar Spencer (Sr.)	28	16
	Tim Shelton (Jr.)	28	11
	Jeremy Hemsley (Fr.)	27	16
	Winston Shepard (Sr.)	27	16
	JJ O'Brien (Sr.)	27	16
	Winston Shepard (Jr.)	27	16
	Skylar Spencer (Jr.)	27	16

Individual Career Records

Po	ints				
Rk	DI	Name	Years	GP	Points
_1.	1.	Brandon Heath	04-05-06-07	125	2,189
2.	2.	Michael Cage	81-82-83-84	112	1,846
3.	3.	Anthony Watson	83-84-85-86	110	1,735
4.	4.	Chase Tapley	10-11-12-13	134	1,526
5.	-	Tony Pinkins	55-56-57	82	1,475
6.	5.	Matt Mitchell	18-19-20-21	124	1,471
7.	6.	Trey Kell	15-16-17-18	134	1,403
8.	7.	Winston Shepard	13-14-15-16	139	1,401
9.	8.	Jeremy Hemsley	16-17-18-19	134	1,392
10.	-	Bob Brady	52-53-54	74	1,389
11.	9.	Steve Copp	73-74-75-76	93	1,307
12.	10.	Billy White	08-09-10-11	134	1,294
13.	-	Al Śkalecky	66-67-68	82	1,271
14.	11.	Tony Ross	87-88-89	85	1,259
15.	12.	Xavier Thames	12-13-14	97	1,232
16.	13.	Kyle Spain	06-07-08-09	115	1,230
17.	14.	Chad Nelson	94-95-96-97	112	1,225
18.	15.	Marcus Slaughter	04-05-06	87	1,211
19.	16.	Lorrenzo Wade	07-08-09	92	1,200
20.	17.	Will Connelly	75-76-77	82	1,188
	-	Von Jacobsen	69-70-71	78	1,188
22.	18.	Jamaal Franklin	11-12-13	87	1,181
23.	19.	D.J. Gay	08-09-10-11	140	1,178
24.	20.	Malik Pope	15-16-17-18	125	1,111
25.	-	Bernie Finlay	58-59-60	73	1,110
26.	21.	Myron Epps	99-00-01-02	113	1,090
27.	22.	Eddie Morris	80-81-82-83	105	1,089
28.	-	Danny Newport	54-55-56	76	1,048
29.	-	Milton Phelps	39-40-41	97	1,043
30.	23.	Jordan Schakel	18-19-20-21	121	1,034
	-	Dave Miller	66-67-68	82	1,034
32.	24.	Leonard Allen	82-83-84-85	116	1,019
33.	25.	Tony Bland	02-03	63	1,012
34.	26.	Kim Goetz	78-79	54	1,005
35.	27.	Randy Holcomb	01-02	61	1,002
36.	28.	Kawhi Leonard	10-11	70	990

Scoring Average min. 600 poin					00 points
Rk	DI '	Name	Years	GP	PPG
1.	-	Bob Brady	52-53-54	74	18.8
2.	1.	Kim Goetz	78-79	54	18.6
3.	-	Tony Pinkins	55-56-57	83	18.1
4.	2.	Brandon Heath	04-05-06-07	125	17.51
5.	3.	Jason Richey	97-98	52	17.46
6.	4.	Michael Cage	81-82-83-84	112	16.5
7.	5.	Randy Holcomb	01-02	61	16.4
8.	6.	Tony Bland	02-03	63	16.1
9.	7.	Anthony Watson	83-84-85-86	110	15.8
10.	-	Al Skalecky	66-67-68	82	15.5
11.	-	Von Jacobsen	69-70-71	77	15.4
12.	8.	Chris McMurray	72-73	42	15.238
13.	9.	Steve Malovic	78-79	55	15.236
14.	-	Bernie Finlay	58-59-60	73	15.205
15.	10.	Mohamed Abukar	06-07	54	15.167
16.	-	Dick Maureau	61-62	49	15.1
17.	11.	Marty Dow	90-91	52	14.9
18.	12.	Jimmy Harris	71-72	54	14.814
19.	13.	Tony Ross	87-88-89	85	14.812
20.	14.	Zack Jones	81-82	54	14.7
21.	15.	Will Connelly	75-76-77	82	14.5
22.	-	Bob Lundgren	67-68	45	14.3
23.	16.	Devin Watson	18-19	67	14.18
24.	17.	Kawhi Leonard	10-11	70	14.14
25.	18.	Steve Copp	73-74-75-76	93	14.054

19-20-21-22 102 706

Nathan Mensah

Rebounds

Rk	DI	Name	Years	GP	Rebs.
1.	1.	Michael Cage	81-82-83-84	112	1,317
2.	-	Al Skalecky	66-67-68	82	1,090
3.	2.	Marcus Slaughter	04-05-06	87	775
4.	-	Larry Meek	63-64-65	75	764
5.	3.	Steve Copp	73-74-75-76	93	737
6.	4.	Leonard Allen	82-83-84-85	116	724
7.	5.	Kawhi Leonard	10-11	70	716
8.	6.	Joel Kramer	74-76-77-79	99	711

_ 9.	7.	Winston Shepard	13-14-15-16	139	708
10.	8.	Aerick Sanders	01-02-03-04	109	686
11.	9.	Skylar Spencer	13-14-15-16	144	652
12.	-	Noel Mickelsen	54-55-56	79	642
13.	10.	Will Connelly	75-76-77	82	641
14.	11.	Nathan Mensah	19-20-21-22	102	639
15.	12.	Malik Pope	15-16-17-18	125	636
16.	13.	Eddy Gordon	80-81-82-83	107	631
17.	14.	Billy White	08-09-10-11	134	614
18.	15.	Jamaal Franklin	11-12-13	87	605
19.	-	Tony Pinkins	55-56-57	82	604
20.	16.	Kyle Spain	06-07-08-09	115	596
21.	17.	Joe McNaull	91-92-93	86	572
22.	18.	Matt Mitchell	18-19-20-21	124	564
23.	19.	Malcolm Thomas	10-11	71	561
24.	20.	Jalen McDaniels	18-19	67	529
25.	21.	Marcelo Correa	97-98-99-00-01	112	522

Rebound Average

VA	DUU	iliu Averuge			
Rk	DI	Name	Years	GP	RPG
1.	-	Al Skalecky	66-67-68	82	13.3
2.	1.	Michael Cage	81-82-83-84	112	11.8
3.	2.	Kawhi Leonard	10-11	70	10.2
4.	3.	Marcus Slaughter	04-05-06	87	8.9
5.	4.	Steve Malovic	78-79	55	8.8
6.	5.	Marty Dow	90-91	52	7.98
7.	6.	Steve Copp	73-74-75-76	93	7.9247
8.	7.	Larry Jones	72-73	53	7.9245
9.	8.	Malcolm Thomas	10-11	71	7.90
10.	9.	Jalen McDaniels	18-19	67	7.896
11.	10.	Randy Holcomb	01-02	61	7.89
12.	11.	Will Connelly	75-76-77	82	7.82
13.	12.	Joel Kramer	74-76-77-78	99	7.2
14.	13.	Mitch McMullen	88-89	58	7.03
15.	14.	Jamaal Franklin	11-12-13	87	6.95
16.	15.	Leon Carter	95-96	57	6.93
17.	16.	John Anderson	73-74	52	6.8
18.	17.	Joe McNaull	91-92-93	86	6.7
19.	18.	Aerick Sanders	01-02-03-04	109	6.294
20.	19.	Roy Kruiswyk	97-98	55	6.290

Nathan Mensah 19-20-21-22 102 6.265

Assis	its	si	nce 1972-	73 season
Rk	Name	Years	GP	Assists
1.	Tony Gwynn	78-79-80-81	107	590
2.	Richie Williams	06-07-08-09	127	479
3.	Chad Nelson	94-95-96-97	112	412
4.	Brandon Heath	04-05-06-07	125	394
5.	Mark Delsman	74-75-76-77	109	376
6.	Anthony Watson	83-84-85-86	110	356
7.	Keith Smith	82-83	53	349
8.	D.J. Gay	08-09-10-11	140	344
9.	Deandre Moore	01-02-03	88	339
10.	Trey Kell	15-16-17-18	134	320
11.	Xavier Thames	12-13-14	97	316
12.	Winston Shepard	13-14-15-16	139	315
13.	Dean Decker	77-78	56	307
14.	Chase Tapley	10-11-12-13	134	303
15.	Jeremy Hemsley	16-17-18-19	134	286
16.	Ray Leary	74-75-76	76	279
17.	Lorrenzo Wade	07-08-09	92	275
18.	Mike Dodd	76-77-78-79	91	271
19.	Devin Watson	18-19	67	266
20.	Creon Dorsey	85-86	59	263
	D		•	
	Trey Pulliam	20-21-22	86	247

Assist Average

	min. 50 games: since 1972-73 season			
Rk	Name	Years	GP	APG
_1.	Keith Smith	82-83	53	6.6
2.	Tony Gwynn	78-79-80-81	107	5.51
3.	Dean Decker	77-78	56	5.48
4.	Creon Dorsey	85-86	59	4.5
5.	Michael Best	89-90	56	4.3
6.	Devin Watson	18-19	67	3.97
_7.	Deandre Moore	01-02-03	88	3.85
8.	Richie Williams	06-07-08-09	127	3.77

9.	Jeff Konek	85	57	3.702
10	Chad Nelson	94-95-96-97	112	3 679

Field Goals

Rk	DI	Name	Years	GP	FG
1.	1.	Brandon Heath	04-05-06-07	125	749
2.	2.	Anthony Watson	83-84-85-86	110	702
3.	3.	Michael Cage	81-82-83-84	112	679
4.	4.	Chase Tapley	10-11-12-13	134	573
5.	5.	Billy White	08-09-10-11	134	529
6.	6.	Steve Copp	73-74-75-76	93	507
7.	-	Tony Pinkins	55-56-57	82	495
8.	7.	Jeremy Hemsley	16-17-18-19	134	483
		Eddie Morris	80-81-82-83	105	483
10.	-	Al Skalecky	66-67-68	82	481
11.	9.	Will Connelly	75-76-77	82	477
12.	10.	Matt Mitchell	18-19-20-21	124	472
13.	11.	Winston Shepard	13-14-15-16	139	466
14.	12.	Trey Kell	15-16-17-18	134	461
	-	Bob Brady	52-53-54	74	461
15.	13.	Von Jacobsen	69-70-71	78	457
16.	14.	Lorrenzo Wade	07-08-09	92	448
17.	15.	Kim Goetz	78-79	54	435
18.	16.	Malik Pope	15-16-17-18	125	421
19.	17.	Tony Ross	87-88-89	85	413
20.	18.	Myron Epps	99-00-01-02	113	407
		Nathan Mensah	19-20-21-22	102	277

Field Goal Attempts

riela Goal Affellipis					
Rk	Name "	Years	GP	FGA	
1.	Brandon Heath	04-05-06-07	125	1,815	
2.	Anthony Watson	83-84-85-86	110	1,576	
3.	Chase Tapley	10-11-12-13	134	1,247	
4.	Michael Cage	81-82-83-84	112	1,238	
5.	Trey Kell	15-16-17-18	134	1,212	
6.	Winston Shepard	13-14-15-16	139	1,164	
7.	Jeremy Hemsley	16-17-18-19	134	1,135	
8.	Steve Copp	73-74-75-76	93	1,126	
9.	Eddie Morris	80-81-82-83	105	1,098	
10.	Matt Mitchell	18-19-20-21	124	1,075	
11.	D.J. Gay	08-09-10-11	140	1,046	
12.	Will Connelly	75-76-77	82	1,020	
13.	Lorrenzo Wade	07-08-09	92	977	
14.	Xavier Thames	12-13-14	97	949	
15.	Tony Ross	87-88-89	85	933	
16.	Kyle Spain	06-07-08-09	115	912	
17.	Malik Pope	15-16-17-18	125	910	
18.	Billy White	08-09-10-11	134	881	
19.	Jamaal Franklin	11-12-13	87	857	
20.	Kim Goetz	78-79	54	852	
	Nathan Mensah	19-20-21-22	102	511	

Fie	ld	Goal Percen	tage min	. 500 caree	er attempts
Rk	DI		Years		FG%
1.	1.	Billy White	08-09-10-11	529/881	60.0
2.	2.	Leonard Allen	82-83-84-85	396/692	57.2
3.	3.	Mitch McMullen	88-89	296/527	56.2
4.	4.	Marty Dow	90-91	309/557	55.5
5.	5.	Steve Malovic	78-79	337/609	55.3
6.	_	Danny Newport	54-55-56	379/686	55.2
7.	6.	Michael Cage	81-82-83-84	679/1,238	54.8
8.	7.	Nathan Mensah	19-20-21-22	277/511	54.2
9.	8.	Aerick Sanders	01-02-03-04	334/619	54.0
10.	9.	Malcolm Thomas	10-11	298/553	53.9
11.	10.	Mike Mackell	02-03	291/543	53.6
12.	11.	Joe McNaull	91-92-93	333/627	53.1
13.	12.	Joel Kramer	74-76-77-78	406/779	52.1
14.	13.	Mike Dodd	76-77-78-79	392/758	51.7
15.	14.	Kim Goetz	78-79	435/852	51.1
16.	15.	Myron Epps	99-00-01-02	407/803	50.7
17.	16.	Jalen McDaniels	18-19	338/670	50.4
18.	17.	Marcelo Correa	97-98-99-00-01	273/546	50.0
19.	18.	Jimmy Wilkins	71-72	253/517	48.9
20.	19.	Zach Jones	81-82	323/668	48.4
21.	20.	JJ O'Brien	13-14-15	361/751	48.1
22.	21.	Mohamed Abukar	06-07	303/634	47.8

52-53-54

13-14-15-16

485

428

415

410

388

372

361

352 349

336 331 331

309 302 293

290

274

273 245 240

234 233 227

151

74

139

112

Individual Career Records

3FG		in existence since '86		
Rk	Name	Years	GP	3FG
1.	Brandon Heath	04-05-06-07	125	281
2.	Tony Ross	87-88-89	85	270
3.	Jordan Schakel	18-19-20-21	121	225
4.	Chase Tapley	10-11-12-13	134	223
5.	D.J. Gay	08-09-10-11	140	219
6.	Matt Mitchell	18-19-20-21	124	166
7.	John Sharper	03-04-05-06	119	166
8.	Jeremy Hemsley	16-17-18-19	134	153
9.	Trey Kell	15-16-17-18	134	150
10.	Devin Watson	18-19	67	138
	Matt Shrigley	14-15-16-17	113	138
12.	Jason Richey	97-98	52	136
13.	Kyle Spain	06-07-08-09	115	130
14.	James Rahon	11-12-13	100	129
15.	Chad Nelson	94-95-96-97	112	122
16.	Xavier Thames	12-13-14	97	114
17.	Richie Williams	06-07-08-09	127	112
18.	Michael Best	89-90	56	107
19.	Al Faux	01-02	57	106
20.	Jamaal Franklin	11-12-13	87	100
	Adam Seiko	19-20-21-22	112	93

70			Chad Nelson	94-95-96-97	112
7 <u>0</u> 25	6.	4.	Brandon Heath	04-05-06-07	125
<u>23</u>	7.	5.	Marcus Slaughter	04-05-06	87
<u> </u>	8.	6.	Xavier Thames	12-13-14	97
19	9.	7.	Matt Mitchell	18-19-20-21	124
66	10.	-	Bernie Finlay	58-59-60	73
66	11.	8.	Jamaal Franklin	11-12-13	87
53	12.	9.	Kyle Spain	06-07-08-09	115
<u>50</u> 38	13.	10.	Trey Kell	15-16-17-18	134
<u> პშ</u> ეი			Anthony Watson	83-84-85-86	110
38	15.	-	Al Skalecky	66-67-68	82
36 20	16.	12.	Courtie Miller	90-91-92-93-94	101
30	17.	13.	Steve Copp	73-74-75-76	93
<u>29</u>	18.	-	Danny Newport	54-55-56	76
<u> </u>	19.	14.	Myron Epps	99-00-01-02	113
<u>22</u> 14 12	20.	15.	Jeremy Hemsley	16-17-18-19	134
<u>12</u> 07	21.	16.	Tony Gwynn	78-79-80-81	107
	22.	17.	Lorrenzo Wade	07-08-09	92
<u>06</u>	23.	18.	Will Connelly	75-76-77	82
<u>00</u>	24.	19.	Tony Bland	02-03	63
ດວ	25.	20.	Leonard Allen	82-83-84-85	116
<u>93</u>					

Bob Brady

Winston Shepard

2.	Leonard Allen	82-83-84-85	116	214
3.	Nathan Mensah	19-20-21-22	102	157
4.	Malcolm Thomas	10-11	71	127
5.	Michael Cage	81-82-83-84	112	118
6.	Joe McNaull	91-92-93	86	114
7.	Malik Pope	15-16-17-18	125	113
8.	Aerick Sanders	01-02-03-04	109	105
9.	Billy White	08-09-10-11	134	102
10.	Marcelo Correa	97-98-99-00-01	112	100
11.	Marcus Slaughter	04-05-06	87	78
12.	Lorrenzo Wade	07-08-09	92	72
13.	Eddy Gordon	80-81-82-83	107	71
14.	Marty Dow	90-91	52	68
	Rodney Hawkins	86-87-88	70	68
16.	Dakarai Allen	14-15-16-17	133	66
17.	Leon Carter	95-96	57	58
18.	Marc Carter	94-95	56	55
19.	Chase Tapley	10-11-12-13	134	54
20.	Valentine Izundu	17	30	53

Rk	Name	Years	GP	3FGA
1.	Brandon Heath	04-05-06-07	125	798
2.	D.J. Gay	08-09-10-11	140	607
3.	Tony Ross	87-88-89	85	589
4.	Chase Tapley	10-11-12-13	134	565
5.	Jordan Schakel	18-19-20-21	121	527
6.	Trey Kell	15-16-17-18	134	485
7.	Matt Mitchell	18-19-20-21	124	469
8.	Jeremy Hemsley	16-17-18-19	134	443
9.	Matt Shrigley	14-15-16-17	113	420
10.	John Sharper	03-04-05-06	119	412
11.	Jason Richey	97-98	52	381
12.	James Rahon	11-12-13	100	368
13.	Devin Watson	18-19	67	359
14.	Chad Nelson	94-95-96-97	112	337

06-07-08-09

11-12-13

12-13-14

99-00-01

19-20-21-22

89-90

06-07-08-09

Kyle Spain

Jamaal Franklin

Xavier Thames

Richie Williams

David Abramowitz

Michael Best

Adam Seiko

in existence since '86-87

115

87

97

127

332

328

320

303 292

284

245

3FGA

16.

17.

18. 19.

ree T	hrow Atter	npts		
DI	Name	" Years	GP	FTA
1.	Michael Cage	81-82-83-84	112	667
2.	Winston Shepard	13-14-15-16	139	653
3.	Marcus Slaughter	04-05-06	87	530
4.	Brandon Heath	04-05-06-07	125	524
5.	Chad Nelson	94-95-96-97	112	519
6.	Trey Kell	15-16-17-18	134	468
7.	Myron Epps	99-00-01-02	113	466
8.	Matt Mitchell	18-19-20-21	124	449
9.	Jamaal Franklin	11-12-12	87	446
	Anthony Watson	83-84-85-86	110	446
11.	Xavier Thames	12-13-14	97	443
12.	Steve Copp	73-74-75-76	93	439
13.	Kyle Spain	06-07-08-09	115	434
14.	Jeremy Hemsley	16-17-18-19	134	406
15.	Courtie Miller	90-91-92-93-94	101	398
16.	Will Connelly	75-76-77	82	376
17.	Leonard Allen	82-83-84-85	116	369
18.	Mitch McMullen	88-89	58	356
19.	Lorrenzo Wade	07-08-09	92	341
20.	Tony Bland	02-03	63	340
	,			
	Nathan Mancah	10 20 21 22	102	244

19-20-21-22

Steals		sir	ice 1978-7	79 season
Rk	Name	Years	GP	Steals
1.	Richie Williams	06-07-08-09	127	246
2.	Brandon Heath	04-05-06	125	217
3.	Anthony Watson	83-84-85-86	110	192
4.	Chase Tapley	10-11-12-13	134	187
5.	Chad Nelson	94-95-96-97	112	175
6.	Billy White	08-09-10-11	134	149
7.	Tony Gwynn	78-79-80-81	107	141
8.	Kyle Spain	06-07-08-09	115	137
9.	Eddie Morris	80-81-82-83	105	131
10.	Matt Mitchell	18-19-20-21	124	129
11.	Trey Kell	15-16-17-18	134	126
	D.J. Gay	08-09-10-11	140	126
	Matt Watts	98-99	53	126
	Michael Best	89-90	56	126
	Michael Cage	81-82-83-84	112	126
16.	Lorrenzo Wade	07-08-09	92	125
17.	Dakarai Allen	14-15-16-17	133	121
18.	Xavier Thames	12-13-14	97	120
19.	Deandre Moore	01-02-03	88	114
20.	Eddy Gordon	80-81-82-83	107	111
	•			
	Lamont Dutler	21 22	50	44

3FG	Percentage	min. 40 career	hree-point	field goals
Rk	Name	Years 3	FG/3FGA	3FG%
1.	Tony Ross	87-88-89	270/589	45.84
2.	Jordan Schakel	18-19-20-21	225/527	42.69
3.	Matt Bradley	22	52/124	41.94
4.	Al Faux	01-02	106/256	41.41
5.	John Sharper	03-04-05-06	166/412	40.29
6.	Terrell Gomez	21	51/127	40.15
7.	Steve Sir	03-04	47/118	39.83
8.	Chase Tapley	10-11-12-13	223/565	39.47
9.	Kyle Spain	06-07-08-09	130/332	39.16
10.	Devin Watson	18-19	138/359	38.44
11.	KJ Feagin	20	58/151	38.41
12.	Malik Pope	15-16-17-18	92/241	38.17
13.	Adam Seiko	19-20-21-22	93/245	37.96
14.	Malachi Flynn	20	76/204	37.25
15.	Richie Williams	06-07-08-09	112/303	36.96
16.	Michael Best	89-90	107/292	36.64
17.	Tony Clark	92-93	52/142	36.62
18.	Chad Nelson	94-95-96-97	122/337	36.20
19.	D.J. Gay	08-09-10-11	219/607	36.08
20.	Ageel Quinn	14-15	82/228	35.96
21.	Jason Richey	97-98	136/381	35.70
	-			

	20.	Tony Bland	02-03	63	340
		Nathan Mensah	19-20-21-22	102	244
Г.,	. т	L D			
	e i	hrow Percen	tage min.	40 career fre	
Rk	DI	Name	Years		FT%
_1.	1.	Jordan Schakel	18-19-20-21	147/169	86.98
_2.	2.	Malachi Flynn	20	120/140	85.71
3.	3.	Kim Goetz	78-79	135/158	85.44
4.	-	Mike Spigler	69-70	112/134	83.58
_ 5.	4.	LaBradford Franklin	11-12-13	45/54	83.33
6.	5.	Xavier Thames	12-13-14	372/449	82.85
7.	6.	Steve Malovic	78-79	164/199	82.41
8.	7.	Mohamed Abukar	06-07	186/226	82.30
9.	8.	Jason Richey	97-98	218/271	80.44
10.	9.	Matt Mitchell	18-19-20-21	361/449	80.40
11.	10.	Tony Ross	87-88-89	163/203	80.30
12.	11.	Chad Nelson	94-95-96-97	415/519	79.96
13.	12.	Jamaal Franklin	11-12-13	349/446	78.25
14.	13.	Brandon Heath	04-05-06-07	410/524	78.24
15.	14.	Matt Bradley	22	93/119	78.15
16.	15.	Mike Dodd	76-77-78-79	144/185	77.84
17.	-	Bernie Finlay	58-59-60	352/453	77.70
18.	16.	Kyle Spain	06-07-08-09	336/434	77.42
19.	17.	Max Montana	17-18	54/70	77.14
20.	18.	Chris McMurray	72-73	130/169	76.92

Ga	mes	Played		
Rk	DI	Name	Years	GP
1.	1.	Skylar Spencer	13-14-15-16	144
2.	2.	D.J. Gay	08-09-10-11	140
3.	3.	Winston Shepard	13-14-15-16	139
4.	4.	Jeremy Hemsley	16-17-18-19	134
		Trey Kell	15-16-17-18	134
		Chase Tapley	10-11-12-13	134
		Billy White	08-09-10-11	134
8.	8.	Dakarai Allen	14-15-16-17	133
9.	9.	Richie Williams	06-07-08-09	127
10.	10.	Malik Pope	15-16-17-18	125
		Brandon Heath	04-05-06-07	125
12.	12.	Matt Mitchell	18-19-20-21	124
13.	13.	Matt Thomas	05-06-07-08-09	124
14.	14.	Jordan Schakel	18-19-20-21	121
15.	15.	John Sharper	03-04-05-06	119
16.	16.	Leonard Allen	82-83-84-85	116
17.	17.	Kyle Spain	06-07-08-09	115
18.	18.	Matt Shrigley	14-15-16-17	113
		Myron Epps	99-00-01-02	113
		Berry Randle	93-94-95-96	113
		•		
		Adam Seiko	19-20-21-22	112
		Nathan Mensah	19-20-21-22	102

Fre	e I	hrows	;
Rk	DI	Name	

IICC IIIIOM3						
	Rk	DI	Name	Years	GP	FT
	1.	1.	Michael Caae	81-82-83-84	112	488

Blocks		since 1978-79 se			
Rk	Name	Years	GP	Blk.	
1.	Skylar Spencer	13-14-15-16	144	303	

Adam Seiko

19-20-21-22 54/72 75.00

Games	Started		since 1978-79	
Rk	Name	Years	GP	GS
1.	Billy White	08-09-10-11	134	124
2.	D.J. Gay	08-09-10-11	140	120
	Brandon Heath	04-05-06-07	125	120
4.	Chase Tapley	10-11-12-13	134	114
5.	Trev Kell	15-16-17-18	134	112

Individual Career Records

	Michael Cage	81-82-83-84	112	112
7.	Leonard Allen	82-83-84-85	116	110
8.	Richie Williams	06-07-08-09	127	109
9.	Matt Mitchell	18-19-20-21	124	108
10.	JJ O'Brien	13-14-15	105	104
11.	Chad Nelson	94-95-96-97	112	103
12.	Skylar Spencer	13-14-15	144	102
13.	Winston Shepard	13-14-15	139	101
14.	Jeremy Hemsley	16-17-18-19	134	95
	Kyle Spain	06-07-08-09	115	95
16.	Anthony Watson	83-84-85-86	110	93
17.	Xavier Thames	12-13-14	97	91
	Marcelo Correa	97-98-99-00-01	112	91
19.	Nathan Mensah	19-20-21-22	102	87
20.	Myron Epps	99-00-01-02	113	81

Conse	ecutive Gms.	Started	since 1980-81	season
Rk	Name	Years	GP	CGS
1.	Michael Cage	81-82-83-84	112	112
2.	Chad Nelson	94-95-96-97	112	103
3.	Brandon Heath	04-05-06-07	125	85
4.	Skylar Spencer	13-14-15-16	144	76
5.	D.J. Gay	08-09-10-11	140	71
6.	Leonard Allen	82-83-84-85	116	70
7.	Malcolm Thomas	10-11	71	68
8.	Devin Watson	2018-19	67	67
9.	Trey Kell	15-16-17	106	66
10.	Kawhi Leonard	10-11	70	64
11.	Winston Shepard	13-14-15-16	139	62
	JJ O'Brien	13-14-15	105	62
13.	Randy Holcomb	01-02	61	61
14.	Matt Mitchell	18-19	67	60
	Aerick Sanders	01-02-03-04	109	60
16.	Myron Epps	99-00-01-02	113	58
17.	Chris Walters	1993-94	57	57
	Joe McNaull	91-92-93	86	57
19.	Jamaal Franklin	11-12-13	87	55
	Kevin Betts	97-98	55	55
	Anthony Watson	83-84-85-86	110	55
	•		•	
	Nathan Mensah	19-20-21-22	102	32

Minutes Played		since 1978-79 season		
Rk	Name	Years	GP	Min.
1.	Brandon Heath	04-05-06-07	125	4,275
2.	Michael Cage	81-82-83-84	112	4,262
3.	D.J. Gay	08-09-10-11	140	4,222
4.	Chase Tapley	10-11-12-13	134	3,813
5.	Richie Williams	06-07-08-09	127	3,780
6.	Chad Nelson	94-95-96-97	103	3,692
7.	Trey Kell	15-16-17-18	134	3,640
8.	Jeremy Hemsley	16-17-18-19	134	3,632
9.	Winston Shepard	13-14-15-16	139	3,583
10.	Billy White	08-09-10-11	134	3,532
11.	Matt Mitchell	18-19-20-21	124	3,340
12.	Anthony Watson	83-84-85-86	110	3,330
13.	Leonard Allen	82-83-84-85	116	3,191
14.	Skylar Spencer	13-14-15-16	144	3,100
15.	JJ O'Brien	13-14-15	105	3,077
16.	Xavier Thames	12-13-14	97	3,035
17.	Myron Epps	99-00-01-02	113	2,971
18.	Kyle Spain	06-07-08-09	115	2,948
19.	Lorrenzo Wade	07-08-09	92	2,911
20.	Jordan Schakel	18-19-20-21	121	2,771
	Nathan Mensah	19-20-21-22	102	2,181
	Trey Pulliam	20-21-22	86	2,082

Effici	ency Points	sin	ce 1978-	79 season
Rk	Name	Years	GP	Eff. Pts.
1.	Michael Cage	81-82-83-84	112	2,534
2.	Brandon Heath	04-05-06-07	125	1,652
3.	Billy White	08-09-10-11	134	1,635
4.	Chase Tapley	10-11-12-13	134	1,574
5.	Marcus Slaughter	04-05-06	87	1,495
6.	Matt Mitchell	18-19-20-21	124	1,485
_7	Steve Copp	73-74-75-76	93	1,450

8.	Joel Kramer	74-76-77-78	99	1,407
9.	Leonard Allen	82-83-84-85	116	1,395
10.	Chad Nelson	94-95-96-97	112	1,351
11.	Winston Shepard	13-14-15-16	139	1,343
12.	Anthony Watson	83-84-85-86	110	1,337
13.	Kawhi Leonard	10-11	70	1,322
14.	Malik Pope	15-16-17-18	125	1,311
15.	Kyle Spain	06-07-08	115	1,308
16.	Trey Kell	15-16-17-18	134	1,302
17.	Aerick Sanders	01-02-03-04	109	1,276
18.	Jamaal Franklin	11-12-13	87	1,282
19.	Skylar Spencer	13-14-15-16	144	1,252
20.	Lorrenzo Wade	07-08-09	92	1,244
21.	Richie Williams	06-07-08-09	127	1,220
	Nathan Mensah	19-20-21-22	102	1,187
	Trev Pulliam	20-21-22	86	614

Effici	ency Avg.	min. 50 games; sin	ce 1978-7	9 season
Rk	Name	Years	GP	EPG
1.	Michael Cage	81-82-83-84	112	22.63
2.	Steve Malovic	78-79	55	20.67
3.	Kawhi Leonard	10-11	70	18.89
4.	Marty Dow	90-91	52	17.52
5.	Marcus Slaughter	04-05-06	87	17.18
6.	Jalen McDaniels	18-19	67	16.54
7.	Malcolm Thomas	10-11	71	16.24
8.	Kim Goetz	78-79	54	16.09
9.	Steve Copp	73-74-75-76	93	15.59
10.	Randy Holcomb	01-02	61	15.34
11.	Will Connelly	75-76-77	82	14.83
12.	Jamaal Franklin	11-12-13	87	14.74
13.	Jason Richey	97-98	52	14.40
14.	Joel Kramer	74-76-77-78	99	14.21
15.	Mohamed Abukar	06-07	54	14.20
16.	Leon Carter	95-96	57	13.82
17.	Mitch McMullen	88-89	58	13.78
18.	Lorrenzo Wade	07-08-09	92	13.52
19.	Tony Bland	02-03	63	13.27
20.	Brandon Heath	04-05-06-07	125	13.22
	Nathan Mensah	19-20-21-22	101	11 64

Point	ts-Rebounds-	Assists sin	ce 1972-7	3 season
Rk	Name	Years	GP	PRA
1.	Michael Cage	81-82-83-84	112	3,261
2.	Brandon Heath	04-05-06-07	125	3,002
3.	Anthony Watson	83-84-85-86	110	2,453
4.	Winston Shepard	13-14-15-16	139	2,424
5.	Matt Mitchell	18-19-20-21	124	2,259
6.	Trey Kell	15-16-17-18	134	2,241
7.	Chase Tapley	10-11-12-13	134	2,238
8.	Steve Copp	73-74-75-76	93	2,215
9.	Marcus Slaughter	04-05-06	87	2,099
10.	Billy White	08-09-10-11	134	2,069
11.	Chad Nelson	94-95-96-97	112	2,007
12.	Jeremy Hemsley	16-17-18-19	134	2,000
13.	Kyle Spain	06-07-08-09	115	1,959
14.	Jamaal Franklin	11-12-13	87	1,952
15.	Lorrenzo Wade	07-08-09	92	1,918
16.	Will Connelly	75-76-77	82	1,901
17.	Malik Pope	15-16-17-18	124	1,869
18.	Kawhi Leonard	10-11	70	1,862
19.	Xavier Thames	12-13-14	97	1,833
20.	Joel Kramer	74-76-77-78	99	1,822
	Nathan Mensah	19-20-21-22	102	1,402
	Troy Pulliam	20-21-22	86	985

Victo	ories		since 1975-7					
Rk	Name	Years	GP	Wins				
1.	Skylar Spencer	13-14-15-16	144	109				
2.	D.J. Gay	08-09-10-11	140	105				
3.	Winston Shepard	13-14-15-16	139	104				
4.	Chase Tapley	10-11-12-13	134	103				
5.	Billy White	08-09-10-11	134	101				
6.	Dakarai Allen	14-15-16-17	133	99				
7	Matt Mitchell	18-19-20-21	124	96				

8.	Trey Kell	15-16-17-18	134	92
9.	Jordan Schakel	18-19-20-21	121	90
10.	Adam Seiko	19-20-21-22	112	87
	Jeremy Hemsley	16-17-18-19	134	87
12.	Malik Pope	15-16-17-18	125	86
13.	Matt Shrigley	14-15-16-17	113	85
	Tim Shelton	08-09-10-11-12	109	85
	Richie Williams	06-07-08-09	127	85
15.	JJ O'Brien	13-14-15	105	80
	Kyle Spain	06-07-08-09	115	80
17.	James Rahon	11-12-13	100	78
18.	Leonard Allen	82-83-84-85	116	76
19.	Xavier Thames	12-13-14	97	75
	Trey Pulliam	20-21-22	86	72

Conf	erence Victori	ies	since	1975-76
Rk	Name	Years	CGP	Wins
1.	Winston Shepard	13-14-15-16	70	55
	Skylar Spencer	13-14-15-16	70	55
3.	Dakarai Allen	14-15-16-17	68	51
4.	Adam Seiko	19-20-21-22	64	50
	Matt Mitchell	18-19-20-21	66	50
6.	Matt Shrigley	14-15-16-17	64	49
7.	Trey Kell	15-16-17-18	68	48
	Malik Pope	15-16-17-18	67	48
9.	Jordan Schakel	18-19-20-21	63	47
10.	Jeremy Hemsley	16-17-18-19	69	45
	D.J. Gay	08-09-10-11	64	45
12.	Billy White	08-09-10-11	56	43
13.	Trey Pulliam	20-21-22	50	42
14.	Chase Tapley	10-11-12-13	59	41
15.	Nathan Mensah	19-20-21-22	53	39
	Aguek Arop	19-20-21-22	53	39
	JJ O'Brien	13-14-15	51	39
	Richie Williams	06-07-08-09	60	39
19.	Kyle Spain	06-07-08-09	51	36
	Leonard Allen	82-83-84-85	64	36

SAN DIEGO STATE SCHEDULE/RESULTS

Record: 20-7 (Home: 14-1, Away: 4-5, Neutral: 2-1) / 2 games lost due to COVID-19 **Mountain West: 12-4** (Home: 8-1, Away: 4-3) / 1 games lost due to COVID-19

	SDSU							San	Diego State High		
Date	NR	Opponent	SDSU	Result	W-L	Record	MW	Scorer	Rebounder	Assists	Attendance
Nov. 9	rv/	UC RIVERSIDE	W	66-53	W1	1-0		Bradley - 23	Mensah - 10	Mensah - 2	11,729
Nov. 12	rv/	at (rv/) Brigham Young	L	60-66	LI	1-1		Mensah - 18	Mensah - 8	Pulliam - 4	16,470
Nov. 18		ARIZONA STATE	W	65-63	W1	2-1		Butler - 14	Mensah - 9	Pulliam - 4	12,414 (c)
Nov. 22		TEXAS ARLINGTON	W	68-62	W2	3-1		Bradley - 15	Johnson - 7	Johnson, Bradley, Butler - 3	11,903
Nov. 25		#vs. Georgetown	W	73-56	W3	4-1		Bradley - 18	Bradley - 7	Pulliam - 8	1,402
Nov. 26		#vs. (24/25) Southern California	L	43-58	LI	4-2		Pulliam - 11	Mensah - 7	Bradley - 2	2,890
Nov. 30		LONG BEACH STATE	W	72-47	W1	5-2		Pulliam - 16	Mensah - 11	Pulliam - 5	11,917
Dec. 4		at (24/24) Michigan (D)	L	58-72	LI	5-3		Bradley - 22	Johnson - 7	Bradley, Pulliam - 2	12,523
Dec. 8		CAL STATE FULLERTON	W	66-56	W1	6-3		Bradley - 22	Mensah - 9	Bradley, Johnson, Pulliam - 3	11,823
Dec. 17		^vs. (/rv) Saint Mary's	W	63-53	W2	7-3		Pulliam - 15	Mensah - 13	Pulliam - 6	1,500
Dec. 22		UC SAN DIEGO	W	78-57	W3	8-3		Mensah - 19	Mensah - 9	Pulliam - 7	10,912
Dec. 28		SAN DIEGO CHRISTIAN		Can	celed - due to (COVID-19-relate	ed concerns v	vithin the San Diego Christiar	men's basketball prog	jram	
Jan. 1		*at UNLY (D)	W	62-55	W4	9-3	1-0	Bradley - 17	Johnson - 11	Seiko - 3	5,082
Jan. 8		*(20/19) COLORADO STATE	W	79-49	W5	10-3	2-0	Bradley - 26	Arop - 8	Pulliam - 4	10,323
Jan. 15	rv/	*at New Mexico		Postpone	d - due to COVI	ID-19-related o	oncerns withi	in the San Diego State men's	basketball program		
Jan. 22	rv/rv	*(/rv) BOISE STATE (:29.8)	L	37-42	LI	10-4	2-1	Butler, Mensah - 10	Mensah - 9	Butler - 3	11,357
Jan. 24		*UNLY	W	80-55	W1	11-4	3-1	Bradley - 27	Johnson - 7	Bradley - 4	10,528
Jan. 26		*at Utah State	L	57-75	LI	11-5	3-2	Bradley - 19	Bradley - 6	Bradley - 5	7,312
Jan. 31		*NEW MEXICO	W	72-47	W1	12-5	4-2	Bradley, Johnson - 14	Johnson - 10	Pulliam - 6	10,951
Feb. 4		*at (rv/rv) Colorado State (:06.8)	L	57-58	LI	12-6	4-3	Bradley - 27	Arop - 8	Pulliam - 3	8,083 (c)
Feb. 6		*NEVADA (D)	W	65-63	W1	13-6	5-3	Bradley - 26	Bradley - 7	Bradley, Pulliam - 3	10,330
Feb. 9		*at San Jose State	W	72-62	W2	14-6	6-3	Bradley - 28	Tomaic - 8	Butler, Pulliam - 3	2,541
Feb. 12		*AIR FORCE (D)	W	76-64	W3	15-6	7-3	Mensah - 14	Mensah - 6	Bradley - 5	10,784
Feb. 15		*UTAH STATE	W	75-56	W4	16-6	8-3	Bradley - 22	Mensah - 8	Bradley - 5	10,516
Feb. 19		*at Fresno State	W	61-44	W5	17-6	9-3	Baker-Mazara - 20	Bradley - 7	Pulliam - 8	7,261
Feb. 22	rv/rv	*at (rv/rv) Boise State (:01.7)	L	57-58	LI	17-7	9-4	Mensah - 13	Mensah - 11	Bradley - 5	9,193
Feb. 25	rv/rv	*SAN JOSE STATE	W	77-52	W1	18-7	10-4	Baker-Mazara - 16	Mensah - 13	Bradley, Johnson - 3	12,071
Feb. 28	rv/rv	*at (/rv) Wyoming	W	73-66	W2	19-7	11-4	Bradley - 30	Mensah - 9	Bradley - 4	5,438
March 3	rv/rv	*Fresno State	W-2ot	65-64	W3	20-7	12-4	Bradley - 26	Bradley - 10	Pulliam - 4	12,414 (c)
March 5	rv/rv	*at Nevada						•	•		
March 9		+Mountain West First Round									

 March 9
 +Mountain West First Round

 March 10
 +Mountain West Quarterfinal

 March 11
 +Mountain West Semifinal

 March 12
 +Mountain West Championship

Caps denotes home game. # - Paycom Wooden Legacy (Anaheim, Calif.). ^ - Footprint Center (Phoenix, Ariz.). * — Mountain West Game. + - Mountain West Men's Basketball Championship (Thomas & Mack Center; Las Vegas, Nevada). SDSU NR - San Diego State national ranking (Associated Press and USA Today coaches polls at game time). Time to the right of opponent name indicates time remaining on a game-winning shot. D - Indicates game played during the afternoon.

Record/Attendance Summary

	G	W-L	Total	Average	High
Home	15	14-1	169,972	11,331	12,414 vs. Fresno State (Mar. 3); vs. Arizona State (Nov. 18)
Mountain West	9	8-1	99,274	11,030	12,414 vs. Fresno State (Mar. 3)
Away	9	4-5	73,903	8,211	16,470 at Brigham Young (Nov. 12)
Mountain West	7	4-3	44,910	6,416	9,193 at Boise State (Feb. 22)
Neutral	3	2-1	5,792	1,931	2,890 vs. Southern Califrnia (Nov. 26)
Total	27	20-7	249,667	9,247	16,470 at Brigham Young (Nov. 12)
Mountain West	16	12.4	144 184	0.012	12 A1A vs. Franco State (Mar. 3):

۷	Vin	/Loss	Mar	ain

	1	2	3	4	5	6	7	8	9	10	11	12	13	14	15	16	17	18	19	20	21	22	23	25	30	=<3	=<5	=<10
Win	1	2				1	2			3		1	1				2		1	1			1	3	1	3	3	9
Loss	2				1	1								1	1			1								2	3	4

SEASON STATISTICS

Record: 20-7 (Home: 14-1, Away: 4-5, Neutral: 2-1) / 2 games lost due to COVID-19

							TOTAL			3-PTS		REBOUNDS														
No.	Player	GP	GS	Min	Avg	FG	FGA	Pct	3FG	FGA	Pct	FT	FTA	Pct	Off	Def	Tot	Avg	PF	FO	Α	TO	Blk	Stl	Pts	Avg
03	BRADLEY, Matt	27	27	854	31.6	164	365	.449	52	124	.419	93	119	.782	20	121	141	5.2	58	0	74	65	6	31	473	17.5
04	PULLIAM, Trey	26	26	791	30.4	79	207	.382	18	52	.346	40	56	.714	5	62	67	2.6	67	0	88	53	3	28	216	8.3
00	JOHNSON, Keshad	27	27	653	24.2	79	141	.560	5	27	.185	44	66	.667	35	92	127	4.7	37	0	27	32	15	18	207	7.7
31	MENSAH, Nathan	27	27	675	25.0	80	166	.482	1	4	.250	38	69	.551	61	132	193	7.1	71	2	17	37	57	25	199	7.4
20	BAKER-MAZARA, Chad	26	0	327	12.6	54	129	.419	20	51	.392	32	36	.889	6	43	49	1.9	35	0	17	17	13	19	160	6.2
05	BUTLER, Lamont	22	20	567	25.8	56	153	.366	17	56	.304	25	33	.758	9	38	47	2.1	54	1	47	43	4	42	154	7.0
02	SEIKO, Adam	24	7	566	23.6	41	98	.418	32	76	.421	8	12	.667	4	42	46	1.9	23	0	20	19	0	12	122	5.1
23	TOMAIC, Joshua	26	0	322	12.4	28	58	.483	8	23	.348	14	20	.700	19	32	51	2.0	34	0	-11	23	12	6	78	3.0
33	AROP, Aguek	21	0	287	13.7	27	59	.458	2	7	.286	11	24	.458	33	38	71	3.4	29	0	-11	16	6	21	67	3.2
22	DIABATE, Tahirou	21	0	181	8.6	18	47	.383	0	2	.000	12	24	.500	18	33	51	2.4	37	0	1	8	11	2	48	2.3
10	DINWIDDIE JR., Keith	16	1	179	11.2	16	56	.286	10	37	.270	3	4	.750	0	15	15	0.9	15	0	7	7	0	4	45	2.8
21	BARNETT, Jared	8	0	18	2.3	2	4	.500	0	0	.000	0	0	.000	1	1	2	0.3	0	0	1	1	0	1	4	0.5
14	ALGER, Cade	7	0	15	2.1	2	8	.250	0	3	.000	0	0	.000	0	2	2	0.3	1	0	0	1	1	2	4	0.6
24	BROUGHTON, Tyler	5	0	8	1.6	0	0	.000	0	0	.000	0	0	.000	3	1	4	0.8	0	0	1	1	0	1	0	0.0
42	BROUGHTON, Triston	4	0	7	1.8	0	4	.000	0	1	.000	0	0	.000	0	1	1	0.3	2	0	1	0	0	0	0	0.0
	TEAM														46	42	88	3.3	0			10			0	
SAN	DIEGO STATE	27				646	1495	.432	165	463	.356	320	463	.691	260	695	955	35.4	463	3	323	333	128	212	1777	65.8
OPP	ONENTS	27				547	1443	.379	166	550	.302	293	430	.681	250	639	889	32.9	455	8	279	389	87	152	1553	57.5

SCORE BY PERIODS:	<u>1 s t</u>	2nd	OT	20T	Total
SAN DIEGO STATE	869	897	6	5	- 1,777
OPPONENTS	722	767	6	4	- 1,553

Mountain West: 12-4 (Home: 8-1, Away: 4-3) / 1 games lost due to COVID-19

							TOTAL			3-PTS						REBO	UNDS									
No.	Player	GP	GS	Min	Avg	FG	FGA	Pct	3FG	FGA	Pct	FT	FTA	Pct	Off	Def	Tot	Avg	PF	FO	Α	TO	Blk	Stl	Pts	Avg
03	BRADLEY, Matt	16	16	518	32.4	107	230	.465	41	84	.488	56	72	.778	12	79	91	5.7	32	0	47	36	4	20	311	19.4
00	JOHNSON, Keshad	16	16	415	25.9	51	90	.567	4	17	.235	31	42	.738	23	58	81	5.1	18	0	13	19	8	11	137	8.6
20	BAKER-MAZARA, Chad	15	0	217	14.5	41	87	.471	16	36	.444	20	23	.870	5	27	32	2.1	25	0	- 11	13	8	15	118	7.9
31	MENSAH, Nathan	16	16	390	24.4	44	96	.458	0	1	.000	20	33	.606	34	68	102	6.4	46	2	9	16	31	16	108	6.8
04	PULLIAM, Trey	15	15	426	28.4	36	102	.353	8	26	.308	19	25	.760	3	30	33	2.2	35	0	45	30	1	12	99	6.6
05	BUTLER, Lamont	15	15	399	26.6	34	105	.324	9	39	.231	9	11	.818	9	23	32	2.1	36	0	33	27	3	28	86	5.7
02	SEIKO, Adam	15	1	330	22.0	22	54	.407	17	42	.405	6	9	.667	1	26	27	1.8	16	0	13	16	0	5	67	4.5
23	TOMAIC, Joshua	15	0	157	10.5	19	34	.559	4	9	.444	8	9	.889	10	21	31	2.1	22	0	6	15	5	4	50	3.3
33	AROP, Aguek	13	0	193	14.8	16	35	.457	0	3	.000	9	18	.500	20	27	47	3.6	18	0	9	9	6	12	41	3.2
22	DIABATE, Tahirou	14	0	129	9.2	12	31	.387	0	1_	.000	9	18	.500	13	24	37	2.6	30	0	1_	6	8	2	33	2.4
10	DINWIDDIE Jr., Keith	5	1	44	8.8	2	14	.143	2	10	.200	1	2	.500	0	5	5	1.0	3	0	3	0	0	0	7	1.4
21	BARNETT, Jared	5	0	12	2.4	2	2	1.000	0	0	.000	0	0	.000	1	1	2	0.4	0	0	1_	1	0	1	4	0.8
14	ALGER, Cade	4	0	10	2.5	2	5	.400	0	1_	.000	0	0	.000	0	2	2	0.5	0	0	0	0	1	0	4	1.0
24	BROUGHTON, Tyler	3	0	5	1.7	0	0	.000	0	0	.000	0	0	.000	1	1	2	0.7	0	0	1	0	0	1	0	0.0
42	BROUGHTON, Triston	3	0	5	1.7	0	3	.000	0	1	.000	0	0	.000	0	1	1	0.3	1	0	1	0	0	0	0	0.0
	TEAM														21	22	43	2.7	0			7			0	
SAN	DIEGO STATE	16				388	888	.437	101	270	.374	188	262	.718	153	415	568	35.5	282	2	193	195	75	127	1065	66.6
OPP	ONENTS	16				308	825	.373	105	339	.310	189	265	.713	133	373	506	31.6	257	3	168	236	52	91	910	56.9

SCORE BY PERIODS:	<u>1st</u>	2nd	OT	20T	<u>Total</u>
SAN DIEGO STATE	513	541	6	5	- 1,065
OPPONENTS	438	462	6	4	- 910

HOME/AWAY STATISTICS

Home: 14-1

							TOTAL			3-PTS						REBO	UNDS									
No.	Player	GP	GS	Min	Avg	FG	FGA	Pct	3FG	FGA	Pct	FT	FTA	Pct	Off	Def	Tot	Avg	PF	FO	Α	TO	Blk	Stl	Pts	Avg
03	BRADLEY, Matt	15	15	474	31.6	94	195	.482	32	69	.464	53	67	.791	11	68	79	5.3	31	0	43	37	3	17	273	18.2
00	JOHNSON, Keshad	15	15	362	24.1	48	79	.608	1	9	.111	31	41	.756	21	48	69	4.6	24	0	24	18	11	10	128	8.5
04	PULLIAM, Trey	15	15	440	29.3	46	112	.411	- 11	27	.407	24	34	.706	1	38	39	2.6	37	0	49	31	2	16	127	8.5
31	MENSAH, Nathan	15	15	379	25.3	47	91	.516	1	2	.500	17	31	.548	31	76	107	7.1	35	1	14	24	29	14	112	7.5
05	BUTLER, Lamont	13	12	333	25.6	32	89	.360	9	35	.257	22	28	.786	4	24	28	2.2	30	0	33	29	3	28	95	7.3
20	BAKER-MAZARA, Chad	14	0	188	13.4	29	75	.387	9	29	.310	20	22	.909	4	25	29	2.1	17	0	13	9	8	14	87	6.2
02	SEIKO, Adam	13	3	308	23.7	23	58	.397	18	44	.409	5	7	.714	3	20	23	1.8	- 11	0	12	10	0	7	69	5.3
23	TOMAIC, Joshua	14	0	197	14.1	17	35	.486	5	14	.357	12	17	.706	13	19	32	2.3	14	0	7	12	9	4	51	3.6
33	AROP, Aguek	10	0	123	12.3	- 11	22	.500	1	5	.200	9	16	.563	15	11	26	2.6	12	0	9	8	3	7	32	3.2
22	DIABATE, Tahirou	12	0	111	9.3	10	24	.417	0	1	.000	- 11	20	.550	- 11	21	32	2.7	24	0	0	4	10	1	31	2.6
10	DINWIDDIE JR., Keith	10	0	91	9.1	10	27	.370	6	19	.316	2	2	1.000	0	9	9	0.9	7	0	3	4	0	2	28	2.8
21	BARNETT, Jared	6	0	15	2.5	2	3	.667	0	0	.000	0	0	.000	1	1	2	0.3	0	0	1	0	0	1	4	0.7
14	ALGER, Cade	6	0	14	2.3	2	8	.250	0	3	.000	0	0	.000	0	2	2	0.3	1	0	0	1	1	1	4	0.7
24	BROUGHTON, Tyler	5	0	8	1.6	0	0	.000	0	0	.000	0	0	.000	3	1	4	0.8	0	0	1	1	0	1	0	0.0
42	BROUGHTON, Triston	4	0	7	1.8	0	4	.000	0	1	.000	0	0	.000	0	1	1	0.3	2	0	1	0	0	0	0	0.0
	TEAM														21	24	45	3.0	0			2			0	
SAN	DIEGO STATE	15				371	822	.451	93	258	.360	206	285	.723	139	388	527	35.1	245	1	210	190	79	123	1041	69.4
OPP	ONENTS	15				293	792	.370	84	298	.282	160	222	.721	125	331	456	30.4	268	5	151	236	42	89	830	55.3

SCORE BY PERIODS:	<u>1 st</u>	2nd	OT	20T	<u>Total</u>
SAN DIEGO STATE	518	512	6	5	- 1,041
OPPONENTS	403	417	6	4	- 830

Away/Neutral: 6-6 (Away: 4-5, Neutral: 2-1)

						TOTAL			3-PTS						REBO	UNDS									
No.	Player	GP GS	Min	Avg	FG	FGA	Pct	3FG	FGA	Pct	FT	FTA	Pct	Off	Def	Tot	Avg	PF	FO	Α	TO	Blk	Stl	Pts	Avg
03	BRADLEY, Matt	12 12	380	31.7	70	170	.412	20	55	.364	40	52	.769	9	53	62	5.2	27	0	31	28	3	14	200	16.7
04	PULLIAM, Trey	11 11	351	31.9	33	95	.347	7	25	.280	16	22	.727	4	24	28	2.5	30	0	39	22	1	12	89	8.1
31	MENSAH, Nathan	12 12	296	24.7	33	75	.440	0	2	.000	21	38	.553	30	56	86	7.2	36	1	3	13	28	11	87	7.3
00	JOHNSON, Keshad	12 12	291	24.3	31	62	.500	4	18	.222	13	25	.520	14	44	58	4.8	13	0	3	14	4	8	79	6.6
20	BAKER-MAZARA, Chad	12 0	139	11.6	25	54	.463	11	22	.500	12	14	.857	2	18	20	1.7	18	0	4	8	5	5	73	6.1
05	BUTLER, Lamont	9 8	234	26.0	24	64	.375	8	21	.381	3	5	.600	5	14	19	2.1	24	1	14	14	1	14	59	6.6
02	SEIKO, Adam	11 4	258	23.5	18	40	.450	14	32	.438	3	5	.600	1	22	23	2.1	12	0	8	9	0	5	53	4.8
33	AROP, Aguek	11 0	164	14.9	16	37	.432	1	2	.500	2	8	.250	18	27	45	4.1	17	0	2	8	3	14	35	3.2
23	TOMAIC, Joshua	12 0	125	10.4	- 11	23	.478	3	9	.333	2	3	.667	6	13	19	1.6	20	0	4	- 11	3	2	27	2.3
10	DINWIDDIE Jr., Keith	6 1	88	14.7	6	29	.207	4	18	.222	1	2	.500	0	6	6	1.0	8	0	4	3	0	2	17	2.8
24	DIABATE, Tahirou	9 0	70	7.8	8	23	.348	0	1	.000	1_	4	.250	7	12	19	2.1	13	0	1	4	1	1	17	1.9
21	BARNETT, Jared	2 0	3	1.5	0	1	.000	0	0	.000	0	0	.000	0	0	0	0.0	0	0	0	1	0	0	0	0.0
14	ALGER, Cade	1 0	1	1.0	0	0	.000	0	0	.000	0	0	.000	0	0	0	0.0	0	0	0	0	0	1	0	0.0
	TEAM													25	18	43	3.6	0			8			0	
SAN	DIEGO STATE	12			275	673	.409	72	205	.351	114	178	.640	121	307	428	35.7	218	2	113	143	49	89	736	61.3
OPP	ONENTS	12			254	651	.390	82	252	.325	133	208	.639	125	308	433	36.1	187	3	128	153	45	63	723	60.2

SCORE BY PERIODS:	<u>1 s t</u>	2nd	<u>Total</u>
SAN DIEGO STATE	351	385	- 736
OPPONENTS	343	380	- 723

WIN/LOSS STATISTICS

Wins: 20

						TOTAL			3-PTS						REBO	UNDS									
No.	Player	GP (S Min	Avg	FG	FGA	Pct	3FG	FGA	Pct	FT	FTA	Pct	Off	Def	Tot	Avg	PF	FO	Α	TO	Blk	Stl	Pts	Avg
03	BRADLEY, Matt	20	20 644	32.2	128	275	.465	43	95	.453	76	96	.792	14	94	108	5.4	39	0	55	48	4	25	375	18.8
00	JOHNSON, Keshad	20	20 509	25.5	69	108	.639	4	17	.235	37	52	.712	24	71	95	4.8	31	0	25	22	14	15	179	9.0
04	PULLIAM, Trey	19	19 580	30.5	63	153	.412	16	38	.421	32	44	.727	4	44	48	2.5	49	0	76	38	3	21	174	9.2
31	MENSAH, Nathan	20	20 496	24.8	53	119	.445	1	3	.333	31	51	.608	46	96	142	7.1	49	1	15	31	45	20	138	6.9
20	BAKER-MAZARA, Chad	20	0 262	13.1	44	101	.436	15	37	.405	26	28	.929	5	39	44	2.2	26	0	15	15	12	16	129	6.5
05	BUTLER, Lamont	16	15 398	24.9	39	102	.382	- 11	39	.282	25	32	.781	6	29	35	2.2	38	0	37	31	2	35	114	7.1
02	SEIKO, Adam	18	5 416	23.1	34	74	.459	27	56	.482	7	10	.700	3	32	35	1.9	17	0	16	12	0	8	102	5.7
23	TOMAIC, Joshua	19	0 252	13.3	24	44	.545	7	18	.389	14	19	.737	15	27	42	2.2	27	0	9	16	11	5	69	3.6
33	AROP, Aguek	14	0 176	12.6	18	40	.450	1	5	.200	10	20	.500	22	22	44	3.1	13	0	8	13	5	12	47	3.4
22	DIABATE, Tahirou	15	0 139	9.3	14	37	.378	0	2	.000	11	22	.500	15	24	39	2.6	29	0	0	5	10	1	39	2.6
10	DINWIDDIE JR., Keith	12	1 130	10.8	12	38	.316	7	23	.304	3	4	.750	0	- 11	- 11	0.9	-11	0	5	5	0	2	34	2.8
21	BARNETT, Jared	8	0 18	2.3	2	4	.500	0	0	.000	0	0	.000	1	1	2	0.3	0	0	1	1	0	1	4	0.5
14	ALGER, Cade	7	0 15	2.1	2	8	.250	0	3	.000	0	0	.000	0	2	2	0.3	1	0	0	1	1	2	4	0.6
24	BROUGHTON, Tyler	5	0 8	1.6	0	0	.000	0	0	.000	0	0	.000	3	1	4	8.0	0	0	1	1_	0	1	0	0.0
42	BROUGHTON, Triston	4	0 7	1.8	0	4	.000	0	1	.000	0	0	.000	0	1	1	0.3	2	0	1	0	0	0	0	0.0
	TEAM													36	35	71	3.6	0			5			0	
SAN	DIEG STATE	20			502	1107	.453	132	337	.392	272	378	.720	194	529	723	36.2	332	1	264	244	107	164	1408	70.4
<u>OPP</u>	ONENTS	20			395	1070	.369	120	423	.284	214	309	.693	180	445	625	31.3	354	8	201	300	59	112	1124	<u>56.2</u>

SCORE BY PERIODS:	<u>1 s t</u>	2nd	OT	20T	<u>Total</u>
SAN DIEGO STATE	698	699	6	5	- 1,408
OPPONENTS	549	565	6	4	- 1.124

Loses: 7

							TOTAL			3-PTS						REBO	UNDS									
No.	Player	GP	GS	Min	Avg	FG	FGA	Pct	3FG	FGA	Pct	FT	FTA	Pct	Off	Def	Tot	Avg	PF	FO	Α	TO	Blk	Stl	Pts	Avg
03	BRADLEY, Matt	7	7	210	30.0	36	90	.400	9	29	.310	17	23	.739	6	27	33	4.7	19	0	19	17	2	6	98	14.0
31	MENSAH, Nathan	7	7	179	25.6	27	47	.574	0	1	.000	7	18	.389	15	36	51	7.3	22	1	2	6	12	5	61	8.7
04	PULLIAM, Trey	7	7	211	30.1	16	54	.296	2	14	.143	8	12	.667	1	18	19	2.7	18	0	12	15	0	7	42	6.0
05	BUTLER, Lamont	6	5	169	28.2	17	51	.333	6	17	.353	0	1	.000	3	9	12	2.0	16	1	10	12	2	7	40	6.7
20	BAKER-MAZARA, Chad	6	0	65	10.8	10	28	.357	5	14	.357	6	8	.750	1	4	5	0.8	9	0	2	2	1	3	31	5.2
00	JOHNSON, Keshad	7	7	144	20.6	10	33	.303	1	10	.100	7	14	.500	11	21	32	4.6	6	0	2	10	1	3	28	4.0
02	SEIKO, Adam	6	2	150	25.0	7	24	.292	5	20	.250	1	2	.500	1	10	- 11	1.8	6	0	4	7	0	4	20	3.3
33	AROP, Aguek	7	0	111	15.9	9	19	.474	1	2	.500	1	4	.250	11	16	27	3.9	16	0	3	3	1	9	20	2.9
10	DINWIDDIE Jr., Keith	4	0	49	12.3	4	18	.222	3	14	.214	0	0	.000	0	4	4	1.0	4	0	2	2	0	2	11	2.8
23	TOMAIC, Joshua	7	0	70	10.0	4	14	.286	1	5	.200	0	1	.000	4	5	9	1.3	7	0	2	7	1	1	9	1.3
24	DIABATE, Tahirou	6	0	42	7.0	4	10	.400	0	0	.000	1	2	.500	3	9	12	2.0	8	0	1	3	1	1	9	1.5
	TEAM														10	7	17	2.4	0			5			0	
SAN	DIEGO STATE	7				144	388	.371	33	126	.262	48	85	.565	66	166	232	33.1	131	2	59	89	21	48	369	52.7
OPP	ONENTS	7				152	373	.408	46	127	.362	79	121	.653	70	194	264	37.7	101	0	78	89	28	40	429	61.3

SCORE BY PERIODS:	<u>1 s t</u>	<u>2nd</u>	<u>Total</u>
SAN DIEGO STATE	171	198	- 369
OPPONENTS	197	232	- 429

PAYCOM WOODEN LEGACY

Record: 1-1

							TOTAL			3-PTS						REBO	UNDS									
No.	Player	GP	GS	Min	Avg	FG	FGA	Pct	3FG	FGA	Pct	FT	FTA	Pct	Off	Def	Tot	Avg	PF	FO	Α	TO	Blk	Stl	Pts	Avg
05	BUTLER, Lamont	2	2	55	27.5	10	20	.500	4	6	.667	1	2	.500	0	5	5	2.5	5	0	4	1	0	4	25	12.5
03	BRADLEY, Matt	2	2	56	28.0	8	23	.348	1	9	.111	4	6	.667	0	11	- 11	5.5	6	0	5	5	1	0	21	10.5
04	PULLIAM, Trey	2	2	69	34.5	7	19	.368	2	5	.400	2	6	.333	0	4	4	2.0	6	0	9	4	1	4	18	9.0
33	AROP, Aguek	2	0	35	17.5	6	10	.600	1	1	1.000	0	3	.000	5	4	9	4.5	4	0	0	1	0	3	13	6.5
31	MENSAH, Nathan	2	2	50	25.0	5	11	.455	0	0	.000	2	5	.400	3	10	13	6.5	4	0	0	2	7	2	12	6.0
00	JOHNSON, Keshad	2	2	42	21.0	4	7	.571	0	1	.000	3	6	.500	1	6	7	3.5	3	0	1	1	0	0	11	5.5
02	SEIKO, Adam	1	0	10	10.0	2	2	1.000	1	1	1.000	0	0	.000	0	2	2	2.0	1	0	0	0	0	1	5	5.0
22	DIABATE, Tahirou	2	0	13	6.5	4	7	.571	0	0	.000	0	0	.000	2	2	4	2.0	3	0	0	2	0	0	8	4.0
10	DINWIDDIE, Keith	2	0	38	19.0	1	8	.125	1	5	.200	0	0	.000	0	0	0	0.0	4	0	1	2	0	0	3	1.5
23	TOMAIC, Joshua	2	0	18	9.0	0	6	.000	0	4	.000	0	0	.000	0	1	1	0.5	1	0	- 1	0	1	0	0	0.0
21	BARNETT, Jared	1	0	1	1.0	0	1	.000	0	0	.000	0	0	.000	0	0	0	0.0	0	0	0	0	0	0	0	0.0
14	ALGER, Cade	1	0	1	1.0	0	0	.000	0	0	.000	0	0	.000	0	0	0	0.0	0	0	0	0	0	1	0	0.0
20	BAKER-MAZARA, Chad	2	0	12	6.0	0	2	.000	0	1	.000	0	0	.000	0	1	1	0.5	1	0	0	0	0	0	0	0.0
	TEAM														10	5	15	7.5	0			0			0	
SAN	DIEGO STATE	2				47	116	.405	10	33	.303	12	28	.429	21	51	72	36.0	38	0	21	18	10	15	116	58.0
OPP	ONENTS	2				44	114	.386	8	34	.235	18	36	.500	27	60	87	43.5	37	2	16	23	13	9	114	57.0

 SCORE BY PERIODS:
 1st
 2nd
 Total

 SAN DIEGO STATE
 55
 61
 - 116

 OPPONENTS
 54
 60
 - 114

JERRY COLANGELO CLASSIC

Record: 1-0 (Neutral: 1-0)

							TOTAL			3-PTS						REBO	UNDS									
No.	Player	GP	GS	Min	Avg	FG	FGA	Pct	3FG	FGA	Pct	FT	FTA	Pct	Off	Def	Tot	Avg	PF	FO	Α	TO	Blk	Stl	Pts	Avg
04	PULLIAM, Trey	1	1	36	36.0	6	11	.545	1	1	1.000	2	2	1.000	0	1	1	1.0	3	0	6	4	0	1	15	15.0
03	BRADLEY, Matt	1	1	36	36.0	5	14	.357	0	3	.000	4	4	1.000	1	1	2	2.0	1	0	2	3	0	2	14	14.0
02	SEIKO, Adam	1	1	32	32.0	4	4	1.000	4	4	1.000	0	1	.000	0	2	2	2.0	2	0	1	1	0	0	12	12.0
00	JOHNSON, Keshad	1	1	30	30.0	2	3	.667	0	0	.000	2	3	.667	0	2	2	2.0	0	0	0	1	0	2	6	6.0
31	MENSAH, Nathan	1	1	29	29.0	2	10	.200	0	0	.000	1	2	.500	5	8	13	13.0	3	0	0	2	3	2	5	5.0
23	TOMAIC, Joshua	1	0	8	8.0	1	1	1.000	1	1	1.000	0	0	.000	0	0	0	0.0	3	0	0	1	0	1	3	3.0
33	AROP, Aguek	1	0	12	12.0	1	5	.200	0	0	.000	1	2	.500	3	2	5	5.0	1	0	1	2	0	2	3	3.0
20	BAKER-MAZARA, Chad	1	0	8	8.0	1	2	.500	1	1	1.000	0	0	.000	0	1	1	1.0	2	0	0	0	0	0	3	3.0
10	DINWIDDIE Jr., Keith	1	0	9	9.0	1	4	.250	0	0	.000	0	0	.000	0	2	2	2.0	1	0	0	0	0	0	2	2.0
	TEAM														2	5	7	7.0	0			0			0	
SAN	DIEGO STATE	1				23	54	.426	7	10	.700	10	14	.714	11	24	35	35.0	16	0	10	14	3	10	63	63.0
OPP	ONENTS	1				19	52	.365	5	20	.250	10	14	.714	10	23	33	33.0	17	0	6	14	3	7	53	53.0

 SCORE BY PERIODS:
 1st
 2nd
 Total

 SAN DIEGO STATE
 26
 37
 -63

 OPPONENTS
 25
 28
 -53

TEAM GAME-BY-GAME

	Site/Date	FG-FGA	Pct	3P-3PA	Pct	FT-FTA	Pct	Off-Def	Tot	PF	AT	TO	ST	BS	1st-2nd	Pts
at SDSU	H	23-49	.469	2-11	.182	18-29	.621	7-27	34	14	7	12	8	4	40-26	66
UC Riverside	11/25	20-51	.392	6-22	.273	7-9	.778	3-23	26	21	12	15		6	30-23	53
(rv/) SDSU	A	26-61	.393	3-22	.136	9-19	.474	13-25	38	23	9	11	6	1	30-30	60
at (rv/) Brigham Young	11/12	22-57	.386	4-18	.222	18-23	.783	13-29	42	18	12	11	1	4	32-34	66
at SDSU	H	20-51	.392	6-21	.286	19-28	.679	10-27	37	17	11	11	8	3	28-37	65
Arizona State	11/18	22-59	.373	6-28	.214	13-18	.722	9-22	31	20	13	11		4	30-33	63
at SDSU	H	16-46	.348	6-15	.400	30-34	.882	11-23	34	18	13	17	4	5	31-37	68
UT Arlington	11/20	25-65	.385	5-14	.357	7-13	.538	17-17	34	26	10	13	6	5	28-34	62
SDSU	N	29-60	.483	7-16	.438	8-17	.471	11-28	39	17	14	12	10	7	40-33	73
vs. Georgetown	11/25	20-57	.351	4-20	.200	11-18	.667	12-26	38	21	6	15	5	6	32-24	56
SDSU	N	18-56	.321	3-17	.176	4-11	.364	10-23	33	21	7	6	5	3	15-28	43
vs. (24/25) Southern California	11/26	24-57	.421	4-14	.286	6-18	.333	15-34	49	16	10	8	4	7	22-36	58
at SDSU	H	26-60	.443	7-21	.333	13-16	.831	8-30	38	22	15	14	13	8 2	35-37	72
Long Beach State	11/30	18-55	.327	0-11	.000	11-22	.500	11-25	36	15	6	19	4		21-26	47
SDSU	A	22-56	.393	6-23	.261	8-12	.667	9-24	33	13	6	16	6	4	34-24	58
at (24/24) Michigan	12/4	28-60	.467	11-20	.550	5-11	.455	10-26	36	14	13	13	9	3	36-36	72
at SDSU	H	24-53	.453	8-18	.444	10-14	.714	9-24	33	12	15	16	11	5	32-34	66
Cal State Fullerton	12/8	21-54	.389	7-22	.318	7-10	.700	10-19	29	19	10	16	8	0	22-34	56
SDSU	N	23-54	.426	7-10	.700	10-14	.714	11-24	35	16	10	14	10	3	26-37	63
vs. (/rv) Saint Mary's	12/17	19-52	.365	2-50	.250	10-14	.714	10-23	33	17	6	14	3		25-28	53
at SDSU	H	33-61	.541	9-19	.474	3-7	.429	8-25	33	8	23	9	8	6	45-33	78
UC San Diego	12/22	20-51	.392	9-22	.409	8-9	.889	7-22	29	11	13	18		1	30-27	57
SDSU	A	22-65	.338	3-15	.200	15-24	.625	19-36	55	18	6	10	7	7	35-27	62
at UNLV	1/1	19-64	.297	7-28	.250	10-16	.625	14-28	42	21	12	12	4	7	32-23	55
at SDSU	H	28-58	.483	8-17	.471	15-20	.750	14-24	38	24	14	15	11	8	36-43	79
(20/19) Colorado State	1/8	12-43	.279	3-20	.150	22-26	.846	7-14	21	19	5	17	9	5	32-17	49
at (rv/rv) SDSU	H	16-57	.281	4-19	.211	1-5	.200	9-24	33	15	9	12	3	7	23-14	37
(/rv) Boise State	1/22	14-45	.311	5-16	.313	9-11	.818	6-33	39	10	5	16	4	5	22-20	42
at SDSU	H	31-59	.525	6-17	.353	12-15	.800	9-34	43	18	14	15	7	7	42-38	80
UNLV	1/24	19-60	.317	7-25	.280	10-18	.556	12-21	33	17	11	15		9	23-32	55
SDSU	A	23-47	.489	5-15	.333	6-10	.600	0-21	21	17	14	15	11	5	31-26	57
at Utah State	1/26	27-55	.491	10-24	.417	11-14	.786	9-26	35	14	20	15	9	1	32-43	75
at SDSU	H	26-58	.448	9-20	.450	11-14	.786	6-30	36	15	19	12	8	12	36-36	72
New Mexico	1/31	16-52	.308	7-22	.318	8-10	.800	6-27	33	16	8	19		7	22-25	47
SDSU	A	19-63	.302	6-19	.316	13-17	.765	18-25	43	18	8	17	9	2 5	18-39	57
at (rv/rv) Colorado State	1/14	20-49	.408	5-19	.263	13-18	.722	6-25	31	16	13	15	5		23-35	58
at SDSU	H	21-52	.404	6-21	.286	17-23	.739	9-19	28	16	11	9	5	6	28-37	65
Nevada	2/6	23-52	.442	10-19	.526	7-9	.778	10-25	35	22	14	16	4	4	28-37	65
SDSU	A	226-57	.456	5-15	.333	15-19	.789	7-27	34	17	9	9	5	8 2	28-44	72
at San Jose State	2/9	21-51	.412	9-26	.346	11-18	.611	8-25	33	13	10	17	1		22-40	62
at SDSU	H	25-40	.625	5-10	.500	21-27	.778	6-23	29	18	17	16	5	5	37-39	76
Air Force	2/12	24-49	.490	4-18	.222	12-15	.800	4-14	18	21	11	11	2	6	33-31	65

2021-22 STATISTICS

TEAM GAME-BY-GAME

Opponent	Site/Date	FG-FGA	Pct	3P-3PA	Pct	FT-FTA	Pct	Off-Def	Tot	PF	AT	TO	ST	BS	1st-2nd	Pts
at SDSU	Н	30-58	.517	7-14	.500	8-11	.727	11-20	31	14	19	8	8	1	42-33	75
Utah State	2/15	21-52	.404	5-18	.278	9-12	.750	11-17	28	11	14	15	2	3	34-22	56
SDSU	A	23-48	.479	9-20	.450	6-7	.857	6-20	26	16	14	11	7	4	30-31	61
at Fresno State	2/19	14-41	.341	6-20	.300	10-17	.588	9-20	29	12	7	14	2	4	20-24	44
(rv/rv) SDSU	A	22-48	.458	6-11	.545	7-11	.636	7-24	31	24	6	12	4	3	20-37	57
at (rv/rv) Boise State	2/22	17-50	.340	7-16	.438	17-26	.654	11-21	32	14	5	11	8	3	30-28	58
at (rv/rv) SDSU	Н	30-59	.508	5-15	.333	12-15	.800	12-24	36	14	14	10	13	2	36-41	77
San Jose State	2/25	19-48	.396	2-19	.105	12-14	.857	6-19	25	16	9	19	5	3	25-27	52
(rv/rv) SDSU	A	24-58	.414	12-22	.545	13-17	.765	10-30	40	18	10	10	5	6	44-29	73
at (rv/) Wyoming	2/28	23-58	.397	10-27	.370	10-15	.667	8-25	33	12	14	8	3	5	37-29	66
at (rv/rv) SDSU	Н	22-61	.361	5-20	.250	16-27	.593	10-34	44	20	9	14	6	5	27-27-6-5	65
Fresno State	3/4	19-56	.339	8-22	.364	18-26	.692	6-33	39	25	10	16	8	2	24-30-6-4	64

INDIVIDUAL GAME-BY-GAME (POINTS/REBOUNDS/ASSISTS)

	0 Keshad	2 Adam	3 Matt	4 Trey	5 Lamont	10 Keith	14 Cade	20 Chad	21 Jared	22 Tahirov	23 Joshua	24 Tyler	31 Nathan	33 Aguek	42 Triston	
Opponent	Johnson 4 (0 (0	Seiko	Bradley	Pulliam	Butler	Dinwiddie	Alger	Baker-Mazara	Barnett	Diabate	Tomaić	Broughton	Mensah	Arop	Broughton	
UC RIVERSIDE	4/2/0	0/4/1	23/2/1	15/4/1	5/1/1	0/0/0	CD	6/6/0	CD	1/2/0	4/1/1	CD	8/10/2	CD	CD	
at (rv/) Brigham Young	3/6/0	5/3/1	8/3/2	12/3/4	4/1/0	3/0/1	CD	2/1/0	CD	1/3/0	0/3/0	DNT	18/8/0	4/3/1	DNT	
ARIZONA STATE	10/3/2	6/1/0	12/8/1	4/6/4	14/3/3	2/0/0	CD	4/2/0	CD	0/0/0	3/1/0	CD	10/9/1	0/2/0	CD	
UT ARLINGTON	8/7/3	2/1/0	15/6/3	11/1/2	9/4/3	3/2/0	CD	2/0/1	CD	CD	9/4/0	CD	9/4/1	CD	CD	
vs. Georgetown#	8/4/0	5/2/0	18/7/3	7/1/8	16/2/3	3/0/0	0/0/0	0/1/0	0/0/0	8/3/0	0/1/0	DNT	4/6/0	4/3/0	DNT	
vs. (24/25) Southern California#	3/3/1	INJ	3/4/2	11/3/1	9/3/1	0/0/1	CD	0/0/0	CD	0/1/0	0/0/1	DNT	8/7/0	9/6/0	DNT	
LONG BEACH STATE	8/3/1	INJ	12/7/2	16/1/5	11/1/3	12/2/1	0/0/0	7/2/1	0/0/0	3/4/0	0/1/0	0/1/0	0/11/2	3/1/0	0/0/0	
at (24/24) Michigan	5/7/0	3/2/1	22/4/2	7/5/2	INJ	8/2/0	CD	7/1/0	CD	INJ	2/2/1	DNT	4/5/0	0/4/0	DNT	
CAL STATE FULLERTON	2/2/3	11/3/1	22/2/3	15/7/3	INJ	0/1/0	CD	5/3/2	CD	INJ	5/4/1	CD	6/9/2	INJ	CD	
vs. (/rv) Saint Mary's^	6/2/0	12/2/1	14/2/2	15/1/6	INJ	2/2/0	CD	3/1/0	DNT	CD	3/0/0	DNT	5/13/0	3/5/1	DNT	
UC SAN DIEGO	13/7/4	11/1/2	13/5/6	4/2/7	INJ	5/1/1	0/0/0	6/0/2	0/0/0	2/1/0	2/3/1	0/1/0	19/9/0	3/0/0	CD	
SAN DIEGO CHRISTIAN			Cance	led - due to	COVID-19-	related conce	rns within	the San Diego	Christian	men's baske	tball progr	am				
at UNLV*	10/11/0	4/7/3	17/7/0	INJ	INJ	1/2/2	CD	11/5/0	0/0/0	0/4/0	0/0/0	CD	10/7/1	9/8/0	CD	
(20/19) COLORADO STATE*	10/3/1	INJ	26/7/0	2/2/4	11/6/3	6/0/1	0/1/0	14/2/2	0/1/0	0/2/0	INJ	INJ	0/3/0	10/8/3	INJ	
at New Mexico*			Postp	oned - due t	o COVID-19)-related cond	erns with	in the San Dieg	jo State m	en's basketb	all progran	n				
BOISE STATE*	0/5/0	3/2/1	7/6/2	4/0/1	10/2/3	0/2/0	CD	INJ	CD	2/1/0	0/1/0	CD	10/9/0	1/2/2	CD	
UNLV*	4/7/1	4/2/1	27/6/4	11/2/2	9/0/1	0/1/0	2/0/0	2/2/1	2/1/0	2/5/0	7/3/1	0/1/0	8/5/1	2/3/1	0/0/1	
at Utah State*	7/2/0	6/1/0	19/6/6	0/3/0	4/1/5	CD	CD	15/0/2	CD	2/2/1	0/0/0	DNT	4/4/0	0/0/0	DNT	
NEW MEXICO*	14/10/2	7/0/1	14/5/3	3/4/6	9/6/4	0/0/0	0/0/0	8/2/0	2/0/1	5/3/0	5/2/1	0/0/0	5/3/1	INJ	0/0/0	
at Colorado State*	5/6/1	1/2/1	27/4/0	4/4/3	8/5/1	CD	CD	0/2/0	CD	4/4/0	0/1/0	DNT	4/7/2	4/8/0	DNT	
NEVADA*	7/5/1	2/1/2	26/7/3	9/1/3	7/0/2	CD	CD	0/2/0	CD	2/1/0	8/5/0	DNT	4/2/0	INJ	DNT	
at San Jose State*	8/6/0	3/1/0	28/7/1	6/1/3	4/0/3	CD	CD	8/2/0	CD	DNT	8/8/2	DNT	7/6/0	INJ	DNT	
AIR FORCE*	11/4/3	3/0/0	13/5/5	9/4/4	4/0/3	CD	CD	9/0/0	CD	9/5/0	4/2/0	DNT	14/6/2	0/1/0	CD	
UTAH STATE*	14/4/0	11/2/2	22/3/5	2/2/3	2/1/4	CD	CD	6/2/2	CD	0/1/0	2/1/2	CD	8/8/0	8/5/1	CD	
at Fresno State*	13/5/1	3/0/0	2/7/4	9/1/8	3/2/0	CD	CD	20/3/1	CD	0/0/0	7/2/0	DNT	4/3/0	0/0/0	DNT	
at Boise State*	5/3/0	2/1/0	12/6/5	4/1/1	5/0/0	DND	CD	7/1/0	CD	0/1/0	7/2/0	DNT	13/11/0	2/4/0	DNT	
SAN JOSE STATE*	14/5/3	3/2/1	15/0/3	13/1/0	4/2/2	DND	2/1/0	16/4/1	0/0/0	INJ	2/1/0	0/1/1	8/13/1	0/2/2	0/1/1	
at Wyoming*	6/3/0	9/2/1	30/5/4	14/5/3	6/5/1	DNT	CD	0/3/1	CD	2/1/0	0/0/0	DNT	6/9/0	0/4/0	DNT	
FRESNO STATE*	9/2/0	6/4/0	26/10/2	9/2/4	0/2/1	DND	CD	2/2/1	CD	5/7/0	0/3/0	CD	3/6/1	5/2/0	CD	

at Nevada*

Red indicates players started. CD — Did Not Play-Coach's Decision. DND - Did Not Dress. DNT - Did Not Travel. INJ — Did Not Play-Injured. SUSP - Suspension. Caps denotes home game. # - Anaheim Arena (Anaheim, Calif.). ^ - Footprint Center, (Phoenix, Ariz.).
* - Mountain West Game. ` - Mountain West Men's Basketball Championship (Thomas & Mack Center; Las Vegas, Nevada).

STARTING LINEUPS

F	F	G	G	G	W-L	Record As SDSU Starter	Season	Career*
Johnson	Mensah	Seiko	Bradley	Pulliam	4-2	Matt Bradley	20-7	20-7
Johnson	Mensah	Butler	Bradley	Pulliam	15-4	Lamont Butler	15-5	17-5
Johnson	Mensah	Seiko	Bradley	Dinwiddie Jr.	1-0	Keith Dinwiddie Jr.	1-0	1-0
						Keshad Johnson	20-7	20-7
						Nathan Mensah	20-6	71-18
						Trey Pulliam	19-7	42-12
						Adam Seiko	5-2	9-5

^{* -} Aztec career

INDIVIDUAL SUPERLATIVES

Category	San Diego State	Opponent
Points Scored	30, Matt Bradley at Wyoming (2-28-22)	27, AJ Walker, Air Force (2-13-22)
Field Goals	10, Matt Bradley - three times; last: at Wyoming (2-28-22)	10, AJ Walker, Air Force (2-13-22); Hunter Dickinson, Michigan (12-4-21)
Field Goals Attempted	20, Matt Bradley at Wyoming (2-28-22)	19, Bryce Hamilton, UNLV (1-1-22); Isaiah Mobley, USC (11-26-21)
Highest FG Percentage (min. 5 made)	.909 (10-11), Matt Bradley vs. UNLV (2-24-22)	.700 (7-10), Kimani Lawrence, Arizona State (11-18-21)
Highest FG Percentage (min. 10 made)	.909 (10-11), Matt Bradley vs. UNLV (2-24-22)	.625 (10-16), AJ Walker, Air Force (2-13-22) ; Hunter Dickinson, Michigan (12-4-21)
3-Point Field Goals Made	5, Matt Bradley at Wyoming (2-28-22); vs. Nevada (2-6-22)	6, Jake Kosakowski, UC San Diego (12-22-21)
3-Point Field Goals Attempted	9, Matt Bradley at Wyoming (2-28-22); vs. Nevada (2-6-22)	12, Marreon Jackson, Arizona State (11-18-21)
3-Point Field Goal Percentage (min. 4 made)	100.0 (4-4), Adam Seiko vs. Saint Mary's (12-17-21)	.800 (4-5) Caleb Houstan, Michigan (12-4-21)
3-Point Field Goal Percentage (min. 5 made)	.833 (5-6), Keshad Johnson vs. Utah State (2-15-22)	.667 (6-9) Jake Kosakowski, UC San Diego (12-22-21)
Free Throws	9, Matt Bradley at Colorado State (2-4-22)	9, Orlandon Robinson vs. Fresno State (3-4-22); Abu Kigab, Boise State (2-22-22)
Free Throws Attempted	12, Nathan Mensah at Brigham Young (11-12-21)	12, Orlando Robinson vs. Fresno State (3-4-22)
Free Throw Percentage (min. 7 made)	100.0 (7-7), Matt Bradley vs. UT Arlington (11-20-21)	100.0 (8-8); three times; last: Tyson Degenhart vs. Boise State (1-22-22)
Free Throw Percentage (min. 10 made)		
Offensive Rebounds	5 - four times; last Aguek Arop vs. Colorado State (1-8-22)	5 - five times; last: Graham Ike, Wyoming (2-28-22)
Defensive Rebounds	9 - four times; last Matt Bradley vs. Fresno State (3-4-22)	12, Justin Bean, Utah State (1-26-22)
Total Rebounds	13, Nathan Mensah vs. San Jose State (2-25-22); vs. Saint Mary's (12-17-21)	13, Justin Bean, Utah State (1-26-22)
Assists	8, Trey Pulliam at Fresno State (2-19-22), vs. Georgetown (11-25-21)	11, Hunter Maldonado at Wyoming (2-28-22)
Blocked Shots	4, Nathan Mensah vs. UNM (1-31-22), at UNLV (1-1-22), vs. G'town (11-25-21) 4, Kaodirichi Alobundu-Ehiogu, UT Arlington (11-20-21)
Steals	5, Nathan Mensah vs. New Mexico (1-31-22)	4 - three times; last:
Minutes Played	42:06, Keshad Johnson vs. Fresno State (3-4-22)	47:38, Orlando Robinson vs. Fresno State (3-4-22)

TEAM SUPERLATIVES

SDSU High	SDSU Low	Category	Opponent High	Opponent Low
80, vs. UNLV (2-24-22)	37, Boise State (1-22-22)	Points Scored	75, at Utah State (1-26-22)	42, Boise State (1-22-22)
33, UC San Diego (12-22-21)	16, Boise State (1-22-22); UT Arlington (11-20	0-21) Field Goals	28, at Michigan (12-4-21)	12, Colorado State (1-8-22)
65, at UNLV (1-1-22)	40, Air Force (2-12-22)	Field Goals Attempted	65, UT Arlington (11-20-21)	41, at Fresno State (2-19-22)
.625, Air Force (2-12-22)	.281, Boise State (1-22-22)	FG Percentage	.491, at Utah State (1-26-22)	.279, Colorado State (1-8-22)
12, at Wyoming (2-28-22)	2, UC Riverside (11-9-21)	3-Point Field Goals Made	11, at Michigan (12-4-21)	0, Long Beach State (11-30-21)
23, Michigan (12-4-21)	10, AFA (2-12-22); vs. SMC(12-17-21)	3-Point Field Goals Attempted	28, two times; last: at UNLV (1-1-22)	11, Long Beach State (11-30-21)
.700, vs. Saint Mary's (12-17-21)	.136, at Brigham Young (11-12-21)	3-Point Field Goal Percentage	.550, at Michigan (12-4-21)	.000, Long Beach State (11-30-21)
30, UT Arlington (11-20-21)	1, Boise State (1-22-22)	Free Throws Made	22, Colorado State (1-8-22)	5, at Michigan (12-4-21)
34, UT Arlington (11-20-21)	5, Boise State (1-22-22)	Free Throws Attempted	26 - three times; last: vs. Fresno State (3-4-22)	9 - three times; last: Nevada (2-6-22)
.882, UT Arlington (11-20-21)	.200, Boise State (1-22-22)	Free Throw Percentage	.889, UC San Diego (12-22-21)	.333, vs. Southern California (11-26-21)
19, at UNLV (1-1-22)	0, at Utah State (1-26-22)	Offensive Rebounds	17, UT Arlington (11-20-21)	3, UC Riverside (11-9-21)
36, at UNLV (1-1-22)	19, Nevada (2-6-22)	Defensive Rebounds	34, vs. Southern California (11-26-21)	14, Air Force (2-12-22); Colorado State (1-8-22)
55, at UNLV (1-1-22)	21, at Utah State (1-26-22)	Total Rebounds	49, vs. Southern California (11-26-21)	18, Air Force (2-12-22)
24, at Boise State (2-22-22); CSU (1-8-22)	8, UC San Diego (12-22-21)	Fouls	26, UT Arlington (11-20-21)	10, Boise State (1-22-22)
1 - three times; vs. Fresno State (3-4-22)	0 - 23 times; last: at Wyoming (2-28-22)	Fouled Out	2 - two times; last, Georgetown (11-25-21)	0 - 21 times; last: vs. Fresno State (3-4-22)
23, UC San Diego (12-22-21)	6 - 2 times; last: at UNLV (1-1-22)	Assists	20, at Utah State (1-26-22)	5 - three times; last: at Boise State (2-22-22)
17 - two times; last: at Colorado State (2-4-22)	6, at Boise State (2-22-22); vs. USC (11-26-21) Turnovers	19 - three times; last: San Jose State (2-25-22)	8, at Wyoming (2-28-22); vs. USC (11-26-21)
8 - four times; last: New Mexico (1-31-22)	1, Utah State (2-15-22); at BYU (11-12-21)	Blocked Shots	7 - two times; last: at UNLV (1-1-22)	0, two times; last: CSUF (12-8-21)
13 - two times; last: San Jose State (2-26-22)	4 - three times; last: at Boise State (2-22-22)	Steals	9 - three times; last: at Utah State (1-26-22)	1, at Brigham Young (11-12-21)
45 (1st), UC San Diego (12-22-21)	14 (2nd), Boise State (1-22-22)	Points/Half	43 (2nd), at Utah State (1-26-22)	17 (2nd), Colorado State (1-8-22)
.636 (1st), Air Force (2-12-22)	.214 (1st), at Colorado State (2-4-22)	FG Percentage/Half	.632 (1st), Air Force (2-12-22)	.238 (2nd), Colorado State (1-8-22)
5, Colorado State (1-8-22))	1 - six times; last: vs. Fresno State (3-4-22)	Double-Figure Scorers	4, at Wyoming (2-28-22); at Utah State (1-26-22)	0, Long Beach State (11-30-21)
+17, Colorado State (1-8-22)	-16, vs. Southern California (11-26-21)	Rebound Margin	+16, vs. Southern California (11-26-21)	-17, Colorado State (1-8-22)
+19, vs. UNLV (2-24-22)	-10, at Boise Staet (2-22-22)	Halftime Scoring Margin	+10, Boise State (2-22-22)	-19, vs. UNLV (2-24-22)

BIGGEST LEADS/TIME IN LEAD/SPECIALTY STATISTICS

				SDSU Big	Opp Big			SDSU in	Opp in		Po	iint	Off	TO _s	2nd	Ch.	Ве	ench
Date	Opponent	SDSI	U Result	Lead	Lead	Ties	LC	Lead	Lead	Tied	SD	Орр	SD	Орр	SD	Орр	SD	Орр
Nov. 9	UC RIVERSIDE	W	66-53	13	5	5	6	! 30:29	5:49	3:42	24	22	17	11	12	5	16	11
Nov. 12	at Brigham Young	L	60-66	3	6	10	5	4:02	27:28	8:30	28	32	8	13	10	17	14	19
Nov. 18	ARIZONA STATE	W	65-63	7	9	6	10	23:48	13:06	3:06	28	24	17	8	7	16	15	9
Nov. 20	UT ARLINGTON	W	68-62	10	5	4	2	! 31:10	6:41	2:09	16	28	14	20	11	13	16	25
Nov. 25	vs. Georgetown#	W	73-56	18	4	6	4	! 29:03	5:17	5:40	32	22	18	8	14	10	20	5
Nov. 26	vs. Southern California#	L	43-58	6	17	1	3	11:28	27:58	0:34	26	32	6	6	7	18	9	4
Nov. 30	LONG BEACH STATE	W	72-47	28	1	4	6	! 36:08	2:50	1:02	24	32	11	11	10	10	25	20
Dec. 4	at Michigan (D)	L	58-72	3	21	3	7	5:12	31:03	3:45	22	30	10	15	7	12	17	16
Dec. 8	CAL STATE FULLERTON	W	66-56	14	0	3	0	! 38:30	0:00	1:30	22	20	21	9	5	6	10	18
Dec. 17	vs. Saint Mary's@	W	63-53	11	5	8	5	! 27:12	6:42	6:06	30	28	7	14	12	11	- 11	16
Dec. 22	UC SAN DIEGO	W	78-57	27	0	0	0	! 39:40	0:00	0:20	36	22	21	11	7	2	18	21
Jan. 1	at UNLV* (D)	W	62-55	10	7	3	5	23:05	15:23	1:32	30	16	10	5	16	5	20	9
Jan. 8	COLORADO STATE* (D)	W	79-49	30	3	6	6	! 30:24	3:42	5:54	34	14	22	9	15	8	30	11
Jan. 22	BOISE STATE*	L	37-42	2	- 11	4	4	4:26	31:16	4:18	20	16	17	- 11	6	5	6	3
<u>Jan. 24</u>	UNLV*	W	80-55	28	0	0	0	! 39:15	0:00	0:45	48	20	18	10	11	5	21	17
Jan. 26	at Utah State*	L	57-75	1	18	1	4	0:55	38:27	0:38	26	32	12	16	0	9	23	16
Jan. 31	NEW MEXICO*	W	72-47	28	0	0	1	! 39:25	0:00	0:35	30	16	17	6	4	7	27	26
Feb. 4	at Colorado State*	L	57-58	1	20	2	2	0:05	35:23	4:32	22	24	18	10	12	6	9	14
Feb. 6	NEVADA* (D)	W	65-63	11	5	11	5	17:34	18:51	3:35	22	20	15	9	8	9	12	8
Feb. 10	at San Jose State*	W	72-62	15	0	0	0	! 39:48	0:00	0:12	38	24	22	6	6	9	19	1
Feb. 12	AIR FORCE* (D)	W	76-64	18	1	7	8	! 34:12	2:07	3:41	38	36	15	15	9	7	25	4
Feb. 15	UTAH STATE*	W	75-56	22	6	6	5	! 29:11	6:02	4:47	36	26	23	11	12	10	27	9
Feb. 19	at Fresno State*	W	61-44	18	7	2	1	! 27:01	9:37	3:22	20	14	14	8	7	11	30	7
Feb. 22	at Boise State*	L	57-58	6	12	4	5	9:53	27:53	2:14	20	14	13	17	11	15	18	17
Feb. 25	SAN JOSE STATE*	W	77-52	26	0	1	0	! 39:11	0:00	0:49	40	28	18	8	13	2	23	4
Feb. 28	at Wyoming*	W	73-66	11	5	2	2	! 33:43	4:19	1:58	18	22	11	8	12	9	11	12
Mar. 4	FRESNO STATE*	W-2ot	65-64	10	5	5	12	35:18	10:41	14:01	24	20	16	9	12	7	18	10

Caps denotes home game. ! - Game in which San Diego State never trailed in the second half. D - Game what was played during the day. # - Paycom Wooden Legacy. @ - Footprint Center (Phoenix, Ariz.). * — Mountain West Game. ` - Mountain West Men's Basketball Championship (Thomas & Mack Center; Las Vegas, Nevada).

LARGEST LEADS/DEFICITS

LEADS AND DEFICITS	SEASON	MOUNTAIN WEST GAME
SDSU Biggest Halftime Lead	19, vs. UNLV (1-25-22)	19, vs. UNLV (1-25-22)
SDSU Biggest Halftime Lead Lost	1, vs. Nevada (2-8-22), vs. Boise State (1-22-22)	3, vs. Fresno State (3-3-22)
SDSU Biggest Halftime Lead Lost in a Loss	1, vs. Boise State (1-22-22)	1, vs. Boise State (1-22-22)
SDSU Biggest Halftime Deficit	10, at Boise Staet (2-22-22)	10, at Boise Staet (2-22-22)
SDSU Biggest Halftime Deficit Overcome	10, at Boise Staet (2-22-22)	10, at Boise Staet (2-22-22)
SDSU Biggest Halftime Deficit Overcome for Victory	2, vs. Arizona State (11-18-21)	none
SDSU Biggest Lead	30, vs. Colorado State (1-8-22)	30, vs. Colorado State (1-8-22)
SDSU Biggest Lead Lost	10, vs. Fresno State (3-3-22)	10, vs. Fresno State (3-3-22)
SDSU Biggest Lead Lost in a Loss	6, at Boise Staet (2-22-22) vs. Southern California (11-26-21)	6, at Boise Staet (2-22-22)
SDSU Biggest Deficit	21, at Michigan (12-4-21)	20, at Colorado State (2-4-22)
SDSU Biggest Deficit Overcome	20, at Colorado State (2-4-22)	20, at Colorado State (2-4-22)
SDSU Biggest Deficit Overcome in a Victory	13, vs. Nevada (2-6-22)	13, vs. Nevada (2-6-22)

MISCELLANEOUS STATISTICS

	SDSU Team	Leader		Games With					Double-Doubles	
SEASON	Points	Rebounds	Assists	10+ Pts	20+Pts	30+Pts	10+Rebs	10+Ast	Point/Reb.	Point/Ast.
Cade Alger										
Aguek Arop		2								
Chad Baker-Mazara	2			5	1					
Jared Barnett										
Matt Bradley	16	5	12	23	11	1	1		1	
Triston Broughton										
Tyler Broughton										
Lamont Butler	2		2	5						
Tahirou Diabate										
Keith Dinwiddie Jr.				1						
Demarshay Johnson Jr.										
Keshad Johnson	1	5	3	9			2		2	
Jaedon LeDee										
Nathan Mensah	5	14	1	7			5		1	
Trey Pulliam	3		15	10						
Adam Seiko		·	1	4	·	·	·			
Joshua Tomaić	•	1	·	·					·	
Max Wilson		-			-					

CAREER	SDSU Team	Leader		Games With					Double-Doubles-	
CAREER	Points	Rebounds	Assists	10+ Pts	20+Pts	30+Pts	10+Rebs	10+Ast	Point/Reb.	Point/Ast.
Cade Alger										
Aguek Arop		4	3	4						
Chad Baker-Mazara	2			10	3					
Jared Barnett										
Matt Bradley	16	5	12	94	34	1	4		4	
Triston Broughton										
Tyler Broughton										
Lamont Butler	2		3	10						
Tahirov Diabate				26	1		5		3	
Keith Dinwiddie Jr.				2						
Demarshay Johnson Jr.										
Keshad Johnson	1	5	3	11			2		2	
Jaedon LeDee										
Nathan Mensah	6	33	1	27			14		6	
Trey Pulliam	3	1	35	18						
Adam Seiko			1	7						
Joshua Tomaić	•	1	1	3		·	•			
May Wilson	-		-	•		-	•			

SEASON BESTS

DUNKS Seas	son	Gm. High
Keshad Johnson	. 29	4
Nathan Mensah	. 26	4
Chad Baker-Mazara	8	2
Lamont Butler	7	2
Aguek Arop	4	2
Tahirou Diabate		3
Joshua Tomaic	3	2
Matt Bradley	1	<u>1</u>
TOTAL	82	7
TOP SCORING PERFORMANCES		
Matt Bradley at Wyoming* (2-28-22)		
Matt Bradley at San Jose State* (2-9-22)		28
Matt Bradley at Colorado State* (2-4-22)		
Matt Bradley vs. UNLV* (1-24-22)		
Matt Bradley vs. Fresno State* (3-3-22)		
Matt Bradley vs. Nevada* (2-6-22)		
Matt Bradley vs. Colorado State* (1-8-22)		
Matt Bradley vs. UC Riverside (11-9-21)		
Matt Bradley vs. Utah State* (2-15-22)		
Matt Bradley vs. Cal State Fulleron (12-8-21)		
Matt Bradley at Michigan (12-4-21)		
Chad Baker-Mazara at Fresno State* (2-19-22)		20
Matt Bradley at Utah State (1-26-22)		19
Nathan Mensah vs. UC San Diego (12-22-21)		19

TOP REBOUNDING PERFORMANCES
Nathan Mensah vs. San Jose State* (1-25-22)
Nathan Mensah vs. Saint Mary's (12-17-21)
Nathan Mensah at Boise State* (2-22-22)
Keshad Johnson at UNLV* (1-1-22)
Nathan Mensah vs. Long Beach State (11-30-21)11
Matt Bradley vs. Fresno State* (3-3-22)
Keshad Johsnon vs. New Mexico* (1-31-22)
Nathan Mensah vs. UC Riverside (11-9-21)
Nathan Mensah at Wyoming* (2-28-22)9
Nathan Mensah vs. Boise State* (1-22-22)9
Nathan Mensah vs. UC San Diego (12-22-21)9
Nathan Mensah vs. Cal State Fulleron (12-8-21)9
Nathan Mensah vs. Arizona State (11-18-21)9
TOP ASSISTS PERFORMANCES
Trey Pulliam at Fresno State* (2-19-22)8
Trey Pulliam vs. Georgetown (11-25-21)8
Trey Pulliam vs. UC San Diego (12-22-21)7
Trey Pulliam vs. New Mexico* (1-31-22)6
Matt Bradley at Utah State (1-26-22)6
Matt Bradley vs. UC San Diego (12-22-21)6
Trey Pulliam vs. Saint Mary's (12-17-21)6
TOP 3-POINT FG PERFORMANCES
Matt Bradley at Wyoming * (2-28-22)5
Matt Bradley vs. Nevada* (2-6-22)5

Chad Baker-Mazara at Fresno State* (2-19-22)	4
Matt Bradley vs. Utah State* (2-15-22)	
Matt Bradley at San Jose State* (2-9-22)	4
Matt Bradley at Colorado State* (2-4-22)	
Matt Bradley vs. Colorado State* (1-8-22)	
Adam Seiko vs. Saint Mary's (12-17-21)	
, , , , , , , , , , , , , , , , , , , ,	
TOP STEALS PERFORMANCES	
Nathan Mensah vs. New Mexico* (1-31-22)	5
Lamont Butler vs. San Jose State* (1-25-22)	
Lamont Butler at San Jose State* (2-9-22)	4
Lamont Butler vs. Colorado State*(1-8-22)	
Aguek Arop at UNLV* (1-1-22)	4
Trey Pulliam vs. Cal State Fulleron (12-8-21)	4
•	
GAMES MISSED	
Lamont Butler	5
Aguek Arop	
Tahirou Diabate	
Keith Dinwiddie Jr	4
Adam Seiko	3
Chad Baker-Mazara	
Jared Barnett	

Joshua Tomaic . TOTAL

SEASON/CAREER HIGHS

#0 • KESHAD JOHNSON

	Season	Career
Points	14 - 3x; last: vs. SJSU*, 2-25-22	15 vs. Wyoming*, 1-30-21
Rebounds	11 at UNLV*, 1-1-22	13 vs. San Jose State*, 2-8-21
Assists	4 vs. UC San Diego, 12-22-21	4 vs. UC San Diego, 12-22-21
Steals	3 at Colorado State*, 2-4-22	3 - 2x; last: at Colorado State*, 2-4-22
Blocked Shots	2 vs. Nevada*, 2-6-22	2 - 2x; last: vs. Nevada*, 2-6-22
Minutes	42:06 vs. Fresno State*, 3-3-22	42:06 vs. Fresno State*, 3-3-22
10+ Scoring Games	9 times (9-0)	11 times (11-0)
10+ Rebounding Games	2 times (2-0)	4 times (4-0)
Double-Doubles	2 times (2-0)	2 times (2-0)

#2 • ADAM SEIKO

	Season	Career
Points	12 vs. Saint Mary's, 12-17-21	14 at Air Force*, 1-22-21
Rebounds	7 at UNLV*, 1-1-22	7 at UNLV*, 1-1-22
Assists	3 at UNLV*, 1-1-22	5 - 2x; last: vs. San Jose State*, 2-8-21
Steals	2 vs. Cal State Fullerton, 12-8-21	3 vs. Jackson State, 11-27-18
Blocked Shots		1 at New Mexico*, 2-5-19
Minutes	38:06 at UNLV*, 1-1-22	38:06 at UNLV*, 1-1-22
10+ Scoring Games	4 times (4-0)	7 times (6-1)

#3 • MATT BRADLEY

	Season	Career
Points	30 at Wyoming* (2-28-22)	30 at Wyoming* (2-28-22)
Rebounds	10 vs. Fresno State*, 3-3-22	10 - 4x; last: vs. Fresno State*, 3-3-22
Assists	6 - 2x; last: at Utah State.*, 1-26-22	6 - 4x; last: vs. UC San Diego, 12-22-21
Steals	3 - 2x; last: at Fresno State*, 2-19-22	4 vs. Colorado~, 2-13-21
Blocked Shots	1 - 6x; last: vs. Fresno State*, 3-3-22	2 - 2x; last: vs. San Francisco~, 12-5-18
Minutes	39:09 vs. Fresno State*, 3-3-22	42 vs. Washington~, 1-11-20
20+ Scoring Games	11 times (9-2)	34 times (18-16)
10+ Scoring Games	23 times (19-4)	94 times (44-50)
Double-Doubles	1 time (1-0)	4 times (2-2)

#4 • TREY PULLIAM

	Season	Career
Points	16 vs. Long Beach State, 11-30-21	18 - 3x; last vs. Boise State*, 2-25-21
Rebounds	7 vs. Cal State Fullerton, 12-8-21	7 vs. Cal State Fullerton, 12-8-21
Assists	8 - 2x; last: at Fresno State*, 2-19-22	8 - 3x; last: at Fresno State*, 2-19-22
Steals	4 vs. Cal State Fullerton, 12-8-21	4 - 2x; last: vs. Cal State Fullerton, 12-8-21
Blocked Shots	1 - 3x; last: vs. New Mexico*, 1-31-22	1 - 4x; last: vs. New Mexico*, 1-31-22
Minutes	38:45 vs. Fresno State*, 3-3-22	38:45 vs. Fresno State*, 3-3-22
10+ Scoring Games	10 times (8-2)	18 times (16-2)

#5 • LAMONT BUTLER

	Season	Career
Points	16 vs. Georgetown, 11-25-21	16 vs. Georgetown, 11-25-21
Rebounds	6 - 2x; last: vs. New Mexico*, 1-31-22	6 - 2x; last: vs. New Mexico*, 1-31-22
Assists	4 - 2x; last: vs. Utah State*, 2-15-22	6 vs. Wyoming*, 1-28-21
Steals	4 - 3x; last: vs. San Jose State*, 2-25-22	5 at Utah State*, 1-16-21
Blocked Shots	1 - 4x; last: at Utah State.*, 1-26-22	1 - 4x; last: at Utah State.*, 1-26-22
Minutes	35:16 at San Jose State*, 2-9-22	35:16 at San Jose State*, 2-9-22
10+ Scoring Games	5 times (4-1)	10 times (8-2)
Steals Blocked Shots Minutes	4 - 3x; last: vs. San Jose State*, 2-25-22 1 - 4x; last: at Utah State.*, 1-26-22 35:16 at San Jose State*, 2-9-22	5 at Utah State*, 1-16-21 1 - 4x; last: at Utah State.*, 1-26-22 35:16 at San Jose State*, 2-9-22

#10 • KEITH DINWIDDIE JR.

	Season	Career
Points	12 vs. Long Beach State, 11-30-21	13 at Air Force*, 1-22-21
Rebounds	2 - 6x; last: vs. Boise State*, 1-22-22	2 - 6x; last: vs. Boise State*, 1-22-22
Assists	2 at UNLV*, 1-1-22	2 - 2x; last: at UNLV*, 1-1-22
Steals	1 - 4x; last at Michigan, 12-4-21	2 at Air Force*, 1-24-21
Blocked Shots		
Minutes	21:03 vs. Long Beach State, 11-30-21	21:03 vs. Long Beach State, 11-30-21
10+ Scoring Games	1 time (1-0)	3 times (3-0)
Rebounds Assists Steals Blocked Shots Minutes	2 - 6x; last: vs. Boise State*, 1-22-22 2 at UNLV*, 1-1-22 1 - 4x; last at Michigan, 12-4-21 21:03 vs. Long Beach State, 11-30-21	2 - 6x; last: vs. Boise State*, 1-22-22 2 - 2x; last: at UNLV*, 1-1-22 2 at Air Force*, 1-24-21 21:03 vs. Long Beach State, 11-30-21

#14 • CADE ALGER

	Season	Career
Points	2 - 2x; last: vs. San Jose State*, 2-25-22	2 6 vs. Wyoming*, 1-30-21
Rebounds	1 - 2x; last: vs. San Jose State*, 2-25-22	2 2 at Air Force*, 1-24-21
Assists		
Steals	1 vs. Long Beach State, 11-30-21	1 vs. Long Beach State, 11-30-21
Blocked Shots	1 vs. UNLV*, 1-24-22	1 vs. UNLV*, 1-24-22
Minutes	2:53 vs. Long Beach State, 11-30-21	4 vs. Saint Katherine, 12-2-20

#20 • CHAD BAKER-MAZARA

	Season	Career
Points	20 at Fresno State*, 2-19-22	23 at Fordham#, 1-27-21
Rebounds	6 vs. UC Riverside, 11-9-21	6 - 2x; last :vs. UC Riverside, 11-9-21
Assists	2 - 5x; last: vs. Utah State*, 2-15-22	5 vs. Rhode Island#, 1-20-21
Steals	3 vs. New Mexico*, 1-31-22	3 - 4x; last: vs. New Mexico*, 1-31-22
Blocked Shots	2 - 4x; last: at San Jose State*, 2-9-22	3 vs. Rhode Island#, 2-27-21
Minutes	20:42 at Fresno State*, 2-19-22	34 vs. Rhode Island#, 1-20-21
10+ Scoring Games	4 times (3-1)	9 times (7-2)

#21 • JARED BARNETT

	Season	Career
Points	2 - 2x; last: vs. New Mexico*, 1-31-22	2 - 5x; last: vs. New Mexico*, 1-31-22
Rebounds	1 - 2x; last: vs. UNLV*, 1-24-22	1 - 4x; last: vs. UNLV*, 1-24-22
Assists	1 vs. New Mexico*, 1-31-22	1 - 7x; last: vs. New Mexico*, 1-31-22
Steals	1 vs. UNLV*, 1-24-22	1 - 5x; last: vs. UNLV*, 1-24-22
Blocked Shots		•
Minutes	3:13 vs. New Mexico*. 1-31-22	4 - 3x: last: at Air Force*. 1-22-21

#22 • TAHIROU DIABATE

	Season	Career
Points	9 vs. Air Force*, 2-12-22	25 at Pepperdine@, 1-25-20
Rebounds	7 vs. Fresno State*, 3-3-22	11 vs. Santa Clara@, 2-15-18
Assists	1 at Utah State.*, 1-26-22	2 - 2x; last vs. Pacific@, 1-16-20
Steals	1 - 2x; Last: vs. Utah State*, 2-15-22	4 vs. Ball State@, 12-25-19
Blocked Shots	1 - 11x; last: vs. Fresno State*, 3-3-22	4 - 2x; last: at Saint Mary's@, 1-30-20
Minutes	22:23 vs. Fresno State*, 3-3-22	38 at Santa Clara@, 1-6-18
20+ Scoring Games		1 time (0-1)
10+ Scoring Games		26 times (7-19)
Double-Doubles		3 times (0-3)

#23 • JOSHUA TOMAIC

	Season	Career
Points	9 vs. UT Arlington, 11-20-21	12 vs. San Jose State*, 2-8-21
Rebounds	8 at San Jose State*, 2-9-22	8 - 2x; last: at San Jose State*, 2-9-22
Assists	2 - 2x; last: vs. Utah State*, 2-15-22	3 vs. UC Irvine, 11-27-20
Steals	1 - 5x; last: at Wyoming* (2-28-22)	3 vs. Pepperdine, 12-6-20
Blocked Shots	3 vs. UC Riverside, 11-9-21	3 vs. UC Riverside, 11-9-21
Minutes	29:20 vs. Cal State Fullerton, 12-8-21	29:20 vs. Cal State Fullerton, 12-8-21
10+ Scoring Games		3 times (2-1)

#31 • NATHAN MENSAH

	Season	Career
Points	19 vs. UC San Diego, 12-22-21	19 vs. UC San Diego, 12-22-21
Rebounds	13 vs. Saint Mary's, 12-17-21	15 at Arizona State, 12-10-20
Assists	2 - 5x; last: vs. Air Force*, 2-12-22	4 vs. San José State*, 3-2-19
Steals	5 vs. New Mexico*, 1-31-22	5 vs. New Mexico*, 1-31-22
Blocked Shots	4 -3x; last: vs. New Mexico*, 1-31-22	6 vs. Saint Mary's, 12-22-20
Minutes	34:12 vs. Utah State*, 2-15-22	34:12 vs. Utah State*, 2-15-22
10+ Scoring Games	7 times (4-3)	27 times (22-5)
10+ Rebounding Games	4 times (3-1)	13 times (12-1)
Double-Doubles	1 time (0-1)	6 times (5-1)

#33 • AGUEK AROP

	Season	Career
Points	10 vs. Colorado State*, 1-8-22	14, at Air Force*, 1-22-21
Rebounds	8 - 3x; last: at Colorado State*, 2-4-22	8 - 3x; last: at Colorado State*, 2-4-22
Assists	3 vs. Colorado State*, 1-8-22	3 - 5x; last: vs. Colorado State*, 1-8-22
Steals	4 at UNLV*, 1-1-22	4 - 2x; last:: at UNLV*, 1-1-22
Blocked Shots	2 - 2x; last: at Wyoming* (2-28-22)	2 - 8x; last: at Wyoming* (2-28-22)
Minutes	26:23 vs. Colorado State*, 1-8-22	26:23 vs. Colorado State*, 1-8-22
10+ Scoring Games	1 time (1-0)	5 times (4-1)

* - Mountain West game; ^ - Mountain West Tournament game; + - at Maryland; # - at Duquesne; @ - at Portland; ~ - at California.

LARGEST SAN DIEGO STATE RUNS (18 runs of at least 10-0)

_	_				SDSU First	•••	SDSU	SDSU	SDSU	Орр.	Орр.	Орр.	San Diego State
Date	Opponent	Run		e Elapsed	Scored	Scored	FGM-A	3FG-A	FTM-A	FGM-A	3FG-A	FTM-A	Points By:
Nov. 18	ARIZONA STATE	12-0	2nd	3:43	16:32	12:49	4-5	2-2	2-4	0-4	0-1	0-0	Butler 6, Seiko 3, Mensah 2, Pulliam 1
Nov. 25	vs. Georgetown#	10-0	2nd	1:45	16:43	14:58	4-6	2-2	0-0	0-1	0-0	0-0	Butler 8, Arop 2
Nov. 30	LONG BEACH STATE	11-0	1 st	6:48	13:28	6:40	4-11	1-4	2-2	0-7	0-2	0-0	Pulliam 4, Butler 3, Dinwiddie Jr. 2,
													Baker-Mazara 2
Dec. 17	vs. Saint Mary's@	11-0	1st	5:12	13:50	8:38	5-11	1-1	0-0	0-5	0-3	0-2	Tomaic, 3, Arop 2, Dinwiddie Jr. 2,
													Mensah 2, Pulliam 2
Dec. 22	UC SAN DIEGO	10-0	1 st	3:02	4:07	1:05	4-6	1-1	1-1	0-2	0-1	0-0	Bradley 3, Mensah 3, Johnson 2,
													Tomaic 2
Dec. 22	UC SAN DIEGO	14-0	2nd	7:53	11:36	3:43	5-12	2-5	2-4	0-6	0-0	0-0	Bradley 5, Pulliam 4, Arop 3, Mensah 2
Jan. 8	COLORADO STATE* (D)	10-0	2nd	4:57	18:02	13:05	4-4	2-2	0-0	0-4	0-4	0-0	Bradley 8, Butler 2
Jan. 8	COLORADO STATE* (D)	14-0	2nd	4:16	4:16	N/A	5-7	2-2	2-2	0-4	0-3	0-0	Baker-Mazara 7, Dinwiddie 3, Bradley 2,
													Johnson 2
Jan. 22	BOISE STATE*	13-0	2nd	8:44	9:48	1:04	6-11	1-3	0-2	0-6	0-2	0-1	Butler 5, Bradley 4, Mensah 4
Jan. 24	UNLV*	11-0	1st	2:16	10:05	7:49	6-8	1-2	0-0	0-3	0-1	0-0	Bradley 5, Butler 4, Mensah 2, Johnson 2
Jan. 31	NEW MEXICO*	11-0	1st	5:02	7:20	2:18	5-6	1-2	0-0	0-4	0-2	0-0	Bradley 7, Johnson 4
Feb. 4	at Colorado State*	13-0	2nd	1:57	2:06	0:09	4-4	1-1	4-4	0-4	0-0	0-0	Bradley 5, Butler 5, Johnson 3
Feb. 6	NEVADA* (D)	12-0	1st	7:10	7:40	0:30	3-9	1-3	5-8	0-8	0-4	0-0	Bradley 8, Tomaic 4
Feb. 12	AIR FORCE* (D)	12-0	2nd	4:59	17:43	12:44	5-7	0-0	2-3	0-4	0-3	0-0	Mensah 6, Butler 4, Bradley 2
Feb. 15	UTAH STATE*	12-0	1st	4:08	8:01	3:53	5-7	0-0	2-2	0-2	0-1	0-0	Bradley 6, Arop 2, Baker-Mazara 2,
													Tomaic 2
Feb. 19	at Fresno State*	10-0	2nd	2:41	15:59	13:18	4-4	2-2	0-1	0-3	0-2	0-0	Mensah 4, Baker-Mazara 3, Johnson 3
Feb. 19	at Fresno State*	11-0	1st	3:09	9:05	5:56	5-6	1-1	0-0	0-3	0-1	0-0	Baker-Mazara 5, Johnson 4, Pulliam 2
Mar. 3	FRESNO STATE*	11-0	1st	4:10	14:54	10:44	4-6	2-3	1-1	0-2	0-1	0-0	Arop 5, Pulliam 3, Seiko 3
											• •	- 0	p -,

Caps denotes home game. D - Game what was played during the day. # - Paycom Wooden Legacy. @ - Footprint Center (Phoenix, Ariz.). * — Mountain West Game. ` - Mountain West Men's Basketball Championship (Thomas & Mack Center; Las Vegas, Nevada).

MISCELLANEOUS STATISTICS

San Diego State's Record When...

	2021-22	Dutcher	SDSU	
Category	Season	Era	Streak	Note
Home	14-1	67-9	Won 7	SDSU is 23-1 in its last 24, 41-4 in its last 45 and 50-5 in its last 55 home games; 16-game homecourt win streak snapped vs. Boise State (1-22-22)
Away	4-5	30-21	Won 1	SDSU is 22-7 in its last 29 road games and 85-50 in its last 135 road games; Aztecs are 82-40 in last 122 road games vs. non-AP top 25 teams.
Neutral	2-1	18-8	Won 1	Aztecs have won 51 of the last 76 games at neutral sites (51-26); Won three of last six meetings with AP Top 25 teams
Scoring First	15-4	81-18	Won 3	SDSU is 198-52 in its last 250 games in which it has scored first. Last loss: at Boise State (2-22-22)
Opponent Scores First	5-3	35-20	Won 3	SDSU is 24-8 in its last 32 and 106-46 in its last 152 games in which the opponent has scored first
Leading at Half	19-1	102-12	Won 10	SDSU is 33-1 in its last 34; 71-4 in its last 75 and 165-20 in its last 185 games when ahead at half; 135-8 in last 143 at home when leading at half
Trailing at Half Tied at Half	1-6	12-24 1-2	Lost 5 Won 1	SDSU is 17-35 the last 52 times trailing at the half and 43-64 since the start of '10-11 SDSU is 8-5 in last 13 games that have been tied at half
ileu ul liuli		1-2	WUII I	ו אנטו ווז כיט מו טכער Inguillus inun iluve been neu ui nun
Leading with 5:00 Left	18-0	107-7	Won 34	Won 360 of last 372; 164-game winning streak snapped vs. Boise (2-27-16); Last loss before 164-game winning streak: at UW (1-9-10); 35-game streak snapped vs. CSU (1-2-21)
Trailing with 5:00 Left	2-6	6-28	Won 1	SDSU is 13-71 in its last 84; Last wins: vs. Fresno State (3-4-22), vs. Arizona State (11-18-21)
Tied with 5:00 Left In Overtime	0-1 1-0	3-3 2-0	Lost 2 Won 5	SDSU is 6-6 in last 12 outings SDSU is 23-2 in its last 25 in OT; Last loss: at Cincinnati (12-17-14); Won last nine OT home games
iii Overiiiie	1-0	2-0	WUILD	10 to 23-2 in instast 23 in Or, tast install in (12-17-14), World last line Or nonine gaines
SDSU Outrebounds Opp.	17-1	83-10	Won 6	SDSU is 35-1 in its last 36; 52-2 in its last 54; 114-17 in its last 131 and 224-36 in its last 260 games
SDSU is Outrebounded	2-6	28-27	Lost 1	SDSU is 18-12 in its last 30 and 68-57 in its last 125 games when outrebounded; Last win: at Fresno State (2-19-22)
SDSU Commits Fewer TOs	13-2	82-14	Won 7	SDSU is 54-8 in its last 62 and 127-21 in its last 148 when committing fewer turnovers. Last loss: vs. Boise State (1-22-22)
Opp. Commits Fewer TOs SDSU More FT Attempts	3-3 12-1	24-21 73-7	Won 1 Won 9	SDSU is 87-55 in its last 142 games when committing more turnovers; Last win: at Wyoming (2-28-22) SDSU is 44-2 in its last 46 and 211-32 in its last 243 games in the category. Last loss: at Michigan (12-4-21)
Opp. More FT Attempts	7-6	39-26	Lost 1	SDSU is 82-57 in its last 139 games in this category. Last win: at Fresno State (2-19-22)
SDSU Shoots Better than Opp.	18-2	99-7	Won 3	SDSU is 17-1 in last 18; 71-3 in last 74; 101-7 in last 108; 261-17 in last 278 with higher FG pct. Last loss: at Boise State (2-22-22)
Opp. Shoots Better than SDSU SDSU Shoots 50% or Better	2-5 5-0	16-31 42-1	Won 1 Won 30	SDSU is 50-79 since the start of '10-11 when the opponent has a higher FG pct.; Last win: vs. Nevada (2-6-22) 70-aame win streak snapped at California (12-8-18). Won 90 straight at home when FG pct. >= 50.0 pct. (last loss: UNLV, 1-26-02)
SDSU Shoots Between 40-50%	11-2	54-17	Won 1	Since March 3, 2010, SDSU is 149-35 overall and 79-10 at home
SDSU Shoots 40% or Less	4-5	20-20	Won 1	SDSU is 150-27 when shooting 38.9 pct. or better (since Jan. 31, 2015); SDSU is 115-8 since Feb. 22, 2012, at home, when shooting at least 38.9 pct.
Opp. Shoots 50% or Better	4.4	2-11 36-20	Lost 1	Last win: at Air Force (1-22-21) Last loss: at Colorado State (2-4-22); Last win: vs. Utah State (2-15-22)
Opp. Shoots Between 40-50% Opp. Shoots 40% or Less	4-4 16-3	78-7	Won 4 Won 3	SDSU is 56-4 in last 60; 287-37 in last 324 times the opponent has shot 40 pct. or less;. Last loss: at Boise State (2-22-22)
Opp. Shoots 35% or Less	7-2	37-2	Won 1	Had won 35 straight until vs. Boise State (1-22-22); Prior last loss in the category was at CSU (2-25-17); SDSU 34-1 in last 35 gms. at Viejas dating back to 12-18-15 (GCU)
SDSU Bench Outscores Opp.	15-5	71-16	Won 2	SDSU is 50-8 in its last 58 and 198-40 in this category since the beginning of the 2010-11 season; Aztecs are 166-36 in last 202 games
Opp. Bench Outscores SDSU	5-2	43-21	Won 1	SDSU is 99-55 in this category since the beginning of the 2010-11 season
SDSU Scores Less Than 60	0-6	1-15	Lost 9	SDSU is 24-43 in its last 67 games when scoring less than 60 points; Last win: vs. San Jose State (12-8-19)
SDSU Scores At Least 60 & Less Than 70		33-15	Won8	SDSU is 89-38 in its last 127 games. Last loss: at Brigham Young (11-12-21); SDSU has won 33 straight games when scoring at least 65 points and 66-1 since March 15, 2019
SDSU Scores Between 70-79	10-0	42-5	Won 29	SDSU is 44-5 in last 49, 131-13 in its last 144 when scoring 70-79. Last loss: vs. Fresno State (3-6-19); 47-3 at home in last 50
SDSU Scores Between 80-89 SDSU Scores Between 90-99	1-0	26-3 13-0	Won 19 Won 28	SDSU is 47-5 in its last 52 games when scoring between 80-89 points The Azters have won 28 straight games and are 38-2 since 1999-2000 when scoring 90+ points
SDSU Scores 100+		1-0	Won 27	The Aztecs have won 27 straight games when reaching triple digits. SDSU is 4-0 in games where it has scored 100+ points since the 1999-2000 season.
			11011 27	
Opp. Scores Less Than 50	4-1	13-1	Won 2	SDSU is 17-1 in last 18; 66-4 in last 70 in this category (losses: at UW, 12-7-14; vs. Wyo., 3-14-15; Little Rock, 11-21-15; vs. Boise 1-22-22)
Opp. Scores Less Than 60	13-4	64-6	Won 1	SDSU is 73-6 in its last 79 games in the category; Last loss: at Boise State (2-22-22)
Opp. Scores Between 50-59	8-2	50-4	Won 1	SDSU is 130-4 the last 134 home games when holding the opponent to 60 points or less (last loss: vs. Boise State, 1-22-22) SDSU is 50-4 in its last 54 games and 90-12 in last 102 games in this category; 76-2 in last 78 home games
Opp. Scores Between 60-69	7-1	36-8	Won 7	SDSU is 19-2 in last 21 games; 91-30 in the category since the start of 2010-11.
Opp. Scores Between 70-79	0-2	15-11	Lost 3	SDSU is 31-32 in its last 63 games when allowing between 70-79 points
Opp. Scores Between 80-89		1-10	Lost 4	SDSU is 3-15 since the beginning of the 2010-11 season in this category.
Opp. Scores Between 90-99 Opp. Scores 100+		0-3	Lost 3 Lost 9	SDSU snapped a 24-game losing streak in the category by winning at TCU (3-3-12) The Azters are 0-3 in this category since the 1999-2000 season.
opp. stores 100+			LUSI 7	The Aziets die V-3 in this turegory since line 1777-2000 Seuson.
Wearing Black	5-5	38-25	Won 1	SDSU is 24-8 in last 32 and 81-56 in its last 137 in the black uniforms; Last worn at home: vs. Air Force (2-12-22)
Wearing Alternate Black (Red Writin	ing) 1-3	14-4	Lost 1	Worn at San Diego, vs. Creighton, at CSU, at USU, at WYO, at Fresno State, at UNLY, at UNM, at AFA at Boise State, vs. UNLY, at NEV, at ASU, vs. SMC
Wearing Red Wearing White	14-2	2-0 71-13	Won 3 Won 7	Aztecs are 17-5 in their last 22 when wearing red since the start of 2010-11; Last worn: vs. Nevada (1-18-20) 42-4 in last 46; Last worn on the road at Fresno State (2-20-21); Last neutral: vs. Southern California (11-26-21); 15-game win streak ended vs. Utah State (3-7-20)
Wearing Retro White	14-2	3-1	Won 2	Wore vs. USD and vs. No. 2/3 Kansas in 2015-16; vs. Alabama State, Wyoming, Air Force in 2016-17; vs. Georgia and California, USU, CSU in 2017-18
Wearing Retro White Shorts		7-0	Won 7	Debuted vs. Colorado State (1.4-21)
Wearing Camouflage			Lost 1	SDSU lost to No. 9/9 Syracuse (11-11-12)
Wearing Pewter Gray	1.0	F 0	Won 2	Uniforms made its debut vs. USD (12-15-12); Also worn against UNLY (1-16-13), FS (2-9-13), BSU (3-13-13)
Wearing Turquoise	1-0	5-0	Won 8	Made its debut vs. Bakersfield (11-20-14); Also vs. SD Christian (11-18-15), vs. Savannah St. (11-28-16), vs. McNeese (11-17-17), Jackson St. (11-27-18), Tennessee State (11-25-19), UC Irvine (11-27-20), UT Arlington (11-20-21)
				Terries see Julie (11-22-17), UC ITAINE (11-27-20), UT AHINGHOI (11-20-21)
On Monday	3-0	7-1	Won 6	Aztecs are 19-3 on Monday since the beginning of 2010-11. Last loss: vs. (1/1) Duke (11-19-18)
On Tuesday	3-1	19-6	Lost 1	SDSU is 51-13 in its last 64 games played on Tuesday. Last loss: at Utah State (2-26-19)
On Wednesday On Thursday	3-1 3-0	21-6 16-2	Won 1 Won 7	SDSU is 36-10 in last 46 and 66-18 in its last 84 games played on Wednesday Aztecs played just 40 Thursday games since the start of the 2010-11 season.
On Friday	2-3	13-5	Won 1	SDSU is 35-10 in its last 45 games played on the day
On Saturday	5-2	33-17	Won 2	SDSU is 87-41 in its last 128 games played on Saturday. Seven-game win streak snapped vs. UNLY (2-22-20)
On Sunday	1-0	7-1	Won 7	The Aztecs have played only 28 Sunday games since the beginning of the 2010-11 campaign (20-8)
In Mayambar	E 0	05.4	We- 1	SDSU is 59-15 in November since the beginning of the 2010-11 campaign
In November In December	5-2 3-1	25-6 18-7	Won 1 Won 3	The Aztecs are 62-16 in their last 78 games played in December. Last loss: at Michigan (12-4-21)
In January	4-2	28-12	Won 1	SDSU is 56-19 in last 74 and 72-23 in last 95 January games
In February	7-2	31-7	Won 2	SDSU is 58-20 in its last 78 games played during the month
In March	1-0	14-6	Won 1	The Aztecs are 60-23 in their last 83 March games