I BAAD SI AND BASK BIB

15 NCAA Tournament Appearances (8 times in last 12 years) • Record 14-Time Mountain West Conference Champion Contacts: Mike May, Senior Associate AD of Communications and Media Relations (e-mail: mmay@sdsu.edu) • Richard Stern, Assistant Media Relations Director (e-mail: rstern@sdsu.edu)

LIVE COVERAGE

Lance Barrow (producer)

TV/Stream: CBS Sports Network Chris Lewis (play-by-play) Bob Wenzel (analyst)

CBS SPORTS

(rv/rv) SAN DIEGO STATE AZTECS (19-7, 11-4 MW) vs. FRESNO STATE BULLDOGS (18-10. 8-7 MW)

Thur., March 3 • 8 p.m. PT/(possible 5 minute slide) • Steve Fisher Court at Viejas Arena • San Diego, Calif.



GAME 27

Head Coach: Brian Dutcher Career Record: 115-38 (5th season) Record at San Diego State: Same **Record vs. Fresno State:** 6-4

FRESNO STATE

Head Coach: Justin Hutson Career Record: 41-41 (3rd season) Record at Fresno State: Same Record vs. SDSU: 0-5

Dutcher vs. Fresno 6-4 (H: 1-2, A: 4-2, N: 1-0)

Here is a look at the Mountain West Conference

15 2 .882 @CS

12 4 .750 @LV. FS

11 4 .733 FS, @UN

9 7 .562 UW, @NM

13 4 .765 BS

40-20 (7-5)

25-33 (9-4)

....1-0 (H: 1-0)

.. 7-0 (H: 2-0, A: 5-0)

.San Dieao State leads, 13-8

... 2-3 (1-2)

SERIES INFORMATION

Home (Vieias Arena).....

SDSU as Top 25 Team.....

vs. Top 25 Fresno Team ...

MWC Erg

Boise 1.

2. CSU

3. Wyo.

4. SDSU

5. UNLV

Away (Save Mart Center)...

Neutral (Thomas & Mack)......

MOUNTAIN WEST STANDINGS

Rk. Team W L Pct. Remaining

standings after Tuesday's games.

Live Stats: GoAztecs.com

Ted Letiner (play-by-play)

Jon Schaeffer (pre-half-post)

SCHEDULE / RESULTS

(pregame starts at 7:30 p.m. PT)

Record: 19-7 | Home: 13-1, Away: 4-5, Neutral: 2-1 MW Record: 11-4 | Home: 7-1, Away: 4-3

Aztec Radio Network: 101.5 KGB | XTRA 1360

XM Channel 392 | SiriusXMApp Channel 982

Date	SDSU	Opp.	Opponent (TV/Stream)	Time/Results
<u>N.9</u>	<u>rv/</u>		UC RIVERSIDE (YurView)	W, 66-53
<u>N.12</u>	rv/	rv/		L, 60-66
<u>N.18</u>			ARIZONA STATE (CBSSN)	W, 65-63
<u>N.20</u>			UT ARLINGTON (YurView)	W, 68-62
<u>N.25</u>			^vs. Georgetown (ESPN2)	W, 73-56
<u>N.26</u>		24/25	^vs. Southern California (ESPN2)	L, 43-58
<u>N.30</u>			LONG BEACH STATE (Stadium)	W, 72-47
D.4		24/24	at Michigan (CBS)	L, 58-72
D.8			CAL STATE FULLERTON (YurView)	W, 66-56
<u>D.17</u>		/rv	#vs. Saint Mary's (FloSports)	W, 63-53
D.22			UC SAN DIEGO (Stadium)	W, 78-57
D.28			SAN DIEGO CHRISTIAN (YurView)	Canceled
J.1			*at UNLV (CBS)	W, 62-55
J.8		20/19	*COLORADO STATE (CBS)	W, 79-49
J.15	rv/		*at New Mexico (CBSSN)	Postponed
J.22	rv/rv	/rv	*BOISE STATE (CBSSN)	L, 37-42
J.24			*UNLV (CBSSN)	W, 80-55
J.26			*at Utah State (FS1)	L, 57-75
J.31			*NEW MEXICO (FS1)	W, 72-47
<u>F.</u> 4		rv/rv	*at Colorado State (FS1)	L, 57-58
F.6			*Nevada (CBSSN)	W, 65-63
F.9			*at San Jose State (CBSSN)	W, 72-62
<u>F.12</u>			*AIR FORCE (CBSSN)	W, 76-64
F.15			*UTAH STATE (CBSSN)	W, 75-56
<u>F.19</u>			*at Fresno State (CBSSN)	W, 61-44
F.22	rv/rv	rv/rv	*at Boise State (CBSSN)	L, 57-58
F.25	rv/rv		*SAN JOSE STATE (FS1)	W, 77-52
F.28	rv/rv	rv/rv	*at Wyoming (CBSSN)	W, 73-66
M.3	rv/rv		*FRESNO STATE (CBSSN)	8 p.m. PT
M.5			*at Nevada (CBSSN)	7:30 p.m. PT
M.9			+MWT First Round (MWN)	TBA
M.10			+MWT Quarterfinal (CBSSN)	TBA
M.11			+MWT Semifinal (CBSSN)	TBA
M.12			+MWT Championship (CBS)	TBA
	n Wooden	Legacy (Ar	naheim, Calif.).	

- Jerry Colangelo Classic (Phoenix, Ariz.).

+ - MW Tournament (Thomas & Mack Center, Las Vegas Nev.) - Mountain West Game.

OFF THE TOP (through games of Tuesday, Mar. 1)

- San Diego State looks to record the 20-win plateau for the fifth straight season and • Series: San Diego State leads, 67-56 the 26th time in school history Thursday night when the Aztecs play host to Fresno State in the final regular-season home game of the season.
- San Diego State will honor seniors Aguek Arop, Tahirou Diabate, Nathan Mensah, Trey Pulliam and Joshua Tomaic, prior to the game Thursday.
- On Tuesday, seniors Matt Bradley and Adam Seiko announced they will utilize • an extra year of eligibility granted by the NCAA due to COVID and plan to return for the 2022-23 season. Bradley and Seiko will not take part in the pregame ceremony.
- Arop and Mensah are in their fourth season at San Diego State. The Aztecs have posted a 93-27 record during that span (10th nationally), with three conference championships. Arop has overcome injuries to play in 93 career games, and averages 10.1 points and 8.1 rebounds per 40 minutes over his career. One of the top defenders in the nation, Mensah has started 86 of his 110 career games and is third on SDSU's all-time blocked shot list (155).
- Pulliam is in his third year with the program, with 517 points, 243 assists, 210 • rebounds and 84 career steals. He has started 53 consecutive games in which he has played and SDSU has posted a 72-14 record in his time (3rd nationally).
- Tomaic transfered to SDSU from Maryland prior to the 2020-21 campaign. In his two seasons with the Aztecs, he has 206 points, 141 rebounds, 28 assists (had eight in three seasons at Maryland), 24 blocks & 23 steals. The Aztecs are 42-12 in his time (13th nationally).
- Diabate joined the Aztecs prior to the start of this season and his contributions have arown as the season has progressed. He has played double-digit minutes in three of the last four games. For the season, he has 43 points, 44 rebounds and 10 blocked shots.
- SDSU is 15-1 in its last 16 "Senior Day" games. Only once since 2005 have the Aztecs lost their final regular-season home game. The last time the Aztecs did not send their the seniors out with a victory was a 76-74 loss to Fresno State on Mar. 6, 2019 (Fresno Štate's last victory in the series).
- This is the second of three games in seven days for the Aztecs and is the fifth game in a stretch of seven games in 15 days to end the regular season.
- San Diego State is playing its best basketball of the season. The Aztecs are 8-2 in their last 10 games with just a pair of one-point road losses at NET No. 28 Colorado State (57-58) and NET No. 29 Boise State (57-58).
- Since Jan. 31, the start of the 10-game stretch referenced above, San Diego State's scoring margin of +11.5 is 16th nationally and fifth • (trailing Gonzaga, Duke, Iowa and USF) behind teams from conferences expected to get multiple bids.
- San Diego State continues to boast an impressive NCAA metric profile. The Aztecs are 26th in the NET (tops in the MWC), 22nd in KenPom (tops in the MWC), 25th in BPI (tops in the MWC) and 28th in Sagarin Rating (tops in the MWC).
- San Diego State and Fresno State will meet for the 124th time on Thursday, with the Aztecs owning a 67-56 series lead. This is the most

BEST OF THE BEST

Below is a look at the best record since the start of the 2019-20 campaign.

Rk.	Team	W	L	Pct.
1.	Gonzaga	86	6	.935
2.	Baylor	79	11	.878
3.	San Diego State	72	14	.837
5.	Houston	76	16	.826
4.	Belmont	77	17	.819
6.	Kansas	72	18	.800
	Stephen F. Austin	64	16	.800
8.	Liberty	74	20	.787
9.	Vermont	61	17	.782

68 20 .773

10. Winthrop

MEET THE OFFFENSE

Below is a look at San Dieao State offensive numbers from the first 19 games of the season and the last seven games.

Statistic	First 19	Last 7
Scoring	65.1	70.1
Field Goal Percentage	43.3	48.9
3-Point FG Percentage	35.2	45.8
Free Throw Percentage	69.1	76.6
Free Throws Attempt/Game	16.8	15.3
Turnovers Per Game	12.5	10.9
KenPom Game Avg.	95.8	111.8

INSIDE THE MATCHUP

Below is a look at the averages in the last five games in the series between San Diego State and Fresno State

Statistic	San Diego State	Fresno State
Victories	5	0
Victories 9+ Points	5	0
Scoring	65.6	52.2
Field Goal Percentage	49.4	36.4
3-Point FG Percentage	36.4	27.4
Rebounds	28.6	31.8
Turnovers Per Game	11.2	14.8

XTRA (EOX) 1360 SAN DIEGO

101KGB

sno State ch 3, 2022	2021-22 Record	iego State Az : 19-7 (H: 13-1; A: 4-5; N: 2-1); 11-4 M ampions, 13 Postseason Berths in Last 1	IW • SDSU is 34-1 last 35x when outreboundin	3 of the last 15 sea- (2006 NCAA, 2007- NCAA, 2021 NCAA). '19-20 season and 9th in win percentage (75.4) since start of the '09-10 season. Since its founding in 1999, no men's basketball program has won more Mountain West championships (regular-season and tournament) than San Diego State's 14.
vs. Fresno Viejas Arena San Diego, Calif. March 3,	0	Keshad Johnson (KEY-shawd) Forward, 6-7, 210, Jr2L Oakland, Calif. (San Leandro HS)	PPG RPG APG FG 3FG FT 2021-22 7.6 4.8 1.0 .559 .185 .661 MW 8.5 5.3 0.9 .565 4.17 .737 Career Highs: Pis: 15, vs. Wyoming (1-30-21) Rebs: 13, vs. San Jose State (2-8-21) Asts: 4, vs. UC San Diego (12-22-21)	MW Player of the Week (Jan. 3) <u>Scored in double figures in four of his last five games and eight of his last 15 games (did it three times in his first 52 games)</u> Last 5 gms.: 11.4 ppg, 4.2 rpg, 1.4 apg, 21-28 FGs (75.0 pct) Shot 50 pct. or better from the field in 10 of last 11 gms (61.9 pct.) SDSU is 11-0 when he scores 10+ 1 of 3 players to start all 25 gms. this season (previous 42 gms. were all of the bench) Career vs. UW: 5.6 ppg, 10-15 FGs.
ı Diego, C	2	Adam Seiko Guard, 6-3, 210 Sr31 Boston, Mass. (Sierra Canyon HS (Calif.))	PPG RPG APG FG 3FG FT 2021-22 5.0 1.8 0.9 .414 .417 8-12 MW 4.4 1.6 0.9 .400 .395 6-9 Career Highs: Pts: 14, at Air Force (1-22-21) <u>Rebs:</u> 7, at UNLV (1-1-22) <u>Asts:</u> 5, 2x last: vs. SJSU (2-8-21)	Last 16 gms.: 5.4 ppg, 22-48 3FGs (45.8 pct.), 16 asts 22 career gms. w/multiple treys (18-4), including 3 of last 10 Made 10 straight 3s from CSUF (12-8) to UCSD (12-22) Only 66 TOs in 1,786 career mins. (1 TO every 27.1 minutes) 76.5 pct. of career FGs are threes (88-of-115) Has a career 1.39:1 A/TO ratio Competed for the Ugandan NT in AfroBasket 2021 this summer & avg 13.0 pts, 3.4 rebs, 2.5 assts.
rena Sai	3	Matt Bradley Guard, 6-4, 220, SrTR San Bernardino, Calif. (Wasatch Academy/Cal)	PPG RPG APG FG 3FG FT 2021-22 17.2 5.0 2.7 .450 .427 .780 MW 19.0 5.4 2.9 .467 .506 .774 Career Highs: Pts: 30, at Wyoming (2-28-22) <u>Rebs:</u> 10, 3x, last at Ariz. St. (1-28-21) <u>Asts:</u> 6, 5x, last: at Utah State (1-26-22)	On Wooden, Naismith & Jerry West Award Watch Lists MW Player of the Week (Jan. 10) Last 11 gms.: 18.6 ppg, 5.1 rpg, 3.5 apg, 1.4 spg, 71-144 FG (49.3 pct.), 27-49 <u>3FG (55.1 pct.)</u> Has a trey in 13 of last 15 games (37 total) Multiple treys in 7 of last 9 games (24 total) 76 rebounds in the last 14 games (5.4 rpg) Has a steal in 10 strt. games (15 total) Career: 10+ point games: 92; 20+ point games: 32.
Viejas A	4	Trey Pulliam Guard, 6-3, 180, Sr2L Bryan, Texas (Consolidated HS /Navarro College)	PPG RPG APG FG 3FG FT 2021-22 8.3 2.6 3.4 .387 .354 .741 MW 6.4 2.2 2.9 .360 7-22 19-23 Career Highs: Pts: 18, 3x, vs. Boise State (2-25-21) Rebs: 7, vs. CS Fullerton (12-8-21) Asts: 8, 3x, last: at Fresno State (2-19-22)	2020-21 HM All-MW Has 15 double-digit scoring efforts in last 35 games after posting two in his first 49 games 31 asts. in his last nine games 3 or more assists in 7 of last 9 gms Last 35 gms.: 8.8 ppg, 2.7 rpg, 3.6 apg, 1.4 spg 22 rebs in last 10 gms Hit GW runner as time expired to lift SDSU past Nevada (1-9-21) First SDSU GW shot at the buzzer since Jamaal Franklin (3-8-12) Career 2.00 assist-to-turnover ratio.
S	5	Lamont Butler Guard, 6-2, 200, So1L Moreno Valley, Calif. (Riverside Poly HS)	PPG RPG APG FG 3FG FT 2021-22 7.3 2.1 2.2 .378 .327 .758 MW 6.1 2.1 2.3 .340 .257 9-11 Career Highs: Pis: 16, vs. Georgetown (11-25-21) Rebs: 6, vs. Wyoming (1-28-21) 2x, last vs. New Mexico (1-31-22) <u>Asts: 6</u> , vs. Wyoming (1-28-21)	Scored 7 or more points seven of his last 14 games Last 16 gms.: 7.3 ppg, 1.9 rpg, 2.4 apg, 2.0 spg Has multiple steals in nine of last 14 games (28 total) 24 assists in his last 10 games One turnover or less in six of his last nine games 1st Aztec in the last 26 yrs w/ a perfect shooting night (6-of-6 FG & 3-of-3 3FG vs. Georgetown, 11-25-21) w/ those minimums.
NYER NOTES	10	Keith Dinwiddie Jr. Guard, 6-0, 185, SoSQ Los Angeles, Calif. (Fairfax Senior HS)	PPG RPG APG FG 3FG FT 2021-22 2.8 0.9 0.4 .286 .270 3-4 2020-21 1.4 1.0 0.6 2-14 2-10 1-2 Career Highs: Pis: 13, at Air Force (1-22-21) Rebs: 2, 6x, last: vs. Boise State (1-22-22) Asts: 2, ksts: at UNLV (1-1-22)	Has a trey in 11-of-23 appearances and multiple 3s in three of the last 10 games <u>No TOs</u> <u>in his last 5 gms. (43 mins.)</u> Has already played 180 mins. this season (played 44 all of last season) A class of 2020's top-50 shooting guards nationally (No. 47) by Rivals.com As a senior earned co-POY for both the All-City Open Division & All-CIF LA City Section As a junior, led team to LA City Section Open Div. title. , No. 5 state & No. 22 nat'l ranking.
2	14	Cade Alger Forward, 6-9, 190, So-SQ Ripon, Calif. (Ripon Christian HS/Seattle U)	PPG RPG APG FG 3FG FT 2021-22 0.6 0.3 0.0 2.8 0.3 - MW 1.0 0.5 0.0 2.5 0-1 - Career Highs: Phs: 6, vs. Wyoming (1-30-21) Rebs: 2, at Air Force (1-24-21) Asts: - -	Has 17 career points in 15 career gms Scored his first career points on a dunk and subsequent free throw at Air Force (1-22-21) Non-scholarship forward who spent 2019- 20 as a redshirt at Seattle U As a HS sr. avg. 18.0 pts, 13.2 rebs & 3.0 assists & finished with more than 1,000-career points Named a first-team Front Row Preps All-Region and CalHiSports.com All-State performer as well as DS Scholar AoY following sr. campaign.
AY	20	Chad Baker-Mazara Guard, 6-7, 190, SoTR Santo Domingo, D.R. (SPIRE Academy/Duquesne)	PPG RPG APG FG 3FG FT 2021-22 6.3 1.9 0.6 .424 .392 .889 MW 8.3 2.1 0.6 .482 .444 20-23 Career Highs: Pts: 23, at Fordham (1-27-21) <u>Rebs:</u> 6, 2x, last: vs. UCR (11-9-21) <u>Asts:</u> 5, vs. Rhode Island (1-20-21)	Last 3 gms.: 14.3 ppg, 2.7 rpg, 14-24 FG (58.3), 7-12 3FG (58.3) Has 5 double-digit scor- ing gms. in his last 13 outings (no double-digit scoring gms. in his first 11 gms. w/SDSU) Last 13 gms.: 8.9 ppg, 2.1 rpg, 1.2 spg, 0.6 bpg, 40-79 FG (50.6 pct.), 16-36 3FG (44.4 pct.) Multiple steals in 4 of last 11 gms. (13 total) Last season was 1-of-15 players na- tionally to avg. 15.6 pts, 4.7 rebs, 1.9 assists, 1.6 steals and 1.4 blocks per 40 mins. played.
2	21	Jared Barnett Guard, 6-1, 145, JrSQ Los Angeles, Caif. (Westchester HS)	PPG RPG APG FG 3FG FT 2021-22 0.5 0.3 0.1 2-4 - - MW 0.8 0.4 0.2 2-2 - - - Gareer Highs: Pts 2, 4x, last vs. New Mexico (1-31-22) Rebs: 1, 4x, last vs. UNLV (1-24-22) Ads: 1, 6x, last vs. New Mexico (1-31-22) - -	Walk on player who has seen action in eight games this season and 26 games in his career (SDSU is 25-1 in those games) Made his only FGA in two of last three games he has played (UNLV (1-24-22) and New Mexico (1-31-22)) Career totals: 11 points, 7 assists, 5 steals, 4 rebounds in 51 minutes An academic all-Mountain West Conference student-athlete Was an all-Western League performer at Westchester High.
AT	22	Tahirou Diabate (tuh-HERO dee-ah-BOT-aye) Forward, 6-9, 225, SrTR Bamako, Mali (Teikyo Nagaoka HS/Portland)	PPG RPG APG FG 3FG FT 2021-22 2.2 2.2 0.1 .386 0-2 9-16 MW 2.2 2.3 0.1 .393 0-1 6-10 Career Highs: Pts: 25, at Pepperdine (1-25-20) <u>Rebs:</u> 11, ys. Santa Clara (2-15-18) <u>Asts:</u> 2, zx, last: vs. Pacific (1-16-20)	Scored in seven of his last 10 games Last 10 gams: 2.6 ppg, 2.3 rpg, 8.4 mpg Has a blocked shot in eight of the last 14 games Season averages per 40 minutes: 11.1 points, 11.6 rebounds and 2.4 blocked shots Career totals: 712 points, 427 rebounds and 53.9 percent field goal shooter Played in each of the last 11 games Did not compete in 2020-21 after opting out of the season.
S	23	Joshua Tomaić Forward, 6-9, 230, Sr1L Lanzarote, Spain (Canarias Academy/Maryland)	PPG RPG APG FG 3FG FT 2021-22 3.1 1.9 0.4 .500 8-22 14-20 MW 3.6 2.0 0.4 .594 4-8 8-9 Career Highs: Pt≤ 12, vs. San Jose State (2-8-21) Rebs: 8, 2x, last at San Jose St. (2-9-22) <u>Asts:</u> 3, vs. UC Irvine (11-27-20)	Playing his best basketball of late <u>Last 7 gms.: 5.4 ppg, 3.0 rpg, 0.6 apg, 3 BS in 91</u> mins Has 78 points this season (3.3), 48 have come in his last 11 gms. (4.5) 48 re- bounds this season (19 on the offensive glass) Career totals: 289 points, 212 rebounds, 36 assists, 34 blocked shots, 22 steals, 1,123 minutes, 53.4 percent field goal shooting (109-of-204) Had 17 assists last season (zero in 71 mins. in 2019-20).
55	31	Nathan Mensah Forward, 6-10, 230, Sr31 (MEN-suh) Labadi, Accra, Ghana (Findlay Prep (Nev.))	PPG RPG APG FG 3FG FT 2021-22 7.5 7.2 0.6 .488 1-4 .544 MW 7.0 6.4 0.5 .467 0-1 .594 Gareer Highs: Pis: 19, vs. UC San Diego 12-22-21) <u>Rebs:</u> 15, at Arizona St. (12-10-20) <u>Asts:</u> 4, vs. San Jose St. (3-2-19)	Last 5 gms.: 9.4 ppg, 8.2 rpg, 2.0 bpg, 1.0 spg, 22-34 FGs <u>No. 3 on SDSU career blocks</u> <u>list (153) Had a 4-block, 5-steal gm. vs. UNM (1-31-22) 1st Aztec to do that in the</u> <u>Dutcher/Fisher era</u> Shot 50 percent or better from the field in each of his last six games (25-38 FG, 65.8 pct.) When he shoots at least 50.0 pct., SDSU is 49-13 (79.0 pct) Has 11 games this season with 3 or more blocked shots.
0	33	Aguek Arop Forward, 6-6, 220, Sr3L (ah-GWUK ah-ROPE) Omaha, Neb. (Omaha South HS)	PPG RPG APG FG 3FG FT 2021-22 3.1 3.5 0.6 .446 2-7 10-22 MW 3.0 3.8 0.8 .438 0-3 8-16 Career Highs: Pis: 14, at Air Force (1-22-21) <u>Rebs</u> : 8, 3x, last: at Colorado St. (2-4-22) <u>Asts</u> : 3, 5x, last: vs. Colorado St. (1-8-22)	Last 17 gms. played: 58 pts. (3.4 ppg), 23-50 (46.0 pct.) FGs, 60 rebs (28 off.) in 240 mins <u>8 pts., 3-3 FGs, 5 rebs. vs. USU (2-15)</u> <u>This season, is averaging 9.6 pts. and 10.0</u> <u>rebs. per 40 minutes played</u> 87-of-161 rebs since 2019-20 are on off. glass Multiple offensive rebounds in 18 of the last 35 games he has played Avg. 4.3 off. rebounds per 40 mins. last season Has a 7-foot wingspan Good mid-range game.
SAN DIEGO STATE P	RED indicates probable starter,	Brian Dutcher Sth year Head Coa 23rd season at SDSU / 33rd sea BLACK indicates reserve, GOLD indicates player is injured and is not		I championships. His teams are 98-7 when owning a higher FG pct. mpionship game His teams are 77-7 when the opponent shoots 40 pct. or less from the floor. al title in 1989. His teams are 66-9 at home & 40-4 in its last 44 hm games

Date	Opponent (Television/Stream)	Note
N.3	ST. KATHERINE (exhibition)	W, 65-44	» SDSU is 3-0 vs. the Firebirds and have won 28 consecutive exhibition contest
1.9	UC RIVERSIDE (YurView)	W, 66-53	» San Diego State is 12-0 all-time; 8-0 in four matchups in Viejas and have an average margin of victory of 21.3 points in those games
.12	at Brigham Young (BYUIV)	L, 60-66	» The Aztecs defeated the Cougars 76-71 in its previous game in Provo (11/9/19), but after this loss are just 4-30 all time at BYU
.18	ARIZONA STATE (CBSSN)	W, 65-63	» ASU leads the series 18-12, incl. 2-1 in the last three in Viejas; the Aztecs won at ASU last season (80-68) when the Sun Devils were ranked No. 23
.20	UT ARLINGTON (YurView)	W, 68-62	» This was the first meeting between these programs; SDSU is 3-3 at home against Sun Belt Conference teams
.25	^vs. Georgetown (ESPN2)	W, 73-56	» San Diego State has evened the series, 1-1, and has won six straight vs. Big East opponents
.26	^vs. (24/25) Southern Calif. (ESPN2	L, 43-58	» USC leads the series 11-3, and snapped SDSU's two game winning streak against the Trojans
.30	LONG BEACH STATE (Stadium)	W, 72-47	» The Aztecs have won 15 of the last 16 matchups, including the last seven straight; Overall SDSU has a 39-22 advantage in the all-time series
.4	at (24/24) Michigan (CBS)	L, 58-72	» The Aztecs are 0-1 against Michigan; Coach Dutcher recruited Coach Howard to Michigan & was on the bench for the team's 1989 national title
.8	CAL STATE FULLERTON (YurView)	W, 66-56	» San Diego State is 22-10 all-time against Cal State Fullerton; On its home floor, SDSU is 13-4 against the Titans
.17	#vs. Saint Mary's (FloSports)	W, 63-53	» The Aztecs have won 7 of the 13 all-time meetings & improve to 2-2 on a neutral court following back-to-back win in the last two seasons
.22	UC SAN DIEGO (Stadium)	W, 78-57	» SDSU improves 12-0 in the all-time series (all games played on the Aztecs home court); SDSU leads the series 1-0 as Division I opponents
28	SAN DIEGO CHRISTIAN (YurView)	Canceled	» Aztecs are 9-0 vs. San Diego Christian; SDSU has outscored SDCC 762-to-448 in the series, an average of 84.6-to-54.2 points per game.
1	*at UNLV (CBS)	W, 62-55	» Aztecs are 18-2 in last 20 vs. UNLV (any location); SDSU 12-1 in its last 13 games vs. UNLV at Thomas & Mack Center
8	*(20/19) COLORADO STATE (CBS)	W, 79-49	» SDSU's 30-pt win is its largest margin of victory against a top-25 opponent in program history. 19-4 vs. Colorado State all-time in Viejas Arena
15	*at New Mexico (CBSSN)	Postponed	» The 28-point win (85-57 on 1-29-20) in its last game at New Mexico is SDSU's largest in The Pit in 42 all-time games (12-30 record at UNM)
22	*BOISE STATE (CBSSN)	L, 37-42	» San Diego State is 7-3 all-time at home against the Broncos & has won the last five of the last six at Viejas Arena
24	*UNLV (CBSSN)	W, 80-55	» SDSU had gone 342 days without a loss & had a 26-game win streak snapped the last time UNLV was in Viejas (2-22-20). SDSU is 7-1 in the last 8 in VA
26	*at Utah State (FS1)	L, 57-75	» SDSU is 4-4 at USU in the MW era & last season handed SDSU back-to-back losses for the first time in 48 games (March 6 & 9, 2019)
31	*NEW MEXICO (FS1)	W, 72-47	» The Aztecs are the only team in the last 42 yrs to defeat New Mexico by 20 or more points in three consecutive games; 7-1 in last 8 vs. UNM at hor
1	*at Colorado State (FS1)	L, 57-58	» SDSU is 11-5 in its last 16 at CSU. The 2 of the last 4 times CSU lost by double digits in Moby Arena, it has been at the hands of the Aztecs
ò	*NEVADA (CBSSN)	W, 65-63	» SDSU is 10-0 vs. Nevada at home in the MW era, including last year's series sweep, and is 12-1 all-time at home vs. the Wolf Pack
)	*at San Jose State ((BSSN)	W, 72-62	» San Diego State's first game in San Jose since 2-2-19; Aztecs are 14-1 in the last 15 vs. SJSU including 6-1 on the Spartans court
2	*AIR FORCE (CBSSN)	W, 76-64	» SDSU is 34-6 vs. Air Force in games played in San Diego; Aztecs are 15-0 in Viejas against the Falcons since the 2005 season
5	*UTAH STATE (CBSSN)	W, 75-56	» SDSU is 8-0 vs. Utah State at home since Aggies joined the league in '13-14 & overall have not lost to USU in San Diego since Nov. 24, 1998
9	*at Fresno State (CBSSN)	W, 61-44	» Dating back to 1941, SDSU is 25-33 in Fresno, but in the 13 games since the Save Mart Center opened the Aztecs are 9-4
2	*at Boise State (CBSSN)	L, 57-58	» SDSU lost for just the seventh time in the Brian Dutcher era when his team held a high shooting percentage than its opponent
25	*SAN JOSE STATE (FS1)	W, 77-52	» The Aztecs are 31-8 all-time vs. SJSU at home and 13-1 in their last 14, including 10 in a row
28	*at Wyoming (CBSSN)	W, 73-66	» The Aztecs snapped the Cowboys 14-game home win streak & is 10-1 vs. the Cowboys in last 11 games regardless of location
.3	*FRESNO STATE (CBSSN)	8 p.m. PT	» SDSU snapped a three game slide at home to Fresno State in 2019-20, but is 7-3 in last 10 contests vs. the Bulldogs at Viejas; Rescheduled from J.
.5	*at Nevada (cbssn)	7:30 p.m. PT	» In its last appearance in Reno (W, 83-76 on 2-29-20), SDSU snapped UNR's 20-game home MW winning streak; Aztecs are 6-5 all-time in Reno

M.9 First Round (MWN) » The Aztecs will be in search of their seventh Mountain West tournament championship.

M.10 Quarterfinal (CBSSN) » San Diego State has won tourney titles in 2002, 2006, 2010, 2011, 2018, and 2021.

M.11 Semifinal (CBSSN) » SDSU is 37-16 all-time at the MW Championship, representing the best overall record in league history.

M.12 Championship (CBS) » San Diego State has won a Mountain West-high 14 conference crowns (regular season, tournament).

^ - Payom Wooden Legacy, Anaheim Arena, Anaheim, Calif.; # - Jerry Colangelo Classic, Footprint Center, Phoenix, Ariz.; * - Mountain West game. All times are local to the site. Games and times are subject to change.

played series in school history.

- Overall, regardless of location, San Diego State has won five straight games in the series, the longest streak by either side since the Aztecs took eight consecutive games in the series from 2001-2014.
- This is the first time the Bulldogs have visited Viejas Arena since March 6, 2019 (a 76-74 Aztec win).
- Last time out, San Diego State snapped Wyoming's 14-game homecourt win streak with a 73-66 win in Laramie on Monday. SDSU did not
 trail in the final 27:57 of the game in winning for the seventh time in its last eight games. The Aztecs enjoyed a 40-33 rebounds advantage
 and limited Wyoming to 39.7 percent field goal shooting.
- The victory gave the Aztecs their 17th consecutive season with at least 19 victories. That is tied for the third-longest active Division I streak of consecutive seasons with at least 19 victories (1. Kansas 39, 2. Gonzaga 25, 3. San Diego State, Belmont and Brigham Young 17, list includes this season with all teams on the list having reached at least 19 wins).
- San Diego State has won 32 straight games when scoring at least 65 points.
- Senior guard and Mountain West Conference Player of the Year candidate Matt Bradley scored a career-high 30 points and tied a career-best with five three-point field goals. He added five rebounds and four assists and was an impressive +16 when he was on the floor. The
 scoring output was the most by an Aztecs since Matt Mitchell had 35 against Brigham Young (12-18-20).
- Senior guard Trey Pulliam had his highest scoring game since December, with 14 points, on 6-of-11 shooting, five rebounds and three assists. Pulliam made the final two shots from the field, by either team, in the game and has now reached double figures in consecutive games.
- In three of San Diego State's four conference losses, the Aztecs have held a lead inside the final 64 seconds of the game (vs. Boise, at Colorado State and at Boise State). By contrast, three of San Diego State's 11 conference victories have come by at least 25 points (Colorado State, UNLV and New Mexico) and eight have been by double-figure margins.
- That is a major reason San Diego State owns the league's best scoring margin in conference play at +10.3 (second is Boise State at +7.1).
- Once again this season San Diego State ranks among the nation's best in defense. For the entire season, the Aztecs are 2nd in scoring defense (57.3), 5th in field goal percentage defense (38.1), 7th in effective field goal percentage (43.8) and 8th in two-point field goal percentage

MEDIA RELATIONS

MEDIA RELATIONS OFFICE

Fowler Athletics Center 5302 55th Street, Suite 3014 San Diego, CA 92182 Office: 619.594.5547 Fax: 619.582.6541

MIKE MAY

Senior Associate A.D. of Communications and Media Relations Coaching Staff Interviews E-Mail: mmay@sdsu.edu Office: 619.594.5547

Cell: 619.957.8372

RICHARD STERN

Assistant Media Relations Director Student-Athlete Interviews E-Mail: rstern@sdsu.edu Office: 619.594.5548 Cell: 408.318.8111

SERIES VS. FRESNO STATE

JERIES VS. TRESNO STATE				
	Diego State leads, 67-56			
Home (Vie	jas Arena)	40-2	20 (7-5)	
Away (Sa	ve Mart Center)		33 (9-4)	
Neutral (1	homas & Mack)	2	-3 (1-2)	
SDSU as To	p 25 Team 7	′-0 (H: 2-0	, A: 5-0)	
vs. Top 25	Fresno Team	1-0	(H: 1-0)	
	San Dieg			
	. Fresno 6-4 (H: 1	<u> -2, A: 4-2,</u>		
Date SD			Score	
J.5.40	*San Diego (AG)	W	42-29	
<u>J.6.40</u>	*San Diego (AG)	W	62-24	
J.10.41 J.11.41	*San Diego (AG) *San Diego (AG)	W	45-31 45-31	
J.24.41	*Fresno	Ŵ	46-39	
J.25.41	*Fresno	Ŵ	52-38	
F.6.42	*San Diego (AG)	W	36-35	
F.7.42	*San Diego (AG)	W	37-26	
F.20.42	*Fresno	L	30-59	
<u>F.21.42</u>	*Fresno	W	48-46	
J.18.46	San Diego (AG)	W	48-29	
J.19.46 F.8.46	San Diego (AG) Fresno	W	57-33 38-33	
F.0.40 F.9.46	Fresno	Ŵ	52-40	
J.10.47	*Fresno	Ŵ	51-29	
E.14.47	*San Diego (AG)	Ŵ	45-31	
F.15.47	*San Diego (AG)	L	35-37	
F.6.48	*San Diego (AG)	W	43-38	
F.7.48	*San Diego (AG)	W	57-47	
<u>F.27.48</u>	*Fresno	L	64-70	
J.14.49 F.25.49	*Fresno *San Diego (AG)	W	63-54 71-51	
F.18.50	*Fresno	 L	55-61	
F.25.50	*San Diego (AG)	Ŵ	84-65	
J.13.51	*San Diego (AG)	Ŵ	69-52	
<u>J.27.51</u>	*Fresno	W	54-49	
J.12.53	*San Diego (AG)	W	71-56	
<u>M.2.53</u>	*Fresno	<u>W</u>	82-79	
J.9.54 J.30.54	*San Diego (AG) *Freene	W	66-51	
J. <u>30.54</u> J.29.55	*Fresno *Fresno	W	<u>78-67</u> 73-56	
F.11.55	*San Diego (AG)	Ŵ	82-64	
J.27.56	Fresno	Ŵ	96-88	
<u>J.28.56</u>	Fresno	L	86-88	
F.8.57	*San Diego (AG)	L	78-83	
<u>F.9.57</u>	*San Diego (AG)	<u> </u>	55-71	
J.10.58	*San Diego (AG)	ot-W	73-71	
J.31.58 <u>M.4.58</u>	*Fresno ^N-Los Angeles	L ot-L	65-93 <u>73-76</u>	
J.30.59	*Fresno	L	59-73	
F.20.59	*San Diego (AG)	Ŵ	74-69	
J.23.60	*San Diego (AG)	L	57-61	
<u>J.29.60</u>	*Fresno	L	62-80	
J.14.61	*Fresno	L	53-54	
<u>F.18.61</u>	*San Diego (AG)	L	60-64	
J.13.62 <u>F.17.62</u>	*San Diego (PG) *Fresno	L	65-77 69-73	
J.11.63	*San Diego (PG)	ot-W	65-60	
<u>F.15.63</u>	*Fresno	L	56-64	
J.11.64	*Fresno	Ē	63-74	
<u>F.15.64</u>	*San Diego (PG)	L	61-68	
J.16.65	*San Diego (PG)	W	69-67	
<u>F.20.65</u>	*Fresno	Ļ	72-90	
J.14.66	*Fresno *Com Diana (DC)	L	49-86	
<u>F.18.66</u>	<u>*San Diego (PG)</u> *San Diego (PG)	W	<u>69-66</u> 84-63	
J.14.67 <u>F.18.67</u>	*Fresno	W L	64-63 <u>62-76</u>	
J.12.68	*Fresno	W	71-60	
<u>F.16.68</u>	*San Diego (PG)	Ŵ	86-70	
J.11.69	San Diego (PG)	L	78-91	

(43.1).. In addition, the Aztecs are 1st in Kenpom adjusted defensive efficiency (86.5).

SDSU head coach Brian Dutcher is in his fifth season as San Diego State's head coach and his 23rd season on the Aztec sidelines. In his
four plus seasons as head coach, he has led the Aztecs to four conference titles, a 115-38 overall record and has already been named the
national coach of the year and twice named Mountain West Conference Coach of the Year. Among first time head coaches who started in
the 2017-18 season, Dutcher's 115 wins are the most and he is the only head coach in the group to reach triple-digit victories.

OUR RESUME

Below is a look at some highlights from San Diego State's NCAA tournament resume.

- The Aztecs have impressive metrics, including 26th in the NET (tops in the MWC), 22nd in KenPom (tops in the MWC), 25th in BPI (tops in the MWC) and 28th in Sagarin Rating (tops in the MWC).
- San Diego State has quality wins, including a 10-point neutral court win over No. 19 Saint Mary's (63-53), a 30-point win over No. 28 Colorado State (79-49), a 7-point win at No. 44 Wyoming, 17-point win at No. 67 Fresno State (61-44) and a 19-point win over No. 68 Utah State (75-56).

San Diego State is 15-0 in games against teams currently in Quadrants 2, 3 and 4. San Diego State is one of eight teams nationally that
is perfect in games outside of Q1 (No. 1 Gonzaga 16-0, No. 2 Arizona 20-0, No. 5 Kentucky 17-0, No. 9 Tennessee 15-0, No. 10 Texas
Tech 17-0, No. 11 Auburn 20-0, No. 19 Saint Mary's 18-0 and No. 26 San Diego State 15-0).

- San Diego State has played its most games in Quadrant 1, with 11 Quad 1 games played out of 26 total contests.
- The Aztecs are 4-7 in Q1 games, but it is worth noting that only two of those 11 games were played at home.
- San Diego State has suffered two one-point road losses (at NET No. 27 Colorado State and at No. 29 Boise State).
- San Diego State has suffered three losses in which it held a lead in the final 66 seconds of the game.
- San Diego State has the number one ranked defense in the nation (per KenPom).

FAST BREAKS

- Fresno State's 41 points scored on Feb. 19 are the fewest points for the Bulldogs in any game since scoring 43 points against Colorado on Dec. 12, 2012 and the fewest points Fresno State has scored in the series since Feb. 16, 1978.
- San Diego State has won its ninth conference game. This is the 17th straight season the Aztecs have won at least nine Mountain West Conference games, which is far and away the longest such streak in the league (next is Nevada at 6, entering this season).
- San Diego State defeated Fresno State for the fifth consecutive time (four of those games have been played in Fresno).
- Since the start of the 2019-20 campaign, San Diego State is 4-0 at Fresno State while the rest of the nation is 12-24 playing against the Bulldogs at the Save Mart Center.
- San Diego State has handed Fresno State three of its last seven home losses and four of its last 13 losses at the Save Mart Center.
 - This is the fifth consecutive season that the Aztecs have won at least four consecutive games during the month of February, which is tied for the third-longest active streak nationally (Duke 16, Gonzaga 6).
- The 19-point deficit (75-56 on 2/15) was tied for Utah State's largest loss of the season (also vs. Iowa on Dec. 18).
- San Diego State shot 62.5 percent from the field vs. Air Force (2/12), its highest field goal percentage in a game since shooting 68.2 percent against Wyoming on 2-19-13.
- Matt Bradley's 81 points in the three games from Feb. 4 to Feb. 9 are the highest three-game total for an Aztec since Jamaal Franklin scored 84 points, Feb. 25-Mar. 3, 2012.
- San Diego State is 28-6 during the month of February in the Brian Dutcher era.
- San Diego State has won 30 straight games when scoring at least 65 points and is 63-1 the last 64 times when reaching that point total.
- Against Nevada (2/6), Matt Bradley became just the fourth player in the Brian Dutcher/Steve Fisher era to post a game with at least 26 points, seven rebounds, three assists and three steals (also: Jalen McDaniels (1-26-19), Jamaal Franklin (12-30-11) and Brandon Heath (2-24-07).
- San Diego State rallied from a 13-point deficit to win vs. Nevada (2/6). It is the largest deficit overcome for a victory since rallying from 16 down to defeat Pepperdine on 12-6-21.
- The Aztecs have won 89 consecutive games at home when shooting 50 percent or better from the floor.
- Vs. Air Force (2/12) SDSU had six players score nine or more points and had a season-high seven dunks: Keshad Johnson 3, Nathan Mensah 3, Joshua Tomaic (1).

AROP, DIABATE, MENSAH, PULLIAM & TOMAIC TO BE RECOGNIZED ON SENIOR NIGHT

Five seniors, Aguek Arop, Tahirou Diabate, Nathan Mensah, Trey Pulliam and Joshua Tomaic, will be honored in a ceremony prior to Thrusday's game against Fresno State.

Arop and Mensah are four year Aztecs. Pulliam has been in the program for three years , while Tomaic and Diabate have competed for SDSU for two and one years, respectively.

BRADLEY & SEIKO TO RETURN IN 2022-23

On Tuesday, senior guards Matt Bradley and Adam Seiko announced they will not participate in senior ceremonies on Thursday evening and intend to return to San Diego State for the 2022-23 school year and compete for the Aztec men's basketball program, taking advantage of the NCAA's offer of an additional year of eligibility due to the COVID-19 pandemic.

The duo has been instrumental in the Aztecs posting a 19-7 record, 11-4 in Mountain West play in 2021-22, after Monday night's 73-66 victory at Wyoming.

A starter in all 26 games this season, Bradley is averaging 17.2 points, 5.0 rebounds, 2.7 assists, 1.2 steals in 31.2 minutes per game. He has shot 45.0 percent (156-of-347) from the field, 42.7 percent (50-of-117) from beyond the arc and 78.0 percent (85-of-109) from the line through Monday's win.

He leads the Aztecs in points per game, field goals, field goal attempts, 3-point field goals, 3-point field goal attempts, free throws, free throw attempts and ranks second in rebounds (131), defensive rebounds (112), rebounds per game, assists (72), and steals (30). The San Bernardino, Calif. native, has reached double digit scoring 22 times this season and in those games the Aztecs are 18-4 and when he scores 15 or more points, the team is 12-2. He has led San Diego State in scoring 15 times (12-3), in rebounds 4 times (3-1) and in assists 12 times (8-4).

Seiko ranks No. 13 on the program's career 3-point field goal percentage list making 37.4 percent (91-of-243) of his attempts and 77.1 percent (91-of-118) of his converted buckets are from the bonus distance. He is tied for fifth place on the career conference win list with 49 through the team's Monday win at Wyoming.

The San Bernardino, Calif. native, has reached double digit scoring 22 times this season and in those games the Aztecs are 18-4 and when he scores 15 or more points, the team is 12-2. He has led San Diego State in scoring 15 times (12-3), in rebounds 4 times (3-1) and in assists 12 times (8-4).

Seiko ranks No. 13 on the program's career 3-point field goal percentage list making 37.4 percent (91-of-243) of his attempts and 77.1 percent (91-of-118) of his converted buckets are from the bonus distance. He is tied for fifth place on the career conference win list with 49 through the team's Monday win at Wyoming.

Earlier this year, over the course of three games, Seiko hit 10 consecutive 3-point field goals. In available information, it is the longest consecutive successful 3-point field goal streak since the 2018-19 season, when Virginia's Kyle Guy made 11 in a row. In addition, earlier this season his 4-of-4 shooting from beyond the arc vs. Saint Mary's marked the ninth time in the Dutcher/Fisher era that an SDSU player has been perfect from three-point range, minimum four attempts, in a game.

IT STARTS WITH DEFENSE

The Aztecs' calling card is defense. Entering the Wyoming game...

- San Diego State is No. 1 in adjusted defensive efficiency according to KenPom.
- San Diego State is No. 7 in effective field goal percentage defense according to KenPom.
- San Diego State is No. 7 in 2-point percentage defense according to KenPom.
- San Diego State is No. 15 in block percentage according to KenPom.
- San Diego State is No. 25 in 3-point percentage defense according to KenPom.
- San Diego State is No. 28 in steal percentage according to KenPom.
- San Diego State is No. 31 in turnover percentage according to KenPom.
- San Diego State's .381 field goal percentage defense is No. 5 in the nation, leads the Mountain West and the Aztecs have held five of
 its last 10 opponents to under .320 shooting from the floor and only six times this season, has allowed a better than .400 field goal
 percentage.
- San Diego State is ranked 2nd nationally in scoring defense (57.3 ppg), leads the Mountain West and has held its opponents to 60 or fewer points 17 times in 26 games and has allowed more than 66 points just twice this season.
- San Diego State ranks 27th in the nation and No. 1 the Mountain West in 3-point field goal defense (.299) and held Long Beach State (11/30) without a three on 11 attempts.
- San Diego State ranks 37th nationally & 1st in the Mountain West in blocked shots per game (4.7).
- San Diego State ranks 57th nationally and No. 1 in the Mountain West in steals per game (7.9).
- San Diego State's 123 total blocked shots are 56th in the nation & the second most in the Mountain West.

KEYS TO VICTORY

- San Diego State is 18-1 this season when leading at the half. (SDSU is 164-20 (.891) in the last 184)
- San Diego State is 18-0 this season when leading with five minutes to play. (SDSU is 360-12 (.968) in the last 372)
- San Diego State 14-4 this season when scoring first. (SDSU is 197-52 (.791) in the last 249)
- San Diego State is 16-1 this season when it has outrebounded its opponent. (SDSU is 223-36 (.861) in the last 259)
- San Diego State is 16-2 this season when it shoots a higher field goal percentage. (SDSU is 259-17 (.938) in the last 276)
- San Diego State is 15-3 this season when it limits its opponent to a 40% or lower shooting percentage. (SDSU is 286-37 (.885) in the last 323)
- San Diego State is 12-4 this season when it holds its opponent to under 60 points. (SDSU is 73-6 (.924) in the last 79)
- San Diego State is 12-2 this season when it commits fewer turnovers than its opponent. (SDSU is 126-21 (.857) in the last 147)
- In 2019-20, the Aztecs' 16 road/neutral road wins were the most in the nation.

STREAKS ON THE LINE FOR THE AZTECS ON THURSDAY

When the Aztecs play Fresno State on Thursday here are the streaks that are on the line for SDSU:

- 34-game win streak when San Diego State is leading with five minutes to play.
- 30-game win streak when San Diego State shoots 50% or better.
- 9-game win streak when San Diego State leads at the half.
- 6-game win streak in Viejas Arena.
- 7-game win streak in games played in the team's white uniforms.
- 6-game win streak in games played on Thursday.
- 5-game win streak against Fresno State, regardless of location.
- 4-game win streak when San Diego State outrebounds its opponent.

A LOOK BACK ON THE LAST SEVEN GAMES

In its last seven games beginning at San Jose State (2/9) and running through at Wyoming (2/28), the Aztecs, known for stifling defense, have shown some offensive fire.

- During the sevengames, San Diego State won five contests by 10 or more points, beat Wyoming 73-66 in a Quad 1 game and fell by a point in a Quad 1 game at Boise State.
- San Diego State has shot 48.9 percent (180-of-368) from the field, and 45.8 percent (49-of-107) from distance.
- San Diego State has outscored its opponent 491-402 (+89 points), outrebounded them 227-198 (+29 rebounds), and had more assists, 89-70 (+19 assists).
- San Diego State has never trailed in the second half of its six wins.

AZTECS DON'T MISS A BEAT WITH DUTCHER

Brian Dutcher has been on The Mesa for 23 seasons, 18 of them as the top man on San Diego State Hall of Fame Head Coach Steve Fisher's bench. In that time, he experienced 384 victories, 10 Mountain West titles and helped the Aztecs to 13 postseason tournaments, including 10 NCAA appearances and a pair of Sweet 16 berths (2011, 2014).

- Since his ascension to the top job prior to the 2017-18 season, he has captured four Mountain West crowns and guided his team to the championship game in the league tournament each year.
- In his inaugural campaign, in 2017-18, he was the only first-year Division I head coach to guide his team to the NCAA Tournament.
- He is the only head coach in program history to win at least 20 games in each of his first four seasons.

CEDIEC	VC	EDE	SNO STATE (continued)		
SEKIES F.15.69	۷۵.	LVE	SINU STATE (continued) Fresno)	69-87
J.30.70			*San Diego (PG)	L L	86-88
<u>F.13.70</u>			*Fresno	ì	91-100
J.30.71			*Fresno	L	96-97
F.13.71			*San Diego (PG)	W	106-95
F.4.72			*San Diego (SA)	W	73-72
M.4.72			*Fresno	W	90-80
J.13.73			*Fresno	W	79-71
<u>M.3.73</u>			*San Diego (SA)	W	76-75
J.19.74			*San Diego (PG)	W	57-56
<u>F.16.74</u> J.30.75			*Fresno *San Diego (PG)	W	<u>80-78</u> 73-60
M.2.75			*Fresno (d)	VV L	64-68
J.31.76			*San Diego (PG)	Ŵ	103-84
F.26.76			*Fresno	Ľ	82-87
J.27.77			*Fresno	l	61-77
F.19.77			*San Diego (PG)	Ŵ	80-58
M.2.77			^San Diego (PG) (1R)	W	51-41
J.21.78			*Fresno	L	49-59
<u>F.16.78</u>			*San Diego (SA)	W	45-41
D.28.85			San Diego (SA) (HB)	L	49-61
J.30.93			*San Diego (PG) (d)	L	67-72
<u>F.6.93</u>			*Fresno	L	70-78
J.27.94			*Fresno	L	59-76
<u>F.3.94</u>			*San Diego (PG)	<u> </u>	79-93
J.21.95			*San Diego (PG)	L	65-69
F.11.95			*Fresno	L	58-66
<u>M.8.95</u> J.18.96			<u>^N-Albuquerque (1R)</u> *Fresno	W	<u>71-57</u> 67-79
J. 18.96 F.8.96			*San Diego (SA)	ot-L	67-79 89-99
J.30.97			*Fresno	L	71-87
M.1.97			*San Diego (SA) (d)	i	92-103
J.31.98			*San Diego (CA)	- L	94-97
F.26.98			*Fresno	ī	70-86
M.5.98			^N-Las Vegas (QF)	L	57-92
J.28.99			*Fresno	L	80-101
F.25.99			*San Diego (CA)	L	84-95
<u>N.27.00</u>			Fresno	L	62-70
D.8.01		21	San Diego (CA)	W	93-78
<u>N.11.07</u>			Fresno (d) (WV)	W	<u>89-72</u>
N.22.08			San Diego (CA) (d)	W	80-56
N.23.09	1/		Fresno (WW)	W	62-58
J.9.13	16		*Fresno	W	65-62
<u>F.9.13</u>	10		*San Diego (VA) (d)	W	75-53
J.15.14 <u>M.1.14</u>	10 13		*San Diego (VA) *Fresno	W	68-60 <u>82-67</u>
J.3.15	15		*Fresno	 L	57-59
J.27.15			*San Diego (VA)	Ŵ	58-47
J.19.16			*San Diego (VA)	ot-W	73-67
F.10.16			*Fresno	L	57-58
M.12.16			^N-Las Vegas (CH) (d)	L	63-68
F.4.17			*Fresno (d)	W	70-67
<u>F.22.17</u>			*San Diego (VA)	L	<u>55-63</u>
J.17.18			*San Diego (VA)	L	73-77
F.6.18			*Fresno	L	61-79
<u>M.8.18</u>			<u>^N-Las Vegas (QF) (d)</u>	<u>W</u>	<u>64-52</u>
J.22.19			*Fresno	L	62-66
<u>M.6.19</u>	10		<u>*San Diego (VA)</u>	<u> </u>	74-76
J.1.20	13		*San Diego (VA) (d)	W	61-52
<u>J.14.20</u>	7		*Fresno	W	64-55
F.18.21 F.20.21	25 25		*Fresno *Fresno	W	67-53 75-57
<u>F.20.21</u> F.19.22	LJ		*Fresno	W	61-44
1.17.22			1103110	44	01-44

d - day; AG - Aztec Gym; PG - Peterson Gym, SA - Sports Arena; CA - Cox Arena; VA - Viejas Arena; HB - Holiday Bowl Classic; WV - World Vision Classic; QF - Quarterfinal; CH - Championship; N - Neutral site; IR - First Round; * - conference game; ^ - conference tournament

2021-22 MW STANDINGS (through March 1, 2022)

	Conference			Overall		
	W	L	Pct.	W	L	Pct
Boise State (rv/rv)	15	2	.882	24	6	.800
Colorado State (rv/rv)	13	4	.765	23	4	.852
Wyoming (rv/rv)	12	4	.750	23	6	.793
San Diego State (rv/rv)	11	4	.733	19	7	.731
UNLV	9	7	.562	17	12	.586
Fresno State	8	7	.533	18	10	.643
Utah State	7	10	.412	16	14	.533
Nevada	6	11	.353	12	16	.429
New Mexico	4	12	.250	12	18	.400
Air Force	4	13	.235	11	17	.393
San Jose State	1	16	.059	8	21	.276

SERIES HISTORY VS. MOUNTAIN WEST

vs. CURRENT MEMBERSHIP

vs. MW: 407-308 (H: 239-90, A: 134-198, N: 34-20) Streak: W2 (last: F.28.22 at Wyoming)

	All-Time	MWC	
School	W-L	W-L	Streak
Air Force	62-24	32-14	Won 6
Boise State	17-9	16-9	Lost 2
Colorado State	47-43	35-16	Lost 1
Fresno State	67-56	13-8	Won 5
Nevada	23-6	18-3	Won 7
New Mexico	43-48	26-22	Won 3
San Jose State	45-35	15-1	Won 9
UNLV	40-37	36-20	Won 3
Utah State	15-9	16-6	Won 1
Wyoming	48-41	30-17	Won 8
TOTALS	407-308	236-116	Won 2

2021-22 MW PLAYERS OF THE WEEK

<u>Player of the Week</u>	
Nov. 15	Justin Bean, Sr., F, Utah State
Nov. 22	Justin Bean, Sr., F, Utah State
Nov. 29	A.J. Walker, Sr., G, Air Force
Dec. 6	Graham Ike, So., F, Wyoming
Dec. 13	David Roddy, Jr., F, Colorado State
Dec. 20	Grant Sherfield, Jr., G, Nevada
Dec. 27	Hunter Maldonado, Sr., G, Wyoming
Jan. 3	Keshad Johnson, Jr., F, San Diego State
	Matt Bradley, Sr., G, San Diego State
Jan. 17	Orlando Robinson, Jr., F, Fresno State
Jan. 24	Hunter Maldonado, Sr., G, Wyoming
Jan. 31	Bryce Hamilton, Sr., G, UNLV
Feb. 7	Hunter Maldonado, Sr., G, Wyoming
Feb. 14	Graham Ike, So., F, Wyoming
Feb. 21	Grant Sherfield, Jr., G, Nevada
	Abu Kigab, Sr., F, Boise State

Freshman of the Week

Nov. 15	Alvaro Cardenas, G, San Jose State
Nov. 22	Ethan Taylor, G, Air Force
Nov. 29	Ethan Taylor, G, Air Force
Dec. 6	Ethan Taylor, G, Air Force
Dec. 13	Tyson Degenhart, F, Boise State
Dec. 20	Tyson Degenhart, F, Boise State
Dec. 27	Tyson Degenhart, F, Boise State
Jan. 3	Jake Heidbreder, G, Air Force
Jan. 10	MJ Amey Jr., G, San Jose State
Jan. 17	Ethan Taylor, G, Air Force
Jan. 24	Tyson Degenhart, F, Boise State
Jan. 31	Tyson Degenhart, F, Boise State
Feb. 7	Tyson Degenhart, F, Boise State
Feb. 14	Tyson Degenhart, F, Boise State
Feb. 21	Tyson Degenhart, F, Boise State
Feb. 28	Tyson Degenhart, F, Boise State

- His 96 wins in his first four seasons are a program record for victories in a coach's first four campaigns.
- His 115 wins to date are the most of any first-time head coach who started at his current institution at the start of the 2017-18 season, and he is one of two in that group who has reached triple digit wins (also: Bob Richey, Furman).

SWEET HOME CALIFORNIA

In the first 26 games of the campaign, from UC Riverside (11/9) to Wyoming (2/28), the Aztecs played 16 contests in the state of California. Here is how important that is:

- Since the start of the 2010-11 season, San Diego State is 199-35 (.850) in games played in the state of California.
- Since the start of the 2010-11 season, San Diego State is 169-23 (.880) in games played in Viejas Arena.

HOME COURT ADVANTAGE

San Diego State has advanced to the NCAA tournament eight of the last 12 seasons in which a national championship has been crowned, and has an NIT national semifinalist appearance during that span as well. One reason for the success is that Viejas Arena is a very tough place for opponents. Since the start of the 2009-10 campaign, San Diego State has the seventh-highest winning percentage in the country, amassing a 183-24 home record, winning 88.4 percent of its home games during that span.

With the 2021-22 season underway, here are a few of the categories to keep an eye on:

- In its last 210 home games, San Diego State has compiled a 187-24 (.886) mark, including a 127-24 (.841) record against conference competition at Viejas Arena.
- Since the start of the 2012-13 campaign, the Aztecs are 138-20 (.873) at home, including a 78-11 (.876) record in conference home contests during that stretch.
- The Aztecs are 61-9 (.871) in their last 70 non-conference home games.

MORE HOME COOKING

- San Diego State is 40-4 (.909) at home in its last 44 games, with an average scoring margin of +15.3 points. Of the 44 home games, 31 were decided in the Aztecs' favor by at least nine points.
- The Aztecs are 38-4 (.905) in their 42 Mountain West Conference home games since Jan. 24, 2018.
- San Diego State is 45-5 (.900) in its last 50 home games dating back to Jan. 1, 2019.
- The Aztecs 11-game non-conference home court win streak, snapped on Dec. 18, 2020, by Brigham Young, is the seventh-longest in school
 history and longest since a 13-game win streak from Dec. 16, 2000 to Nov. 23, 2002.

CALIFORNIA DREAMIN' FOR SDSU...CALIFORNIA NIGHTMARE FOR IN-STATE OPPONENTS

- San Diego State opened the 2021-22 season defeating in-state foe in UC Riverside and played six of its 11 non-conference games against California opponents, going 5-1 in those contests.
- Since the start of the Coach Dutcher/Fisher era (1999-2000), the Aztecs are 121-34 (.781) against 24 of the other 25 current Division I
 schools in California (SDSU has not played Cal Baptist), and have a winning record against all but four of those 24 opponents, including a
 15-1 record against San Jose State, its last in state victim.
- In the last 93 home games against those same 24 opponents, and starting in 1999-2000, San Diego State is 82-11 (.881).
- In program history against the 24 schools, the Aztecs are 455-324 (.584) overall.

LAST TIME OUT

San Diego State 73, Wyoming 66

Feb. 28, 2022 | Arena-Auditorium | Laramie, Wyo. | Attn: 5,438

LARAMIE, Wyo. – Matt Bradley matched his career-best with five 3-pointers and totaled 30 points, a career-best, to lead the San Diego State men's basketball team to a 73-66 victory at the Arena-Auditorium on Monday night.

With the victory, the Aztecs are in a three-way tie in the loss column for second place in Mountain West Conference play, but now hold the tiebreaker over the Cowboys and split its series with Colorado State, the two teams with which it is tied. In addition, SDSU is the only team to defeat the Cowboys on their home court in its last 14 games this year (13-1), and snaps Wyoming's 14 home game win streak which was tied for 13th best nationally. The Cowboys had not lost a home game since March 6, 2021.

The Aztecs (19-7, 11-4 Mountain West) have won at least 19 games for the 17th straight season. SDSU is tied for the third longest active Division I streak for consecutive seasons with at least 19 victories, trailing only Kansas (35 seasons) and Gonzaga (25 seasons) and tied with Belmont and Brigham Young with 17. All five schools on the list have reached at least 19 wins this season.

Bradley was 10-of-20 from the field, matching his single game best for field goals, including 5-of-9 from distance, hit 5-of-7 free throws, grabbed five rebounds and led the team with four assists. It was the fifth time in the last nine games that Bradley had made at least four three-pointers. Also reaching double figures, for the second game in a row, was Trey Pulliam, who was 6-of-11 from the floor and knocked down 2-of-5 from the bonus distance, had five boards and three assists. In the last two games, Pulliam is 10-of-18 from the field, 55.6 percent, which includes 3-of-6 from long range and has made all four of his free throw attempts.

Both teams came out firing, shooting a combined 28-of-56 (50.0 percent) in the first 20 minutes. Eighteen of the 28 field goals came from beyond the arc with the Aztecs hitting 10 of the 18. SDSU equaled the team's season-high for threes in a game, nine, in the first 16:16 and finished the period with 10. Ultimately, San Diego State had 12 threes for the game.

Bradley started off red hot, connecting on his first five shots, including his first four from distance, and was in double figures with 7:08 to play in the half. Adam Seiko was equally hot to open the game, going 3-of-3 from beyond the arc and finishing with nine points. It is the eighth time this season and 23rd time in his college career the Boston native has made multiple threes in a game and San Diego State is 19-4 in those contests.

Pulliam added two triples, the first game since Nov. 30, 2021 against UT Arlington that he has made multiple threes in a game and Keshad Johnson knocked down both his attempts from long range. The Oakland, Calif. native, was 0-of-19 from distance to open the season but has at least one trey in three of the last four games and is 4-of-7 from beyond the arc in that time frame. For the half, SDSU was 10-of-14 (71.4 percent) from distance.

At the break, San Diego State was shooting 53.6 percent from the field (15-of-28) and held a 16-to-12 advantage on the boards. Wyoming (23-6, 12-4 Mountain West) was nearly as accurate from the floor, connecting 13-of-28 shots (46.7 percent) and 8-of-17 three-pointers (47.1 percent). Despite the Cowboys hot shooting and a raucous crowd to cheer them on, SDSU led by as many as 10 points before taking a 44-37 lead into the intermission. San Diego State is now 18-1 this season when leading at the half and 32-1 in its last 33 when it has led at the break.

In the second half, the team's shooting cooled off, but the Aztecs never relinquished the lead. San Diego State took its largest advantage of the game, 11 points at 50-39, with 17:45 to play and still held a nine-point lead, 58-49, with 9:14 remaining. But back-to-back Wyoming buckets, including a 3-pointer, trimmed the lead to four points, 58-54, at the 8:07 mark.

Every time Wyoming made inroads into the Aztecs' advantage, SDSU responded to keep the Cowboys at bay. A pair of Bradley free throws with 5:56 left on the clock put San Diego State up 62-57 and after a Bradley bucket with 4:49 made it a seven-point game, the Aztecs' 33 game win streak with a lead with five minutes to play was on the line.

Wyoming trimmed its deficit to a single point with 2:14 to go, 65-64, but Nathan Mensah answered with a pair of free throws. The Cowboys again got the lead down to one with 1:20 to go, but Pulliam took over. He hit a floater in the paint and after an empty possession by the Cowboys, drove and scored on a layup to put SDSU up 71-66 with 15 seconds to go.

Mensah finished with a team-high nine boards, six points and had two blocks. It is the 17th time this year Mensah has blocked multiple shots in a game. The senior out of Accra, Ghana did not make a shot from the floor but was 6-of-6 from the line and hit four critical foul shots in the final two minutes to help ice the victory.

The Aztec defense held the Cowboys to 39.7 shooting for the game. They are the fourth straight opponent, and 18th this season, SDSU has held to less than 40.0 percent shooting. San Diego State also owned the boards, with a 40-to-33 advantage and has won five straight and 34 of its last 35 when outrebounding its opponent.

SERIES HISTORY VS. FRESNO STATE

- This is the 124th meeting between Fresno State and San Diego State with the Aztecs owning a 67-56 advantage in the series.
- Since 2013, when Fresno State joined the Mountain West, San Diego State has won 13 of the 21 meetings (13-8) with the Bulldogs.
- Since the 1992-93 campaign, Fresno State has won 24 of the 42 meetings (24-18).
- Brian Dutcher has been on the Aztec sideline for the last 10 games against the Bulldogs and is 6-4 against Fresno State.
- Since Justin Hutson took the helm at Fresno State, the Aztecs are 5-0 and have an average margin of victory of 13.4 points per game
 and San Diego State has shot .494 (120-of-243) from the field.
- San Diego State won eight straight and 29 of the first 33 (29-4) in the series vs. Fresno State which began in the 1939-40 season.
- Six of the last 11 meetings between San Diego State and Fresno State, at the Save Mart Center, have been decided by 10 points or less
 and in those games the Aztecs are 7-4.
- All-time series meetings against Fresno State can be found in the columns on page four and five.
- Career stats of current San Diego State student-athletes against the Bulldogs are located below.

<u>Player</u> Record	GP	GS	5 MinAvg.	FG-A	Pct.	3FG-A	Pct.	FT-A	Pct.	OR	DR	TR	RPG	Ast.	TO	Blk.	Stl.	Pts.	PPG
Chad Baker-Mazara 1-0	1	0	21-21.0	6-7	.857	4-5	.800	4-4	1.000	0	3	3	3.0	1	1	0	1	20	20.0
Matt Bradley 2-1	3	2	87-29.0	12-30	.400	3-10	.300	5-7	.714	0	12	12	4.0	7	4	0	4	32	10.7
Trey Pulliam 5-0	5	3	125-25.0	17-38	.447	3-8	.375	6-7	.857	2	8	10	2.0	17	7	0	4	43	8.6
Keshad Johnson 3-0	3	1	54-18.0	9-16	.563	1-6	.167	1-2	.500	2	10	12	4.0	1	1	3	0	20	6.7
Nathan Mensah 3-2	5	5	94-18.8	10-20	.500	0-1	.000	5-7	.714	6	13	19	3.8	1	3	7	3	25	5.0
Lamont Butler 3-0	3	1	52-17.3	4-10	.400	1-2	.500	5-11	.455	0	5	5	1.7	5	2	0	2	14	4.7
Joshua Tomaic 3-0	3	0	48-16.0	5-7	.714	1-2	.500	2-2	1.000	1	5	6	2.0	1	5	3	1	13	4.3
Aguek Arop 3-2	5	0	47-9.4	3-6	.500	0-0	.000	2-2	1.000	2	2	4	0.8	4	2	1	0	8	1.6
Adam Seiko 5-2	7	0	84-12.0	3-8	.375	3-8	.375	0-0	.000	0	7	7	1.0	3	4	0	0	9	1.3
Tahirou Diabate 1-0	1	0	8-8.0	0-1	.000	0-0	.000	0-0	.000	0	0	0	0.0	0	0	0	0	0	0.0

LAST TIME VS. FRESNO STATE

San Diego State 61, Fresno State 44

Feb. 19, 2022 | Save Mart Center | Fresno, Calif. | Attn: 7,261

FRESNO, Calif. - Chad Baker-Mazara scored a season-high 20 points, the San Diego State Aztecs held the Fresno State Bulldogs to its fourth lowest shooting performance of the season and SDSU cruised to a 61-44 victory on Saturday night in the Save Mart Center.

Baker-Mazara was 6-of-7 from the field, including 4-of-5 from the bonus distance and 4-of-4 from the line. Keshad Johnson also reached double figures finishing with 13 points on 6-of-10 shooting, including his second 3-pointer of the campaign.

San Diego State (17-6, 9-3 Mountain West) missed eight of its first 11 shots and found itself down 13-6 at the 10:32 mark. The Aztecs then hit eight of its next 10 shots. They put together an 11-point run which was sparked by a Baker-Mazara jumper. He totaled five points in the run and his first of three triples in the half.

By the 2:54 mark, SDSU completed a 22-4 run and led 28-17 and by the time the half had expired, the Aztecs led 30-20. Fresno State (16-10, 6-7 Mountain West) cut the lead to single digits twice early in the second half, the last at 33-25 with 16:35 to play. From there San Diego State built an 18-point advantage, 43-25, with 13:45 to play and cruised to the 17-point victory.

SAN DIEGO STATE VS. THE MOUNTAIN WEST CONFERENCE

- San Diego State is 407-308 vs. current members of the Mountain West Conference and had won 16-straight matchups against its conference
 opponents, prior to its loss to Boise State (Jan. 22).
- On its home floor, the SDSU has a 239-90 (72.6 percent) record against the Mountain West, has won 16 of its last 17 league games and has outscored its opponents by 16.4 points per game in those contests.
- The Aztecs are 97-95 away from home against members of the Mountain West since the start of the 1999-00 season. Of those 97 victories, 50 have come by 10 or more points.
- Overall San Diego State has won 56.9 percent (407-308) of its games against the current Mountain West teams (H: 239-90, A: 134-198, N: 34-20).

PLAYER TIDBITS

Senior Guard Matt Bradley

Overall: 17.2 points, 5.0 rebounds, 2.5 assists, 45.0 FG% Preseason Mountain West Newcomer of the Year Mountain West Player of the Week (Jan. 10) Two-time second-team All-Pac-12 (2019-20 & 2020-21)

• 81 points in the three games from Feb. 4-9 are the most in a three game stretch for an Aztec since Jamaal Franklin scored 84 points, Feb.

AZTEC COACHING STAFF

HEAD COACH

BRIAN DUTCHER

- 5th season as head coach (115-38 record, 64-22 MW)
- 23rd year at SDSU
- 1989 NCAA champion
- 3 NCAA title game appearances
- 18 NCAA tournament appearances
- 14-time Mountain West champion
- 2020 USA Today National Coach of the Year
- 2020 & 2021 MW Coach of the Year (coaches & media)
- 2020 & 2021 NABC District 17 Coach of the Year
- 2020 USBWA District IX Coach of the Year

ASSISTANT COACH

DAVE VELASQUEZ

- 9th season as assistant coach (220-76 record, 119-39 MW)
- 20th season at San Diego State, 9th as AC
- Started as a student manager in 2002-03, then head manager, walk-on, scholarship athlete, director of player development and now AC

ASSISTANT COACH

CHRIS ACKER

- 3rd season as assistant coach (72-14 record, 42-8 MW)
- 7th year as a Division I AC
- Was 92-9 in six years as HC at Citrus College in Los Angeles
- Won a state title w/ Citrus College in 2008
- Played professionally in both internationally and domestically

ASSISTANT COACH

JAYDEE LUSTER

- 1st season as assistant coach (19-7 record, 11-4 MW)
- 6th season as a Division I AC

BEST OF THE BEST...OF THE BEST

Below is a look at the best records since the start of the 2009-10 campaign. (through the games of March 1)

Rk.	Team	W	L	Pct.
_1.	Gonzaga	390	62	.863
2.	Kansas	376	82	.817
3.	Duke	363	91	.800
4.	Kentucky	363	99	.786
5.	Wichita State	332	102	.765
6.	Villanova	334	105	.761
7.	Saint Mary's	326	103	.760
8.	Belmont	321	104	.755
9.	San Diego State	328	107	.754
10.	Arizona	328	112	.745

30-WIN SEASONS IN CALIFORNIA (since 2010-11)

California schools that have compiled 30 win seasons since the start of the 2010-11 campaign.

San Diego State (3) 34-3 (2010-11) 31-5 (2013-14) 30-2 (2019-20) Saint Mary's (1) 30-6 (2017-18) UCLA (1) 31-5 (2016-17)

AZTECS IN THE MOUNTAIN WEST (through games of March 1)

TEAM RANKINGS

Scoring Offense (No. 8)
Scoring Defense (No. 1)
<u>Scoring Margin (No. 4)</u> +8.6/g
Field Goal Percentage (No. 9)
Field Goal Percentage Defense (No. 1)
Three-Point Field Goal Percentage (No. 2)
Three-Point Field Goal Percentage Defense (No. 1)
Free Throw Percentage (No. 8)
Rebounding Offense (No. 4)
Rebounding Defense (No. 6)
Rebounding Margin (No. 5)+2.4/g
Offensive Rebounds per Game (No. 3)
Defensive Rebounds per Game (No. 6) 25.4/g
Assists (No. 7)
Assist-to-Turnover Ratio (No. 8)
Turnover Margin (No. 2)+2.1/g
Steals (No. 1)
Blocked Shots (No. 1)

PLAYER RANKINGS

Aguek Arop (Forward) Offensive Rebounds (No. 10)......1.60/g

Matt Bradlev (Guard)

Free Throw Percentage (No. 5)	
3-Point Field Goals (No. 6)	
Scoring (No. 9)	
Field Goal Percentage (No. 10)	
Steals (No. 12)	
Defensive Rebounds (No. 15)	4.31/g
Assists (No. 15)	2.77/g
Rebounding (No. 17)	
Lamont Butler (Guard) Steals (No. 2)	1.90/g

Keshad Johnson (Forward) Rebounding (No. 20).....

4.81/g

Nathan Mensah (Forward)

Blocked Shots (No. 1) 2.1	2/q
Offensive Rebounds (No. 6)	
Rebounding (No. 7)	9/a
Defensive Rebounds (No. 7)	2/q

Trey Pulliam (Guard)

noy i olitalii (ooulu)	
Assist-to-Turnover Ratio (No. 7)	
Assists (No. 10)	
Steals (No. 15)	
· · · · • • · · · •	, ,

2021-22 MW PREDICTED ORDER OF FINISH

Place	Team	Points (1 st place votes)
1.	Colorado State	207 (11)
2.	San Diego State	201 (7)
3.	Nevada	189 (2)
4.	Boise State	147
5.	Utah State	127
6.	Fresno State	119
7.	UNLV	109
8.	New Mexico	79
	Wyoming	79
10.	San Jose State	40
11.	Air Force	23

<u>25-Mar. 3, 2012.</u>

- Has shot over 50 percent from the field in seven of the last 12 games and over 40 percent in 16-of-26 games this season.
- Since Jan. 24, in 12 games or fewer, is one of six players in the nation to average at least 19.6 points, 5.1 rebounds, 3.5 assists.
- Against UNLV (1/24) & at Utah State (1/26), he was 18-of-23 from the field (.783), it is the highest two-game shooting percentage (min. 20 field goal attempts) for an Aztec since Aerick Sanders went 20-of-21 (.952) in back-to-back games against Cal Poly (12/18/03) and Eastern Washington (12/20/03).
- In 20 career games against MW competition, 5 of which were at California, he has averaged 18.3 points, 5.0 rebounds and 2.7 assists & has a 15-5 record.
- In 2020-21, was 1-of-5 players in Division I to average 18.0 points per game, while shooting at least .455 from the field, .364 from the bonus distance, a minimum of .821 from the line, and grabbing 4.6 rebounds per game.
- 1,292 pts. in 85 career games entering 2021-22 (1-of-12 players nationally to score at least 1,290 points in the last three seasons) & left Cal as the No. 21 career scorer.
- Among active Division I players, ranks No. 37 in points per game (15.7), No. 49 in free throws made (380) & No. 57 in total points (1,736).
 Led the Aztecs w/23 points vs. UC Riverside (11/9) the most in an Aztec debut since Jerome Habel scored 23 points vs. California on Nov. 18. 2006.
- In the last 75 games has reached double figures 69 times, including 22 times (19-3) in 26 games as an Aztec.
- The only active player in Division I, whose first collegiate season was in 2018-19, to have at least 1,736 points, 503 rebounds and has shot
 at least .400 in both the field and 3-point range.
- Set a career-high with 30 points at Wyoming (2/28)

Senior Guard Trey Pulliam

Overall: 8.0 points, 2.5 rebounds, 3.4 assists, 1.1 steals, 37.7 FG%

- 2020-21 Honorable Mention All-Mountain West (media)
- In 11 away/neutral games this season, is averaging 8.1 points, 3.5 assists and 2.5 rebounds.
- When he reaches double figure scoring, SDSU is 16-2 in his Aztec career.
- In his last 36 games, has averaged 8.9 points, 3.6 assists, 2.7 rebounds compared to 4.0 points, 2.3 assists and 2.3 rebounds in his first 49 games as an Aztec.
- Can play both point and shooting guard & scores from all three levels.
- In 55 career games vs. Mountain West competition (46-9) is averaging 5.8 points with 2.4 rebounds, 2.7 assists and 0.9 steals.
- His combined 30 points vs. Cal State Fullerton (12/8) & Saint Mary's (12/17) is the highest two-game output of his major college career.
 At the start of this season, among players who began their DI career in 2019-20 and are still competing, his 53 victories and .883 winning percentage (53-7) in his first two seasons rank 2nd in the NCAA and his 159 assists are tops among the group.
- Equaled a major college career-bests with 8 assists vs. Georgetown (11/25) & at Fresno State (2/19) and 7 rebounds vs. Cal State Fullerton (12/8).
- In his SDSU career, when he totals at least four assists in a game, the Aztecs are 22-4 and he averages 5.4 dimes in those contests.
- Missed the first game of his Aztecs career at UNLV (1/1), snapping a 71-game streak, which included 39 straight starts.
- For his career (85 games) has a 2.01:1 assist-to-turnover ratio.
- 16 of his 18 career double figure scoring games have come in the last 36 contests.
- In 2019-20 scored a career-high 18 points on 6-of-6 shooting from the floor at UNLV (1/26), becoming the fifth player in the Dutcher/ Fisher era, and first since Zylan Cheatham (vs. Savannah State, 11-28-16), to score at least 18 points without missing a shot from the field (previous four players: Cheatham, Aerick Sanders, Kyle Spain and Billy White).
- Has played 30+ minutes in 15-of-24 games this year, including six in a row to start the season.

Sophomore Guard Lamont Butler

Overall: 7.4 points, 2.0 rebounds, 2.3 assists, 1.9 steals, 38.0 FG%

Paycom Wooden Legacy All-Tournament Team

- No. 2 in the MW & No. 52 in the nation in steals per game (1.9)
- In his last 13 games against Mountain West opponents is averaging 5.8 points, 1.8 rebounds, 2.2 assists, 1.8 steals and has two blocked shots.
- Scored in double figures (10.7 ppg) vs. Long Beach State, Colorado State & Boise State, the longest streak of consecutive double digit
 games in his career.
- When he has three or more steals in a game, he averages 9.4 points, 3.6 steals, 2.6 rebounds, 2.9 assists and is shooting .475 from the floor & .800 from the line.
- The team is 38-11 in games in which he has played, and is 16-5 in his starts where he is averaging 7.3 points, 2.4 rebounds & 2.4 assists
- Appeared in the first 35 games of his college career, including two starts in 2020-21 and five games this year before an injury vs. Long Beach State shelved him for 40 days/5 games.
- In games in which he has a minimum of 3 assists, SDSU is 14-2, and he averages 8.3 points, 3.6 assists, 2.4 rebounds and 2.1 steals.
- Dished out a career-high 6 assists vs. Wyoming (1/28/21).
- Scored a career-best 16 points (6-of-6 FG & 3-of-3 3FG) vs. Georgetown (11/25) in the semifinal of the Paycom Wooden Legacy (the
 first SDSU player in 26 seasons to post a perfect night shooting from the field with at least six field goal attempts and at least three
 3--point field goal attempts).
- Was the only freshman to appear in all 28 games last year & earned his first two starts at Air Force (1/22/21 & 1/24/21), and this
 season has played in 20 games, including earning a starting assignment in each of the last 18 contests.
- His 13 points at Utah State (1/16/21) are the most by a San Diego State true freshman since Matt Mitchell scored 17 points at Air Force on Feb. 21, 2018.
- Combine his 13 pts & 5 steals at Utah State (1/16/21) and he is just the third San Diego State true freshman to have at least that many points and steals in a game since the start of the 1996-97 season (Kyle Spain & Richie Williams in 2005-06).
- Is the first Aztec true Freshman to start back-to-back games (1/22/21 & 1/24/21 vs. Air Force) since Nathan Mensah on Match 15 & 16 in the 2018-19 season and is just the third freshman in the last four-plus seasons to start a game for SDSU (Matt Mitchell & Nathan Mensah).
- Is the only player to compile at least 13 points & 5 five rebounds off the bench (at Utah State on 1/16/21) for SDSU, regardless of class, in the last 25 years.
- Passed NBA Hall of Famer Reggie Miller as Riverside Poly High School's all-time leading scorer with more than 1,800-career points, shooting .432 (642-of-1,485) from the floor, with 559 assists and 271 steals.

Senior Forward Nathan Mensah

- Overall: 7.6 points, 7.1 rebounds, 2.1 blocks, 49.4 FG% 2020-21 Honorable Mention All-Mountain West (coaches & media) 2020-21 Mountain West All-Defensive Team
- Leads the MW & No. 37 nationally in blocks per game (2.1)
 Has at least one block in 41-of-52 MW games & has multiple blocks in 22 of those 41, including matching his career-high 4 in a MW game: at UNLV (1/1) & vs. New Mexico (1/31).
- The only player who stands 6-10 or taller with a game with at least five steals and four blocks (vs. New Mexico, 1/31/22) and since the 1996-97 season is the second Aztec (Matt Watts vs. San Jose State, 2/27/99).
- Enters the San Jose State game No. 3 on the program's career blocks list with 155 and is No. 39 among active Division I shot blockers.
- One of six overall, and one of four 6-10 or taller players nationally who in 26 or fewer games has blocked at least 55 shots and has at least one made 3-pointer.
- Against Long Beach State grabbed 11 rebounds without scoring a point. He is the only Aztec, since the start of the 1996-97 season, to
 grab double digit rebounds in a game but not appear in the scoring column.
- His 1.53 blocks per game for his career is the fourth highest among Aztecs who have at least 100 rejections in their career and is higher than San Diego State Hall of Fame inductee Michael Cage (1.05).
- Had at least one block (50 total) in 24 straight games, snapped at Colorado State (2/4), & has at least one block in 34 of his last 37 contests.
- Has recorded multiple blocks in 16 of the last 23 games for a total of 51 swats in that time (2.2 blocks per contest).
- With 11 rebounds vs. Long Beach State (11/30) became the seventh player in the Dutcher/Fisher era (since the start of the 1999-00 season) to score 500 points, grab 500 rebounds and block 100 shots as an Aztec.
- Established a career-best w/ 19 points (9-of-12 FGs) vs. UC San Diego (12/22).
- In 2020-21, was one of three players in Division I to record at least 18 points, 13 rebounds and 6 blocks in a game and among them had the best shooting .889 (8-of-9 FGs) & free throw percentage 1.000 (2-of-2).
- In his career when he grabs double digit boards, the Aztecs are 13-1.

Junior Forward Keshad Johnson

Overall: 7.7 points, 4.9 rebounds, 1.1 assists, 56.1 FG%

- Mountain West Player of the Week (Jan. 3)
- In his last 6 games, is averaging 10.5 pts on 23-of-32 FG (.719) with 4.0 rebounds & 1.2 assists.
- In eight MW home games is shooting .605 (26-of-43) & averaging 9.3 points, 5.4 boards & 1.4 assists.
- In 14 home games in 2021-22, he averages 8.5 pts, 4.8 rebs., 1.7 assists, 0.7 steals & 0.7 blocks.
- In 18 games as a freshman, played double digit minutes three times. In the last two seasons (46 games), has done it 41 times, including
 in 36 of the last 38 games.
- In his career, when he has at least 4 rebounds in a game the Aztecs are 25-5, and he averages 7.3 points, 6.0 rebounds and 1.1 assists in those games.
- When he grabs multiple offensive boards in a game, including the Aztecs 79-49 win over No. 20 Colorado State (1/8), he averages 6.6 points & 5.8 rebounds and SDSU is 16-5 in those games.
- Leads the team in dunks (29), including a single-game team high 4 vs. Long Beach State (11/30).
- Recorded the second double double of the season & his career with 14 pts & 10 rebs. vs. New Mexico (1/31).
- Has broken into the starting lineup this year with an opening tip nod in each of the team's first 26 contests.
- In seven MW road games in 2021-22 is averaging 7.7 points on 22-of-42 FG (.524) with 5.1 rebounds and 0.9 steals.
- In nine true road contests this year, averages 6.9 points on 25-of-52 FG (.481), with 5.4 rebounds and 0.7 steals.

Senior Guard Adam Seiko

Overall: 4.9 points, 1.8 rebounds, 0.8 assists, 0.6 steals, 40.9 FG%

- Made 10 consecutive 3-pointers from the Cal State Fullerton game to the UC San Diego contest. In available information he is the only
 player to reach double digits consecutive made 3-pointers this year and the first to do so since Kyle Guy (Virginia) made 11 in a row in
 the 2018-19 season.
- 91-of-118 career buckets (77.1 percent) have been from distance and 241-of-297 shots (81.1) percent) have come from beyond the three-point line.
- Entering 2021-22 has averaged 1.5:1 assist-to-turnover ratio and 1.4 turnovers per 40 minutes played.
- In 5 games competing for the Ugandan National Team in AfroBasket 2021, averaged 13.0 points (.488 FG%, .469 3FG% & 1.000 FT%), 3.4 rebounds, 2.5 assists & 1.2 steals.
- His 4-of-4 shooting from beyond the arc vs. Saint Mary's (12/17) marks the ninth time in the Dutcher/Fisher era that an SDSU player has been perfect from three-point range, minimum four attempts, in a game.
- San Diego State is 43-12 (.782) in games in which Seiko has at least one 3-pointer and is 39-7 (.848) when he shoots at least 50.0 percent from the field.
- Has 23 career games with multiple 3-pointers & the Aztecs are 19-4 in those games and have won 9 of the last 10.
- Has committed one or fewer turnovers in 96-of-111 (86.5 percent) career games and he has two or fewer turnovers in 107-of-111 career games.
- Missed two games (vs. Southern California & Long Beach State) due to a leg injury. It was the first time in his 97-game career that he has
 missed consecutive games.

TIMES & BROADCAST PARTNERS REVEALED FOR WYOMING & FRESNO STATE GAMES

San Diego State's home game against Fresno State, scheduled for Thursday, March 3, will tip at 8 p.m. PT and the contest will be shown on CBS Sports Network, the Mountain West Conference announced Wednesday. In addition, the team's game at Wyoming on Feb. 28 will also be broadcast on CBS Sports Network and will tip at 7 p.m. MT.

The games were announced on Jan. 31, but start time and television plans for the contests were not available prior to today. The Fresno State game was originally scheduled for Jan. 5, and the Wyoming game on Jan. 12, but were postponed due to COVID-19-related concerns within each program.

The Aztecs improved to 12-5 and 4-2 in Mountain West Conference play with a 72-47 victory over New Mexico Monday night at Viejas Arena. Junior forward Keshad Johnson had a 14-point, 10 rebound double double for the Aztecs, who became the first team in the last 42 seasons to defeat the Lobos by 20 or more points in three consecutive games.

SDSU CAREER RECORD BOOK

UNDS			
Name	Years	GP	3FG
Michael Cage	81-82-83-84	112	1,317
Will Connelly	75-76-77	82	641
Malik Pope	15-16-17-18	125	636
Nathan Mensah	19-20-21-22	101	633
	Name Michael Cage Will Connelly Malik Pope	Name Years Michael Cage 81-82-83-84 Will Connelly 75-76-77 Malik Pope 15-16-17-18	Name Years GP Michael Cage 81-82-83-84 112

ASSISTS (since 1972-73 season)

Rk	Name	Years	GP	3FG
1.	Tony Gwynn	78-79-80-81	107	590
20.	Creon Dorsey	85-86	59	263
	Trev Pulliam	20-21-22	85	243

FIELD GOAL PERCENTAGE

Rk	Name	Years	FG/FGA	FG%
1.	Billy White	08-09-10-11	529/881	60.0
7.	Michael Cage	81-82-83-84	679/1238	54.8
8.	Nathan Mensah	19-20-21-22	276/507	54.4
9.	Aerick Sanders	01-02-03-04	334/619	54.0

Rk Name Years 3FG/3FGA 3FG%

1.	Tony Ross	87-88-89	270/589	45.84
2.	Matt Bradley	22	50/117	42.74
3.	Jordan Schakel	18-19-20-21	225/527	42.69

12.	Malik Pope	15-16-17-18	92/241	38.17
13.	Adam Seiko	19-20-21-22	91/241	37.76
14.	Malachi Flynn	20	76/204	37.25

FREE THROW PERCENTAGE (min. 40 career free throws)

Rk	Name	Years	FT/FTA	FT%
1.	Jordan Schakel	18-19-20-21	109/126	86.51
14.	Brandon Heath	04-05-06-07	410/524	78.24
15.	Matt Bradley	22	85/109	77.98

BLOCKS (since 1978-79 season)

Rk.	Player	Years	GP	Blks
1.	Skylar Spencer	13-14-15-16	144	303
2.	Leonard Allen	82-83-84-85	116	214
3.	Nathan Mensah	19-20-21-22	101	155

GAMES STARTED (since 1980-81 season)

Rk	Name	Years	GP	GS
1.	Billy White	08-09-10-11	134	124
	•			
17.	Xavier Thames	12-13-14	97	91
	Marcello Correa	97-98-99-00-01	112	91
19.	Nathan Mensah	19-20-21-22	101	86

VICTORIES (since 1975-76 season)

Rk	Name	Years	GP	Wins
1.	Skylar Spencer	13-14-15-16	144	109
9.	Jordan Schakel	18-19-20-21	121	90
10.	Jeremy Hemsley	16-17-18-19	134	87
11.	Adam Seiko	19-20-21-22	111	86
	Malik Pope	15-16-17-18	125	86

CONFERENCE VICTORIES (since 1975-76 season)

Rk	Name	Years	GP	Wins
1.	Winston Shepard	13-14-15-16	70	55
	Skylar Spencer	13-14-15-16	70	55
3.	DAkari Allen	14-15-16-17	68	51
4.	Matt Mitchell	18-19-20-21	66	50
5.	Adam Seiko	18-19-20-20	62	49
	Matt Shrigley	14-15-16-17	64	49

AZTECS NATIONALLY IN 2021-22 (through games of March 1)

TEAM RANKINGS

Scoring Defense (No. 2)	
Field Goal Percentage Defense (No. 5)	381
3-Point Field Goals Percentage Defense (No. 27)	299
Blocked Shots per Game (No. 37)	
Fewest Turnovers (No. 49)	
W/L Percentage (No. 51)	731
Scoring Margin (No. 51)	+8.6/g
Blocks (No. 56)	
Steals per Game (No. 57)	7.9
Turnover Margin (No. 65)	
3-Point Field Goal Percentage (No. 67)	
Turnovers Forced (No. 71)	14.4/g
Fewest Fouls (No. 86)	

PLAYER RANKINGS

Matt Bradley (Guard)

Points per Game (No. 92)	17.2
Points (No. 158)	
Field Goal Attempts (No. 173)	347
Field Goals Made (No. 184)	
Field Goal Percentage (No. 186)	450
Free Throw Percentage (No. 206)	
Free Throws Made (No. 211)	85
Free Throw Attempts (No. 236)	
3-Point Field Goals per Game (No. 308)	

Lamont Butler (Guard)

Steals per Game (No. 52)	1.9
Total Steals (No. 215)	40

Nathan Mensah (Forward)

Blocked Shots per Game (No. 37)	2.1
Blocked Shots (No. 44)	
Rebounds per Game (No. 143)	
Offensive Rebounds per Game (No. 180)	
Rebounds (No. 196)	
Defensive Rebounds per Game (No. 198)	4.9

Trey Pulliam (Guard)

Assist-to-Turnover Ratio (No. 199)	1.65:1
Assists per Game (No. 257)	
Assists (No. 331)	84

BEST HOME RECORDS

Below is a look at the best home records in the nation since the start of the 2009-10 campaign. (through the games of March 1)

<u>Rk.</u>	Team	W	L	Pct.
1.	Kansas	205	12	.945
2.	Gonzaga	192	13	.937
3.	Kentucky	206	17	.924
4.	Belmont	160	15	.914
5.	Duke	193	20	.906
6.	South Dakota State	160	17	.904
7.	San Diego State	183	24	.884
8.	Stephen F. Austin	174	23	.883
9.	Murray State	171	24	.877
10.	New Mexico State	170	24	.876

STAY CONNECTED

- ► Athletics Website: goaztecs.com
- ► Twitter: @GoAztecs / @Aztec_MBB
- ► Facebook: facebook.com/goaztecs
- ► Instagram: @goaztecs
- ► YouTube: youtube.com/goaztecscom

MATT BRADLEY NAMED MOUNTAIN WEST PLAYER OF THE WEEK

SAN DIEGO – San Diego State guard Matt Bradley has been named the Mountain West Player of the Week for the week ending on Jan. 9. The announcement was made from the league office in Colorado Springs, Colo., on Monday morning.

In dismantling the previously unbeaten and 20th-ranked Colorado State Rams, 79-49, Bradley scored a game and season-high 26 points, pulled down seven rebounds and had a pair of steals in 31:47 of court action.

The San Bernardino, Calif., native was 10-of-17 (.588) from the field, including 4-of-6 (.667) from the bonus distance, and 2-of-2 from the line. His 10 field goals and four 3-pointers are season-bests, and his two steals matched his season best. His 26 points were just three off his career high. Bradley scored in double figures for the seventh straight game and the 11th time this season.

The senior guard's first two points came on a pair of free throws just over two minutes into the game, but he then missed three of his first four field goal attempts, including a 3-pointer. He made his second bucket, a layup with 6:34 to play before intermission to give SDSU a 24-22 lead, and over his succeeding 22:10 went 8-of-12 (.667) from the floor, including 4-of-5 (.800) from distance.

With less than two minutes to play in the first half, his jumper in the lane put San Diego State up 32-30, a lead that the Aztecs would never relinguish.

He missed his first field goal attempt of the second half, but on the ensuing two possessions, banged home a pair of 3-pointers to extend SDSU's lead to nine, 43-34. He scored twice more, on a pair of jumpers as the route was on.

The 30-point victory is the largest against an opponent ranked in the AP Top 25 in program history. SDSU improved to 7-3 against ranked Mountain West teams and in its last two games held its opponents, both Mountain West teams, to less than 30.0 percent shooting.

This is Bradley's first Mountain West Player of the Week honor, the third conference player of the week distinction of his collegiate career, having won two Pac-12 Player of the Week awards while he was at California, and the second for an Aztec in as many weeks.

KESHAD JOHNSON NAMED MOUNTAIN WEST PLAYER OF THE WEEK

SAN DIEGO – San Diego State's Keshad Johnson has been named the Mountain West Conference's Player of the Week for the week ending on Jan. 2. The announcement was made from the league office in Colorado Springs, Colo., on Monday morning.

In winning its conference opener on Saturday, 62-55 over UNLV at Thomas & Mack Center in Las Vegas, he scored 10 points, grabbed 11 rebounds and had a block to help improve the Aztecs record to 9-3 on the year and 1-0 in league games.

Johnson's 11 boards led the team and are a season high, and his three offensive rebounds matches his season best. The three offensive boards, all pulled down in the first half, were turned into seven of the Aztecs 16 second chance points in the game.

Four of those 16 points were scored by the Oakland, Calif., native himself. His first two offensive rebounds led to both the Aztecs first bucket of the game, a Matt Bradley 3-pointer, and a Johnson putback with 1:01 to play in the first half to push SDSU's advantage to six points, 35-29.

The first of Johnson's 10 points came on a pair of free throws w/ 5:14 left in the first half and tied the game at 25-25. From there San Diego State trailed just once more in the game. In the contest, he shot .500 from the floor (4-of-8), knocked down 2-of-3 from the line, and committed just one turnover in 30 minutes of game action.

Johnson predominantly covered UNLV's Bryce Hamilton when he was on the floor and held the 44.0 percent shooter to just 31.5 percent and more than three points below his season average of 18.6 points per outing. For the game, the Aztecs limited the Runnin' Rebels to just 29.7 percent shooting, a season-low for UNLV which came into the game hitting 42.6 percent from the floor.

This is the first Mountain West weekly award of the season for an Aztec this season, and the first of Johnson's career.

BRADLEY INCLUDED ON WOODEN, NAISMITH & JERRY WEST AWARD WATCH LISTS Senior Matt Bradley has been included on three of the most prestigious watch lists in college basketball.

On Monday it was revealed that he is one of 50 players to be included on the Naismith National Player of the Year watch list.

On Tuesday he was named one of the early favorites to earn the 2022 John R. Wooden Award Men's Player of the Year and is the first Aztecs to garner the honors recognition since Malachi Flynn appeared on the national ballot in 2020.

In 2020-21, his third and final season competing for California, Bradley was 1-of-5 players in Division I to average 18.0 point per game, while shooting at least 45.5 percent from the floor, 36.4 percent from distance, a minimum of 82.1 percent from the line, and grab 4.6 rebounds per game. Except for his rebounding average, those other statistics would have all ranked the top-5 in the Mountain West last year. In addition, the San Bernardino, Calif., native, was one of 23 players in a Power-5 conference to shoot at least 45.5 percent overall and 36.4 percent from the bonus distance in 2020-21 and would have been the only player in the Mountain West to compile those stats last season.

A 2020-21 second-team All-Pac12 performer, he scored in double figures in 21 of the 22 games in which he appeared, finishing with 15+ points 15 times, and 20+ points 11 times, including a career-high 29 points vs. Colorado (2/13). His 11 20+ point games ranked No. 2 in the Pac-12 in 2020-21.

Over a three-year, 85 game career with the Bears, he scored 1,292 points and left California as the program's No. 21 career scorer. The 2021-22 Mountain West Preseason Newcomer of the Year is one of 12 players nationally to score at least 1,290 points in the last three seasons. Bradley is the only player in the Mountain West conference to be included on the watch list.

Just under two weeks ago, Bradley was included on the Naismith Memorial Basketball Hall of Fame's initial watch list for the Jerry West Shooting Guard of the Year Award, the most prestigious individual honor a collegiate shooting guard can earn.

AZTECS INK TWO 4-STAR PROSPECTS

SAN DIEGO – One of the most exciting days of the year is National Signing Day and fans of San Diego State men's basketball have a lot to be excited about. The Aztecs have inked a pair of 4-start recruits in **Elijah Saunders** and **Miles Byrd**. Head men's basketball coach Brian Dutcher made the announcement on Wednesday afternoon.

Saunders is a 6-8, 220-pound forward who will graduate from Sunnyslope High School in Phoenix, Ariz., this year. He is a 4-star recruit, nationally ranked No. 115 at his position and No. 23 at power forward and No. 8 in Arizona according to 247Sports, who has a big body and is equally comfortable down on the block as well as beyond the 3-point line. Saunders can run the floor, has a quick release, and scores with his back to the basket as well as off the bounce. He has shown the ability to attack closeouts, handle the ball, & finish thru contact.

As a junior, the No. 145 ranked recruit in the nation, according to Rivals, averaged 15.7 points, 6.5 rebounds, and 2.0 assists in 22 games according to Maxpreps. Sunnyslope finished the season on an 11-game winning streak and were 21-1 overall on its way to the 2021 Arizona Interscholastic Association (AIA) Conference 6A Boys Basketball State Championship and were ranked No. 4 in the state. Saunders was named to The Arizona Republic All-Arizona team.

In 2019-20, Saunders sophomore season, Sunnyslope was 23-6, including 9-3 in 5A League action. The team finished the year ranked No. 11 in the state. In his freshman year, Saunders played at Rancho Solano Prep in Scottsdale, Ariz., and averaged 5.8 points and 3.6 rebounds.

Saunders chose San Diego State over 24 other offers, including Miami, Notre Dame, South Carolina, St. John's and Virginia, as well as Mountain West programs UNLV, New Mexico, Nevada, Fresno State and San Jose State.

Byrd is a 6-7, 185-pound shooting guard who will graduate this year from Lincoln High School in Stockton, Calif. A four-star prospect, according to 247 Sports, Byrd is nationally rated as the No. 162 recruit, the No. 20 shooting guard and No. 15 in California. The lefty is the prototypical Aztec shooting guard.

He averaged a team-leading 19.0 points, 3.5 steals and 2.2 blocks in an eight-game COVID-19 shortened 2020-21 season. His 5.7 rebounds and 3.5 assists ranked second on the squad.

In a 28-game sophomore campaign his numbers were 12.3 points, 6.4 rebounds, 2.8 assists, 2.4 steals per game. Per 32 minutes played, he averaged 17.8 points, 9.3 rebounds, 4.0 assists, and 3.2 steals. Lincoln posted a 25-4 overall record, including 10-2 in Tri-City Athletic League play and competed in the CIF-Sac Joaquin Section 2020 Division I Boys Basketball Championship. Combined he shot better than 40 percent from the floor over the last two seasons.

His father, Calvin Byrd, is a former college basketball player and coach, most recently working at The University of the Pacific in Stockton. Byrd chose the Aztecs over ten other programs, including Washington, California, Stanford, Villanova, Saint Mary's, and Minnesota, as well as Mountain West programs Colorado State, New Mexico, and San Jose State.

AZTECS PREDICTED TO FINISH SECOND IN PRESEASON MEDIA POLL

- San Diego State has won a Mountain West-record 14 titles in men's basketball (eight regular season & six tournament), six more than any
 other Mountain West program, and despite that winning both the regular season and tournament crowns last season, has been predicted
 to finish in second by a poll of the media that regularly cover the conference.
- SDSU has been predicted to finish either first or second in the Mountain West media's preseason poll in each of the last eight years. It is also
 the 13th time in the last 17 years that San Diego State has been picked first or second in the Mountain West's preseason poll. The Aztecs
 have garnered at least one first-place vote in the preseason poll in seven of the last eight years.
- Complete Mountain West media preseason predicted order of finish is located in the column on page 6.

WHAT HAPPENS IN LAS VEGAS... IS USUALLY GOOD FOR SAN DIEGO STATE

- With its 62-55 win at UNLV (1/1), San Diego State has a 39-37 lead in the all-time series with the Runnin' Rebels. At one time, the Aztecs
 trailed 26-6 in the series, but is 33-11 in the last 44 meetings between the teams.
- Since the start of the 2008-09 campaign, San Diego State has 36 victories at Thomas & Mack Center. That is the most victories by any
 school in the nation in any venue in which they have not played a home game during that span. In second place is Villanova in Madison
 Square Garden with 31 victories.
- San Diego State is 12-1 in its last 13 games at UNLV (games played at Thomas & Mack Center).
- San Diego State is 18-2 in the last 20 games played between the Aztecs and Rebels.
- Brian Dutcher has been on the sidelines for 35 of San Diego State's 39 victories in the series. While Dutcher has been on the Aztec sidelines
 for the 35 series wins, the victories have come against 10 different UNLV head coaches (Bill Bayno, Max Good, Charlie Spoonhour, Jay
 Spoonhour, Lon Kruger, Dave Rice, Todd Simon, Marvin Menzies, T.J. Otzelberger and Kevin Kruger).

MOUNTAIN WEST OPENERS

Facing its 2021-22 Mountain West Conference opener in Las Vegas two Saturdays ago, here is some San Diego State Mountain West opener info:

• In its 23 openers to Mountain West play, the Aztecs have a 15-8 record.

- San Diego State is 8-3 when its league opener is on the road.
- San Diego State head coach Brian Dutcher is 2-3 in league openers, with four of those five games being played on the road.
- San Diego State and UNLV have played twice in a league opener, in 2011-12 in Viejas Arena and this season at the Thomas & Mack Center
 with both games resulting in an Aztecs victory.

MOUNTAIN WEST HOME OPENERS

- With its 2021-22 Mountain West Conference home opening win on Saturday, here is some San Diego State Mountain West home opener info:
- In its 23 home openers to Mountain West play, the Aztecs have a 17-6 record.
- San Diego State is 12-1 in its first Mountain West home game when that game is not its first league game in a season.
- San Diego State head coach Brian Dutcher is 4-1 in league home openers, with his only loss being a 67-70 defeat to Colorado State on Jan. 2, 2021.
- San Diego State and Colorado State have played five times in the Aztecs league home opener and SDSU is 4-1 in those games, 81-69 on Jan. 19, 2002, 83-75 on Jan. 4, 2006, 79-72 in overtime on Jan. 12, 2013, 67-70 on Jan. 2, 2021 and Saturday's 79-49 destruction of No. 20 Colorado State.

300 WINS IN VIEJAS

With its win against UNLV on Monday, San Diego State won its 300th game in Viejas Arena. Since Viejas Arena opened on Nov. 17, 1997, San Diego State is 300-88 (.773) on its home floor.

First Game	Nov. 17, 1997 vs. Brigham Young Brigham Young 73, San Diego State 59
First Win	Nov. 26, 1997 vs. Southwest Texas San Diego State 79, Southwest Texas 57
100th Victory	Dec. 17, 2007 vs. Navy San Diego State 86, Navy 76
200th Victory	Dec. 14, 2014 vs. San Diego San Diego State 57, San Diego 48
300th Victory	Jan. 24, 2022 vs. UNLV San Dieao State 80. UNLV 55

BEST ROAD & NEUTRAL RECORDS

Below is a look at the best road & neutral records in the nation since the start of the 2009-10 campaign. (through the games of March 1)

Rk.	Team	W	L	Pct.
1.	Gonzaga	198	49	.802
2.	Duke	170	71	.705
3.	Kansas	171	72	.704
4.	Villanova	169	79	.681
5.	Wichita State	148	75	.664
6.	Kentucky	157	82	.657
7.	Belmont	161	89	.644
8.	San Diego State	145	83	.636
9.	Saint Mary's	129	74	.635
10.	Virginia	135	79	.631

AZTECS IN THE ASSOCIATION IN 2021-22

Kawhi Leonard - Los Angeles Clippers

2011 NBA Draft - San Antonio Spurs (Round 1, Pick 15)

Games	Pts	Reb.	Ast.	FG%	3FG%	FT%	eFG%			
576	19.2	6.4	2.9	49.3	38.4	85.8	54.7			
NBA Champion - 2014, '19										
NBA Finals MVP - 2014, '19										
All-NBA Firs	All-NBA First Team - 2016, '17, '21									
All-NBA Sec	ond Tea	m - 201	9, '20							
NBA Defens	ive Play	yer of the	Year -	2015, '1	6					
NBA All-Def	ensive	First Tear	n - 201.	5, '16, '1	7					
NBA All-Def	ensive	Second T	eam - 2	014, '19,	'20, '21					
NBA All-Sta										
NBA All-Sta	NBA All-Star MVP - 2020									
NBA Finalist	NBA Finalist - 2013, '14, '19									
NBA All-Roo	okie Firs	st Team -	2012							

Jalen McDaniels - Charolotte Hornets

2019 NBA Draft - Charlotte Hornets (Round 2, Pick 52)

Games	Pts	Reb.	Ast.	FG%	3FG%	FT%	eFG%		
102	6.8	3.6	1.1	47.7	35.3	70.9	54.6		
Malachi Flynn - Toronto Raptors 2020 NBA Draft - Totonto Raptors (Round 1, Pick 29)									
Games	Pts	Reb.	Ast.	FG%	3FG%	FT%	eFG%		
85	<u>5.8</u>	<u>r red.</u> 20	<u>ASI.</u> 22	37.8	31.4	75.7	45.5		
0.0	J.0	2.0	2.2	37.0	31.4	75.7	4J.J		
Jordan Schakel - Washington Wizards									
2021 NBA	Draft - N	Nashingt	on Wiza	rds (Free	Agent Sig	ning)			
Games	Pts	Reb.	Ast.	FG%	3FG%	FT%	eFG%		
2	0.0	1.5	0.0	00.0	00.0	-	00.0		

2021-22 SAN DIEGO STATE ALPHABETICAL ROSTER

Most R	ecent Division I S	eason								
No.	Name	Pos.	Ht.	Wt.	Yr.	Exp.	PPG	RPG	APG	Hometown (High School/Previous School)
14	Cade Alger	F	6-9	190	So.	SQ	1.6	0.3	0.0	Ripon, Calif. (Ripon Christian High/Seattle University)
33	Aguek Arop	F	6-6	220	Sr.	3L	4.2	2.3	0.7	Omaha, Neb. (Omaha South High)
20	Chad Baker-Mazar	a^ G	6-7	190	So.	TR	9.5	2.9	1.1	Santo Domingo, Dominican Republic (SPIRE Academy (Ohio)/Duquesne)
21	Jared Barnett	G	6-1	145	Jr.	SQ	0.5	0.3	0.5	Los Angeles, Calif. (Westchester High)
3	Matt Bradley^	G	6-4	220	Sr.	TR	18.0	4.6	1.7	San Bernardino, Calif. (Wasatch (Utah) Academy/California)
42	Triston Broughton	G	6-4	190	So.	SQ	0.0	0.0	0.0	Ladera Ranch, Calif. (Tesoro High)
24	Tyler Broughton	G	6-4	190	So.	SQ	0.0	0.0	0.3	Ladera Ranch, Calif. (Tesoro High)
5	Lamont Butler	G	6-0	200	So.	11	4.3	1.7	1.5	Moreno Valley, Calif. (Riverside Poly High)
22	Tahirou Diabate^	F	6-9	225	*Sr.	TR	9.6	5.1	0.4	Bamako, Mali (Teikyo Nagaoka High (Niigate, Japan)/Portland)
10	Keith Dinwiddie Jr.	G	6-0	185	So.	SQ	5.1	0.3	0.4	Los Angeles, Calif. (Fairfax Senior High)
11	Demarshay Johnson	n Jr. G	6-10	210	Fr.	HS				Richmond, Calif. (Salesian College Prep)
0	Keshad Johnson	F	6-7	210	Jr.	2L	4.0	2.8	0.5	Oakland, Calif. (San Leandro High)
13	Jaedon LeDee^+	F	6-9	240	Sr.	TR	5.8	3.9	0.3	Houston, Texas (The Kindaid School/TCU)
31	Nathan Mensah	F	6-10	230	Sr.	3L	8.1	5.9	0.5	Labadi, Accra, Ghana (Findlay Prep (Nev.))
4	Trey Pulliam	G	6-3	180	*Sr.	2L	7.3	2.4	2.7	Bryan, Texas (Consolidated High/Navarro College)
2	Adam Seiko	G	6-3	210	Sr.	3L	4.2	1.3	0.8	Boston, Mass. (Sierra Canyon High (Calif.))
23	Joshua Tomaić	F	6-9	230	*Sr.	11	4.6	3.3	0.6	Lanzarote, Spain (Canarias Academy/University of Maryland)
25	Max Wilson	G	6-5	190	Fr.	HS				Vienna, Va. (Oakton High)
										-

^ - Stats from the final full season at his previous Division I institution. * - utilizing the extra year of eligibility offered by the NCAA due to COVID-19. + - Will sit out the 2021-22 season due to NCAA transfer rules

2021-22 SAN DIEGO STATE NUMERICAL ROSTER

Most	Recent	Division	I	Season
	ILOCOIII	PITISION		3043011

MOST RECENT DIVISION I SEASON										
No.	Name	Pos.	Ht.	Wt.	Yr.	Exp.	PPG	RPG	APG	Hometown (High School/Previous School)
0	Keshad Johnson	F	6-7	210	Jr.	2L	4.0	2.8	0.5	Oakland, Calif. (San Leandro High)
2	Adam Seiko	G	6-3	210	Sr.	3L	4.2	1.3	0.8	Boston, Mass. (Sierra Canyon High (Calif.))
3	Matt Bradley^	G	6-4	220	Sr.	TR	18.0	4.6	1.7	San Bernardino, Calif. (Wasatch (Utah) Academy/California)
4	Trey Pulliam	G	6-3	180	*Sr.	2L	7.3	2.4	2.7	Byron, Texas (Consolidated High/Navarro College)
5	Lamont Butler	G	6-0	200	So.	11	4.3	1.7	1.5	Moreno Valley, Calif. (Riverside Poly High)
10	Keith Dinwiddie	G	6-0	185	So.	SQ	5.1	0.3	0.4	Los Angeles, Calif. (Fairfax Senior High)
11	Demarshay Johnson	Jr. G	6-10	210	Fr.	HS				Richmond, Calif. (Salesian College Prep)
13	Jaedon LeDee^+	F	6-9	240	Sr.	TR	5.8	3.9	0.3	Houston, Texas (The Kindaid School/TCU)
14	Cade Alger	F	6-9	190	So.	SQ	1.6	0.3	0.0	Ripon, Calif. (Ripon Christian High/Seattle University)
20	Chad Baker-Mazara	1^ G	6-7	190	So.	TR	9.5	2.9	1.1	Santo Domingo, Dominican Republic (SPIRE Academy (Ohio)/Duquesne)
21	Jared Barnett	G	6-1	145	Jr.	SQ	0.5	0.3	0.5	Los Angeles, Calif. (Westchester High)
22	Tahirou Diabate^	F	6-9	225	*Sr.	TR	9.6	5.1	0.4	Bamako, Mali (Teikyo Nagaoka High (Niigate, Japan)/Portland)
23	Joshua Tomaić	F	6-9	230	*Sr.	1L	4.6	3.3	0.6	Lanzarote, Spain (Canarias Academy/University of Maryland)
24	Tyler Broughton	G	6-4	190	So.	SQ	0.0	0.0	0.3	Ladera Ranch, Calif. (Tesoro High)
25	Max Wilson	G	6-5	190	Fr.	HS				Vienna, Va. (Oakton High)
31	Nathan Mensah	F	6-10	230	Sr.	3L	8.1	5.9	0.5	Labadi, Accra, Ghana (Findlay Prep (Nev.))
33	Aguek Arop	F	6-6	220	Sr.	3L	4.2	2.3	0.7	Omaha, Neb. (Omaha South High)
42	Triston Broughton	G	6-4	190	So.	SQ	0.0	0.0	0.0	Ladera Ranch, Calif. (Tesoro High)

^ - Stats from the final full season at his previous Division I institution. * - utilizing the extra year of eligibility offered by the NCAA due to COVID-19. + - Will sit out the 2021-22 season due to NCAA transfer rules

Head Coach: Assistant Coaches:	Brian Dutcher (Minnesota, 1982), Fifth Season (23rd Season Overall at SDSU) David Velasquez (San Diego State, 2007), Ninth Season (20th Season Overall at SDSU) Chris Acker (Chaminade, 2004), Third Season (Third Season Overall at SDSU)
	JayDee Luster (Wyoming, 2011) First Season (First Season Overall at SDSU)
Assistant to the Head Coach:	Mark Fisher (Michigan, 2001), Ninth Season (20th Season Overall at SDSU)
Assistant A.D Director of Operations:	Matt Soria (San Diego State, 2002), 15th Season (22nd Season Overall at SDSU)
Director of Player Development:	JD Pollock (Kennesaw State, 2009), Fifth Season (Fifth Season Overall at SDSU)
Graduate Assistant:	Michael Sohikish (San Diego State, 2019) Second Season (Sixth Season Overall at SDSU)
PRONOUNCIATIONS	

Cade **Alger** AL-jer (like Alger Hiss)

Aguek Arop uh-GWUK uh-ROPE **Tahirou Diabate** Tah-HERO DEE-uh-BOT-aye

Triston & Tyler **Broughton** BROUGHT-in **Keshad** Johnson KEY-shawd **Jaedon** LeDee

JAY-den

Trey Pulliam tray pull-EE-um


Nathan **Mensah**

MENSE-ah

Adam **Seiko** SAY-coe

Joshua **Tomaić** toe-MY-itch

SDSU BROADCAST ROSTER Fresno State vs. San Diego State | Steve Fisher Court at Viejas Arena | San Diego, Calif. | March 3, 2022



0 Keshad Johnson Forward 6-7, 210, Junior - 2L Oakland, Calif. San Leandro High PPG: 7.6 RPG: 4.8 APG: 1.0 FG%: 55.9 3FG: 18.5 FT%: 66.1



#4 Trey Pulliam Guard 6-3, 180, Senior - 2L Bryan, Texas Consolidated High/Navarro College PPG: 8.3 RPG: 2.6 APG: 3.4 FG%: 38.7 3FG%: 35.4 FT%: 74.1



#11 Demarshay Johnson Jr. Forward

6-9, 210, Freshman - HS Richmond, Calif. Salesian College Prep PPG: - RPG: - APG: FG%: - 3FG%: - FT%:



21 Jared Barnett Guard

6-1, 165, Junior - SQ Los Angeles, Calif. Westchester High PPG: 0.5 RPG: 0.3 APG: 0.1 FG%: 50.0 3FG%: - FT%:



31 Nathan Mensah

Assistant Coach

Forward 6-10, 230, Senior - 3L Labadi, Accra, Ghana Findley Prep (Nev.) PPG: 7.5 RPG: 7.2 APG: 0.6 FG%: 48.8 3FG%: 25.0 FT%: 54.4



Dave Velasquez 9th season (220-76, 119-39 MW) **Defensive emphasis** 20th season overall at SDSU In 2002-03 was a student manager, then head manager, walk-on, scholarship athlete, director of player development and now AC



2 Adam Seiko

Guard 6-3, 210, Senior - 3L Boston, Mass. Sierra Canyon High (Calif.) PPG: 5.0 RPG: 1.8 APG: 0.9 FG%: 41.5 3FG%: 41.7 FT%: 66.7

#5 Lamont Butler

Guard 6-2, 200, Sophomore - 1L Moreno Valley, Calif. **Riverside Poly High**

PPG: 7.3 RPG: 2.1 APG: 2.2 FG%: 37.8 3FG%: 32.7 FT%: 75.8

#14 Cade Alaer Forward

6-9, 190, Sophomore - SQ Ripon, Calif. Ripon Christian High/Seattle U PPG: 0.6 RPG: 0.3 APG: 0.0 FG%: 25.0 3FG%: 00.0 FT%:

22 Tahirov Diabate Forward 6-9, 225, Senior - TR Bamako, Mali Teikyo Nagaoka High/Portland PPG: 2.2 RPG: 2.2 APG: 0.1 FG%: 38.6 3FG%: 0.0 FT%: 56.3

33 Aquek Arop Forward 6-6, 220, Senior - 3L Omaha, Neb. Omaha South High PPG: 3.1 RPG: 3.5 APG: 0.6 FG%: 44.6 3FG%: 28.6 FT%: 45.5

Assistant Coach Chris Acker 3rd season (72-14, 42-8 MW) Offensive emphasis 7th season as a Division 1 AC In 6 seasons as HC at Citrus College (92-9), and led Citrus to a California state title in 2008













#3

<u>Matt</u> Bradley Guard

6-4, 220, Senior - TR San Bernardino, Calif. Wasatch Academy/California

PPG: 17.2 RPG: 5.0 APG: 2.7 FG%: 45.0 3FG%: 42.7 FT%: 78.0

10 Keith Dinwiddie Jr. Guard

6-0, 185, Sophomore - SQ Los Angeles, Calif. Fairfax Senior High PPG: 2.8 RPG: 0.9 APG: 0.4 FG%: 28.6 3FG%: 27.0 FT%: 75.0

20 Chad Baker-Mazara Forward 6-7, 190, Sophomore - TR Santo Domingo, Dominican Republic SPIRE Academy/Duquesne PPG: 6.3 RPG: 1.9 APG: 0.6

FG%: 42.4 3FG%: 39.2 FT%: 88.9

23 Joshua Tomaić Forward

6-9, 230, Senior - 1L Lanzarote, Canary Islands, Spain Canarias Academy/Maryland PPG: 3.1 RPG: 1.9 APG: 0.4 FG%: 50.0 3FG%: 36.4 FT%: 70.0

Head Coach

Brian Dutcher 5th season (115-38, 64-22 MW) Honors USA Today National Coach of the Year 2x NABC Divison I District 17 Coach of the Year **IISBWA** District IX Couch of the Year 2x MW Coach of the Year Naismith Coach of the Year Finalist

Assistant Coach

JayDee Luster 1st season (19-7, 11-4 MW) **Recruiting emphasis** 6th season as a Division I AC





BRIAN DUTCHER

Head Coach Fifth Season • 23rd Season Overall at SDSU • Minnesota, 1982

Brian Dutcher enters his fifth season as San Diego State head coach after four years in which he led the Aztecs to four Mountain West title games, its conference-record 11th, 12th, 13th and 14th Mountain West crowns and two NCAA tournament bids. He is the only coach in the 100-year history of San Diego State men's basketball to win at least 20 games in each of his first four seasons at the helm of the program.

In the COVID-affected season of 2020-21, the Aztecs were once again the cream of the Mountain West crop posting a 23-5 record, including a 14-3 mark in league play. San Diego State won the league's regular season and tournament crowns to earn an automatic bid to the NCAA tournament, where it was a 6-seed. For the second straight year, Dutcher was named Coach of the Year of both the Mountain West and NABC Division I District 17.

The Aztecs opened the season with a win over No. 22 UCLA and just over two weeks later won at No. 23 Arizona State. The team reached the Mountain West title game for the fourth straight season and earned a measure of revenge in the championship game, defeating Utah State, 68-57, the team that had knocked them off in the previous two league title games.

In 2019-20 his squad ripped off a program-record 26 straight wins to open the season and peaked, for eight weeks, at a No. 4 ranking in both the Associated Press and USA Today Coaches top-25 polls, before finishing the regular season at No. 6. The Aztecs went 30-2 on the year, including 17-1 in Mountain West play and Dutcher earned USA Today National Coach of the Year, Mountain West Coach of the Year (in both the coaches and media polls). National Association of Basketball Coaches (NABC) Division I District 17 Coach of the Year and United States Basketball Writers Association (USBWA) District IX Coach of the Year. In addition, he was one of five finalists for the 2020 Werner Ladder Naismith Men's College Coach of the Year Award.

In program history, his team's 30 wins in 2019-20 are the third most in a season and its two defeats are the fewest. SDSU's 17 wins in conference play are the most in program history, and its one loss is the fewest in the Aztecs' Division I era and equals the fewest since 1926-27, when it moved from junior college competition to the National Association of Intercollegiate Athletics (NAIA). San Diego State opened the 2019-20 league slate with a 15-game winning streak which set a new Mountain West record.

Led by junior guard and consensus All-American Malachi Flynn, the team won the Continental Tires Las Vegas Invitational with a blow out victory over Creighton and a 16-point comeback win against Iowa in the championship game. A month later, the Aztecs handed Utah a 28-point drubbing in the Basketball Hall of Fame Classic three days after the Utes defeated then No. 6 Kentucky.

In addition to Flynn, forwards Matt Mitchell and Yanni Wetzell and guard KJ Feagin, were recognized by the MW in its postseason awards as well as numerous national outlets.

With the expected return for the postseason of forward Nathan Mensah, who had been sidelined for the final 19 games of the year, San Diego State was poised for a deep run in the NCAA Tournament. The Aztecs were projected to be either a No. 1 or No. 2 seed and some felt were a Final Four team, but the coronavirus pandemic put an end to the postseason and fans were left to wonder what could have been.

In 2017-18, his inaugural season as Aztecs head coach, Dutcher was the only Division I head coach to guide his team to the NCAA Tournament after going 22-10 in the regular season, including winning the 2018 Mountain West Tournament championship.

Dutcher, who took the helm of the program following Steve Fisher's retirement announcement on April 11, 2017, was on The Mesa for all 18 of Fisher's seasons. He held the title of associate head coach/head coach in waiting for the six years prior to his ascension to the top job and is the 15th head coach in the program's history.

Over the course of his 21 years at San Diego State, Dutcher has helped the Aztecs reach the postseason 14 times, including nine trips to the NCAA tournament, win a conference-best 12 Mountain West titles and record 15 seasons of at least 20 victories.

Since 2008-09, Dutcher and SDSU twice advanced to the NCAA Sweet 16 (2011, 2014) and NIT semifinal round (2009, 2016), won at least 25 games eight times and captured nine MW championships (six regular season, three tournament)

Dutcher arrived at San Diego State shortly after Fisher was hired on March 26, 1999. In his first year in "America's Finest City," the Aztecs won only five games, but improved upon their win total from the season before. After that, San Diego State posted a 14-14 record in 2000-01, before winning the 2002 MW Championship, earning an NCAA tournament bid. and finishina with a 21-12 record. The 2002-03 campaian saw SDSU receive an NIT invitation. which culminated in the program's first Division I postseason victory.

After helping attract the program's first McDonald's All-American to the 2002-03 squad, Dutcher assisted in securing the signatures of future starters and all-league performers Brandon Heath and Marcus Slaughter. The duo started their first two seasons on The Mesa, leading to the 2005-06 campaign that produced the school's first MW regular-season and tournament title sweep.

The Aztecs advanced to the NCAA tournament and ultimately won a then-school-record 24 games. That appearance led to a string of 10 consecutive postseason berths.

From the 2006-07 campaign through 2008-09, San Diego State registered 20 or more wins and went to three straight NITs. In 2009, the Aztecs advanced to the NIT semifinals and broke the previous school record with 26 victories. That run to the 2009 NIT semifinals was a springboard to the most successful run in SDSU basketball history. Led by future NBA first-round draft pick and two-time NBA champion Kawhi Leonard, the 2009-10 Aztecs won the MW Championship, advanced to the NCAA tournament and fell four points shy of moving on to the second round before finishing with a 25-9 record.

The NCAA experience from the 2009-10 squad proved fruitful in 2010-11, when it returned all five starters, including Leonard, and freshman Jamaal Franklin, who would turn out to be a future MW Player of the Year and NBA draft selection. With Dutcher on staff, SDSU won its first 20 aames of the year, shared the MW regular-season title. and captured the MW tournament crown. The Aztecs moved on to the NCAA tournament as a No. 2 seed and won the program's first Division I NCAA tournament game. San Diego State, which was ranked as high as No. 4 and received first-place votes at one point in the season, advanced to the Sweet 16 and fell to the eventual national champion, finishing with a school-record 34 wins, a mark that still stands today. The Aztecs' also found themselves in the final top-25 polls, ranking sixth in the AP and 11th in the USA Today Coaches Poll. Five months after SDSU's record-setting 2010-11 campaian, the University elevated Dutcher to associate head coach/head coach in waiting.

In his first season with his new title, Dutcher and the Aztecs advanced to the 2012 NCAA tournament as an at-large team and recorded 26 wins. The next season, San Diego State was again an at-large selection to the NCAA tournament, moved on to the round of 32 for the second time in three years and finished with 23 victories.

Another NCAA Sweet 16 run was in the cards in Dutcher's third season as the head coach in waiting. The Aztecs opened the campaign by winning 21 of their first 22 games, including 20 in a row at one point, and were led by seniors Xavier Thames, who would become an NBA draft pick, and Josh Davis. SDSU won the program's second outright Mountain West regular-season title and later swept through two games in Spokane, Washington, to secure its second Sweet 16 appearance in four seasons. San Diego State compiled 31 wins and finished the season ranked 13th in the AP and 12th in the Coaches after rising to as high as fifth nationally in both polls.

The 2014-15 campaign saw the Aztecs spend their fifth straight season in the top 25. In the process of winning 27 games, San Diego State grabbed its second straight MW regular-season crown and earned an at-large invitation to the NCAA tournament where they defeated St. John's in the round of 64. One season later, the Aztecs found themselves in the NIT after winning the MW by three games with a 16-2 record. Nevertheless, San Diego State won three games and qualified for the NIT national semifinals, eventually logging 28 victories.

SDSU completed the 2016-17 slate with a 19-14 record despite experiencing a rash of injuries. The 2016 Hawaiian Airlines Diamond Head Classic champions entered 2017-18 as one of 12 teams to have won at least 19 aames in 12 consecutive seasons, which was a sign of things to come in Dutcher's first year.

Dutcher's first roster as head coach featured a pair of seniors that had won multiple Mountain West titles and owned NCAA tournament experience in Trey Kell and Malik Pope.

Prior to coming to SDSU, Dutcher spent 10 seasons on Steve Fisher's bench at Michigan, where the program reached the postseason each year and participated in the NCAA Tournament eight times, including three trips to the Final Four and the championship game including a national championship in 1989.

Brian Dutcher Year-By-Year (Division I Only)

32-Season Career Totals

734-345

680

343-203

.628

		-				
		Ove	rall	Confe	erence	
Year	School (Position)	W-L	Pct.	W-L	Pct.	Postseason/Championships
10 Seasons	at Michigan (AC)	233-98	.704	111-67	.624	8 NCAAs, 10 Postseason Appearances, NCAA Champion (1989), NCAA Runner Up (1992, 93)
		Ove	erall	Confe	erence	
Year	School (Position)	W-L	Pct.	W-L	Pct.	Postseason/Championships
1999-00	SDSU (Asst. HC)	5-23	.179	0-14	.000	· · ·
2000-01	SDSU (Asst. HC)	14-14	.500	4-10	.286	
2001-02	SDSU (Asst. HC)	21-12	.636	7-7	.500	NCAA 1st round; MW Tournament
2002-03	SDSU (Asst. HC)	16-14	.533	6-8	.429	NIT second round
2003-04	SDSU (Asst. HC)	14-16	.467	5-9	.357	
2004-05	SDSU (Asst. HC)	11-18	.379	4-10	.286	
2005-06	SDSU (Asst. HC)	24-9	.727	13-3	.813	NCAA 1st Round; MW RS, Tournament
2006-07	SDSU (Asst. HC)	22-11	.667	10-6	.625	NIT 2nd Round
2007-08	SDSU (Asst. HC)	20-13	.606	9-7	.563	NIT 1st Round
2008-09	SDSU (Asst. HC)	26-10	.722	11-5	.688	NIT Semifinals
2009-10	SDSU (Asst. HC)	25-9	.735	11-5	.688	NCAA 1st Round; MW Tournament

		Ove W-L	rall Pct.	Confe W-L	rence Pct.	Postseason
22 Season a	t SDSU	502-247	.670	232-136	.630	10 NCAAs, 15 Postseason Appearances
4+ Seasons	as HC	115-38	.752	64-22	.744	
2021-22	SDSU (HC)	<u>19-7</u>	.731	11-4	.733	
2020-21	SDSU (HC)	23-5	.821	14-3	.824	NCAA 1st Round, MW RS & Tournament
2019-20	SDSU (HC)	30-2	.966	17-1	.944	MW Regular Season (postseason canceled)
2018-19	SDSU (HC)	21-13	.617	11-7	.611	
2017-18	SDSU (HC)	22-11	.667	11-7	.611	NCAA 1st Round; MW Tournament
2016-17	SDSU (HCIW)	19-14	.576	9-9	.500	
2015-16	SDSU (HCIW)	28-10	.737	16-2	.889	NIT Semifinals; MW RS
2014-15	SDSU (HCIW)	27-9	.750	14-4	.778	NCAA 3rd Round; MW Co-RS
2013-14	SDSU (HCIW)	31-5	.861	16-2	.889	NCAA Sweet 16; MW RS
2012-13	SDSU (HCIW)	23-11	.676	9-7	.563	NCAA 3rd Round
2011-12	SDSU (HCIW)	26-8	.765	10-4	.714	NCAA 2nd Round; MW RS
2010-11	SDSU (Asst. HC)	34-3	.919	14-2	.875	NCAA Sweet 16; MW RS, Tournament
2009-10	SDSU (Asst. HC)	25-9	.735	11-5	.688	NCAA 1st Round; MW Tournament
2008-09	SDSU (Asst. HC)	26-10	.722	11-5	.688	NIT Semifinals
2007-08	SDSU (Asst. HC)	20-13	.606	9-7	.563	NIT 1st Round
2005-00	SDSU (Asst. HC)	24-7	.667	10-6	.625	NIT 2nd Round
2004-05	SDSU (Assi. HC) SDSU (Asst. HC)	24-9	.379 .727	13-3	.200 .813	NCAA 1st Round; MW RS, Tournament
2003-04 2004-05	SDSU (Asst. HC) SDSU (Asst. HC)	14-16	.467 .379	5-9 4-10	.357	
2002-03 2003-04	SDSU (Asst. HC) SDSU (Asst. HC)	16-14 14-16	.533	6-8 5-9	.429 .357	NII secona rouna
2001-02	SDSU (Asst. HC)	21-12	.636	7-7	.500	NCAA 1st round; MW Tournament NIT second round
2000-01	SDSU (Asst. HC)	14-14	.500	4-10	.286	
1999-00	SDSU (Asst. HC)	5-23	.179	0-14	.000	
1000.00			170	0.14	000	· · · ·

18 NCAAs, 25 Postseason Appearances

VIIII J	
eason	14 vs. Utah State (2/15/22)
	14 vs. New Mexico (1/31/22)
areer	15 vs. Wyoming (1/30/21)

Rebounds

Season	11 at UNLV (1/1/22)
Career	13 vs. San Jose State (2/8/21)

Accieta

Season	4 vs. UC San Diego (12/22/21)
Career	4 vs. UC San Diego (12/22/21)

Field Goals

Season	6 at Fresno State (2/19/22)
	6 vs. New Mexico (1/31/22)
	6 vs. UC San Diego (12/22/21)
Career	6 at Fresno State (2/19/22)
	6 vs. New Mexico (1/31/22)
	6 vs. UC San Diego (12/22/21)
	6 vs. Wyoming (1/30/21)

Field Goals Attempted

Season	10 at Fresno State (2/19/22)
	10 vs. New Mexico (1/31/22)
Career	12 vs. Texas Southern (11/5/19)

Three-Point Field Goals

2 at Wyoming (2/28/22) Season Career 3 vs. UC Irvine (11/27/20)

Three-Point FG Attempted

Season	4 at Fresno State (2/19/22)
Caroor	7 vc. Toxas Southern (11/5/19)

Free Throw

Season	6 vs. San Jose State (2/25/22)
Career	6 vs. San Jose State (2/25/22)

Free Throws Attempted

Season	6 vs. San Jose State (2/25/22)
	6 vs. Colorado State (1/8/22)
Career	6 vs. San Jose State (2/25/22)
	6 vs. Colorado State (1/8/22)

Steals


Season	3 at Colorado State (2/4/22)
Career	3 at Colorado State (2/4/22)
	3 vs. Texas Southern (11/5/19)

Blocked Shots

Season	3 vs. UC San Diego (12/22/21)
Career	3 vs. UC San Diego (12/22/21)

Minutes Played

Season	33:02	at San	Jose	State	(2/9/2	2
Career	33:02	at San	Jose	State	(2/9/2	2)



KESHAD JOHNSON

FORWARD \bullet 6-7 \bullet 210 \bullet JUNIOR - 2L OAKLAND, CALIF. (SAN LEANDRO HIGH)

2021-22 - Mountain West Player of the Week (Jan. 3)

Rankings (through the games of Feb. 25) **MW** - No. 20 - Rebounding (4.81/g)

Quick Hits

- In 2020-21, averaged 11.8 pts., 10.7 rebs., 2.0 assists, 1.6 blocks per 40 minutes played.
- Has earned a starting role in his junior campaign.
- A tremendous leaper whose game is played above the rim.
- A four-star prospect (ESPN) and one of the top-25 high school players in the state of California in his senior season.

Season Highlights

- Made the first start of his career vs. UC Riverside (11/9), his 43rd game as an Aztec.
- Grabbed a season-best 6 rebounds at Brigham Young (11/12).
- Enjoyed his best college game with 10 pts (4-of-6 FG), 2 asst, 1 steal & 1 block vs. Arizona State (11/18).
- Led the team w/7 rebs & recorded career-highs in minutes (25:10), assists (4) and free throws (4) vs. UT Arlington (11/20)
- Against Georgetown (11/25) scored 8 pts & combined w/ his 18 points in the previous two games, it marked the second highest three game scoring stretch of his career. (He scored 29 points in the three games between Jan. 28-to-Feb. 8 in the 2020-21 season).
- Produced season bests w/ two steals and four field goals vs. Long Beach State (11/30).
 - Equaled a season-best w/7 boards at Michigan (12/4).
 - Played a career-high 30:24 vs. Saint Mary's (12/17).
- Set career-bests in FGs (6), assists (4), FTs (4) & blocks (3) vs. UC San Diego (12/22) as well as scoring a season-high 13 pts.
- Named Mountain West Player of the Week for his 10-point & 11-rebound double double at UNLV (1/1)...it is the first double double of his collegiate career.
- Reached double digit points for the third straight game, 10 pts vs. Colorado St. (1/8).
- Has his second double double in six games with 14 points & 10 rebs vs. New Mexico (1/31) where he set or equaled SHs w/ 14 pts, 6 FG & 10 FGA.
- Played a career-high 30:53 vs. Nevada (2/6) & picked up his second multi-block game of the season
- Had his fourth double-digit scoring game in his last five with 14 points vs. San Jose State (2/25).

Trending

•

In his last 6 games, is averaging 10.5 pts on 23-of-32 FG (.719) with 4.0 rebounds & 1.2 assists.

- In eight MW home games is shooting .605 (26-of-43) & averaging 9.3 points, 5.4 boards & 1.4 ٠ assists.
 - In 14 home games in 2021-22, he averages 8.5 pts, 4.8 rebs., 1.7 assists, 0.7 steals & 0.7 blocks.
- In his career, when he has at least 4 rebounds in a game the Aztecs are 25-5, and he averages 7.3 points, 6.0 rebounds and 1.1 assists in those games.
- Leads the team with 29 dunks including a single-game high 4 vs. Long Beach State (11/30). •
 - Has played in 43 consecutive games, the longest streak of his collegiate career.
- When he grabs multiple offensive boards in a game, including the Aztecs 79-49 win over No. 20 Colorado State (1/8), he averages 6.6 points & 5.8 rebounds and SDSU is 16-5 in those games.
- 26 starts this year are the first of his college career.
- Has reached double figure scoring nine times this year and is in the scoring column in 25 of 26 appearances overall.
- Recorded the second double double of the season & his career with 14 pts & 10 rebs. vs. New Mexico (1/31). Best three-game offensive stretch of his career came from Air Force (2/12) to Fresno State (2/19) where he averaged 12.4 points, 4.3 rebounds and 1.3 assists and the Aztecs
- went 3-0 over those games.
- In seven MW road games in 2021-22 is averaging 7.7 points on 22-of-42 FG (.524) with 5.1 rebounds and 0.9 steals.
- In nine true road contests this year, averages 6.9 points on 25-of-52 FG (.481), with 5.4 rebounds and 0.7 steals.

IOHNSON CAREER STATISTICS

JUII	13011 1	CANLEN JI	AIIJIICJ																
Year	G-GS	MinAvg.	FG-FGA	Pct.	3P-3PA	Pct.	FT-FTA	Pct.	OR	DR	Reb	Avg.	PF-D	AT	TO	BS	ST	Pts	Avg.
19-20	18-0	107-5.9	12-34	.353	4-18	.222	6-16	.375	12	18	30	1.7	12-0	4	8	1	5	34	1.9
20-21	24-0	321-13.4	33-73	.452	7-21	.333	22-40	.550	25	61	86	3.6	26-1	16	12	13	6	95	4.0
21-22	26-26	611-23.5	76-136	.559	5-27	.185	41-62	.661	34	91	125	4.8	37-0	27	30	14	18	198	7.6
TOTAL	68-26	1,039-15.3	121-243	.498	16-66	.242	69-118	.585	71	170	241	3.5	75-1	47	50	28	29	327	4.8

2021-22 GAME-BY-GAME STATISTICS

Opponent	GS	MP	FG	3FG	FT	O-D-R	PF	TP	A	TO	s	B
UC RIVERSIDE	*	18	2-4	0-1	0-3	2-0-2	2	4	0	2	1	0
at Brigham Young	*	19	1-4	0-1	1-2	2-4-6	1	3	0	3	0	0
ARIZONA STATE	*	23	4-6	0-2	2-2	1-2-3	3	10	2	1	1	1
UT ARLINGTON	*	25	2-4	0-0	4-4	2-5-7	2	8	3	0	0	1
vs. Georgetown	*	20	3-4	0-0	2-3	0-4-4	2	8	0	1	0	0
vs. Southern California	*	22	1-3	0-1	1-3	1-2-3	1	3	1	0	0	0
LONG BEACH STATE	*	18	4-6	0-0	0-0	0-3-3	4	8	1	1	2	0
at Michigan	*	22	2-6	0-2	12	3-4-7	0	5	0	1	0	1
CAL STATE FULLERTON	*	16	1-3	0-1	0-0	0-2-2	4	2	3	2	1	1
vs. Saint Mary's	*	30	2-3	0-0	2-3	0-2-2	0	6	0	1	2	0
UC SAN DIEGO	*	27	6-8	1-2	0-2	1-6-7	0	13	4	1	0	3
SAN DIEGO CHRISTIAN	Ca	nceled										
at UNLV	*	30	4-8	0-1	2-3	3-8-11	3	10	0	1	0	1
COLORADO STATE	*	27	3-4	0-0	4-6	2-1-3	2	10	1	2	1	1
at New Mexico	Po	stponed										
BOISE STATE	*	16	0-6	0-1	0-0	2-3-5	1	0	0	2	0	0
UNLV	*	21	1-2	0-0	2-2	1-6-7	0	4	1	0	2	0
at Utah State	*	21	3-5	0-1	1-2	0-2-2	0	7	0	0	0	0
NEW MEXICO	*	26	6-10	0-1	2-3	4-6-10	1	14	2	1	1	0
at Colorado State	*	20	1-6	0-3	3-5	3-3-6	1	5	1	3	3	0
NEVADA	*	31	3-6	0-1	1-1	1-4-5	0	7	1	0	1	2
at San Jose State	*	33	4-6	0-1	0-2	1-5-6	1	8	0	2	2	1
AIR FORCE	*	30	4-4	0-0	3-4	0-4-4	2	11	3	2	0	0
UTAH STATE	*	19	5-6	0-0	4-4	2-2-4	2	14	0	0	0	0
at Fresno State	*	31	6-10	1-4	0-0	1-4-5	0	13	1	1	0	1
at Boise State	*	25	2-3	1-1	0-0	0-3-3	2	5	0	1	0	0
SAN JOSE STATE	*	23	4-5	0-0	6-6	2-3-5	1	14	3	2	0	1
at Wyoming	*	18	2-4	2-2	0-0	0-3-3	2	6	0	0	1	0
FRESNO STATE												
at Nevada												

MISCELLANEOUS STATS/SAN DIEGO STATE RECORD

2021-2	2 Season		Career	
Category	Games	SDSU W/L	Games	SDSU W/L
Double-Figure Scoring	9	9-0	11	11-0
15-Point Games	0	0-0	1	1-0
Double-Figure Rebounding	2	2-0	4	4-0
Led SDSU in Scoring	1	1-0	1	1-0
Led SDSU in Rebounding	5	4-1	9	7-2
Led SDSU in Assists	2	2-0	2	2-0
Multiple Steals	5	4-1	8	7-1
One Turnover or Less	17	13-4	56	47-9

onsecutive Games	Current	Long
onsecutive Games Played	43	43*
coring A Point	12	21
coring in Double Digits	-	3
Ine Turnover or Less	1	27



Points

12 vs. Saint Mary's (12/17/21)
14 at Air Force (1/22/21)

Rebounds

Season	7 at UNLV (1/1/22)	
Career	7 at UNLV (1/1/22)	

Assists

Season	3 at UNLV (1/1/22)
Career	5 vs. San Jose State (2/8/21)
	5 at Air Force (1/22/21)

Field Gog

ason	4 vs. Utah State (2/15/22)
	4 vs. UC San Diego (12/22/21)
	4 vs. Saint Mary's (12/17/21)
	4 vs. Cal State Fullerton (12/8/21)
reer	5 at Air Force (1/22/21)

Field Goals Attempted Season 10 vs. UC San Diego (12/22/21) Career 10 vs. UC San Diego (12/22/21)

Three-Point Field Goals

Season	4 vs. Saint Mary's (12/17/21)
Career	4 vs. Saint Mary's (12/17/21)
	4 at Air Force (1/22/21)
	4 vs. Colorado State (1/2/21)

Three-Point FG Attempted

Season	6 vs. UC San Diego (12/22/21)
Career	6 vs. UC San Diego (12/22/21)
	6 at Air Force (1/22/21) 6 vs. Colorado State (1/2/21)

Free Throws

Season	2 vs. Nevada (2/6/22)
	2 at UNLV (1/1/22)
	2 vs. UT Arlington (11/20/21)
Career	6 vs. Pepperdine (12/6/20)

Free Throws Attempted

Season	4 vs. Nevada (2/6/22)
Career	8 vs. Pepperdine (12/6/20)
Steals	

Season	2 vs. Cal State Fullerton (12/8/21)
Career	3 vs. Jackson State (11/27/18)

Blocked Shots

Season Career 1 at New Mexico (2/5/19) 1 at San Jose State (2/2/19)

Minutes Played

Season	38:06 at UNLV (1/1/22)
Career	38:06 at UNLV (1/1/22)

IN THE SDSU RECORD BOOK

- SINGLE SEASON
- Victories
- No. 29 27 (2019-20)

CEIVO CADEED CTATICTICO

SEIK	<u>U CARI</u>	<u>tek siaii:</u>																	
Year	G-GS	MinAvg.	FG-FGA	Pct.	3P-3PA	Pct.	FT-FTA	Pct.	OR	DR	Reb	Avg.	PF-D	AT	TO	BS	ST	Pts	Avg.
18-19	32-0	389-12.2	17-40	.425	14-33	.424	21-28	.750	3	28	31	1.0	27-0	20	19	1	9	69	2.2
19-20	29-0	359-12.4	28-65	.431	20-54	.370	7-9	.778	4	26	30	1.0	27-0	16	10	0	10	83	2.9
20-21	27-7	542-20.1	34-98	.347	27-82	.329	18-23	.783	6	48	54	2.0	39-0	37	19	0	15	113	4.2
21-22	23-7	533-23.2	39-94	.415	30-72	.417	8-12	.667	4	38	42	1.8	21-0	20	18	0	12	116	5.0
TOTAL	111-14	1,823-16.4	118-297	.397	91-241	.378	54-72	.750	17	140	157	1.4	114-0	93	66	1	46	381	3.4



One of the team's top on-ball defenders.

His calling card is "3 and D"... 3-pointers and defense.

percent) have come from beyond the three-point line.

After redshirting in 2017-18, has appeared in 101-of-107 games.

 Grabbed four rebounds in the season opener vs. UC Riverside (11/9). Scored his first points (5) of the season at Brigham Young (11/12).

Logged a season-high 32:20 at Michigan (12/4).

3-pointers (3), steals (2) and assists (1).

91-of-118 career buckets (77.1 percent) have been from distance and 241-of-297 shots (81.1)

Entering 2021-22 has averaged 1.5:1 assist-to-turnover ratio and 1.48 turnovers per 40 minutes

In 5 games, averaged 13.0 points (.488 FG%, .469 3FG% & 1.000 FT%), 3.4 rebounds, 2.5 assists

His 4-of-4 shooting from beyond the arc vs. Saint Mary's (12/17) marks the ninth time in the Dutcher/Fisher era that an SDSU player has been perfect from three-point range, minimum four

& 1.2 steals while competing for the Ugandan National Team in AfroBasket 2021.

Made a pair of threes and totaled a season-best 6 points vs. Arizona State (11/18).

Quick Hits

played.

attempts, in a game.

Season Highlights

(12/17).

.

•

.

.

•

•

2 • ADAM SEIKO

$GUARD \bullet 6-3 \bullet 210 \bullet SENIOR - 3L$ BOSTON, MASS. (SIERRA CANYON HIGH (CALIF.))

		`	<i>,</i> , ,,,,,,,,,,,,,,,,,,,,,,,,,,,,,,,,,,		0/ 11							
Opponent	GS	MP	FG	3FG	FT	O-D-R	PF	TP	A	TO	s	B
UC RIVERSIDE	*	29	0-2	0-2	0-0	0-4-4	1	0	1	1	0	0
at Brigham Young	*	30	2-7	1-5	0-0	0-3-3	1	5	1	0	1	0
ARIZONA STATE		22	2-4	2-4	0-0	0-1-1	1	6	0	0	1	0
UT ARLINGTON		16	0-4	0-3	2-2	0-1-1	0	2	0	0	0	0
vs. Georgetown		10	2-2	1-1	0-0	0-2-2	1	5	0	0	1	0
vs. Southern California		INJ										
LONG BEACH STATE		INJ										
at Michigan	*	32	1-5	1-5	0-0	1-1-2	0	3	1	1	1	0
CAL STATE FULLERTON	*	35	4-6	3-4	0-0	1-2-3	0	11	1	0	2	0
vs. Saint Mary's	*	32	4-4	4-4	0-1	0-2-2	2	12	1	1	0	0
UC SAN DIEGO	*	30	4-10	3-6	0-0	1-0-1	1	11	2	0	1	0
SAN DIEGO CHRISTIAN	Ca	nceled										
at UNLV	*	38	1-2	0-1	2-2	0-7-7	2	4	3	2	0	0
COLORADO STATE		INJ										
at New Mexico	Po	stponed										
BOISE STATE		27	1-4	1-4	0-0	0-2-2	2	3	1	1	0	0
UNLV		21	2-4	0-2	0-0	0-2-2	1	4	1	2	0	0
at Utah State		26	2-5	2-5	0-0	0-1-1	1	6	0	0	1	0
NEW MEXICO		16	2-5	2-4	1-1	0-0-0	0	7	1	1	0	0
at Colorado State		14	0-1	0-0	1-2	0-2-2	0	1	1	2	1	0
NEVADA		21	0-5	0-3	2-4	0-1-1	0	2	2	0	1	0
at San Jose State		15	1-3	1-3	0-0	0-1-1	2	3	0	0	0	0
AIR FORCE		17	1-1	1-1	0-0	0-0-0	1	3	0	1	1	0
UTAH STATE		22	4-5	3-4	0-0	1-1-2	1	11	2	1	0	0
at Fresno State		14	1-3	1-3	0-0	0-0-0	0	3	0	0	0	0
at Boise State		19	1-2	0-1	0-0	0-1-1	2	2	0	3	0	0
SAN JOSE STATE		19	1-4	1-3	0-0	0-2-2	1	3	1	2	1	0
at Wyoming		27	3-6	3-4	0-0	0-2-2	1	9	1	0	0	0
FRESNO STATE			_		_			_				
at Nevada												

2021-22 GAME-BY-GAME STATISTICS

(SAY-coe)

MISCELLANEOUS STATS/SAN DIEGO STATE RECORD

2021-	22 Season		Career	
	Games	SDSU W/L	Games	SDSU W/L
Double-Figure Scoring	4	4-0	7	6-1
15-Point Games	0	0-0	0	0-0
Led SDSU in Scoring	0	0-0	0	0-0
Led SDSU in Rebounding	0	0-0	0	0-0
Led SDSU in Assists	1	1-0	3	2-1
Multiple Steals	1	1-0	8	7-1
One Turnover or Less	18	14-4	95	74-21

Consecutive Games	Current	Long
Consecutive Games Played	13	36
Scoring A Point	22	22*
One Turnover or Less	1	22
At least One Three-Pointer	2	5
* - Denotes an active streak		

 Made 10 consecutive 3-pointers over the course of three games (from the Cal State Fullerton game to the UC San Diego contests). In available information, is the only player to reach double digits consecutive made 3-pointers this year and the first to do so since Kyle Guy (Virginia) made 11 in a row in the 2018-19 season.

- Has 23 career games with multiple 3-pointers & the Aztecs are 19-4 in those games and have won 9 of the last 10.
- For his career, he averages 1.5 turnovers per 40 minutes played & has a 1.41:1 assist to turnover ratio.
- His 4-of-4 shooting from beyond the arc vs. Saint Mary's (12/17) marks the ninth time in the Dutcher/Fisher era that an SDSU player has been perfect from three-point range, • minimum four attempts, in a game.
 - San Diego State is 43-12 (.782) in games in which Seiko has at least one 3-pointer and is 39-7 (.848) when he shoots at least 50.0 percent from the field.

Scored a season-high 12 points on 4-of-4 shooting from the bonus distance vs. Saint Mary's Hit his first three 3-pointers against UC San Diego (12/22) and went on to score in double figures

for the third straight game, the longest such streak in his career. Played a career-high 38:06 at UNLV (1/1) as the team's point guard, not his normal position.

Scored a season-best 11 pts vs. Cal State Fullerton (12/8) & added season-highs in buckets (4),

- Hit multiple 3-pointers at Utah State (1/26), it was the 5th time this season and 20th of his career.
- Scored 7 straight points in under 30 seconds vs. New Mexico (1/31)

As a Junior in 2020-21

- Appeared in 27 games and earned the first start of his career vs. Colorado State (1/2).
- Averaged career-bests of 4.2 points and 2.0 rebounds in 20.1 minutes per game.
 - Set career-highs with 14 pts and five assists at Air Force (1/22).
 - Hit a career-high 26 3-pointers & had seven games in which he hit multiple threes.

As a Sophomore in 2019-20

- Appeared in 29 games off the bench, including a career-high 23 straight from Nov. 22-to-Feb. 22.
- A team high 71.4 percent of his field goals were from the bonus distance (20-of-28).
- Opened the season with 22 straight games with one turnover of less.

As a Redshirt Freshman in 2018-19

Made his collegiate debut vs. Arkansas-Pine Bluff on Nov. 6, 2018, scoring two points in 11 minutes. Played at least 10 minutes in 22-of-32 games in which he appeared.

Scored 13 points off the bench, a 4.3 point average, in the three games (most points off the bench for SDSU) at the Maui Jim Maui Invitational (MJMI), including going 3-for-5 (.600) from three-point range.

As a Freshman (2017-18)

Utilized his redshirt season.



Season	30 at Wyoming (2/28/22)
Career	30 at Wyoming (2/28/22)

Rebounds

8 vs. Arizona State (11/18/21) Season Career 10 at Arizona State (1/28/21)* 10 vs. Washington State (1/9/20)* 10 at Arizona State (2/24/19)*

Assists

6 at Utah State (1/26/22) Season 6 vs. UC San Diego (12/22/21) Career 6 at Utah State (1/26/22) 6 vs. UC San Diego (12/22/21) 6 vs. Stanford (3/10/21)* 6 vs. Washington State (3/2/19)* 6 vs. Stanford (2/3/19)*

Field Goals

10 at Wyoming (2/28/22) Season 10 vs. UNLV (1/24/22) 10 vs. Colorado State (1/8/22) Caree 10 at Wyoming (2/28/22) 10 vs. UNLV (1/24/22) 10 vs. Colorado State (1/8/22) 10 vs. Washington State (1/9/20)*

Field Goals Attempted

Season	20 at Wyoming (2/28/22)
Career	21 vs. Arizona State (12/3/20)*

Three-Point Field Goals

Season	5 at Wyoming (2/28/22)
	5 vs. Nevada (2/6/22)
Career	5 at Wyoming (2/28/22)
	5 vs. Nevada (2/6/22)
	5 vs. Stanford (2/4/21)*
	5 at Arizona (1/30/21)*
	5 vs. Colorado (2/27/20)*
	5 vs. Pepperdine (11/5/19)*
	5 at Arizona State (2/24/19)*

Three-Point FG Attempted

Season	9 at Wyoming (2/28/22)
	9 vs. Nevada (2-6-22)
Career	9 at Wyoming (2/28/22)
	9 vs. Nevada (2-6-22)
	9 vs. Arizona State (12/3/20)*
	9 at UCLA (1/19/20)*

Free Throws

9 at Colorado State (2/4/22) Season 11 vs. Texas (11/22/19)* Career

Free Throws Attempted

10 vs. Nevada (2-6-22) Season 10 at Colorado State (2/4/22) 10 vs. Arizona State (11/18/21) 11 - 5x: last :at Washington (2/20/21)* Caree

Steals

Season	3 at Fresno State (2/19/22)
	3 vs. Nevada (2/6/22)
Career	4 vs. Colorado (3/13/19)*

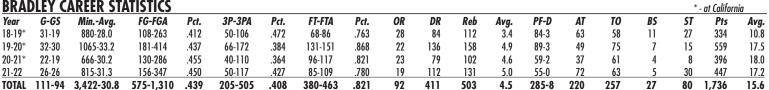
Blocked Shot:

Season	1 5x; last at Colorado State (2/4/22)
Career	2 vs. San Francisco (12/5/18)*
	2 at Saint Mary's (12/1/18)*

Minutes Played

ļ	Season	37:56 at San Jose State (2/9/22)
l	Career	42 vs. Washington (2/27/20)*
l	*-at Californ	ia

BRADLEY CAREER STATISTICS





3 • MATT BRADLEY

Opponent UC RIVERSIDE

<u>at Brigham Young</u>

ARIZONA STATE

UT ARLINGTON

vs. Georgetown

at Michiaan

<u>vs. Saint Mary's</u> UC SAN DIEGO

<u>at UNLV</u>

UNLV

vs. Southern California

LONG BEACH STATE

CAL STATE FULLERTON

SAN DIEGO CHRISTIAN

COLORADO STATE

at New Mexico

BOISE STATE

at IItah State

NEW MEXICO

NEVADA

AIR FORCE

UTAH STATE

at Fresno State

at Boise State

FR

at

SAN JOSE STATE

at Colorado State

at San Jose State

$GUARD \bullet 6-4 \bullet 220 \bullet SENIOR - TR$ SAN BERNARDINO, CALIF. (WASATCH ACADEMY (UTAH)/CALIFORNIA)

2021-22 - Mountain West Player of the Week (Jan. 10) 2020-21 - Second-Team All-Pac-12

2019-20 - Second-Team All-Pac-12, two-time Pac-12 Player of the Week

Rankings (through the games of Feb. 25)

- NCAA No. 92 Points per Game (17.2), No. 158 Points (447), No. 173 Field Goal Attempts (347), No. 184 - Field Goals Made (156), No. 186 - Field Goal Percentage (.450), No. 206 - Free Throw Percentage (.780), No. 211 - Free Throws Made (85), No. 236 - Free Throw Attempts (109), No. 308 - 3-Point Field Goals per Game (1.9)
 - MW No. 5 Free Throw Percentage (.780), No. 6 3-Point Field Goals (1.92/g), No. 9 Scoring (17.2/g), No. 10 - Field Goal Percentage (.450), No. 12 - Steals (1.15/g), No. 15 Defensive Rebounds (4.31/g), No. 15 - Assists (2.77/g), No. 17 - Rebounding (5.04/g)

Quick Hits

- In 2020-21, was 1-of-5 players in Division I to average 18.0 points per game, while shooting at least .455 from the field, .364 from the bonus distance, a minimum of .821 from the line, and grabbing 4.6 rebounds per game.
- 1,292 pts. in 85 career games entering 2021-22 (1-of 12 players nationally to score at least 1,290 points in the last three seasons) & left Cal as the No. 21 career scorer.
- Included on the Preseason Wooden, Naismith & Jerry West Shooting Guard Award watch lists.
- Among active Division I players, ranks No. 37 in points per game (15.7), No. 49 in free throws made (380) & No. 57 in total points (1,736).
- Vs. UNLV (1/24) became the first Aztec since at least 1996-97 to record the following in a game: 25+ points, 5+ rebounds, 4+ assists, 3+ 3PFG, 70.0+ FG Pct.

Season Highlights

- Led the Aztecs w/23 points vs. UC Riverside (11/9) the most in an Aztec debut since Jerome Habel scored 23 points vs. California on Nov. 18, 2006.
- Grabbed a season high 8 rebounds vs. Arizona State (11/18).
- Surpassed 1,500-career points vs. Boise State (1/22), 1,600 vs. Nevada (2/6) & 1,700 vs. San Jose State (2/25).
- Equaled his season-high with 27 points at Colorado State (2/4).
- Vs. Nevada (2/6), became just the fourth player in the Brian Dutcher/Steve Fisher era to post a game with at least 26 points, seven rebounds, three assists and three steals (also: Jalen McDaniels (1-26-19), Jamaal Franklin (12-30-11) and Brandon Heath (2-24-07).
- Set a new career-high with 30 points at Wyoming (2/28).

As a Junior at California (2020-21 Season)

Pac-12 Rankings: No. 3 in scoring, No. 8 in free throw percentage, No. 9 in 3-point field goals, No. 24 in 3-point field aval percentage

NCAA Rankings (top-200): No. 66 in points per game, No. 78 in free throws, No. 114 in free throw percentage, No. 115 in free throw attempts, No. 145 in points, No. 198 in field goal percentage

As a Sophomore at California (2019-20 Season)

Pac-12 Rankings: No. 2 in free throw percentage, No. 5 in scoring, No. 7 in 3-point field goals, No. 8 in minutes, No. 10 in 3-point field goal percentage

NCAA Rankings (top-200): No. 81 in points, No. 84 in free throws, No. 98 in points per game, No. 115 in field goal attempts, No. 144 in field goals, No. 161 in free throw attempts, No. 162 in minutes, No. 169 in 3-point field goals, No. 195 in field goal percentage

As a Freshman at California (2018-19 Season)

Pac-12 Rankings: No. 1 in 3-point field goal percentage, No. 10 in free throw percentage

Trending

- Has shot over es and over 40 percent in 16-of-26 games this season.
- Since Jan. 24. tion to average at least 19.6 points, 5.1 rebounds, 3.5 assists,
- was in 2018-19, to have at least 1,736 points, 503 rebounds and has shot at least .400 in both the field and The only activ 3-point range
- In 20 career q lifornia, he has averaged 18.3 points, 5.0 rebounds and 2.7 assists & has a 15-5 record.
- 81 points in th <u>e game stretch for an Aztec since Jamaal Franklin scored 84 points, Feb. 25-Mar. 3, 2012.</u>

N JOSE STATE	*	29 7-13	1-2 0-0	0-0-0	2 15	3	0	1
Wyoming	*	33 10-20	5-9 5-7	0-5-5	2 30	4	4	0
RESNO STATE								
Nevada								

2021-22 GAME-BY-GAME STATISTICS

0-4 6-10

3-6 0-0

3-3 4-5

5-9 7-10

4-6 2-2

2-4 2-5

33 8-13 0-0 7-9

23 4-11 0-2 0-0

31 7-16 1-5 3-5

25 4-8 1-2 3-4

33 9-16 2-5 2-3

35 8-18 2-4 4-4

36 5-14 0-3 4-4

34 5-18 2-7 5-6

32 10-17 4-6 2-2

35 3-13 1-6 0-0

31 8-12 0-1 3-4

26 6-13 2-5 0-0

31 7-18 4-7 9-10

38 9-17 4-6 6-4

28 4-8 2-4 3-4

1-8 0-2 0-0

3-9 2-5 7-7

30 3-11

31 5-12

28 10-11

33 7-15

35 8-16

30 4-13

33

Canceled

Postponed

33

24 1-7 0-4 1-1 0-4-4 4 3

MP FG 3FG FT O-D-R PF TP A TO

2-1-3

1-7-8 3 12

1-5-6 3 15

0-7-7

0-7-7

0-4-4

1-1-2

1-1-2 1

1-4-5 1 13 6

0-6-6 2 27

0-6-6 1 19 6 1 2

0-5-5 1 14 3 3 1 0

1-3-4 3 27

1-6-7 3 26

0-7-7 1 28

1-4-5

0-3-3 1 22 1 2

0-7-7

1-5-6

1 23 1-1-2

8

4 12 2

3 22 2

1 22 3

1-6-7 2 26 0 3 2

2 13

3 12

2 3 0

0 1

3

1

3

0

4

3 1 0

4-3-7 3 17 0

2-4-6 2 7

14 2

2 0 3 2 18

> 3 1

3 2

21

3 4 0

MISCELLANEOUS STATS/CAL & SAN DIEGO STATE RECORD

	2021-22 Season			Career		
	Category	Games	SDSU W/L	Games	SDSU/Cal W/L	
	Double-Figure Scoring	22	18-4	93	43-50	
	15-Point Games	14	12-2	57	30-27	
	Led SDSU in Scoring	15	12-3	60	27-33	
	Led SDSU in Rebounding	4	3-1	17	8-9	
1	Led SDSU in Assists	12	8-4	27	15-12	
	Multiple Three-Pointers	15	12-3	63	30-33	
V	One Turnover or Less	8	6-2	38	14-24	

Consecutive Games	Current	Long
Consecutive Games Played	38	70
Without Fouling Out	26	26*
Scoring A Point	92	92*
At Least One Three-Pointer	3	20
* - Denotes an active streak		

- Led SDSU w/ a then season-best 26 points vs. No. 20 Colorado State.

50 percent from the field in seven of the last 12 game
, in 12 games or fewer, is one of six players in the nati
ve player in Division I, whose first collegiate season w
<u>L</u>
games against MW competition, 5 of which were at Cali
he three games from 2/4-2/9 are the most in a three

-				
υ	0	H	12	
г	U			

roints	
Season	16 vs. Long Beach State (11/30/21)
Career	18 vs. Boise State (2/25/21)
	18 at Fresno State (2/18/21)
	18 at UNLV (1/26/20)

Rebounds

Season Career	7 vs. Cal State Fullerton (12/8/21) 7 vs. Cal State Fullerton (12/8/21)

Assists

Season	8 at Fresno State (2/19/22)
	8 vs. Georgetown (11/25/21)
Career	8 at Fresno State (2/19/22)
	8 vs. Georgetown (11/25/21)
	8 at UNLV (3/3/21)

Field Goals

I ICIU OU	MI J
Season	7 vs. Long Beach State (11/30/21)
	7 vs. UC Riverside (11/9/21)
Career	8 at Fresno State (2/18/21)

Field Goals Attempted

Season	16 vs. UC Riverside (11/9/21)	
Career	16 vs. UC Riverside (11/9/21)	

Three-Point Field Goals

Season	2 at Wyoming (2/28/22)
	2 vs. UT Arlington (11/20/21)
Career	2 at Wyoming (2/28/22)
	2 vs. UT Arlington (11/20/21)
	2 vs. Boise State (2/25/21)
	2 at Fresno State (2/18/21)
	2 at UNLV (1/26/20)

Three-Point FG Attempted

Season	6 at Brigham Young (11/12/21)
Career	6 at Brigham Young (11/12/21)

Free Throws

Season	5 vs. Air Force (2/12/22)
	5 vs. UT Arlington (11/20/21)
Career	5 vs. Air Force (2/12/22)
	5 vs. UT Arlington (11/20/21)

Free Throws Attempted

Season	7 vs. Air Force (2/12/22)
Career	7 vs. Air Force (2/12/22)

Steals

Season	4 vs. Cal State Fullerton (12/8/21)
Career	4 vs. Cal State Fullerton (12/8/21)
	4 vs. St. Katherine (12/2/20)
	4 vs. St. Katherine (12/2/20)

Blocked Shots

Season	1 vs. New Mexico (1/31/22)	
	1 vs. Cal State Fullerton (12/8/21)	
	1 vs. Georgetown (11/25/21)	
Career	1 vs. New Mexico (1/31/22)	
	1 vs. Cal State Fullerton (12/8/21)	
	1 vs. Georgetown (11/25/21)	
	1 vs. Boise State (1/11/20)	
	1 vs. San Diego Christian (12/18/19)	

Minutes Played

Season	37:29 at Michigan (12/4/21)	
Career	37:29 at Michigan (12/4/21)	

IN THE SDSU RECORD BOOK

SINGLE SEASON

Victories

No. 11 - 30 (2019-20)

DIIIIIAM CADEED CTATICTICC

PULL	PULLIAM CAREER STATISTICS																		
Year	G-GS	MinAvg.	FG-FGA	Pct.	3P-3PA	Pct.	FT-FTA	Pct.	OR	DR	Reb	Avg.	PF-D	AT	TO	BS	ST	Pts	Avg.
19-20	32-0	561-17.5	43-98	.439	7-21	.333	14-22	.636	12	48	60	1.9	42-1	60	28	2	19	107	3.3
20-21	28-28	730-26.1	85-207	.411	13-48	.271	20-30	.667	15	70	85	3.0	55-0	99	42	0	39	203	7.3
<u>21-22</u>	25-25	752-30.1	75-194	.387	17-48	.354	40-54	.741	5	60	65	2.6	64-0	84	51	3	26	207	8.3
TOTAL	85-53	2,043-24.0	203-499	.407	37-117	.316	74-106	.698	32	178	210	2.5	161-1	243	121	5	84	517	6.1



BRYAN, TEXAS (CONSOLIDATED HIGH/NAVARRO COLLEGE)

2020-21 - Honorable Mention All-Mountain West

Rankings (through the games of Feb. 25)

- NCAA No. 199 Assists-to-Turnover Ratio (1.65:1), No. 257 Assists per Game (3.4), No. 331 - Assists (84)
- MW No. 7 Assist-to-Turnover Ratio (1.65:1), No. 10 Assists (3.36/g), No. 15 Steals (1.04/g)

Quick Hits

- Can play both point and shooting guard & scores from all three levels.
- At the start of the 2021-22 season, among players who began their DI career in 2019-20 and are • still competing, his 53 victories and .883 winning percentage (53-7) in his first two seasons rank 2nd in the NCAA and his 159 assists are tops among the group.
- Competed at Navarro College (Corsicana, Texas) for two seasons where he averaged 11.6 points, • 4.9 assists and 3.6 rebounds in 58 games.
- Reached the NJCAA Division I Region XIV championship game in 2018-19.
- Finished his Navarro career ranked second in assists (283), fifth in steals (101) and 11th in scoring (671).

Season Highlights

- Scored 15 pts in the season opener vs. UC Riverside (11/9).
- In a career-high 35:55, he scored 12 points at Brigham Young (11/2) and it was the first time in • his major college career the team lost when he reached double digits (8-1).
 - Snatched a career-best six rebs. vs. Arizona State (11/18).
- Against UT Arlington (11/20) was 5-of-5 from the line, the first time in his major college career • he had been perfect from the line w/ more than two attempts in a game & the 5 makes are a career-high.
- Recorded a season-high 16 points on 7-of-9 from the field, including 1-of-1 from the bonus distance and 1-of-2 from the line.
- Played a career-high 37:29 at Michigan (12/4). .
- Grabbed a career-best 7 boards vs. Cal State Fullerton (12/8). •
- Totaled 15 points each in the two games against vs. Cal State Fullerton (12/8) & Saint Mary's . (12/17).
- Led the team with 7 assists vs. UC San Diego (12/22).
- Reached double-digit scoring for the 8th time this season, with 11 points vs. UNLV (1/24). •
 - Matched his career-high with 8 assists at Fresno State (2/19).
- Scored in double figures, 13 pts vs. San Jose State (2/25), for the first time in 10 games.

<u>As a Senior (2</u>020-21)

•

MW Rankings: 1st in assist-to-turnover ratio, 5th in steals, 6th in assists NCAA Rankings: 43rd assist-to-turnover ratio, 102nd in steals, 117th in assists, 220th in assists per aame. 225th in steals per aame

As a Junior (2019-20)

- Made his major college debut vs. Texas Southern (11/5).
- Appeared in all 32 games as a reserve; one of six players who appeared in every contest.
- Scored a season-high 18 points on 6-of-6 shooting from the floor at UNLV (1/26), becoming the fifth player in the Dutcher/Fisher era, and first since Zylan Cheatham (vs. Savannah State, 11-28-16), to score at least 18 points without missed a shot from the field (previous four players: Cheatham, Aerick Sanders, Kyle Spain and Billy White).

Trending

•

•

•

- In 11 away/neutral games this season, is averaging 8.1 points, 3.5 assists and 2.5 rebounds. ٠
- For his career (85 games) has a 2.01:1 assist-to-turnover ratio.
- When he reaches double figure scoring, SDSU is 16-2 in his Aztec career. •
 - In his last 36 games, has averaged 8.9 points, 3.6 assists, 2.7 rebounds compared to 4.0 points, 2.3 assists and 2.3 rebounds in his first 49 games as an Aztec.
 - In his SDSU career, when he totals at least four assists in a game, the Aztecs are 22-4 and he averages 5.4 dimes in those contests.
 - In 55 career games vs. Mountain West competition (46-9) is averaging 5.8 points with 2.4 rebounds, 2.7 assists and 0.9 steals.
 - His 30 points in the two games vs. Cal State Fullerton & Saint Mary's, is the highest two-game output of his major college career.
 - 16 of his 18 career double figure scoring games have come in the last 36 contests.
- Has played 30+ minutes in 15-of-23 games this year, including six in a row to start the season. ٠
- Missed the first game of his Aztecs career at UNLV (1/1), snapping a 71-game streak, which included 39 straight starts.

2021-22 GAME-BY-GAME STATISTICS

GS	MP	FG	3FG	FT	O-D-R	PF	TP	Α	TO	S	B
*	31	7-16	1-3	0-0	1-3-4	3	15	1	2	0	0
*	36	5-14	1-6	1-2	0-3-3	3	12	4	0	0	0
*	31	1-5	0-1	2-4	0-6-6	3	4	4	1	1	0
*	31	2-6	2-2	5-5	0-1-1	4	11	2	1	1	0
*	35	3-9	1-3	0-2	0-1-1	2	7	8	1	3	1
*	34	4-10	1-2	2-4	0-3-3	4	11	1	3	1	0
*	24	7-9	1-1	1-2	0-1-1	2	16	5	2	2	0
*	37	2-9	0-2	3-4	1-4-5	4	7	2	2	2	0
*	37	5-10	1-3	4-4	0-7-7	2	15	3	5	4	1
*	36	6-11	1-1	2-2	0-1-1	3	15	6	4	1	0
*	33	1-6	1-2	1-2	0-2-2	2	4	7	2	1	0
Ca	nceled										
	INJ										
*	23	1-4	0-0	0-0	0-2-2	4	2	4	3	0	0
Po	stponed										
*	20	2-6	0-1	0-0	0-0-0	1	4	1	2	1	0
*	25	4-8	1-3	2-4	0-2-2	3	11	2	3	0	0
*	27	0-4	0-1	0-0	0-3-3	2	0	0	4	2	0
*	28	1-3	1-2	0-0	0-4-4	0	3	6	1	0	1
*	36	2-7	0-2	0-0	0-4-4	1	4	3	4	1	0
*	36	4-9	1-4	0-0	0-1-1	3	9	3	1	0	0
*	26	1-8	0-1	4-4	0-1-1	4	6	3	1	0	0
*	30	2-4	0-0	5-7	0-4-4	2	9	4	2	1	0
*	30	1-6	0-0	0-0	0-2-2	3	2	3	2	1	0
*	34	3-8	1-2	2-2	1-0-1	2	9	8	2	1	0
*	22	1-4	0-0	2-2	0-1-1	3	4	1	0	0	0
					0-1-1	2	13	•	2	2	0
*	26	4-7	1-1	4-4	0-1-1		13	0		7	
*	<u>26</u> 28	<u>4-7</u> 6-11	<u>1-1</u> 2-5	<u>4-4</u> 0-0	2-3-5	2	13	3	1	1	0
										_	
	• • • • • • • • • • • • • • • • • • •	* 31 * 36 * 31 * 35 * 34 * 224 * 37 * 37 * 37 * 36 * 33 Canceled INJ * 20 * 25 * 20 * 25 * 27 * 28 * 36 * 36 * 30 * 20 * 30 * 30 * 30 * 30 * 30 * 30 * 30 * 30 * 20 * 30 * 30	* 31 7.16 * 36 5.14 * 31 1.5 * 31 2.6 * 35 3.9 * 34 4.10 * 24 7.9 * 37 2.9 * 37 5.10 * 36 6.11 * 33 1.6 Canceled NU * 20 2.6 * 20 2.6 * 25 4.8 * 27 0.4 * 28 1.3 * 36 4.9 * 26 1.8 * 30 2.4 * 30 2.4 * 30 2.4 * 30 2.4 * 30 2.4 * 34 3.8	* 31 7-16 1-3 * 36 5-14 1-6 * 31 1-5 0-1 * 31 2-6 2-2 * 35 3-9 1-3 * 34 4-10 1-2 * 37 2-9 0-2 * 37 2-9 0-2 * 37 5-10 1-3 * 36 6-11 1-1 * 33 1-6 1-2 Canceled 11 1-3 * 20 2-6 0-1 * 21 1-4 0-0 Postponed -2 2-6 * 27 0-4 0-1 * 28 1-3 1-2 * 36 2-7 0-2 * 36 4-9 1-4 * 28 1-3 1-2 * 36 2-7 0-2 * 36 4-9 1-4 * 26 1-8 0-1 * 30 2-4 0-0 * 30 <	31 7.16 1.3 0.0 36 5.14 1.6 1.2 31 1.5 0.1 2.4 31 1.5 0.1 2.4 31 1.5 0.2 5.5 33 3.9 1.3 0.2 34 4.10 1.2 2.4 24 7.9 1.1 1.2 37 2.9 0.2 3.4 36 6.11 1.1 2.2 33 1.6 1.2 1.4 36 6.11 1.1 2.2 Canceled 1.4 0.0 0.0 Postponed	* 31 7-16 1-3 0.0 1.34 * 36 5-14 1-6 1-2 0.33 * 31 1-5 0-1 2-4 0-6-6 * 31 2-6 2-2 5-5 0-1-1 * 35 3-9 1-3 0-2 0-1-1 * 34 4-10 1-2 2-4 0-3-3 * 24 7-9 1-1 1-2 0-1-1 * 37 2-9 0-2 3-4 1-4-5 * 37 5-10 1-3 4-4 0-7-7 * 36 6-11 1-1 2-2 0-1-1 * 33 1-6 1-2 1-2 0-2-2 Canceled INU * 23 1-4 0-0 0-0 0-2-2 Postponed * 20 2-6 0-1 0-0 0-3-3 * 24 1-3 1-2 4-0 0-2-3 * 27 0-4 0-1 0-0 0-3-3 * 28 1-3 1-2 0-0 0-44 * 36 2-7 0-2 0-0 0-2-2 * 34 3-8 1-2 2-2 1-0-1	* 31 7-16 1-3 0.0 1-3.4 3 * 36 5-14 1-6 1-2 0-3.3 3 * 31 1-5 0-1 2.4 0-6.6 3 * 31 2-6 2-2 5-0 0-1.1 4 * 35 3-9 1-3 0-2 0-1.1 2 * 34 4-10 1-2 2.4 0.46 3 * 31 2-6 2-2 5-5 0-1.1 2 * 34 4-10 1-2 2.4 0.3-3 4 * 37 2-9 0-2 3.4 1.4.5 4 * 37 5-10 1-3 4.4 0.77 2 * 36 6-11 1-1 2.2 0-1-1 2 * 33 1-6 1-2 1-2 0-2.2 2 Conceled INU 1-2 0-0 0-3.3 2 INU 22 2.6 0-1 0-0 0-3.3	* 31 7.16 1.3 0.0 1.3.4 3 15 * 36 5.14 1.6 1.2 0.3.3 3 12 * 31 1.5 0.1 2.4 0.6.6 3 4 * 31 2.6 2.2 5 0.1.1 4 11 * 35 3.9 1.3 0.2 0.1.1 2 7 * 34 4.10 1.2 2.4 0.3.3 4 11 * 35 3.9 1.3 0.2 0.1.1 2 7 * 34 4.10 1.2 2.4 0.3.3 4 11 * 27 7.9 1.2 0.1.1 2 1.1 2 1.1 * 37 5.10 1.3 4.4 0.7 2 15 * 36 6.11 1.1 2.2 0.1.1 3 15 * 31 1.6 1.2 1.2 0.2.2 4 2 R0	* 31 7-16 1-3 0.0 1.34 3 15 1 * 36 5-14 1-6 1-2 0.33 3 12 4 * 31 1-5 0-1 2.4 0.6-6 3 4 4 * 31 2-6 2.2 55 0-1-1 4 11 2 * 35 3.9 1.3 0.2 0-1-1 2 7 8 * 34 4-10 1-2 2.4 0.33 4 11 1 * 24 7-9 1-1 1-2 0-1-1 2 16 5 * 37 2.9 0-2 3.4 1.45 4 7 2 * 37 5-10 1.3 4.4 0-7-7 2 15 3 * 36 6-11 1-1 2.2 0-1-1 3 15 6 * 33 1-6 1-2 1-2 0-22 2 4 7 Canceled INU * 20 2-6 0-1 0-0 0-0 1 4 1 * 22 4.8 1-3 2.4 0-22 3 11 2 * 27 0-4 0-1 0-0 0.33 2 0 0 * 28 1-3 1-2 0-0 0-0 1 4 1 * 28 1-3 1-2 0-0 0-0 1 4 1 * 28 1-3 1-2 0-0 0-0 1 4 1 * 28 1-3 1-2 0-0 0-44 0 3 6 * 36 2-7 0-2 0-0 0-44 1 3 6 * 36 2-7 0-2 0-0 0-44 1 4 3 * 36 4-9 1-4 0-0 0-1 3 9 3 * 36 2-1 8-1 4-4 0-1-1 4 6 3 * 30 2-4 0-0 5-7 0-44 2 9 4 * 30 1-6 0-0 0-0 2-2 3 2 3 * 34 3-8 1-2 2-2 1-0 2-2 3	$ \begin{array}{cccccccccccccccccccccccccccccccccccc$	* 31 7-16 1-3 0.0 1.34 3 15 1 2 0 * 36 5-14 1-6 1-2 0.33 3 12 4 0 0 * 31 1-5 0-1 2.4 0.66 3 4 4 1 1 * 31 2.6 2.2 55 0-1-1 4 11 2 1 * 33 2.6 2.2 55 0-1-1 4 11 2 1 * 35 3.9 1.3 0.2 0-1-1 2 7 8 1 3 * 34 4-10 1-2 2.4 0.33 4 11 1 3 1 * 24 7.9 1-1 1.2 0-1-1 2 16 5 2 2 * 37 2.9 0.2 3.4 1.45 4 7 2 2 2 2 * 37 5-10 1.3 4.4 0.77 2 15 3 5 4 * 36 6-11 1-1 2.2 0-1-1 3 15 6 4 1 * 33 1-6 1-2 1.2 0-1-1 3 15 6 4 1 * 33 1-6 1-2 1.2 0-1-1 3 15 6 4 1 * 33 1-6 1-2 1.2 0-1-1 3 15 6 4 1 * 33 1-6 0-0 0-0 0.2-2 4 2 4 3 0 Postponed * 20 2-6 0-1 0-0 0-0-0 1 4 1 2 1 * 23 0 4 0-0 0-0 0.2-2 4 2 4 3 0 Postponed * 20 2-6 0-1 0-0 0-0 1 4 1 2 1 * 24 0.3 3 2 0 0 4 2 * 28 1.3 1-2 0-0 0-44 0 3 6 1 0 * 27 0-4 0-1 0-0 0-3 3 2 0 0 4 2 * 28 1.3 1-2 0-0 0-44 1 3 9 3 1 0 * 26 1-8 0-1 44 0-1-1 4 6 3 1 0 * 30 2-4 0-0 5-7 0-44 2 9 4 2 1 * 30 1-6 0-0 0-72 2 3 2 3 2 0

MISCELLANEOUS STATS/SAN DIEGO STATE RECORD

2021-2	22 Season		Career	
Category	Games	SDSU W/L	Games	SDSU W/L
Double-Figure Scoring	10	8-2	18	16-2
15-Point Games	4	4-0	8	8-0
Led SDSU in Scoring	3	2-1	3	3-1
Led SDSU in Rebounding	0	0-1	1	0-1
Led SDSU in Assists	14	11-3	34	26-8
Multiple Steals	6	4-2	20	16-4
One Turnover or Less	9	7-2	52	44-8

Consecutive Games	Current	Long
Consecutive Games Played	14	71
Scoring A Point	9	28
One Turnover or Less	1	8
* - Denotes an active streak		



Б	۰.	-	a
г		1	Т

Season	16 vs. Georgetown (11/25/21)
Career	16 vs. Georgetown (11/25/21)
Dahaunda	

Sogcon

Season	6 vs. New Mexico (1/31/22)
	6 vs. Colorado State (1/8/22)
Career	6 vs. New Mexico (1/31/22)
	6 vs. Colorado State (1/8/22)

Assists

 Season
 5 at Utah State (1/26/22)

 Career
 6 vs. Wyoming (1/28/21)

Field Goals

Season	6 vs. Georgetown (11/25/21)
Career	6 vs. Georgetown (11/25/21)
	6 at Utah State (1/16/21)

Field Goals Attempted

Season 14 vs. Southern California (11/26/21) Career 10 vs. Arizona State (11/18/21)

Three-Point Field Goals

 Season
 3 vs. Georgetown (11/25/21)

 Career
 3 vs. Georgetown (11/25/21)

Three-Point FG Attempted

Season	6 vs. Arizona State (11/18/21)	
C	6 via Animony Canto (11/10/01)	

Fron Throws

	044.2	
Season	5 vs. UC Riverside (11/9/12)	
Career	5 vs. UC Riverside (11/9/12)	
	5 vs. Nevada (3/12/21)	

Free Throws Attempted

Season	6 vs. Arizona State (11/18/21)
	6 vs. UC Riverside (11/9/12)
Career	7 vs. Nevada (3/12/21)
	7 at Fresno State (2/20/21)

Steals

4 vs. San Jose State (2/25/22)
4 at San Jose State (2/9/22)
4 vs. Colorado State (1/8/22)
5 at Utah State (1/16/21)

Blocked Shots

Season	1 at Utah State (1/26/22)
	1 vs. Boise State (1/22/22)
	1 vs. Colorado State (1/8/22)
	1 vs. Long Beach State (11/30/21)
Career	1 at Utah State (1/26/22)
	1 vs. Boise State (1/22/22)
	1 vs. Colorado State (1/8/22)
	1 vs. Long Beach State (11/30/21)
	1 vs. Pepperdine (12/6/20)

Minutes Played

 Season
 35:15 at San Jose State (2/9/22)

 Career
 35:15 at San Jose State (2/9/22))



5 • LAMONT BUTLER

GUARD • 6-2 • 200 • SOPHOMORE - 1L MORENO VALLEY, CALIF. (RIVERSIDE POLY HIGH)

2020-21 - Mountain West Scholar-Athlete, Academic All-Mountain West 2021-22 - Paycom Wooden Legacy All-Tournament Team

Rankings (through the games of Feb. 25)
NCAA - No. 52 - Steals per Game (1.9), No. 215 - Steals (40)

• <u>MW</u> - No. 2 - Steals (1.90/g)

Quick Hits

.

- A physical point guard, who is equally comfortable getting to the rim, shooting from midrange or dishing the ball to his teammates.
- Rated a four-star recruit by ESPN and three-star talent by Rivals.com and 247Sports.com.
- Named one of the class of 2020's top-50 point guards nationally by ESPN (No. 30).
- Passed NBA Hall of Famer Reggie Miller as Poly's all-time leading scorer with more than 1,800-career points, shooting .432 (642-of-1,485) from the floor, with 559 assists and 271 steals.
- Earned inclusion on the Paycom Wooden Legacy all-tournament team where he averaged 12.5 points, 2.5 rebounds, 2.0 assists & had a 4.0:1 assist to turnover ratio.

Season Highlights

- Equaled a career-high 5 FTs in the season-opener vs. UC Riverside (11/9).
- Scored a career-best 14 points vs. Arizona State (11/18), including a career-high 2 threes & 5 FTs in 28:50.
 - Played a career-high 30:00 & led the team w/ 3 steals vs. UT Arlington (11/20).
- Scored a career-best 16 points (6-of-6 FG & 3-of-3 3FG) vs. Georgetown in the semifinal of the Paycom Wooden Legacy (the first SDSU player in 26 seasons to post a perfect night shooting from the field with at least six field goal attempts and at least three three-point field goal attempts).
- Against Long Beach State reached double figure scoring for the third time this year (3-0) & eighth time as an Aztec (7-1).
- Returned to action vs. No. 20 Colorado State (1/8) after a 40 day/5 game stretch due to a fractured wrist & finished with a career-high 6 rebounds and added 11 points.
- Led the team with 10 pts & 3 assists vs. Boise State (1/22).
- Notched a season-high 5 assists at Utah State (1/26).
- Equaled a season & career-best with 6 rebounds vs. New Mexico (1/31).

As a Freshman (2020-21 Season)

- Is the only player to compile at least 13 points & five steals off the bench (at Utah State on 1/16) for SDSU, regardless of class, in the last 25 years.
- Combine his 13 pts & 5 steals at Utah State & he is just the third San Diego State true freshman to have at least that many points and steals in a game since the start of the 1996-97 season (Kyle Spain & Richie Williams in 2005-06).
- Was the first Aztec true freshman to start back-to-back games since Nathan Mensah on March 15 & 16, 2019 and is just the third freshman in the previous four seasons to start a game for SDSU (Matt Mitchell & Nathan Mensah).

Trending

- The team is 38-11 in games in which he has played, and is 16-5 in his starts where he is averaging 7.3 points, 2.4 rebounds & 2.4 assists.
- In 18 Mountain West home games averages 6.0 points, 2.3 assists & 2.2 rebounds.
- In his last 13 games against Mountain West opponents is averaging 5.8 points, 1.8 rebounds, 2.2 assists, 1.8 steals and has two blocked shots.
- When he has three or more steals in a game, he averages 9.4 points, 3.6 steals, 2.6 rebounds, 2.9 assists.
- In games in which he has a minimum of 3 assists, SDSU is 14-2, and he averages 8.3 points, 2.8 assists, 2.8 rebounds and 4.0 steals.
- Scored in double figures (10.7 ppg) vs. Long Beach State, Colorado State & Boise State, the longest streak of consecutive double-digit scoring games in his career.
 - Appeared in the first 35 games of his college career, including two starts in 2020-21 and five games this year before an injury vs. Long Beach State shelved him for 40 days/5 games.
 - Has scored in 25 straight games, the longest such streak in his college career, and has averaged 7.0 points, 2.1 assists, 2.0 rebounds and 1.8 steals.
 - In 13 career Mountain West road games is averaging 4.8 points, 2.1 rebounds and 1.8 assists.

BUTLER CAREER STATISTICS

		VEEK AIVI																	
Year	G-GS	MinAvg.	FG-FGA	Pct.	3P-3PA	Pct.	FT-FTA	Pct.	OR	DR	Reb	Avg.	PF-D	AT	TO	BS	ST	Pts	Avg.
20-21	28-2	347-12.4	40-101	.396	9-31	.290	32-48	.667	5	43	48	1.7	49-1	43	35	1	24	121	4.3
<u>21-22</u>	21-19	541-25.8	56-148	.378	17-52	.327	25-33	.758	9	36	45	2.1	52-1	46	41	4	40	154	7.3
TOTAL	49-21	888-18.1	96-249	.386	26-83	.313	57-81	.704	14	79	93	1.9	101-2	89	76	5	64	275	5.6

2021-22 GAME-BY-GAME STATISTICS

Opponent	GS	MP	FG	3FG	FT	O-D-R	PF	TP	A	TO	S	В
UC RIVERSIDE		16	0-1	0-0	5-6	0-1-1	3	5	1	2	0	0
at Brigham Young		13	2-5	0-1	0-1	0-1-1	5	4	0	2	2	0
ARIZONA STATE	*	29	4-10	2-6	4-6	0-3-3	2	14	3	3	2	0
UT ARLINGTON	*	30	3-7	1-2	2-3	0-4-4	2	9	3	5	3	0
vs. Georgetown	*	20	6-6	3-3	1-2	0-2-2	4	16	3	1	3	0
vs. Southern California	*	35	4-14	1-3	0-0	0-3-3	1	9	1	0	1	0
LONG BEACH STATE	*	25	3-5	1-2	4-4	0-1-1	1	11	3	3	3	1
at Michigan		INJ										_
CAL STATE FULLERTON		INJ										
vs. Saint Mary's		INJ										
UC SAN DIEGO		INJ										
SAN DIEGO CHRISTIAN	Car	nceled										
at UNLV		INJ										_
COLORADO STATE	*	28	4-12	1-3	2-2	1-5-6	3	11	3	2	4	1
at New Mexico	Pos	stponed										
BOISE STATE	*	35	4-12	2-5	0-0	1-1-2	2	10	3	3	2	1
UNLV	*	24	4-7	1-2	0-0	0-0-0	2	9	1	2	2	0
at Utah State	*	34	2-7	0-2	0-0	0-1-1	3	4	5	5	1	1
NEW MEXICO	*	27	4-8	1-2	0-0	1-5-6	3	9	4	1	2	0
at Colorado State	*	26	3-9	2-4	0-0	2-3-5	2	8	1	1	1	0
NEVADA	*	24	2-5	0-2	3-3	0-0-0	3	7	2	1	1	0
at San Jose State	*	35	29	0-3	0-0	0-0-0	0	4	3	2	4	0
AIR FORCE	*	26	1-5	0-2	2-3	0-0-0	4	4	3	2	1	0
UTAH STATE	*	20	1-6	0-2	0-1	1-0-1	1	2	4	1	2	0
at Fresno State	*	20	1-4	1-2	0-0	0-2-2	3	3	0	1	0	0
at Boise State	*	26	2-4	1-2	0-0	0-0-0	3	5	0	1	0	0
SAN JOSE STATE	*	23	2-6	0-3	0-0	0-2-2	2	4	2	2	4	0
at Wyoming	*	23	2-6	0-1	2-2	3-2-5	3	6	1	1	2	0
FRESNO STATE												
at Nevada												

MISCELLANEOUS STATS/SDSU RECORD

2021-	22 Season		Career	
Category	Games	SDSU W/L	Games	SDSU W/L
Double-Figure Scoring	5	4-1	10	8-2
Led SDSU in Scoring	2	1-1	2	1-1
Led SDSU in Rebounding	0	0-0	0	0-0
Led SDSU in Assists	3	2-1	7	6-1
Multiple Three-Pointers	3	2-1	4	3-1
One Turnover or Less	9	6-3	30	25-5

Consecutive Games	Current	Long
Consecutive Games Played	14	35
Scoring A Point	26	26*
One Turnover or Less	1	5
* Demotes an active stands		

- Denotes an active stread

Points

 Season
 12 vs. Long Beach State (11/30/21)

 Career
 13 at Air Force (1/22/21)

Rebounds

Kepouna	IS
Season	2 vs. Boise State (1/22/22)
	2 at UNLV (1/1/22)
	2 vs. Saint Mary's (12/17/21)
	2 at Michigan (12/4/21)
	2 vs. Long Beach State (11/30/21)
	2 vs. UT Arlington (11/20/21)
Career	2 vs. Boise State (1/22/22)
	2 at UNLV (1/1/22)
	2 vs. Saint Mary's (12/17/21)
	2 at Michigan (12/4/21)
	2 vs. Long Beach State (11/30/21)
	2 vs. UT Arlington (11/20/21)

<u>Assists</u>

Season	2 at UNLV (1/1/22)
Career	2 at UNLV (1/1/22)
	2 at Air Force (1/22/21)

Field Goals

Season 4 vs. Long Beach State (11/30/21) Career 5 at Air Force (1/22/21)

Field Goals Attempted

Season	9 vs. Long Beach State (11/30/21)
Career	9 vs. Long Beach State (11/30/21)
	9 at Air Force (1/22/21)
	9 vs. St. Katherine (12/2/20)

Three-Point Field Goals

Season	2 vs. Colorado State (1/8/22)
	2 at Michigan (12/4/21)
	2 vs. Long Beach State (11/30/21)
Career	4 vs. St. Katherine (12/2/20)

Three-Point FG Attempted

Season	7 vs. Long Beach State (11/30/21)
Career	8 vs. St. Katherine (12/2/20)

Free Throws

 Season
 2 vs. Long Beach State (11/30/21)

 Career
 2 vs. Long Beach State (11/30/21)

Free Throws Attempted

Season	2 at UNLV (1/1/22)
	2 vs. Long Beach State (11/30/21)
Career	2 at UNLV (1/1/22)
	2 vs. Long Beach State (11/30/21)
Steals	
Season	1 at Michiaan (12/4/21)

Second For intringuint (12/4/21) 1 vs. Long Beach State (11/30/21) 1 at Brigham Young (11/12/21) 1 vs. UC Riverside (11/9/21) Career 2 at Air Force (1/24/21)

Blocked Shots

Season Career

Minutes Played

Season	21:03 vs. Long Beach State (11/30/21)
Career	21:03 vs. Long Beach State (11/30/21)



(No. 47) by Rivals.com.

Season Highlights

A shooting auard who can provide instant offense off the bench.

Grabbed a career-high 2 rebounds vs. UT Arlington (11/20).

second time in his college career. (two in each game). Matched his career-best with two rebounds vs. Saint Mary's (12/17).

As A Freshman (2020-21 Season)

arship freshmen last season.

State (1/26).

career games.

Averaged 32.7 points per 40 minutes played.

percent of his shots (59-of-85) are from downtown.

and a career-high 21:03 vs. Long Beach State (11/30).

coming from the bonus distance, and 0.8 assists and 0.8 rebounds.

ranking in the state and No. 22 in the nation.

the Year for both the All-City Open Division & All-CIF LA City Section.

Named a three-star recruit and one of the class of 2020's top-50 shooting guards nationally

As a HS senior, he earned Western League Most Valuable Player honors as well as co-Player of

 In two varsity seasons, as a junior and senior, his team went 53-8 overall, including 22-0 in Western League action which resulted in back-to-back league championships.

As a junior, led his team to the Los Angeles City Section Open Division championship, the No. 5

Played 6 mins in the season opener vs. UC Riverside (11/9) and had one steal.

Scored his first bucket of the campaign, a 3-pointer, at Brigham Young (11/12).

Scored a season-high 12 points, one off his career best, vs. Long Beach State (11/30).

Versus No. 20 Colorado State (1/8), sank multiple 3-pointers (3rd time this season).

Made his college debut vs. UC Irvine (11/27) & knocked down two 3-ptrs in just over a

For his career 69.0 percent of his buckets are from the bonus distance (20-of-29) and 69.4

• His .448 field goal & .455 3-point field goal percentages were the highest among SDSU's schol-

• Has played double figure minutes in eight of the last 13 games, including a run of five straight

• In six games in which he has hit multiple 3-pointers during his career, the Aztecs are 5-1.

Per 40 minutes played, is averaging 14.5 points, 3.0 rebounds, 1.8 assists and 1.1 steals in 23

In 8 career games against MW competition (7-1), is averaging 2.8 points with 5-of-8 made FGs

Had appeared in 15 consecutive games to open the season, and including the NCAA tournament last year, had appeared in 16 straight games, a career-high, before missing the game at Utah

Averaged 0.818 points per minutes played, which was tops on the squad.

Hit multiple 3-pointers in back-to-back games (vs. Long Beach State & at Michigan) for just the

Equaled his career-high with two assists at UNLV (1/1) where he also got his first career start.

Quick Hits

•

•

 Made h minute.

•

Trending

10 • KEITH DINWIDDIE JR.

GUARD • 6-0 • 185 • SOPHOMORE - SQ LOS ANGELES, CALIF. (FAIRFAX SENIOR HIGH)

2021-22 GAME-BY-GAME STATISTICS

Opponent	GS MP	FG	3FG	FT	O-D-R	PF	TP	A	TO	s	B
UC RIVERSIDE	6	0-1	0-0	0-0	0-0-0	1	0	0	0	1	0
at Brigham Young	11	1-4	1-4	0-0	0-0-0	0	3	1	0	1	0
ARIZONA STATE	4	1-1	0-0	0-0	0-0-0	0	2	0	1	0	0
UT ARLINGTON	12	1-3	1-2	0-0	0-2-2	0	3	0	0	0	0
vs. Georgetown	18	1-3	1-1	0-0	0-0-0	2	3	0	1	0	0
vs. Southern California	20	0-5	0-4	0-0	0-0-0	2	0	1	1	0	0
LONG BEACH STATE	21	4-9	2-7	2-2	0-2-2	1	12	1	1	1	0
at Michigan	14	3-8	2-6	0-0	0-2-2	2	8	0	1	1	0
CAL STATE FULLERTON	5	0-1	0-1	0-0	0-1-1	2	0	0	1	0	0
<u>vs. Saint Mary's</u>	8	1-4	0-0	0-0	0-2-2	1	2	0	0	0	0
UC SAN DIEGO	16	2-3	1-2	0-0	0-1-1	1	5	1	1	0	0
SAN DIEGO CHRISTIAN	Canceled										
at UNLV	* 15	0-5	0-3	1-2	0-2-2	1	1	2	0	0	0
COLORADO STATE	10	2-3	2-3	0-0	0-0-0	1	6	1	0	0	0
at New Mexico	Postponed										
BOISE STATE	3	0-1	0-0	0-0	0-2-2	0	0	0	0	0	0
UNLV	8	0-4	0-3	0-0	0-1-1	1	0	0	0	0	0
<u>at Utah State</u>	DNP										
NEW MEXICO	9	0-1	0-1	0-0	0-0-0	0	0	0	0	0	0
at Colorado State	DNP										
NEVADA	DNP										
at San Jose State	DNP										
AIR FORCE	DNP										
UTAH STATE	DNP										
at Fresno State	DNT										
at Boise State	DNT										
SAN JOSE STATE	DNP										
at Wyoming	DNT										
FRESNO STATE											
at Nevada											

MISCELLANEOUS STATS/SDSU RECORD

2021-	22 Season		Career	
Category	Games	SDSU W/L	Games	SDSU W/L
Double-Figure Scoring	1	1-0	3	3-0
Led SDSU in Scoring	0	0-0	0	0-0
Led SDSU in Rebounding	0	0-0	0	0-0
Led SDSU in Assists	0	0-0	0	0-0
Multiple Three-Pointers	3	2-1	6	5-1
One Turnover or Less	15	12-3	22	18-4

onsecutive Games	Current	Long
onsecutive Games Played	-	16
coring A Point	-	4
ne Turnover or Less	23	23*

* - Denotes an active streak

In three true MW road games (3-0), has averaged 5.3 points, 1.7 assists and 1.0 rebounds and set his single game career-high with 13 points at Air Force (1/22/21).

DINWIDDIE JR. CAREER STATISTICS

Year	G-GS	MinAvg.	FG-FGA	Pct.	3P-3PA	Pct.	FT-FTA	Pct.	OR	DR	Reb	Avg.	PF-D	AT	TO	BS	ST	Pts	Avg.
20-21	7-0	44-6.3	13-29	.448	10-22	.455	0-0	.000	1	1	2	0.3	1-0	3	1	0	2	36	5.1
<u>21-22</u>	16-1	179-11.2	16-56	.286	10-37	.270	3-4	.750	0	15	15	0.9	15-0	7	7	0	4	45	2.8
TOTAL	23-1	223-9.7	29-85	.341	20-59	.339	3-4	.750	1	16	17	0.7	16-0	10	8	0	6	81	3.5

Points Season Career

Rebounds Season Career

Assists Season Career

Field Goals

Season Career

Field Goals Attempted Season Career

Three-Point Field Goals Season Career

Three-Point FG Attempted Season Career

Free Throws Season Career

Free Throws Attempted Season Career

<u>Steals</u> Season Career

Blocked Shots Season Career

<u>Minutes Played</u> Season Career



• DEMARSHAY JOHNSON JR.

FORWARD • 6-9 • 225 • FRESHMAN - HS Richmond, Calif. (Salesian College Prep)

<u>Quick Hits</u>

•

- A 2021 graduate of Salesian College Prep in Richmond, Calif.
- A three-star recruit according to Rivals and 247Sports, who also had him rated as the No. 27 center in the nation.
- In four seasons, he helped his team to a 101-12 record, including a 37-0 mark in Tri-County Athletic League (TCAL) play.
- The program won three TCAL championships and back-to-back (2017-18 & 2018-19) CIF North Coast Section Division III titles.
- As a sophomore earned honorable mention All-TCAL distinction as Salesian went 31-1, including 10-0 in league play.
 - As a junior (2019-20) Salesian posted a 25-7 record, were TCAL champions with a 10-0 mark, and reached the semifinals of the CIF North Coast Section Open Division playoffs.
- In each of his first three years, Salesian finished the season nationally ranked No. 16 (2017-18), No. 14 (2018-19) and No. 31 (2019-20) according to maxpreps.com.

2021-22 GAME-BY-GAME STATISTICS

Opponent	GS MP	FG	3FG	FT	O-D-R	PF	TP	A TO	S	B
UC RIVERSIDE	DNP									
at Brigham Young	DNP									
ARIZONA STATE	DNP									
UT ARLINGTON	DNP									
vs. Georgetown	DND									
vs. Southern California	DND									
LONG BEACH STATE	DNP									
at Michigan	DND									
CAL STATE FULLERTON	DNP									
<u>vs. Saint Mary's</u>	DNP									
UC SAN DIEGO	DNP									
SAN DIEGO CHRISTIAN	Canceled									
at UNLV	DNT									
COLORADO STATE	LNI									
at New Mexico	Postponed									
BOISE STATE	DNP									
UNLV	DNP									
at Utah State	DNP									
NEW MEXICO	DNP									
at Colorado State	DNP									
NEVADA	DND									
at San Jose State	DND									
AIR FORCE	DND									
UTAH STATE	DND									
at Fresno State	DND									
at Boise State	DND									
SAN JOSE STATE	DND									
at Wyoming	DND									
FRESNO STATE										
at Nevada										

MISCELLANEOUS STATS/SAN DIEGO STATE RECORD

2021-	22 Season		Career	
Category	Games	SDSU W/L	Games	SDSU W/L
Double-Figure Scoring	0	0-0	0	0-0
15-Point Games	0	0-0	0	0-0
20-Point Games	0	0-0	0	0-0
Led SDSU in Scoring	0	0-0	0	0-0
Led SDSU in Rebounding	0	0-0	0	0-0
Led SDSU in Assists	0	0-0	0	0-0
Multiple Steals	0	0-0	0	0-0
One Turnover or Less	0	0-0	0	0-0

Consecutive Games Current Long

Double-Figure Scoring	-	-
Consecutive Games Played	-	
Without Fouling Out	-	
With A Steal	-	
One Turnover or Less	-	
* - Denotes an active streak		

JOHNSON JR. CAREER STATISTICS Year G-GS Min.-Avg. FG-FGA Pct. 3P-3PA Pct. FT-FTA Pct. OR DR PF-D AT TO BS ST Pts Reb Avg. Avg. 0-0 0 0.0 21-22 0-0 0-0.0 0-0 .000 0 0 0.0 0 0 0 0 .000 0-0 .000 0-0 0

м		п	п	1	C
	U	L	Ц	L	

roinis	
Season	2 vs. San Jose State (2/25/22)
	2 vs. UNLV (1/24/22)
Career	6 vs. Wyoming (1/30/21)

Rebounds

1 vs. San Jose State (2/25/22) Season 1 vs. Colorado State (1/8/22) Career 2 at Air Force (1/24/21)

Assists

Season Career

Field Goals

1 vs. San Jose State (2/25/22) Season 1 vs. UNLV (1/24/22) 2 vs. Wyoming (1/30/21) Career 2 at Air Force (1/24/21)

Field Goals Attempted

Season	3 vs. Long B	each State (11/30/21)
Career	3 vs. Long B	each State (11/30/21)
	3 at Air Ford	:e (1/24/21)

Three-Point Field Goals

Season Career

Three-Point FG Attempted

Season	1 vs. UNLV (1/24/22)
Caroor	2 vs. Long Pogsh State (11/20/21)

Free Throws

Season 2 vs. Wyoming (1/30/21) Career

Free Throws Attempted

Season 2 vs. Wyoming (1/30/21) Career 2 at Air Force (1/24/21)

C+

JICUIJ	
Season	1 vs. Long Beach State (11/30/21)
	1 vs. Georgetown (11/25/21)
Career	1 vs. Long Beach State (11/30/21)
	1 vs. Georgetown (11/25/21)

Blocked Shots

1 vs. UNLV (1/24/22) Season Career 1 vs. UNLV (1/24/22)

Minutes Played

Season	3:13 vs. New Mexico (1/31/22)
Career	3:44 vs. St. Katherine (12/2/20)



14 • CADE ALGER

FORWARD • 6-9 • 190 • SOPHOMORE - SQ RIPON, CALIF. (RIPON CHRISTIAN HIGH/SEATTLE U)

2020-21 - Academic All-Mountain West

Quick Hits

• A non-scholarship player in his second season and has 15 appearances as an Aztec.

Season Highlights

- Made his season debut vs. Georgetown (11/25) and picked up the first steal of his career.
- Played a season-best 2:53 vs. Long Beach State (11/30), where he matched his career-high with • three shots.
- Scored his first bucket of the year vs. UNLV (1/24)

As a Sophomore (2021-22 Season)

• Made his season debut vs. Georgetown (11/25) where he picked up the first steal of his career.

As a Redshirt Freshman (2020-21 Season)

- Made his collegiate debut vs. UC Irvine (11/27). •
- Saw a season-high 3:44 of action vs. St. Katherine (12/2). •
- Recorded his first collegiate points at Air Force (1/22). •
- Scored four points and grabbed the first two rebounds of his career at Air Force (1/24). •
- Went 2-of-2 from the floor & the line against Wyoming (1/30) to set a career-high w/ 6 pts.
- Scored in back-to-back games (at Air Force 1/22 & 1/24) for the first time in his college career. .
- Five consecutive appearances (Jan. 22 at Air Force-to-Feb. 8 vs. San Jose State) are a career-high.

As a Freshman at Seattle U (2019-20 Season) Utilized his redshirt season.

- **High School** • A graduate of Ripon (Calif.) Christian High School.
- As a senior averaged 18.0 points, 13.2 rebounds and 3.0 assists (according to MaxPreps.com) and finished his career with more than 1,000 points.
- Led his team to a 20-11 record, 10-2 in Trans Valley League (TVL) play, and a berth in the CIF state tournament in 2018-19 and a two-time first-team All-TVL selection.
 - In his senior year (2018-19) was named a first-team Front Row Preps All-Region and CalHiSports. com All-State performer as well as D5 Scholar Athlete of the Year.
- As a junior, led the team to the CIF Sac-Joaquin Division 6 Section championship, was named • Modesto Bee All-District Team and earned the CIF Sac-Joaquin Sportsmanship Award.

	2021-22 6	AMI	E-RA-	GAN	NE SIA	1121	ICS				
Opponent	GS MP	FG	3FG	FT	O-D-R	PF	TP	A	TO	s	B
UC RIVERSIDE	DNP										
at Brigham Young	DNP										
ARIZONA STATE	DNP										
UT ARLINGTON	DNP										
vs. Georgetown	1	0-0	0-0	0-0	0-0-0	0	0	0	0	1	0
<u>vs. Southern California</u>	DNP										
LONG BEACH STATE	3	0-3	0-2	0-0	0-0-0	1	0	0	0	1	0
<u>at Michigan</u>	DNP										
CAL STATE FULLERTON	DNP										
vs. Saint Mary's	DNP										_
UC SAN DIEGO	1	0-0	0-0	0-0	0-0-0	0	0	0	1	0	0
SAN DIEGO CHRISTIAN	Canceled										
<u>at UNLV</u>	DNP					-	-		-		_
COLORADO STATE	2	0-0	0-0	0-0	0-1-1	0	0	0	0	0	0
at New Mexico	Postponed										_
BOISE STATE	DNP								-		
UNLV	2	1-2	0-1	0-0	0-0-0	0	2	0	0	0	1
at Utah State	DNP					-	_	•	_		_
NEW MEXICO	3	0-1	0-0	0-0	0-0-0	0	0	0	0	0	0
at Colorado State	DNP										_
NEVADA	DNP										_
at San Jose State	DNP										
AIR FORCE	DNP DNP										
UTAH STATE at Fresno State	DNP DNP										
											_
at Boise State	DNP	1.0	0.0	0.0	011	0	2	0	0	0	
SAN JOSE STATE	2	1-2	0-0	0-0	0-1-1	0	2	0	0	0	0
at Wyoming	DNP										
FRESNO STATE at Nevada											_
ai wevada											

0001 00 CAME DV CAME CTATICTICC

(AL-jer)

MISCELLANEOUS STATS/SAN DIEGO STATE RECORD

)	2020-2	21 Season		Career	
	Category	Games	SDSU W/L	Games	SDSU W/L
	Double-Figure Scoring	0	0-0	0	0-0
	15-Point Games	0	0-0	0	0-0
	Led SDSU in Scoring	0	0-0	0	0-0
	Led SDSU in Rebounding	0	0-0	0	0-0
	Led SDSU in Assists	0	0-0	0	0-0
	Multiple Three-Pointers	0	0-0	0	0-0
	One Turnover or Less	7	7-0	15	14-1

Consecutive Games	Current	Long
Consecutive Games Played	-	5
Without Fouling Out	15	15*
Scoring A Point	1	2
At Least One Three-Pointer	-	
One Turnover or Less	15	15*
* - Denotes an active streak		

ALGER CAREER STATISTICS

Year	G-GS	MinAvg.	FG-FGA	Pct.	3P-3PA	Pct.	FT-FTA	Pct.	OR	DR	Reb	Avg.	PF-D	AT	TO	BS	ST	Pts	Avg.
20-21	8-0	17-2.1	5-6	.833	0-0	.000	3-5	.600	2	0	2	0.3	1-0	0	1	0	0	13	1.6
<u>21-22</u>	7-0	15-2.1	2-8	.250	0-3	.000	0-0	.000	0	2	2	0.3	1-0	0	1	1	2	4	0.6
TOTAL	15-0	32-2.1	7-14	.500	0-3	.000	3-5	.600	2	2	4	0.3	2-0	0	2	1	2	17	1.1

I UIII J	
Season	20 at Fresno State (2/19/22)
Career	23 at Fordham (1/27/21)*
Pohoum	l.

Season	6 vs. UC Riverside (11/9/21)
Career	6 vs. UC Riverside (11/9/21)
	6 vs. Rhode Island (2/27/21)*

ASSISTS	
Season	2 vs. Utah State (2/15/22)
	2 at Utah State (1/26/22)
	2 vs. Colorado State (1/8/22)
	2 vs. UC San Diego (12/22/21)
	2 vs. Cal State Fullerton (12/8/21)
Career	5 vs. Rhode Island (2/27/21)*

Field Goals

Season	6 vs. San Jose State (2/25/22)
	6 at Fresno State (2/19/22)
Career	8 at Fordham (1/27/21)*

Field Goals Attempted

Season	12 vs. San .	Jose State (2/25/22)
Career	15 at Fordh	am (1/27/21)*

Three-Point Field Goals

Season	4 at Fresno State (2/19/22)
Career	7 at Fordham (1/27/21)*

Three-Point FG Attempted

Season	5 vs. San Jose State (2/25/22)
	5 at Fresno State (2/19/22)
	5 at Utah State (1/26/22)
Career	11 at Fordham (1/27/21)*

Eroo Thr

Season	5 vs. Colorado State (1/8/22)
Career	8 vs. Rhode Island (2/27/21)*

Free Throws Attempted

Season	6 vs. Colorado State (1/8/22)
Career	9 vs. Rhode Island (2/27/21)*

Steals

3 vs. San Jose State (2/25/22)
3 vs. New Mexico (1/31/22)
3 vs. San Jose State (2/25/22)
3 vs. New Mexico (1/31/22)
3 vs. Richmond (3/4/21)*

Blocked Shots

2 vs. Colorado State (1/8/22)
2 at UNLV (1/1/22)
2 vs. Long Beach State (11/30/21)
3 vs. Rhode Island (2/27/21)*

Minutes Played

22:26 vs. San Jose State (2/25/22) Season Career 34 vs. Rhode Island (2/27/21)*

* - at Duauesne



20 • CHAD BAKER-MAZARA (MUH-zar-uh)

GUARD • 6-7 • 190 • SOPHOMORE - TR SANTO DOMINGO, DOMINICAN REPUBLIC (SPIRE ACADEMY (OHIO)/DUQUESNE)

Quick	Hi
worten	

- One of 15 players nationally to average 15.6 points, 4.7 rebounds, 1.9 assists, 1.6 steals and • 1.4 blocks per 40 minutes played, 1-of-4 to return this season and the only underclassman in the group.
- His 41.7 percent from the bonus distance last year was the second highest for a freshman in • Duguesne history, led the team, and would have ranked No. 4 on SDSU's Division I freshman record book.
- One of two players in the nation last year to go at least 5-of-5 from distance, dish out at least five assists and nab at least three steals in a game. Baker-Mazara did it against Rhode Island (1/20/21).
- Is believed to be the first Aztecs basketball player to hail from the Dominican Republic. •
- A pure scorer who can score points in bunches

Season Highlights

•

- Made his Aztec debut vs. UC Riverside (11/9) where he equaled his career-best w/ 6 rebs.
- Against UT Arlington (11/20), picked up his first assist as an Aztec. •
- Recorded season-bests in points (7), 3-pointers (1), minutes (18) & blocks (2) vs. Long Beach State (11/30).
- Matched his season bests w/7 points & one 3-pointer at Michigan (12/4).
- Set season-highs in FGs (3) & assists (2) vs. UC San Diego (12/22).
- Notched a season-high with 11 points at UNLV (1/1) where he was 5-of-6 from the floor, including • going 1-of-1 from thet bonus distance.
- Set new season-best w/14 points vs. No. 20 Colorado State (1/8). •
- Matched a season-best with two steals vs. UNLV (1/24).
- Notched a season-best 15 points and sank multiple 3-pointers for the first time as an Aztec at Utah State (1/26).
- Totaled a season-best 20 points at Fresno State (2/19) on 6-of-7 shooting, including 4-of-5 from • distance and 4-of-4 from the line equaling his best percentage shooting effort)also: vs. Rhode Island - 1/20/21)

As a Freshman at Duquesne (2020-21 Season)

A-10 Rankings: 3rd in 3-point field goal percentage. 11th in blocked shots NCAA Rankings: 268 in blocked shots per game

Trending

- In 7 MW home games is shooting .452 (19-of-42) & averaging 7.9 points, 2.0 boards & 0.9 assists
- In his last four contests has averaged 10.8 points, 2.8 rebounds and 1.0 steals compared to 5.5 points. 1.7 boards and 0.7 steals in his first 21 aames as an Aztec.
- Through his first 14 MW games, he's averaging 8.3 points, 2.1 boards, 0.6 blocks and 1.1 steals, . while shooting 40-of-83 FG (.482).
- In 6 conference road games this year is shooting .512 (21-of-41) from the field and .563 (9-of-16) while averaging 8.7 points, 2.3 rebounds, 0.8 blocks & 0.8 steals.
- In 15 true career road games averages 8.4 points & 2.2 rebounds while shooting 44-of-99 (.444) • from the field, 22-of-48 (.458) from beyond the arc and 16-of-21 (.762) from the line.
- Has scored 144 of his 158 points this season in the last 19 games and 116 in the last 14 games.
- Has appeared in the scoring column in 34 of his 40 career games, including 20 of 25 games as an Aztec.
- In 22 career games in which he has made at least one 3-pointer his team is 16-6, including 9-3 as an Aztec, and in those games he is shooting .549 from the bonus distance (45-of-82)

RAKER-MAZARA CAREER STATISTICS

DAN	<u>.N-MA</u>	<u>LANA (AN</u>	LEN JIA	<u>11311C.</u>)												-	at Duques	ne
Year	G-GS	MinAvg.	FG-FGA	Pct.	3P-3PA	Pct.	FT-FTA	Pct.	OR	DR	Reb	Avg.	PF-D	AT	TO	BS	ST	Pts	Avg.
20-21*	15-13	366-24.4	46-105	.438	25-60	.417	26-32	.813	10	33	43	2.9	45-4	17	13	13	15	143	9.5
21-22	25-0	315-12.6	53-125	.424	20-51	.392	32-36	.889	6	41	47	1.9	34-0	16	17	13	19	158	6.3
ΤΟΤΔΙ	40-13	682-17.1	99-230	.430	45-111	.405	58-68	.853	16	74	90	2.3	79-4	31	30	26	34	301	7.5

	2021-2	22 (GAME	-BY-	GAN	NE STA	TIST	ICS				
Opponent	GS	MP	FG	3FG	FT	O-D-R	PF	TP	A	TO	s	B
UC RIVERSIDE		14	1-4	0-1	4-5	0-6-6	0	6	0	0	0	1
at Brigham Young		7	1-5	0-2	0-0	0-1-1	2	2	0	1	0	0
ARIZONA STATE		11	1-4	0-1	2-2	1-1-2	1	4	0	0	1	1
UT ARLINGTON		10	0-3	0-1	2-2	0-0-0	2	2	1	1	0	1
vs. Georgetown		6	0-1	0-0	0-0	0-1-1	0	0	0	0	0	0
vs. Southern California		6	0-1	0-1	0-0	0-0-0	1	0	0	0	0	0
LONG BEACH STATE		18	2-7	1-3	2-2	0-2-2	0	7	1	1	1	2
<u>at Michigan</u>		8	2-4	1-2	2-2	0-1-1	1	7	0	0	0	0
CAL STATE FULLERTON		13	2-5	1-2	0-0	0-3-3	1	5	2	1	0	0
vs. Saint Mary's		8	1-2	1-1	0-0	0-1-1	2	3	0	0	0	0
UC SAN DIEGO		10	3-6	0-1	0-0	0-0-0	0	6	2	0	2	0
SAN DIEGO CHRISTIAN	Canc	eled										_
<u>at UNLV</u>		18	5-6	1-1	0-0	0-5-5	2	11	0	3	1	2
COLORADO STATE		21	4-8	1-4	5-6	2-0-2	2	14	2	1	1	2
at New Mexico	Post	oned										
BOISE STATE		DNP										
UNLV		9	1-3	0-1	0-0	0-2-2	2	2	1	1	2	1
<u>at Utah State</u>		17	5-9	3-5	2-4	0-0-0	2	15	2	1	2	1
NEW MEXICO		11	3-6	2-3	0-0	0-2-2	2	8	0	2	3	0
at Colorado State		8	0-4	0-2	0-0	1-1-2	1	0	0	0	1	0
NEVADA		10	0-2	0-2	0-0	0-2-2	1	0	0	0	0	0
at San Jose State		13	3-6	0-1	2-2	0-2-2	3	8	0	0	0	2
AIR FORCE		15	2-5	2-3	3-3	0-0-0	1	9	0	1	0	0
UTAH STATE		14	3-6	0-2	0-0	0-2-2	1	6	2	0	1	0
at Fresno State		21	6-7	4-5	4-4	0-3-3	2	20	1	1	1	0
at Boise State		19	2-5	1-2	2-2	0-1-1	2	7	0	0	0	0
SAN JOSE STATE		22	6-12	2-5	2-2	1-3-4	3	16	1	1	3	0
at Wyoming		9	0-4	0-0	0-0	1-2-3	0	0	1	2	0	0
FRESNO STATE												
at Nevada												

MISCELLANEOUS STATS/SAN DIEGO STATE & DUQUESNE RECORD

2021-	22 Season		Career	
Category	Games	SDSU W/L	Games	SDSU & DU W/L
Double-Figure Scoring	5	4-1	10	8-2
15-Point Games	3	2-1	7	6-1
Led SDSU in Scoring	2	2-0	5	5-0
Led SDSU in Rebounding	0	0-0	0	0-0
Led SDSU in Assists	0	0-0	1	1-0
Multiple Three-Pointers	5	4-1	11	8-3
One Turnover or Less	20	15-5	32	20-12

.... D....

Consecutive Games	Current	Long
Consecutive Games Played	12	16
Without Fouling Out	27	27*
Scoring A Point	-	17
At Least One Three-Pointer	-	4
One Turnover or Less	-	11
* Donotos an astivo stroak		

2 vs. New Mexico (1/31/22)
2 vs. UNLV (1/24/22)
2 vs. New Mexico (1/31/22)
2 vs. UNLV (1/24/22)
2 vs. San Jose State (2/8/21)
2 vs. Texas Southern (11/5/19)

CDOOII	4.J
eason	1 vs. UNLV (1/24/22)
	1 vs. Colorado State (1/8/22)
areer	1 vs. UNLV (1/24/22)
	1 vs. Colorado State (1/8/22)
	1 vs. San Jose State (2/8/21)
	1 vs. UC Irvine (11/27/20)

Accist

Season	1 vs. New Mexico (1/31/22)
Career	1 vs. New Mexico (1/31/22)
	1 vs. Wyoming (1/30/21)
	1 at Air Force (1/22/21)
	1 vs. St. Katherine (12/2/20)
	1 vs. New Mexico (2/11/20)
	1 vs. Cal Poly (12/28/19)

Field Goals

Season	1 vs. New Mexico (1/31/22)
	1 vs. UNLV (1/24/22)
Career	1 vs. New Mexico (1/31/22)
	1 vs. UNLV (1/24/22)
	1 vs. San Jose State (2/8/21)
	1 vs. Wyoming (1/28/21)
	1 vs. Texas Southern (11/5/19)

Field Goals Attempted

Season	1 vs. New Mexico (1/31/22)
	1 vs. UNLV (1/24/22)
	1 vs. Long Beach State (11/30/21)
	1 vs. Georgetown (11/25/21)
Career	2 vs. San Diego Christian (12/18/19)
	2 vs. Texas Southern (11/5/19)

Three-Point Field Goals

Season Career

Three-Point FG Attempted

Season 1 vs. San Diego Christian (12/18/19) Career

Free Throws

Season Career 1 vs. Cal Poly (12/28/19)

Free Throws Attempted

Season

2 vs. Cal Poly (12/28/19) Career

Steals

Season	1 vs. UNLV (1/24/22)
Career	1 vs. UNLV (1/24/22)
	1 vs. San Jose State (2/8/21)
	1 vs. Wyoming (1/30/21)
	1 at Air Force (1/22/21)
	1 vs. Texas Southern (11/5/19)

Blocked Shots

Season Career

Minutes Played 3:13 vs. New Mexico (1/31/22) Season

4 vs. San Diego Christian (12/18/19) Career

RADNETT CAREER STATISTICS

DANI		ANLLN JIP																	
Year	G-GS	MinAvg.	FG-FGA	Pct.	3P-3PA	Pct.	FT-FTA	Pct.	OR	DR	Reb	Avg.	PF-D	AT	TO	BS	ST	Pts	Avg.
19-20	10-0	16-1.6	1-6	.167	0-1	.000	1-2	.500	0	0	0	0.0	5-0	2	2	0	1	3	0.3
20-21	8-0	17-2.1	2-3	.667	0-0	.000	0-0	.000	0	2	2	0.3	1-0	4	3	0	3	4	0.5
21-22	8-0	18-2.3	2-4	.500	0-0	.000	0-0	.000	1	1	2	0.3	0-0	1	1	0	1	4	0.5
TOTAL	26-0	51-2.0	5-13	.385	0-1	.000	1-2	.500	1	3	4	0.2	6-0	7	6	0	5	11	0.4



21 • JARED BARNETT

$GUARD \bullet 6-1 \bullet 145 \bullet JUNIOR - SQ$ PLAYA VISTA, CALIF. (WESTCHESTER HIGH)

2020-21 - Mountain West Scholar-Athlete, Academic All-Mountain West

Quick Hits

A non-scholarship player who has appeared in 26 games in two-plus seasons as an Aztec.

Season Highlights

- Made his season debut vs. Georgetown (11/25) and attempted his first shot of the campaign.
- Played a season-best 2:53 vs. Long Beach State (11/30). •
- Scored his first bucket of the season vs. UNLV (1/24).

As a Junior (2021-22 Season)

• Made his season debut vs. Georgetown (11/25) where he attempted his first shot of the campaign.

As A Sophomore (2020-21 Season)

- Made his season debut vs. UC Irvine (11/27) and grabbed his first collegiate rebound. •
- In a season-high 3:44 vs. St. Katherine (12/2) picked up his first assist and attempted his first • shot of the season.
- Scored vs. Wyoming (1/28) & vs. San Jose State (2/8). .

As A Freshman (2019-20 Season)

- Made his collegiate debut vs. Texas Southern (11/5).
- Bucket came vs. Texas Southern where he also picked up his steal.

High School

- A 2019 graduate of Westchester High School in Los Angeles, Calif.
- Earned second-team All-Western League honors as a senior after averaging 13.0 points, 6.0 assists and 3.0 rebounds per game.

	2021-22 G	AM	-BY-	GAN	NE STA	TIST	ICS				
Opponent	GS MP	FG	3FG	FT	O-D-R	PF	TP	A	TO	s	B
UC RIVERSIDE	DNP										
at Brigham Young	DNP										
ARIZONA STATE	DNP										_
UT ARLINGTON	DNP										
vs. Georgetown	1	0-1	0-0	0-0	0-0-0	0	0	0	0	0	0
vs. Southern California	DNP										
LONG BEACH STATE	3	0-1	0-0	0-0	0-0-0	0	0	0	0	0	0
at Michigan	DNP										_
CAL STATE FULLERTON	DNP										
vs. Saint Mary's	DNT										
UC SAN DIEGO	2	0-0	0-0	0-0	0-0-0	0	0	0	0	0	0
SAN DIEGO CHRISTIAN	Canceled										
at UNLV	2	0-0	0-0	0-0	0-0-0	0	0	0	1	0	0
COLORADO STATE	2	0-0	0-0	0-0	0-1-1	0	0	0	0	0	0
at New Mexico	Postponed										
BOISE STATE	DNP										
UNLV	2	1-1	0-0	0-0	1-0-1	0	2	0	0	1	0
at Utah State	DNP										_
NEW MEXICO	3	1-1	0-0	0-0	0-0-0	0	2	1	0	0	0
at Colorado State	DNP										
NEVADA	DNP										
at San Jose State	DNP										
AIR FORCE	DNP										_
UTAH STATE	DNP										
at Fresno State	DNP										
at Boise State	DNP										
SAN JOSE STATE	2	0-0	0-0	0-0	0-0-0	0	0	0	0	0	0
at Wyoming	DNP										_
FRESNO STATE											
at Nevada											

MISCELLANEOUS STATS/SAN DIEGO STATE RECORD

2020-2	21 Season		Career	
Category	Games	SDSU W/L	Games	SDSU W/L
Double-Figure Scoring	0	0-0	0	0-0
15-Point Games	0	0-0	0	0-0
Led SDSU in Scoring	0	0-0	0	0-0
Led SDSU in Rebounding	0	0-0	0	0-0
Led SDSU in Assists	0	0-0	0	0-0
Multiple Three-Pointers	0	0-0	0	0-0
One Turnover or Less	8	8-0	26	25-1

Consecutive Games	Current	Long
Consecutive Games Played	-	5
Without Fouling Out	26	26*
Scoring A Point	-	2*
At Least One Three-Pointer	-	
One Turnover or Less	26	26*

r units	
Season	9 vs. Air Force (2/12/22)
Career	25 at Pepperdine (1/25/20)*

Rebounds

Season	5 vs. Air Force (2/12/22)
	5 vs. UNLV (1/24/22)
Career	11 vs. Santa Clara (2/15/18)*

Assists

Season	1 at Utah State (1/26/22)
Career	2 vs. Pacific (1/16/20)*
	2 vs. Grambling (12/15/18)*

Field Goals

Season	4 vs. Georgetown (11/25/21)
Career	9 at Pepperdine (1/25/20)*
	9 vs. Maine (11/16/19)*

Field Goals Attempted

Season	7 vs. George	etown (11/25/21)
Career		erdine (1/25/20)*

Three-Point Field Goals

Season Career 1 at San Francisco (2/27/20)* 1 at Pepperdine (1/25/20)* 1 vs. Pepperdine (2/1/18)*

Three-Point FG Attempted

THEE	I VIIII I V AITCINFICU
Season	1 at Wyoming (2/28/22)
	1 vs. UC Riverside (11/9/21)
Career	1 at Wyoming (2/28/22)
	1 vs. UC Riverside (11/9/21)
	1 vs. Santa Clara (3/5/20)*
	1 at San Francisco (2/27/20)*
	1 at Pepperdine (1/25/20)*
	1 vs. Pepperdine (2/1/18)*
	1 at San Diego (1/18/18)*
	1 vs. Oklahoma (11/24/17)*
	1 vs. Walla Walla (11/14/17)*

Free Throws

Season	3 vs. Air Force (2/12/22)
	3 vs. New Mexico (1/31/22)
Career	6 at Pepperdine (1/25/20)*
	6 at San Diego (2/21/19)*

Free Throws Attempted

Season	4 vs. Air Force (2/12/22)
	4 vs. New Mexico (1/31/22)
Career	12 vs. Florida A&M (12/16/19)*

Steals

Season	1 vs. Utah State (2/15/22)
	1 at Utah State (1/26/22)
Career	4 vs. Ball State (12/25/19)*

Blocked Shots

1 10x; last at Wyoming (2/28/22)
4 at Saint Mary's (1/30/20)*
4 at Santa Clara (1/6/18)*

Minutes Played

15:03 vs. New Mexico (1/31/22) Career 38 at Santa Clara (1/6/18)*

* - at Portland

Opted out of the 2020-21 season.

the offensive glass) in 11 mins.

steals and equaled a season-best in blocks. Played a season-high 15:03 vs. New Mexico (1/31).

As A Senior at Portland (2020-21 Season)

As A Junior at Portland (2019-20 Season)

A starter in all 31 games in which he appeared.

As A Sophomore at Portland (2018-19 Season)

As A Freshman at Portland (2017-18 Season)

Made his collegiate debut vs. Portland State (11/11).

which he has competed.

Season Highlights

Did not compete.

San Francisco (1/4).

WCC Rankings: No. 13 in blocks

WCC Rankings: No. T-11 in blocks

FTA, FTM & FGM.

•

•

•

•

Trending

A transfer who is immediately available and has one year of eligibility remaining.

Made his Aztec debut vs. UC Riverside (11/9) with a block, two boards and one point. Versus Georgetown (11/25), had his best outing as an Aztec with 8 pts (4-of-7 FG) & 3 rebs (2 on

Played a season-high 11:21 vs. UNLV (1/24) where he also grabbed a season-best 5 boards.

Set a season-high playing 11:23 at Utah State (1/26) where he also established season-highs in

Shot .500+ in 23 games, including a streak of 15 games from: at San Jose State (11/10)-to-vs.

Led the team in offensive boards and ranked No. 2 in FG%, blocks, rebounds, defensive boards,

Grabbed a season-high four rebounds vs. Long Beach State (11/30).

WCC Rankinas: No. 7 in offensive rebounds. No. 8 in blocks. No. 17 in rebounds

Led the team with a .544 FG% and ranked No. 2 in offensive rebounds & blocks. Ranked in the top-5 on the squad in steals, rebounds, points, FGA, FGM, FTM.

Equaled his season-best with four rebounds at UNLV (1/1).

Has appeared in the scoring column in 100-of-111 career games & 67 of the last 73 games in

Speaks five languages: Bambara (native language of Mali), English, French, Spanish and Japanese.

Quick Hits

22 • TAHIROU DIABATE

FORWARD \bullet 6-9 \bullet 225 \bullet SENIOR - TR

(tuh-HERO DEE-uh-BOT-aye)

BAMAKO, MALI (TEIKYO NAGAOKA HIGH (NIIGATA, JAPAN)/PORTLAND)

2021-22 GAME-BY-GAME STATISTICS

				-							
Opponent	GS MP	FG	3FG	FT	O-D-R	PF	TP	A	TO	S	B
UC RIVERSIDE	10	0-1	0-1	1-2	0-2-2	1	1	0	0	0	1
at Brigham Young	10	0-1	0-0	1-2	0-3-3	1	1	0	0	0	0
ARIZONA STATE	4	0-2	0-0	0-0	0-0-0	1	0	0	0	0	0
UT ARLINGTON	DNP										
vs. Georgetown	11	4-7	0-0	0-0	2-1-3	2	8	0	1	0	0
vs. Southern California	3	0-0	0-0	0-0	0-1-1	1	0	0	1	0	0
LONG BEACH STATE	10	1-4	0-0	1-2	2-2-4	1	3	0	0	0	1
at Michigan	INJ										_
CAL STATE FULLERTON	INJ										
vs. Saint Mary's	DNP										
UC SAN DIEGO	5	1-1	0-0	0-0	1-0-1	0	2	0	0	0	1
SAN DIEGO CHRISTIAN	Canceled										
at UNLV	5	0-4	0-0	0-0	2-2-4	0	0	0	0	0	0
COLORADO STATE	8	0-0	0-0	0-0	0-2-2	4	0	0	0	0	1
at New Mexico	Postponed										
BOISE STATE	5	1-1	0-0	0-0	0-1-1	0	2	0	0	0	1
UNLV	11	1-1	0-0	0-0	1-4-5	4	2	0	0	0	1
<u>at Utah State</u>	11	1-2	0-0	0-0	0-2-2	2	2	1	1	1	0
NEW MEXICO	15	1-3	0-0	3-4	0-3-3	4	5	0	0	0	1
at Colorado State	9	2-6	0-0	0-0	3-1-4	3	4	0	1	0	0
NEVADA	6	1-3	0-0	0-0	1-0-1	2	2	0	1	0	1
at San Jose State	DNT										
AIR FORCE	9	3-3	0-0	3-4	1-4-5	2	9	0	1	0	1
UTAH STATE	6	0-2	0-0	0-0	0-1-1	1	0	0	0	1	0
at Fresno State	8	0-1	0-0	0-0	0-0-0	2	0	0	0	0	0
at Boise State	4	0-0	0-0	0-0	0-1-1	1	0	0	0	0	0
SAN JOSE STATE	DNP										
at Wyoming	9	1-2	0-1	0-2	0-1-1	1	2	0	0	0	1
FRESNO STATE											
at Nevada											

MISCELLANEOUS STATS/PORTLAND & SAN DIEGO STATE RECORD

2021-	22 Season		Career	
Category	Games	SDSU W/L	Games	SDSU & UP W/L
Double-Figure Scoring	0	0-0	26	7-19
15-Point Games	0	0-0	7	2-5
Led SDSU in Scoring	0	0-0	8	1-7
Led SDSU in Rebounding	0	0-0	20	4-16
Led SDSU in Assists	0	0-1	1	0-1
One Turneyer or Loss	20	14.4	40	20.27

Consecutive Games	Current	Long		
Consecutive Games Played	1	74		
Without Fouling Out	20	28		
Scoring A Point	1	35		
One Turnover or Less	20	20*		
* Donotos an astivo stroak				

Portland, shoots 48.8 percent (20-of-41 FG) and averages 2.9 points and 2.6 rebounds. One of four active 6-9 or taller players who began their collegiate career in 2017-18 to have a career field goal percentage of at least .539, 3-point percentage of at least .333 and a minimum of 428 rebounds.

Per 40 minutes played this season is averaging 11.0 points, 11.2 rebounds and 2.5 blocks. In 17 career games against Mountain West opposition, four of which came while he was at

Reached double-figure scoring eight times, including a season-high 19 points vs. Pepperdine (2/1).

- In 59 home games in his career averages 6.2 points, 3.7 rebounds and 0.58 blocks.
- In 41 career true road games, is shooting .513 (115-of-224) and averages 6.9 points & 4.0 rebounds.
- In games in which he has at least one block, averages 7.1 points, 4.4 boards, and 1 .5 swats.
- Did not play from Dec. 4 (at Michigan) to Dec. 17 (vs. Saint Mary's), a span of three games. It's the first time in his collegiate career that he had missed consecutive games.

DIAB	ATE CA	REER STAT	FISTICS															* - at Po	rtland
Year	G-GS	MinAvg.	FG-FGA	Pct.	3P-3PA	Pct.	FT-FTA	Pct.	OR	DR	Reb	Avg.	PF-D	AT	TO	BS	ST	Pts	Avg.
17-18*	30-22	593-19.8	80-142	.563	1-4	.250	30-57	.526	43	82	125	4.2	73-2	4	34	24	19	191	6.4
18-19*	32-17	443-13.8	74-136	.544	0-0	.000	33-65	.508	32	70	102	3.2	85-2	4	45	24	17	181	5.7
19-20*	31-31	635-20.5	118-214	.551	2-3	.667	61-107	.570	55	102	157	5.1	93-5	13	62	25	19	299	9.6
21-22	20-0	158-7.9	17-44	.386	0-2	.000	9-16	.563	13	31	44	2.2	33-0	1	6	10	2	43	2.2
TOTAL	113-70	1.828-16.2	289-536	.539	3-9	.333	133-245	.543	143	285	428	3.8	284-9	22	147	83	57	714	6.3

SON/CARFFR HIGHS

U.	ш	

ruiiis	
Season	9 vs. UT Arlington (11/20/21)
Career	12 vs. San Jose State (2/8/21)
Rebound	ls
Season	8 at San Jose State (2/9/22)
Career	8 at San Jose State (2/9/22)
	8 vs. Catholic University (12/12/

Assists

Season	2 vs. Utah State (2/15/22)
	2 at San Jose State (2/9/22)
Career	3 vs. UC Irvine (11/27/20)

Field Goals

3 at Boise State (2/22/22)
3 at Fresno State (2/19/22)
3 at San Jose State (2-9-22)
3 vs. Nevada (2/6/22)
5 vs. Pepperdine (12/6/20)

Field Goals Attempted

Season	5 vs. Cal State Fullerton (12/8/21)
Career	7 at Utah State (1/16/21)

Three-Point Field Goals

Season	1 at Boise State (2/22/22)
	1 at Fresno State (2/19/22)
	1 vs. New Mexico (1/31/22)
	1 vs. UNLV (1/24/22)
	1 vs. Saint Mary's (12/17/21)
	1 vs. Cal State Fullerton (12/8/21)
	1 vs. Arizona State (11/18/21)
	1 vs. UC Riverside (11/9/21)
Career	1-19x; last: at Boise State (2/22/22)

Three-Point FG Attempted

- 3 vs. Cal State Fullerton (12/8/21) Season 3 vs. Georgetown (11/25/21)
 - 3 vs. UC Riverside (11/9/21)
- 3 vs. Cal State Fullerton (12/8/21) Career 3 vs. Georgetown (11/25/21) 3 vs. UC Riverside (11/9/21)
 - 3 vs. Boise State (2/25/21) 3 at Utah State (1/14/21) 3 vs. UC Irvine (11/27/20)

Free Throws

5 vs. UT Arlington (11/20/21) Season 8 vs. San Jose State (2/8/21) Career

Free Throws Attempted

6 vs. UT Arlington (11/20/21) Season 10 vs. San Jose State (2/8/21) Career

Steals

1 at Wyoming (2/28/22) Season 1 vs. San Jose State (2/25/22) 1 vs. Utah State (2/15/22) 1 at San Jose State (2/9/22) 1 vs. Boise State (1/22/22) 1 vs. Saint Mary's (12/17/21) 1 vs. Cal State Fullerton (12/8/21) Career 3 vs. Pepperdine (12/6/20)

Blocked Shots

Season	3 vs. UC Riverside (11/9/21)
Career	3 vs. UC Riverside (11/9/21)

Minutes Played

29:20 vs. Cal State Fullerton (12/8/21) Season Career 29:20 vs. Cal State Fullerton (12/8/21) *-at Maryland

23 • JOSHUA TOMAIĆ FORWARD • 6-9 • 230 • SENIOR - 1L

LANZAROTE, CANARY ISLANDS, SPAIN (CANARIAS ACADEMY/MARYLAND)

2020-21 - Mountain West Scholar-Athlete, Academic All-Mountain West, Aztec Scholar-Athlete

Quick Hits

17)

- Is reported to be the first Canarian to compete for an NCAA collegiate basketball program. •
- Speaks Spanish, English, German and Croatian. Has a 7-1 wing span and can play with his back to the basket, step out and hit from long range
- as well as run the floor. In his first 28 games at SDSU had 128 pts. versus 83 total points in 62 appearances in his three seasons at Maryland and, through his first 24 games as an Aztec had more than doubled his highest single-season point total (57 pts as a freshman in 26 games).

Season Highlights

- Set a career-high with three blocks in the season opener vs. UC Riverside (11/9).
- Was 5-of-6 from the line, scored 9 points and grabbed 4 boards, all season-bests vs. UT Arlington (11/20).
- Logged a career-high 29:20 vs. Cal State Fullerton (12/8).
- Scored seven points in nine minutes vs. UNLV (1/24) where he was 2-of-4 from the floor, had a 3-pointer and was 2-of-2 from the charity stripe.
- Against New Mexico (1/31), had his third game of the year with multiple blocks 2 vs. the Lobos. Had arguably his best game of the year vs. Nevada (2/6) with 8 points, 5 boards and a block and shots .750 (3-of-4) FG.
- At San Jose State (2/9) equaled his career-high with 8 rebounds.
- Was 3-of-3 at Fresno State (2/19), his best percentage shooting game of the season.

As a Senior (2020-21 Season)

- Made Aztec debut vs. No. 22/21 UCLA (11/25) & in 15 minutes arabbed 3 rebs. had one assist and one steal along with 9 pts.
- Set a career-best with 12 points vs. San Jose State (2/8), including going 8-of-10 from the line and equaled his season-high with 7 rebounds.
- .505 FG percentage ranked No. 2 on the team among those with at least double-digit FG attempts.

As a Junior at Maryland (2019-20 Season)

- Appeared in 16 games, all off the bench. .
- Shot .727 (8-of-11) from the floor.
- Scored eight of his 18 points on the season (44.4 percent) in the final three games of the year. • Played a key role in helping Maryland win a share of the 2020 Big Ten RS championship.

As A Sophomore at Maryland (2018-19 Season)

- Appeared in 21 games with one starting assignment, vs. Radford.
- Grabbed a season-high five boards vs. North Carolina A&T, which included a season-best two on the offensive glass.

As A Redshirt Freshman at Maryland (2017-18 Season)

- Appeared in 26 games with one start coming at Indiana.
- Totaled four games with five or more rebounds, including a career-best eight vs. Catholic University.
 - In three games, vs. Catholic University, Iowa and Wisconsin, ripped down a season and career-high three offensive rebounds.

As A Freshman at Maryland (2016-17 Season)

Represented Spain in the 2017 FIBA Americas U19 Championships in Cairo, Egypt.

Utilized his redshirt season.

- Trending
- In his last 8 games is averaging 4.8 points on 16-of-20 FG (.800), 2-of-2 from distance and 4-of-5 FT (.800), with 2.6 rebounds and 0.5 blocks. •
 - This season, per 40 minutes, averages 10.0 points, 6.1 rebounds, 1.5 blocks and 1.4 assists.
- ٠ When he has multiple blocks in his career, the team is undefeated, and shoots .563 from the field, averages 2.1 blocks and is 8-0.
- In games in which he has grabbed a minimum of 4 rebounds, his team is 19-4 & he is averaging 6.2 points on 50-of-77 shooting (.649) in those contests & 5.1 boards.

TOMALC CAREER CTATICTICS

IOM	AIC CA	<u>RFFK ZIV</u>	ISTICS															* - at l	Maryland
Year	G-GS	MinAvg.	FG-FGA	Pct.	3P-3PA	Pct.	FT-FTA	Pct.	OR	DR	Reb	Avg.	PF-D	AT	TO	BS	ST	Pts	Avg.
17-18*	26-1	230-8.8	20-31	.645	7-15	.467	10-17	.588	17	30	47	1.8	21-0	8	10	6	0	57	2.2
18-19*	20-1	71-3.6	4-9	.444	0-1	.000	0-1	.000	5	11	16	0.8	10-0	0	5	3	0	8	0.4
19-20*	16-0	71-4.4	8-11	.727	0-2	.000	2-4	.500	4	4	8	0.5	12-0	0	0	1	0	18	1.1
20-21	28-1	443-15.8	49-97	.505	5-23	.217	25-36	.694	40	53	93	3.3	74-1	17	22	12	17	128	4.6
<u>21-22</u>	25-0	311-12.4	28-56	.500	8-22	.364	14-20	.700	19	29	48	1.9	34-0	11	22	12	6	78	3.1
TOTAL	115-3	1,128-9.9	109-204	.534	20-63	.317	51-78	.654	85	127	212	1.8	151-1	36	59	34	23	289	2.5

	2021-22 0	GAM	E-BY-	GAN	NE STA	TIST	ICS				
Opponent	GS MP	FG	3FG	FT	O-D-R	PF	TP	A	TO	s	B
UC RIVERSIDE	18	1-3	1-3	1-2	0-1-1	1	4	1	1	0	3
at Brigham Young	15	0-1	0-1	0-0	0-3-3	0	0	0	0	0	0
ARIZONA STATE	11	1-2	1-1	0-0	1-0-1	1	3	0	1	0	0
UT ARLINGTON	22	2-2	0-0	5-6	3-1-4	2	9	0	3	0	0
vs. Georgetown	10	0-3	0-3	0-0	0-1-1	0	0	0	0	0	1
vs. Southern California	8	0-3	0-1	0-0	0-0-0	1	0	1	0	0	0
LONG BEACH STATE	17	0-1	0-1	0-0	1-0-1	2	0	0	0	0	2
at Michigan	16	1-2	0-0	0-1	1-1-2	1	2	1	1	0	1
CAL STATE FULLERTON	29	2-5	1-3	0-2	2-2-4	1	5	1	1	1	0
vs. Saint Mary's	8	1-1	1-1	0-0	0-0-0	3	3	0	1	1	0
UC SAN DIEGO	12	1.1	0-0	0-0	1-2-3	0	2	1	0	0	0
SAN DIEGO CHRISTIAN	Canceled										
at UNLV	8	0-0	0-0	0-0	0-0-0	2	0	0	0	0	0
COLORADO STATE	INJ										
at New Mexico	Postponed										
BOISE STATE	6	0-2	0-1	0-0	1-0-1	1	0	0	0	1	0
UNLV	9	2-4	1-2	2-2	1-2-3	0	7	1	1	0	0
at Utah State	6	0-0	0-0	0-0	0-0-0	1	0	0	2	0	0
NEW MEXICO	14	1-3	1-2	2-2	0-2-2	2	5	1	0	0	2
at Colorado State	7	0-3	0-1	0-0	0-1-1	0	0	0	1	0	0
NEVADA	21	3-4	0-0	2-3	2-3-5	0	8	0	0	0	1
at San Jose State	17	3-4	0-0	2-2	2-6-8	4	8	2	1	0	1
AIR FORCE	9	2-3	0-0	0-0	0-2-2	1	4	0	2	0	0
UTAH STATE	5	1-1	0-0	0-0	1-0-1	1	2	2	1	1	1
at Fresno State	12	3-3	1-1	0-0	1-1-2	2	7	0	2	0	0
at Boise State	13	3-3	1-1	0-0	2-0-2	3	7	0	3	0	0
SAN JOSE STATE	14	1-2	0-0	0-0	0-1-1	2	2	0	1	1	0
at Wyoming	5	0-0	0-0	0-0	0-0-0	3	0	0	0	1	0
FRESNO STATE			_	_			_		_		_
at Nevada											

MISCELLANEOUS STATS/MARYLAND & SAN DIEGO STATE RECORD

2021-	22 Season		Career	
Category	Games	SDSU W/L	Games	UM & SDSU W/L
Double-Figure Scoring	0	0-0	3	2-1
15+ Point Games	0	0-0	0	0-0
Led SDSU in Scoring	0	0-0	0	0-0
Led SDSU in Rebounding	1	1-0	4	4-0
Led SDSU in Assists	0	0-0	1	1-0
<u>10+ Rebound Games</u>	0	0-0	0	0-0

Consecutive Games	Current	Long
Consecutive Games Played	13	43
Without Fouling Out	39	75
Scoring A Point	-	14
Double Figure Scoring	-	1
With At Least One Assist	-	4
Consecutive Starts	-	1
* 0		

Denotes an active stread

(toe-MY-itch)

Points
Season
Carpor

Rebound

Keboun	as
Season	1 vs. San Jose State (2/25/22)
	1 vs. UNLV (1/24/22)
	1 vs. UC San Diego (12/22/21)
	1 vs. Long Beach State (11/30/21
Career	1 vs. San Jose State (2/25/22)
	1 vs. UNLV (1/24/22)
	1 vs. UC San Diego (12/22/21)
	1 vs. Long Beach State (11/30/21

<u>Assists</u>

NJJIJIJ	
Season	1 vs. San Jose State (2/25/22)
Career	1 vs. San Jose State (2/25/22)
	1 vs. San Jose State (2/8/21)

Field Goals Season

Career

Field Goals Attempted

Season Career 1 vs. Wyoming (1/28/21)

Three-Point Field Goals Season Career

Three-Point FG Attempted Season Career

Free Throws

Season Career

Free Throws Attempted

Career

Steals

 Season
 1 vs. San Jose State (2/25/22)

 Career
 1 vs. San Jose State (2/25/22)

Blocked Shots

Season Career

44° 1 DI

 Minutes
 Played

 Season
 2:26 vs. UNLV (1/24/22)

 Career
 2:26 vs. UNLV (1/24/22)

24 • TYLER BROUGHTON

GUARD • 6-4 • 190 • SOPHOMORE - SQ LADERA RANCH, CALIF. (TESORO HIGH)

2020-21 - Mountain West Scholar-Athlete, Academic All-Mountain West

Quick Hits

- A non-scholarship player who is in his second season and has nine appearances as an Aztec.
- Twin brother Triston is a member of the San Diego State men's basketball team.
- A member of the 2019-20 practice squad, helping the team to a 30-2 record, its 12th MW crown and as high as a No. 4 ranking before ending the season at No. 6.

Season Highlights

Made his season debut vs. Long Beach State (11/30) and grabbed the first rebound of his career in a career-best 1:51 of action.
Grabbed an offensive rebound vs. UC San Diego (12/22), his second of the season and his career.

<u>As A Freshman (2020-21 Season)</u>

- Made his career debut vs. St. Katherine (12/2).
- Had an assist vs. San Jose State (2/8)

<u>High School</u>

- As a high school senior (2018-19) led the team to the Sea View League (SVL) title averaging 12.0 points and 5.0 assists (according to MaxPreps.com) and named the SVL's Most Valuable Player.
- Competed in CIF Southern Section playoffs in each of his two varsity seasons (2017-18 & 2018-19).
 Compand in the North South Orange County All Care backaster and a 2010
- Competed in the North-South Orange County All-Star basketball game in 2019.

<u>Trending</u>

• Has at least one rebound in four of his five appearances this season.

	2021-22 G	AM	E-BY-	GAN	NE STA	TIST	ICS				
Opponent	GS MP	FG	3FG	FT	O-D-R	PF	TP	A	TO	s	B
UC RIVERSIDE	DNP										
at Brigham Young	DNT										
ARIZONA STATE	DNP										
UT ARLINGTON	DNP										
vs. Georgetown	DNT										
vs. Southern California	DNT										
LONG BEACH STATE	2	0-0	0-0	0-0	1-0-1	0	0	0	1	0	0
at Michigan	DNT										
CAL STATE FULLERTON	DNP										
<u>vs. Saint Mary's</u>	DNT										
UC SAN DIEGO	1	0-0	0-0	0-0	1-0-1	0	0	0	0	0	0
SAN DIEGO CHRISTIAN	Canceled										
<u>at UNLV</u>	DNT										
COLORADO STATE	INJ										
at New Mexico	Postponed										
BOISE STATE	DNP										
UNLV	2	0-0	0-0	0-0	0-1-1	0	0	0	0	0	0
at Utah State	DNT										_
NEW MEXICO	1	0-0	0-0	0-0	0-0-0	0	0	0	0	0	0
at Colorado State	DNT										
NEVADA	DNP										
at San Jose State	DNT										
AIR FORCE	DNP										_
UTAH STATE	DNP										
at Fresno State	DNT										_
at Boise State	DNT									_	
SAN JOSE STATE	2	0-0	0-0	0-0	1-0-1	0	0	1	0	1	0
at Wyoming	DNT										
FRESNO STATE											
at Nevada											_

MISCELLANEOUS STATS/SAN DIEGO STATE RECORD

2021-	22 Season		Career	
Category	Games	SDSU W/L	Games	SDSU W/L
Double-Figure Scoring	0	0-0	0	0-0
15-Point Games	0	0-0	0	0-0
Led SDSU in Scoring	0	0-0	0	0-0
Led SDSU in Rebounding	0	0-0	0	0-0
Led SDSU in Assists	0	0-0	0	0-0
Multiple Three-Pointers	0	0-0	0	0-0
One Turnover or Less	5	5-0	9	9-0

Consecutive Games	Current	Long
Consecutive Games Played	-	3
Without Fouling Out	9	9*
Scoring A Point	-	
At Least One Three-Pointer	-	
One Turnover or Less	9	9*
* - Denotes an active streak		

TYLER	BROUG	HTON	CAREER	STATIST	ICS
				-	

	V DIVO			JIAI13															
Year	G-GS	MinAvg.	FG-FGA	Pct.	3P-3PA	Pct.	FT-FTA	Pct.	OR	DR	Reb	Avg.	PF-D	AT	TO	BS	ST	Pts	Avg.
20-21	4-0	3-0.8	0-1	.000	0-0	.000	0-0	.000	0	0	0	0.0	0-0	1	0	0	0	0	0.0
21-22	5-0	8-1.6	0-0	.000	0-0	.000	0-0	.000	3	1	4	0.8	0-0	1	1	0	1	0	0.0
TOTAL	9-0	11-1.2	0-1	.000	0-0	.000	0-0	.000	3	1	4	0.4	0-0	2	1	0	1	0	0.0

2021-22 GAME-BY-GAME STATISTICS

Points Season

Rebounds Season

Assists

Season **Field Goals**

Season

Field Goals Attempted Season

Three-Point Field Goals Season

Three-Point FG Attempted Season

Free Throws Season

Free Throws Attempted Season

Steals Season

Blocked Shots Season

Minutes Played Season

25 • MAX WILSON

GUARD • 6-5 • 190 • FRESHMAN- HS **RESTON, VA. (OAKTON HIGH)**

Quick Hits

• A non-scholarship player who is in his first season as an Aztec.

High School

- A 2020 graduate of Oakton High School in Vienna, Va.
- As a senior at Oakton was an honorable mention All-Northern Virginia (NOVA), second-team All-6D North Region, second-team All-Sun Gazette performer and earned Glory Days Grill Tournament of Champions Most Valuable Player distinction.

Selected to compete in the NOVA Challenge all-star game. ٠ •

Competed for Virginia Elite.

In 2020-21, attended Deerfield (Mass.) Academy. •

2021-22 GAME-BY-GAME STATISTICS

Opponent	GS MP	FG	3FG	FT	O-D-R	PF	TP	A	TO	s	B
UČ RIVERSIDE	DNP										
at Brigham Young	DNT										
ARIZONA STATE	DNP										
UT ARLINGTON	DNP										
vs. Georgetown	DNT										
vs. Southern California	DNT										
LONG BEACH STATE	DNP										
at Michigan	DNT										
CAL STATE FULLERTON	DNP										
vs. Saint Mary's	DNT										
UC SAN DIEGO	DNP										
SAN DIEGO CHRISTIAN	Canceled										
at UNLV	DNT										
COLORADO STATE	DND										_
at New Mexico	Postponed										
BOISE STATE	DNP										_
UNLV	DNP										
at Utah State	DNT										
NEW MEXICO	DNP										
at Colorado State	DNT										
NEVADA	DND										
at San Jose State	DND										
AIR FORCE	DNT										
UTAH STATE	DNP										
at Fresno State	DNT										_
at Boise State	DNT										_
SAN JOSE STATE	DND										_
at Wyoming	DNT										
FRESNO STATE											_
at Nevada											

MISCELLANEOUS STATS/SAN DIEGO STATE RECORD

2021-	22 Season		Career	
Category	Games	SDSU W/L	Games	SDSU W/L
Double-Figure Scoring	0	0-0	0	0-0
15-Point Games	0	0-0	0	0-0
Led SDSU in Scoring	0	0-0	0	0-0
Led SDSU in Rebounding	0	0-0	0	0-0
Led SDSU in Assists	0	0-0	0	0-0
Multiple Three-Pointers	0	0-0	0	0-0
One Turnover or Less	0	0-0	4	4-0

Consecutive Games	Current	Long
Consecutive Games Played	-	
Without Fouling Out	-	
Scoring A Point	-	
At Least One Three-Pointer	-	-
One Turnover or Less	-	
* - Denotes an active streak		

WILS	ON CA	REER STA	TISTICS																
Year	G-GS	MinAvg.	FG-FGA	Pct.	3P-3PA	Pct.	FT-FTA	Pct.	OR	DR	Reb	Avg.	PF-D	AT	TO	BS	ST	Pts	Avg.
21-22	0-0	0-0.0	0-0	.000	0-0	.000	0-0	.000	0	0	0	0.0	0-0	0	0	0	0	0	0.0

I UIII J	
Season	19 vs. UC San Diego (12/22/21)
Career	19 vs. UC San Diego (12/22/21)

Rehounds

Season	13 vs. San Jose State (2/25/22)
	13 vs. Saint Mary's (12/17/21)
Career	15 at Arizona State (12/10/20)

Acciet

W221212	
Season	2 vs. Air Force (2/12/22)
	2 at Colorado State (2/4/22)
	2 vs. Cal State Fullerton (12/8/21)
	2 vs. Long Beach State (11/30/21)
	2 vs. UC Riverside (11/9/21)
Career	4 vs. San José State (3/2/19)

Field Goals

Season	9 vs. UC San Diego (12/22/21)
Career	9 vs. UC San Diego (12/22/21)

Field Goals Attempted

14 at UNLV (1/1/22) Season Career 14 at UNLV (1/1/22)

Three-Point Field Goals

1 vs. Arizona State (11/18/21) Season 1 vs. Arizona State (11/18/21) Career

Throo-Daint EG Attompted

Season	1 at Fresno State (2/19/22)
	1 at Michigan (12/4/21)
	1 vs. Long Beach State (11/30/21)
	1 vs. Arizona State (11/18/21)
Career	2 at Arizona State (12/10/20)

Free Three

Season	6 at Wyoming (2/28/22)
	6 at Brigham Young (11/12/21)
Career	8 vs. Nevada (1/7/21)

Free Throws Attempted

Season	12 at Brigham Young (11/12/21)
Career	10 vs. Nevada (1/7/21)

Steals

Season	5 vs. New Mexico (1/31/22)
Career	5 vs. New Mexico (1/31/22)

Blocked Shot

Season	4 vs. New Mexico (1/31/22)
	4 at UNLV (1/1/22)
	4 vs. Georgetown (11/25/21)
Career	6 vs. Saint Mary's (12/22/20)

Minutes Played

34:12 vs. Utah State (2/15/22) Season 34.12 vs. Utah State (2/15/22) Career

IN THE SDSU RECORD BOOK

Blocked Shots No. 3 - 155

FRESHMAN

- **Blocked Shots**
- No. 4 39
- Rebounds
- No. 8 187

MENSAH CAREER STATISTICS																			
Year	G-GS	MinAvg.	FG-FGA	Pct.	3P-3PA	Pct.	FT-FTA	Pct.	OR	DR	Reb	Avg.	PF-D	AT	TO	BS	ST	Pts	Avg.
18-19	34-20	642-18.9	72-133	.541	0-0	.000	46-65	.708	80	107	187	5.5	94-4	20	22	39	9	190	5.6
19-20	13-13	263-20.2	37-60	.617	0-0	.000	16-25	.640	27	62	89	6.8	30-0	4	14	22	10	90	6.9
20-21	28-27	600-21.4	88-152	.579	0-3	.000	51-85	.600	56	114	170	6.1	75-2	16	32	39	16	227	8.1
21-22	26-26	657-25.3	79-162	.488	1-4	.250	37-68	.544	59	128	187	7.2	66-1	16	36	55	25	196	7.5
TOTAL	101-86	2,163-21.4	276-507	.544	1-7	.143	150-243	.617	222	411	633	6.3	265-7	56	104	155	60	703	7.0



NATHAN MENSAH (MENSE-ah)

FORWARD • 6-10 • 230 • SENIOR - 3L LABADI, ACCRA, GHANA (FINDLEY PREP (NEV.))

2020-21 - Honorable Mention All-Mountain West, Mountain West All-Defensive Team, Dr. Jim Malik Academic Achievement Award, Aztec Scholar-Athlete

Opponent

UC RIVERSIDE

at Brigham Young

at Fresno State

at Boise State

2019-20 - Aztec Scholar-Athlete; 2018-19 - Aztec Scholar-Athlete

Rankings (through the games of Feb. 25)

NCAA - No. 37 - Blocks per Game (2.12), No. 44 - Blocks (55), No. 143- Rebounds per Game (7.2), No. 180 - Offensive Rebounds per Game (2.3), No. 196 - Rebounds (187), No. 198 -Defensive Rebounds per Game (4.9)

Quick Hits

- With 11 rebounds vs. Long Beach State (11/30) became the seventh player in the Dutcher/Fisher era (since the start of the 1999-00 season) to score 500 points, grab 500 rebounds and block 100 shots as an Aztec.
- Enters the San jose State game No. 3 on the program's career blocks list with 155 and is No. 39 among active Division I shot blockers.
- Against Long Beach State grabbed 11 rebounds without scoring a point. He is the only Aztec, since the start of the 1996-97 season, to grab double-digit rebounds in a game but not appear in the scoring column.
- At UNLV (1/1), defensively, according to Synergy Sports, did not allow a point, with his defensive assignment going O-for-6 from the field in 28:43 of action.

Season Highlights

.

- Led the team, and equaled his career-high with 18 points at Brigham Young (11/12).
- Was a rebound shy of a double double (10 pts, 9 rebs) vs. Arizona State (11/18).
- SAN JOSE STATE In two games in the Paycom Wooden Legacy averaged 6.0 pts, 6.5 rebounds, 3.5 blocks & 1.0 at Wyoming FRESNO STATE steals in 25 mins per game and shot .455 from the floor.
- Had seven blocks in two games (50 minutes played) in the Paycom Wooden Legacy, an average of at Nevada 5.6 blocks per 40 minutes played.
- Snatched a then season-best 11 rebounds vs. Lona Beach State (11/30).
- Pulled down a season-high 13 boards vs. Saint Mary's (12/17).
- Set a career-best with 19 points vs. UC San Diego (12/22) where he sank a single-game high 9 FGs. MISCELLANEOUS STATS/SAN DIEGO STATE RECORD
- Scored 10 points & grabbed 9 boards vs. Boise State (1/22).
- Established a career-best with 5 steals vs. New Mexico (1/31) and added four blocks.
- Had back-to-back double digit rebounding games (at Boise State 2/22 & vs. San Jose State 2/25).

As A Junior (2020-21 Season)

MW Rankings: 3rd in blocks, 9th in offensive rebounds, 9th in rebounds, 14th in defensive rebounds NCAA Rankings: 64th in blocks, 97th in blocks per game, 170th in rebounds, 251st in offensive rebounds per game, 314th in rebounds per game, 333rd in double doubles

Was one of three players in Div. I to record at least 18 points, 13 rebounds and 6 blocks in a game (vs. Saint Mary's, 12/22) and among them had the best shooting .889 (8-of-9 FGs) & free throw One Turnover or Less percentage 1.000 (2-of-2).

As A Sophomore (2019-20 Season)

- Due to an injury, was limited to competition in the first 13 games of the season, all starts.
- Despite the limited number of games he played, his 22 blocks would have still ranked ninth in the MW and extrapolated out to 32 games, he would have led the league with 54 blocks.

As A Freshman (2018-19 Season)

- MW Rankings: 5th in blocks, 10th in offensive rebounds, 16th in rebounds.
- Made his collegiate debut against Arkansas-Pine Bluff.
- 187 rebounds and a team-leading 39 blocks rank eighth and fourth, respectively, in SDSU's Division I freshman record book. •

Trendina

- One of six overall, and one of four 6-10 or taller players nationally who in 26 or fewer games has blocked at least 55 shots and has at least one made 3-pointer.
- The only player who stands 6-10 or taller with a game with at least five steals and four blocks (vs. New Mexico, 1/31/22) and since the 1996-97 season is the second Aztec (Matt
- ontests.
- tall of Fame inductee Michael Cage (1.05). ltiple blocks in 16 of the last 23 games for a total of 51 swats in that time (2.2 blocks per contest).

Watts vs. San Jose State, 2/27/99).
 Had at least one block (50 total) in 24 straight games, snapped at Colorado State (2/4), & has at least one block in 34 of his last 37 co
 His 1.53 blocks per game for his career is the fourth highest among Aztecs who have at least 100 rejections and is higher than SDSU Ho
Has recorded multiple blocks in 16 of the last 23 agmes for a total of 51 swats in that time (2.2 blocks per contest)

Has at least one block in 41-of-52 MW games & has multiple blocks in 22 of those 41, including matching his career-high 4 in a MW game: at UNLV (1/1) & vs. New Mexico (1/31).

ARIZONA STATE	*	30	3-5	1-1	3-4	2-7-9	2	10	1	1	0	1
UT ARLINGTON	*	21	3-8	0-0	3-5	2-2-4	3	9	1	5	0	3
vs. Georgetown	*	23	1-5	0-0	2-2	2-4-6	2	4	0	2	1	4
vs. Southern California	*	27	4-6	0-0	0-3	1-6-7	2	8	0	0	1	3
LONG BEACH STATE	*	22	0-3	0-1	0-0	2-9-11	4	0	2	2	2	2
at Michigan	*	26	2-5	0-1	0-0	1-4-5	2	4	0	2	0	2
CAL STATE FULLERTON	*	32	2-5	0-0	2-4	5-4-9	1	6	2	4	2	3
vs. Saint Mary's	*	30	2-10	0-0	1-2	5-8-13	3	5	0	2	2	3
UC SAN DIEGO	*	26	9-12	0-0	1-2	2-7-9	1	19	0	0	0	2
SAN DIEGO CHRISTIAN	Can	celed										
at UNLV	*	29	3-14	0-0	4-8	5-2-7	2	10	1	1	0	4
COLORADO STATE	*	23	0-2	0-0	0-0	0-3-3	4	0	0	1	2	1
at New Mexico	Post	poned										_
BOISE STATE	*	33	5-11	0-0	0-1	2-7-9	2	10	0	1	0	1
UNLV	*	24	4-10	0-0	0-0	0-5-5	2	8	1	1	0	3
at Utah State	*	19	2-3	0-0	0-0	0-4-4	4	4	0	1	2	2
NEW MEXICO	*	20	1-4	0-0	3-4	1-2-3	2	5	1	3	5	4
at Colorado State	*	23	2-5	0-0	0-0	4-3-7	3	4	2	0	1	0
NEVADA	*	17	1-3	0-0	2-2	1-1-2	4	4	0	3	0	1
at San Jose State	*	23	3-4	0-0	1-2	3-3-6	2	7	0	2	1	1
AIR FORCE	*	28	6-7	0-0	2-2	4-2-6	2	14	2	0	1	3
UTAH STATE	*	34	4-7	0-0	0-2	3-5-8	1	8	0	1	1	0

2-4 0-1 0-1

27 6-10 0-0 1-2 3-8-11

27 0-2 0-0 6-6 1-8-9

0-0 0-2 4-9-13

2021-22 GAME-BY-GAME STATISTICS

0-0 0-2

FT O-D-R PF

1-9-10

4-4-8

1-2-3

13

6 0 0 0

52-20

FG 3FG

23 6-7 0-0 6-12

20

25 4-6

	2021-	22 Season		Career	
	Category	Games	SDSU W/L	Games	SDSU W/L
	Double-Figure Scoring	7	4-3	27	22-5
	15-Point Games	2	1-1	7	6-1
	Double-Doubles	1	0-1	6	5-1
	10-Rebounding Games	5	4-1	14	13-1
_	Led SDSU in Scoring	5	2-3	8	4-4
	Led SDSU in Rebounding	14	10-4	38	29-9
	Led SDSU in Assists	1	1-0	1	1-0
e					

16 11-5 72

	Consecutive Games	Current	Long
	Double-Figure Scoring	-	4
	Double-Figure Rebounding	-	2
	Consecutive Games Played	54	54*
	Without Fouling Out	2	24
)	Scoring A Point	13	33
	With A Block	4	24
	One Turnover or Less	6	15
	* - Denotes an active streak		

MW - No. 1 - Blocks (2.12/g), No. 6 - Offensive Rebounds (2.27/g), No. 7 - Rebounds (7.19/q), No. 7 - Defensive Rebounds (4.92/q)

10 vs. Colorado State (1/8/22) 14 at Air Force (1/22/21) Career

Reporting	J
Season	8 at Colorado State (2/4/22)
	8 vs. Colorado State (1/8/22)
	8 at UNLV (1/1/22)
Career	8 at Colorado State (2/4/22)
	8 vs. Colorado State (1/8/22)
	8 at UNLV (1/1/22)

Assists

3 vs. Colorado State (1/8/22)
3 vs. Colorado State (1/8/22)
3 vs. Pepperdine (12/6/20)
3 at UNLV (3/14/19)
3 at Utah State (2/26/19)
3 at Colorado State (2/12/19)

Field Goals

4 vs. Colorado State (1/8/22) Season 4 at UNLV (1/1/22) 4 vs. Southern California (11/26/21) 5 at Air Force (1/22/21) Career

Field Goals Attempted

Season	8 vs. Colorado State (1/8/22)
	8 at UNLV (1/1/22)
Career	9 vs. UCLA (11/25/20)
	9 at Brigham Young (11/9/19)

Three-Point Field Goals

Season	1 vs. Long Beach State (11/30/21)					
	1 vs. Southern California (11/26/21)					
Career	1 vs. Long Beach State (11/30/21)					
	1 vs. Southern California (11/26/21)					
	1 vs. Nevada (1/7/21)					
	1 vs. Pepperdine (12/6/20)					
	1 vs. UNLV (1/26/19)					
	1 vs. New Mexico (1/15/19)					
	1 vs. Brown (12/29/18)					

Three-Point FG Attempted

Season	2 vs. Long Beach State (11/30/21)
Career	3 vs. Pepperdine (12/6/20)

Free Throws

2 vs. UNLV (1/24/22) 2 vs. Colorado State (1/8/22) 4 at Air Force (1/22/21) Career 4 vs. UC Irvine (11/27/20) 4 vs. Brown (12/29/18)

Free Throws Attempted

4 vs. Boise State (1/22/22) eason 4 vs. Colorado State (1/8/22) 8 vs IIC Irvine (11/27/20) Caree

c.

JIEUIS	
Season	4 at UNLV (1/1/22)
Career	4 at UNLV (1/1/22)
	4 at Colorado State (2/12/19)

Rlackad Shat

Season	2 at Wyoming (2/28/22)
	2 vs. Colorado State (1/8/22)
Career	2 - 8x; last: at Wyoming (2/28/22)

Minutes Played

Career 26:23 vs. Colorado Stat	e (1/8/22)

AROI	AROP CAREER STATISTICS																		
Year	G-GS	MinAvg.	FG-FGA	Pct.	3P-3PA	Pct.	FT-FTA	Pct.	OR	DR	Reb	Avg.	PF-D	AT	TO	BS	ST	Pts	Avg.
18-19	31-0	453-14.6	37-83	.446	3-15	.200	19-31	.613	34	49	83	2.7	48-1	30	26	18	17	96	3.1
19-20	22-0	218-9.9	32-64	.500	0-6	.000	5-8	.625	26	24	50	2.3	23-0	8	13	5	8	69	3.1
20-21	20-7	278-13.9	33-68	.485	2-13	.154	15-31	.484	30	16	46	2.3	45-0	13	18	3	14	83	4.2
21-22	20-0	280-14.0	25-56	.446	2-7	.286	10-22	.455	32	37	69	3.5	29-0	11	15	6	20	62	3.1
TOTAL	93-7	1,229-13.2	127-271	.469	7-41	.171	49-92	.533	122	126	248	2.7	145-1	62	72	32	59	310	3.3



Rankings (through the games of Feb. 25)

rebounds (56 offensive, 40 defensive).

boards per 40 minutes played.

•

•

Quick Hits

Season Highlights

4 steals.

•

.

٠

•

•

•

As a Junior in 2020-21

from the line

MW - No. 10 - Offensive Rebounds (1.63/g)

For his career, has offensive (122) and defensive rebounds (126).

from the floor, incl. his first 3-pointer in the last 15 appearances.

• Limited to 20 games, including earning his first seven career starts.

reer-high five offensive boards vs. San Jose State (2/8).

A state title and a 28-1 record as a junior in high school.

grabbed three boards, had two steals and an assist.

• Only Aztec in the previous two years (2019-20 & 2020-21) to grab more offensive than defensive

Grabbed 56 offensive rebounds in 496 minutes in the last two seasons, an average of 4.5 offensive

Named the 2016 Nebraska Gatorade Player of the Year after leading Omaha South Prep to a Class

Made his season debut at Brigham Young (11/12) where he was 2-of-2 from the field (4 pts),

In the Paycom Wooden Legacy averaged 6.5 pts. 4.5 rebs. & 1.5 steals in 17.5 minutes & shot .600

Played a season-high 22:06 at UNLV (1/1), grabbed a career-high 8 rebs & matched a career-high

In 9-of-20 games, totaled more offensive than defensive boards, including a season and ca-

For the second consecutive season grabbed more offensive (30) than defensive rebounds (16). Scored a career-high 14 points at Air Force (1/22) where he went 5-of-5 from the floor and 4-of-6

FORWARD • 6-6 • 220 • SENIOR - 3L OMAHA, NEB. (OMAHA SOUTH HIGH)

33 • AGUEK AROP

(ah-GWUK ah-ROPE)

2021-22 GAME-BY-GAME STATISTICS

Opponent	GS MP	FG	3FG	FT	O-D-R	PF	TP	A	TO	s	B
UC RIVERSIDE	DNP										_
at Brigham Young	13	2-2	0-0	0-0	1-2-3	3	4	1	0	2	0
ARIZONA STATE	6	0-1	0-1	0-0	2-0-2	0	0	0	2	0	0
UT ARLINGTON	DNP										
vs. Georgetown	14	2-3	0-0	0-3	2-1-3	0	4	0	1	1	0
vs. Southern California	21	4-7	1.1	0-0	3-3-6	4	9	0	0	2	0
LONG BEACH STATE	10	1-3	1-2	0-0	1-0-1	1	3	0	0	0	0
at Michigan	11	0-1	0-0	0-0	1-3-4	0	0	0	1	0	0
CAL STATE FULLERTON	INJ										
vs. Saint Mary's	11	1-5	0-0	1-2	3-2-5	1	3	1	2	2	0
UC SAN DIEGO	7	1-2	0-0	1-1	0-0-0	2	3	0	1	2	0
SAN DIEGO CHRISTIAN	Canceled										
at UNLV	22	4-8	0-1	1-3	2-6-8	3	9	0	1	4	0
COLORADO STATE	26	4-8	0-1	2-4	5-3-8	2	10	3	2	1	2
at New Mexico	Postponed										
BOISE STATE	22	0-1	0-1	1-4	1-1-2	4	1	2	0	3	0
UNLV	10	0-0	0-0	2-2	1-2-3	0	2	1	1	0	0
at Utah State	8	0-0	0-0	0-0	0-0-0	1	0	0	0	0	0
NEW MEXICO	INJ										
at Colorado State	23	2-4	0-0	0-0	4-4-8	4	4	0	2	0	1
NEVADA	DNP										
at San Jose State	DND										
AIR FORCE	8	0-0	0-0	0-0	0-1-1	1	0	0	1	0	1
UTAH STATE	16	3-3	0-0	2-2	2-3-5	2	8	1	0	0	0
at Fresno State	8	0-0	0-0	0-0	0-0-0	0	0	0	0	0	0
at Boise State	15	1-4	0-0	0-0	1-3-4	0	2	0	0	2	0
SAN JOSE STATE	10	0-1	0-0	0-1	2-0-2	0	0	2	0	0	0
at Wyoming	20	0-3	0-0	0-0	1-3-4	1	0	0	1	1	2
FRESNO STATE											
at Nevada											

MISCELLANFOIIS STATS/SAN DIEGO STATE RECORD

2021-	22 Season		Career	
Category	Games	SDSU W/L	Games	SDSU W/L
Double-Figure Scoring	1	1-0	5	4-1
15-Point Games	0	0-0	0	0-0
Led SDSU in Scoring	0	0-0	0	0-0
Led SDSU in Rebounding	2]-]	4	2-2
Led SDSU in Assists	0	0-0	3	2-1
Multiple Steals	7	3-4	12	7-5
One Turnover or Less	16	11-5	73	53-20

Consecutive Games	Current	Long
Consecutive Games Played	6	17
Without Fouling Out	90	90*
Scoring A Point	-	16
One Turnover or Less	6	12
* - Denotes an active streak		

In 54-of-93 career games, his defensive boards are fewer than or equal to his offensive rebounds. When he totals more offensive than defensive boards in a game (29 times), SDSU is 24-5 and in games where his offensive rebounds are greater than or equal his defensive numbers (54 times) SDSU is 43-11.

In 12 MW games this year, is averaging 3.0 points, 3.8 rebounds, 0.9 steals, 0.8 assists & 0.5 blocks

In his last 17 games has gone 21-of-50 (.420) from the field, has grabbed 61 rebounds (3.6/g),

• Per 40 minutes played this year, is averaging 8.9 points, 9.9 rebounds, 2.9 steals & 1.6 assists.

Due to injury was limited to 22 games, all off the bench.	MISCELLANEOUS) 21A12/ 2A	N DIE
From the floor shot 50.0 percent (32-of-64).	2021	-22 Season	
The only Aztec to record more offensive rebounds (26) than defensive boards (24).	Category	Games	SDSL
In 11-of-22 games he had either more offensive than defensive rebounds or the two stats were	Double-Figure Scoring		
	15-Point Games	0	
equal.	Led SDSU in Scoring	0	
In the final six games of the season went 12-of-17 (70.6 percent) from the floor with 12 rebounds,		0	

In the final six games of the season went 12-of-17 (70.6 percent) from the floor with 12 rebou seven on the offensive glass, four blocks and three steals in 12.4 minutes per game.

As a Freshman in 2018-19

in 15.6 minutes per game.

27 on the offensive alass, and totaled 17 steals.

As a Sophomore in 2019-20

- Made his collegiate debut in the opener vs. Arkansas Pine-Bluff grabbing 2 boards in nine minutes.
- Had at least one offensive rebound in 10-of-11 games to finish the season. •
- Had 83 rebounds in just 453 minutes during the season (7.3 rebounds per 40 minutes).

Trending

•

•

Points Season Career

Rebounds

 Season
 1 vs. San Jose State (2/25/22)

 Career
 1 vs. San Jose State (2/25/22)

 Assists

 Season
 1 vs. UNLV (1/24/22)

 Career
 1 vs. UNLV (1/24/22)

Field Goals

Career

Field Goals Attempted

Season 2 vs. UNLV (1/24/22) Career 2 vs. UNLV (1/24/22)

Three-Point Field Goals Season Career

Three-Point FG Attempted

Season Career 1 vs. San Jose State (2/25/22)

Free Throws

Season Career

Free Throws Attempted

Season Career

<u>Steals</u> Season Career

Blocked Shots

Season Career

Minutes Played

Season 2:26 vs. UNLV (1/24/22) Career 2:26 vs. UNLV (1/24/22)



42 • TRISTON BROUGHTON

GUARD • 6-4 • 190 • SOPHOMORE - SQ LADERA RANCH, CALIF. (TESORO HIGH)

2020-21 - Mountain West Scholar-Athlete, Academic All-Mountain West

Quick Hits

- A non-scholarship player who is in his second season and has eight appearances as an Aztec.
- Twin brother Tyler is a member of the San Diego State men's basketball team.
- A member of the 2019-20 practice squad, helping the team to a 30-2 record, its 12th MW crown and as high as a No. 4 ranking before ending the season at No. 6.

Season Highlights

 Recorded collegiate bests with an assist and two shot attempts and played a career-high 2:26 vs. UNLV (1/24).

As A Freshman (2020-21 Season)

• Made his career debut vs. St. Katherine (12/2).

<u>High School</u>

•

- Named an All-Sea View League performer as a sophomore, junior and senior.
- Helped lead the team to the Sea View League championship as a senior (2018-19) averaging 17.0 points, 6.0 rebounds and 4.0 assists per game.
 - Competed in the CIF Southern Section playoffs in each of his three varsity seasons.
- Member of the championship team at the 2018 So Cal Elite Gary Raya Classic where he earned all-tournament honors.
- A three-year team captain.

	2021-22 6	AMI	:-BX-	GAN	NE SIA	1121	ICS				
Opponent	GS MP	FG	3FG	FT	O-D-R	PF	TP	Α	TO	s	B
UC RIVERSIDE	DNP										
at Brigham Young	DNT										
ARIZONA STATE	DNP										_
UT ARLINGTON	DNP										
vs. Georgetown	DNT										
vs. Southern California	DNT										
LONG BEACH STATE	2	0-1	0-0	0-0	0-0-0	1	0	0	0	0	0
at Michigan	DNT										
CAL STATE FULLERTON	DNP										
vs. Saint Mary's	DNT										
UC SAN DIEGO	DNP										
SAN DIEGO CHRISTIAN	Canceled										
at UNLV	DNT										
COLORADO STATE	INJ										
at New Mexico	Postponed										
BOISE STATE	DNP										_
UNLV	2	0-0	0-0	0-0	0-0-0	1	0	1	0	0	0
at Utah State	DNT										
NEW MEXICO	1	0-0	0-0	0-0	0-0-0	0	0	0	0	0	0
at Colorado State	DNT										
NEVADA	DNP										_
<u>at San Jose State</u>	DNT										
AIR FORCE	DNP										
UTAH STATE	DNP										
at Fresno State	DNT										
at Boise State	DNT										
SAN JOSE STATE	2	0-1	0-1	0-0	0-1-1	0	0	0	0	0	0
at Wyoming											
FRESNO STATE											
<u>at Nevada</u>											

MISCELLANEOUS STATS/SAN DIEGO STATE RECORD

2021-	22 Season		Career	
Category	Games	SDSU W/L	Games	SDSU W/L
Double-Figure Scoring	0	0-0	0	0-0
15-Point Games	0	0-0	0	0-0
Led SDSU in Scoring	0	0-0	0	0-0
Led SDSU in Rebounding	0	0-0	0	0-0
Led SDSU in Assists	0	0-0	0	0-0
Multiple Three-Pointers	0	0-0	0	0-0
One Turnover or Less	4	4-0	7	7-0

Consecutive Games	Current	Long
Consecutive Games Played	-	3
Without Fouling Out	8	8*
Scoring A Point	-	
At Least One Three-Pointer	-	
One Turnover or Less	8	8*
* - Denotes an active streak		

TRISTON	BROUC	HTON	CAREER	STATI	STICS	
		-		-		

Year	G-GS	MinAvg.	FG-FGA	Pct.	3P-3PA	Pct.	FT-FTA	Pct.	OR	DR	Reb	Avg.	PF-D	AT	TO	BS	ST	Pts	Avg.
20-21	4-0	3-0.8	0-0	.000	0-0	.000	0-0	.000	0	0	0	0.0	0-0	0	0	0	0	0	0.0
21-22	4-0	7-1.8	0-4	.000	0-1	.000	0-0	.000	0	1	1	0.3	2-0	1	0	0	0	0	0.0
TOTAL	8-0	10-1.3	0-4	.000	0-1	.000	0-0	.000	0	1	1	0.1	2-0	1	0	0	0	0	0.0

2021-22 GAME-BY-GAME STATISTICS



GAME 1 San Diego State 66 UC Riverside 53

Nov. 9, 2021 | San Diego, Calif. Viejas Arena | Att: 11,729

SAN DIEGO — Matt Bradley led all scorers with 23 points and Trey Pulliam added 15 as the San Diego State men's basketball team defeated the UC Riverside Highlanders 66-53 to open the 2021-22 season on Tuesday night in Viejas Arena.

"Obviously, it's a very good Riverside team and we knew this would be a test,"Aztecs coach Brian Dutcher said. "We prepared hard for it. They were good, but our defense over the years has been good and it was good again tonight. We knew they had to make a lot of threes to beat us. They caught us in some help situations where they kicked it out. They're well coached and they're disciplined, and they play the right way. We had enough grit and toughness about us to be productive at both ends of the floor. I thought Trey Pulliam did a good job getting to his mid-range game and Matt Bradley attacked the paint well. We played downhill against them and we weren't just stuck on the perimeter. We were aggressive getting downhill to the basket and I thought that helped us."

Bradley's 23 points are the most for an Aztecs (1-0) in his debut since Jerome Habel scored 23 against California on Nov. 18, 2006. Bradley has scored in double figures in 14 straight games.

San Diego State's win over UC Riverside (0-1) was its 12th in as many tries and is the second longest active winning streak for the program against any opponent. It is also the 16th straight victory against an in-state opponent, the 20th straight against a Big West foe and the ninth consecutive season opening win.

The lead changed five times in the first 13 minutes, but a layup by Keshad Johnson with 6:55 to go in the half gave San Diego State a 22-20 lead, one it would not relinquish. The Aztecs used a 10-0 run late in the half to build a double-digit lead and took a 40-30 advantage into halftime.

UC Riverside got the lead down to four points three times in the second half before the Aztecs put the game away and won by 13.

Pulliam reached double figure scoring for the fifth time in the last six games and Nathan Mensah added eight points, 10 rebounds and a pair of blocks. He has 102 blocks in his career and is now tied with Billy White for No. 8 on the program's career blocked shots list.

San Diego State next travels to Brigham Young for a Friday matchup with the Cougars in Provo. The tip is scheduled for 7 p.m. MT.

UC Riversi	de	FG	3FG	FT	R	F	TP	Α	TO	S	B	MP
Moorman II	*	4-11	1-6	0-1	5	4	9	2	1	2	0	33
McRae	*	6-10	0-0	1-1	4	2	13	1	1	0	0	26
Pullin	*	3-8	1-3	2-2	5	2	9	4	5	0	0	37
Cameron	*	1-7	0-4	2-2	4	4	4	1	3	1	0	33
Pickett	*	2-3	2-2	1-2	4	4	7	1	1	2	0	36
Mading		1-3	1-3	0-0	0	0	3	0	1	0	0	6
Tattersall		1-4	1-4	1-1	1	2	4	1	1	1	0	12
Martinez		2-5	0-0	0-0	3	2	4	0	2	0	0	14
Elkaz		0-0	0-0	0-0	0	1	0	0	0	0	0	3
TEAM				0					0			
Totals 20-5	51	6-22	7-9	26	21	53	12	15	6	0	0	200
	51	6-22	7-9	26	21	53	12	15	6	0	0	200
			7-9 3FG	26 FT	21 R	53 F	12 TP	15 A	6 TO	0 S	0 B	200 MP
Totals 20-5									-	-	-	
Totals 20-5 San Diego	Sta	te FG	3FG	FT	R	F	TP	A	TO	s	В	MP
Totals 20-5 San Diego Johnson	Sta *	te FG 2-4	3FG 0-1	FT 0-3	R 2	F	TP 4	A 0	TO 2	S	B	<u>MP</u> 18
Totals 20-5 San Diego Johnson Mensah	Sta *	te FG 2-4 4-4	3FG 0-1 0-0	FT 0-3 0-2	R 2 10	F 2	TP 4	A 0 2	TO 2	S	B 0 2	<u>MP</u> 18 24
Totals 20-5 San Diego Johnson Mensah Seiko	Sta * *	te FG 2-4 4-4 0-2	3FG 0-1 0-0 0-2	FT 0-3 0-2 0-0	R 2 10 4	F 2 1	TP 4 8 0	A 0 2 1	TO 2 1	S 1 1 0	B 0 2 0	MP 18 24 29
San Diego Johnson Mensah Seiko Bradley	Sta * *	te FG 2-4 4-4 0-2 8-13	3FG 0-1 0-0 0-2 0-0	FT 0-3 0-2 0-0 7-9	R 2 10 4 2	F 2 1 1	TP 4 8 0 23	A 0 2 1	TO 2 1 3	S 1 1 0	B 0 2 0 1	MP 18 24 29 33
Totals 20-5 San Diego Johnson Mensah Seiko Bradley Pulliam	Sta * *	te FG 2-4 4-4 0-2 8-13 7-16	3FG 0-1 0-0 0-2 0-0 1-3	FT 0-3 0-2 0-0 7-9 0-0	R 2 10 4 2 4	F 2 1 1 3	TP 4 8 0 23 15	A 0 2 1 1 1	TO 2 1 1 3 2	S 1 0 1 0	B 0 2 0 1 0	MP 18 24 29 33 31
Totals 20-5 San Diego Johnson Mensah Seiko Bradley Pulliam Tomaic	Sta * *	te FG 2-4 4-4 0-2 8-13 7-16 1-3	3FG 0-1 0-0 0-2 0-0 1-3 1-3	FT 0-3 0-2 0-0 7-9 0-0 1-2	R 2 10 4 2 4 1	F 2 1 1 1 3	TP 4 8 0 23 15 4	A 0 2 1 1 1 1	TO 2 1 1 3 2 1	S 1 0 1 0 0	B 0 2 0 1 0 3	<u>MP</u> 18 24 29 33 31 18
Totals 20-5 San Diego Johnson Mensah Seiko Bradley Pulliam Tomaic Butler	<u>Sta</u> * * *	te FG 2-4 4-4 0-2 8-13 7-16 1-3 0-1	3FG 0-1 0-0 0-2 0-0 1-3 1-3 1-3 0-0	FT 0-3 0-2 0-0 7-9 0-0 1-2 5-6	R 2 10 4 2 4 1 1	F 2 1 1 3 1 3	TP 4 8 0 23 15 4 5	A 0 2 1 1 1 1 1 1	TO 2 1 1 3 2 1 2	S 1 1 0 1 0 0 0	B 0 2 0 1 0 3 0	MP 18 24 29 33 31 18 16
Totals 20-5 San Diego Johnson Mensah Seiko Bradley Pulliam Tomaic Butler Diabate	<u>Sta</u> * * *	te FG 2-4 4-4 0-2 8-13 7-16 1-3 0-1 0-1	3FG 0-1 0-0 0-2 0-0 1-3 1-3 1-3 0-0 0-1	FT 0-3 0-2 0-0 7-9 0-0 1-2 5-6 1-2	R 2 10 4 2 4 1 1 2	F 2 1 1 3 1 3 1	TP 4 8 0 23 15 4 5 1	A 0 2 1 1 1 1 1 1 0	TO 2 1 1 3 2 1 2 1 2 0	S 1 0 1 0 0 0 0 0	B 0 2 0 1 0 3 0	MP 18 24 29 33 31 18 16 10
Totals 20-5 San Diego Johnson Mensah Seiko Bradley Pulliam Tomaic Butler Diabate Baker-Mazai	<u>Sta</u> * * *	te FG 2-4 4-4 0-2 8-13 7-16 1-3 0-1 0-1 1-4	3FG 0-1 0-0 0-2 0-0 1-3 1-3 1-3 0-0 0-1 0-1	FT 0-3 0-2 0-0 7-9 0-0 1-2 5-6 1-2 4-5	R 2 10 4 2 4 1 1 2 6	F 2 1 1 3 1 3 1 0	TP 4 8 0 23 15 4 5 1 6	A 0 2 1 1 1 1 1 1 0 0	TO 2 1 3 2 1 2 1 2 0 0	S 1 0 1 0 0 0 0 0 0 0	B 0 2 0 1 0 3 0 1 1	MP 18 24 29 33 31 18 16 10 14

Halftime: San Diego State 40, UC Riverside 30. FG%: San Diego State 46.9, UC Riverside 39.2. 3FG%: UC Riverside 27.3, San Diego State 18.2. FT%: UC Riverside 77.8, San Diego State 62.1. Officials: Tony Padilla, James Ford, Johnny Harrington. Technicals: none.



Y

<u>GAME 2</u> Brigham Young 66 San Diego State 60

Nov. 12, 2021 | Provo, Utah Marriott Center | Att.: 16,470

PROVO, Utah -- Aztec senior Nathan Mensah tied a career-high with 18 points and eight rebounds and classmate Trey Pulliam added 12 points and four assists but it was not enough as Brigham Young defeated San Diego State 66-60 on Friday evening.

"Well, obviously this is a major road game played in second game of the year," Aztec head coach Brian Dutcher said. "And I knew we weren't playing up to what we're going to be down this down the road, but I thought we competed hard enough to keep ourselves in the game and give ourselves a chance to win. We have to execute better at times. But I liked our grit. I liked our fight, like the way we got on the ball after loose balls, got on the floor, dove after it, and competed at a high level. Obviously, the keys of the game were trying to contain Barcello. He made the big basket at the end and to keep Lohner off the glass and he had the big tip and at the end. So we worked hard all game to prevent those things, but at the end those are the two players that made the plays that kind of sealed the victory for them."

In a closely contested game in which neither team led by more than six points, sophomore Keith Dinwiddie Jr. connected on a three-point field goal to give the Aztecs a 54-53 lead with 6:19 to play. It was San Diego State's final lead of th evening.

Brigham Young responded with an 8-2 run. Alex Barcello, who scored a team-high 17 points, scored six points during that spurt that put the Cougars up 61-56.

The Aztecs cut the deficit to three points on two occasions but was unable to draw any closer.

NATHAN CAN'T MISS

As previously mentioned, Nathan Mensah tied a career-high with 18 points on the strength of 6-of-7 shooting from the field. The senior is now 10-for-11 from the floor in his two games this season. He went 4-for-4 from the field in the season opener against UC Riverside.

DEFENSE RULES

San Diego State limited Brigham Young to 38.6 percent field goal shooting. It marked just the second time in the last 43 games (41-2) that the Aztecs have lost when limiting the opposition to 40 percent or less from the field.

San Diego	Stat	e FG	3FG	FT	R	F	TP	Α	TO	S	В	MP
Johnson	*	1-4	0-1	1-2	6	1	3	0	3	0	0	19
Mensah	*	6-7	0-0	6-12	8	4	18	0	2	0	1	23
Seiko	*	2-7	1-5	0-0	3	1	5	1	0	1	0	30
Bradley	*	4-11	0-2	0-0	3	3	8	2	2	0	0	23
Pulliam	*	5-14	1-6	1-2	3	3	12	4	0	0	0	36
Butler		2-5	0-1	0-1	1	5	4	0	2	2	0	13
Baker-Maza	ra	1-5	0-2	0-0	1	2	2	0	1	0	0	7
Tomaic		0-1	0-1	0-0	3	0	0	0	0	0	0	15
Diabate		0-1	0-0	1-2	3	1	1	0	0	0	0	10
Arop		2-2	0-0	0-0	3	3	4	1	0	2	0	12
Dinwiddie Ji		1-4	1-4	0-0	0	0	3	1	0	1	0	11
TEAM					4				1			
Totals	2	24-61	3-22	9-19	38	23	60	9	11	6	1	200
Brigham Y	ounq	FG	3FG	FT	R	F	TP	Α	TO	s	В	MP
<u>Brigham Y</u> George	oung *	FG 1-3	3FG 0-1	FT 2-4	R 3	F	TP 4	A	TO	S 0	B 2	<u>MP</u> 17
<mark>Brigham Y</mark> George Lohner												
George Lohner	*	1-3	0-1	2-4	3	1	4	1	1	0	2	17
George Lohner Baxter	*	1-3 3-12	0-1 0-4	2-4 1-2	3	1	4	1 0	1	0	2	17
George	* * *	1-3 3-12 3-4	0-1 0-4 0-0	2-4 1-2 0-0	3 8 4	1 4 2	4 7 6	1 0 1	1 2 0	0 0 0	2 0 1	17 31 10
George Lohner Baxter Lucas Barcello	* * *	1-3 3-12 3-4 2-12	0-1 0-4 0-0 1-3	2-4 1-2 0-0 8-8	3 8 4 3	1 4 2 1	4 7 6 13	1 0 1 5	1 2 0 1	0 0 0 0 0	2 0 1 0	17 31 10 32
George Lohner Baxter Lucas Barcello Knight	* * *	1-3 3-12 3-4 2-12 6-10	0-1 0-4 0-0 1-3 3-5	2-4 1-2 0-0 8-8 2-2	3 8 4 3 2	1 4 2 1 1	4 7 6 13 17	1 0 1 5 3	1 2 0 1 3	0 0 0 0 1	2 0 1 0 0	17 31 10 32 34
George Lohner Baxter Lucas	* * *	1-3 3-12 3-4 2-12 6-10 3-7	0-1 0-4 0-0 1-3 3-5 0-2	2-4 1-2 0-0 8-8 2-2 2-4	3 8 4 3 2 6	1 4 2 1 1 1	4 7 6 13 17 8	1 0 1 5 3 0	1 2 0 1 3 1	0 0 0 1 0	2 0 1 0 0 0	17 31 10 32 34 24
George Lohner Baxter Lucas Barcello Knight Traore Knell	* * *	1-3 3-12 3-4 2-12 6-10 3-7 4-6	0-1 0-4 0-0 1-3 3-5 0-2 0-0	2-4 1-2 0-0 8-8 2-2 2-4 1-1	3 8 4 3 2 6 8	1 4 2 1 1 1 3	4 7 6 13 17 8 9	1 0 1 5 3 0 2	1 2 0 1 3 1 0	0 0 0 1 0 0	2 0 1 0 0 1 0	17 31 10 32 34 24 27 14 7
George Lohner Baxter Lucas Barcello Knight Traore	* * *	1-3 3-12 3-4 2-12 6-10 3-7 4-6 0-3	0-1 0-4 0-0 1-3 3-5 0-2 0-0 0-0 0-3	2-4 1-2 0-0 8-8 2-2 2-4 1-1 0-0	3 8 4 3 2 6 8 8 2	1 4 2 1 1 1 3 3	4 7 6 13 17 8 9 0	1 0 1 5 3 0 2 0	1 2 0 1 3 1 0 1	0 0 0 1 0 0 0	2 0 1 0 0 1 0 0 0	17 31 10 32 34 24 27 14
George Lohner Baxter Lucas Barcello Knight Traore Knell Johnson	* * *	1-3 3-12 3-4 2-12 6-10 3-7 4-6 0-3 0-0	0-1 0-4 0-0 1-3 3-5 0-2 0-0 0-3 0-0	2-4 1-2 0-0 8-8 2-2 2-4 1-1 0-0 2-2	3 8 4 3 2 6 8 8 2 0	1 4 2 1 1 1 3 3 1	4 7 6 13 17 8 9 9 0 2	1 0 1 5 3 0 2 0 0 0	1 2 0 1 3 1 0 1 1	0 0 0 1 0 0 0 0	2 0 1 0 0 1 0 0 0 0 0	17 31 10 32 34 24 27 14 7

Halftime: Brigham Young 32, San Diego State 30. FG%: San Diego State 39.3, Brigham Young 38.6. 3FG%: Brigham Young 22.2, San Diego State 13.6. FT%: Brigham Young 78.3, San Diego State 47.4. Officials: David Hall, Eric Curry, Larry Spaulding. Technicals: none.



GAME 3 San Diego State 65 Arizona State 63

Nov. 18, 2021 | San Diego, Calif. Viejas Arena | Att.: 12,414

SAN DIEGO — Trey Pulliam made a go-ahead floater in the lane with 1:05 left and San Diego State held off Arizona State 65-63 Thursday night.

"All right. Good game. That's my statement," Aztec head coach Brian Dutcher said. "No, no, it was a hard-fought game. You know, I don't know if either team played up to what the coaches think their potential is, but both teams played hard and they competed at a high level. Sometimes that's enough and it was tonight. We competed and fought and toughed out a win. So we have lessons to learn, we'll get better, but it's an exciting way in front of a fantastic crowd. I forget what this crowd is like when you miss it for a whole year and then to get into the building and have this kind of Aztec support, I don't think anyone in the country has it like this. It was fantastic. You think the back-toback games, we had at BYU 20,000 and 12,000 plus here tonight. That's the kind of atmosphere any kid dreams to play in front of and you know, our team had it backto-back games."

Lamont Butler scored 14 points for SDSU (2-1), which beat the Sun Devils (2-2) for the second straight year. Matt Bradley scored 12 and Keshad Johnson and Nathan Mensah had 10 each for the Aztecs.

Pulliam's floater gave the Aztecs a 64-63 lead.

ASU missed three 3-pointers in the final 16 seconds, including a desperation shot by Jamiya Neal with three seconds left, after Bradley made one of two free throws.

Marreon Jackson scored 16 and Kimani Lawrence had 14 points and 12 rebounds for ASU.

Arizona State took a 39-30 lead early in the second half before SDSU used a 12-0 run to take the lead. Butler and Adam Seiko had 3-pointers and Mensah a slam dunk after rebounding a missed free throw by Butler.

ASU worked the lead back to four before SDSU came back on 3-pointers by Butler and Seiko. ASU's last lead was 63-61 on Jackson's jumper with 1:43 left.

Both teams shot poorly. SDSU shot 39.2% while ASU shot 37.3%. ASU made only 6 of 28 3-pointers (21.4%) while SDSU made 6 of 21 (28.6%).

ASU led 30-28 at halftime.

Arizona Sta	te FG	3FG	FT	R	F	TP	A	TO	S	B	MP
Graham	* 3-8	0-2	0-4	4	4	6	1	2	0	2	26
Lawrence	7-10	0-0	0-0	12	2	14	3	2	0	1	33
Horne	* <u>3-8</u>	1-5	2-2	1	4	9	0	2	0	0	25
<u>Muhammad</u>	[*] 2-8	2-5	3-3	1	2	9	0	0	2	0	30
Jackson	D-10	2-12	4-5	7	1	16	7	2	3	0	35
<u>Heath</u>	1-5	1-3	2-2	1	2	5	0	2	1	0	14
<u>Gaffney</u>	0-0	0-0	0-0	1	4	0	1	1	2	1	19
Neal	1-2	0-1	2-2	1	1	4	1	0	0	0	17
Boakye	0-0	0-0	0-0	1	0	0	0	0	0	0	2
TEAM				2				0			
Totals	22-59	6-28	13-18	31	20	63	13	11	8	4	200
<u>San Diego S</u>	tate FG	3FG	FT	R	F	TP	Α	TO	S	B	MP
Johnson	4-6	0-2	2-2	3	3	10	2	1	1	1	23
Mensah	3-3	1-1	3-4	9	2	10	1	1	0	1	30
Bradley	3-11	0-4	6-10	8	3	12	1	1	2	0	30
Pulliam	1-5	0-1	2-4	6	3	4	4	1	1	0	31
Butler	4-10	2-6	4-6	3	2	14	3	3	2	0	29
<u>Seiko</u>	2-4	2-4	0-0	1	1	6	0	0	1	0	22
Tomaic	1-2	1-1	0-0	1	1	3	0	1	0	0	11
<u>Baker-Mazara</u>	1-4	0-1	2-2	2	1	4	0	0	1	1	11
Diabate	0-2	0-0	0-0	0	0	0	0	0	0	0	4
	01										
Dinwiddie Jr.	1-1	0-0	0-0	0	0	2	0	1	0	0	3
<u>Dinwiddie Jr.</u> Arop			0-0 0-0	0 2	<u>0</u> 0	<u>2</u> 0	0	1	0	0	<u>3</u>
-	1.1	0-0									

Halftime: Arizona State 30, San Diego State 28. FG%: San Diego State 39.2, Arizona State 37.3. 3FG%: San Diego State 28.6, Arizona State 21.4. FT%: Arizona State 72.2, San Diego State 67.9. Officials: Randy McCall, Chris Rastatter, Mike Reed. Technicals: Bradley (San Diego State).



GAME 4 San Diego State 68 UT Arlington 62

Nov. 20, 2021 | San Diego, Calif. Viejas Arena | Att.: 11,903

SAN DIEGO -- Senior Matt Bradley had 15 points and six rebounds and senior Trey Pulliam added 11 points as San Diego State defeated UT Arlington, 68-62, at Viejas Arena on Saturday night.

"We did everything we had to do to try to get them ready to play tonight," Aztec head coach Brian Dutcher said. "It's the first time in a long time where we've actually played live (at shootaround), because I didn't think they were engaged enough and mentally ready to play and that's on me. That's my job as the head coach. One of my job's is to get them ready to play and the other is to put them in a position to win and I have to do a better job of both. I always say it's better to learn in a win rather than a defeat, and that's what we did. We have a lot of lessons to learn."

The Aztecs (3-1) connected on 30-of-34 free throw attempts in the contest. The 30 makes were the most since March 1, 2006 and the 88.2 percent from the line on at least 30 attempts was its highest in the last 26 seasons.

The Mavs (1-4) kept the game close throughout, with San Diego State never building an advantage greater than 10 points.

The game was tied at 46 with 8:38 to play, when the Aztecs went on a 9-0 run. Nathan Mensah and Bradley combined for three free throws and Lamont Butler followed with a three-pointer in transition and Bradley capped the run with a trey of his own.

"We've just got to pay respects to Texas Arlington," senior guard Matt Bradley said. "They came in here and really battled. It was a battle from the start to the end and, I think it took certain plays for us to wake up. They were crashing the glass hard, something we've been working on throughout the season. And I think we've just got to continue to keep our mental (state) right, and just get better every day."

For the fourth game this season, San Diego State held its opponent to under 70 points, and less than 40 percent shooting from the floor. The Aztecs are 65-5 in the Dutcher era (since the start of the 2017-18 season) when they limit the opponents to less than 40 percent shooting and are 31-8 when they hold an opponent to between 60-69 points.

THE NOTE

San Diego State is now 35-1 the last 36 times it has attempted more free throws than its opponent.

UT Arling	ton	FG	3FG	FT	R	F	TP	A	TO	s	В	MP
Ehioqu	*	0-3	0-0	0-0	1	4	0	0	1	0	4	20
Young Jr.	*	0-6	0-1	0-0	10	0	0	3	1	2	0	26
Levi	*	2-8	0-0	1-4	4	2	5	4	2	2	0	32
Azore	*	5-16	0-2	5-7	2	5	15	0	4	1	0	37
Castro	*	7-15	3-7	0-0	5	1	17	2	3	1	1	35
Wilson		2-2	0-0	0-0	2	5	4	0	1	0	0	12
Hoiberg		3-6	2-3	0-0	2	2	8	1	0	0	0	19
Elame		5-8	0-1	1-2	3	4	11	0	1	0	0	11
Rojas		1-1	0-0	0-0	0	3	2	0	0	0	0	8
TEAM					5				0			
Totals		25-65	5-14	7-13	34	26	62	10	13	56	5	200
<u>San Diego</u>	sto	ite FG	3FG	FT	R	F	TP	A	TO	s	B	MP
<u>San Diego</u> Johnson	sto *	<u>ite FG</u> 2-4	3FG 0-0	FT 4-4	R 7	F 2	<u>TP</u> 8	A 3	TO 0	S 0	B	<u>MP</u> 25
<u>Johnson</u> Mensah	*					2		3 1	0 5			25 21
Johnson	*	2-4	0-0	4-4	7	2	8	3	0	0	1	25
<u>Johnson</u> Mensah	*	2-4 3-8	0-0 0-0	4-4 3-5	7	2	8 9	3 1	0 5	0	1	25 21
Johnson Mensah Bradley Pulliam Butler	* * *	2-4 3-8 3-9	0-0 0-0 2-5	4-4 3-5 7-7	7 4 6	2 3 3	8 9 15	3 1 3	0 5 2	0 0 0	1 3 0	25 21 33
Johnson Mensah Bradley Pulliam	* * * *	2-4 3-8 3-9 2-6	0-0 0-0 2-5 2-2	4-4 3-5 7-7 5-5	7 4 6	2 3 3 4	8 9 15 11	3 1 3 2	0 5 2 1	0 0 0 1	1 3 0 0	25 21 33 31
Johnson Mensah Bradley Pulliam Butler	* * * *	2-4 3-8 3-9 2-6 3-7	0-0 0-0 2-5 2-2 1-2	4-4 3-5 7-7 5-5 2-3	7 4 6 1 4	2 3 3 4 2	8 9 15 11 9	3 1 3 2 3	0 5 2 1 5	0 0 0 1 3	1 3 0 0 0	25 21 33 31 30
Johnson Mensah Bradley Pulliam Butler Seiko	* * * *	2-4 3-8 3-9 2-6 3-7 0-4	0-0 0-0 2-5 2-2 1-2 0-3	4-4 3-5 7-7 5-5 2-3 2-2	7 4 6 1 4	2 3 3 4 2 0	8 9 15 11 9 2	3 1 3 2 3 0	0 5 2 1 5 0	0 0 1 3 0	1 3 0 0 0 0	25 21 33 31 30 16
Johnson Mensah Bradley Pulliam Butler Seiko Baker-Mazi	* * * *	2-4 3-8 3-9 2-6 3-7 0-4 0-3	0-0 0-0 2-5 2-2 1-2 0-3 0-1	4-4 3-5 7-7 5-5 2-3 2-2 2-2	7 4 6 1 4 1 0	2 3 3 4 2 0 2	8 9 15 11 9 2 2	3 1 3 2 3 0 1	0 5 2 1 5 0	0 0 1 3 0 0	1 3 0 0 0 0 0	25 21 33 31 30 16 10
Johnson Mensah Bradley Pulliam Butler Seiko Baker-Mazi Tomaic	* * * *	2-4 3-8 3-9 2-6 3-7 0-4 0-3 2-2	0-0 0-0 2-5 2-2 1-2 0-3 0-1 0-0	4-4 3-5 7-7 5-5 2-3 2-2 2-2 2-2 5-6	7 4 6 1 4 1 0 4	2 3 3 4 2 0 2 2 2	8 9 15 11 9 2 2 9	3 1 3 2 3 0 1 0	0 5 2 1 5 0 1 3	0 0 1 3 0 0 0	1 3 0 0 0 0 0 1 0	25 21 33 31 30 16 10 22

Halftime: San Diego State 31, UT Arlington 28. FG%: UT Arlington 38.5, San Diego State 34.8. 3FG%: San Diego State 40.0, UT Arlington 35.7. FT%: San Diego State 88.2, UT Arlington 53.8. Officials: Tony Padilla, Glen Mayberry, Shawn Lehigh. Technicals: Johnson, Mensah (San Diego State); Wilson (UT Arlington).



GAME 5 San Diego State 73 Georgetown 56

Nov. 25, 2021 | Anaheim, Calif. Anaheim Arena | Att.: 1,402

ANAHEIM, Calif. – Matt Bradley scored 18 points, Lamont Butler added a career-high 16 and the San Diego State Aztecs used a 15to-1 second half run to pull away from the Georgetown Hoyas and give head coach Brian Dutcher the 100th victory of his career in a 73-56 win in the semifinal game of the Paycom Wooden Legacy in Anaheim Arena.

2021-22 RECAPS AND BOX SCORES

Coach Dutcher reached the milestone in his 132nd game leading the Aztecs. In comparison, Aztec Hall of Fame coach Steve Fisher reached 100 victories at San Diego State in his 205th game on the Mesa.

San Diego State (4-1) shot a season-high 48.3 percent (29-of-60) from the floor which included seven three pointers. Butler was perfect from the field going 6-of-6, including three 3-pointers. He is the first Aztec in 26 seasons to be perfect from the field, sinking at least six field goals, three from the bonus distance.

The game went back and forth for the first 15 minutes. But tied at 28-28 and 4:07 to go before the intermission, the Aztecs went on a 12-4 run to close the half and take a 40-32 lead into the break. Four players contributed to the run with the last five coming from Adam Seiko, who hit a three at the buzzer. SDSU shot 54.8 percent in the first 20 minutes and had 12 assists on 17 made buckets.

The second half saw SDSU open with a 14-7 spurt to increase the advantage to 15 points, 54-39 with 15:14 to play. Butler contributed 10 points in the run. The game looked to be in hand, but the Hoyas made a run over the following five and a half minutes and cut the lead to 57-53 with 9:39 to play.

However, from there the vaunted Aztec defense took over. San Diego State did not surrender a field goal for the remainder of the game. The Hoyas (2-2) missed seven shots, SDSU forced them into seven turnovers and used a 15-1 run to blow the game open, en route to the 17-point victory.

San Diego State will play for the championship of the Paycom Wooden Legacy on Friday, Nov. 26 against Southern California. Tip is scheduled for 8:30 p.m. and the game will be broadcast on ESPN2.

Georaetown	FG	3FG	FT	R	F	TP	Α	TO	s	В	MP
lahoefe *	0-2	0-0	0-0	7	2	0	0	2	0	3	17
Mohammed *	8-12	1-4	3-5	4	2	20	0	1	1	0	32
Harris *	8-17	1-6	2-2	2	3	19	3	4	2	0	35
Rice *	2-9	2-7	2-3	4	2	8	0	0	0	1	29
<u>Carey</u> *	0-7	0-2	4-4	9	1	4	3	2	1	0	32
Wilson	0-0	0-0	0-1	1	0	0	0	0	0	0	7
Billingsley	1-2	0-0	1-2	1	5	3	0	0	0	0	12
Riley	0-2	0-1	0-0	1	0	0	0	0	0	0	9
Mutombo	1-4	0-0	0-1	4	1	2	0	1	0	2	13
Beard	0-0	0-0	0-0	1	0	0	0	1	0	0	4
Holloway	0-2	0-0	0-0	1	5	0	0	3	1	0	9
<u>Clark</u>	0-0	0-0	0-0	1	0	0	0	1	0	0	1
TEAM				2				0			
Totals	20-57	4-20	12-18	38	21	56	6	15	5	6	200
San Diego St	ate FG	3FG	FT	R	F	TP	A	TO	s	В	MP
<u>San Diego St</u> Johnson *	ate FG 3-4	3FG 0-0	FT 2-3	R 4	F 2	<u>TP</u> 8	A 0	TO	S 0	B	<u>MP</u> 20
Johnson * Mensah * Bradley *	3-4	0-0	2-3	4	2 2 2	8	0	1	0 1 0	0	20
Johnson * Mensah * Bradley * Pulliam *	3-4 1-5 7-16 3-9	0-0 0-0 1-5 1-3	2-3 2-2 3-5 0-2	4 6 7 1	2 2 2 2	8 4 18 7	0 0 3 8	1 2 4 1	0 1 0 3	0 4 1 1	20 23 31 35
Johnson * Mensah * Bradley * Pulliam * Butler *	3-4 1-5 7-16 3-9 6-6	0-0 0-0 1-5 1-3 3-3	2-3 2-2 3-5 0-2 1-2	4 6 7 1 2	2 2 2 2 2 4	8 4 18 7 16	0 0 3 8 3	1 2 4 1 1	0 1 0 3 3	0 4 1	20 23 31 35 20
Johnson * Mensah * Bradley * Pulliam * Butler * Tomaic	3-4 1-5 7-16 3-9 6-6 0-3	0-0 0-0 1-5 1-3	2-3 2-2 3-5 0-2	4 6 7 1 2 1	2 2 2 2	8 4 18 7 16 0	0 0 3 8 3 0	1 2 4 1	0 1 0 3	0 4 1 1	20 23 31 35 20 10
Johnson * Mensah * Bradley * Pulliam * Butler * Tomaic Seiko	3-4 1-5 7-16 3-9 6-6 0-3 2-2	0-0 0-0 1-5 1-3 3-3 0-3 1-1	2-3 2-2 3-5 0-2 1-2 0-0 0-0	4 6 7 1 2 1 2	2 2 2 2 4 0	8 4 18 7 16 0 5	0 0 3 8 3 0 0	1 2 4 1 1	0 1 3 3 0 1	0 4 1 1 0 1 0	20 23 31 35 20
Johnson * Mensah * Bradley * Pulliam * Butler * Tomaic Seiko Dinwiddie Jr.	3-4 1-5 7-16 3-9 6-6 0-3 2-2 1-3	0-0 0-0 1-5 1-3 3-3 0-3 1-1 1-1	2-3 2-2 3-5 0-2 1-2 0-0 0-0 0-0	4 6 7 1 2 1 2 1 2 0	2 2 2 2 4 0 1 2	8 4 18 7 16 0 5 3	0 0 3 8 3 0 0 0	1 2 4 1 1 0 0 1	0 1 3 3 0 1 0	0 4 1 0 1 0 0 0	20 23 31 35 20 10 10 10
Johnson * Mensah * Bradley * Pulliam * Butler * Tomaic Seiko Dinwiddie Jr. Diabate	3-4 1-5 7-16 3-9 6-6 0-3 2-2 1-3 4-7	0-0 0-0 1-5 1-3 3-3 0-3 1-1 1-1 1-1 0-0	2-3 2-2 3-5 0-2 1-2 0-0 0-0 0-0 0-0 0-0	4 6 7 1 2 1 2 0 3	2 2 2 4 0 1 2 2 4 2 2 2 2 2	8 4 18 7 16 0 5 3 8	0 0 3 8 3 0 0 0 0 0	1 2 4 1 1 0 0 1 1	0 1 3 3 0 1 0 0	0 4 1 1 0 1 0 0 0 0	20 23 31 35 20 10 10 18 11
Johnson * Mensah * Bradley * Pulliam * Butler * Tomaic Seiko Dinwiddie Jr.	3-4 1-5 7-16 3-9 6-6 0-3 2-2 1-3 4-7 0-1	0-0 0-0 1-5 1-3 3-3 0-3 1-1 1-1 1-1 0-0 0-0	2-3 2-2 3-5 0-2 1-2 0-0 0-0 0-0 0-0 0-0 0-0	4 6 7 1 2 1 2 0 3 1	2 2 2 4 0 1 2 2 4 0 1 2 2 0	8 4 18 7 16 0 5 3 8 8 0	0 0 3 8 3 0 0 0 0 0 0 0	1 2 4 1 1 0 0 1 1 0	0 1 3 3 0 1 0 0 0 0	0 4 1 0 1 0 0 0 0 0	20 23 31 35 20 10 10 10 18 11 6
Johnson * Mensah * Bradley * Pulliam * Butler * Tomaic Seiko Dinwiddie Jr. Diabate	3-4 1-5 7-16 3-9 6-6 0-3 2-2 1-3 4-7	0-0 0-0 1-5 1-3 3-3 0-3 1-1 1-1 1-1 0-0	2-3 2-2 3-5 0-2 1-2 0-0 0-0 0-0 0-0 0-0 0-0 0-0 0-0 0-0 0	4 6 7 1 2 1 2 0 3 1 3 1 3	2 2 2 4 0 1 2 2 2 2 0 0 0	8 4 18 7 16 0 5 3 8 8 0 4	0 0 3 8 3 0 0 0 0 0 0 0 0 0	1 2 4 1 0 0 1 1 1 0 1	0 1 3 3 0 1 0 0 0 0 1	0 4 1 0 0 1 0 0 0 0 0 0	20 23 31 35 20 10 10 18 11
Johnson * Mensah * Bradley * Pulliam * Butler * Tomaic Seiko Dinwiddie Jr. Diabate Baker-Mazara	3-4 1-5 7-16 3-9 6-6 0-3 2-2 1-3 4-7 0-1 2-3 0-0	0-0 0-0 1-5 1-3 3-3 0-3 1-1 1-1 0-0 0-0 0-0 0-0 0-0 0-0	2-3 2-2 3-5 0-2 1-2 0-0 0-0 0-0 0-0 0-0 0-0 0-3 0-0	4 6 7 1 2 1 2 0 3 1 3 0	2 2 2 4 0 1 2 2 2 0 0 0 0 0	8 4 18 7 16 0 5 3 8 0 4 0	0 0 3 8 3 0 0 0 0 0 0 0 0 0 0 0 0	1 2 4 1 0 0 1 1 0 1 0 1 0	0 1 3 3 0 1 0 0 0 0 1 1 1	0 4 1 0 1 0 0 0 0 0 0 0 0 0	20 23 31 35 20 10 10 10 10 10 10 14 11 6 14
Johnson * Mensah * Bradley * Pulliam * Butler * Tomaic Seiko Dinwiddie Jr. Diabate Baker-Mazara Arop Alger Barnett	3-4 1-5 7-16 3-9 6-6 0-3 2-2 1-3 4-7 0-1 2-3	0-0 0-0 1-5 1-3 3-3 0-3 1-1 1-1 1-1 0-0 0-0 0-0 0-0	2-3 2-2 3-5 0-2 1-2 0-0 0-0 0-0 0-0 0-0 0-0 0-0 0-0 0-0 0	4 6 7 1 2 1 2 0 3 1 3 0 0 0	2 2 2 4 0 1 2 2 2 2 0 0 0	8 4 18 7 16 0 5 3 8 8 0 4	0 0 3 8 3 0 0 0 0 0 0 0 0 0	1 2 4 1 0 0 1 1 0 1 0 1 0 0 0	0 1 3 3 0 1 0 0 0 0 1	0 4 1 0 0 1 0 0 0 0 0 0	20 23 31 35 20 10 10 10 18 11 6 14
Johnson * Mensah * Bradley * Pulliam * Butler * Tomaic Seiko Dinwiddie Jr. Diabate Baker-Mazara Arop Alger	3-4 1-5 7-16 3-9 6-6 0-3 2-2 1-3 4-7 0-1 2-3 0-0	0-0 0-0 1-5 1-3 3-3 0-3 1-1 1-1 0-0 0-0 0-0 0-0 0-0 0-0	2-3 2-2 3-5 0-2 1-2 0-0 0-0 0-0 0-0 0-0 0-0 0-3 0-0	4 6 7 1 2 1 2 0 3 1 3 0	2 2 2 4 0 1 2 2 2 0 0 0 0 0	8 4 18 7 16 0 5 3 8 0 4 0	0 0 3 8 3 0 0 0 0 0 0 0 0 0 0 0	1 2 4 1 0 0 1 1 0 1 0	0 1 3 3 0 1 0 0 0 0 1 1 1	0 4 1 0 1 0 0 0 0 0 0 0 0 0	20 23 31 35 20 10 10 10 10 10 10 14 11 6 14

Halftime: San Diego State 40, Georgetown 32. FG%: San Diego State 48.3, Georgetown 35.1. 3FG%: San Diego State 43.8, Georgetown 20.0. FT%: Georgetown 66.7, San Diego State 47.1. Officials: Pat Driscoll, Darron George, Deron White. Technicals: none.



<u>GAME 6</u> No. 24 Southern California 58 San Diego State 43

Nov. 26, 2021 | Anaheim, Calif Anaheim Arena | Att.: 2,890

ANAHEIM, Calif. - Trey Pulliam scored 11 points, while Lamont Butler and Aguek Arop each had nine, but the No. 24 Southern California Trojans, were able to limit the San Diego State Aztecs to 32.1 percent shooting and defeated SDSU 58-43 in the championship game of the Paycom Wooden Legacy on Friday night.

"It was a defensive struggle in the first half, no question about that," Aztec head coach Brian Dutcher said. "The only separation we gave them was that we missed three one-on-ones in a row and they had a basket right before the half, which gave them a little lead. I tried to encourage the team, a seven-point game at halftime is nothing in college basketball. But we let them come out and get a run on us early in the second half and they built a 15-point lead. We fought, cut it back to eight, but they're a good defensive team, they played good defense on us."

Isaiah Mobley scored 18 points and had 12 rebounds, Drew Peterson added 16 points and Chevez Goodwin finished with 10 as the Trojans improved to 6-0. They held the Aztecs to just 15 points in the first half.

San Diego State (4-2) was held to its lowest-scoring opening half since 14 points against Air Force on Jan. 12, 2019.

The Aztecs had just one first-half assist on six made baskets, and seven total assists in the game. San Diego State also lost the rebounding battle, with USC pulling down 49 to SDSU's 33.

Both teams struggled to score before halftime, but the Trojans went on an 8-0 run in the final 5:29 to lead 22-15 at the break. San Diego State shot just 23.1% from the field in the first half, while USC was not much better at 33.3%.

USC started the second half on a 10-2 run to take a 32-17 lead with 15:56 remaining in the game. The Aztecs didn't reach the 20-point mark until a 3-pointer by Aguek Arop with 15:03 to play.

Boogie Ellis, who started the game leading USC in scoring at 17.0 points per game, was held to just two points on 1-of-6 shooting.

BIG PICTURE

San Diego State: A three-game winning streak against Top 25 teams came to an end for the Aztecs, who face Long Beach State at home Tuesday before a trip to Ann Arbor to face No. 20 Michigan on Dec. 4. . San Diego State had a 10-2 record in neutral-site games before losing Friday.

Southern Califo	rnia FG	3FG	FT	R	F	TP	Α	TO	S	В	MP
Goodwin *	5-6	0-0	0-4	5	2	10	0	1	0	2	19
Mobley *	7-19	1-5	3-8	12	2	18	1	0	1	2	37
<u>Ellis</u> *	1-6	0-2	0-2	4	3	2	0	1	0	0	35
Peterson *	6-10	1-2	3-3	6	3	16	3	3	2	1	36
Anderson *	3-8	2-3	0-0	6	1	8	4	1	1	0	30
Agbonkpolo	1-3	0-1	0-0	1	1	2	0	2	0	1	12
Morgan	1-3	0-0	0-0	8	2	2	1	0	0	1	20
Dixon-Waters	0-2	0-1	0-1	3	2	0	1	0	0	0	10
TEAM				4				0			
Totals	24-57	4-14	6-18	49	16	58	10	8	4	7	200
San Diego St		3FG	FT	R	F	TP	A	TO	S	B	MP
Johnson *	1-3	0-1	1-3	3	1	3	1	0	0	0	22
<u>Mensah</u> *	4-6	0-0	0-3	7	2	8	0	0	1	3	27
<u>Bradley</u> *	1-7	0-4	1-1	4	4	3	2	1	0	0	24
<u>Pulliam *</u>	4-10	1-2	2-4	3	4	11	1	3	1	0	34
<u>Butler *</u>	4-14	1-3	0-0	3	1	9	1	0	1	0	35
Dinwiddie Jr.	0-5	0-4	0-0	0	2	0	1	1	0	0	20
Arop	4-7	1-1	0-0	6	4	9	0	0	2	0	21
Diabate	0-0	0-0	0-0	1	1	0	0	1	0	0	3
<u>Baker-Mazara</u>	0-1	0-1	0-0	0	1	0	0	0	0	0	6
Tomaic	0-3	0-1	0-0	0	1	0	1	0	0	0	8
TEAM				6				0			
Totals	18-56	3-17	4-11	33	21	43	7	6	5	3	200

Halftime: Southern California 22, San Diego State 15. FG%: Southern California 42.1, San Diego State 32.1. 3FG%: Southern California 28.6, San Diego State 17.6. FT%: San Diego State 36.4, Southern California 33.3. Officials: Larry Spaulding, Deron White, Chris Rastatter. Technicals: none.



<u>GAME 7</u> San Diego State 72 Long Beach State 47

Nov. 30, 2021 | San Diego, Calif. Viejas Arena | Att.: 11,917

SAN DIEGO - Trey Pulliam scored 16 points, including the first four in an 18-2 run in the first half that gave San Diego State control en route to a 72-47 win against Long Beach State on Tuesday night at Viejas Arena.

"It was nice to have a little breathing room today," Aztecs head coach Brian Dutcher said. "We created a lead, maintained it, built on it, so we weren't playing in a nail-biter like we've played in the last couple of games. It was good to get out on the break; we worked hard on that. I told the guys if we got stops and rebounds, we'd have the opportunity to run. We've been getting stops, but we haven't been rebounding. We did a little better job of rebounding until the very end, and that allowed us to get out on the fast break."

Matt Bradley had 12 points and Keith Dinwiddie scored 12 off the bench for SDSU (5-2), which beat Long Beach State (2-5) for the seventh straight time and the 15th time in 16 games. Lamont Butler scored 11.

Colin Slater led Long Beach State with eight points.

The Aztecs bounced back from a rough performance in a 58-43 loss to No. 20 Southern California on Friday night in the title game of the Wooden Legacy in Anaheim.

San Diego State will play at No. 24 Michigan on Saturday. It will be coach Brian Dutcher's first time back at Crisler Center since he was on the staffs of Bill Frieder and Steve Fisher from the 1988-89 season until Fisher was fired before the 1997-98 season. Dutcher had a hand in recruiting the Fab Five, including Juwan Howard, who is in his third season as Michigan's coach.

Dutcher followed Fisher to SDSU in 1999 and was elevated to head coach after Fisher retired following the 2016-17 season.

The Aztecs trailed 13-12 when they went on an 18-2 run to take control. Pulliam scored the first four points of the run, on a reverse layup off a turnover and a floater after Lamont Butler stole the ball.

Butler and Chad Baker-Mazara made 3-pointers and Keshad Johnson had a windmill slam dunk to make it 28-15. Dinwiddie made two free throws to finish the run.

Long Beach S	tate	FG	3FG	FT	R	F	TP	Α	TO	S	B	MP
Roberts	*	2-5	0-0	1-3	6	0	5	0	2	0	0	20
Cobb	*	1-2	0-1	2-2	4	0	4	0	1	0	0	20
Murray	*	3-13	0-1	0-0	1	0	6	2	3	1	0	26
Jones	*	3-9	0-4	0-0	4	2	6	0	3	1	1	24
Traore	*	3-5	0-0	0-4	7	4	6	1	1	0	1	20
Hampton		1-5	0-1	3-5	4	2	5	0	4	1	0	19
Scott		1-1	0-0	0-0	1	3	2	1	0	0	0	11
<u>Slater</u>		3-8	0-2	2-2	1	1	8	0	3	0	0	21
Mansel		1-2	0-0	0-2	1	1	2	2	0	0	0	12
<u>Rotegaard</u>		0-1	0-1	1-2	1	1	1	0	0	0	0	9
Neal		0-3	0-1	2-2	1	1	2	0	1	1	0	11
Rhoden		0-0	0-0	0-0	0	0	0	0	1	0	0	4
Yan		0-1	0-0	0-0	1	0	0	0	0	0	0	4
TEAM					4				0			
Totals	1	8-55	0-11	11-22	36	15	47	6	19	4	2	200
San Diego	Stat	e FG	3FG	FT	R	F	TP	A	TO	s	В	MP
Johnson	*	4-6	0-0	0-0	3	4	8	1	1	2	0	18
Mensah	*	0-3	0-1	0-0	11	4	0	2	2	2	0	22
Bradlev	*	4-8	1-2	3-4	7	4	12	2	3	1	0	25
Pulliam	*	7-9	1-1	1-2	1	2	16	5	2	2	0	24
Butler	*	3-5	1-2	4-4	1	1	11	3	3	3	1	25
Tomaic		0-1	0-0	0-0	1	2	0	0	0	0	2	17
Dinwiddie		4-9	2-7	2-2	2	1	12	1	1	1	0	21
Diabate		1-4	0-0	1-2	4	1	3	0	0	0	1	10
Baker-Mazar	α	2-7	1-3	2-2	2	0	7	1	1	1	2	18
Arop		1-3	1-2	0-0	1	1	3	0	0	0	0	10
Alger		0-3	0-2	0-0	0	1	0	0	0	1	0	3
Barnett		0-0	0-0	0-0	0	0	0	0	0	0	0	3
Broughton, T	y	0-0	0-0	0-0	1	0	0	0	1	0	0	2
Broughton, T		0-1	0-0	0-0	0	1	0	0	0	0	0	2
TEAM				_	4				0			
Totals	1	8-56	3-17	4-11	33	21	43	7	6	5	3	200

Halftime: San Diego State 35, Long Beach State 21. FG%: San Diego State 43.3, Long Beach State 32.7. 3FG%: San Diego State 33.3, Long Beach State 00.0. FT%: San Diego State 81.3, Long Beach State 50.0 Officials: Gregory Nixon, Shawn Lehigh, Nate Harris. Technicals: none



GAME 8 No. 24 Michigan 72 San Diego State 58

Dec. 4, 2021 | Ann Arbor, Mich. Crisler Center | Att.: 12,523

ANN ARBOR, Mich. - Matt Bradley scored 22 points, one of his season high, but it wasn't enough in San Diego State's 72-58 loss at No. 24 Michigan on Saturday afternoon in the Crisler Center.

"I've challenged this team," Aztecs head coach Brian Dutcher said. "I've given us a really difficult schedule. We set a game plan. Michigan had been struggling from three; they were shooting I think 29 percent for the year. (Michigan center Hunter) Dickinson had made one three all year and people basically weren't guarding him. And to his credit, he stepped up and made three today. They (average) five as a team. I think they hit 11 today...11-for-20. So when you run into a team that shoots that high percentage from three, especially in their home gym, it's hard to get a win."

Aztec senior forward Nathan Mensah had two blocks and moved into a tie with San Diego State Hall of Famer Michael Cage for fourth place on the program's career blocks list with 118.

Dickinson had 23 points and 14 rebounds, freshman Caleb Houstan scored a season-high 17 points for the Wolverines.

The Wolverines (5-3) led by just two points at halftime, coming off a 21-point loss at North Carolina. They bounced back and pulled away with a 17-2 run to take a 64-45 lead.

The Aztecs (5-3) were led by Bradley's 22 points and Keshad Johnson had seven rebounds to lead SDSU.

"We played a solid first half," Dutcher said. "We wore down. Trey (Pulliam) wore down. All the things we put on the board; win the free throw battle, we led that at half (and) won that for the game. Win the rebounding war. We were up two rebounds in the first half, and I think they outrebounded us by three. So, we had some keys to the game. Taking away the three was not one of them. That was intentional. Obviously, we rolled the dice, and they made a lot of threes today and that always wins college games. I don't think we give up more than five a game when we concentrate on that. We had a different set of thoughts about this game. We're going to give them some threes, and to their credit they stepped up and made them."

FAMILIAR FACE

San Diego State coach Brian Dutcher helped recruit Michigan coach Juwan Howard to play for the Wolverines three decades ago when he was an assistant under Steve Fisher. Dutcher 10 seasons as an assistant at Michigan from 1988-89 through 1997-98. He succeeded Fisher at San Diego State in 2017.

San Diego St	ate FG	3FG	FT	R	F	TP	A	TO	S	В	MP
Johnson *	2-6	0-2	1-2	7	0	5	0	1	0	1	22
<u>Mensah</u> *	2-5	0-1	0-0	5	2	4	0	2	0	2	26
Seiko *	1-5	1-5	0-0	2	0	3	1	1	1	0	32
Bradley *	9-16	2-5	2-3	4	3	22	2	5	2	0	33
Pulliam *	2-9	0-2	3-4	5	4	7	2	2	2	0	37
<u>Dinwiddie Jr.</u>	3-8	2-6	0-0	2	2	8	0	1	1	0	14
Tomaic	1-2	0-0	0-1	2	1	2	1	1	0	1	16
Arop	0-1	0-0	0-0	4	0	0	0	1	0	0	11
Baker-Mazara	2-4	1-2	2-2	1	1	7	0	0	0	0	8
TEAM				1				2			
Totals	22-56	6-23	8-12	33	13	58	6	16	6	4	200
Michigan	FG	3FG	FT	R	F	TP	A	TO	s	В	MP
<u>Michigan</u> Diabate *		3FG 0-0	FT 0-0	R 0	F O	TP 2	A 0	TO 1	S 0	B 1	<u>MP</u> 7
Diabate *	1-3								-	-	
Diabate * Dickinson *	1-3 10-16	0-0	0-0	0	0	2	0	1	0	1	7
Diabate * Dickinson * Jones *	1-3 10-16 2-4	0-0 3-3	0-0 0-0	0	0	2 23	0	1 0	0	1	7 39
Diabate * Dickinson * Jones * Houstan *	1-3 10-16 2-4 6-10	0-0 3-3 0-1	0-0 0-0 0-0	0	0 3 3	2 23 4	0 3 1	1 0 1	0 3 0	1 1 0	7 39 17
Diabate * Dickinson * Jones * Houstan * Brooks *	1-3 10-16 2-4 6-10	0-0 3-3 0-1 4-5	0-0 0-0 0-0 1-2	0 14 1 5	0 3 3 2	2 23 4 14	0 3 1	1 0 1 2	0 3 0 2	1 1 0 0	7 39 17 35
Diabate * Dickinson * Jones * Houstan * Brooks * Johns Jr.	1-3 10-16 2-4 6-10 3-11	0-0 3-3 0-1 4-5 2-6	0-0 0-0 0-0 1-2 2-3	0 14 1 5 4	0 3 3 2 2 2	2 23 4 14 10	0 3 1 1 5	1 0 1 2 3	0 3 0 2 3	1 1 0 0 1	7 39 17 35 39
Diabate * Dickinson * Jones * Houstan * Brooks * Johns Jr. Collins	1-3 10-16 2-4 6-10 3-11 1-2	0-0 3-3 0-1 4-5 2-6 1-2	0-0 0-0 0-0 1-2 2-3 0-0	0 14 1 5 4 0	0 3 3 2 2 1	2 23 4 14 10 3	0 3 1 1 5 0	1 0 1 2 3 1	0 3 0 2 3 0	1 1 0 0 1 0	7 39 17 35 39 14
Diabate * Dickinson * Jones * Houstan * Brooks * Johns Jr. Collins Williams II	1-3 10-16 2-4 6-10 3-11 1-2 3-7	0-0 3-3 0-1 4-5 2-6 1-2 0-0	0-0 0-0 0-0 1-2 2-3 0-0 2-6	0 14 1 5 4 0 4	0 3 3 2 2 1 2	2 23 4 14 10 3 8	0 3 1 1 5 0 3	1 0 1 2 3 1 1	0 3 0 2 3 0 1	1 1 0 0 1 0 0	7 39 17 35 39 14 24
<u>Diabate</u> * <u>Dickinson*</u> Jones* Houstan*	1-3 10-16 2-4 6-10 3-11 1-2 3-7 2-5	0-0 3-3 0-1 4-5 2-6 1-2 0-0 1-2	0-0 0-0 1-2 2-3 0-0 2-6 0-0	0 14 1 5 4 0 4 6	0 3 3 2 2 1 2 1 2 1	2 23 4 14 10 3 8 5	0 3 1 1 5 0 3 0	1 0 1 2 3 1 1 2	0 3 0 2 3 0 1 0	1 1 0 0 1 0 0 0 0	7 39 17 35 39 14 24 21

Halftime: Michigan 36, San Diego State 34. FG%: Michigan 46.7, San Diego State 39.3. 3FG%: Michigan 55.0, San Diego State 26.1. FT%: San Diego State 66.7, Michigan 45.5. Officials: Kelly Pfeifer, Lewis Garrison, Deldre Carr. Technicals: none.



<u>GAME 9</u> San Diego State 66 Cal State Fullerton 56

Dec. 8, 2021 | San Diego, Calif. Viejas Arena | Att.: 11,823

SAN DIEGO - Three Aztecs scored in double figures and the San Diego State men's basketball team hit a season-best eight three pointers in a 66-56 victory over the Cal State Fullerton Titans on Wednesday night in Viejas Arena.

"I know I've said this before and I'm going say it again. 'It's hard to win a college basketball game,'" Aztec head coach Brian Dutcher said. "I don't care where you're playing, who you're playing, it's hard to win a game. And to our credit, we found a way to win. Everybody deals with adversity. You know, not having Lamont (Butler); Tairou (Daibate) is out; AG (Aguek Arop), he couldn't go. At pregame meal today, Josh (Tomaic) said he didn't think he could play because his hip was bothering him. He missed two days of practice and just went to walk-through today and he found a way to gut it out and give us valuable minutes when Keshad got in foul trouble. So, can we play better? 100 percent we can play better. But did we play good enough to win tonight? Yes, we did. And so, I'm happy with that."

Matt Bradley led the offensive charge with his second consecutive game with 22 points. He also chipped in with a share of the team lead with three assists and added two rebounds and a steal. Trey Pulliam finished with 15 points, career-bests with seven boards and four steals as well as three assists and a block. Adam Seiko with 11 points, his first double digit scoring effort of the year and chipped in with three rebounds, two steals and an assist.

Leading by a point, 52-51 with 3:57 to play, Bradley took over. He made the second and third of three straight buckets from the San Bernardino native, and he then assisted on a Seiko 3-pointer to give San Diego State (6-3) a six-point cushion which it pushed to double digits by the final horn.

The Aztecs limited the Cal State Fullerton (4-5) to 38.9 percent shooting in the game; the sixth time in eight games this season SDSU has held its opponent to less than 40 percent from the floor. San Diego State equaled a season-best with 15 assists and used those on 24 made baskets.

Both its 11 steals and 16 turnovers forced are the second most in a game this year by the Aztecs and led to 21 points for San Diego State.

The Titan offense was led by Tray Maddox Jr.'s 15 points and Vincent Lee topped the squad with seven rebounds.

Cal State Full	erton FG	3FG	FT	R	F	TP	Α	TO	S	B	MP
Lee *	3-4	0-0	1-2	7	2	7	1	1	0	0	35
Anosike *	4-9	0-1	1-2	6	4	9	3	4	1	0	34
Maddox Jr., T *	6-14	3-8	0-0	0	4	15	1	2	1	0	29
Milstead *	1-4	0-2	2-2	0	4	4	3	2	1	0	17
San Antonio *	1-3	1-2	0-0	2	0	3	1	1	1	0	20
Wrightsell Jr.	0-5	0-3	2-2	4	2	2	0	5	1	0	26
Maddox Jr., D	4-8	3-5	0-0	3	3	11	1	0	1	0	22
Doumbia	0-1	0-1	0-0	0	0	0	0	1	1	0	6
Laku	1-1	0-0	0-0	0	0	2	0	0	0	0	5
Harris	1-5	0-0	1-2	2	0	3	0	0	1	0	6
TEAM				5				0			
Totals	21-54	7-22	7-10	29	19	56	10	16	8	0	200
Iorais	21 34	1 22	/ 10	47	17	30	10	10		•	200
		3FG	FT	r R	F	TP	A	то	s	В	MP
San Diego St Johnson *					.,				-	-	MP
<u>San Diego St</u>	ate FG	3FG	FT	R	F	TP	A	то	s	-	
San Diego St Johnson *	ate FG 1-3	3FG 0-1	FT 0-0	R	F	TP 2	A 3	TO 2	S	B	<u>MP</u> 16
San Diego St Johnson * Mensah * Seiko *	ate FG 1-3 2-5	3FG 0-1 0-0	FT 0-0 2-4	R 2 9	F 4	TP 2 6	A 3 2	TO 2 4	S 1 2	B 1 3	MP 16 32
San Diego St Johnson * Mensah * Seiko *	ate FG 1-3 2-5 4-6	3FG 0-1 0-0 3-4	FT 0-0 2-4 0-0	R 2 9 3	F 4 1 0	TP 2 6 11	A 3 2 1	TO 2 4 0	S 1 2 2	B 1 3 0	MP 16 32 35
San Diego St Johnson * Mensah * Seiko * Bradley *	ate FG 1-3 2-5 4-6 8-18	3FG 0-1 0-0 3-4 2-4	FT 0-0 2-4 0-0 4-4	R 2 9 3 2	F 4 1 0	TP 2 6 11 22	A 3 2 1 3	TO 2 4 0 2	s 1 2 2 1	B 1 3 0	MP 16 32 35 35
San Diego St Johnson * Mensah * Seiko * Bradley * Pulliam *	ate FG 1-3 2-5 4-6 8-18 5-10	3FG 0-1 0-0 3-4 2-4 1-3	FT 0-0 2-4 0-0 4-4 4-4	R 2 9 3 2 7	F 4 1 0 1 2	TP 2 6 11 22 15	A 3 2 1 3 3	TO 2 4 0 2 5	S 1 2 2 1 4	B 1 3 0 0	MP 16 32 35 35 37
San Diego St Johnson * Mensah * Seiko * Bradley * Pulliam * Tomaic	ate FG 1-3 2-5 4-6 8-18 5-10 2-5	3FG 0-1 0-0 3-4 2-4 1-3 1-3	FT 0-0 2-4 0-0 4-4 4-4 4-4 0-2	R 2 9 3 2 7 4	F 4 1 0 1 2 1	TP 2 6 11 22 15 5	A 3 2 1 3 3 1	TO 2 4 0 2 5 1	S 1 2 2 1 4 1	B 1 3 0 0 1 0	MP 16 32 35 35 35 37 29
San Diego St Johnson * Mensah * Seiko * Bradley * Pulliam * Tomaic Dinwiddie	ate FG 1-3 2-5 4-6 8-18 5-10 2-5 0-1	3FG 0-1 0-0 3-4 2-4 1-3 1-3 0-1	FT 0-0 2-4 0-0 4-4 4-4 0-2 0-0	R 2 9 3 2 7 4 1	F 4 1 0 1 2 1	TP 2 6 11 22 15 5 0	A 3 2 1 3 3 1 0	TO 2 4 0 2 5 1	S 1 2 1 4 1 0	B 1 3 0 0 1 0 1 0 0	MP 16 32 35 35 37 29 5
San Diego St Johnson * Mensah * Seiko * Bradley * Pulliam * Tomaic Dinwiddie Baker-Mazara *	ate FG 1-3 2-5 4-6 8-18 5-10 2-5 0-1	3FG 0-1 0-0 3-4 2-4 1-3 1-3 0-1	FT 0-0 2-4 0-0 4-4 4-4 0-2 0-0	R 2 9 3 2 7 4 1 3	F 4 1 0 1 2 1	TP 2 6 11 22 15 5 0	A 3 2 1 3 3 1 0	TO 2 4 0 2 5 1 1 1	S 1 2 1 4 1 0	B 1 3 0 0 1 0 1 0 0	MP 16 32 35 35 37 29 5

Halftime: San Diego State 32, Cal State Fullerton 22. FG%: San Diego State 45.3, Cal State Fullerton 38.9. 3FG%: San Diego State 44.4, Cal State Fullerton 31.8. FT%: San Diego State 71.4, Cal State Fullerton 70.0 Officials: Mike Scyphers, Frank Harvey III, Casey McCellan. Technicals: none.





GAME 10 San Diego State 63 Saint Mary's 53

Dec. 17, 2021 | Phoenix, Ariz. Footpring Center | Att.: 1,500

PHOENIX – Senior guard Trey Pulliam was one of three Aztecs in double figures and for the eighth time in 10 games San Diego State's men's basketball team limited its opponent to under 40 percent shooting in a 63-53 victory over the Saint Mary's Gaels at the Footprint Center.

Pulliam led all scorers with 15 points on 6-of-11 shooting from the field, including going 1-of-1 from the bonus distance and was 2-of-2 from the line. In addition, he totaled a game-high six assists and had a steal. Matt Bradley recorded 14 points to go along with two assists, two rebounds and two steals and Adam Seiko equaled a career-best four 3-pointers on four attempts and finished with a season-high 12 points.

Leading 26-25 at the half, San Diego State (7-3) came out in the second half and built an 11-point advantage, 46-35 with 14:23 to play. It looked like SDSU would run away with the game, but Saint Mary's (10-3) had other ideas.

The Gaels went on a 13-3 run over the next seven minutes to slice the Aztecs' lead to a single point, 49-48 with 7:33 to go.

SDSU then sank five free throws followed by a Seiko three to push its advantage back to nine points. Saint Mary's then hit five unanswered points to cut its deficit to four, 57-53 with 2:49 left. From there Bradley hit a layup, and Pulliam added two free throws and another layup to secure the 63-53 victory.

Senior Forward Nathan Mensah dominated on the defensive end finishing with 13 rebounds, five points and three blocks. In two games against Saint Mary's, in the last two years, Mensah scored 23 points, grabbed 26 rebounds and blocked nine shots.

San Diego State returns to action on Wednesday, Dec. 22, when it hosts UC San Diego in Viejas Arena.

San Dieg	o Sta	nte FG	3FG	FT	R	F	TP	Α	TO	s	B	MP
Johnson	*	2-3	0-0	2-3	2	0	6	0	1	2	0	30
Mensah	*	2-10	0-0	1-2	13	3	5	0	2	2	3	30
Seiko	*	4-4	4-4	0-1	2	2	13	1	1	0	0	32
Bradley	*	5-14	0-3	4-4	2	1	14	2	3	2	0	36
Pulliam	*	6-11	1-1	2-2	1	3	15	6	4	1	0	37
Dinwiddie	Jr.	1-4	0-0	0-0	2	1	2	0	0	0	0	8
Tomaic		1-1]-]	0-0	0	3	3	0	1	1	0	8
Arop		1-5	0-0	1-2	5	1	3	1	2	2	0	11
Baker-Maz	ara	1-2	1-1	0-0	1	2	3	0	0	0	0	8
TEAM					7				0			
Totals		23-54	7-10	10-14	35	16	63	10	14	10	3	200
<u>Saint Ma</u>	,											
Juliit mu	rys	FG	3FG	FT	R	F	TP	Α	TO	S	В	MP
Tass	*	FG 4-7	3FG 0-0	FT 4-4	R 4	F 3	TP 12	A 2	TO 4	S 0	B 3	<u>M</u> F 29
										-	_	29
Tass	*	4-7	0-0	4-4	4	3	12	2	4	0	3	
Tass Bowen	*	4-7 1-4	0-0 1-2	4-4 0-0	4	3	12 3	2	4 0	0	3	29 38
Tass Bowen Johnson	*	4-7 1-4 2-6	0-0 1-2 0-0	4-4 0-0 0-2	4 8 7	3 0 4	12 3 4	2 2 0	4 0 1	0 2 0	3 0 0	29 38 23 31
Tass Bowen Johnson Kuhse Ducas Fotu	* * * *	4-7 1-4 2-6 6-14	0-0 1-2 0-0 1-3	4-4 0-0 0-2 0-0	4 8 7 3	3 0 4 3	12 3 4 13	2 2 0 2	4 0 1 2	0 2 0 0	3 0 0 0	29 38 23
<u>Tass</u> <u>Bowen</u> Johnson Kuhse Ducas	* * * *	4-7 1-4 2-6 6-14 1-6	0-0 1-2 0-0 1-3 1-5	4-4 0-0 0-2 0-0 2-2	4 8 7 3 6	3 0 4 3 3	12 3 4 13 5	2 2 0 2 0	4 0 1 2 1	0 2 0 0 0	3 0 0 0 0	29 38 23 31 29 12
Tass Bowen Johnson Kuhse Ducas Fotu	* * * *	4-7 1-4 2-6 6-14 1-6 0-4	0-0 1-2 0-0 1-3 1-5 0-3	4-4 0-0 0-2 0-0 2-2 2-4	4 8 7 3 6 1	3 0 4 3 3 1	12 3 4 13 5 2	2 2 0 2 0 0 0	4 0 1 2 1 4	0 2 0 0 0 0 0	3 0 0 0 0 0	29 38 23 31 29 12 20
Tass Bowen Johnson Kuhse Ducas Fotu Marciulion	* * * *	4-7 1-4 2-6 6-14 1-6 0-4 4-9	0-0 1-2 0-0 1-3 1-5 0-3 1-5	4-4 0-0 0-2 0-0 2-2 2-4 0-0	4 8 7 3 6 1 2	3 0 4 3 3 1 3	12 3 4 13 5 2 9	2 2 0 2 0 0 0 0	4 0 1 2 1 4 1	0 2 0 0 0 0 0 4	3 0 0 0 0 0 0 0	29 38 23 31 29 15 20 11
Tass Bowen Johnson Kuhse Ducas Fotu Marciulion Mullins	* * * *	4-7 1-4 2-6 6-14 1-6 0-4 4-9 1-2	0-0 1-2 0-0 1-3 1-5 0-3 1-5 1-5 1-2	4-4 0-0 0-2 0-0 2-2 2-4 0-0 2-2	4 8 7 3 6 1 2 0	3 0 4 3 3 1 3 0	12 3 4 13 5 2 9 5	2 2 0 2 0 0 0 0 0	4 0 1 2 1 4 1 0	0 2 0 0 0 0 0 4 1	3 0 0 0 0 0 0 0 0	29 38 23 31 29
Tass Bowen Johnson Kuhse Ducas Fotu Marciulion Mullins Saxen	* * * *	4-7 1-4 2-6 6-14 1-6 0-4 4-9 1-2	0-0 1-2 0-0 1-3 1-5 0-3 1-5 1-5 1-2	4-4 0-0 0-2 0-0 2-2 2-4 0-0 2-2	4 8 7 3 6 1 2 0	3 0 4 3 3 1 3 0	12 3 4 13 5 2 9 5	2 2 0 2 0 0 0 0 0	4 0 1 2 1 4 1 0 0	0 2 0 0 0 0 0 4 1	3 0 0 0 0 0 0 0 0	2 3 2 3 2 1 1 2 1

Halftime: San Diego State 26, Saint Mary's 25. FG%: San Diego State 42.6, Saint Mary's 36.5. 3FG%: San Diego State 70.0, Saint Mary's 25.0. FT%: San Diego State 71.4, Saint Mary's 71.4. Officials: Keith Kimble, DJ Carstensen, Rob Riley. Technicals: none.



GAME 11 San Diego State 78 UC San Diego 57

Dec. 22, 2021 | San Diego, Calif. Viejas Arena | Att.: 10,912

SAN DIEGO — Four Aztecs scored in double figures led by Nathan Mensah's career-high 19 points as the San Diego State men's basketball team cruised to a 78-57 victory over the UC San Diego Tritons 78-57 on Wednesday night at Viejas Arena.

"We shot the ball very well," Aztec head coach Brain Dutcher said. "I think it's the third or fourth game in a row where we really shot the three well. When we do that, we're a lot more dangerous. It opens everything up. Nathan Mensah was good around the basket today. He had the same looks against Saint Mary's and couldn't get them to fall. But to his credit, he kept his confidence up."

Mensah scored the game's first bucket, six of the team's first 10 points and finished the night 9-of-12 from the floor and 1-of-2 from the line. He added a game-high nine rebounds and blocked two shots. It was the 18th consecutive game the Accra, Ghana native has had at least one blocked shot and the eighth straight with multiple blocked shots.

In the first 20 minutes, San Diego State (8-3) hit 19-of-33 field goals for a season-best 57.6 percent for the half and finished the game shooting 54.1 percent (33-of-61), also a season high.

The Aztecs had 23 assists on 33 made baskets and hit a season-high nine 3-pointers. They outrebounded the Tritons 33-to-29, including 8-to-7 on the offensive glass and had a 7-to-2 advantage in second-chance points. SDSU forced 18 UCSD turnovers which they converted into 21 points.

SDSU used a 10-0 run in the first half to turn a seven-point game, 33-26 with 4:07 to go before halftime into a 17-point advantage with just under a 1:30 to go before intermission and took a 15 point, 45-30 lead into the break.

The Aztecs maintained its double-digit lead throughout the second half, with UC San Diego (6-5) get as close as 10 points with just under 12 minutes to play, but SDSU then went on a 14-0 run to blow the game open and cruised to the 21-point victory.

Joining Mensah in double figures were Keshad Johnson with 13 points on 6-of-8 from the field, including 1-of-2 from distance. He added seven rebounds, four assists and a career-best with three blocks. Matt Bradley also finished with 13 points, five rebounds, six assists and two steals. Adam Seiko wound up with 11 points, two assists, a steal.

UC San Diego	FG	3FG	FT	R	F	TP	Α	TO	S	B	MP
Rocak *	4-15	0-1	2-2	6	2	10	2	4	0	0	27
<u>Nwaokorie</u> *	4-6	1-3	0-0	4	5	9	0	4	1	0	21
Pope *	2-5	1-1	5-5	4	0	10	0	1	0	1	31
Killingsworth *	2-5	0-2	0-0	6	2	4	2	2	0	0	32
Roquemore *	1-4	0-2	1-1	1	1	3	4	2	1	0	32
<u>Kosakowski</u>	6-9	6-9	0-1	1	0	18	0	3	0	0	26
Gray	0-1	0-0	0-0	0	0	0	2	0	0	0	13
Vulikic	1-6	1-4	0-0	0	1	3	2	0	0	0	16
Pearson Jr.	0-0	0-0	0-0	0	0	0	0	0	1	0	1
<u>DeGraaf</u>	0-0	0-0	0-0	0	0	0	1	0	0	0	1
TEAM				7				2			
Totals	20-51	9-22	8-9	29	11	57	13	18	3	1	200
San Diego St	ate FG	3FG	FT	R	F	TP	A	TO	s	В	MP
Johnson *	6-8	1-2	0-2	7	0	13	4	1	0	3	27
Mensah *	9-12	0-0	1-2	9	1	19	0	0	0	2	26
Seiko *	4-10	3-6	0-0	1	1	11	2	0	1	0	30
Bradley *	5-12	3-6	0-0	5	1	13	6	3	2	0	31
Pulliam *	1-6	1-2	1-1	2	2	4	7	2	1	0	33
Dinwiddie Jr.	2-3	1-2	0-0	1	1	5	1	1	0	0	16
<u>Baker-Mazara</u>	3-6	0-1	0-0	0	0	6	2	0	2	0	10
Tomaic	1-1	0-0	0-0	3	0	2	1	0	0	0	12
Arop	1-2	0-0]-]	0	2	3	0	1	2	0	8
<u>Diabate</u>	1-1	0-0	0-0	1	0	2	0	0	0	1	5
Barnett	0-0	0-0	0-0	0	0	0	0	0	0	0	2
Alger	0-0	0-0	0-0	0	0	0	0	1	0	0	1
Broughton, Ty.	0-0	0-0	0-0	1	0	0	0	0	0	0	1
TEAM				3				0			
Totals	33-61	9-19	3-7	33	8	78	23	9	8	6	200

Halftime: San Diego State 45, UC San Diego 30. F6%: San Diego State 54.1, UC San Diego 39.2. 3FG%: San Diego State 47.4, UC San Diego 40.9. FT%: UC San Diego 88.9, San Diego State 42.9. Officials: Eric Curry, Scott Brown, Ryan Holmes. Technicals: none.



GAME 12 San Diego State 62 UNLV 55

Jan. 1, 2022 | Las Vegas, Nev. Thomas & Mack Center | Att.: 5,082

LAS VEGAS - Matt Bradley had 17 points and seven rebounds and Keshad Johnson recorded his first career double double, 10 points and 11 rebounds, to carry San Diego State to a 62-55 win over UNLV on Saturday in each program's Mountain West Conference opener. The victory was San Diego State's 15th-straight against Mountain West Conference opponents and its 12th win against UNLV in Thomas & Mack Center in its last 13 tries.

San Diego State (9-3, 1-0) earned its fourth consecutive victory. Chad Baker added 11 points. Nathan Mensah had 10 points, seven rebounds and four blocks to move in to third place on the program's career blocked shots list. He has 130 rejections in his Aztecs career.

The Aztecs held UNLV to 29.7 percent field goal shooting. That is the lowest for the Runnin' Rebels since they shot 29.0 percent against No. 14 North Carolina on Nov. 30, 2020 (neutral site game). The last time they were held to this percentage or lower at Thomas & Mack Center was Jan. 4, 2017, against Boise State

Trailing by as many as seven points, 20-13, midway through the first half, SDSU used a 22-12 run in the final nine minutes to take a three-point, 35-32 advantage into the intermission.

The San Diego State defense limited UNLV to 23 points in the second half, a season low for the team, and built a 10-point lead with just over half a minute to play before earning the seven point victory.

SDSU dominated the paint, outscoring UNLV 30-16 and it outrebounded the Runnin' Rebels, 55-42. For the Aztecs, it enjoyed season highs in offensive rebounds (19), defensive rebounds (36), total rebounds (55) and rebound margin (+13).

Donovan Williams had 16 points and three blocks for the Runnin' Rebels (8-6, 0-1), whose four-game win streak ended. Bryce Hamilton added 15 points. Royce Hamm Jr. had 14 rebounds.

San Diego State won the game despite being with out two starting guards in Trey Pulliam and Lamont Butler. The pair are averaging 20.3 of the team's 64.5 points per game.

THE BIG NOTE

Brian Dutcher has been on the SDSU sidelines for 35 of SDSU's 39 victories in the series. Those 35 wins have come against 10 different UNLV head coaches (Bill Bayno, Max Good, Charlie Spoonhour, Jay Spoonhour, Lon Kruger, Dave Rice, Todd Simon, Marvin Menzies, T.J. Otzelberger and Kevin Kruger).

San Diego St	ate FG	3FG	FT	R	F	TP	Α	TO	s	B	MP
Johnson *	4-8	0-2	2-3	11	3	10	0	1	0	1	30
Mensah *	3-14	0-0	4-8	7	2	10	1	1	0	4	29
Seiko *	1-2	0-1	2-2	7	2	4	3	2	0	0	38
Bradley *	5-18	2-7	5-6	7	3	17	0	1	2	0	34
Dinwiddie Jr. *	0-5	0-3	1-2	2	1	1	2	0	0	0	15
Baker-Mazara	5-6	1-1	0-0	5	2	11	0	3	1	2	18
Arop	4-8	0-1	1-3	8	3	9	0	1	4	0	22
Tomaic	0-0	0-0	0-0	0	2	0	0	0	0	0	8
Barnett	0-0	0-0	0-0	0	0	0	0	1	0	0	2
Diabate	0-4	0-0	0-0	4	0	0	0	0	0	0	5
TEAM				4				0			
Totals	22-65	3-15	15-24	55	18	62	6	10	7	7	200
UNLV	FG	3FG	FT	R	F	TP	A	TO	s	B	MP
UNLV Williams *	FG 5-13	3FG 1-1	FT 5-9	R 4	F 2	TP 16	A	TO	S 0	B 3	<u>MP</u> 26
Williams *	5-13	1-1	5-9	4	2	16	1	1	0	3	26
Williams * Hamm Jr. *	5-13 2-5	1-1 0-1	5-9 1-3	4 14	2	16 5	1	1	0	3	<u>26</u> 22
Williams * Hamm Jr. * McCabe *	5-13 2-5 1-8	1-1 0-1 1-5	5-9 1-3 0-0	4 14 1	2 5 3	16 5 3	1 1 5	1 2 3	0 0 0	3 0 0	26 22 36
Williams * Hamm Jr. * McCabe * Hamilton *	5-13 2-5 1-8 6-19	1-1 0-1 1-5 3-11	5-9 1-3 0-0 0-0	4 14 1 3	2 5 3 2	16 5 3 15	1 1 5 3	1 2 3 3	0 0 0 0	3 0 0 0	26 22 36 37
Williams * Hamm Jr. * McCabe * Hamilton * Baker *	5-13 2-5 1-8 6-19 2-6	1-1 0-1 1-5 3-11 1-5	5-9 1-3 0-0 0-0 2-2	4 14 1 3 1	2 5 3 2 1	16 5 3 15 7	1 5 3 2	1 2 3 3 1	0 0 0 0 1	3 0 0 0 0	26 22 36 37 26
Williams * Hamm Jr. * McCabe * Hamilton * Baker * Iwuakor	5-13 2-5 1-8 6-19 2-6 0-1	1-1 0-1 1-5 3-11 1-5 0-0	5-9 1-3 0-0 0-0 2-2 0-0	4 14 1 3 1 4	2 5 3 2 1 4	16 5 3 15 7 0	1 5 3 2 0	1 2 3 3 1 0	0 0 0 1 1	3 0 0 0 0 0 2	26 22 36 37 26 13
Williams * Hamm Jr. * McCabe * Hamilton * Baker * Iwuakor Nuga	5-13 2-5 1-8 6-19 2-6 0-1 3-9	1-1 0-1 1-5 3-11 1-5 0-0 1-5	5-9 1-3 0-0 0-0 2-2 0-0 0-0	4 14 1 3 1 4 5	2 5 3 2 1 4 2	16 5 3 15 7 0 7	1 5 3 2 0 0	1 2 3 3 1 0 1	0 0 0 1 1 1	3 0 0 0 0 0 2 0	26 22 36 37 26 13 21
Williams * Hamm Jr. * McCabe * Hamilton * Baker * Iwuakor Nuga Muoka *	5-13 2-5 1-8 6-19 2-6 0-1 3-9 0-2	1-1 0-1 1-5 3-11 1-5 0-0 1-5 0-0	5-9 1-3 0-0 2-2 0-0 0-0 0-0 0-0	4 14 1 3 1 4 5 4	2 5 3 2 1 4 2 2	16 5 3 15 7 0 7 0 7	1 5 3 2 0 0 0	1 2 3 1 0 1 0	0 0 0 1 1 1 0	3 0 0 0 0 2 0 2 0 2	26 22 36 37 26 13 21 10
Williams * Hamm Jr. * McCabe * Hamilton * Baker * Iwuakor * Nuga Muoka Gilbert	5-13 2-5 1-8 6-19 2-6 0-1 3-9 0-2	1-1 0-1 1-5 3-11 1-5 0-0 1-5 0-0	5-9 1-3 0-0 2-2 0-0 0-0 0-0 0-0	4 14 1 3 1 4 5 4 1	2 5 3 2 1 4 2 2	16 5 3 15 7 0 7 0 7	1 5 3 2 0 0 0	1 2 3 1 0 1 0 1	0 0 0 1 1 1 0	3 0 0 0 0 2 0 2 0 2	26 22 36 37 26 13 21 10

Halftime: San Diego State 35, UNLV 32. FG%: San Diego State 33.8, UNLV 29.7. 3FG%: UNLV 25.0, San Diego State 20.0 . FT%: San Diego State 62.5, UNLV 62.5. Officials: Eric Curry, Gergory Nixon, Rob Kueneman. Technicals: none.



<u>GAME 13</u> San Diego State 79 No. 20 Colorado State 49

Jan. 8, 2022 | San Diego, Calif. Viejas Arena | Att.: 10,323

SAN DIEGO - Matt Bradley scored 26 points and San Diego State handed No. 20 Colorado State its first loss of the season, 79-49 Saturday in a game that wasn't supposed to be played until March 1.

Chad Baker-Mazara added 14 points for SDSU, (10-3, 2-0 Mountain West), which outscored the Rams 43-17 in the second half for its largest victory margin ever against a ranked team. Colorado State had been one of three undefeated teams left in Division I coming into Saturday.

The Aztecs originally were scheduled to play Nevada on Saturday but that game was postponed due to COVID-19 issues with the Wolf Pack. The Rams (11-1, 1-1) were supposed to have played at Boise State on Friday night, but that game was postponed due to COVID-19 concerns with the Broncos. The Mountain West adjusted the schedule on Wednesday and sent the Rams to San Diego.

Isaiah Stevens had 19 and David Roddy 17 for Colorado State. Lamont Butler, who returned from a broken wrist, had 11 for SDSU while Aguek Arop had 10.

SDSU held the Rams to just 27.9% shooting from the field.

Bradley, a transfer from California, came on strong late in the first half and stayed hot in the second half in his highest-scoring game of the year. He hit consecutive 3-pointers to help SDSU push a four-point halftime lead to 40-34, and just a few minutes later made consecutive turnaround jumpers to push the lead to 49-36.

Bradley hit a 3-pointer to give SDSU a 19-12 lead with just more than nine minutes left. The Rams came back to tie it several times, the last at 30-30 on two free throws by Roddy with 2:03 left. Bradley then hit a jumper to put the Aztecs ahead and then had a layup right before the buzzer to give him 14 points at the break.

Baker-Mazara scored seven straight points late in the game, on consecutive dunks and then a 3-pointer. The first dunk was set up when Butler blocked a 3-pointer by John Tonje and the second one came after Baker-Mazara's steal.

BIG PICTURE

San Diego State: Butler returned after missing five games with a broken left wrist. But Adam Seiko and Joshua Tomaic, regulars in the rotation, were among several members of the SDSU program who missed the game due to the COVID-19 protocol.

Colorado Sta	ite F	G 3	FG	FT	R	F	TP	A	TO	S	B	MP
Thomas *	• 0	.4	0-2	0-0	0	2	0	1	1	2	2	20
Roddy *	· 4	.9	1-3	8-10	4	3	17	1	5	1	2	33
Thistlewood *	6 0	-1	0-1	0-0	1	3	0	0	0	0	0	11
Moore	· 1	.3	0-2	0-0	3	2	2	0	1	1	0	22
Stevens	5-1	1 3	2-5	7-7	3	2	19	0	2	1	0	36
Tonje	2	7	0-4	4-5	0	2	8	0	2	0	0	20
Moors	0	-0	0-0	1-2	2	1	1	1	2	1	0	7
Jacobs	0	-5	0-2	2-2	3	3	2	0	2	2	1	24
Lake	0	-2	0-1	0-0	0	1	0	0	1	0	0	12
Rivera	0	-0	0-0	0-0	0	0	0	2	0	1	0	13
Baylor	0	-1	0-0	0-0	0	0	0	0	0	0	0	2
TEAM					5				1			
Totals	12-4	3 3-	20	22-26	21	19	49	5	17	9	5	200
	_				_	_					_	
<u>San Diego S</u>			FG	FT	R	F	TP	A	TO	s	B	MP
Johnson *	5	.4	0-0	4-6	3	2	10	1	2	1	1	27
Johnson * Mensah *	* <u>3</u> * 0	-4 -2	0-0 0-0	<u>4-6</u> 0-0	3 3	2	10 0	1 0	2 1	1 2	1	27 23
Johnson * Mensah * Bradley *	3 0 10-1	-4 -2 7	<u>0-0</u> 0-0 4-6	4-6 0-0 2-2	3 3 7	2 4 2	10 0 26	1 0 0	2 1 3	1 2 2	1 1 0	27 23 32
Johnson * Mensah * Bradley * Pulliam *	* 3 * 0 * 10-1	-4 -2 -7 -4	0-0 0-0 4-6 0-0	4-6 0-0 2-2 0-0	3 3 7 2	2 4 2 4	10 0 26 2	1 0 0 4	2 1 3 3	1 2 2 0	1 1 0 0	27 23 32 23
Johnson * Mensah * Bradley * Pulliam * Butler *	* 3 * 0 * 10-1 * 1	-4 -2 7 -4 2	0-0 0-0 4-6 0-0 1-3	4-6 0-0 2-2 0-0 2-2	3 3 7 2 6	2 4 2 4 3	10 0 26 2 11	1 0 0 4 3	2 1 3 3 2	1 2 2 0 4	1 1 0 0 1	27 23 32 23 23 28
Johnson * Mensah * Bradley * Pulliam * Butler * Baker-Mazara	* 3 * 0 * 10-1 * 1 * 1-1 * 4-1	-4 -2 -4 -4 -8	0-0 0-0 4-6 0-0	4-6 0-0 2-2 0-0 2-2 5-6	3 3 7 2 6 2	2 4 2 4 3 2	10 0 26 2 11 14	1 0 0 4 3 2	2 1 3 3 2 1	1 2 2 0 4 1	1 1 0 0	27 23 32 23 23 28 21
Johnson * Mensah * Bradley * Pulliam * Butler *	* 0 * 10-1 * 10-1 * 1-1 * 1-1 * 4-1 4 0	-4 -2 -4 -4 -8 -0	0-0 0-0 4-6 0-0 1-3	4-6 0-0 2-2 0-0 2-2	3 3 7 2 6 2 2 2	2 4 2 4 3 2 4	10 0 26 2 11 14 0	1 0 4 3 2 0	2 1 3 3 2 1 0	1 2 2 0 4 1 0	1 1 0 0 1 2 1	27 23 32 23 23 28 21 8
Johnson ** Mensah ** Bradley ** Pulliam ** Butler ** Baker-Mazara Diabate Arop	* <u>3</u> * <u>0</u> * <u>10-1</u> * <u>1</u> * <u>1</u> * <u>1</u> * <u>4</u> <u>4</u> <u>0</u>	-4 -2 -4 -4 -8 -0 -8	0-0 0-0 4-6 0-0 1-3 1-4	4-6 0-0 2-2 0-0 2-2 5-6	3 3 7 2 6 2 2 8	2 4 2 4 3 2	10 0 26 2 11 14 0 10	1 0 4 3 2 0 3	2 1 3 3 2 1	1 2 2 0 4 1 0 1	1 1 0 0 1 2	27 23 32 23 23 28 21
Johnson * Mensah * Bradley * Pulliam * Butler * Baker-Mazara Diabate	* <u>3</u> * <u>0</u> * <u>10-1</u> * <u>1</u> * <u>1</u> * <u>1</u> * <u>4</u> <u>4</u> <u>0</u>	-4 -2 -4 -4 -4 -8 -0 -8	0-0 0-0 4-6 0-0 1-3 1-4 0-0	4-6 0-0 2-2 0-0 2-2 5-6 0-0	3 3 7 2 6 2 2 2	2 4 2 4 3 2 4	10 0 26 2 11 14 0	1 0 4 3 2 0	2 1 3 3 2 1 0	1 2 2 0 4 1 0	1 1 0 0 1 2 1	27 23 32 23 23 28 21 8
Johnson ** Mensah ** Bradley ** Pulliam ** Butler ** Baker-Mazara Diabate Arop	* <u>3</u> * <u>0</u> * <u>10-1</u> * <u>1</u> * <u>1</u> * <u>1</u> * <u>4</u> <u>4</u> <u>0</u>	-4 -2 -7 -4 -2 -3	D-0 D-0 4-6 D-0 1-3 1-4 D-0 D-1	4-6 0-0 2-2 0-0 2-2 5-6 0-0 2-4	3 3 7 2 6 2 2 8	2 4 2 4 3 2 4 2 4 2	10 0 26 2 11 14 0 10	1 0 4 3 2 0 3	2 1 3 2 1 0 2	1 2 2 0 4 1 0 1	1 1 0 0 1 2 1 2	27 23 32 23 28 21 8 26
Johnson * Mensah * Bradley * Pulliam * Butler * Baker-Mazara Diabate Arop Dinwiddie Jr.	* <u>3</u> * <u>0</u> * <u>10-</u> * <u>1</u> * <u>1-</u> * <u>1</u> * <u>4-</u> <u>4</u> <u>4</u> <u>4</u> <u>4</u> <u>2</u>	-4 -2 -7 -4 -4 -2 -2 -8 -0 -8 -3 -3 -0	0-0 0-0 4-6 0-0 1-3 1-4 0-0 0-1 2-3	4-6 0-0 2-2 0-0 2-2 5-6 0-0 2-4 0-0	3 3 7 2 6 2 2 2 8 0 1 1	2 4 2 4 3 2 4 2 4 2 1	10 0 26 2 11 14 0 10 6	1 0 4 3 2 0 3 1	2 1 3 2 1 0 2 0	1 2 0 4 1 0 1 0	1 0 0 1 2 1 2 0	27 23 32 23 28 21 8 21 8 26 10
Johnson Mensah M	* 3 * 0 * 10-1 * 1 * 4-1 * 4-1 0 4 2 0	-4 -2 -7 -4 -4 -2 -2 -8 -0 -8 -3 -3 -0	<u>0-0</u> <u>0-0</u> <u>4-6</u> <u>0-0</u> <u>1-3</u> <u>1-4</u> <u>0-0</u> <u>0-1</u> <u>2-3</u> <u>0-0</u>	4-6 0-0 2-2 0-0 2-2 5-6 0-0 2-4 0-0 2-4 0-0 0-0	3 3 7 2 6 2 2 2 8 0 1	2 4 2 4 3 2 4 2 4 2 1 0	10 0 26 2 11 14 0 10 6 0	1 0 4 3 2 0 3 1 0	2 1 3 2 1 0 2 0 0	1 2 0 4 1 0 1 0 0	1 0 0 1 2 1 2 0 0	27 23 32 23 28 21 8 21 8 26 10 2

Halftime: San Diego State 36, Colorado State 32. FG%: San Diego State 48.3, Colorado State 27.9. 3FG%: San Diego State 47.1, Colorado State 15.0. FT%: Colorado State 84.6, San Diego State 75.0. Officials: David Hall, Michael Irving, Eric Curry . Technicals: none.



GAME 14 Boise State 42 San Diego State 37

Jan. 22, 2022 | San Diego, Calif. Viejas Arena | Att.: 11,357

SAN DIEGO – Playing its first game since Jan. 8, San Diego State dropped a 42-37 decision to visiting Boise State in a defensive struggle Saturday night at Viejas Arena.

2021-22 RECAPS AND BOX SCORES

The Aztecs (10-4, 2-1 MW) utilized a 13-0 run, capped by Lamont Butler's three-pointer to grab a 37-35 lead with 2:48 to go. However, the Broncos (15-4, 6-0 MW) closed with seven straight points over the final 1:04 to escape with their 12th straight victory and remain undefeated in conference play.

SDSU was led by Nathan Mensah and Lamont Butler, who scored 10 points apiece, while Matt Bradley finished with seven points in the defeat. Mensah just missed out on a double-double, leading all players with nine rebounds while Butler grabbed seven boards.

Neither team shot the ball well, with the Aztecs connecting on 28.1 percent of their field goals (16-57), while Boise State mustered a 31.1 percent clip from the floor (14-45). Despite committing four more turnovers for the contest (16-12), the Broncos maintained a 39-33 rebounding advantage and sank 9 of 11 free throws to help snap a six-game slide against SDSU.

The Aztecs trailed 6-0 after missing their first eight shots of the first half while committing three turnovers. However, SDSU battled back, forging a trio of ties, including a 17-17 deadlock on a three-pointer by Adam Seiko at the 3:51 mark and took its first lead on a Trey Pulliam floater with two tick left on the clock for a 23-22 halftime lead.

SDSU misfired on its first nine shots of teh second half, as Boise State fashioned a 13-1 run to surge in front, 35-24, by the 10:55 mark.

The Aztecs then flashed their resiliency, erupting for 13 straight points over an eight-minute stretch to forge a slim 37-35 advantage. Butler scored five points during the run, including the aforementioned triple that put the Scarlet and Black in front, while Mensah and Bradley added four points each.

Tyson Degenhart then drew a foul and drained both free throws to tie the game at 37-37 with 1:04 to go.

The Aztecs came up empty on their next trip down the court, setting the stage for Shavers' heroics. Degenhart then sank two foul shot to account for the final score.

With the loss, SDSU had its 16-game home court winning streak halted, as well as a 16-game victory streak against Mountain West Conference opponents, including the 2021 league tournament.

Boise State	e	FG	3FG	FT	R	F	TP	Α	TO	S	B	MP
Degenhart	*	3-6	0-0	8-8	4	4	14	0	5	1	1	29
Kigab	*	2-5	0-3	1-3	4	0	5	1	2	0	0	28
Armus	*	0-5	0-0	0-0	8	3	0	0	2	1	2	24
Shaver Jr.	*	5-12	3-6	0-0	4	2	13	0	1	0	0	37
Akot	*	3-13	1-5	0-0	8	1	7	2	4	2	0	34
Rice		1-4	1-2	0-0	2	0	3	0	1	0	0	17
Smith		0-0	0-0	0-0	1	0	0	1	0	0	1	18
Milner		0-0	0-0	0-0	2	0	0	1	0	0	1	8
Prior		0-0	0-0	0-0	2	0	0	0	0	0	1	4
TEAM					4				1			
Totals		14-45	5-16	9-11	39	10	42	5	16	4	5	200
<u>San Diego</u> Johnson	<u>>10</u> *	<u>ite FG</u> 0-6	<u>3FG</u> 0-1	0-0	<u></u> K	1	0	<u>A</u> 0	2	0	0	<u>MP</u> 16
San Diego			3FG	FT	R	F	TP	<u>A</u>	<u>T0</u>	S	B	MP
Mensah	*	5-11	0-0	0-1	9	2	10	0	ĩ	0	1	33
Bradlev	*	3-13	1-6	0-0	6	2	7	2	3	0	0	35
Pulliam	*	2-6	0-1	0-0	0	1	4	1	2	1	0	20
Butler	*	4-12	2-5	0-0	2	2	10	3	3	2	1	35
Seiko		1-4	1-4	0-0	2	2	3	1	1	0	0	27
Arop		0-1	0-1	1-4	2	4	1	2	0	3	0	22
Diabate		1-1	0-0	0-0	1	0	2	0	0	0	1	5
Dinwiddie Jr.		0-1	0-0	0-0	2	0	0	0	0	0	0	3
		0-2	0-1	0-0	1	1	0	0	0	1	0	6
Tomaic		0"2	0-1	0-0			0					
<u>Tomaic</u> TEAM		0-2	0-1	0-0	3	-	0	0	Ö		0	U

Halftime: San Diego State 23, Boise State 22. FG%: Boise State 31.1, San Diego State 28.1. 3FG%: Boise State 31.3, San Diego State 21.1. FT%: Boise State 81.8, San Diego State 20.0. Officials: Tony Padilla, Kevin Brill, Nate Harris . Technicals: none. TAL

GAME 15 San Diego State 80 UNLV 55

Jan. 24, 2022 | San Diego, Calif. Viejas Arena | Att.: 10,528

SAN DIEGO — Bolstered by Matt Bradley's season-high 27 points, San Diego State earned an impressive 80-55 victory over UNLV on Monday at Viejas Arena.

The Aztecs connected on 52.9 percent of their field-goal attempts (31-of-59) and outscored the Runnin' Rebels 48-20 in the paint to improve their record to 11-4 on the season and 3-1 in Mountain West play.

In addition, SDSU maintained a comfortable 43-33 advantage in rebounds, including a 34-21 spread on the defensive glass, while recording a season-best 15 steals to secure the program's 300th win at Viejas Arena, which opened for the 1997-98 campaign.

Bradley tied his career high with 10 field goals, matching the highest shooting percentage (10-of-11, .909) by an Aztec (min. 11 FG att.) since Nov. 28, 2009, when Matt Thomas put up the same numbers in a 21-point effort vs. Northern Arizona.

Along with Bradley's heroics, SDSU got double-digits from Trey Pulliam, who scored 11 points, while Lamont Butler finished with nine. The SDSU cause was also aided by Keshad Johnson's teamhigh seven rebounds, while Nathan Mensah came through with three blocks.

The Aztecs, who never trailed in the contest, raced to a 15-5 lead on a Pulliam layup with nearly six minutes elapsed in the first half. UNLV (11-9, 3-4 MW) responded with six straight points over a 2:37 span to cut the deficit to four points but could draw no closer.

SDSU shifted into overdrive at that juncture with a 27-12 surge over the final 11:33 of the half to build a comfortable 42-33 advantage by intermission. Bradley fueled the blitz with 12 points, while Butler tallied all nine of his points in that stretch.

The Aztecs headed into the locker room with their biggest halftime lead of the season, while their 42 points were more than they scored in the entire game vs. Boise State (37) two nights early. In addition, the Scarlet and Black posted its highest first-half field-goal percentage of the year (.621) after draining 18 of 29 attempts.

UNLV was led by Bryce Hamilton's 23 points.

With the victory, SDSU raised its record to 12-1 in its last 13 games immediately following a loss and improved to 19-2 in is last 21 outings against UNLV.

	J-											
UNLV		FG	3FG	FT	R	F	TP	Α	TO	S	B	MP
Williams	*	1-7	0-1	0-0	1	1	2	2	2	0	0	14
Hamm Jr.	*	1-4	0-0	1-2	4	1	3	1	1	1	1	25
Nuga	*	0-5	0-3	0-0	3	1	0	1	3	0	0	22
McCabe	*	4-8	2-6	0-0	0	4	10	5	3	0	0	29
Hamilton	*	8-17	4-9	3-5	6	2	23	0	1	2	0	32
Webster		2-7	1-4	2-2	2	1	7	0	0	0	0	18
Gilbert		1-7	0-2	3-6	5	4	5	1	2	2	0	21
Muoka		1-3	0-0	0-0	8	0	2	0	0	3	1	17
lwuakor		1-2	0-0	1-3	0	3	3	1	2	1	1	19
Brown		0-0	0-0	0-0	2	0	0	0	0	0	0	2
TEAM					2				1			
Totals		19-60	7-25	10-18	33	17	55	11	15	9	3	200
San Diego State FG			3FG	FT	R	F	TP	Α	TO	S	B	MP
Johnson	*	1-2	0-0	2-2	7	0	4	1	0	1	0	21
Mensah	*	4-10	0-0	0-0	5	2	8	1	1	0	3	24
Bradley	*	10-11	3-3	4-5	6	2	27	4	4	0	1	28
Pulliam	*	4-8	1-3	2-4	2	3	11	2	3	0	0	25
Butler	*	4-7	1-2	0-0	0	2	9	1	2	2	0	24
Seiko		2-4	0-2	0-0	2	1	4	1	2	0	0	21
Arop		0-0	0-0	2-2	3	0	2	1	1	0	0	10
Baker-Mazara		1-3	0-1	0-0	2	2	2	1	1	2	1	9
Diabate		1-1	0-0	0-0	5	4	2	0	0	0	1	11
Tomaic		2-4	1-2	2-2	3	0	7	1	1	0	0	9
Dinwiddie Jr	:	0-4	0-3	0-0	1	1	0	0	0	0	0	8
Alger		1-2	0-1	0-0	0	0	2	0	0	0	1	2
Barnett		1-1	0-0	0-0	1	0	2	0	0	1	0	2
Broughton, 1	Ty.	0-0	0-0	0-0	1	0	0	0	0	0	0	2
Broughton, 1	Ír.	0-2	0-0	0-0	0	1	0	1	0	0	0	2
TEAM					5				0			
Totals		31-59	6-17	12-15	43	18	80	14	15	7	7	200

Halftime: San Diego State 42, UNLV 23. FG%: San Diego State 52.5, UNLV 31.7. 3FG%: San Diego State 35.3, UNLV 28.0. FT%: San Diego State 80.0, UNLV 55.6. Officials: David Hall, Kelly Pfeofer, Scott Brown. Technicals: Gilbert (UNLV), Baker-Mazara (San Diego State).



GAME 16 Utah State 75 San Jose State 57

Jan. 26, 2022 | Logan, Utah Dee Glen Smith Spectrum | Att.: 7,312

LOGAN, Utah — Matt Bradley led all scorers with 19 points and Chad Baker-Mazara had his best offensive night as an Aztec, but the Utah State Aggies shot better than any team had against the San Diego State and pulled away in the second half for a 75-57 victory in a Mountain West game on Wednesday night.

"They put six days of work to good use," Aztec coach Brian Duthcer said. "They moved at a pace they hadn't moved at all year. They were sensational and we did what you can't do on the road. We let them get out early on the break, build an early lead and to our credit, we fought our way back into it. It was a one-point game at halftime, and they have struggled in close games. We used two timeouts in the first half. We started the second half, and they get off running again. So, I burned a time out and you can't start like that on the road. We chipped our way back and I think maybe we got as close as seven with maybe six minutes to go. We had a chance to get back in the game and then they went on another run, and it was over after that because they were running the clock, and they spread us out."

In addition to Bradley's 19 points, he added six rebounds and six assists to lead the team in all three categories.

Utah State shot 49.1 percent from the field (27-of-55), becoming just the fourth team in 16 games to crack the 40 percent mark against SDSU and just the second team this season to amass more than 66 points against the Aztecs, who rank second in the nation in scoring defense, allowing 56.4 points per game in its first 15 contest.

Both teams shot the ball well, SDSU finished the game at 48.9 percent (23-of-47), but Utah State 10 3-pointers to the Aztecs five and beat SDSU on second chance points 9-to-0.

Utah State was up 32-31, but the Aggies opened the second half with a 13-2 run in the first four minutes to build a 12-point advantage. SDSU cut the lead to seven points on three occasions, the last coming at 62-55 with 5:19 to play, but could not get any closer.

Utah State, led by 17 points from Steven Ashworth, closed the contest with its second 13-2 run of the half and won the game 75-57.

San Diego	Sto	ite FG	3FG	FT	R	F	TP	Α	TO	S	B	MP
Johnson	*	3-5	0-1	1-2	2	0	7	0	0	0	0	21
Mensah	*	2-3	0-0	0-0	4	4	4	0	1	2	2	19
Bradley	*	8-12	0-1	3-4	6	1	19	6	1	2	1	31
Pulliam	*	0-4	0-1	0-0	3	2	0	0	4	2	0	28
Butler	*	2-7	0-2	0-0	1	3	4	5	5	1	1	34
Seiko		2-5	2-5	0-0	1	1	6	0	0	1	0	26
Diabate		1-2	0-0	0-0	2	2	2	1	1	1	0	11
Arop		0-0	0-0	0-0	0	1	0	0	0	0	0	8
Baker-Maza	ıra	5-9	3-5	2-4	0	2	15	2	1	2	1	16
Tomaic		0-0	0-0	0-0	0	1	0	0	2	0	0	6
TEAM					2				0			
Totals		23-47	5-15	6-10	21	17	57	14	15	11	5	200
Utah Stat	e	FG	3FG	FT	R	F	TP	A	TO	s	В	MP
	e*	FG 5-11	3FG	FT	R 5	F	<u>TP</u>	A	TO 5	S 0	B 0	
<mark>Utah Stat</mark> Horvath Bean											_	30
Horvath	*	5-11	1-4	1-1	5	1	12	1	5	0	0	30 37
Horvath Bean	*	5-11 4-11	1-4 1-3	1-1 4-4	5	1	12 13	1 5	5 1	0	0	30 37 25
Horvath Bean Bairstow	* * *	5-11 4-11 4-7	1-4 1-3 0-0	1-1 4-4 2-2	5 13 2	1	12 13 10	1 5 2	5 1 1	0 2 2	0 0 0	30 37 25 37
Horvath Bean Bairstow Ashworth	* * *	5-11 4-11 4-7 5-10	1-4 1-3 0-0 5-10	1-1 4-4 2-2 2-2	5 13 2 2	1 1 3 1	12 13 10 17	1 5 2 5	5 1 1 2	0 2 2 2 2	0 0 0 0 0 0	30 37 25 37 32
Horvath Bean Bairstow Ashworth Eytle-Rock	* * *	5-11 4-11 4-7 5-10 3-8	1-4 1-3 0-0 5-10 1-4	1-1 4-4 2-2 2-2 0-1	5 13 2 2 4	1 1 3 1 2	12 13 10 17 7	1 5 2 5 4	5 1 1 2 4	0 2 2 2 2 2 2	0 0 0 0 0	30 37 25 37
Horvath Bean Bairstow Ashworth Eytle-Rock Hamoda	* * *	5-11 4-11 4-7 5-10 3-8 0-1	1-4 1-3 0-0 5-10 1-4 0-1	1-1 4-4 2-2 2-2 0-1 0-0	5 13 2 2 4 0	1 1 3 1 2 0	12 13 10 17 7 0	1 5 2 5 4 1	5 1 1 2 4 0	0 2 2 2 2 2 0	0 0 0 0 0 0	30 37 25 37 32 5 17
Horvath Bean Bairstow Ashworth Eytle-Rock Hamoda Dorius	* * *	5-11 4-11 4-7 5-10 3-8 0-1 3-4	1-4 1-3 0-0 5-10 1-4 0-1 0-0	1-1 4-4 2-2 2-2 0-1 0-0 2-4	5 13 2 2 4 0 4	1 1 3 1 2 0 2	12 13 10 17 7 0 8	1 5 2 5 4 1 0	5 1 2 4 0 0	0 2 2 2 2 2 0 1	0 0 0 0 0 0 0	30 37 25 37 32 5

Halftime: Utah State 32, San Diego State 31. FG%: Utah State 49.1, San Diego State 48.9. 3FG%: Utah State 41.7, San Diego State 33.3. FT%: Utah State 78.6, San Diego State 60.0. Officials: Randy McCall, Chris Rastatter, Michael Irving. Technicals: Odom (Utah State).



GAME 17 San Diego State 72 New Mexico 47

Jan. 31, 2022 | San Diego, Calif. Viejas Arena | Att.: 10,951

SAN DIEGO — San Diego State got a dominating performance on its return to Viejas Arena Monday, cruising past New Mexico, 72-47, as the duo of Keshad Johnson and Matt Bradley scored 14 points apiece to help spark the victory.

With the win, the Aztecs (12-5, 4-2 Mountain West) won 15 of the last 19 meetings against the Lobos and became the first team in the last 42 seasons to defeat UNM by 20 or more points in three consecutive meetings. In addition, SDSU improves to 13-1 in its last 14 games immediately following a loss.

Johnson, who set a season-best for points on 6-of-10 shooting, also pulled down 10 rebounds for his second career double-double. Lamont Butler finished with nine points and matched his personal best with six boards while adding four assists.

In addition, Trey Pulliam led all players with six assists, while Nathan Mensah came up with a career-best five steals to go with a game-high four blocks.

Collectively, SDSU connected on 26-of-58 of its field-goal attempts (.448) while sinking 11-of-14 free throws (.786). The Aztecs also had a 19-8 advantage in assists and while outscoring UNM on the fastbreak by a 25-1 margin.

San Diego State led throughout, but the Lobos (8-14, 1-8 MW) remained within striking distance for much of the first half, narrowing the gap to 25-20 on a three-pointer by Jamal Mashburn, Jr. with just under eight minutes left.

The Aztec defense clamped down for the rest of the periodas the visitors misfired on six straight shots and sank just two free throws during an 11-2 surge that gave the SDSU a 36-22 lead by intermission.

SDSU maintained the momentum in the early stages of the second half, using 13-4 run over the first 4:16 to build an insurmountable 49-26 advantage.

The Aztecs enjoyed their biggest lead of the night at 67-39 following a Chad Baker-Mazara dunk with 4:27 remaining.

New Mexico was led by KJ Jenkins' game-high 16 points, while Mashburn, Jr. added 10 points in the defeat.

New Mexico	FG	3FG	FT	R	F	TP	Α	TO	S	B	MP
<u>Allen-Tovar</u> *	1-6	1-3	0-0	3	0	3	1	1	0	1	26
Forsling *	1-3	0-0	0-0	6	2	2	1	3	0	0	21
Mashburn Jr. *	3-11	1-5	3-4	2	2	10	3	4	1	0	28
House *	1-4	1-3	0-0	2	3	3	0	5	1	0	19
Johnson *	1-4	1-2	0-0	2	1	3	1	0	0	0	19
<u>Jenkins</u>	6-13	3-8	1-1	9	1	16	0	2	1	0	28
Singleton	0-3	0-0	0-0	2	4	0	0	1	2	0	20
Arroyo	0-0	0-0	0-0	1	2	0	0	0	1	2	8
Seck	0-2	0-0	0-0	2	1	0	1	1	0	0	13
Todd	2-4	0-0	4-5	1	0	8	0	0	1	0	10
Francis	1-2	0-1	0-0	1	0	2	1	0	0	0	7
TEAM				2				2			
Totals	16-52	7-22	8-10	33	16	47	8	19	7	3	200
San Diego Sta	ate FG	3FG	FT	R	F	TP	A	TO	s	В	MP
Johnson *	6-10	0-1	2-3	10	1	14	2	1	1	0	26
Mensah *	1-4	0-0	3-4	3	2	5	1	3	5	4	20
Bradley *	6-13	2-5	0-0	5	1	14	3	3	1	0	26
Pulliam *	1-3	1-2	0-0	4	0	3	6	1	0	1	28
Butler *	4-8	1-2	0-0	6	3	9	4	1	2	0	27
Seiko	2-5	2-4	1-1	0	0	7	1	1	0	0	16
Baker-Mazara	3-6	2-3	0-0	2	2	8	0	2	3	0	11
Diabate	1-3	0-0	3-4	3	4	5	0	0	0	1	15
Tomaic	1-3	1-2	2-2	0	2	5	1	0	0	2	14
Dinwiddie Jr.	0-1	0-1	0-0	0	0	0	0	0	0	0	9
Alger	0-1	0-0	0-0	0	0	0	0	0	0	0	3
Barnett	1-1	0-0	0-0	0	0	2	1	0	0	0	3
Broughton, Ty.	0-0	0-0	0-0	0	0	0	0	0	0	0	1
Broughton, Tr.	0-0	0-0	0-0	0	0	0	0	0	0	0	1
TEAM				1				0			
Totals	2	9-20	11-14	36	15	72	19	12	12	8	200

Halftime: San Diego State 36, New Mexico 22. FG%: San Diego State 44.8, New Mexico 30.8. 3FG%: San Diego State 45.0, New Mexico 31.8. FT%: New Mexico 80.0, San Diego State 78.6. Officials: Vern Harris, David Hall, Nate Harris. Technicals: Singleton (New Mexico), Baker-Mazara (San Diego State).



GAME 18 Colorado State 58 San Diego State 57

Feb. 4, 2022 | Fort Collins, Colo. Moby Arena | Att.: 8,083

FORT COLLINS, Colo. — Lamont Butler hit a go-ahead 3-pointer with 14 seconds to play to give the San Diego State men's basketball team a 57-56 lead, but Colorado State answered five seconds later and defeated the Aztecs 58-57 on Friday night in Moby Arena.

The Aztecs (12-6, 4-3 MW) trailed by 20 points, 47-27 with 10:15 to play. But a 27-to-9 run over the next 10 minutes, led by 15 of Matt Bradley's game-high 27 points, trimmed the Colorado State advantage to just a bucket, 56-54 with 1:05 to play.

Butler, who finished 2-of-4 from the bonus distance and had eight points, then drained a three from the wing to give SDSU its first lead of the game, 57-65, with 14 seconds to go. Colorado State (17-3, 7-3 MW) came right back down the floor and got a David Roddy jumper in the lane with nine ticks left on the clock to regain the lead for the Rams.

On the ensuing possession, Bradley then got the ball on the right wing, drove to the bucket and appeared to get fouled on his shot attempt, but there was no whistle and Colorado State escaped losing its third game in a row with the one-point victory.

"Lamont hit a big three to take the lead," Aztec head coach Brian Dutcher said "Their last play, they fumbled the ball, and it went right to (David) Roddy. He had a little runner in the front (of the basket) and then I couldn't seethe play at the end. Matt (Bradley) thought he was fouled. I don't know if he was or not. I'll look at the tape. I tried to take a timeout but that'sprobably what I would try to draw up anyway; a guard downhill to the basket through contact to try to win the game. We had Matt with the ball downhill in contact and we didn't get the call. So that's basketball."

The Aztecs dominated the boards 43-to-31 and had won 29 straight games in which it outrebounded its opponent before tonight. Aguek Arop led San Diego State and equaled his career high with eight rebounds. Nathan Mensah had seven, Keshad Johnson six, Butler finished with five and Bradley, Trey Pulliam and Tahirou Diabate grabbed four each.

Offensively the Aztecs suffered their second toughest shooting night of the season hitting 19-of-63 shots (30.2 percent) including just 6-of-28 in the first half (21.4 percent).

San Diego S	tate	FG	3FG	FT	R	F	TP	A	TO	S	B	MP
Johnson	*	1-6	0-3	3-5	6	1	5	1	3	3	0	20
Mensah	*	2-5	0-0	0-0	7	3	4	2	0	1	0	23
Bradley	*	7-18	4-7	9-10	4	3	27	0	2	1	1	34
Pulliam	*	2-7	0-2	0-0	4	1	4	3	4	1	0	36
Butler	*	3-9	2-4	0-0	5	2	8	1	1	1	0	26
Arop		2-4	0-0	0-0	8	4	4	0	2	0	1	24
Seiko		0-1	0-0	1-2	2	0	4	4	2	1	0	14
Diabate		2-6	0-0	0-0	4	3	4	0	1	0	0	9
<u>Baker-Mazara</u>		0-4	0-2	0-0	2	1	0	0	0	1	0	8
Tomaic		0-3	0-1	0-0	1	0	0	0	1	0	0	7
TEAM					0				1			
Totals	-19	9-63	6-19	13-17	43	18	57	8	17	9	2	200
Colorado St	ate	FG	3FG	FT	R	F	TP	Α	TO	S	B	MP
	ate *	FG 0-1	3FG 0-1	FT 0-0	R	F 2	TP 0	A 2	TO	S	B 0	<u>MP</u> 12
Thomas												
Thomas Roddy	*	0-1	0-1	0-0	1	2	0	2	1	1	0	12
Thomas Roddy Tonje	*	0-1 9-17	0-1 2-5	0-0 2-3	1 9	2	0 22	2 4	1 5	1	0	12 33
Thomas Roddy Tonje Moore	* * *	0-1 9-17 4-8	0-1 2-5 3-4	0-0 2-3 5-6	1 9 2	2 2 1	0 22 16	2 4 0	1 5 1	1 1 0	0 3 0	12 33 30
Thomas Roddy Tonje Moore	* * *	0-1 9-17 4-8 1-3	0-1 2-5 3-4 0-2	0-0 2-3 5-6 0-0	1 9 2 2	2 2 1 1	0 22 16 2	2 4 0 3	1 5 1 2	1 1 0 0	0 3 0 0	12 33 30 26
Thomas Roddy Tonje Moore Stevens	* * *	0-1 9-17 4-8 1-3 1-8	0-1 2-5 3-4 0-2 0-3	0-0 2-3 5-6 0-0 2-4	1 9 2 2 1	2 2 1 1 3	0 22 16 2 4	2 4 0 3 4	1 5 1 2 2	1 1 0 0 0	0 3 0 0	12 33 30 26 32
Thomas Roddy Tonje Moore Stevens Moors	* * *	0-1 9-17 4-8 1-3 1-8 3-3	0-1 2-5 3-4 0-2 0-3 0-0	0-0 2-3 5-6 0-0 2-4 4-5	1 9 2 2 1 8	2 2 1 1 3 2	0 22 16 2 4 10	2 4 0 3 4 0	1 5 1 2 2 1	1 1 0 0 0 1	0 3 0 0 1	12 33 30 26 32 22
Thomas Roddy Tonje Moore Stevens Moors Lake	* * *	0-1 9-17 4-8 1-3 1-8 3-3 0-2	0-1 2-5 3-4 0-2 0-3 0-0 0-1	0-0 2-3 5-6 0-0 2-4 4-5 0-0	1 9 2 2 1 8 1	2 2 1 1 3 2 0	0 22 16 2 4 10 0	2 4 0 3 4 0 0	1 5 1 2 2 1 1	1 1 0 0 0 1 0	0 3 0 0 1 1 0	12 33 30 26 32 22 6
Thomas Roddy Tonje Moore Stevens Moors Lake Rivera	* * *	0-1 9-17 4-8 1-3 1-8 3-3 0-2 0-1	0-1 2-5 3-4 0-2 0-3 0-0 0-1 0-0	0-0 2-3 5-6 0-0 2-4 4-5 0-0 0-0	1 9 2 2 1 8 1 2	2 2 1 1 3 2 0 2	0 22 16 2 4 10 0 0	2 4 0 3 4 0 0 0	1 5 1 2 2 1 1 1	1 0 0 0 1 0	0 3 0 0 1 1 0 0 0	12 33 30 26 32 22 6 9
Thomas Roddy Tonje Moore Stevens Moors Lake Rivera Jacobs	* * *	0-1 9-17 4-8 1-3 1-8 3-3 0-2 0-1 1-3	0-1 2-5 3-4 0-2 0-3 0-0 0-1 0-0 0-1 0-0	0-0 2-3 5-6 0-0 2-4 4-5 0-0 0-0 0-0 0-0	1 9 2 1 8 1 2 3	2 2 1 3 2 0 2 2 2	0 22 16 2 4 10 0 0 2	2 4 0 3 4 0 0 0 0 0	1 5 1 2 2 1 1 1 1	1 0 0 0 1 0 0 2	0 3 0 0 1 1 0 0 0 0 0	12 33 30 26 32 22 6 9 9 17

Halftime: Colorado State 23, San Diego State 18. FG%: Colorado State 40.8, San Diego State 30.2. 3FG%: San Diego State 31.6, Colorado State 26.3. FT%: San Diego State 76.5, Colorado State 72.2. Officials: Chris Rastatter, Eric Curry, Paul Szelc. Technicals: Tonje, Stevens (Colorado State), Arop, Pulliam (San Diego State).

2021-22 RECAPS AND BOX SCORES



GAME 19 San Diego State 65 Nevada 63

Feb. 6, 2022 | San Diego, Calif. Viejas Arena | Att.: 10,330

SAN DIEGO – Behind Matt Bradley's game-high 26 points, San Diego State defeated Nevada, 65-63, on Sunday at Viejas Arena.

The Aztecs (13-6, 5-3 MW) overcame a pair of 13-point deficits in the first half to post their seventh consecutive victory over the Wolf Pack and raise their record to 14-1 in their last 15 games immediately following a loss.

Bradley tied his career-high with five 3-pointers and sank seven of 10 free throws. In addition, he pulled down a team-high seven rebounds and totaled three assists and three steals, becoming just the fourth Aztec player in the Brian Dutcher/Steve Fisher era to post a game with at least 26 points, seven rebounds, three assists and three steals.

SDSU got nine points and three assists from Trey Pulliam, while Joshua Tomaic scored eight and had a season-best five boards.

San Diego State found itself trailing 22-9 with 12:46 left in the first half. But, SDSU used a 19-2 run over the next 8:48 to take a 28-24 lead. Bradley exploded for 12 points during the outburst, highlighted by a pair of triples. Conversely, the Wolf Pack connected on just one of nine in that span and committed seven turnovers.

Nevada pulled to within 28-27 following a free throw and a layup by Alem Huseinovic as time expired in the half.

The second half was another closely contested affair, as the two sides combined for eight lead changes and four ties.

Desmond Cambridge Jr. hit a layup to give the visitors a 43-39 advantage by the 13:52 mark.

The Aztecs responded outscoring Nevada 19-7 over the next 7:07 to grab a 58-50 lead.

The Wolf Pack kept within striking distance with a 7-0 spurt. Clinging to a 58-57 lead, SDSU gave itself some more breathing room on a pair of Butler free throws and a dunk by Nathan Mensah with 2:59 to go which increased the host school's advantage to 62-57.

The Aztecs were held without a field goal for the remainder of the contest; however, two more Butler foul shots and one other by Bradley with nine seconds left were enough to keep the Wolf Pack at bay..

Nevada had one last chance to win the game, but Baker stepped out of bounds attempting a three-point shot from the right corner, which allowed the Scarlet and Black to escape with a 65-63 victory.

	10	316	11	K	<u> </u>	11	<u>A</u>	10	<u> </u>	В	MP
*	2-9	1-2	2-2	8	4	7	4	2	1	0	33
*	6-8	2-3	0-0	8	0	14	2	3	0	0	31
*	4-12	2-4	0-0	3	4	10	6	3	0	1	33
*	6-16	5-10	1-2	4	3	18	1	2	1	2	40
*	2-3	0-0	2-2	1	5	6	1	1	0	1	20
	1-1	0-0	0-0	1	3	2	0	2	1	0	16
	1-1	0-0	1-2	3	3		0	1	0	0	11
	1-1	0-0	1-1	3	0	3	0	0	0	0	9
	0-1	0-0	0-0	0	0	0	0	0	1	0	7
				4				2			
	23-52	10-19	7-9	35	22	63	14	16	4	4	200
Sto	ite FG	3FG	FT	R	F	TP	A	TO	s	В	MP
Sto *	<u>1te FG</u> 3-6	3FG 0-1	FT 1-1	R 5	F	TP 7	A	TO	S 1	B 2	<u>MP</u> 31
*	3-6	0-1	1-1	5	0	7	1	0	1	2	31
*	3-6 1-3	0-1 0-0	1-1 2-2	5	0	7 4	1 0	0 3	1	2	31 17
* * *	3-6 1-3 7-15	0-1 0-0 5-9	1-1 2-2 7-10	5 2 7	0 4 3	7 4 26	1 0 3	0 3 3	1 0 3	2 1 0	31 17 33
* * *	3-6 1-3 7-15 4-9	0-1 0-0 5-9 1-4	1-1 2-2 7-10 0-0	5 2 7 1	0 4 3 3	7 4 26 9	1 0 3 3	0 3 3 1	1 0 3 0	2 1 0 0	31 17 33 36
* * *	3-6 1-3 7-15 4-9 2-5	0-1 0-0 5-9 1-4 0-2	1-1 2-2 7-10 0-0 3-3	5 2 7 1 0	0 4 3 3 3	7 4 26 9 7	1 0 3 3 2	0 3 3 1 1	1 0 3 0 1	2 1 0 0	31 17 33 36 24
* * * * *	3-6 1-3 7-15 4-9 2-5 0-5	0-1 0-0 5-9 1-4 0-2 0-3	1-1 2-2 7-10 0-0 3-3 2-4	5 2 7 1 0 1 2 1	0 4 3 3 3 0	7 4 26 9 7 2 0 2	1 0 3 3 2 2 2	0 3 3 1 1 0	1 0 3 0 1 1	2 1 0 0 0 0	31 17 33 36 24 21 10 5
* * * * *	3-6 1-3 7-15 4-9 2-5 0-5 0-2	0-1 0-0 5-9 1-4 0-2 0-3 0-2	1-1 2-2 7-10 0-0 3-3 2-4 0-0	5 2 7 1 0	0 4 3 3 3 0 1	7 4 26 9 7 2 0	1 0 3 3 2 2 2 0	0 3 3 1 1 0 0	1 0 3 0 1 1 0	2 1 0 0 0 0 0	31 17 33 36 24 21 10
* * * * *	3-6 1-3 7-15 4-9 2-5 0-5 0-5 0-2 1-3	0-1 0-0 5-9 1-4 0-2 0-3 0-2 0-2 0-0	1-1 2-2 7-10 0-0 3-3 2-4 0-0 0-0	5 2 7 1 0 1 2 1	0 4 3 3 3 0 1 2	7 4 26 9 7 2 0 2	1 0 3 2 2 2 0 0	0 3 1 1 0 0	1 0 3 0 1 1 0 0	2 1 0 0 0 0 0 1	31 17 33 36 24 21 10 5
	* * *	* 6-8 * 4-12 * 6-16 * 2-3 1-1 1-1 1-1 1-1 0-1	2-9 1-2 * 6-8 2-3 * 4-12 2-4 * 6-16 5-10 * 2-3 0-0 1-1 0-0 1-1 0-0 1-1 0-0	-27 -1.2 -2.2 6.8 2.3 0.0 * 4.12 2.4 0.0 * 6.16 5.10 1.2 * 2.3 0.0 0.2 1.1 0.0 0.0 1.2 1.1 0.0 1.0 1.2 1.1 0.0 1.2 1.1 0.1 0.0 1.2 1.1 0.1 0.0 0.0 1.2 1.1 0.0 0.0 1.2 0.1 0.0 0.0 1.2	27 1-2 2-2 0 6-8 2-3 0-0 8 * 4-12 2-4 0-0 3 * 6-16 5-10 1-2 4 * 2-3 0-0 2-2 1 1-1 0-0 0-0 1 1-1 0-0 1-2 3 1-1 0-0 1-2 3 1-1 0-0 1-2 3 1-1 0-0 1-2 3 1-1 0-0 1-2 3 1-1 0-0 1-2 3 1-1 0-0 1-2 3 1-1 0-0 0-1 1-1 0-1 0-0 0-0 0	$\begin{array}{cccccccccccccccccccccccccccccccccccc$	$\begin{array}{cccccccccccccccccccccccccccccccccccc$	$\begin{array}{cccccccccccccccccccccccccccccccccccc$	$\begin{array}{cccccccccccccccccccccccccccccccccccc$	$\begin{array}{cccccccccccccccccccccccccccccccccccc$	$\begin{array}{cccccccccccccccccccccccccccccccccccc$

Halftime: San Diego State 28, Nevada 27. FG%: Nevada 44.2, San Diego State 40.4. 3FG%: Nevada 52.6, San Diego State 28.6. FT%: Nevada 77.8, San Diego State 73.9. Officials: Tony Padilla, Mike Reed, Frank Harvey III. Technicals: Blackshear (Nevada).



GAME 20 San Diego State 72

San Jose State 62 Feb. 9, 2022 | San Jose, Calif.

Provident Credit Union Event Center | Att.: 2,541

SAN JOSE, Calif. – Matt Bradley, scored a season-high 28 points and the San Diego State men's basketball team shot 45.6 percent from the field to secure a 72-62 road win in the Provident Credit Union Event Center on Wednesday night.

Bradley led all scorers on 9-of-17 shooting, including 4-of-6 from distance, was 6-of-7 from the line and grabbed seven rebounds. His 81 points in his last three games are the highest threegame total for an Aztec since Jamaal Franklin scored 84 points, Feb. 25-Mar. 3, 2012.

Bradley hit the first bucket of the contest, a jumper in the paint 12 seconds in and SDSU never looked back securing its fifth win overall and third in conference play without trailing in the contest.

By the second media timeout, at the 11:15 mark, San Diego State (14-6, 6-3 MW) built its first double digit lead, 14-3, and had limited the Spartans to 1-of-7 shooting and had forced seven turnovers.

It looked like it was going to be an easy night, but SJSU would not make it easy.

They went on a 9-3 mini spurt to cut the lead to five, 18-13 with 7:19 to go before the break. The Aztecs responded with a 7-0 run to push the lead back to double digits at 25-13 with Bradley picking up five of the seven points.

SDSU was up 11 with 3:05 to go before intermission, but the Spartans (7-16, 0-11 MW) scored seven of the last nine points in the half and trailed by six, 28-22 at the intermission.

SJSU got the lead down to four points three times early in the second half and at the first media timeout trailied, 38-34. Bradley then hit back-to-back threes, converting a four-point play on the second triple to push the advantage back to double digits at 45-34 with 12:50 to play.

San Diego State had as high as a 15-point lead with just over five minutes to play and from there cruised to the 10-point victory.

The Aztecs forced the Spartans into 17 turnovers, eight coming on steals, and used those to score 22 points and its bench outscored SJSU 19-to-1.

In addition to Bradley's season high in points, Joshua Tomaic equaled his career-high with eight rebounds and also had a season-best two assists. Lamont Butler tied his season high with four steals and Chad Baker-Mazara's two blocks were the most for him in a game this season.

San Diego	o Sta	ite FG	3FG	FT	R	F	TP	A	TO	s	В	MP
Johnson	*	4-6	0-1	0-2	6	1	8	0	2	2	1	33
Mensah	*	3-4	0-0	1-2	6	2	7	0	2	1	1	23
Bradley	*	9-17	4-6	6-7	7	1	28	1	1	1	0	38
Pulliam	*	1-8	0-1	4-4	1	4	6	3	1	0	0	26
Butler	*	2-9	0-3	0-0	0	0	4	3	2	4	0	35
Tomaic		3-4	0-0	2-2	8	4	8	2	1	0	1	17
Seiko		1-3	1-3	0-0	1	2	3	0	0	0	0	15
Baker-Maz	ara	3-6	0-1	2-2	2	3	8	0	0	0	2	13
TEAM					3				0			
Totals		26-57	5-15	15-19	34	17	72	9	9	8	5	200

San Jose S	State	FG	3FG	FT	R	F	TP	Α	TO	S	В	MP
Anderson	*	3-7	1-4	3-5	4	3	10	2	1	1	0	37
Gorener	*	3-8	2-7	0-0	7	3	8	1	1	0	0	34
Amey Jr.	*	8-16	3-6	4-5	12	1	23	2	1	0	0	37
Moore	*	4-10	1-3	2-5	2	3	11	3	4	1	1	38
Cardenas	*	3-8	2-6	1-1	2	3	9	1	4	0	0	30
Simmons		0-0	0-0	0-0	0	0	0	0	2	0	0	2
O'Garro		0-0	0-0	0-0	1	0	0	0	0	0	0	12
Kuath		0-2	0-0	1-2	4	0	1	1	0	0	0	11
TEAM					1				4			
Totals	5	21-51	9-26	11-18	33	13	62	10	17	2	1	200

Halftime: San Diego State 28, San Jose State 22. FG%: San Diego State 45.6, San Jose State 41.2. 3FG%: San Jose State 34.6, San Diego State 33.3. FT%: San Diego State 78.9, San Jose State 61.1. Officials: Greaory Nixon. Kevin Brill. Mike Scyohers. Technicals: none.



GAME 21 San Diego State 76 Air Force 64

Feb. 12, 2022 | San Diego, Calif. Viejas Arena | Att.: 10,784

SAN DIEGO — San Diego State utilized a 12-0 second-half blitz to en route to a 76-64 win over Air Force on Saturday at Viejas Arena.

SDSU (15-6, 7-3 MW) got balanced scoring as six players scored at least nine points, including Nathan Mensah's team highs of 14 points, six rebounds and three blocked shots. Matt Bradley added 13 points and a game-best five assists to go with five boards.

Keshad Johnson had 11 points and four rebounds, while Trey Pulliam, Tahirou Diabate and Chad Baker-Mazara chipped in nine points, helping the Aztecs claim its sixth consecutive victory over the Falcons (10-13, 3-9 MW) and 15th straight in San Diego dating back to Feb. 28, 2005.

The Aztecs posted their highest field-goal percentage in a game since Feb. 19, 2013, draining 25-of-40 shots for a .625 clip, while Air Force finished with a .490 pace.

In addition to their offensive efficiency, SDSU had a 29-to-18 advantage in rebounds, including a 23-to-14 on the offensive glass.

The first half saw the teams combine for seven ties and eight lead changes. Off a Johnson dunk, the Aztecs built a four-point bulge at 12-8 with just over six minutes elapsed but could not extend the advantage, as the teams traded proverbial punches for the remainder of the period.

With Air Force clinging to a 33-32 lead at the 2:00 mark, SDSU scored the final five points of the half on Baker-Mazara's triple from the right wing followed by Pulliam's buzzer-beating jumper, which gave SDSU a 37-33 lead at intermission.

After the Falcons shot 63.2 percent from the field in the first half, the Aztec defense clamped down and limited the visitors to a 40 percent pace in the second period.

Air Force remained close to open the second half before SDSU scored 12 straight points over a span of 5:44 to seize control at 51-36. Mensah keyed the run with six points during that stretch, while the Falcons committed four turnovers and missed four shots.

The Aztecs eventually expanded their lead to 56-40 by the 10:43 mark. Air Force utilized a 6-1 spurt to trim the margin to 57-46 with just under nine minutes to go. However, Baker-Mazara converted a four-point play on the ensuing possession, which cast a pall on the Falcons' comeback hopes.

SDSU enjoyed its largest lead of the night at 68-50 after two additional free throws by Baker-Mazara with 4:31 to go.

Air Force managed to whittle the deficit to single digits at 68-59, but would get no closer in the 12-point Aztecs win.

Air Force		FG	3FG	FT	R	F	TP	A	<u>T0</u>	S	B	MP
Jackson	*	4-6	0-1	5-6	2	3	13	3	1	0	1	33
Heidbreder	*	5-9	0-2	0-0	5	4	10	2	3	0	0	33
Taylor	*	2-7	2-5	0-0	2	4	6	3	3	4	1	39
Walker	*	10-16	2-5	5-6	3	2	27	0	2	0	0	40
Vander Zwaag	*	1-2	0-1	2-2	0	1	4	0	1	0	0	22
Murphy		0-4	0-3	0-1	0	1	0	0	0	1	0	7
Moerman		0-0	0-0	0-0	1	4	0	0	0	1	0	7
Mills		2-5	0-1	0-0	3	2	4	3	1	0	0	19
TEAM					2				0			
Totals		24-49	4-18	12-15	18	21	64	11	11	6	2	200
San Diego	Str	ite FG	3FG	FT	R	F	TP	Α	TO	S	B	MP
		10 10	310		<u>n</u>			<u> </u>	10			1411
Johnson	*	4-4	0-0	3-4	4	2	11	3	2	Ő	0	30
										-	-	
Johnson	*	4-4	0-0	3-4	4	2	11	3	2	0	0	30
Johnson Mensah	*	4-4 6-7	0-0 0-0	3-4 2-2	4	2	11 14	3	2 0	0	0	<u>30</u> 28
Johnson Mensah Bradley	* * *	4-4 6-7 4-8	0-0 0-0 2-4	3-4 2-2 3-4	4 6 5	2 2 2 2	11 14 13	3 2 5	2 0 4	0	0 3 0	30 28 28
Johnson Mensah Bradley Pulliam	* * *	4-4 6-7 4-8 2-4	0-0 0-0 2-4 0-0	3-4 2-2 3-4 5-7	4 6 5 4	2 2 2 2 2	11 14 13 9	3 2 5 4	2 0 4 2	0 1 1 1	0 3 0 0	30 28 28 30
Johnson Mensah Bradley Pulliam Butler	* * * *	4-4 6-7 4-8 2-4 1-5	0-0 0-0 2-4 0-0 0-2	3-4 2-2 3-4 5-7 2-3	4 6 5 4 0	2 2 2 2 2 2 4	11 14 13 9 4	3 2 5 4 3	2 0 4 2 2	0 1 1 1	0 3 0 0 0	30 28 28 30 26
Johnson Mensah Bradley Pulliam Butler Seiko	* * * *	4-4 6-7 4-8 2-4 1-5 1-1	0-0 0-0 2-4 0-0 0-2 1-1	3-4 2-2 3-4 5-7 2-3 0-0	4 6 5 4 0 0	2 2 2 2 4 1	11 14 13 9 4 3	3 2 5 4 3 0	2 0 4 2 2 1	0 1 1 1 1 1	0 3 0 0 0 0	30 28 28 30 26 17
Johnson Mensah Bradley Pulliam Butler Seiko Baker-Mazar	* * * *	4-4 6-7 4-8 2-4 1-5 1-1 2-5	0-0 0-0 2-4 0-0 0-2 1-1 2-3	3-4 2-2 3-4 5-7 2-3 0-0 3-3	4 5 4 0 0 0	2 2 2 2 4 1 1	11 14 13 9 4 3 9	3 2 5 4 3 0 0	2 0 4 2 2 1 1	0 1 1 1 1 1 0	0 3 0 0 0 0 0 0	30 28 28 30 26 17 15
Johnson Mensah Bradley Pulliam Butler Seiko Baker-Mazar Tomaic	* * * *	4-4 6-7 4-8 2-4 1-5 1-1 2-5 2-3	0-0 0-0 2-4 0-0 0-2 1-1 2-3 0-0	3-4 2-2 3-4 5-7 2-3 0-0 3-3 0-0	4 6 5 4 0 0 0 0 2	2 2 2 2 4 1 1 1	11 14 13 9 4 3 9 4 3 9 4	3 2 5 4 3 0 0 0	2 0 4 2 2 1 1	0 1 1 1 1 1 0 0	0 3 0 0 0 0 0 0 0	30 28 28 30 26 17 15 9
Johnson Mensah Bradley Pulliam Butler Seiko Baker-Mazar Tomaic Arop	* * * *	4-4 6-7 4-8 2-4 1-5 1-1 2-5 2-3 0-0	0-0 0-0 2-4 0-0 0-2 1-1 2-3 0-0 0-0	3-4 2-2 3-4 5-7 2-3 0-0 3-3 0-0 0-0 0-0	4 6 5 4 0 0 0 0 2 1	2 2 2 4 1 1 1 1	11 14 13 9 4 3 9 4 4 0	3 2 5 4 3 0 0 0 0 0	2 0 4 2 2 1 1	0 1 1 1 1 0 0	0 3 0 0 0 0 0 0 0 0 1	30 28 28 30 26 17 15 9 8

Halfhime: San Diego State 37, Air Force 33. FG%: San Diego State 62.5, Air Force 49.0. 3FG%: San Diego State 50.0, Air Force 22.2. FT%: Air Force 80.0, San Diego State 77.8. Officials: Randy McCall, Larry Spaulding, Ruben Ramos. Technicals: none.



GAME 22 San Diego State 75 Utah State 56

Feb. 15, 2022 | San Diego, Calif. Viejas Arena | Att.: 10,516

SAN DIEGO — Powered by Matt Bradley's game-high 22 points, San Diego State won its fourth game in a row Tuesday with a 75-56 victory over Utah State at Viejas Arena.

With the win, the Aztecs (16-6, 8-3 MW) nearly flipped the score from a road loss to the Aggies last month, avenging a 75-57 defeat on Jan. 26, to pull within 1 ½ games of first place in the Mountain West standings. In addition, SDSU extended its winning streak against Utah State (15-12, 6-8 MW) in San Diego to eight games.

Bradley recorded his ninth 20-point game of the season and 19th of his career.

In addition, the Aztecs received another consistent performance from Keshad Johnson, who tied his season high with 14 points, while Adam Seiko finished with 11 points, highlighted by a 3-for-4 effort from 3-point territory.

Nathan Mensah totaled eight points and a game-high eight rebounds, while Aguek Arop led the SDSU bench with eight points and five boards.

The Scarlet and Black drained 51.7 percent of its attempts from the field, including a 7-for-14 clip from distance.

The Aggies, who drained 10 triples in the Jan. 26 victory in Logan, made just 5-of-18 shots from beyond the arc on Tuesday. After shooting 47.8 percent in the first half, the SDSU defense limited Utah State to a 34.5 percent in the second period and 40.4 percent for the game.

The Aztecs, who committed two turnovers and missed four of six shots in the first five minutes, overcame an early 10-4 deficit with a 10-2 run in just 1:40, vaulting in front, 14-12, following a Mensah layup at the 13:30 mark.

Later in the period, SDSU found itself down 26-23 after a 3-pointer by the Aggies' Justin Bean with 8:18 left. The Aztecs responded with a 17-3 run to grab a 40-29 lead. Bradley sparked the run with 13 points, punctuated by a triple with 1:35 remaining.

Utah State trimmed the margin to 42-34 by intermission and remained in contention during the early stages of the second half. The Aggies twice narrowed the gap to six, including a 48-42 spread at the 14:39 mark.

SDSU withstood the challenge, going on a 9-0 blitz over the ensuing 3:44 to seize control, 57-42.

The Aztecs quashed any comeback hopes with a stifling defense, to earn the 75-56 victory.

Utah Stat	e	FG	3FG	FT	R	F	TP	Α	T0	S	В	MP
Horvath	*	3-10	1-5	3-4	4	1	10	1	3	0	1	33
Bean	*	7-14	1-3	3-4	8	1	18	4	2	2	1	37
Bairstow	*	4-7	0-0	1-2	2	2	9	0	2	0	0	33
Ashworth	*	2-8	1-4	0-0	4	0	5	4	0	0	0	31
Eytle-Rock	*	2-7	1-4	0-0	1	2	5	0	4	0	0	21
Shulga		0-1	0-1	2-2	1	1	2	0	2	0	0	13
Jones		2-4	1-1	0-0	4	0	5	5	0	0	0	22
Dorius		0-0	0-0	0-0	0	2	0	0	1	0	0	1
Zapala		1-1	0-0	0-0	1	1	2	0	0	0	1	9
TEAM					3				1			
Totals		21-52	5-18	9-12	28	11	56	14	15	2	3	200
San Diega Johnson	Sto *		3FG 0-0	FT 4-4	R 4	F	14	A 0	<u>TO</u>	S	B 0	<u>MP</u> 19
Johnson		5-6	0-0	4-4		2	14		-	-	-	19
Mensah	*	4-7	0-0	0-2	8	1	8	0	1	1	0	34
Bradley	*	8-16	4-6	2-2	3	1	22	5	1	1	0	35
Pulliam	*	1-6	0-0	0-0	2	3	2	3	2	1	0	29
Butler	*	1-6	0-2	0-1	1	1	2	4	1	2	0	20
Seiko		4-5	3-4	0-0	2	1	11	2	1	0	0	22
Arop		3-3	0-0	2-2	5	2	8	1	0	0	0	16
Baker-Maza	ara	3-6	0-2	0-0	2	1	6	2	0	1	0	14
Diabate		0-2	0-0	0-0	1	1	0	0	0	1	0	6
Tomaic		1-1	0-0	0-0	1	1	2	2	1	1	1	5
TEAM					2				1			
Totals		30-58	7-14	8-11	31	14	75	19	8	8	1	200

Halftime: San Diego State 42, Utah State 34. FG%: San Diego State 51.7, Utah State 40.4. 3FG%: San Diego State 50.0, Utah State 27.8. FT%: Utah State 75.0, San Diego State 72.7. Officials: Tony Padilla, Mike Reed, Deron White. Technicals: Odom (Utah State).



GAME 23 San Diego State 61

Fresno State 44 Feb. 19, 2022 | Fresno, Calif. Save Mart Center | Att.: 7.261

FRESNO, Calif. — Chad Baker-Mazara scored a season-high 20 points, the San Diego State Aztecs held the Fresno State Bulldogs to its fourth lowest shooting performance of the season and SDSU cruised to a 61-44 victory on Saturday night in the Save Mart Center.

2021-22 RECAPS AND BOX SCORES

Baker-Mazara was 6-of-7 from the field, including 4-of-5 from the bonus distance and 4-of-4 from the line. Keshad Johnson also reached double figures finishing with 13 points on 6-of-10 shooting, including his second 3-pointer of the campaign.

"To be honest," Baker-Mazara said, "the way Fresno (State) was playing defense they were really tilting toward Matt Bradley. That left guys wide open. Matt made the right play every time and got us wide open shots and we were ready to knock them down."

Bradley, the team's top scorer, at 17.6 points per game, was limited to two against Fresno State on 1-of-8 shooting from the field and 0-of-2 from distance. He did contribute a team-high seven rebounds, had four assists and three steals.

"This is not a one man team," Baker-Mazara added. "Everybody can come any day and drop 20 and have the best performance because we are all training for that."

San Diego State (17-6, 9-3 Mountain West) missed eight of its first 11 shots and found itself down 13-6 at the 10:32 mark. The Aztecs then hit eight of its next 10 shots. They put together an 11-point run which was sparked by a Baker-Mazara jumper. He totaled five points in the run and his first of three triples in the half.

By the 2:54 mark, SDSU completed a 22-4 run and led 28-17 and by the time the half had expired, the Aztecs led 30-20.

Fresno State (16-10, 6-7 Mountain West) cut the lead to single digits twice early in the second half, the last at 33-25 with 16:35 to play.

From there San Diego State built an 18-point advantage, 43-25, with 13:45 to play and cruised to the 17-point victory.

Trey Pulliam equaled his career-best with eight assists and added nine points and a steal and off the bench Joshua Tomaic was 3-of-3, including knocking down a 3-pointer on his way to seven points.

The Aztecs held Fresno State to just 34.1 percent shooting (14of-41), marking the seventh time this season, SDSU's opponent failed to reach at 35.0 percent and the 15th time its opponent failed to shoot at least 40.0 percent.

San Diego	Ste	ate FG	3FG	FT	R	F	TP	Α	TO	S	В	MP
Johnson	*	6-10	1-4	0-0	5	0	13	1	1	0	1	31
Mensah	*	2-4	0-1	0-0	3	4	4	0	1	2	3	20
Bradley	*	1-8	0-2	0-0	7	1	2	4	1	3	0	33
Pulliam	*	3-8	1-2	2-2	1	2	9	8	2	1	0	34
Butler	*	1-4	1-2	0-0	2	3	3	0	1	0	0	20
Diabate		0-1	0-0	0-0	0	2	0	0	0	0	0	8
Seiko		1-3	1-3	0-0	0	0	3	0	0	0	0	14
Arop		0-0	0-0	0-0	0	0	0	0	0	0	0	7
Baker-Maza	ra	67	4-5	4-4	3	2	20	1	1	1	0	21
Tomaic		3-3	1.1	0-0	2	2	7	0	2	0	0	12
TEAM					3				2			
Totals		23-48	9-20	6-7	26	16	61	14	11	7	4	200
Fresno Sta	te	FG	3FG	FT	R	F	TP	A	TO	s	В	MP
Robinson	*	3-10	0-2	3-7	8	1	9	1	4	0	1	38
Hill	*	4-9	4-8	3-4	3	2	15	2	3	0	0	37
Campbell	*	2-8	0-3	0-0	1	2	4	0	3	0	1	23
Colimerio	*	1-3	0-0	0-0	3	1	2	1	1	2	0	15
Holland	*	2-4	2-4	1-2	5	1	7	0	0	1	0	33
Ballard		0-2	0-1	0-0	1	2	0	1	0	0	0	15
Vaihola		2-2	0-0	0-0	2	1	4	0	1	0	0	17
Stroud		0-2	0-2	3-4	1	1	3	2	1	1	0	17
Meah		0-0	0-0	0-0	0	0	0	0	0	0	0	2
Harding		0-1	0-0	0-0	0	1	0	0	0	0	0	3
TEAM					5				1			
Totals		14-41	6-20	10-17	29	12	44	7	14	4	2	200

Halftime: San Diego State 30, Fresno State 20. FG%: San Diego State 47.9, Fresno State 34.1. 3FG%: San Diego State 45.0, Fresno State 30.0. FT%: San Diego State 85.7, Fresno State 58.8. Officials: Chris Rastatter, Kevin Brill, Jim Schipper. Technicals: none.



GAME 24 Boise State 58 San Diego State 57

Feb. 22, 2022 | Boise, Idaho ExtraMile Arena | 9,193

BOISE, Idaho - The San Diego State men's basketball team had a one-point lead with 24 second to play but couldn't convert a pair of free throws with seven seconds left, which would have given it a three-point lead and lost 58-57 to the Boise State Broncos on Tuesday night in ExtraMile Arena.

Nine of the 10 Aztecs who played appeared in the scoring column led by Nathan Mensah's first double double of the season, 13 points and 11 rebounds, and Matt Bradley added 12 points, six boards and a team-leading five assists.

SDSU jumped on the Broncos early and had an 8-2 lead at the first timeout, sinking four of its first seven shots, but for the remainder of the half hit just six of 18 finishing the first period shooting 40.0 percent. The Broncos matched SDSU's shooting percentage, 40.7 percent, but also knocked down four 3-pointers and made four free throws. San Diego State was 0-4 from distance and did not attempt a free throw in the first half and trailed by as many as 12 points before heading to the break, down 30-20.

In the second half, the Aztecs slowly chipped away at the Bronco advantage. Boise State had its last double-digit lead, 36-25, with 17:18 to play. From there it was like a pair of heavyweight boxers trading punches and from the 12:35 mark on, neither team had more than a five-point lead.

San Diego State, which had not led since the 10:41 mark of the first half, drew even twice in the second half, at 44-44 with 7:21 to play and again at 47-47 with 5:23 to go.

SDSU retook the lead, 55-53, on a Chad Baker-Mazara three from the corner with 1:04 to play. The Broncos retook the lead, 56-55 off a triple from Emmanuel Akot with just 35 seconds to go.

Aztec coach Brian Dutcher called timeout and on the ensuing play, Bradley drove into the lane from the right elbow. As the defense collapsed on him he lobbed the ball up and Mensah slammed it home to give SDSU a 56-57 lead with 24 seconds left.

After a Broncos' timeout, Marcus Shaver Jr. missed a stepback jumper with 11 ticks on the clock. Bradley grabbed the rebound, was fouled and went to the line with seven seconds left.

He could not convert on either of his attempts and with no timeouts the Broncos had to go the length of the court. But Mensah's feet got tangled up with a Bronco and he was whistled for his fifth foul with just 1.7 seconds to go and SDSU still leading 57-56. Boise State's Abu Kigab made both of his free throws to give the lead back to the Broncos. A last second half-court shot by Bradley came up short as did the Aztecs 58-57.

San Diego	Sta	te FG	3FG	FT	R	F	TP	Α	TO	S	B	MP
Johnson	*	2-3	1-1	0-0	3	2	5	0	1	0	0	25
Mensah	*	6-10	0-0	1-2	11	5	13	0	0	1	3	27
Bradley	*	4-13	2-4	2-5	6	3	12	5	3	1	0	30
Pulliam	*	1-4	0-0	2-2	1	3	4	1	0	0	0	22
Butler	*	2-4	1-2	0-0	0	3	5	0	1	0	0	26
Seiko		1-2	0-1	0-0	1	2	2	0	3	0	0	19
<u>Baker-Mazar</u>	a	2-5	1-2	2-2	1	2	7	0	0	0	0	19
Diabate		0-0	0-0	0-0	1	1	0	0	0	0	0	4
Arop		1-4	0-0	0-0	4	0	2	0	0	2	0	15
Tomaic		3-3	1-1	0-0	2	3	7	0	3	0	0	13
TEAM					1				1			
Totals		22-48	6-11	7-11	31	24	57	6	12	4	3	200
	B				31 R	24 F		6 A		4 S	3 B	
Boise State	9	22-48 FG 2-8	6-11 <u>3FG</u> 1-3	7-11 <u>FT</u>			57 <u>TP</u> 6	-	12 <u>TO</u>		-	MP
Boise State Degenhart	9 * *	FG	3FG	FT	R	F	TP	A	TO	s	B	<u>MP</u> 33
Boise State	*	FG 2-8	3FG 1-3	FT	R	F	TP	A	TO	<u>s</u>	B	MP
<mark>Boise State</mark> Degenhart Kigab	*	FG 2-8 5-8	3FG 1-3 2-3	FT 1-1 9-11	R 7 3	F 1 2	TP 6 21	A 0	TO	S 0	B	MP 33 33
Boise State Degenhart Kigab Armus	* * *	FG 2-8 5-8 1-3	3FG 1-3 2-3 0-0	FT 1-1 9-11 0-2	R 7 3 7	F 1 2 4	TP 6 21 2	A 0 1 0	TO 1 1 3	S 0 1 0	B 0 0	MP 33 33 25
Boise State Degenhart Kigab Armus Shaver Jr.	* * *	FG 2-8 5-8 1-3 4-14	3FG 1-3 2-3 0-0 1-4	FT 1-1 9-11 0-2 3-4	R 7 3 7 7	F 1 2 4 2	TP 6 21 2 12	A 0 1 0 2	TO 1 3 0	S 0 1 0 3	B 0 0 1 0	MP 33 33 25 38
Boise State Degenhart Kigab Armus Shaver Jr. Rice	* * *	FG 2-8 5-8 1-3 4-14 0-4	3FG 1-3 2-3 0-0 1-4 0-3	FT 1-1 9-11 0-2 3-4 0-0	R 7 3 7 7 3	F 1 2 4 2 1	TP 6 21 2 12 1	A 0 1 0 2 0	TO 1 3 0	S 0 1 0 3 0	B 0 0 1 0 0	MP 33 33 25 38 27
Boise State Degenhart Kigab Armus Shaver Jr. Rice Akot	* * *	FG 2-8 5-8 1-3 4-14 0-4 1-7	3FG 1-3 2-3 0-0 1-4 0-3 1-1	FT 1-1 9-11 0-2 3-4 0-0 1-3	R 7 3 7 7 3 1	F 1 2 4 2 1 4	TP 6 21 2 12 1 4	A 0 1 0 2 0 1	TO 1 3 0 0 2	S 0 1 0 3 0 0	B 0 0 1 0 0 0 0	MP 33 33 25 38 27 23

Halfhime: Boise State 30, San Diego State 20. FG%: San Diego State 45.8, Boise State 34.0. 3FG%: San Diego State 54.5, Boise State 43.8. FT%: Boise State 65.4, San Diego State 63.6. Officials: Verne Harris, Eric Curry, Gregory Nixon. Technicals: none.



<u>GAME 25</u> San Diego State 77 San Jose State 52

Feb. 25, 2022 | San Diego, Calif. Viejas Arena | Att.: 12,071

SAN DIEGO – Four Aztecs scored in double figures and as a team, San Diego State shot over 50 percent en route to a 77-52 win over the San Jose State Spartans on Friday night at Steve Fisher Court at Viejas Arena.

Chad Baker-Mazara led the charge with 16 points, on 6-of-12 shooting from the field, including 2-of-5 from distance. He added four rebounds, three steals and an assist. Matt Bradley was 7-of-13 from the floor, totaled 15 points and dished out a game-high 3 assists to equal Keshad Johnson in that category. Johnson finished with 14 points, made 4-of-5 shots, was a perfect 6-of-6 from the line and added five boards. Trey Pulliam reached double figures for the first time in 10 games, finishing with 13 points. It's his highest total in the last 14 games.

Nathan Mensah recorded double-digit rebounds for the fifth time this season and second straight game and added eight points and a block. It's the third time in his career he has back-to-back games with at least 10 rebounds. He finished with 13 boards. He has recorded at least one block in 40 of his 51 career Mountain West games.

The Aztecs took control with 14:10 to play in the first. Leading 13-11, San Diego State (18-7, 10-4 Mountain West) went on an 11-4 run sparked by seven points from Baker-Mazara and capped by a 3-pointer from the sophomore.

San Jose State (8-20, 1-15 Mountain West) hung around, getting as close as seven points twice, before Lamont Butler and Bradley hit back-to-back buckets to send the Aztecs to the intermission up by 11 points, 36-25.

A 10-4 run to open the second half, led by four points from Pulliam, made it 46-29 with 17:22 to play. The Spartans got as close as 13 points before the first media timeout, but from there it was all Aztecs. SDSU led by as many as 26, 75-49, with just over two minutes to go and won by 25, 77-52.

The Aztecs shot over 50 percent for the fifth time this year, and fourth time in Mountain West play, hitting on 30-of-59 attempts.

San Diego State used a suffocating defense and offensive rebounding to keep the Spartans in check. SDSU forced 11 turnovers in the first half, 19 for the game, which it used to score 18 points. It had a 12-to-6 advantage on the offensive glass which resulted in a 13-to-2 difference in second chance points.

u 10 10	z u	IIICIC	IICE III	SECOIL	u un	unce	point	5.				
San Jose S	tate	FG	3FG	FT	R	F	TP	A	TO	S	B	MP
Anderson	*	3-6	0-0	1-2	2	3	7	1	2	0	0	29
Gorener	*	1-5	0-4	4-5	2	1	6	1	1	0	0	35
Diallo	*	3-6	0-0	0-0	6	2	6	0	2	0	2	26
Moore	*	7-11	1-3	5-5	2	1	20	2	5	2	1	37
Cardenas	*	4-13	1-8	0-0	3	5	9	1	3	3	0	33
Robinson		1-3	0-2	2-2	5	3	4	3	2	0	0	25
Simmons		0-2	0-1	0-0	1	1	0	1	1	0	0	9
O'Garro		0-2	0-1	0-0	2	0	0	0	2	0	0	4
Dhaliwal		0-0	0-0	0-0	0	0	0	0	0	0	0	2
TEAM					2				1			
Totals	1	9-48	2-19	12-14	25	16	52	9	19	5	3	200
San Diego	Stat		3FG	FT	R	F	TP	A	TO	S	B	MP
Johnson	*	4-5	0-0	6-6	5	1	14	3	2	0	1	23
Mensah	*	4-6	0-0	0-2	13	1	8	1	0	0	1	25
Bradley	*	7-13	1-2	0-0	0	2	15	3	0	1	0	29
Pulliam	*	4-7	1-1	4-4	1	2	13	0	2	2	0	26
Butler	*	2-6	0-3	0-0	2	2	4	2	2	4	0	23
Seiko		1-4	1-3	0-0	2	1	3	1	2	1	0	19
<u>Baker-Maza</u>	ra	6-12	2-5	2-2	4	3	16	1	1	3	0	22
Tomaic		1-2	0-0	0-0	1	2	2	0	1	1	0	14
Arop		0-1	0-0	0-1	2	0	0	2	0	0	0	10
Alger		1-2	0-0	0-0	1	0	2	0	0	0	0	2
Barnett		0-0	0-0	0-0	0	0	0	0	0	0	0	2
Broughton,	Ty.	0-0	0-0	0-0	1	0	0	1	0	1	0	2
Broughton,	Tr.	0-1	0-1	0-0	1	0	0	0	0	0	0	2
TEAM					3				0			
Totals	3	80-59	5-15	12-15	36	14	77	14	10	13	2	200

Halftime: San Diego State 36, San Jose State 25. FG%: San Diego State 50.8, San Jose State 39.6. **3FG%:** San Diego State 33.3, San Jose State 10.5. FT%: San Jose State 85.7, San Diego State 80.0. Officials: Tony Padilla, John Higgins, Larry Spaulding. Technicals: none.



<u>GAME 26</u> San Diego State 73 Wyoming 66

Feb. 28, 2022 | Laramie, Wyo. Arena-Auditorium | Att.: 5,438

LARAMIE, Wyo. - Matt Bradley matched his career-best with five 3-pointers and totaled 30 points, a career-best, to lead the San Diego State men's basketball team to a 73-66 victory at the Arena-Auditorium on Monday night.

With the victory, the Aztecs are in a three-way tie in the loss column for second place in Mountain West Conference play, but now hold the tiebreaker over the Cowboys and split its series with Colorado State, the two teams with which it is tied. In addition, SDSU is the only team to defeat the Cowboys on their home court in its last 14 games this year (13-1), and snaps Wyoming's 14 home game win streak which was tied for 13th best nationally. The Cowboys had not lost a home game since March 6, 2021.

The Aztecs (19-7, 11-4 Mountain West) have won at least 19 games for the 17th straight season. SDSU is tied for the third longest active Division I streak for consecutive seasons with at least 19 victories, trailing only Kansas (35 seasons) and Gonzaga (25 seasons) and tied with Belmont and Brigham Young with 17. All five schools on the list have reached at least 19 wins this season.

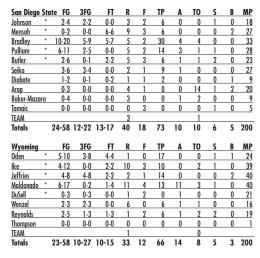
Both teams came out firing, shooting a combined 28-of-56 (50.0 percent) in the first 20 minutes. Eighteen of the 28 field goals came from beyond the arc with the Aztecs hitting 10 of the 18. SDSU equaled the team's season-high for threes in a game, nine, in first 16:16 and finished the period with 10. Ultimately, San Diego State had 12 threes for the game.

Bradley started off red hot connecting on his first five shots, including his first four from distance, and was in double figures with 7:08 to play in the half.

At the break, San Diego State was shooting 53.6 percent from the field (15-of-28) and held a 16-to-12 advantage on the boards. Wyoming (23-6, 12-4 Mountain West) was nearly as accurate from the floor, connecting 13-of-28 shots (46.7 percent) and 8-of-17 three-pointers (47.1 percent). Despite the Cowboys hot shooting and a raucous crowd to cheer them on, SDSU led by as many as 10 points before taking a 44-37 lead into the intermission.

In the second half, the team's shooting cooled off, but the Aztecs never relinquished the lead. San Diego State took its largest advantage of the game, 11 points at 50-39, with 17:45 to play and still held a nine-point lead, 58-49, with 9:14 remaining.

Wyoming trimmed its deficit to a single point with with 1:20 to go, but Pulliam took over. He scored four of the team's final six points to secure the 73-66 victory.



Halftime: San Diego State 44, Wyoming 37. FG%: San Diego State 41.4, Wyoming 39.7. 3FG%: San Diego State 54.5, Wyoming 37.0. FT%: San Diego State 76.5, Wyoming 66.7. Officials: David Hall, Michael Irving, Mike Reed. Technicals: none.

Individual Season Records

Points

1 01				
Rk	DI	Name	Pts.	Yr.
1.	1.	Michael Cage (Sr.)	686	84
2.	2.	Brandon Heath (Sr.)	637	07
3.	3.	Xavier Thames (Sr.)	633	14
4.	4.	Anthony Watson (Sr.)	630	86
5.	5.	Brandon Heath (Jr.)	607	06
6.	-	Bob Brady (Jr.)	585	53
7.	6.	Malachi Flynn (Jr.)	564	20
8.	7.	Jamaal Franklin (Jr.)	560	13
9.	8.	Randy Holcomb (Sr.)	558	02
10.	9.	Jamaal Franklin (So.)	557	12
		Kawhi Leonard (So.)	557	11
12.	11.	Michael Cage (Jr.)	547	83
13.	12.	Anthony Watson (Jr.)	544	85
14.	13.	Devin Watson (Sr.)	543	19
15.	14.	Jalen McDaniels (So.)	541	19
16.	15.	Chase Tapley (Jr.)	537	12
17.	16.	Brandon Heath (So.)	532	05
		Kim Goetz (Sr.)	532	79
19.	-	Tony Pinkins (Sr.)	529	57
20.	-	Bernie Finlay (Sr.)	522	60
	-	Tony Pinkins (Jr.)	522	56
22.	18.	Shawn Jamison (Jr.)	520	90
		Steve Copp (Sr.)	520	76
24.	20.	Tony Bland (Jr.)	519	02
25.	21.	Mohamed Abukar (Sr.)	505	07
26.	22.	Kyle Spain (Sr.)	504	09
27.	23.	Marcus Slaughter (Jr.)	494	06
		Al Faux (Sr.)	494	02
		Marty Dow (Sr.)	494	91
30.	26.	Tony Bland (Sr.)	493	03

Matt Bradley (Sr.) 447

Scoring Average

JU	ımy	Averuge		
Rk	DI	Name (Class)	PPG	Yr.
1.	1.	Michael Cage (Sr.)	24.5	84
2.	2.	Anthony Watson (Sr.)	22.5	86
3.	-	Bob Brady (Jr.)	20.9	53
4.	3.	Kim Goetz (Sr.)	20.5	79
5.	-	Bernie Finlay (Sr.)	20.1	60
6.	-	Tony Pinkins (Sr.)	19.6	57
7.	4.	Michael Cage (Jr.)	19.5	83
8.	5.	Brandon Heath (Sr.)	19.3	07
9.	-	Bob Brady (Sr.)	18.7	54
10.	6.	Brandon Heath (Jr.)	18.4	06
	-	Von Jacobsen (So.)	18.4	69
12.	7.	Brandon Heath (So.)	18.34	05
13.	8.	Carlus Groves (Sr.)	18.27	94
14.	-	Tony Pinkins (Jr.)	18.0	56
15.	9.	Steve Copp (Sr.)	17.9	76
16.	10.	Marcus Slaughter (So.)	17.8	05
17.	11.	Will Connelly (So.)	17.7	75
18.	12.	Malachi Flynn (Jr.)	17.63	20
19.	13.	Jason Richey (Jr.)	17.6	97
20.	14.	Xavier Thames (Sr.)	17.58	14
21.	15.	Anthony Watson (Jr.)	17.5	85
22.	16.	Steve Malovic (Sr.)	17.44	79
23.	17.	Jamaal Franklin (So.)	17.41	12
24.	18.	Jason Richey (Sr.)	17.36	98
25.	19.	Matt Bradley (Sr.)	17.19	22
26.	20.	Zach Jones (Jr.)	17.1	81
27.	21.	Al Faux (Sr.)	17.0	02
28.		Marty Dow (Sr.)	17.0	91
29.	23.	Jamaal Franklin (Jr.)	16.97	13
30.	24.	Randy Holcomb (Sr.)	16.91	02
31.	25.	Kim Goetz (Jr.)	16.89	78
32.	26.	Shawn Jamison (Jr.)	16.8	90
33.	27.	Will Connelly (Jr.)	16.6	76

Rebounds

Rk	DI	Name (Class)	Rebs.	Yr.
1.	-	Al Skalecky (Jr.)	394	67
2.	1.	Kawhi Leonard (So.)	380	11
3.	-	Al Skalecky (So.)	356	66
4.	2.	Michael Cage (Fr.)	355	81
5.	3.	Michael Cage (Jr.)	354	83
6.	4.	Michael Cage (Sr.)	352	84

7.	5.	Chris McMurray (Jr.)	350	72
8.	-	Tony Pinkins (Jr.)	346	56
9.	6.	Josh Davis (Sr.)	342	14
10.	-	Al Skalecky (Sr.)	340	68
11.	7.	Kawhi Leonard (Fr.)	336	10
12.	8.	Marcus Slaughter (Jr.)	329	06
13.	9.	Jamaal Franklin (Jr.)	312	13
14.	10.	Malcolm Thomas (Sr.)	301	11
15.	11.	Randy Holcomb (Sr.)	296	02
16.	12.	Aerick Sanders (Sr.)	295	04
17.	13.	Jalen McDaniels (So.)	281	19
18.	-	Eric Martensen (Jr.)	278	69
19.	-	Larry Meek (So.)	277	63
20.	14.	Marty Dow (Sr.)	274	91
21.	15.	Steve Malovic (Sr.)	265	79
22.	16.	Malcolm Thomas (Jr.)	260	10
23.	17.	Will Connelly (Jr.)	258	76
24.	18.	Joel Kramer (Jr.)	257	77
25.	19.	Michael Cage (So.)	256	82
26.	20.	Joel Kramer (Sr.)	255	78
27.	21.	Jamaal Franklin (So.)	252	12
		Leonard Allen (Sr.)	252	85
29.	23.	Jalen McDaniels (Fr.)	248	18
		Steve Copp (Sr.)	248	76
		Will Connelly (So.)	248	75
		Nathan Mensah (Sr.)	187	22

Rebound Average

22

VCI		iu Aveluge		
Rk	DI	Name (Class)	RPG	Yr.
1.	-	Al Skalecky (So.)	13.7	66
2.	-	Al Skalecky (Jr.)	13.6	67
3.	1.	Michael Cage (Fr.)	13.1	81
4.	2.	Michael Cage (Jr.)	12.64	83
5.	-	Al Skalecky (Sr.)	12.59	68
6.	3.	Michael Cage (Sr.)	12.57	84
7.	4.	Chris McMurray (Jr.)	12.50	72
8.	-	Tony Pinkins (Jr.)	11.9	56
9.	5.	Marcus Slaughter (Jr.)	11.0	06
10.	-	Larry Meek (Sr.)	10.68	65
11.		Larry Meek (So.)	10.654	63
12.	6.	Kawhi Leonard (So.)	10.56	11
13.	7.	Chris McMurray (Sr.)	10.1	73
14.	8.	Josh Davis (Sr.)	10.06	14
15.	9.	Kawhi Leonard (Fr.)	9.9	10
16.	10.	Aerick Sanders (Sr.)	9.83	04
17.	11.	Steve Malovic (Sr.)	9.81	79
18.	12.	Jamaal Franklin (Jr.)	9.45	13
19.	13.	Marty Dow (Sr.)	9.4	91
20.	14.	Will Connelly (So.)	9.19	75
21.	15.	Joel Kramer (Jr.)	9.18	77
22.	16.	Steve Copp (Jr.)	9.15	75
23.	17.	Joel Kramer (Sr.)	9.11	78
24.	18.	Randy Holcomb (Sr.)	8.97	02
25.	19.	Marcus Slaughter (So.)	8.96	05
26.	20.	Will Connelly (Jr.)	8.90	76
27.	21.	Eddy Gordon (Fr.)	8.85	80
28.	22.	Michael Cage (So.)	8.83	82
29.	23.	Gary Schneider (Sr.)	8.80	71
30.	24.	Larry Jones (Jr.)	8.7	72
31.	25.	Steve Copp (Sr.)	8.6	76

Assists

	in existence since 1972-73 season		
Rk	Name (Class)	Assts.	Yr.
1.	Tony Gwynn (Jr.)	221	80
2.	Keith Smith (Jr.)	212	82
3.	Dean Decker (Sr.)	176	78
4.	Wesley Stokes (Jr.)	175	04
5.	Creon Dorsey (Jr.)	171	85
6.	Tony Gwynn (Sr.)	164	81
7.	Malachi Flynn (Jr.)	163	20
	Ray Leary (Sr.)	163	76
9.	Tony Gwynn (So)	153	79
10.	Richie Williams (So.)	151	07
11.	Raymond King (Fr.)	150	96
12.	Bryan Williams (Jr.)	148	88
13.	Devin Watson (Sr.)	142	19
14.	Arthur Massey (Sr.)	139	91
15.	Keith Smith (Sr.)	137	83

Jeff Konek (Jr.)	132	84
Dean Decker (Jr.)	131	77
Xavier Thames (So.)	128	12
Richie Williams (Fr.)	127	06
Richie Williams (Sr.)	126	09
Michael Best (Sr.)	125	90
Devin Watson (Jr.)	124	18
Deandre Moore (So.)	124	03
Deandre Moore (Sr.)	122	01
Chad Nelson (Jr.)	122	96
Trey Pulliam (Sr.)	84	22
	Dean Decker (Jr.) Xavier Thames (So.) Richie Williams (Fr.) Richie Williams (Sr.) Michael Best (Sr.) Devin Watson (Jr.) Deandre Moore (So.) Deandre Moore (Sr.) Chad Nelson (Jr.)	Dean Decker (Jr.) 131 Xavier Thames (So.) 128 Richie Williams (Fr.) 127 Richie Williams (Sr.) 126 Michael Best (Sr.) 125 Devin Watson (Jr.) 124 Deandre Moore (So.) 124 Deandre Moore (Sr.) 122 Chad Nelson (Jr.) 122

Assist Average

Assist	Average		
	in existence since 1	972-73 season	
Rk	Name (Class)	APG	Yr.
1.	Tony Gwynn (Jr.)	8.2	80
2.	Keith Smith (Jr.)	7.3	82
3.	Tony Gwynn (Sr.)	6.31	81
4.	Dean Decker (Sr.)	6.28	78
5.	Wesley Stokes (Jr.)	5.8	04
6.	Bryan Williams (Jr.)	5.8	88
7.	Keith Smith (Sr.)	5.71	83
8.	Tony Gwynn (So.)	5.67	79
9.	Ray Leary (Sr.)	5.6	76
10.	Creon Dorsey (Jr.)	5.5	85

Field Goals

116	u u	vuis		
Rk	DI	Name (Class)	FG	Yr.
1.	1.	Michael Cage (Sr.)	250	84
2.	2.	Anthony Watson (Sr.)	246	86
3.	3.	Kim Goetz (Sr.)	229	79
4.	4.	Brandon Heath (Sr.)	225	07
5.	5.	Anthony Watson (Jr.)	222	85
6.	6.	Randy Holcomb (Sr.)	220	02
7.	7.	Jalen McDaniels (So.)	212	19
8.	8.	Kawhi Leonard (So.)	211	11
9.	9.	Marty Dow (Sr.)	207	91
		Steve Copp (Sr.)	207	76
11.	11.	Kim Goetz (Jr.)	206	78
12.	12.	Brandon Heath (Jr.)	204	06
13.	13.	Shawn Jamison (Jr.)	203	90
14.	14.	Chase Tapley (Jr.)	200	12
		Aerick Sanders (Sr.)	200	04
16.	16.	Will Connelly (So.)	196	75
17.	17.	Steve Malovic (Sr.)	192	79
18.	18.	Michael Cage (Jr.)	191	83
19.	19.	Xavier Thames (Sr.)	188	14
20.	20.	Will Connelly (Jr.)	187	76
21.	21.	Mohamed Abukar (Sr.)	185	07
22.	22.	Tony Bland (Jr.)	185	02
23.	23.	Malachi Flynn (Jr.)	184	20
24.	24.	Zach Jones (Jr.)	183	81
25.	25.	Tony Bland (Sr.)	180	03
26.	26.	Jimmy Harris (Sr.)	179	72
		Matt Bradley (Sr.)	156	22

Field Goal Attempts

DI	Name (Class)	FGA	Yr.
1.	Brandon Heath (Sr.)	534	07
2.	Anthony Watson (Sr.)	520	86
3.	Brandon Heath (Jr.)	481	06
4.	Kawhi Leonard (So.)	475	11
	Anthony Watson (Jr.)	475	85
6.	Xavier Thames (Sr.)	457	14
7.	Jalen McDaniels (So.)	455	19
8.	Kim Goetz (Sr.)	451	79
9.	Michael Cage (Sr.)	445	84
10.	Chase Tapley (Jr.)	440	12
11.	Brandon Heath (So.)	432	05
12.	Chris McMurray (Jr.)	428	72
13.	Randy Holcomb (Sr.)	426	02
14.	Devin Watson (Sr.)	421	19
15.	Malachi Flynn (Jr.)	417	20
	Steve Copp (Sr.)	417	76
17.	Tony Bland (Jr.)	416	02
18.	Jimmy Harris (Sr.)	413	72

Individual Season Records

19.	Will Connelly (So.)	410	75
20.	Jamaal Franklin (Jr.)	409	13
21.	Kim Goetz (Jr.)	401	78
22.	Jamaal Franklin (So.)	400	12
23.	Will Connelly (Jr.)	397	76
24.	Mohamed Abukar (Sr.)	392	07
25.	Tony Bland (Sr.)	392	03
26.	Trey Kell (So.)	390	16
	Matt Bradley (Sr.)	347	22

Field Goal Percentage

			min. 5 FGA per game	
Rk	DI	Name (Class)	Pct.	Yr.
1.	-	Danny Newport (Fr.)	79.9	54
2.	1.	Billy White (So.)	66.3	09
3.	2.	Billy White (Fr.)	61.5	08
4.	3.	Leon Carter (Sr.)	60.5	96
5.	4.	Leonard Allen (Sr.)	60.1	85
6.	5.	Kevin Betts (Sr.)	59.8	98
7.	6.	Jerome Habel (Jr.)	59.6	07
8.	7.	Yanni Wetzell (Sr.)	59.2	20
9.	8.	Jalen McDaniels (Fr.)	58.6	18
10.	9.	Billy White (Jr.)	58.3	10
11.	10.	Mitch McMullen (Sr.)	58.0	89
12.	11.	Joe McNaull (So.)	57.9	92
13.	12.	Nathan Mensah (Jr.)	57.8	21
14.	13.	Von Jacobsen (Sr.)	57.3	71
15.	14.	Marty Dow (Sr.)	57.2	91
16.	15.	Michael Cage (Jr.)	57.0	83
17.	16.	Kevin Betts (Jr.)	56.9	97
18.	17.	Shawn Jamison (Jr.)	56.23	90
19.	18.	Leonard Allen (So.)	56.20	83
20.	19.	Billy White (Sr.)	56.18	11
		Michael Cage (Sr.)	56.18	84
22.	21.	Steve Malovic (Jr.)	56.0	78
23.	22.	Michael Kennedy (Sr.)	55.93	85
24.	23.	Leonard Allen (Jr.)	55.88	84
25.	24.	Roy Kruiswyk (Sr.)	55.84	98
26.	25.	Michael Cage (Fr.)	55.83	81
			-	_

Nathan Mensah (Sr.)

48.77 22

Three-Point Field Goals

	in existence since 1986-87 season		
Rk	Name (Class)	3FGs	Yr.
1.	Tony Ross (Fr.)	104	87
2.	Tony Ross (So.)	100	88
3.	Brandon Heath (Jr.)	98	06
4.	Devin Watson (Sr.)	89	19
5.	Brandon Heath (Sr.)	87	07
6.	Jordan Schakel (Sr.)	83	21
7.	John Sharper (Sr.)	79	06
8.	Chase Tapley (Jr.)	77	12
9.	Malachi Flynn (Jr.)	76	20
10.	D.J. Gay (Sr.)	73	11
11.	Jason Richey (Sr.)	72	98
12.	Jordan Schakel (Jr.)	71	20
	Trey Kell (So.)	71	16
14.	Chase Tapley (Sr.)	70	13
15.	Kyle Spain (Sr.)	67	09
16.	Al Faux (Sr.)	66	02
	Tony Ross (Jr.)	66	89
18.	Jason Richey (Jr.)	64	97
19.	Xavier Thames (Sr.)	61	14
	D.J. Gay (Jr.)	61	10
21.	Jeremy Hemsley (So.)	56	17
	Michael Best (Sr.)	56	90
23.	Josko Visnjic (Jr.)	55	98
24.	Ageel Quinn (Sr.)	54	15
25.	James Rahon (So.)	53	11
	Matt Bradley (Sr.)	50	22

Three-Point Field Goal Atts.

	in existence since 1986-87 season		
Rk	Name (Class)	3FGA	Yr.
1.	Brandon Heath (Sr.)	247	07
2.	Brandon Heath (Jr.)	240	06

3.	Devin Watson (Sr.)	233	19
4.	Tony Ross (Fr.)	223	87
5.	Tony Ross (So.)	213	88
6.	Malachi Flynn (Jr.)	204	20
	D.J. Gay (Sr.)	204	11
8.	Jason Richey (Sr.)	202	98
9.	John Sharper (Sr.)	188	06
10.	Chase Tapley (Sr.)	186	13
11.	Trey Kell (So.)	185	16
12.	Jordan Schakel (Sr.)	180	21
13.	Josko Visnjic (Jr.)	179	98
	Jason Richey (Jr.)	179	97
15.	Chase Tapley (Jr.)	178	12
16.	Michael Best (Sr.)	173	90
17.	Kyle Spain (Sr.)	171	09
18.	Xavier Thames (Sr.)	164	14
19.	Jordan Schakel (Jr.)	163	20
20.	Al Faux (Sr.)	161	02
21.	D.J. Gay (Jr.)	160	10
	Brandon Heath (Fr.)	160	04
23.	Jamaal Franklin (So.)	157	12
24.	Tony Ross (Jr.)	153	89
25.	Derric Croft (Jr.)	152	94
	Matt Bradley (Sr.)	117	22

Three-Point FG Percentage min. 20 3FGs; in existence since 1986-87 season

min. 20 .	3FGs; in existence since 1986-87	season	
Rk	Name (Class)	Pct.	Yr.
1.	Jason Hamilton (Fr.)	50.0	93
2.	Tony Ross (So.)	46.9	88
3.	Chad Nelson (Fr.)	46.7	94
4.	Tony Ross (Fr.)	46.6	87
5.	Jordan Schakel (Sr.)	46.1	21
6.	Richie Williams (So.)	45.8	07
7.	Jordan Schakel (Jr.)	43.6	20
8.	James Rahon (So.)	43.4	11
9.	Chase Tapley (Jr.)	43.3	12
10.	Tony Ross (Jr.)	43.1	89
11.	Michael Best (Jr.)	42.9	89
12.	Matt Bradley (Sr.)	42.7	22
13.	Al Faux (Jr.)	42.1	01
14.	John Sharper (Sr.)	42.0	06
15.	Adam Seiko (Sr.)	41.7	22
16.	Jordan Schakel (So.)	41.5	19
17.	Al Faux (Sr.)	41.0	02
18.	Brady Trenkle (So.)	40.84	97
19.	Brandon Heath (Jr.)	40.83	06
20.	Steve Sir (Fr.)	40.4	03
21.	Terrell Gomez (Sr.)	40.2	21
22.	John Sharper (So.)	40.0	04
23.	Matt Mitchell (Jr.)	39.3	20
24.	Malik Pope (Jr.)	39.21	17
25.	Kyle Spain (Sr.)	39.18	09
26.	Deandre Moore (Jr.)	39.0	02
27.	Devin Watson (Jr.)	38.9	18

Free Throws

116	C 11	11 U W S		
Rk	DI	Name (Class)	FT	Yr.
_1.	-	Bob Brady (Jr.)	213	53
2.	1.	Xavier Thames (Sr.)	196	14
3.	2.	Marcus Slaughter (Jr.)	192	06
4.	3.	Michael Cage (Sr.)	186	84
	-	Bernie Finlay (Sr.)	186	60
6.	4.	Jamaal Franklin (Jr.)	180	13
7.	-	Tony Pinkins (So.)	170	55
8.	5.	Michael Cage (Jr.)	165	83
	-	Tony Pinkins (Sr.)	165	57
10.	6.	Jamaal Franklin (So.)	160	12
	-	Tony Pinkins (Jr.)	150	56
12.	-	Bob Brady (Sr.)	145	54
13.	7.	Chad Nelson (Sr.)	142	97
14.	8.	Marcus Slaughter (So.)	141	05
15.	9.	Anthony Watson (Sr.)	138	86
16.	10.	Winston Shepard (Sr.)	137	16
		Kyle Spain (Sr.)	137	09
		Leonard Allen (Sr.)	137	85
19.	13.	Brandon Heath (So.)	132	05
20.	14.	John Martens (Sr.)	130	86
21.	15.	Matt Mitchell (Sr.)	123	21

22.	16.	Jason Richey (Jr.)	122	97
		Chad Nelson (So.)	122	95
24.	18.	Malachi Flynn (Jr.)	120	20
		Tony Bland (Jr.)	120	02
		Devin Watson (Sr.)	118	19
		Matt Bradley (Sr.)	85	22

Free Throw Attempts

DI	Name (Class)	FTA	Yr.
1.	Marcus Slaughter (Jr.)	252	06
2.	Michael Cage (Sr.)	251	84
3.	Xavier Thames (Sr.)	235	14
4.	Shawn Jamison (Jr.)	232	90
5.	Jamaal Franklin (Jr.)	229	13
6.	Michael Cage (Jr.)	221	83
7.	Leonard Allen (Sr.)	204	85
8.	Winston Shepard (So.)	202	14
	Marcus Slaughter (So.)	202	05
10.	Jamaal Franklin (So.)	200	12
11.	Winston Shepard (Sr.)	194	16
12.	John Martens (Sr.)	183	86
13.	Anthony Watson (Sr.)	182	86
14.	Mitch McMullen (Jr.)	181	88
15.	Mitch McMullen (Sr.)	175	89
16.	Lorrenzo Wade (Jr.)	173	08
17.	Myron Epps (So.)	172	00
18.	Tony Bland (Sr.)	171	03
19.	Tony Bland (Jr.)	169	04
20.	Malcolm Thomas (Jr.)	167	10
	Randy Holcomb (Sr.)	167	02
22.	Chad Nelson (Sr.)	166	97
23.	Kyle Spain (Sr.)	164	09
24.	Mike Mackell (Sr.)	164	03
25.	Malcolm Thomas (Sr.)	162	11
	Matt Bradley (Sr.)	109	22

Free Throw Percentage

			min. 3 FTA per game	
Rk	DI	Name (Class)	Pct.	Yr.
1.	1.	Kim Goetz (Sr.)	90.2	79
2.	2.	Matt Mitchell (Jr.)	87.3	20
3.	3.	Jason Richey (Sr.)	85.7	98
4.	4.	Malachi Flynn (Jr.)	85.7	20
5.	5.	Chad Nelson (Sr.)	85.5	97
6.	6.	Gary Schneider (Sr.)	85.2	71
7.	7.	Brandon Heath (Jr.)	84.9	06
8.	8.	Steve Malovic (Sr.)	83.7	79
9.	9.	Kyle Spain (Sr.)	83.5	09
10.	10.	Xavier Thames (Sr.)	83.4	14
11.	-	Mike Spilger (Sr.)	83.3	70
	-	Bob Brady (Sr.)	83.3	54
13.	11.	Mohamed Abukar (Sr.)	82.9	07
14.	12.	Xavier Thames (So.)	82.8	12
15.	-	Bernie Finlay (So.)	82.6	59
16.	13.	Brandon Heath (So.)	82.0	05
17.	14.	Courtie Miller (Jr.)	81.7	93
18.	15.	Mark Delsman (Sr.)	81.3	77
19.	16.	Courtie Miller (Sr.)	81.1	94
		Steve Malovic (Jr.)	81.1	78
21.	18.	Matt Mitchell (Sr.)	80.9	21
22.	19.	Jamaal Franklin (So.)	80.0	12
		Kyle Spain (Jr.)	80.0	08
24.	21.	Chad Nelson (Jr.)	79.8	96
25.	22.	Tony Gwynn (Jr.)	79.0	80
		Matt Bradley (Sr.)	78.0	22

Blocks

	in existence since 1978-79 season			
Rk	Name (Class)	Blks.	Yr.	
1.	Skylar Spencer (Jr.)	91	15	
2.	Skylar Spencer (So.)	89	14	
3.	Leonard Allen (Sr.)	82	85	
4.	Malcolm Thomas (Sr.)	75	11	
5.	Skylar Spencer (Sr.)	72	16	
6.	Nathan Mensah (Sr.)	55	22	
7.	Valentine Izundu (Sr.)	53	17	

Individual Season Records

8.	Malcolm Thomas (Jr.)	52	10
9.	Skylar Spencer (Fr.)	51	13
10.	Michael Cage (Sr.)	47	84
11.	Marty Dow (Sr.)	46	91
	Leonard Allen (Jr.)	46	84
13.	Leonard Allen (Fr.)	45	82
14.	Eddy Gordon (Fr.)	43	80

Steals

	in existence since 1978-79 season		
Rk	Name (Class)	Stls.	Yr.
1.	Richie Williams (Sr.)	77	09
2.	Anthony Watson (Jr.)	74	85
3.	Richie Williams (So.)	69	07
4.	Matt Watts (Sr.)	65	99
	Michael Best (Sr.)	65	90
6.	Brandon Heath (Sr.)	64	07
7.	Brandon Heath (So.)	63	05
	Raymond King (Fr.)	63	96
	Creon Dorsey (Jr.)	63	85
10.	Lorrenzo Wade (So.)	62	07

Minutes Played

	1	since 1978-79 season	
Rk	Name (Class)	Min.	Yr.
1.	D.J. Gay (Sr.)	1,302	11
2.	Brandon Heath (Sr.)	1,217	07
3.	JJ O'Brien (Sr.)	1,183	15
4.	D.J. Gay (Jr.)	1,175	10
5.	Kawhi Leonard (So.)	1,172	11
6.	Brandon Heath (Jr.)	1,164	06
7.	Chase Tapley (Jr.)	1,157	12
8.	Devin Watson (Sr.)	1,155	19
9.	Tony Bland (Jr.)	1,140	02
10.	Malcolm Thomas (Sr.)	1,126	11
11.	Xavier Thames (Sr.)	1,126	14
12.	Richie Williams (So.)	1,123	07
13.	Jamaal Franklin (Jr.)	1,091	13
14.	Richie Williams (Sr.)	1,090	09
15.	Michael Cage (Sr.)	1,085	84
16.	Trey Kell (So.)	1,084	16
17.	Shawn Jamison (Jr.)	1,082	90
18.	Michael Cage (So.)	1,076	82
19.	Malachi Flynn (Jr.)	1,072	20
20.	Michael Cage (Jr.)	1,070	83
21.	Winston Shepard (Sr.)	1,067	16
	Randy Holcomb (Sr.)	1,067	02
23.	Kawhi Leonard (Fr.)	1,064	10
24.	Malcolm Thomas (Jr.)	1,063	10
25.	Mohamed Abukar (Sr.)	1,061	07
	Matt Bradley (Sr.)	812	22

Efficiency Points

LIIU	CHUY I UNITS		
	,	since 1978-79 season	
Rk	Name (Class)	Pts.	Yr.
1.	Michael Cage (Sr.)	820	84
2.	Kawhi Leonard (So.)	725	11
3.	Michael Cage (Jr.)	717	83
4.	Jamaal Franklin (Jr.)	659	13
5.	Marcus Slaughter (Jr.)	643	06
6.	Aerick Sanders (Sr.)	634	04
7.	Malcolm Thomas (Sr.)	628	11
8.	Steve Malovic (Sr.)	620	79
9.	Malachi Flynn (Sr.)	619	20
10.	Kawhi Leonard (Fr.)	597	10
11.	Jalen McDaniels (So.)	589	19
	Marty Dow (Sr.)	589	91
13.	Randy Holcomb (Sr.)	584	02
14.	Leonard Allen (Sr.)	584	85
15.	Xavier Thames (Sr.)	558	14
16.	Jamaal Franklin (So.)	545	12
17.	Michael Cage (Fr.)	537	81
18.	Anthony Watson (Sr.)	527	86
19.	Malcolm Thomas (Jr.)	525	10
20.	Jalen McDaniels (Fr.)	519	18
21.	Chase Tapley (Jr.)	517	12
22.	Leon Carter (Sr.)	504	96

23.	Brandon Heath (Sr.)	503	07
24.	Rodney Hawkins (Sr.)	503	98
25.	Marcus Slaughter (So.)	492	05
	Matt Bradley (Sr.)	407	22
	Nathan Mensah (Sr.)	329	22

Efficiency Average

ETTICI	ency Average		
		since 1978-79 season	
Rk	Name (Class)	EPG	Yr.
1.	Michael Cage (Sr.)	29.29	84
2.	Michael Cage (Jr.)	25.61	83
3.	Steve Malovic (Sr.)	22.96	79
4.	Marcus Slaughter (Jr.)	21.43	06
5.	Aerick Sanders (Sr.)	21.13	04
6.	Marty Dow (Sr.)	20.31	91
7.	Kawhi Leonard (So.)	20.14	11
8.	Jamaal Franklin (Jr.)	19.97	13
9.	Michael Cage (Fr.)	19.89	81
10.	Malachi Flynn (Jr.)	19.34	20
11.	Leonard Allen (Sr.)	18.84	85
12.	Anthony Watson (Sr.)	18.82	86
13.	Kim Goetz (Sr.)	18.23	79
14.	Marcus Slaughter (So.)	18.22	05
15.	Randy Holcomb (Sr.)	17.70	02
16.	Kawhi Leonard (Fr.)	17.55	10
17.	Leon Carter (Sr.)	17.38	96
18.	Rodney Hawkins (Sr.)	17.34	88
19.	Jalen McDaniels (So.)	17.32	19
20.	Jamaal Franklin (So.)	17.03	12
21.	Malcolm Thomas (Sr.)	16.97	11
22.	Eddy Gordon (Fr.)	16.78	80
23.	Joe McNaull (So.)	15.93	92
24.	Michael Cage (So.)	15.86	82
25.	Jalen McDaniels (Fr.)	15.73	18
	 Matt Bradley (Sr.)	- 15.65	22
	Nathan Mensah (Sr.)	12.65	22
-			

Pts.-Rebs.-Assists (PRA)

		since 1972-73 season		
Rk	Name (Class)	PRA	Yr.	
1.	Michael Cage (Sr.)	1,050	84	
2.	Kawhi Leonard (So.)	1,028	11	
3.	Jamaal Franklin (Jr.)	981	13	
4.	Michael Cage (Jr.)	932	83	
5.	Randy Holcomb (Sr.)	911	02	
6.	Jalen McDaniels (So.)	894	19	
7.	Brandon Heath (Sr.)	884	07	
8.	Marcus Slaughter (Jr.)	879	06	
9.	Malachi Flynn (Jr.)	870	20	
10.	Anthony Watson (Sr.)	868	86	
11.	Jamaal Franklin (So.)	856	12	
12.	Xavier Thames (Sr.)	853	14	
13.	Kawhi Leonard (Fr.)	834	10	
14.	Brandon Heath (Jr.)	832	06	
	Steve Copp (Sr.)	832	76	
16.	Aerick Sanders (Sr.)	808	04	
17.	Malcolm Thomas (Sr.)	807	11	
18.	Steve Malovic (Sr.)	793	79	
19.	Devin Watson (Sr.)	791	19	
20.	Marty Dow (Sr.)	786	91	
21.	Will Connelly (Jr.)	771	76	
22.	Winston Shepard (Sr.)	768	16	
23.	Tony Bland (Jr.)	762	02	
24.	Chase Tapley (Jr.)	760	12	
25.	Shawn Jamison (Jr.)	759	90	
		-		
	Matt Bradley (Sr.)	650	22	

mult bruuley (SI.)	0.00	
Nathan Mensah (Sr.)	399	22

PRA Average

	since	1972-73 season	
Rk	Name (Class)	PRA/G	Yr.
1.	Michael Cage (Sr.)	37.50	84
2.	Michael Cage (Jr.)	33.29	83
3.	Anthony Watson (Sr.)	31.00	86
4.	Jamaal Franklin (Jr.)	29.73	13
5.	Steve Malovic (Sr.)	29.37	79

6.	Marcus Slaughter (Jr.)	29.30	06
7.	Steve Copp (Sr.)	28.69	76
8.	Chris McMurray (Jr.)	28.64	72
9.	Kawhi Leonard (So.)	28.56	11
10.	Marcus Slaughter (So.)	28.04	05
11.	Randy Holcomb (Sr.)	27.61	02
12.	Will Connelly (So.)	27.52	75
13.	Malachi Flynn (Jr.)	27.19	20
14.	Marty Dow (Sr.)	27.10	91
15.	Aerick Sanders (Sr.)	26.93	04
16.	Brandon Heath (Sr.)	26.78	07
17.	Kim Goetz (Sr.)	26.77	79
18.	Jamaal Franklin (So.)	26.75	12
19.	Will Connelly (Jr.)	26.59	76
20.	Jalen McDaniels	26.29	19
21.	Carlus Groves (Sr.)	25.95	94
22.	Brandon Heath (So.)	25.52	05
23.	Jason Richey (Jr.)	25.48	97
24.	Brandon Heath (Jr.)	25.21	06
25.	Steve Copp (Jr.)	25.11	75
	Matt Bradley (Sr.)	25.00	22
	Nathan Mensah (Sr.)	15.35	22

Victories

DI	Name (Class)	Wins	Yr.
1.	Brian Carlwell (Sr.)	34	11
	D.J. Gay (Sr.)	34	11
	James Rahon (So.)	34	11
	Malcolm Thomas (Sr.)	34	11
5.	Kawhi Leonard (So.)	33	11
	Billy White (Sr.)	33	11
7.	Matt Shrigley (Fr.)	31	14
	Skylar Spencer (So.)	31	14
	Xavier Thames (Sr.)	31	14
	Chase Tapley (So.)	31	11
11.	Josh Davis (Sr.)	30	14
	JJ O'Brien (So.)	30	14
	Winston Shepard (So.)	30	14
	KJ Feagin (Sr.)	30	20
	Malachi Flynn (Jr.)	30	20
	Matt Mitchell (Jr.)	30	20
	Jordan Schakel (Jr.)	30	20
	Yanni Wetzell (Sr.)	30	20
19.	Dwayne Polee II (Jr.)	29	14
	Ageel Quinn (Jr.)	29	14
21.	Dakarai Allen (Jr.)	28	16
	Angelo Chol (Sr.)	28	16
	Zylan Cheatham (Fr.)	28	16
	Trey Kell (So.)	28	16
	Malik Pope (So.)	28	16
	Skylar Spencer (Sr.)	28	16
	Tim Shelton (Jr.)	28	11
	Jeremy Hemsley (Fr.)	27	16
	Winston Shepard (Sr.)	27	16
	JJ O'Brien (Sr.)	27	16
	Winston Shepard (Jr.)	27	16
	Skylar Spencer (Jr.)	27	16

Individual Career Records

Po	ints

	INTS				
Rk	DI	Name	Years	GP	Points
1.	1.	Brandon Heath	04-05-06-07	125	2,189
2.	2.	Michael Cage	81-82-83-84	112	1,846
3.	3.	Anthony Watson	83-84-85-86	110	1,735
4.	4.	Chase Tapley	10-11-12-13	134	1,526
5.	-	Tony Pinkins	55-56-57	82	1,475
6.	5.	Matt Mitchell	18-19-20-21	124	1,471
7.	6.	Trey Kell	15-16-17-18	134	1,403
8.	7.	Winston Shepard	13-14-15-16	139	1,401
9.	8.	Jeremy Hemsley	16-17-18-19	134	1,392
10.	-	Bob Brady	52-53-54	74	1,389
11.	9.	Steve Copp	73-74-75-76	93	1,307
12.	10.	Billy White	08-09-10-11	134	1,294
13.	-	Al Skalecky	66-67-68	82	1,271
14.	11.	Tony Ross	87-88-89	85	1,259
15.	12.	Xavier Thames	12-13-14	97	1,232
16.	13.	Kyle Spain	06-07-08-09	115	1,230
17.	14.	Chad Nelson	94-95-96-97	112	1,225
18.	15.	Marcus Slaughter	04-05-06	87	1,211
19.	16.	Lorrenzo Wade	07-08-09	92	1,200
20.	17.	Will Connelly	75-76-77	82	1,188
	-	Von Jacobsen	69-70-71	78	1,188
22.	18.	Jamaal Franklin	11-12-13	87	1,181
23.	19.	D.J. Gay	08-09-10-11	140	1,178
24.	20.	Malik Pope	15-16-17-18	125	1,111
25.	-	Bernie Finlay	58-59-60	73	1,110
26.	21.	Myron Epps	99-00-01-02	113	1,090
27.	22.	Eddie Morris	80-81-82-83	105	1,089
28.	-	Danny Newport	54-55-56	76	1,048
29.	-	Milton Phelps	39-40-41	97	1,043
30.	23.	Jordan Schakel	18-19-20-21	121	1,034
	-	Dave Miller	66-67-68	82	1,034
32.	24.	Leonard Allen	82-83-84-85	116	1,019
33.	25.	Tony Bland	02-03	63	1,012
34.	26.	Kim Goetz	78-79	54	1,005
35.	27.	Randy Holcomb	01-02	61	1,002
36.	28.	Kawhi Leonard	10-11	70	990
		Nathan Mensah	19-20-21-22	101	703

•		
N	nnina	Average

ring	Average		min. 60	0 points
DI	Name	Years	GP	PPG
-	Bob Brady	52-53-54	74	18.8
1.	Kim Goetz	78-79	54	18.6
-	Tony Pinkins	55-56-57	83	18.1
2.	Brandon Heath	04-05-06-07	125	17.51
3.	Jason Richey	97-98	52	17.46
4.	Michael Cage	81-82-83-84	112	16.5
5.	Randy Holcomb	01-02	61	16.4
6.	Tony Bland	02-03	63	16.1
7.	Anthony Watson	83-84-85-86	110	15.8
-	Al Skalecky	66-67-68	82	15.5
-	Von Jacobsen	69-70-71	77	15.4
8.	Chris McMurray	72-73	42	15.238
9.	Steve Malovic	78-79	55	15.236
-	Bernie Finlay	58-59-60	73	15.205
10.	Mohamed Abukar	06-07	54	15.167
-	Dick Maureau	61-62	49	15.1
11.	Marty Dow	90-91	52	14.9
12.	Jimmy Harris	71-72	54	14.814
13.	Tony Ross	87-88-89	85	14.812
14.	Zack Jones	81-82	54	14.7
15.	Will Connelly	75-76-77	82	14.5
-	Bob Lundgren	67-68	45	14.3
16.	Devin Watson	18-19	67	14.18
17.	Kawhi Leonard	10-11	70	14.14
18.	Steve Copp	73-74-75-76	93	14.054
	DI - - - - - - - - - - - - -	Bob Brady Bob Brady I. Kim Goetz Tony Pinkins 2. Brandon Heath 3. Jason Richey 4. Michael Cage 5. Randy Holcomb 6. Tony Bland 7. Anthony Watson - Al Skalecky Yon Jacobsen 8. Chris McMurray 9. Steve Malovic - Bernie Finlay 10. Mohamed Abukar - Dick Maureau 11. Marty Dow 12. Jimmy Harris 13. Tony Ross 14. Zack Jones 15. Will Connelly - Bob Lundgren 16. Devin Watson 17. Kawhi Leonard	DI Name Years Bob Brady 52-53-54 1. Kim Goetz 78-79 - Tony Pinkins 55-56-57 2. Brandon Heath 04-05-06-07 3. Jason Richey 97-98 4. Michael Cage 81-82-83-84 5. Randy Holcomb 01-02 6. Tony Bland 02-03 7. Anthony Watson 83-84-85-86 - Alskalecky 66-67-68 - Von Jacobsen 69-70-71 8. Chris McMurray 72-73 9. Steve Molovic 78-79 - Bernie Finlay 58-59-60 10. Mohamed Abukar 06-07 11. Marty Dow 90-91 12. Jinmy Harris 71-72 13. Tony Ross 87-88-89 14. Zack Jones 81-82 15. Will Connelly 75-76-77 80- Lundgren 67-68 16. Devin Watson 18-19 17. Kawhi Leonard 10-11	DI Name Years GP Bob Brady 52-53-54 74 1. Kim Goetz 78-79 54 - Tony Pinkins 55-56-57 83 2. Brandon Heath 04-05-06-07 125 3. Jason Richey 97-98 52 4. Michael Cage 81-82-83-84 112 5. Randy Holcomb 01-02 61 6. Tony Bland 02-03 63 7. Anthony Watson 83-84-85-86 110 - Al Skalecky 66-67-68 82 - Von Jacobsen 69-70-71 77 8. Chris McMurray 72-73 42 9. Steve Molovic 78-79 55 - Bernie Finlagy 58-59-60 73 10. Mohamed Abukar 06-07 54 - Dick Maureau 61-62 49 11. Marty Dow 90-91 52 12.

Rebounds

Rk	DI	Name	Years	GP	Rebs.
1.	1.	Michael Cage	81-82-83-84	112	1,317
2.	-	Al Skalecky	66-67-68	82	1,090
3.	2.	Marcus Slaughter	04-05-06	87	775
4.	-	Larry Meek	63-64-65	75	764
5.	3.	Steve Copp	73-74-75-76	93	737
6.	4.	Leonard Allen	82-83-84-85	116	724
7.	5.	Kawhi Leonard	10-11	70	716
8.	6.	loel Kramer	74-76-77-79	99	711

9.	7.	Winston Shepard	13-14-15-16	139	708
10.	8.	Aerick Sanders	01-02-03-04	109	686
11.	9.	Skylar Spencer	13-14-15-16	144	652
12.		Noel Mickelsen	54-55-56	79	642
13.	10.	Will Connelly	75-76-77	82	641
14.	11.	Malik Pope	15-16-17-18	125	636
15.	12.	Nathan Mensah	19-20-21-22	101	633
16.	13.	Eddy Gordon	80-81-82-83	107	631
17.	14.	Billy White	08-09-10-11	134	614
18.	15.	Jamaal Franklin	11-12-13	87	605
19.	-	Tony Pinkins	55-56-57	82	604
20.	16.	Kyle Spain	06-07-08-09	115	596
21.	17.	Joe McNaull	91-92-93	86	572
22.	18.	Matt Mitchell	18-19-20-21	124	564
23.	19.	Malcolm Thomas	10-11	71	561
24.	20.	Jalen McDaniels	18-19	67	529
25.	21.	Marcelo Correa	97-98-99-00-01	112	522

Rebound Average

Rk	DI	Name	Years	GP	RPG
1.	-	Al Skalecky	66-67-68	82	13.3
2.	1.	Michael Cage	81-82-83-84	112	11.8
3.	2.	Kawhi Leonard	10-11	70	10.2
4.	3.	Marcus Slaughter	04-05-06	87	8.9
5.	4.	Steve Malovic	78-79	55	8.8
6.	5.	Marty Dow	90-91	52	7.98
7.	6.	Steve Copp	73-74-75-76	93	7.9247
8.	7.	Larry Jones	72-73	53	7.9245
9.	8.	Malcolm Thomas	10-11	71	7.90
10.	9.	Jalen McDaniels	18-19	67	7.896
11.	10.	Randy Holcomb	01-02	61	7.89
12.	11.	Will Connelly	75-76-77	82	7.82
13.	12.	Joel Kramer	74-76-77-78	99	7.2
14.	13.	Mitch McMullen	88-89	58	7.03
15.	14.	Jamaal Franklin	11-12-13	87	6.95
16.	15.	Leon Carter	95-96	57	6.93
17.	16.	John Anderson	73-74	52	6.8
18.	17.	Joe McNaull	91-92-93	86	6.7
19.	18.	Aerick Sanders	01-02-03-04	109	6.294
20.	19.	Roy Kruiswyk	97-98	55	6.290

Nathan Mensah 19-20-21-22 101 6.267

Assists	5	sin	ce 1972-	73 season
Rk	Name	Years	GP	Assists
1.	Tony Gwynn	78-79-80-81	107	590
2.	Richie Williams	06-07-08-09	127	479
3.	Chad Nelson	94-95-96-97	112	412
4.	Brandon Heath	04-05-06-07	125	394
5.	Mark Delsman	74-75-76-77	109	376
6.	Anthony Watson	83-84-85-86	110	356
7.	Keith Smith	82-83	53	349
8.	D.J. Gay	08-09-10-11	140	344
9.	Deandre Moore	01-02-03	88	339
10.	Trey Kell	15-16-17-18	134	320
11.	Xavier Thames	12-13-14	97	316
12.	Winston Shepard	13-14-15-16	139	315
13.	Dean Decker	77-78	56	307
14.	Chase Tapley	10-11-12-13	134	303
15.	Jeremy Hemsley	16-17-18-19	134	286
16.	Ray Leary	74-75-76	76	279
17.	Lorrenzo Wade	07-08-09	92	275
18.	Mike Dodd	76-77-78-79	91	271
19.	Devin Watson	18-19	67	266
20.	Creon Dorsey	85-86	59	263
	Trey Pulliam	20-21-22	85	243

Assist Average min. 50 games: since 1972-73 season

mm. Jo games: since 1772-75 season					
Rk	Name	Years	GP	APG	
1.	Keith Smith	82-83	53	6.6	
2.	Tony Gwynn	78-79-80-81	107	5.51	
3.	Dean Decker	77-78	56	5.48	
4.	Creon Dorsey	85-86	59	4.5	
5.	Michael Best	89-90	56	4.3	
6.	Devin Watson	18-19	67	3.97	
7.	Deandre Moore	01-02-03	88	3.85	
8.	Richie Williams	06-07-08-09	127	3.77	

9.	Jeff Konek	85	57	3.702
10.	Chad Nelson	94-95-96-97	112	3.679

Field Goals

гіе	ia (Joais			
Rk	DI	Name	Years	GP	FG
1.	1.	Brandon Heath	04-05-06-07	125	749
2.	2.	Anthony Watson	83-84-85-86	110	702
3.	3.	Michael Cage	81-82-83-84	112	679
4.	4.	Chase Tapley	10-11-12-13	134	573
5.	5.	Billy White	08-09-10-11	134	529
6.	6.	Steve Copp	73-74-75-76	93	507
7.	-	Tony Pinkins	55-56-57	82	495
8.	7.	Jeremy Hemsley	16-17-18-19	134	483
		Eddie Morris	80-81-82-83	105	483
10.	-	Al Skalecky	66-67-68	82	481
11.	9.	Will Connelly	75-76-77	82	477
12.	10.	Matt Mitchell	18-19-20-21	124	472
13.	11.	Winston Shepard	13-14-15-16	139	466
14.	12.	Trey Kell	15-16-17-18	134	461
	-	Bob Brady	52-53-54	74	461
15.	13.	Von Jacobsen	69-70-71	78	457
16.	14.	Lorrenzo Wade	07-08-09	92	448
17.	15.	Kim Goetz	78-79	54	435
18.	16.	Malik Pope	15-16-17-18	125	421
19.	17.	Tony Ross	87-88-89	85	413
20.	18.	Myron Epps	99-00-01-02	113	407
		Nathan Mensah	19-20-21-22	101	276

Field Goal Attempts

Rk	Name	Years	GP	FGA
1.	Brandon Heath	04-05-06-07	125	1,815
2.	Anthony Watson	83-84-85-86	110	1,576
3.	Chase Tapley	10-11-12-13	134	1,247
4.	Michael Cage	81-82-83-84	112	1,238
5.	Trey Kell	15-16-17-18	134	1,212
6.	Winston Shepard	13-14-15-16	139	1,164
7.	Jeremy Hemsley	16-17-18-19	134	1,135
8.	Steve Copp	73-74-75-76	93	1,126
9.	Eddie Morris	80-81-82-83	105	1,098
10.	Matt Mitchell	18-19-20-21	124	1,075
11.	D.J. Gay	08-09-10-11	140	1,046
12.	Will Connelly	75-76-77	82	1,020
13.	Lorrenzo Wade	07-08-09	92	977
14.	Xavier Thames	12-13-14	97	949
15.	Tony Ross	87-88-89	85	933
16.	Kyle Spain	06-07-08-09	115	912
17.	Malik Pope	15-16-17-18	125	910
18.	Billy White	08-09-10-11	134	881
19.	Jamaal Franklin	11-12-13	87	857
20.	Kim Goetz	78-79	54	852
	Nathan Mensah	19-20-21-22	101	507

Fie	ld	Goal Percen	tage min	. 500 care	er attempts
Rk	D		Years		FG%
_1.	1	. Billy White	08-09-10-11	529/881	60.0
2.	2	. Leonard Allen	82-83-84-85	396/692	57.2
3.	3	. Mitch McMullen	88-89	296/527	56.2
4.	4	. Marty Dow	90-91	309/557	55.5
5.	5	. Steve Malovic	78-79	337/609	55.3
6.		- Danny Newport	54-55-56	379/686	55.2
7.	6	. Michael Cage	81-82-83-84	679/1,238	54.8
8.	7	. Nathan Mensah	19-20-21-22	276/507	54.4
9.	8	. Aerick Sanders	01-02-03-04	334/619	54.0
10.	9	. Malcolm Thomas	10-11	298/553	53.9
<u> </u>	10	. Mike Mackell	02-03	291/543	53.6
12.	11	. Joe McNaull	91-92-93	333/627	53.1
13.	12	. Joel Kramer	74-76-77-78	406/779	52.1
14.	13	. Mike Dodd	76-77-78-79	392/758	51.7
15.	14	. Kim Goetz	78-79	435/852	51.1
16.	15	. Myron Epps	99-00-01-02	407/803	50.7
17.	16	. Jalen McDaniels	18-19	338/670	50.4
18.	17	. Marcelo Correa	97-98-99-00-01	273/546	50.0
19.	18	. Jimmy Wilkins	71-72	253/517	48.9
20.	19	. Zach Jones	81-82	323/668	48.4
21.	20	. JJ O'Brien	13-14-15	361/751	48.1
22.	21	. Mohamed Abukar	06-07	303/634	47.8

Individual Career Records

3FG		in exi	stence since	e ′86-87
Rk	Name	Years	GP	3FG
1.	Brandon Heath	04-05-06-07	125	281
2.	Tony Ross	87-88-89	85	270
3.	Jordan Schakel	18-19-20-21	121	225
4.	Chase Tapley	10-11-12-13	134	223
5.	D.J. Gay	08-09-10-11	140	219
6.	Matt Mitchell	18-19-20-21	124	166
7.	John Sharper	03-04-05-06	119	166
8.	Jeremy Hemsley	16-17-18-19	134	153
9.	Trey Kell	15-16-17-18	134	150
10.	Devin Watson	18-19	67	138
	Matt Shrigley	14-15-16-17	113	138
12.	Jason Richey	97-98	52	136
13.	Kyle Spain	06-07-08-09	115	130
14.	James Rahon	11-12-13	100	129
15.	Chad Nelson	94-95-96-97	112	122
16.	Xavier Thames	12-13-14	97	114
17.	Richie Williams	06-07-08-09	127	112
18.	Michael Best	89-90	56	107
19.	Al Faux	01-02	57	106
20.	Jamaal Franklin	11-12-13	87	100
	Adam Seiko	19-20-21-22	111	91

2.		Tony Pinkins	55-56-57	82	485
3.	-	Bob Brady	52-53-54	74	467
4.	2.	Winston Shepard	13-14-15-16	139	428
		Chad Nelson	94-95-96-97	112	415
6.	4.	Brandon Heath	04-05-06-07	125	410
7.	5.	Marcus Slaughter	04-05-06	87	388
8.	6.	Xavier Thames	12-13-14	97	372
9.	7.	Matt Mitchell	18-19-20-21	124	361
10.	-	Bernie Finlay	58-59-60	73	352
11.	8.	Jamaal Franklin	11-12-13	87	349
12.	9.	Kyle Spain	06-07-08-09	115	336
13.	10.	Trey Kell	15-16-17-18	134	331
		Anthony Watson	83-84-85-86	110	331
15.	-	Al Skalecky	66-67-68	82	309
16.	12.	Courtie Miller	90-91-92-93-94	101	302
17.	13.	Steve Copp	73-74-75-76	93	293
18.	-	Danny Newport	54-55-56	76	290
19.	14.	Myron Epps	99-00-01-02	113	274
20.	15.	Jeremy Hemsley	16-17-18-19	134	273
21.	16.	Tony Gwynn	78-79-80-81	107	245
22.	17.	Lorrenzo Wade	07-08-09	92	240
23.	18.	Will Connelly	75-76-77	82	234
24.	19.	Tony Bland	02-03	63	233
25.	20.	Leonard Allen	82-83-84-85	116	227

3FGA

18.

19.

Chad Nelson

Aqeel Quinn

D.J. Gay

in existence since '86-87

Rk	Name	Years	GP	3FGA
1.	Brandon Heath	04-05-06-07	125	798
2.	D.J. Gay	08-09-10-11	140	607
3.	Tony Ross	87-88-89	85	589
4.	Chase Tapley	10-11-12-13	134	565
5.	Jordan Schakel	18-19-20-21	121	527
6.	Trey Kell	15-16-17-18	134	485
7.	Matt Mitchell	18-19-20-21	124	469
8.	Jeremy Hemsley	16-17-18-19	134	443
9.	Matt Shrigley	14-15-16-17	113	420
10.	John Sharper	03-04-05-06	119	412
11.	Jason Richey	97-98	52	381
12.	James Rahon	11-12-13	100	368
13.	Devin Watson	18-19	67	359
14.	Chad Nelson	94-95-96-97	112	337
15.	Kyle Spain	06-07-08-09	115	332
16.	Jamaal Franklin	11-12-13	87	328
17.	Xavier Thames	12-13-14	97	320
18.	Richie Williams	06-07-08-09	127	303
19.	Michael Best	89-90	56	292
20.	David Abramowitz	99-00-01	79	284
	Adam Seiko	19-20-21-22	111	241

94-95-96-97 122/337

08-09-10-11 219/607

 14-15
 82/228

 97-98
 136/381

36.20

36.08

35.96

35.70

	Leonuru Anen	02-03-04-03	110		
	Nathan Mensah	19-20-21-22	101		
Free Throw Attempts					
DI	Name	- Years	GP		
1.	Michael Cage	81-82-83-84	112		
2.	Winston Shepard	13-14-15-16	139		
3.	Marcus Slaughter	04-05-06	87		
4.	Brandon Heath	04-05-06-07	125		
5.	Chad Nelson	94-95-96-97	112		
6.	Trey Kell	15-16-17-18	134		

L .	Willston Shepuru	10111010	107	050
3.	Marcus Slaughter	04-05-06	87	530
4.	Brandon Heath	04-05-06-07	125	524
5.	Chad Nelson	94-95-96-97	112	519
6.	Trey Kell	15-16-17-18	134	468
7.	Myron Epps	99-00-01-02	113	466
8.	Matt Mitchell	18-19-20-21	124	449
9.	Jamaal Franklin	11-12-12	87	446
	Anthony Watson	83-84-85-86	110	446
11.	Xavier Thames	12-13-14	97	443
12.	Steve Copp	73-74-75-76	93	439
13.	Kyle Spain	06-07-08-09	115	434
14.	Jeremy Hemsley	16-17-18-19	134	406
15.	Courtie Miller	90-91-92-93-94	101	398
16.	Will Connelly	75-76-77	82	376
17.	Leonard Allen	82-83-84-85	116	369
18.	Mitch McMullen	88-89	58	356
19.	Lorrenzo Wade	07-08-09	92	341
20.	Tony Bland	02-03	63	340

Fre	e 1	Throw Percer	taae min.	40 career	free throws
Rk	DI	Name	Years	FT/FTA	FT%
1.	1.	Jordan Schakel	18-19-20-21	147/169	86.98
2.	2.	Malachi Flynn	20	120/140	85.71
3.	3.	Kim Goetz	78-79	135/158	85.44
4.	-	Mike Spigler	69-70	112/134	83.58
5.	4.	LaBradford Franklin	11-12-13	45/54	83.33
6.	5.	Xavier Thames	12-13-14	372/449	82.85
7.	6.	Steve Malovic	78-79	164/199	82.41
8.	7.	Mohamed Abukar	06-07	186/226	82.30
9.	8.	Jason Richey	97-98	218/271	80.44
10.	9.	Matt Mitchell	18-19-20-21	361/449	80.40
11.	10.	Tony Ross	87-88-89	163/203	80.30
12.	11.	Chad Nelson	94-95-96-97	415/519	79.96
13.	12.	Jamaal Franklin	11-12-13	349/446	78.25
14.	13.	Brandon Heath	04-05-06-07	410/524	78.24
15.	14.	Matt Bradley	22	85/109	77.98
16.	15.	Mike Dodd	76-77-78-79	144/185	77.84
17.	-	Bernie Finlay	58-59-60	352/453	77.70
18.	16.	Kyle Spain	06-07-08-09	336/434	77.42
19.	17.	Max Montana	17-18	54/70	77.14
20.	18.	Chris McMurray	72-73	130/169	76.92

Adam Seiko 19-20-21-22 54/72 75.00

Blocks			since 1978-7	9 season
Rk	Name	Years	GP	Bik.
1.	Skylar Spencer	13-14-15-16	144	303

	Leonara Allen	02-03-04-03	110	Z14
3.	Nathan Mensah	19-20-21-22	101	155
4.	Malcolm Thomas	10-11	71	127
5.	Michael Cage	81-82-83-84	112	118
6.	Joe McNaull	91-92-93	86	114
7.	Malik Pope	15-16-17-18	125	113
8.	Aerick Sanders	01-02-03-04	109	105
9.	Billy White	08-09-10-11	134	102
10.	Marcelo Correa	97-98-99-00-01	112	100
11.	Marcus Slaughter	04-05-06	87	78
12.	Lorrenzo Wade	07-08-09	92	72
13.	Eddy Gordon	80-81-82-83	107	71
14.	Marty Dow	90-91	52	68
	Rodney Hawkins	86-87-88	70	68
16.	Dakarai Allen	14-15-16-17	133	66
17.	Leon Carter	95-96	57	58
18.	Marc Carter	94-95	56	55
19.	Chase Tapley	10-11-12-13	134	54
20.	Valentine Izundu	17	30	53

82-83-84-85

116

214

2

150

FTA 667

653

243

Leonard Allen

Steals		sir	nce 1978-7	79 season
Rk	Name	Years	GP	Steals
1.	Richie Williams	06-07-08-09	127	246
2.	Brandon Heath	04-05-06	125	217
3.	Anthony Watson	83-84-85-86	110	192
4.	Chase Tapley	10-11-12-13	134	187
5.	Chad Nelson	94-95-96-97	112	175
6.	Billy White	08-09-10-11	134	149
7.	Tony Gwynn	78-79-80-81	107	141
8.	Kyle Spain	06-07-08-09	115	137
9.	Eddie Morris	80-81-82-83	105	131
10.	Matt Mitchell	18-19-20-21	124	129
11.	Trey Kell	15-16-17-18	134	126
	D.J. Gay	08-09-10-11	140	126
	Matt Watts	98-99	53	126
	Michael Best	89-90	56	126
	Michael Cage	81-82-83-84	112	126
16.	Lorrenzo Wade	07-08-09	92	125
17.	Dakarai Allen	14-15-16-17	133	121
18.	Xavier Thames	12-13-14	97	120
19.	Deandre Moore	01-02-03	88	114
20.	Eddy Gordon	80-81-82-83	107	111
	Lamont Butler	21-22	49	64

Games Played

Rk	DI	Name	Years	GP
1.	1.	Skylar Spencer	13-14-15-16	144
2.	2.	D.J. Gay	08-09-10-11	140
3.	3.	Winston Shepard	13-14-15-16	139
4.	4.	Jeremy Hemsley	16-17-18-19	134
		Trey Kell	15-16-17-18	134
		Chase Tapley	10-11-12-13	134
		Billy White	08-09-10-11	134
8.	8.	Dakarai Allen	14-15-16-17	133
9.	9.	Richie Williams	06-07-08-09	127
10.	10.	Malik Pope	15-16-17-18	125
		Brandon Heath	04-05-06-07	125
12.	12.	Matt Mitchell	18-19-20-21	124
13.	13.	Matt Thomas	05-06-07-08-09	124
14.	14.	Jordan Schakel	18-19-20-21	121
15.	15.	John Sharper	03-04-05-06	119
16.	16.	Leonard Allen	82-83-84-85	116
17.	17.	Kyle Spain	06-07-08-09	115
18.	18.	Matt Shrigley	14-15-16-17	113
		Myron Epps	99-00-01-02	113
		Berry Randle	93-94-95-96	113
		Adam Seiko	19-20-21-22	111
		Nathan Mensah	19-20-21-22	101

Game	s Started		since 1	978-79
Rk	Name	Years	GP	GS
1.	Billy White	08-09-10-11	134	124
2.	D.J. Gay	08-09-10-11	140	120
	Brandon Heath	04-05-06-07	125	120
4.	Chase Tapley	10-11-12-13	134	114
5.	Trey Kell	15-16-17-18	134	112

<u>20.</u> 21. Jason Richey

Free Throws						
Rk	DI	Name	Years	GP	FT	
1.	1.	Michael Caae	81-82-83-84	112	488	

Fre	e]	Throw	Perce	ntage	mi
		Name			(ea
1.	1.	Jordan S	chakel	18-19-5	20-2

19.	Lorrenzo Wade	07-08-09	92
20.	Tony Bland	02-03	63
	Nathan Mensah	19-20-21-22	101
Free Tł	row Perce	ntaae	10 caroor fr

3FG	G Percentage	min. 40 career	throo-noint	field goals	Fre	e T	hrow Percen	tage min.	40 career free i
			FG/3FGA	3FG%	Rk	DI	Name	Years	FT/FTA
Rk	Name				1.	1.	Jordan Schakel	18-19-20-21	147/169
1.	Tony Ross	87-88-89	270/589	45.84	2.	2.	Malachi Flynn	20	120/140
2.	Matt Bradley	22	50/117	42.74	3.	3.	Kim Goetz	78-79	135/158
3.	Jordan Schakel	18-19-20-21	225/527	42.69	4.	-	Mike Spialer	69-70	112/134
4.	Al Faux	01-02	106/256	41.41	5.	4.	LaBradford Franklin	11-12-13	45/54
5.	John Sharper	03-04-05-06	166/412	40.29					372/449
6.	Terrell Gomez	21	51/127	40.15		5.	Xavier Thames	12-13-14	
7.	Steve Sir	03-04	47/118	39.83	_7.	6.	Steve Malovic	78-79	164/199
8.	Chase Tapley	10-11-12-13	223/565	39.47	8.	7.	Mohamed Abukar	06-07	186/226
9.	Kyle Spain	06-07-08-09	130/332	39.16	9.	8.	Jason Richey	97-98	218/271
10.	Devin Watson	18-19	138/359	38.44	10.	9.	Matt Mitchell	18-19-20-21	361/449
					11.	10.	Tony Ross	87-88-89	163/203
11.	KJ Feagin	20	58/151	38.41	12.	11.	Chad Nelson	94-95-96-97	415/519
12.	Malik Pope	15-16-17-18	92/241	38.17	13.	12.	Jamaal Franklin	11-12-13	349/446
13.	Adam Seiko	19-20-21-22	91/241	37.76	14.	13.	Brandon Heath	04-05-06-07	410/524
14.	Malachi Flynn	20	76/204	37.25	15.	14.	Matt Bradley	22	85/109
15.	Richie Williams	06-07-08-09	112/303	36.96	16.	15.	Mike Dodd	76-77-78-79	144/185
16.	Michael Best	89-90	107/292	36.64					
17.	Tony Clark	92-93	52/142	36.62	17.	-	Bernie Finlay	58-59-60	352/453
					18	16	Kyle Snain	06-07-08-09	336/434

Individual Career Records

	Michael Cage	81-82-83-84	112	112
7.	Leonard Allen	82-83-84-85	116	110
8.	Richie Williams	06-07-08-09	127	109
9.	Matt Mitchell	18-19-20-21	124	108
10.	JJ O'Brien	13-14-15	105	104
11.	Chad Nelson	94-95-96-97	112	103
12.	Skylar Spencer	13-14-15	144	102
13.	Winston Shepard	13-14-15	139	101
14.	Jeremy Hemsley	16-17-18-19	134	95
	Kyle Spain	06-07-08-09	115	95
16.	Anthony Watson	83-84-85-86	110	93
17.	Xavier Thames	12-13-14	97	91
	Marcelo Correa	97-98-99-00-01	112	91
19.	Nathan Mensah	19-20-21-22	101	86
20.	Myron Epps	99-00-01-02	113	81

8.	Joel Kramer	74-76-77-78	99	1,407
9.	Leonard Allen	82-83-84-85	116	1,395
10.	Chad Nelson	94-95-96-97	112	1,351
11.	Winston Shepard	13-14-15-16	139	1,343
12.	Anthony Watson	83-84-85-86	110	1,337
13.	Kawhi Leonard	10-11	70	1,322
14.	Malik Pope	15-16-17-18	125	1,311
15.	Kyle Spain	06-07-08	115	1,308
16.	Trey Kell	15-16-17-18	134	1,302
17.	Aerick Sanders	01-02-03-04	109	1,276
18.	Jamaal Franklin	11-12-13	87	1,282
19.	Skylar Spencer	13-14-15-16	144	1,252
20.	Lorrenzo Wade	07-08-09	92	1,244
21.	Richie Williams	06-07-08-09	127	1,220
				,
	Nathan Mensah	19-20-21-22	101	1,179
	Trey Pulliam	20-21-22	85	610

	JINIICA SI	ile 1700-0	i seuson				
Name	Years	GP	CGS	ficiency Avg.	min. 50 games; sin	o 1078-7	0
Michael Cage	81-82-83-84	112	112	Nume			
Chad Nelson	94-95-96-97	112	103	<u>Name</u>	Years	GP	EPO
Brandon Heath	04-05-06-07	125	85	. Michael Cage	81-82-83-84	112	22.63
Skylar Spencer	13-14-15-16	144	76	. Steve Malovic	78-79	55	20.67
D.J. Gay	08-09-10-11	140	71	. Kawhi Leonard	10-11	70	18.89
Leonard Allen	82-83-84-85	116	70	. Marty Dow	90-91	52	17.5
Malcolm Thomas	10-11	71	68	. Marcus Slaughter	04-05-06	87	17.18
Devin Watson	2018-19	67	67	. Jalen McDaniels	18-19	67	16.54
Trev Kell	15-16-17	106	66	. Malcolm Thomas	10-11	71	16.24
Kawhi Leonard	10-11	70	64	. Kim Goetz	78-79	54	16.09
				. Steve Copp	73-74-75-76	93	15.59
Winston Shepard	13-14-15-16	139	62	. Randy Holcomb	01-02	61	15.34
JJ O'Brien	13-14-15	105	62	. Will Connelly	75-76-77	82	14.83
Randy Holcomb	01-02	61	61	. Jamaal Franklin	11-12-13	87	14.74
Matt Mitchell	18-19	67	60	. Jason Richey	97-98	52	14.40
Aerick Sanders	01-02-03-04	109	60	. Joel Kramer	74-76-77-78	99	14.2
Myron Epps	99-00-01-02	113	58	. Mohamed Abuka		54	14.20
Chris Walters	1993-94	57	57	. Leon Carter	95-96	57	13.82
Joe McNaull	91-92-93	86	57			58	
Jamaal Franklin	11-12-13	87	55		88-89		13.78
Kevin Betts	97-98	55	55	. Lorrenzo Wade	07-08-09	92	13.5
Anthony Watson	83-84-85-86	110	55	. Tony Bland	02-03	63	13.27
, 1141001				. Brandon Heath	04-05-06-07	125	13.22
Nathan Mensah	19-20-21-22	101	31				
Numun Mensun	17-20-21-22	101	31	Nathan Mensah	19-20-21-22	101	11.67

	marcolo correa	// /0 // 00 01	112	/
19.	Nathan Mensah	19-20-21-22	101	86
20.	Myron Epps	99-00-01-02	113	8
-		.		
Cons	ecutive Gms.	Started	since 1980-8	1 seaso
Rk	Name	Years	GP	CGS
1.	Michael Cage	81-82-83-84	112	112
2.	Chad Nelson	94-95-96-97	112	103
3.	Brandon Heath	04-05-06-07	125	8
4.	Skylar Spencer	13-14-15-16	144	70
5.	D.J. Gay	08-09-10-11	140	7
6.	Leonard Allen	82-83-84-85	116	7(
7.	Malcolm Thomas	10-11	71	6
8.	Devin Watson	2018-19	67	6
9.	Trey Kell	15-16-17	106	6
10.	Kawhi Leonard	10-11	70	64
11.	Winston Shepard	13-14-15-16	139	6
	JJ O'Brien	13-14-15	105	6
13.	Randy Holcomb	01-02	61	6
14.	Matt Mitchell	18-19	67	6
	Aerick Sanders	01-02-03-04	109	6
16.	Myron Epps	99-00-01-02	113	5
17.	Chris Walters	1993-94	57	57
	Joe McNaull	91-92-93	86	57
19.	Jamaal Franklin	11-12-13		5
	Kevin Betts	97-98	55	5
	Anthony Watson	83-84-85-86	110	5
	Nathan Moncah	10 20 21 22	101	2

	ites Played		ce 1978-7	
lk 📃	Name	Years	GP	Min.
1.	Brandon Heath	04-05-06-07	125	4,275
2.	Michael Cage	81-82-83-84	112	4,262
3.	D.J. Gay	08-09-10-11	140	4,222
4.	Chase Tapley	10-11-12-13	134	3,813
5.	Richie Williams	06-07-08-09	127	3,780
6.	Chad Nelson	94-95-96-97	103	3,692
7.	Trey Kell	15-16-17-18	134	3,640
8.	Jeremy Hemsley	16-17-18-19	134	3,632
9.	Winston Shepard	13-14-15-16	139	3,583
).	Billy White	08-09-10-11	134	3,532
Ι.	Matt Mitchell	18-19-20-21	124	3,340
2.	Anthony Watson	83-84-85-86	110	3,330
3.	Leonard Allen	82-83-84-85	116	3,191
4.	Skylar Spencer	13-14-15-16	144	3,100
5.	JJ O'Brien	13-14-15	105	3,077
6.	Xavier Thames	12-13-14	97	3,035
7.	Myron Epps	99-00-01-02	113	2,971
8.	Kyle Spain	06-07-08-09	115	2,948
9.	Lorrenzo Wade	07-08-09	92	2,911
0.	Jordan Schakel	18-19-20-21	121	2,771
	Nathan Mensah	19-20-21-22	101	2,163
	Trey Pulliam	20-21-22	85	2,043

Effici	iency Points	since 1978-79 seaso								
Rk	Name	Years	GP	Eff. Pts.						
1.	Michael Cage	81-82-83-84	112	2,534						
2.	Brandon Heath	04-05-06-07	125	1,652						
3.	Billy White	08-09-10-11	134	1,635						
4.	Chase Tapley	10-11-12-13	134	1,574						
5.	Marcus Slaughter	04-05-06	87	1,495						
6.	Matt Mitchell	18-19-20-21	124	1,485						
7.	Steve Copp	73-74-75-76	93	1,450						

Rk	ts-Rebounds-	Years	GP	S seuson PRA
<u>кк</u> 1.	Michael Cage	81-82-83-84	112	3,261
2.	Brandon Heath	04-05-06-07	125	3,002
3.	Anthony Watson	83-84-85-86	110	2,453
4.	Winston Shepard	13-14-15-16	139	2,424
5.	Matt Mitchell	18-19-20-21	124	2,259
6.	Trey Kell	15-16-17-18	134	2,24
7.	Chase Tapley	10-11-12-13	134	2,23
8.	Steve Copp	73-74-75-76	93	2,21
9.	Marcus Slaughter	04-05-06	87	2,099
10.	Billy White	08-09-10-11	134	2,069
11.	Chad Nelson	94-95-96-97	112	2,00
12.	Jeremy Hemsley	16-17-18-19	134	2,00
13.	Kyle Spain	06-07-08-09	115	1,95
14.	Jamaal Franklin	11-12-13	87	1,95
15.	Lorrenzo Wade	07-08-09	92	1,91
16.	Will Connelly	75-76-77	82	1,90
17.	Malik Pope	15-16-17-18	124	1,86
18.	Kawhi Leonard	10-11	70	1,86
19.	Xavier Thames	12-13-14	97	1,83
20.	Joel Kramer	74-76-77-78	99	1,82

Nathan Mensah	19-20-21-22	101	1,392
Trey Pulliam	20-21-22	85	970

Victo	ories		since	1975-76
Rk	Name	Years	GP	Wins
1.	Skylar Spencer	13-14-15-16	144	109
2.	D.J. Gay	08-09-10-11	140	105
3.	Winston Shepard	13-14-15-16	139	104
4.	Chase Tapley	10-11-12-13	134	103
5.	Billy White	08-09-10-11	134	101
6.	Dakarai Allen	14-15-16-17	133	99
7.	Matt Mitchell	18-19-20-21	124	96

8.	Trey Kell	15-16-17-18	134	92
9.	Jordan Schakel	18-19-20-21	121	90
10.	Jeremy Hemsley	16-17-18-19	134	87
11.	Adam Seiko	19-20-21-22	111	86
	Malik Pope	15-16-17-18	125	86
12.	Matt Shrigley	14-15-16-17	113	85
	Tim Shelton	08-09-10-11-12	109	85
	Richie Williams	06-07-08-09	127	85
15.	JJ O'Brien	13-14-15	105	80
	Kyle Spain	06-07-08-09	115	80
17.	James Rahon	11-12-13	100	78
18.	Leonard Allen	82-83-84-85	116	76
19.	Xavier Thames	12-13-14	97	75

Cont	erence Victori	ies	since	1975-76
Rk	Name	Years	CGP	Wins
1.	Winston Shepard	13-14-15-16	70	5
	Skylar Spencer	13-14-15-16	70	5
3.	Dakarai Allen	14-15-16-17	68	5
4.	Matt Mitchell	18-19-20-21	66	50
5.	Adam Seiko	19-20-21-22	63	49
	Matt Shrigley	14-15-16-17	64	49
	Trey Kell	15-16-17-18	68	48
8.	Malik Pope	15-16-17-18	67	48
	Jordan Schakel	18-19-20-21	63	47
10.	Jeremy Hemsley	16-17-18-19	69	4
	D.J. Gay	08-09-10-11	64	4
12.	Billy White	08-09-10-11	56	43
13.	Trey Pulliam	20-21-22	49	41
	Chase Tapley	10-11-12-13	59	41
15.	JJ O'Brien	13-14-15	51	39
	Richie Williams	06-07-08-09	60	39
17.	Nathan Mensah	19-20-21-22	52	38
	Aguek Arop	19-20-21-22	52	38
19.	Kyle Spain	06-07-08-09	51	30
	Leonard Allen	82-83-84-85	64	36

SAN DIEGO STATE SCHEDULE/RESULTS

Record: 19-7 (Home: 13-1, Away: 4-5, Neutral: 2-1) / 2 games lost due to COVID-19 Mountain West: 11-4 (Home: 7-1, Away: 4-3) / 1 games lost due to COVID-19

SDSU							Sar	Diego State High		
NR	Opponent	SDS	J Result	W-L	Record	MW	Scorer	Rebounder	Assists	Attendance
rv/	UC RIVERSIDE	W	66-53	W1	1-0		Bradley - 23	Mensah - 10	Mensah - 2	11,729
rv/	at (rv/) Brigham Young	L	60-66	u	1-1		Mensah - 18	Mensah - 8	Pulliam - 4	16,470
	ARIZONA STATE	W	65-63	WI	2 -1		Butler - 14	Mensah - 9	Pulliam - 4	12,414 (c)
	TEXAS ARLINGTON	W	68-62	W2	3-1		Bradley - 15	Johnson - 7	Johnson, Bradley, Butler - 3	11,903
	#vs. Georgetown	W	73-56	W3	4-1		Bradley - 18	Bradley - 7	Pulliam - 8	1,402
	#vs. (24/25) Southern California	L	43-58	LI	4-2		Pulliam - 11	Mensah - 7	Bradley - 2	2,890
	LONG BEACH STATE	W	72-47	W1	5-2		Pulliam - 16	Mensah - 11	Pulliam - 5	11,917
	at (24/24) Michigan (D)	L	58-72	LI	5-3		Bradley - 22	Johnson - 7	Bradley, Pulliam - 2	12,523
	CAL STATE FULLERTON	W	66-56	WI	6-3		Bradley - 22	Mensah - 9	Bradley, Johnson, Pulliam - 3	11,823
	^vs. (/rv) Saint Mary's	W	63-53	W2	7-3		Pulliam - 15	Mensah - 13	Pulliam - 6	1,500
	UC SAN DIEGO	W	78-57	W3	8-3		Mensah - 19	Mensah - 9	Pulliam - 7	10,912
	SAN DIEGO CHRISTIAN		Car	nceled - due to (OVID-19-relate	ed concerns w	rithin the San Diego Christiar	men's basketball prog	ram	
	*at UNLV (D)	W	62-55		9-3	1-0		Johnson - 11	, Seiko - 3	5,082
	*(20/19) COLORADO STATE	W	79-49	W5	10-3	2-0	Bradley - 26	Arop - 8	Pulliam - 4	10,323
rv/	*at New Mexico		Postpone	ed - due to COVI	D-19-related a	oncerns withi	n the San Diego State men's			
rv/rv	*(/rv) BOISE STATE (:29.8)	L	37-42	u	10-4	2-1	Butler, Mensah - 10	Mensah - 9	Butler - 3	11,357
	*UNLV	W	80-55	WI	11-4	3-1	Bradley - 27	Johnson - 7	Bradley - 4	10,528
	*at Utah State	L	57-75	u	11-5	3-2	, Bradley - 19	Bradley - 6	Bradley - 5	7,312
	*NEW MEXICO	W	72-47	W1	12-5	4-2	Bradley, Johnson - 14	Johnson - 10	Pulliam - 6	10,951
	*at (rv/rv) Colorado State (:06.8)	L	57-58	LI	12-6	4-3	Bradley - 27	Arop - 8	Pulliam - 3	8,083 (c)
		W		WI	13-6	5-3	-		Bradley, Pulliam - 3	10,330
	*at San Jose State	W			14-6	6-3	•	, Tomaic - 8		2,541
	*AIR FORCE (D)	W			15-6	7-3	Mensah - 14	Mensah - 6	'	10,784
		W			16-6	8-3	Bradlev - 22		•	10,516
	*at Fresno State	W	61-44	W5	17-6	9-3			Pulliam - 8	7,261
rv/rv	*at (rv/rv) Boise State (:01.7)	L			17-7	9-4		Mensah - 11	Bradley - 5	9,193
rv/rv		W		WI	18-7	10-4	Baker-Mazara - 16	Mensah - 13	•	12,071
	*at (/rv) Wvomina	W	73-66		19-7	11-4	Bradlev - 30			5,438
.,										-,
	+Mountain West First Round									
	NR rv/ rv/	NR Opponent rv/ UC RIVERSIDE rv/ at (rv/) Brigham Young ARIZONA STATE TEXAS ARLINGTON #vs. Georgetown #vs. (24/25) Southern California LONG BEACH STATE at (24/24) Michigan (D) CAL STATE FULLERTON ^vs. (-/rv) Saint Mary's UC SAN DIEGO SAN DIEGO CHRISTIAN *at UNLV (D) *(20/19) COLORADO STATE rv/rv *at UNLV (D) *(20/19) COLORADO STATE rv/rv *at WMEXICO *at (rv/rv) Colorado State (:06.8) *NEVADA (D) *at San Jose State *AIR FORCE (D) *UTAH STATE *at fresno State rv/rv *ANJ JOSE STATE rv/rv *at (-/rv) Wyoming *Fresno State *at Nevada	NR Opponent SDSI rv/ UC RIVERSIDE W rv/ at (rv/) Brigham Young L ARIZONA STATE W TEXAS ARLINGTON W #vs. Georgetown W #vs. (24/25) Southern California L LONG BEACH STATE W at (24/24) Michigan (D) L CAL STATE FULLERTON W ^vs. (-/rv) Saint Mary's W UC SAN DIEGO W SAN DIEGO CHRISTIAN *at UNLV (D) *(20/19) COLORADO STATE W rv/rv *at New Mexico w *at Group Colorado State (:06.8) L *NEW MEXICO *at fresno State W *AIR FORCE (D) W *at Fresno State W rv/rv *at rov/rv) Boise State (:01.7) rv/rv *at (-rv) Wooming *at Nevada *Art Nevada	NR Opponent SDSU Result rv/ UC RIVERSIDE W 66-53 rv/ at (rv/-) Brigham Young L 60-66 ARIZONA STATE W 65-63 TEXAS ARLINGTON W 68-62 #vs. Georgetown W 73-56 #vs. (24/25) Southern California L 43-58 LONG BEACH STATE W 72-47 at (24/24) Michigan (D) L 58-72 CAL STATE FULLERTON W 66-56 ^vs. (-/rv) Saint Mary's W 63-53 UC SAN DIEGO W 78-57 SAN DIEGO CHRISTIAN Can *at UNLV (D) W 62-55 *(20/19) COLORADO STATE W 79-49 rv/-v *at New Mexico Postpone rv/rv *(-/rv) BOISE STATE (:29.8) L 37-42 *UNLV W 80-55 *at Unkly Mexico Y2-47 *at (rv/rv) BOISE STATE (:29.8) L 57-75 *UNLV *INEW MEXICO W	NR Oppenent SDSU Result W-L rv/ UC RIVERSIDE W 66-53 W1 rv/ at (rv/-) Brigham Young L 60-66 L1 ARIZONA STATE W 65-63 W1 TEXAS ARLINGTON W 68-62 W2 #vs. (24/25) Southern California L 43-58 L1 LONG BEACH STATE W 72-47 W1 at (24/24) Michigan (D) L 58-72 L1 CAL STATE FULLERTON W 66-56 W1 ^vs. (-/rv) Saint Mary's W 63-53 W2 UC SAN DIEGO W 78-57 W3 SAN DIEGO CHRISTIAN Canceled - due to C *due to C *d'(20/19) OLORADO STATE W 79-49 W5 rv/ *at New Mexico Postponed - due to COVI rv/rv *(-/rv) BOISE STATE (:29.8) L 37-42 L1 *UNLV W 80-55 W1 *at New Mexico Y2-47 W1	NR Opponent SDSU Result W-L Record rv/- UC RIVERSIDE W 66-53 W1 1-0 rv/- at (rv/-) Brigham Young L 60-66 L1 1-1 ARIZONA STATE W 65-63 W1 2-1 TEXAS ARLINGTON W 68-62 W2 3-1 #vs. Georgetown W 73-56 W3 4-1 #vs. Georgetown W 73-56 W3 4-1 #vs. (24/25) Southern California L 43-58 L1 4-2 LONG BEACH STATE W 72-47 W1 5-2 at (24/24) Michigan (D) L 58-72 L1 5-3 CAL STATE FULLERTON W 66-56 W1 6-3 -vs. (-/rv) Saint Mary's W 79-57 W3 8-3 SAN DIEGO CHRISTIAN Canceled - due to COVID-19-related so *(20/19) COLORADO STATE W 79-49 W5 10-3 rv/- *at New Mexico Postponed - due to COVI	NR Opponent SDSU Result W-L Record MW rv/ UC RIVERSIDE W 66-53 W1 1-0	NR Opponent SDSU Result W-L Record MW Scorer rv/- UC RIVERSIDE W 66-53 W1 1-0 Bradley - 23 rv/- at (rv/-) Brigham Young L 60-66 11 1-1 Mersah - 18 RV/- ARIZONA STATE W 65-63 W1 2-1 Burdley - 15 #xs. Georgetown W 73-56 W3 4-1 Bradley - 15 #xs. (24/25) Southern California L 43-58 L1 4-2 Pulliam - 11 LONG BEACH STATE W 72-47 W1 5-2 Pulliam - 16 ot (2/2/24) Michigan (D) L 58-72 L1 5-3 Bradley - 22 CAL STATE FULLERTON W 66-56 W1 6-3 Bradley - 22 CAL STATE FULLERTON W 62-55 W4 8-3 Mersah - 19 SAM DIEGO CHRISTIAN Canceled - due to COVID-19-related concerns within the San Diego Christian rd New Sacio Poellow - 17 rt (20/19) (OLORADO STATE W<	NR Opponent SDSU Result W-L Record MW Scorer Rebounder rv/- UC RYRESIDE W 66-53 W1 1-0 Bradley - 23 Mensch - 10 ARIZONA STATE W 65-63 W1 2-1 Burdley - 15 Johnson - 7 #ARIZONA STATE W 65-63 W1 2-1 Burdley - 15 Johnson - 7 #ARIZONA STATE W 65-64 U1 4-2 Pulliam - 11 Mensch - 7 #Ars. Georgatown W 73-56 W3 4-1 Bradley - 15 Johnson - 7 #Ars. Georgatown W 73-56 W3 4-1 Bradley - 16 Mensch - 7 LONG BEACH STATE W 72-47 W1 5-2 Pulliam - 16 Mensch - 11 to (2/2/24) Subfering Calify To W 63-53 W2 7-3 Pulliam - 15 Mensch - 9 vir_L (ryl Statif FULLERTOW W 63-55 W1 6-3 Bradley - 17 Johnson - 11 vir CAlStAD DIEGO W	NR Opposent SDSU Result W-L Record MW Scorer Rebender Assists rv/- UC RVPASIDE W 64-53 W1 1-0 Brodley - 23 Marsch - 10 Marsch - 2 rv/- at (x/-) highum Yong L 60-66 L1 1-1 Brodley - 13 Marsch - 8 Pullan - 4 ABZOMA STATE W 65-63 W1 2-1 Brodley - 13 Brodley - 7 Johnson - 7 Johnson Brodley, Butler - 3 rv/s. Cargopteom W 73-56 W3 4-1 Brodley - 13 Brodley - 7 Brodley - 13 Marsch - 10 Marsch - 10 Pullam - 5 Brodley - 72 Marsch - 10 Brodley - 72 Marsch - 10 Marsch - 10 Pullam - 10 Narsch - 10 Brodley - 13 Pullam - 10 Marsch - 10 Marsch - 10 Marsch - 10

Caps denotes home game. # - Paycom Wooden Legacy (Anaheim, Calif.). ^ - Footprint Center (Phoenix, Ariz.). * - Mountain West Game. + - Mountain West Men's Basketball Championship (Thomas & Mack Center; Las Vegas, Nevada). SDSU NR - San Diego State national ranking (Associated Press and USA Today coaches polls at game time). Time to the right of opponent name indicates time remaining on a game-winning shot. D - Indicates game played during the afternoon.

Record/Attendance Summary

-		(3	Ŵ-L		T	otal	A	verage)	Hig	h														
Home		14	4	13-1		157,	558		11,254	ļ	12,4	14 vs.	Arizono	ı State (Nov. 18	3)										
Mountain West		1	8	7-1		86,	860		10,858	}	12,0	71 vs. 9	San Jos	e State	(Feb. 2	5)										
Away			9	4-5		73,	903		8,21		16,4	70 at B	righam	n Young	(Nov. 1	2)										
Mountain West			7	4-3		44,	910		6,416	ò	9,19	3 at Bo	ise Stat	te (Feb.	22)											
Neutral			3	2-1		5,	792		1,93		2,89	0 vs. So	outhern	ı Califrr	ia (Nov	. 26)										
Total		2	6	19-7		237,	253		9,12	5	16,4	70 at B	righam	n Young	(Nov. 1	2)										
Mountain West		1	5	11-4		131,	770		8.78	5	12,0	71 vs. 9	San Jos	e State	(Feb. 2	5)										
Win/Loss Ma	gin		,	,	-	•	•	10		10	10		16	1/		10	10	00	01	00	00	05	20	•		10
1 2	3	4	5	6	/	8	9	10	- 11	12	13	14	15	16	17	18	19	20	21	22	23	25	30	=<3	=<5	=<10
Win 2				1	2			3		1	1				2		1	1			1	3	1	2	2	8
Loss 2			1	1								1	1			1								2	3	4

SEASON STATISTICS

Record: 19-7 (Home: 13-1, Away: 4-5, Neutral: 2-1) / 2 games lost due to COVID-19

							TOTAL			3-PTS						REBO	UNDS									
No.	Player	GP	GS	Min	Avg	FG	FGA	Pct	3FG	FGA	Pct	FT	FTA	Pct	Off	Def	Tot	Avg	PF	FO	A	TO	Blk	Stl	Pts	Avg
03	BRADLEY, Matt	26	26	815	31.3	156	347	.450	50	117	.427	85	109	.780	19	112	131	5.0	55	0	72	63	5	30	447	17.2
04	PULLIAM, Trey	25	25	752	30.1	75	194	.387	17	48	.354	40	54	.741	5	60	65	2.6	64	0	84	51	3	26	207	8.3
00	JOHNSON, Keshad	26	26	611	23.5	76	136	.559	5	27	.185	41	62	.661	34	91	125	4.8	37	0	27	30	14	18	198	7.6
31	MENSAH, Nathan	26	26	657	25.3	79	162	.488	1	4	.250	37	68	.544	59	128	187	7.2	66	1	16	36	55	25	196	7.5
20	BAKER-MAZARA, Chad	25	0	315	12.6	53	125	.424	20	51	.392	32	36	.889	6	41	47	1.9	34	0	16	17	13	19	158	6.3
05	BUTLER, Lamont	21	19	541	25.8	56	148	.378	17	52	.327	25	33	.758	9	36	45	2.1	52	1	46	41	4	40	154	7.3
02	SEIKO, Adam	23	7	533	23.2	39	94	.415	30	72	.417	8	12	.667	4	38	42	1.8	21	0	20	18	0	12	116	5.0
23	TOMAIC, Joshua	25	0	311	12.4	28	56	.500	8	22	.364	14	20	.700	19	29	48	1.9	34	0	11	22	12	6	78	3.1
33	AROP, Aguek	20	0	280	14.0	25	56	.446	2	7	.286	10	22	.455	32	37	69	3.5	29	0	11	15	6	20	62	3.1
10	DINWIDDIE JR., Keith	16	1	179	11.2	16	56	.286	10	37	.270	3	4	.750	0	15	15	0.9	15	0	7	7	0	4	45	2.8
22	DIABATE, Tahirou	20	0	158	7.9	17	44	.386	0	2	.000	9	16	.563	13	31	44	2.2	33	0	1	6	10	2	43	2.2
21	BARNETT, Jared	8	0	18	2.3	2	4	.500	0	0	.000	0	0	.000	1	1	2	0.3	0	0	1	1	0	1	4	0.5
14	ALGER, Cade	7	0	15	2.1	2	8	.250	0	3	.000	0	0	.000	0	2	2	0.3	1	0	0	1	1	2	4	0.6
24	BROUGHTON, Tyler	5	0	8	1.6	0	0	.000	0	0	.000	0	0	.000	3	1	4	0.8	0	0	1	1	0	1	0	0.0
42	BROUGHTON, Triston	4	0	7	1.8	0	4	.000	0	1	.000	0	0	.000	0	1	1	0.3	2	0	1	0	0	0	0	0.0
	TEAM														46	38	84	3.2	0			10			0	
SAN	DIEGO STATE	26				624	1434	.435	160	443	.361	304	436	.697	250	661	911	35.0	443	2	314	319	123	206	1712	65.8
OPP	ONENTS	26				528	1387	.381	158	528	.299	275	404	.681	244	606	850	32.7	430	8	269	373	85	144	1489	57.3

SCORE BY PERIODS:	<u>l st</u>	2nd	Total
SAN DIEGO STATE	842	870	- 1,712
OPPONENTS	722	767	- 1,489

Mountain West: 11-4 (Home: 7-1, Away: 4-3) / 1 games lost due to COVID-19

						TOTAL			3-PTS						REBO	UNDS	;								
No.	Player	GP GS	Min	Avg	FG	FGA	Pct	3FG	FGA	Pct	FT	FTA	Pct	Off	Def	Tot	Avg	PF	FO	Α	TO	Blk	Stl	Pts	Avg
03	BRADLEY, Matt	15 15	479	31.9	99	212	.467	39	77	.506	48	62	.774	11	70	81	5.4	29	0	45	34	3	19	285	19.0
00	JOHNSON, Keshad	15 15	373	24.9	48	85	.565	4	17	.235	28	38	.737	22	57	79	5.3	18	0	13	17	7	11	128	8.5
20	BAKER-MAZARA, Chad	14 0	205	14.6	40	83	.482	16	36	.444	20	23	.870	5	25	30	2.1	24	0	10	13	8	15	116	8.3
31	MENSAH, Nathan	15 15	372	24.8	43	92	.467	0	1	.000	19	32	.594	32	64	96	6.4	41	1	8	15	29	16	105	7.0
04	PULLIAM, Trey	14 14	387	27.6	32	89	.360	7	22	.318	19	23	.826	3	28	31	2.2	32	0	41	28	1	10	90	6.4
05	BUTLER, Lamont	14 14	373	26.6	34	100	.340	9	35	.257	9	11	.818	9	21	30	2.1	34	0	32	25	3	26	86	6.1
02	SEIKO, Adam	14 1	297	21.2	20	50	.400	15	38	.395	6	9	.667	1	22	23	1.6	14	0	13	15	0	5	61	4.4
23	TOMAIC, Joshua	14 0	146	10.4	19	32	.594	4	8	.500	8	9	.889	10	18	28	2.0	22	0	6	14	5	4	50	3.6
33	AROP, Aguek	12 0	186	15.5	14	32	.438	0	3	.000	8	16	.500	19	26	45	3.8	18	0	9	8	6	11	36	3.0
22	DIABATE, Tahirou	13 0	106	8.2	11	28	.393	0	1	.000	6	10	.600	8	22	30	2.3	26	0	1	4	7	2	28	2.2
10	DINWIDDIE Jr., Keith	5 1	44	8.8	2	14	.143	2	10	.200	1	2	.500	0	5	5	1.0	3	0	3	0	0	0	7	1.4
21	BARNETT, Jared	5 0	12	2.4	2	2	1.000	0	0	.000	0	0	.000	1	1	2	0.4	0	0	1	1	0	1	4	0.8
14	ALGER, Cade	4 0	10	2.5	2	5	.400	0	1	.000	0	0	.000	0	2	2	0.5	0	0	0	0	1	0	4	1.0
24	BROUGHTON, Tyler	3 0	5	1.7	0	0	.000	0	0	.000	0	0	.000	1	1	2	0.7	0	0	1	0	0	1	0	0.0
42	BROUGHTON, Triston	3 0	5	1.7	0	3	.000	0	1	.000	0	0	.000	0	1	1	0.3	1	0	1	0	0	0	0	0.0
	TEAM													21	18	39	2.6	0			7			0	
SAN	DIEGO STATE	15			366	827	.443	96	250	.384	172	235	.732	143	381	524	34.9	262	1	184	181	70	121	1000	66.7
OPP	ONENTS	15			289	769	.376	97	317	.306	171	239	.715	127	340	467	31.1	232	3	158	220	50	83	846	56.4

SCORE BY PERIODS:	1 st	2nd	Total
SAN DIEGO STATE	486	514	- 1,000
OPPONENTS	414	432	- 846

HOME/AWAY STATISTICS

Home: 13-1

							TOTAL			3-PTS						REBO	UNDS									
No.	Player	GP	GS	Min	Avg	FG	FGA	Pct	3FG	FGA	Pct	FT	FTA	Pct	Off	Def	Tot	Avg	PF	FO	Α	TO	Blk	Stl	Pts	Avg
03	BRADLEY, Matt	14	14	435	31.1	86	177	.486	30	62	.484	45	57	.789	10	59	69	4.9	28	0	41	35	2	16	247	17.6
00	JOHNSON, Keshad	14	14	320	22.9	45	74	.608	1	9	.111	28	37	.757	20	47	67	4.8	24	0	24	16	10	10	119	8.5
04	PULLIAM, Trey	14	14	401	28.6	42	99	.424	10	23	.435	24	32	.750	1	36	37	2.6	34	0	45	29	2	14	118	8.4
31	MENSAH, Nathan	14	14	361	25.8	46	87	.529	1	2	.500	16	30	.533	29	72	101	7.2	30	0	13	23	27	14	109	7.8
05	BUTLER, Lamont	12	11	307	25.6	32	84	.381	9	31	.290	22	28	.786	4	22	26	2.2	28	0	32	27	3	26	95	7.9
20	BAKER-MAZARA, Chad	13	0	176	13.5	28	71	.394	9	29	.310	20	22	.909	4	23	27	2.1	16	0	12	9	8	14	85	6.5
02	SEIKO, Adam	12	3	275	22.9	21	54	.389	16	40	.400	5	7	.714	3	16	19	1.6	9	0	12	9	0	7	63	5.3
23	TOMAIC, Joshua	13	0	186	14.3	17	33	.515	5	13	.385	12	17	.706	13	16	29	2.2	14	0	7	11	9	4	51	3.9
10	DINWIDDIE JR., Keith	10	0	91	9.1	10	27	.370	6	19	.316	2	2	1.000	0	9	9	0.9	7	0	3	4	0	2	28	2.8
33	AROP, Aguek	9	0	116	12.9	9	19	.474	1	5	.200	8	14	.571	14	10	24	2.7	12	0	9	7	3	6	27	3.0
22	DIABATE, Tahirou	11	0	88	8.0	9	21	.429	0	1	.000	8	12	.667	6	19	25	2.3	20	0	0	2	9	1	26	2.4
21	BARNETT, Jared	6	0	15	2.5	2	3	.667	0	0	.000	0	0	.000	1	1	2	0.3	0	0	1	0	0	1	4	0.7
14	ALGER, Cade	6	0	14	2.3	2	8	.250	0	3	.000	0	0	.000	0	2	2	0.3	1	0	0	1	1	1	4	0.7
24	BROUGHTON, Tyler	5	0	8	1.6	0	0	.000	0	0	.000	0	0	.000	3	1	4	0.8	0	0	1	1	0	1	0	0.0
42	BROUGHTON, Triston	4	0	7	1.8	0	4	.000	0	1	.000	0	0	.000	0	1	1	0.3	2	0	1	0	0	0	0	0.0
	TEAM														21	20	41	2.9	0			2			0	
SAN	DIEGO STATE	14				349	761	.459	88	238	.370	190	258	.736	129	354	483	34.5	225	0	201	176	74	117	976	69.7
OPP	ONENTS	14				274	736	.372	76	276	.275	142	196	.724	119	298	417	29.8	243	5	141	220	40	81	766	54.7
													-			-				-						

SCORE BY PERIODS:	<u>l st</u>	2nd	Total
SAN DIEGO STATE	491	485	- 976
OPPONENTS	379	387	- 766

Away/Neutral: 6-6 (Away: 4-5, Neutral: 2-1)

						TOTAL			3-PTS						REBO	UNDS									
No.	Player	GP G	S Min	Avg	FG	FGA	Pct	3FG	FGA	Pct	FT	FTA	Pct	Off	Def	Tot	Avg	PF	FO	Α	TO	Blk	Stl	Pts	Avg
03	BRADLEY, Matt	12 1	2 380	31.7	70	170	.412	20	55	.364	40	52	.769	9	53	62	5.2	27	0	31	28	3	14	200	16.7
04	PULLIAM, Trey	11 1	1 351	31.9	33	95	.347	7	25	.280	16	22	.727	4	24	28	2.5	30	0	39	22	1	12	89	8.1
31	MENSAH, Nathan	12 1	2 296	24.7	33	75	.440	0	2	.000	21	38	.553	30	56	86	7.2	36	1	3	13	28	11	87	7.3
00	JOHNSON, Keshad	12 1	2 291	24.3	31	62	.500	4	18	.222	13	25	.520	14	44	58	4.8	13	0	3	14	4	8	79	6.6
<u>20</u>	BAKER-MAZARA, Chad	12	0 139	11.6	25	54	.463	11	22	.500	12	14	.857	2	18	20	1.7	18	0	4	8	5	5	73	6.1
05	BUTLER, Lamont	9	8 234	26.0	24	64	.375	8	21	.381	3	5	.600	5	14	19	2.1	24	1	14	14	1	14	59	6.6
02	SEIKO, Adam	11	4 258	23.5	18	40	.450	14	32	.438	3	5	.600	1	22	23	2.1	12	0	8	9	0	5	53	4.8
<u>33</u>	AROP, Aguek	11	0 164	14.9	16	37	.432	1	2	.500	2	8	.250	18	27	45	4.1	17	0	2	8	3	14	35	3.2
<u>23</u>	TOMAIC, Joshua	12	0 125	10.4	11	23	.478	3	9	.333	2	3	.667	6	13	19	1.6	20	0	4	11	3	2	27	2.3
10	DINWIDDIE Jr., Keith	6	1 88	14.7	6	29	.207	4	18	.222	1	2	.500	0	6	6	1.0	8	0	4	3	0	2	17	2.8
<u>24</u>	DIABATE, Tahirou	9	0 70	7.8	8	23	.348	0	1	.000	1	4	.250	7	12	19	2.1	13	0	1	4	1	1	17	1.9
<u>21</u>	BARNETT, Jared	2	0 3	1.5	0	1	.000	0	0	.000	0	0	.000	0	0	0	0.0	0	0	0	1	0	0	0	0.0
14	ALGER, Cade	1	0 1	1.0	0	0	.000	0	0	.000	0	0	.000	0	0	0	0.0	0	0	0	0	0	1	0	0.0
	TEAM													25	18	43	3.6	0			8			0	
<u>SAN</u>	DIEGO STATE	12			275	673	.409	72	205	.351	114	178	.640	121	307	428	35.7	218	2	113	143	49	89	736	61.3
<u>OPP</u>	ONENTS	12			254	651	.390	82	252	.325	133	208	.639	125	308	433	36.1	187	3	128	153	45	63	723	60.2

SCORE BY PERIODS:	<u>1 st</u>	<u>2nd</u>	<u>Total</u>
SAN DIEGO STATE	351	385	- 736
OPPONENTS	343	380	- 723

WIN/LOSS STATISTICS

Wins: 19

							TOTAL			3-PTS						REBO	UNDS									
No.	Player	GP (GS	Min	Avg	FG	FGA	Pct	3FG	FGA	Pct	FT	FTA	Pct	Off	Def	Tot	Avg	PF	FO	Α	TO	Blk	Stl	Pts	Avg
03	BRADLEY, Matt	19	19	605	31.8	120	257	.467	41	88	.466	68	86	.791	13	85	98	5.2	36	0	53	46	3	24	349	18.4
00	JOHNSON, Keshad	19	19	467	24.6	66	103	.641	4	17	.235	34	48	.708	23	70	93	4.9	31	0	25	20	13	15	170	8.9
04	PULLIAM, Trey	18	18	541	30.1	59	140	.421	15	34	.441	32	42	.762	4	42	46	2.6	46	0	72	36	3	19	165	9.2
31	MENSAH, Nathan	19	19	478	25.2	52	115	.452	1	3	.333	30	50	.600	44	92	136	7.2	44	0	14	30	43	20	135	7.1
20	BAKER-MAZARA, Chad	19	0	250	13.2	43	97	.443	15	37	.405	26	28	.929	5	37	42	2.2	25	0	14	15	12	16	127	6.7
05	BUTLER, Lamont	15	14	372	24.8	39	97	.402	11	35	.314	25	32	.781	6	27	33	2.2	36	0	36	29	2	33	114	7.6
02	SEIKO, Adam	17	5	383	22.5	32	70	.457	25	52	.481	7	10	.700	3	28	31	1.8	15	0	16	11	0	8	96	5.6
23	TOMAIC, Joshua	18	0	241	13.4	24	42	.571	7	17	.412	14	19	.737	15	24	39	2.2	27	0	9	15	11	5	69	3.8
<u>33</u>	AROP, Aguek	13	0	169	13.0	16	37	.432	1	5	.200	9	18	.500	21	21	42	3.2	13	0	8	12	5	11	42	3.2
10	DINWIDDIE JR., Keith	12	1	130	10.8	12	38	.316	7	23	.304	3	4	.750	0	11	11	0.9	11	0	5	5	0	2	34	2.8
22	DIABATE, Tahirou	14	0	116	8.3	13	34	.382	0	2	.000	8	14	.571	10	22	32	2.3	25	0	0	3	9	1	34	2.4
21	BARNETT, Jared	8	0	18	2.3	2	4	.500	0	0	.000	0	0	.000	1	1	2	0.3	0	0	1	1	0	1	4	0.5
14	ALGER, Cade	7	0	15	2.1	2	8	.250	0	3	.000	0	0	.000	0	2	2	0.3	1	0	0	1	1	2	4	0.6
24	BROUGHTON, Tyler	5	0	8	1.6	0	0	.000	0	0	.000	0	0	.000	3	1	4	0.8	0	0	1	1	0	1	0	0.0
42	BROUGHTON, Triston	4	0	7	1.8	0	4	.000	0	1	.000	0	0	.000	0	1	1	0.3	2	0	1	0	0	0	0	0.0
	TEAM														36	31	67	3.5	0			5			0	
SAN	DIEGO STATE	19				480	1046	.459	127	317	.401	256	351	.729	184	495	679	35.7	312	0	255	230	102	158	1343	70.7
OPP	ONENTS	19				376	1014	.371	112	401	.279	196	283	.693	174	412	586	30.8	329	8	191	284	57	104	1060	<u>55.8</u>

SCORE BY PERIODS:	<u>l st</u>	2nd	Total
SAN DIEGO STATE	671	672	- 1,343
OPPONENTS	525	535	- 1,060

Loses: 7

							TOTAL			3-PTS						REBO	UNDS									
No.	Player	GP	GS	Min	Avg	FG	FGA	Pct	3FG	FGA	Pct	FT	FTA	Pct	Off	Def	Tot	Avg	PF	FO	Α	TO	Blk	Sti	Pts	Avg
<u>03</u>	BRADLEY, Matt	7	7	210	30.0	36	90	.400	9	29	.310	17	23	.739	6	27	33	4.7	19	0	19	17	2	6	98	14.0
<u>31</u>	MENSAH, Nathan	7	7	179	25.6	27	47	.574	0	1	.000	7	18	.389	15	36	51	7.3	22	1	2	6	12	5	61	8.7
04	PULLIAM, Trey	7	7	211	30.1	16	54	.296	2	14	.143	8	12	.667	1	18	19	2.7	18	0	12	15	0	7	42	6.0
05	BUTLER, Lamont	6	5	169	28.2	17	51	.333	6	17	.353	0	1	.000	3	9	12	2.0	16	1	10	12	2	7	40	6.7
<u>20</u>	BAKER-MAZARA, Chad	6	0	65	10.8	10	28	.357	5	14	.357	6	8	.750	1	4	5	0.8	9	0	2	2	1	3	31	5.2
00	JOHNSON, Keshad	7	7	144	20.6	10	33	.303	1	10	.100	7	14	.500	11	21	32	4.6	6	0	2	10	1	3	28	4.0
<u>02</u>	SEIKO, Adam	6	2	150	25.0	7	24	.292	5	20	.250	1	2	.500	1	10	11	1.8	6	0	4	7	0	4	20	3.3
<u>33</u>	AROP, Aguek	7	0	111	15.9	9	19	.474	1	2	.500	1	4	.250	11	16	27	3.9	16	0	3	3	1	9	20	2.9
10	DINWIDDIE Jr., Keith	4	0	49	12.3	4	18	.222	3	14	.214	0	0	.000	0	4	4	1.0	4	0	2	2	0	2	11	2.8
<u>23</u>	TOMAIC, Joshua	7	0	70	10.0	4	14	.286	1	5	.200	0	1	.000	4	5	9	1.3	7	0	2	7	1	1	9	1.3
<u>24</u>	DIABATE, Tahirou	6	0	42	7.0	4	10	.400	0	0	.000	1	2	.500	3	9	12	2.0	8	0	1	3	1	1	9	1.5
	TEAM														10	7	17	2.4	0			5			0	
<u>SAN</u>	DIEGO STATE	7				144	388	.371	33	126	.262	48	85	.565	66	166	232	33.1	131	2	59	89	21	48	369	<u>52.7</u>
<u>OPP</u>	ONENTS	7				152	373	.408	46	127	.362	79	121	.653	70	194	264	37.7	101	0	78	89	28	40	429	61.3

SCORE BY PERIODS:	<u>1 st</u>	<u>2nd</u>	<u>Total</u>
SAN DIEGO STATE	171	198	- 369
OPPONENTS	197	232	- 429

PAYCOM WOODEN LEGACY

Record: 1-1

							TOTAL			3-PTS						REBO	UNDS									
No.	Player	GP	GS	Min	Avg	FG	FGA	Pct	3FG	FGA	Pct	FT	FTA	Pct	Off	Def	Tot	Avg	PF	FO	A	TO	Blk	Stl	Pts	Avg
05	BUTLER, Lamont	2	2	55	27.5	10	20	.500	4	6	.667	1	2	.500	0	5	5	2.5	5	0	4	1	0	4	25	12.5
03	BRADLEY, Matt	2	2	56	28.0	8	23	.348	1	9	.111	4	6	.667	0	11	11	5.5	6	0	5	5	1	0	21	10.5
04	PULLIAM, Trey	2	2	69	34.5	7	19	.368	2	5	.400	2	6	.333	0	4	4	2.0	6	0	9	4	1	4	18	9.0
33	AROP, Aguek	2	0	35	17.5	6	10	.600	1	1	1.000	0	3	.000	5	4	9	4.5	4	0	0	1	0	3	13	6.5
31	MENSAH, Nathan	2	2	50	25.0	5	11	.455	0	0	.000	2	5	.400	3	10	13	6.5	4	0	0	2	7	2	12	6.0
00	JOHNSON, Keshad	2	2	42	21.0	4	7	.571	0	1	.000	3	6	.500	1	6	7	3.5	3	0	1	1	0	0	11	5.5
02	SEIKO, Adam	1	0	10	10.0	2	2	1.000	1	1	1.000	0	0	.000	0	2	2	2.0	1	0	0	0	0	1	5	5.0
22	DIABATE, Tahirou	2	0	13	6.5	4	7	.571	0	0	.000	0	0	.000	2	2	4	2.0	3	0	0	2	0	0	8	4.0
10	DINWIDDIE, Keith	2	0	38	19.0	1	8	.125	1	5	.200	0	0	.000	0	0	0	0.0	4	0	1	2	0	0	3	1.5
23	TOMAIC, Joshua	2	0	18	9.0	0	6	.000	0	4	.000	0	0	.000	0	1	1	0.5	1	0	1	0	1	0	0	0.0
21	BARNETT, Jared	1	0	1	1.0	0	1	.000	0	0	.000	0	0	.000	0	0	0	0.0	0	0	0	0	0	0	0	0.0
14	ALGER, Cade	1	0	1	1.0	0	0	.000	0	0	.000	0	0	.000	0	0	0	0.0	0	0	0	0	0	1	0	0.0
20	BAKER-MAZARA, Chad	2	0	12	6.0	0	2	.000	0	1	.000	0	0	.000	0	1	1	0.5	1	0	0	0	0	0	0	0.0
	TEAM														10	5	15	7.5	0			0			0	
SAN	DIEGO STATE	2				47	116	.405	10	33	.303	12	28	.429	21	51	72	36.0	38	0	21	18	10	15	116	58.0
OPP	ONENTS	2				44	114	.386	8	34	.235	18	36	.500	27	60	87	43.5	37	2	16	23	13	9	114	57.0

SCORE BY PERIODS:	1 st	2nd	Total
SAN DIEGO STATE	55	61	- 116
OPPONENTS	54	60	- 114

JERRY COLANGELO CLASSIC

Record: 1-0 (Neutral: 1-0)

						TOTAL			3-PTS						REBO	UNDS									
No.	Player	GP GS	Min	Avg	FG	FGA	Pct	3FG	FGA	Pct	FT	FTA	Pct	Off	Def	Tot	Avg	PF	FO	A	TO	Blk	Stl	Pts	Avg
04	PULLIAM, Trey	1 1	36	36.0	6	11	.545	1	1	1.000	2	2	1.000	0	1	1	1.0	3	0	6	4	0	1	15	15.0
03	BRADLEY, Matt	1 1	36	36.0	5	14	.357	0	3	.000	4	4	1.000	1	1	2	2.0	1	0	2	3	0	2	14	14.0
02	SEIKO, Adam	1 1	32	32.0	4	4	1.000	4	4	1.000	0	1	.000	0	2	2	2.0	2	0	1	1	0	0	12	12.0
00	JOHNSON, Keshad	1 1	30	30.0	2	3	.667	0	0	.000	2	3	.667	0	2	2	2.0	0	0	0	1	0	2	6	6.0
31	MENSAH, Nathan	1 1	29	29.0	2	10	.200	0	0	.000	1	2	.500	5	8	13	13.0	3	0	0	2	3	2	5	5.0
23	TOMAIC, Joshua	10	8	8.0	1	1	1.000	1	1	1.000	0	0	.000	0	0	0	0.0	3	0	0	1	0	1	3	3.0
33	AROP, Aguek	10	12	12.0	1	5	.200	0	0	.000	1	2	.500	3	2	5	5.0	1	0	1	2	0	2	3	3.0
20	BAKER-MAZARA, Chad	10	8	8.0	1	2	.500	1	1	1.000	0	0	.000	0	1	1	1.0	2	0	0	0	0	0	3	3.0
10	DINWIDDIE Jr., Keith	10	9	9.0	1	4	.250	0	0	.000	0	0	.000	0	2	2	2.0	1	0	0	0	0	0	2	2.0
	TEAM													2	5	7	7.0	0			0			0	
SAN	DIEGO STATE	1			23	54	.426	7	10	.700	10	14	.714	11	24	35	35.0	16	0	10	14	3	10	63	63.0
OPP	ONENTS	1			19	52	.365	5	20	.250	10	14	.714	10	23	33	33.0	17	0	6	14	3	7	53	53.0

SCORE BY PERIODS:	1 st	2nd	Total
SAN DIEGO STATE	26	37	- 63
OPPONENTS	25	28	- 53

TEAM GAME-BY-GAME

Opponent	Site/Date	FG-FGA	Pct	3P-3PA	Pct	FT-FTA	Pct	Off-Def	Tot	PF	AT	TO	ST	BS	1st-2nd	Pts
at SDSU	H	23-49	.469	2-11	.182	18-29	.621	7-27	34	14	7	12	8	4	40-26	66
UC Riverside	11/25	20-51	.392	6-22	.273	7-9	.778	3-23	26	21	12	15	0	6	30-23	53
(rv/) SDSU	A	26-61	.393	3-22	.136	9-19	.474	13-25	38	23	9	11	6	1	30-30	60
at (rv/) Brigham Young	11/12	22-57	.386	4-18	.222	18-23	.783	13-29	42	18	12	11	1	4	32-34	66
at SDSU	H	20-51	.392	6-21	.286	19-28	.679	10-27	37	17	11	11	8	3	28-37	65
Arizona State	11/18	22-59	.373	6-28	.214	13-18	.722	9-22	31	20	13	11	8	4	30-33	63
at SDSU	H	16-46	.348	6-15	.400	30-34	.882	11-23	34	18	13	17	4	5	31-37	68
UT Arlington	11/20	25-65	.385	5-14	.357	7-13	.538	17-17	34	26	10	13	6	5	28-34	62
SDSU	N	29-60	.483	7-16	.438	8-17	.471	11-28	39	17	14	12	10	7	40-33	73
vs. Georgetown	11/25	20-57	.351	4-20	.200	11-18	.667	12-26	38	21	6	15	5	6	32-24	56
SDSU	N	18-56	.321	3-17	.176	4-11	.364	10-23	33	21	7	6	5	3	15-28	43
vs. (24/25) Southern California	1 11/26	24-57	.421	4-14	.286	6-18	.333	15-34	49	16	10	8	4	7	22-36	58
at SDSU	H	26-60	.443	7-21	.333	13-16	.831	8-30	38	22	15	14	13	8	35-37	72
Long Beach State	11/30	18-55	.327	0-11	.000	11-22	.500	11-25	36	15	6	19	4	2	21-26	47
SDSU	A	22-56	.393	6-23	.261	8-12	.667	9-24	33	13	6	16	6	4	34-24	58
at (24/24) Michigan	12/4	28-60	.467	11-20	.550	5-11	.455	10-26	36	14	13	13	9	3	36-36	72
at SDSU	H	24-53	.453	8-18	.444	10-14	.714	9-24	33	12	15	16	11	5	32-34	66
Cal State Fullerton	12/8	21-54	.389	7-22	.318	7-10	.700	10-19	29	19	10	16	8	0	22-34	56
SDSU	N	23-54	.426	7-10	.700	10-14	.714	11-24	35	16	10	14	10	3	26-37	63
vs. (/rv) Saint Mary's	12/17	19-52	.365	2-50	.250	10-14	.714	10-23	33	17	6	14	3	3	25-28	53
at SDSU	H	33-61	.541	9-19	.474	3-7	.429	8-25	33	8	23	9	8	6	45-33	78
UC San Diego	12/22	20-51	.392	9-22	.409	8-9	.889	7-22	29	11	13	18	3	1	30-27	57
SDSU	A	22-65	.338	3-15	.200	15-24	.625	19-36	55	18	6	10	7	7	35-27	62
at UNLV	1/1	19-64	.297	7-28	.250	10-16	.625	14-28	42	21	12	12	4	7	32-23	55
at SDSU	H	28-58	.483	8-17	.471	15-20	.750	14-24	38	24	14	15	11	8	36-43	79
(20/19) Colorado State	1/8	12-43	.279	3-20	.150	22-26	.846	7-14	21	19	5	17	9	5	32-17	49
at (rv/rv) SDSU	H	16-57	.281	4-19	.211	1-5	.200	9-24	33	15	9	12	3	7	23-14	37
(/rv) Boise State	1/22	14-45	.311	5-16	.313	9-11	.818	6-33	39	10	5	16	4	5	22-20	42
at SDSU	H	31-59	.525	6-17	.353	12-15	.800	9-34	43	18	14	15	7	7	42-38	80
UNLV	1/24	19-60	.317	7-25	.280	10-18	.556	12-21	33	17	11	15	3	9	23-32	55
SDSU	A	23-47	.489	5-15	.333	6-10	.600	0-21	21	17	14	15	11	5	31-26	57
at Utah State	1/26	27-55	.491	10-24	.417	11-14	.786	9-26	35	14	20	15	9	1	32-43	75
at SDSU	H	26-58	.448	9-20	.450	11-14	.786	6-30	36	15	19	12	8	12	36-36	72
New Mexico	1/31	16-52	.308	7-22	.318	8-10	.800	6-27	33	16	8	19	3	7	22-25	47
SDSU	A	19-63	.302	6-19	.316	13-17	.765	18-25	43	18	8	17	9	2	18-39	57
at (rv/rv) Colorado State	1/14	20-49	.408	5-19	.263	13-18	.722	6-25	31	16	13	15	5	5	23-35	58
at SDSU	H	21-52	.404	6-21	.286	17-23	.739	9-19	28	16	11	9	5	6	28-37	65
Nevada	2/6	23-52	.442	10-19	.526	7-9	.778	10-25	35	22	14	16	4	4	28-37	65
SDSU	A	226-57	.456	5-15	.333	15-19	.789	7-27	34	17	9	9	5	8	28-44	72
at San Jose State	2/9	21-51	.412	9-26	.346	11-18	.611	8-25	33	13	10	17	1	2	22-40	62
at SDSU	H	25-40	.625	5-10	.500	21-27	.778	6-23	29	18	17	16	5	5	37-39	76
Air Force	2/12	24-49	.490	4-18	.222	12-15	.800	4-14	18	21	11	11	2	6	33-31	65

TEAM GAME-BY-GAME

Opponent	Site/Date	FG-FGA	Pct	3P-3PA	Pct	FT-FTA	Pct	Off-Def	Tot	PF	AT	TO	ST	BS	1st-2nd	Pts
at SDSU	H	30-58	.517	7-14	.500	8-11	.727	11-20	31	14	19	8	8	1	42-33	75
Utah State	2/15	21-52	.404	5-18	.278	9-12	.750	11-17	28	11	14	15	2	3	34-22	56
SDSU at Fresno State	A 2/19	23-48 14-41	.479 .341	9-20 6-20	.450 .300	6-7 10-17	.857 .588	6-20 9-20	26 29	16 12	14 7	11 14	- 7 2	4	30-31 20-24	61 44
(rv/rv) SDSU	A	22-48	.458	6-11	.545	7-11	.636	7-24	31	24	6	12	4	3	20-37	57
at (rv/rv) Boise State	2/22	17-50	.340	7-16	.438	17-26	.654	11-21	32	14	5	11	8	3	30-28	58
at (rv/rv) SDSU	H	30-59	.508	5-15	.333	12-15	.800	12-24	36	14	14	10	13	2	36-41	77
San Jose State	2/25	19-48	.396	2-19	.105	12-14	.857	6-19	25	16	9	19	5	3	25-27	52
(rv/rv) SDSU	A	24-58	.414	12-22	.545	13-17	.765	10-30	40	18	10	10	5	6	44-29	73
at (rv/) Wyoming	2/28	23-58	.397	10-27	.370	10-15	.667	8-25	33	12	14	8	3	5	37-29	66

INDIVIDUAL GAME-BY-GAME (POINTS/REBOUNDS/ASSISTS)

Opponent	0 Keshad Johnson	2 Adam Seiko	3 Matt Bradley	4 Trey Pulliam	5 Lamont Butler	10 Keith Dinwiddie	14 Cade Alger	20 Chad Baker-Mazara	21 Jared Barnett	22 Tahirou Diabate	23 Joshua Tomaić	24 Tyler Broughton	31 Nathan Mensah	33 Aguek Arop	42 Triston Broughton	
UC RIVERSIDE	4/2/0	0/4/1	23/2/1	15/4/1	5/1/1	0/0/0	CD	6/6/0	CD	1/2/0	4/1/1	CD	8/10/2	CD.	CD	
at (rv/) Brigham Young	3/6/0	5/3/1	8/3/2	12/3/4	4/1/0	3/0/1	CD	2/1/0	CD	1/3/0	0/3/0	DNT	18/8/0	4/3/1	DNT	
ARIZONA STATE	10/3/2	6/1/0	12/8/1	4/6/4	14/3/3	2/0/0	CD	4/2/0	CD	0/0/0	3/1/0	CD	10/9/1	0/2/0	CD	
UT ARLINGTON	8/7/3	2/1/0	15/6/3	11/1/2	9/4/3	3/2/0	CD	2/0/1	CD	CD	9/4/0	CD	9/4/1	CD	CD	
vs. Georgetown#	8/4/0	5/2/0	18/7/3	7/1/8	16/2/3	3/0/0	0/0/0	0/1/0	0/0/0	8/3/0	0/1/0	DNT	4/6/0	4/3/0	DNT	
vs. (24/25) Southern California#	3/3/1	INJ	3/4/2	11/3/1	9/3/1	0/0/1	CD	0/0/0	CD	0/1/0	0/0/1	DNT	8/7/0	9/6/0	DNT	
LONG BEACH STATE	8/3/1	INJ	12/7/2	16/1/5	11/1/3	12/2/1	0/0/0	7/2/1	0/0/0	3/4/0	0/1/0	0/1/0	0/11/2	3/1/0	0/0/0	
at (24/24) Michigan	5/7/0	3/2/1	22/4/2	7/5/2	INJ	8/2/0	CD	7/1/0	CD	INJ	2/2/1	DNT	4/5/0	0/4/0	DNT	
CAL STATE FULLERTON	2/2/3	11/3/1	22/2/3	15/7/3	INJ	0/1/0	CD	5/3/2	CD	INJ	5/4/1	CD	6/9/2	INJ	CD	
vs. (/rv) Saint Mary's^	6/2/0	12/2/1	14/2/2	15/1/6	INJ	2/2/0	CD	3/1/0	DNT	CD	3/0/0	DNT	5/13/0	3/5/1	DNT	
UC SAN DIEGO	13/7/4	11/1/2	13/5/6	4/2/7	INJ	5/1/1	0/0/0	6/0/2	0/0/0	2/1/0	2/3/1	0/1/0	19/9/0	3/0/0	CD	
SAN DIEGO CHRISTIAN			Cance	led - due to	COVID-19-	related conce	rns within	the San Diego	Christian	men's baske	tball progr	am				
at UNLV*	10/11/0	4/7/3	17/7/0	INJ	INJ	1/2/2	CD	11/5/0	0/0/0	0/4/0	0/0/0	CD	10/7/1	9/8/0	CD	
(20/19) COLORADO STATE*	10/3/1	INJ	26/7/0	2/2/4	11/6/3	6/0/1	0/1/0	14/2/2	0/1/0	0/2/0	INJ	INJ	0/3/0	10/8/3	INJ	
at New Mexico*			Postpo	oned - due t	to COVID-19)-related conc	erns withi	in the San Dieg	jo State m	en's basketb	all progran	n				
BOISE STATE*	0/5/0	3/2/1	7/6/2	4/0/1	10/2/3	0/2/0	CD	INJ	CD	2/1/0	0/1/0	CD	10/9/0	1/2/2	CD	
UNLV*	4/7/1	4/2/1	27/6/4	11/2/2	9/0/1	0/1/0	2/0/0	2/2/1	2/1/0	2/5/0	7/3/1	0/1/0	8/5/1	2/3/1	0/0/1	
at Utah State*	7/2/0	6/1/0	19/6/6	0/3/0	4/1/5	CD	CD	15/0/2	CD	2/2/1	0/0/0	DNT	4/4/0	0/0/0	DNT	
NEW MEXICO*	14/10/2	7/0/1	14/5/3	3/4/6	9/6/4	0/0/0	0/0/0	8/2/0	2/0/1	5/3/0	5/2/1	0/0/0	5/3/1	INJ	0/0/0	
at Colorado State*	5/6/1	1/2/1	27/4/0	4/4/3	8/5/1	CD	CD	0/2/0	CD	4/4/0	0/1/0	DNT	4/7/2	4/8/0	DNT	
NEVADA*	7/5/1	2/1/2	26/7/3	9/1/3	7/0/2	CD	CD	0/2/0	CD	2/1/0	8/5/0	DNT	4/2/0	INJ	DNT	
at San Jose State*	8/6/0	3/1/0	28/7/1	6/1/3	4/0/3	CD	CD	8/2/0	CD	DNT	8/8/2	DNT	7/6/0	INJ	DNT	
AIR FORCE*	11/4/3	3/0/0	13/5/5	9/4/4	4/0/3	CD	CD	9/0/0	CD	9/5/0	4/2/0	DNT	14/6/2	0/1/0	CD	
UTAH STATE*	14/4/0	11/2/2	22/3/5	2/2/3	2/1/4	CD	CD	6/2/2	CD	0/1/0	2/1/2	CD	8/8/0	8/5/1	CD	
at Fresno State*	13/5/1	3/0/0	2/7/4	9/1/8	3/2/0	CD	CD	20/3/1	CD	0/0/0	7/2/0	DNT	4/3/0	0/0/0	DNT	
at Boise State*	5/3/0	2/1/0	12/6/5	4/1/1	5/0/0	DND	CD	7/1/0	CD	0/1/0	7/2/0	DNT	13/11/0	2/4/0	DNT	
SAN JOSE STATE*	14/5/3	3/2/1	15/0/3	13/1/0	4/2/2	DND	2/1/0	16/4/1	0/0/0	INJ	2/1/0	0/1/1	8/13/1	0/2/2	0/1/1	
at Wyoming*	6/3/0	9/2/1	30/5/4	14/5/3	6/5/1	DNT	CD	0/3/1	CD	2/1/0	0/0/0	DNT	6/9/0	0/4/0	DNT	
FRESNO STATE*																
at Nevada*																

Red indicates players started. CD — Did Not Play-Coach's Decision. DND - Did Not Dress. DNT - Did Not Travel. INJ — Did Not Play-Injured. SUSP - Suspension. Caps denotes home game. # - Anaheim Arena (Anaheim, Calif.). ^ - Footprint Center, (Phoenix, Ariz.). * - Mountain West Game. ` - Mountain West Men's Basketball Championship (Thomas & Mack Center; Las Vegas, Nevada).

STARTING LINEUPS

F	F	G	G	G	W-L	Record As SDSU Starter	Season	Career*
Johnson	Mensah	Seiko	Bradley	Pulliam	4-2	Matt Bradley	19-7	19-7
Johnson	Mensah	Butler	Bradley	Pulliam	14-4	Lamont Butler	14-5	16-5
Johnson	Mensah	Seiko	Bradley	Dinwiddie Jr.	1-0	Keith Dinwiddie Jr.	1-0	1-0
						Keshad Johnson	19-7	19-7

Nathan Mensah

Trey Pulliam

Adam Seiko

* - Aztec career

19-6

18-7

5-2

70-18

41-12

9-5

INDIVIDUAL SUPERLATIVES

Category	San Diego State	Opponent
Points Scored	30, Matt Bradley at Wyoming (2-28-22)	27, AJ Walker, Air Force (2-13-22)
Field Goals	10, Matt Bradley - three times; last: at Wyoming (2-28-22)	10, AJ Walker, Air Force (2-13-22); Hunter Dickinson, Michigan (12-4-21)
Field Goals Attempted	20, Matt Bradley at Wyoming (2-28-22)	19, Bryce Hamilton, UNLV (1-1-22); Isaiah Mobley, USC (11-26-21)
Highest FG Percentage (min. 5 made)	.909 (10-11), Matt Bradley vs. UNLV (2-24-22)	.700 (7-10), Kimani Lawrence, Arizona State (11-18-21)
Highest FG Percentage (min. 10 made)	.909 (10-11), Matt Bradley vs. UNLV (2-24-22)	.625 (10-16), AJ Walker, Air Force (2-13-22) ; Hunter Dickinson, Michigan (12-4-21)
3-Point Field Goals Made	5, Matt Bradley at Wyoming (2-28-22); vs. Nevada (2-6-22)	6, Jake Kosakowski, UC San Diego (12-22-21)
3-Point Field Goals Attempted	9, Matt Bradley at Wyoming (2-28-22); vs. Nevada (2-6-22)	12, Marreon Jackson, Arizona State (11-18-21)
3-Point Field Goal Percentage (min. 4 made)	100.0 (4-4), Adam Seiko vs. Saint Mary's (12-17-21)	.800 (4-5) Caleb Houstan, Michigan (12-4-21)
3-Point Field Goal Percentage (min. 5 made)	.833 (5-6), Keshad Johnson vs. Utah State (2-15-22)	.667 (6-9) Jake Kosakowski, UC San Diego (12-22-21)
Free Throws	9, Matt Bradley at Colorado State (2-4-22)	9, Abu Kigab, Boise State (2-22-22)
Free Throws Attempted	12, Nathan Mensah at Brigham Young (11-12-21)	11, Abu Kigab, Boise State (2-22-22)
Free Throw Percentage (min. 7 made)	100.0 (7-7), Matt Bradley vs. UT Arlington (11-20-21)	100.0 (8-8); three times; last: Tyson Degenhart vs. Boise State (1-22-22)
Free Throw Percentage (min. 10 made)		
Offensive Rebounds	5 - four times; last Aguek Arop vs. Colorado State (1-8-22)	5 - five times; last: Graham Ike, Wyoming (2-28-22)
Defensive Rebounds	9 - three times; last Nahan Mensah vs. San Jose State (2-25-22)	12, Justin Bean, Utah State (1-26-22)
Total Rebounds	13, Nathan Mensah vs. San Jose State (2-25-22); vs. Saint Mary's (12-17-21)	13, Justin Bean, Utah State (1-26-22)
Assists	8, Trey Pulliam at Fresno State (2-19-22), vs. Georgetown (11-25-21)	11, Hunter Maldonado at Wyoming (2-28-22)
Blocked Shots	4, Nathan Mensah vs. UNM (1-31-22), at UNLV (1-1-22), vs. G'town (11-25-21	I) 4, Kaodirichi Alobundu-Ehiogu, UT Arlington (11-20-21)
Steals	5, Nathan Mensah vs. New Mexico (1-31-22)	4 - three times; last:
Minutes Played	38:06, Adam Seiko at UNLV (1-1-22)	40:00 - four times; last: Drake Jeffries and Hunter Maldonado, Wyoming (2-28-22)

TEAM SUPERLATIVES

SDSU High	SDSU Low	Category	Opponent High	Opponent Low
80, vs. UNLV (2-24-22)	37, Boise State (1-22-22)	Points Scored	75, at Utah State (1-26-22)	
	16, Boise State (1-22-22); UT Arlington (11-2			42, Boise State (1-22-22)
33, UC San Diego (12-22-21)	, , , , , ,	•	28, at Michigan (12-4-21)	12, Colorado State (1-8-22)
<u>65, at UNLV (1-1-22)</u>	40, Air Force (2-12-22)	Field Goals Attempted	65, UT Arlington (11-20-21)	41, at Fresno State (2-19-22)
.625, Air Force (2-12-22)	.281, Boise State (1-22-22)	FG Percentage	.491, at Utah State (1-26-22)	.279, Colorado State (1-8-22)
12, at Wyoming (2-28-22)	2, UC Riverside (11-9-21)	3-Point Field Goals Made	11, at Michigan (12-4-21)	0, Long Beach State (11-30-21)
23, Michigan (12-4-21)		3-Point Field Goals Attempted	28, two times; last: at UNLV (1-1-22)	11, Long Beach State (11-30-21)
.700, vs. Saint Mary's (12-17-21)	.136, at Brigham Young (11-12-21)	3-Point Field Goal Percentage	.550, at Michigan (12-4-21)	.000, Long Beach State (11-30-21)
30, UT Arlington (11-20-21)	1, Boise State (1-22-22)	Free Throws Made	22, Colorado State (1-8-22)	5, at Michigan (12-4-21)
34, UT Arlington (11-20-21)	5, Boise State (1-22-22)	Free Throws Attempted	26, at Boise State (2-22-22); Colorado State (1-8-22)	9 - three times; last: Nevada (2-6-22)
.882, UT Arlington (11-20-21)	.200, Boise State (1-22-22)	Free Throw Percentage	.889, UC San Diego (12-22-21)	.333, vs. Southern California (11-26-21)
19, at UNLV (1-1-22)	0, at Utah State (1-26-22)	Offensive Rebounds	17, UT Arlington (11-20-21)	3, UC Riverside (11-9-21)
36, at UNLV (1-1-22)	19, Nevada (2-6-22)	Defensive Rebounds	34, vs. Southern California (11-26-21)	14, Air Force (2-12-22) ; Colorado State (1-8-22)
55, at UNLV (1-1-22)	21, at Utah State (1-26-22)	Total Rebounds	49, vs. Southern California (11-26-21)	18, Air Force (2-12-22)
24, at Boise State (2-22-22); CSU (1-8-22)	8, UC San Diego (12-22-21)	Fouls	26, UT Arlington (11-20-21)	10, Boise State (1-22-22)
1, at Boise State (2-22-22); BYU (11-12-21)	0 - 23 times; last: at Wyoming (2-28-22)	Fouled Out	2 - two times; last, Georgetown (11-25-21)	0 - 20 times; last: at Wyoming (2-28-22)
23, UC San Diego (12-22-21)	6 - 2 times; last: at UNLV (1-1-22)	Assists	20, at Utah State (1-26-22)	5 - three times; last: at Boise State (2-22-22)
17 - two times; last: at Colorado State (2-4-22)	6, at Boise State (2-22-22); vs. USC (11-26-2) Turnovers	19 - three times; last: San Jose State (2-25-22)	8, at Wyoming (2-28-22); vs. USC (11-26-21)
8 - four times; last: New Mexico (1-31-22)	1, Utah State (2-15-22); at BYU (11-12-21)	Blocked Shots	7 - two times; last: at UNLV (1-1-22)	0, two times; last: CSUF (12-8-21)
13 - two times; last: San Jose State (2-26-22)	4 - three times; last: at Boise State (2-22-22)	Steals	9 - three times; last: at Utah State (1-26-22)	1, at Brigham Young (11-12-21)
45 (1st), UC San Diego (12-22-21)	14 (2nd), Boise State (1-22-22)	Points/Half	43 (2nd), at Utah State (1-26-22)	17 (2nd), Colorado State (1-8-22)
.636 (1st), Air Force (2-12-22)	.214 (1st), at Colorado State (2-4-22)	FG Percentage/Half	.632 (1st), Air Force (2-12-22)	.238 (2nd), Colorado State (1-8-22)
5, Colorado State (1-8-22))	1 - five times; last: at San Jose State (2-9-22)		4, at Wyoming (2-28-22); at Utah State (1-26-22)	0, Long Beach State (11-30-21)
+17, Colorado State (1-8-22)	-16, vs. Southern California (11-26-21)	Rebound Margin	+16, vs. Southern California (11-26-21)	-17, Colorado State (1-8-22)
+19, vs. UNLV (2-24-22)	-10, at Boise Staet (2-22-22)	Halftime Scoring Margin	+10. Boise State (2-22-22)	-19, vs. UNLV (2-24-22)
····,···· ···· ···· ·····	· · , ·· · · · · · · · · · · · · · · ·	······	,	

BIGGEST LEADS/TIME IN LEAD/SPECIALTY STATISTICS

				SDSU Big	Opp Big			SDSU in	Opp in		Pai	nt	Off	TOs	2nd	Ch.	Be	nch
Date	Opponent	SDS	SU Result	Lead	Lead	Ties	LC	Lead	Lead	Tied	SD	Орр	SD	Орр	SD	Орр	SD	Орр
Nov. 9	UC RIVERSIDE	W	66-53	13	5	5	6	! 30:29	5:49	3:42	24	22	17	11	12	5	16	11
Nov. 12	at Brigham Young	L	60-66	3	6	10	5	4:02	27:28	8:30	28	32	8	13	10	17	14	19
Nov. 18	ARIZONA STATE	W	65-63	7	9	6	10	23:48	13:06	3:06	28	24	17	8	7	16	15	9
Nov. 20	UT ARLINGTON	W	68-62	10	5	4	2	! 31:10	6:41	2:09	16	28	14	20	11	13	16	25
Nov. 25	vs. Georgetown#	W	73-56	18	4	6	4	! 29:03	5:17	5:40	32	22	18	8	14	10	20	5
Nov. 26	vs. Southern California#	L	43-58	6	17	1	3	11:28	27:58	0:34	26	32	6	6	7	18	9	4
Nov. 30	LONG BEACH STATE	W	72-47	28	1	4	6	! 36:08	2:50	1:02	24	32	11	11	10	10	25	20
Dec. 4	at Michigan (D)	L	58-72	3	21	3	7	5:12	31:03	3:45	22	30	10	15	7	12	17	16
Dec. 8	CAL STATE FULLERTON	W	66-56	14	0	3	0	! 38:30	0:00	1:30	22	20	21	9	5	6	10	18
Dec. 17	vs. Saint Mary's@	W	63-53	11	5	8	5	! 27:12	6:42	6:06	30	28	7	14	12	11	11	16
Dec. 22	UC SAN DIEGO	W	78-57	27	0	0	0	! 39:40	0:00	0:20	36	22	21	11	7	2	18	21
Jan. 1	at UNLV* (D)	W	62-55	10	7	3	5	23:05	15:23	1:32	30	16	10	5	16	5	20	9
Jan. 8	COLORADO STATE* (D)	W	79-49	30	3	6	6	! 30:24	3:42	5:54	34	14	22	9	15	8	30	11
Jan. 22	BOISE STATE*	L	37-42	2	11	4	4	4:26	31:16	4:18	20	16	17	11	6	5	6	3
Jan. 24	UNLV*	W	80-55	28	0	0	0	! 39:15	0:00	0:45	48	20	18	10	11	5	21	17
Jan. 26	at Utah State*	L	57-75	1	18	1	4	0:55	38:27	0:38	26	32	12	16	0	9	23	16
Jan. 31	NEW MEXICO*	W	72-47	28	0	0	1	! 39:25	0:00	0:35	30	16	17	6	4	7	27	26
Feb. 4	at Colorado State*	L	57-58	1	20	2	2	0:05	35:23	4:32	22	24	18	10	12	6	9	14
Feb. 6	NEVADA* (D)	W	65-63	11	5	11	5	17:34	18:51	3:35	22	20	15	9	8	9	12	8
Feb. 10	at San Jose State*	W	72-62	15	0	0	0	! 39:48	0:00	0:12	38	24	22	6	6	9	19	1
Feb. 12	AIR FORCE* (D)	W	76-64	18	1	7	8	! 34:12	2:07	3:41	38	36	15	15	9	7	25	4
Feb. 15	UTAH STATE*	W	75-56	22	6	6	5	! 29 :11	6:02	4:47	36	26	23	11	12	10	27	9
Feb. 19	at Fresno State*	W	61-44	18	7	2	1	! 27:01	9:37	3:22	20	14	14	8	7	11	30	7
Feb. 22	at Boise State*	L	57-58	6	12	4	5	9:53	27:53	2:14	20	14	13	17	11	15	18	17
Feb. 25	SAN JOSE STATE*	W	77-52	26	0	1	0	! 39:11	0:00	0:49	40	28	18	8	13	2	23	4
Feb. 28	at Wyoming*	W	73-66	11	5	2	2	! 33:43	4:19	1:58	18	22	11	8	12	9	11	12

Caps denotes home game. ! - Game in which San Diego State never trailed in the second half. D - Game what was played during the day. # - Paycom Wooden Legacy. @ - Footprint Center (Phoenix, Ariz.). * — Mountain West Game. ` - Mountain West Men's Basketball Championship (Thomas & Mack Center; Las Vegas, Nevada).

LARGEST LEADS/DEFICITS

LEADS AND DEFICITS	SEASON	MOUNTAIN WEST GAME
SDSU Biggest Halftime Lead	19, vs. UNLV (1-25-22)	19, vs. UNLV (1-25-22)
SDSU Biggest Halftime Lead Lost	1, vs. Nevada (2-8-22), vs. Boise State (1-22-22)	1, vs. Nevada (2-8-22), vs. Boise State (1-22-22)
SDSU Biggest Halftime Lead Lost in a Loss	1, vs. Boise State (1-22-22)	1, vs. Boise State (1-22-22)
SDSU Biggest Halftime Deficit	10, at Boise Staet (2-22-22)	10, at Boise Staet (2-22-22)
SDSU Biggest Halftime Deficit Overcome	10, at Boise Staet (2-22-22)	10, at Boise Staet (2-22-22)
SDSU Biggest Halftime Deficit Overcome for Victory	2, vs. Arizona State (11-18-21)	none
SDSU Biggest Lead	30, vs. Colorado State (1-8-22)	30, vs. Colorado State (1-8-22)
SDSU Biggest Lead Lost	7, vs. Arizona State (11-18-21)	6, at Boise Staet (2-22-22)
SDSU Biggest Lead Lost in a Loss	6, at Boise Staet (2-22-22) vs. Southern California (11-26-21)	6, at Boise Staet (2-22-22)
SDSU Biggest Deficit	21, at Michigan (12-4-21)	20, at Colorado State (2-4-22)
SDSU Biggest Deficit Overcome	20, at Colorado State (2-4-22)	20, at Colorado State (2-4-22)
SDSU Biggest Deficit Overcome in a Victory	13, vs. Nevada (2-6-22)	13, vs. Nevada (2-6-22)

MISCELLANEOUS STATISTICS

	SDSU Team	Leader		Games With					Double-Doubles-	
SEASON	Points	Rebounds	Assists	10+ Pts	20+Pts	30+Pts	10+Rebs	10+Ast	Point/Reb.	Point/Ast.
Cade Alger										
Aguek Arop		2								
Chad Baker-Mazara	2			5	1					
Jared Barnett										
Matt Bradley	15	4	12	22	10	1				
Triston Broughton										
Tyler Broughton										
Lamont Butler	2		2	5						
Tahirou Diabate										
Keith Dinwiddie Jr.				1						
Demarshay Johnson Jr.										
Keshad Johnson	1	5	3	9			2		2	
Jaedon LeDee										
Nathan Mensah	5	14	1	7			5		1	
Trey Pulliam	3		14	10						
Adam Seiko			1	4						
Joshua Tomaić		1								
Max Wilson										

	SDSU Team	Leader		Games With					Double-Doubles-	
CAREER	Points	Rebounds	Assists	10+ Pts	20+Pts	30+Pts	10+Rebs	10+Ast	Point/Reb.	Point/Ast.
Cade Alger										
Aguek Arop		4	3	4						
Chad Baker-Mazara	2			10	3					
Jared Barnett										
Matt Bradley	15	4	12	93	33	1	3		3	
Triston Broughton										
Tyler Broughton										
Lamont Butler	2		3	10						
Tahirou Diabate				26	1		5		3	
Keith Dinwiddie Jr.				2						
Demarshay Johnson Jr.										
Keshad Johnson	1	5	3	11			2		2	
Jaedon LeDee										
Nathan Mensah	6	33	1	27			14		6	
Trey Pulliam	3	1	34	18						
Adam Seiko			1	7						
Joshua Tomaić		1	1	3						
Max Wilson										

SEASON BESTS

DUNKS	Season	Gm. High
Keshad Johnson		4
Nathan Mensah		4
Chad Baker-Mazara		2
Lamont Butler	7	2
Aguek Arop	4	2
Tahirov Diabate	4	3
Joshua Tomaic		2
Matt Bradley	1	1
TOTAL	81	7

TOP SCORING PERFORMANCES	
Matt Bradley at Wyoming* (2-28-22)	
Matt Bradley at San Jose State* (2-9-22)	
Matt Bradley at Colorado State* (2-4-22)	
Matt Bradley vs. UNLV* (1-24-22)	
Matt Bradley vs. Nevada* (2-6-22)	
Matt Bradley vs. Colorado State* (1-8-22)	
Matt Bradley vs. UC Riverside (11-9-21)	
Matt Bradley vs. Utah State* (2-15-22)	
Matt Bradley vs. Cal State Fulleron (12-8-21)	
Matt Bradley at Michigan (12-4-21)	
Chad Baker-Mazara at Fresno State* (2-19-22)	
Matt Bradley at Utah State (1-26-22)	
Nathan Mensah vs. UC San Diego (12-22-21)	
Matt Bradley vs. Georgetown (22-25-21)	
Nathan Mensah at Brigham Young (11-12-21)	

	TOP REBOUNDING PERFORMANCES	
	Nathan Mensah vs. San Jose State* (1-25-22)	13
	Nathan Mensah vs. Saint Mary's (12-17-21)	13
	Nathan Mensah at Boise State [*] (2-22-22)	11
	Keshad Johnson at UNLV* (1-1-22)	11
	Nathan Mensah vs. Long Beach State (11-30-21)	11
	Keshad Johsnon vs. New Mexico* (1-31-22)	10
	Nathan Mensah vs. UC Riverside (11-9-21)	10
	Nathan Mensah at Wyoming* (2-28-22)	9
	Nathan Mensah vs. Boise State* (1-22-22)	9
	Nathan Mensah vs. UC San Diego (12-22-21)	9
	Nathan Mensah vs. Cal State Fulleron (12-8-21)	9
	Nathan Mensah vs. Arizona State (11-18-21)	9
L		

TOP ASSISTS PERFORMANCES

8
8
7
6
6
6
6

-POINT EG PERFORMANCE

TOP 3-POINT FG PERFORMANCES	
Matt Bradley at Wyoming * (2-28-22)	5
Matt Bradley vs. Nevada* (2-6-22)	5
Chad Baker-Mazara at Fresno State* (2-19-22)	

Matt Bradley vs. Utah State* (2-15-22)	4
Matt Bradley at San Jose State* (2-9-22)	
Matt Bradley at Colorado State* (2-4-22)	
Matt Bradley vs. Colorado State* (1-8-22)	4
Adam Seiko vs. Saint Mary's (12-17-21)	

TOP STEALS PERFORMANCES

IUF SIEALS FERFORMANCES	
Nathan Mensah vs. New Mexico* (1-31-22)	5
Lamont Butler vs. San Jose State* (1-25-22)	4
Lamont Butler at San Jose State* (2-9-22)	
Lamont Butler vs. Colorado State*(1-8-22)	
Aguek Arop at UNLV* (1-1-22)	4
Trey Pulliam vs. Cal State Fulleron (12-8-21)	

GAMES MISSED

OAMLJ MIJJLD	
Lamont Butler	5
Aquek Arop	
Tahirou Diabate	
Keith Dinwiddie Jr	
Adam Seiko	
Chad Baker-Mazara	
Jared Barnett	1
Trey Pulliam	1
Joshua Tomaic	
TOTAL	23

* - conference game. ^ - conference tournament game. red - career high

SEASON/CAREER HIGHS

#0 • KESHAD JOHNSON

	Season	Career
Points	14 - 3x; last: vs. SJSU*, 2-25-22	15 vs. Wyoming*, 1-30-21
Rebounds	11 at UNLV*, 1-1-22	13 vs. San Jose State*, 2-8-21
Assists	4 vs. UC San Diego, 12-22-21	4 vs. UC San Diego, 12-22-21
Steals	3 at Colorado State*, 2-4-22	3 - 2x; last: at Colorado State*, 2-4-22
Blocked Shots	2 vs. Nevada*, 2-6-22	2 - 2x; last: vs. Nevada*, 2-6-22
Minutes	33:02 at San Jose State*, 2-9-22	33:02 at San Jose State*, 2-9-22
10+ Scoring Games	9 times (9-0)	11 times (11-0)
10+ Rebounding Games	2 times (2-0)	4 times (4-0)
Double-Doubles	2 times (2-0)	2 times (2-0)

#2 • ADAM SEIKO

	Season	Career
Points	12 vs. Saint Mary's, 12-17-21	14 at Air Force*, 1-22-21
Rebounds	7 at UNLV*, 1-1-22	7 at UNLV*, 1-1-22
Assists	3 at UNLV*, 1-1-22	5 - 2x; last: vs. San Jose State*, 2-8-21
Steals	2 vs. Cal State Fullerton, 12-8-21	3 vs. Jackson State, 11-27-18
Blocked Shots		1 at New Mexico*, 2-5-19
Minutes	38:06 at UNLV*, 1-1-22	38:06 at UNLV*, 1-1-22
10+ Scoring Games	4 times (4-0)	7 times (6-1)

#3 • MATT BRADLEY

	Season	Career				
Points	30 at Wyoming* (2-28-22)	30 at Wyoming* (2-28-22)				
Rebounds	8 vs. Arizona State, 11-18-21	10 - 3x; last at Arizona State~, 1-28-21				
Assists	6 - 2x; last: at Utah State.*, 1-26-22	6 - 4x; last: vs. UC San Diego, 12-22-21				
Steals	3 - 2x; last: at Fresno State*, 2-19-22	4 vs. Colorado~, 2-13-21				
Blocked Shots	1 - 5x; last: at Colorado State*, 2-4-22	2 - 2x; last: vs. San Francisco~, 12-5-18				
Minutes	37:56 at San Jose State*, 2-9-22	42 vs. Washington~, 1-11-20				
20+ Scoring Games	10 times (8-2)	33 times (17-16)				
10+ Scoring Games	22 times (18-4)	93 times (43-50)				

#4 • TREY PULLIAM

	Season	Career
Points	16 vs. Long Beach State, 11-30-21	18 - 3x; last vs. Boise State*, 2-25-21
Rebounds	7 vs. Cal State Fullerton, 12-8-21	7 vs. Cal State Fullerton, 12-8-21
Assists	8 - 2x; last: at Fresno State*, 2-19-22	8 - 3x; last: at Fresno State*, 2-19-22
Steals	4 vs. Cal State Fullerton, 12-8-21	4 - 2x; last: vs. Cal State Fullerton, 12-8-21
Blocked Shots	1 - 3x; last: vs. New Mexico*, 1-31-22	1 - 4x; last: vs. New Mexico*, 1-31-22
Minutes	37:25 at Michigan, 12-4-21	37:25 at Michigan, 12-4-21
10+ Scoring Games	10 times (8-2)	18 times (16-2)

#5 • LAMONT BUTLER

	Season	Career
Points	16 vs. Georgetown, 11-25-21	16 vs. Georgetown, 11-25-21
Rebounds	6 - 2x; last: vs. New Mexico*, 1-31-22	6 - 2x; last: vs. New Mexico*, 1-31-22
Assists	4 - 2x; last: vs. Utah State*, 2-15-22	6 vs. Wyoming*, 1-28-21
Steals	4 - 3x; last: vs. San Jose State*, 2-25-22	5 at Utah State*, 1-16-21
Blocked Shots	1 - 4x; last: at Utah State.*, 1-26-22	1 - 4x; last: at Utah State.*, 1-26-22
Minutes	35:16 at San Jose State*, 2-9-22	35:16 at San Jose State*, 2-9-22
10+ Scoring Games	5 times (4-1)	10 times (8-2)

#10 • KEITH DINWIDDIE JR.

	Season	Career				
Points	12 vs. Long Beach State, 11-30-21	13 at Air Force*, 1-22-21				
Rebounds	2 - 6x; last: vs. Boise State*, 1-22-22	2 - 6x; last: vs. Boise State*, 1-22-22				
Assists	2 at UNLV*, 1-1-22	2 - 2x; last: at UNLV*, 1-1-22				
Steals	1 - 4x; last at Michigan, 12-4-21	2 at Air Force*, 1-24-21				
Blocked Shots						
Minutes	21:03 vs. Long Beach State, 11-30-21	21:03 vs. Long Beach State, 11-30-21				
10+ Scoring Games	1 time (1-0)	3 times (3-0)				

#14 • CADE ALGER

	Season	Career
Points	2 - 2x; last: vs. San Jose State*, 2-25-2	2 6 vs. Wyoming*, 1-30-21
Rebounds	1 - 2x; last: vs. San Jose State*, 2-25-2	2 2 at Air Force*, 1-24-21
Assists		
Steals	1 vs. Long Beach State, 11-30-21	1 vs. Long Beach State, 11-30-21
Blocked Shots	1 vs. UNLV*, 1-24-22	1 vs. UNLV*, 1-24-22
Minutes	2:53 vs. Long Beach State, 11-30-21	4 vs. Saint Katherine, 12-2-20

#20 • CHAD BAKER-MAZARA

	Season	Career
Points	20 at Fresno State*, 2-19-22	23 at Fordham#, 1-27-21
Rebounds	6 vs. UC Riverside, 11-9-21	6 - 2x; last :vs. UC Riverside, 11-9-21
Assists	2 - 5x; last: vs. Utah State*, 2-15-22	5 vs. Rhode Island#, 1-20-21
Steals	3 vs. New Mexico*, 1-31-22	3 - 4x; last: vs. New Mexico*, 1-31-22
Blocked Shots	2 - 4x; last: at San Jose State*, 2-9-22	3 vs. Rhode Island#, 2-27-21
Minutes	20:42 at Fresno State*, 2-19-22	34 vs. Rhode Island#, 1-20-21
10+ Scoring Games	4 times (3-1)	9 times (7-2)

#21 • JARED BARNETT

	Season	Career
Points	2 - 2x; last: vs. New Mexico*, 1-31-22	2 - 5x; last: vs. New Mexico*, 1-31-22
Rebounds	1 - 2x; last: vs. UNLV*, 1-24-22	1 - 4x; last: vs. UNLV*, 1-24-22
Assists	1 vs. New Mexico*, 1-31-22	1 - 7x; last: vs. New Mexico*, 1-31-22
Steals	1 vs. UNLV*, 1-24-22	1 - 5x; last: vs. UNLV*, 1-24-22
Blocked Shots		
Minutes	3:13 vs. New Mexico*, 1-31-22	4 - 3x; last: at Air Force*, 1-22-21

#22 • TAHIROU DIABATE

	Season	Career
Points	9 vs. Air Force*, 2-12-22	25 at Pepperdine@, 1-25-20
Rebounds	5 - 2x; last: vs. Air Force*, 2-12-22	11 vs. Santa Clara@, 2-15-18
Assists	1 at Utah State.*, 1-26-22	2 - 2x; last vs. Pacific@, 1-16-20
Steals	1 - 2x; Last: vs. Utah State*, 2-15-22	4 vs. Ball State@, 12-25-19
Blocked Shots	1 - 10x; last: at Wyoming* (2-28-22)	4 - 2x; last: at Saint Mary's@, 1-30-20
Minutes	15:03 vs. New Mexico*, 1-31-22	38 at Santa Clara@, 1-6-18
20+ Scoring Games		1 time (0-1)
10+ Scoring Games		26 times (7-19)
Double-Doubles		3 times (0-3)

#23 • JOSHUA TOMAIC

	Season	Career
Points	9 vs. UT Arlington, 11-20-21	12 vs. San Jose State*, 2-8-21
Rebounds	8 at San Jose State*, 2-9-22	8 - 2x; last: at San Jose State*, 2-9-22
Assists	2 - 2x; last: vs. Utah State*, 2-15-22	3 vs. UC Irvine, 11-27-20
Steals	1 - 5x; last: at Wyoming* (2-28-22)	3 vs. Pepperdine, 12-6-20
Blocked Shots	3 vs. UC Riverside, 11-9-21	3 vs. UC Riverside, 11-9-21
Minutes	29:20 vs. Cal State Fullerton, 12-8-21	29:20 vs. Cal State Fullerton, 12-8-21
10+ Scoring Games		3 times (2-1)

#31 • NATHAN MENSAH

	Season	Career
Points	19 vs. UC San Diego, 12-22-21	19 vs. UC San Diego, 12-22-21
Rebounds	13 vs. Saint Mary's, 12-17-21	15 at Arizona State, 12-10-20
Assists	2 - 5x; last: vs. Air Force*, 2-12-22	4 vs. San José State*, 3-2-19
Steals	5 vs. New Mexico*, 1-31-22	5 vs. New Mexico*, 1-31-22
Blocked Shots	4 -3x; last: vs. New Mexico*, 1-31-22	6 vs. Saint Mary's, 12-22-20
Minutes	34:12 vs. Utah State*, 2-15-22	34:12 vs. Utah State*, 2-15-22
10+ Scoring Games	7 times (4-3)	27 times (22-5)
10+ Rebounding Games	4 times (3-1)	13 times (12-1)
Double-Doubles	1 time (0-1)	6 times (5-1)

#33 • AGUEK AROP

	Season	Career
Points	10 vs. Colorado State*, 1-8-22	14, at Air Force*, 1-22-21
Rebounds	8 - 3x; last: at Colorado State*, 2-4-22	8 - 3x; last: at Colorado State*, 2-4-22
Assists	3 vs. Colorado State*, 1-8-22	3 - 5x; last: vs. Colorado State*, 1-8-22
Steals	4 at UNLV*, 1-1-22	4 - 2x; last:: at UNLV*, 1-1-22
Blocked Shots	2 - 2x; last: at Wyoming* (2-28-22)	2 - 8x; last: at Wyoming* (2-28-22)
Minutes	26:23 vs. Colorado State*, 1-8-22	26:23 vs. Colorado State*, 1-8-22
10+ Scoring Games	1 time (1-0)	5 times (4-1)

* - Mountain West game; ^ - Mountain West Tournament game; + - at Maryland; # - at Duquesne; @ - at Portland; ~ - at California.

LARGEST SAN DIEGO STATE RUNS (17 runs of at least 10-0)

ρ.	• •			F 1 1	SDSU First		SDSU	SDSU	SDSU	Opp.	Opp.	Opp.	San Diego State
Date		Run		e Elapsed	Scored	Scored	FGM-A	3FG-A	FTM-A	FGM-A	3FG-A	FTM-A	Points By:
Nov. 18	ARIZONA STATE	12-0	2nd	3:43	16:32	12:49	4-5	2-2	2-4	0-4	0-1	0-0	Butler 6, Seiko 3, Mensah 2, Pulliam 1
Nov. 25	vs. Georgetown#	10-0	2nd	1:45	16:43	14:58	4-6	2-2	0-0	0-1	0-0	0-0	Butler 8, Arop 2
Nov. 30	LONG BEACH STATE	11-0	1 st	6:48	13:28	6:40	4-11	1-4	2-2	0-7	0-2	0-0	Pulliam 4, Butler 3, Dinwiddie Jr. 2, Baker-Mazara 2
Dec. 17	vs. Saint Mary's@	11-0	1 st	5:12	13:50	8:38	5-11	1-1	0-0	0-5	0-3	0-2	Tomaic, 3, Arop 2, Dinwiddie Jr. 2, Mensah 2, Pulliam 2
Dec. 22	UC SAN DIEGO	10-0	1 st	3:02	4:07	1:05	4-6	1-1	1-1	0-2	0-1	0-0	Bradley 3, Mensah 3, Johnson 2, Tomaic 2
Dec. 22	UC SAN DIEGO	14-0	2nd	7:53	11:36	3:43	5-12	2-5	2-4	0-6	0-0	0-0	Bradley 5, Pulliam 4, Arop 3, Mensah 2
Jan. 8	COLORADO STATE* (D)	10-0	2nd	4:57	18:02	13:05	4-4	2-2	0-0	0-4	0-4	0-0	Bradley 8, Butler 2
Jan. 8	COLORADO STATE* (D)	14-0	2nd	4:16	4:16	N/A	5-7	2-2	2-2	0-4	0-3	0-0	Baker-Mazara 7, Dinwiddie 3, Bradley 2, Johnson 2
Jan. 22	BOISE STATE*	13-0	2nd	8:44	9:48	1:04	6-11	1-3	0-2	0-6	0-2	0-1	Butler 5, Bradley 4, Mensah 4
Jan. 24	UNLV*	11-0	1 st	2:16	10:05	7:49	6-8	1-2	0-0	0-3	0-1	0-0	Bradley 5, Butler 4, Mensah 2, Johnson 2
Jan. 31	NEW MEXICO*	11-0	1 st	5:02	7:20	2:18	5-6	1-2	0-0	0-4	0-2	0-0	Bradley 7, Johnson 4
Feb. 4	at Colorado State*	13-0	2nd	1:57	2:06	0:09	4-4	1-1	4-4	0-4	0-0	0-0	Bradley 5, Butler 5, Johnson 3
Feb. 6	NEVADA* (D)	12-0	1 st	7:10	7:40	0:30	3-9	1-3	5-8	0-8	0-4	0-0	Bradley 8, Tomaic 4
Feb. 12	AIR FORCE* (D)	12-0	2nd	4:59	17:43	12:44	5-7	0-0	2-3	0-4	0-3	0-0	Mensah 6, Butler 4, Bradley 2
Feb. 15	UTAH STATE*	12-0	1 st	4:08	8:01	3:53	5-7	0-0	2-2	0-2	0-1	0-0	Bradley 6, Arop 2, Baker-Mazara 2, Tomaic 2
Feb. 19	at Fresno State*	10-0	2nd	2:41	15:59	13:18	4-4	2-2	0-1	0-3	0-2	0-0	Mensah 4, Baker-Mazara 3, Johnson 3
Feb. 19	at Fresno State*	11-0	1 st	3:09	9:05	5:56	5-6	1-1	0-0	0-3	0-1	0-0	Baker-Mazara 5, Johnson 4, Pulliam 2

Caps denotes home game. D - Game what was played during the day. # - Paycom Wooden Legacy. @ - Footprint Center (Phoenix, Ariz.). * — Mountain West Game. ` - Mountain West Men's Basketball Championship (Thomas & Mack Center; Las Vegas, Nevada).

MISCELLANEOUS STATISTICS

San Diego State's Record When...

Gregory Served Note Note from 131 44 Wint 2 131 142 <	
Jong 4.5 39-21 Wen 1 4500 is 27 in the 27 and pane and 5.50 in the 13 32 most of most of six conting with AP to 25 hom. Starting Int 1.4 Wen 1 4500 is 27 in the 27 most pane and 150 32 Wen fitter of six conting with AP to 25 hom. Starting Int 1.4 Wen 1 4500 is 25 hom. 5500 is 27 in the 25 hom. Starting Int 1.4 8.1 Wen 2 5500 is 27 in the 25 hom. Starting Int 1.4 1.2 Wen 2 5500 is 27 in the 25 hom. 1.6 how 27 in the 25 hom. Starting Int 1.4 1.2 Wen 2 5500 is 27 in the 25 hom. 1.6 how 27 in the 20 hom. 1.6 how 26 hom 26 hom 26 hom. Starting Int 1.6 1.4 1.0 1.0 Wen 36 of bits 27 in the 25 hom. 1.5 how 26 hom 26	
Normal 2-1 18-8 Wen 1 Active Down 20 of the last 7 genes are motified into 17-82, Wen three of box is emotify and 20 genes Saring Trac 1-44 80-11 050 is 10-72 in the 27 genes in which it may come in both it may come in the both may come in the b	
Opponent Superior 5.3 35.20 Win 3 GSDI 2.87 is in the 32 and 10.44 is in the 32 and 10.44 is in the 12 Segment when bend of the 31 (3.24 is in the 13.24 is in the 11.24 is in the	
Opponent Superior 5.3 35.20 Win 3 GSDI 2.87 is in the 32 and 10.44 is in the 32 and 10.44 is in the 12 Segment when bend of the 31 (3.24 is in the 13.24 is in the 11.24 is in the	
Lineling at Infi 18-1 19-12 Wes 9 S22 1 in the U32, 24-4 in the U32, 74-01 164-750 in the U31 Paper when head at Pall [13-6 in the U12 at huma when heading at Pall [13-6 in the U12 at huma when heading at Pall [13-6 in the U12 at huma when heading at Pall [13-6 in the U12 at huma when heading at Pall [13-6 in the U12 at huma when heading at Pall [13-6 in the U12 at huma when heading at Pall [13-6 in the U12 at huma when heading at Pall [13-6 in the U12 at huma when head at Pall [13-6 in the U12 at huma when heading at Pall [13-6 in the U12 at huma when head at Pall [13-6 in the U12 at huma when head at Pall [13-6 in the U12 at huma when head in U11 Pall [13-6 in the U12 at huma when head in U11 Pall [13-6 in the U12 at huma when head in U11 Pall [13-6 in the U12 Pall [13-6 in th	
Insting thild 1.4 1.2 Use 1.3 Style 1.8 Style 1.2 Style 1.	
Lockeg with 5:00 Left 160 107.7 Win 340 Win 350 ef lind 327, 164 game winning streek, support vs. Boles [12:27:16], tail loss Sefen 164 game winning streek, support vs. Boles [12:27:16], tail loss Sefen 164 game winning streek, support vs. Boles [12:27:16], tail loss Sefen 164 game winning streek, support vs. Boles [12:27:16], tail loss Sefen 164 game winning streek, support vs. Boles [12:27:16], tail loss Sefen 164 game winning streek, support vs. Boles [12:27:16], tail loss Sefen 164 game winning streek, support vs. Boles [12:27:16], tail loss Sefen 164 game winning streek, support vs. Boles [12:27:16], tail loss Sefen 164 game winning streek, support vs. Boles [12:27:16], tail loss Sefen 164 game winning streek streek [12:27:16], tail loss Sefen 164 game winning streek streek [12:27:16], tail loss Sefen 164 game streek streek [12:27:17], tail loss Sefen 164 game streek	
Tolling with 500 Left 1-6 5-7.8 Lot of S000 List 72 in its bits 72 List with excitations the (11-18-21) In Overline 1-8 Wee 4 S500 List 72 in its bits 72 List with excitations the (11-18-21) S000 Disclosed display 1-8 Wee 4 S500 List 72 in its bits 72 List with excitations the (12-17-14). Wee list bits 72 Jits 1/2 in its bits 72 Jits 1/2 Jits 1/	
Tolling with 500 Left 1-6 5-7.8 Lot of S000 List 72 in its bits 72 List with excitations the (11-18-21) In Overline 1-8 Wee 4 S500 List 72 in its bits 72 List with excitations the (11-18-21) S000 Disclosed display 1-8 Wee 4 S500 List 72 in its bits 72 List with excitations the (12-17-14). Wee list bits 72 Jits 1/2 in its bits 72 Jits 1/2 Jits 1/	
Intel with 500 Luft 0.1 3.3 Lot 2 S508 16 4.6 in for 12 contign. 1.0 Witch S508 1.2 2.2 in its for 23 out of 25 out of 24.0 [in the tot 22]. S508 1.2 1.1 in its for 130 out 223.3 in its for 233.3 in its	reak snapped vs. CSU (1-2-2
In Overrine 1-0 Won 4 SDSU is 22 is in the 24 in OE Lost loss: of Canimate (12-17-14); Won lost right OT home games: SDSU is 0xtrebooked Op, 1-1 Von 5 SDSU is 23 is 3, 5 i.2 in its loss 3, 6 i.2 in loss 3, 3 i.2 i.2 in loss 3, 3 i.2 i.2 in loss 3, 3 d.2 in loss 1, 3 i.2 i. in loss 3, 3 d.3 in loss 1, 3 i.2 i. in loss 3, 3 d.3 in loss 1, 3 i.2 i. in loss 3, 3 d.3 in loss 1, 3 i.2 in loss 3, 3 d.3 in loss 1, 3 d.2 in loss 1, 3 d.2 in loss 1, 3 d.3 in los	
SQU Is Current-Sourced 24 28 77 Leat 1 SQU Is 18 12 in its 14 2 min to 32 out de 57 min to 125 genes when consumelle, Leat win et af France Share (12-22) SQU Is current-Source SQU Is a SU Is 55 min to 45 d a out 125 min to 45 d a sum committing new turner set uncover, Suita S	
SDU Is Current-Server TD 2.2 1.2 1.1 <th1.1< th=""> 1.1 <th1.1< th=""></th1.1<></th1.1<>	
SD21 Commits Fewer 10: 12.2 81-14 Won 6 SD21 is S34 in its of 2 and 1 2 6 - 21 its for 1 2 down community extrements. Lard loss: x Bake State 1.22-22) SD21 More 7F Attempts 11.1 72.7 Won 6 SD21 is 62.7 its int of 1 2 down show commits more transvers; Lard wire x Mediage (12-4-21) SD21 More 7F Attempts 7.6 39-26 Last 1 SD21 is 62.7 in its for 1 39 gomes in the company. Lard wire it freen 3 State (2-19-22) SD25 More 8F Attempts 7.6 39-26 Last 1 SD21 is 62.7 in its for 1 39 gomes in the company. Lard wire it freen 3 State (2-22-22) SD25 More 8F Attempts 7.2 9.8.7 Won 1 SD21 is 53.9 3.9 and 12.6 inst 17.7 3 is lot 73.1 ios 73.	
Open Committy 11 72.7 Wen I SSD is 67.55 in its foot 126 games when committing more therwerks; in the orts when (in the 'Wyening (2-28.22)) SSD Work FT Attempts 7.6 39.26 Lost 1 SSD is 67.43 rm its of 45 and 126 st is of 127 does in the orts does in the ortspary. Lost is os: Revise (22.22.22) SSD Stock Better than Opp. 17.2 Men 7 SSD is 50.5 rm its lost 139 games in this contegory. Lost wire: at Freen Stole (2.19.22) SSD Stock Better than Opp. 17.2 Men 7 SSD is 50.5 rm its lost 139 games in this contegory. Lost wire: at Freen Stole (2.19.22) SSD Stock Better than Opp. 17.2 Men 7 SSD is 50.5 rm its lost 139 games in this contegory. Lost wire: A lost loss: Revise (22.22.22) SSD Stock Better then OS% 1.2 54.17 Wen 1 SSD is 50.5 rm its lost 139 games in the contegory. Lost wire: Neurols (26.27.27) SSD Stock Better of SSV is define 2.11 Lost wire at Air Fore (12.22.1) Opp. Shoch Stock end SSD is 0.5 SSD is 55.5 SSD is 55.5 SSD is 55.5 SSD is 55.4 SSD is 54.6 SSD is 55.5 SSD is 54.	
SQN More F1 Attempts 11-1 7.27 Wore 8 SUSU is 43.2 in its bart 45 and 210.32 is its bart 24 genes in the category. Last loss: at Michigen (12.4.21). Ope, More F1 Attempts 7.4 39.2 dots SUSU is 43.2 in its bart 39 genes in this category. Last loss: at Michigen (12.4.21). Ope, Shock SW 7.5 16.31 Wore 1 SUSU is 50.9 size the start of 70.11 in bart 77.10 in bart 73.100.7	
States States<	
Open Shoots Borner 16-31 Won 1 SSUI is 50-97 since the start of 10-111 when the opposent have when FE opt.; Last view. N. Newda (2.4-22). SSUI Shoots Since Nethers 0.41. Won 3 770 genes win streets capaged for clairform (2.1-218). Won 99 straight at hour when FE opt.; Last view. Newda (2.4-220, 2012, at home. when shooting at least 38. 9 pt. SSUI Shoots Since Nethers 3.5 19-20 Last 1 Last 22.217 <	
Open Shoots Borner 16-31 Won 1 SSUI is 50-97 since the start of 10-111 when the opposent have when FE opt.; Last view. N. Newda (2.4-22). SSUI Shoots Since Nethers 0.41. Won 3 770 genes win streets capaged for clairform (2.1-218). Won 99 straight at hour when FE opt.; Last view. Newda (2.4-220, 2012, at home. when shooting at least 38. 9 pt. SSUI Shoots Since Nethers 3.5 19-20 Last 1 Last 22.217 <	
SQU Shorts SQNs at least 0.42 . Wen 30 70 game win strack snapped at California (12-8-18). Wen 90 strack snapped at California (12-8-18). Wen 12 stranged stranged at California (12-8-18). Wen 12 stranged stranged at California (12-8-18). Wen 12 stranged stran	
SQEI Shorts Between 40-50% 1-2 54-17 Won 1 Since Aurol. 3, 2010, SQUE 14 9-35 overall and 27-10 at home SQEI Shorts 40% or Lass 3-5 19-20 Leat 2 SQUE 160-27 when shooting 38, 9 pct. or better (since Jan. 3), 2015; SQUE is 115-8 since Feb. 22, 2012, at home, when shooting at least 38.° pct. Opp, Shoots Steven 40-50% 4-4 36-20 Won 4 Last loss: of Cobrodo State (2-4-22); Lost win: vs. Uluh State (2-15-22) Opp, Shoots Steven 40-50% 4-4 36-20 Won 4 Last loss: of Cobrodo State (2-4-22); Lost win: vs. Uluh State (2-15-22) Opp, Shoots Steven 40-50% 4-4 36-20 Won 4 Last loss: of Cobrodo State (2-4-22); Lost win: vs. Uluh State (2-15-22) Opp, Shoots Steven 40-50% 4-4 36-20 Won 1 Stote Haven 35 singlet L2-22); rbot lost was a lost of L2-252; rbot lost was a lost lost lost lost how a lost of L2-252; rbot lost was a lost lost lo	
SDSU Sents 40% or Lass 3.5 19-20 Lest 2 SDSU is 150-27 when shooting 38.9 pct. or better (since Jan. 31, 2015); SDSU is 115-8 since Feb. 22, 2012, at home, when shooting at level 38.9 pct. Opp. Shooti 50% or Better 2.11 Lest 1 Lest win: of Air Force (1-22-21) Opp. Shooti 55% or Less 1.53 77.7 Wen 2 SDSU is 554 in lots 77.9 Wen 2 SDSU is 654 in lots 77.9 Wen 2 SDSU is 75.1 Wen 2	
Opp. Shoots 40% or Less 15.3 77.7 Won 2 DSUB is 55.4 in last 59, 286.37 in last 323 inns the opponent has shot 40 pct. onless, Last Joss: at Boiles State (2.22.22), Mol. Notes in the creategory was at CSU (2.25.17), SDSU 33.1 in last 34 gms. at Vieiges dating back SDSU Bench Outscores Opp. 14.5 70.16 Won 1 SDSU is 57.3 in last 327 in last 323 inns the opponent has shot bits in last 57 and 197.40 in this category since the beginning of the 2010-11 secson, Aztes are 165.36 in last 201 games SDSU Sores Less Than A0 0-6 1.15 Last 1 Mon 1 SDSU is 49.4 in his last 57 and 197.40 in this category since the beginning of the 2010-11 secson, Aztes are 165.36 in last 201 games SDSU Sores Less Than A0 0-6 1.15 Last 9 SDSU is 49.4 in his last 57 and 197.40 in this category since the beginning of the 2010-11 secson, Aztes are 165.3 do in last 201 games SDSU Sores Less Than A0 0-6 1.15 Last 9 SDSU is 49.4 in his last 57 and 197.40 in his category since the beginning of the 2010-11 secson, Aztes are 165.3 do in last 45 joints and 65.1 SDSU Sores Less Than A0 0-6 1.0 26.3 Won 12 SDSU is 44.5 in last 49, 131-13 in its last 7 games in the acting barrow was 2 strategit games. Mon 25 strate 199.9 SDSU Sores Elseveen 70.79 1.0 26.3 Won 17 The Aztes have wan 28 strategit gamass.	ł.
Opp. Shorts Between 40-50% 4.4 36-20 Wm 4 Lest cort Glorindo State (24-22): Lest vincs: Will Short (2.15-22) Opp. Shorts 40% or Less 15-3 77.7 Wm 2 SDSU is 55-4 in larts 59; 286-37 in lart 323 times the opponent has short 40 pt. or loss: at	
Opp. Shorts 40% or Less 15.3 77.7 Won 2 SSDE list 55.4 Inext 32 State 36.5 State 36.	
Opp. Shoots 35% or Less 6-2 36-2 Lost 1 Hed won 35 streight until vs. Boies State (1-22-22); Prior last loss in the category was at CSU (2-25-17); SDSU 33-1 in last 34 gms. at Viejes dating back SDSU Bench Outscores Opp. 14-5 70-16 Won 1 SDSU is 99-55 in this category since the beginning of the 2010-11 season; Azters are 165-36 in last 201 games SDSU Sores Stewen SDSU 5-2 43-21 Won 1 SDSU is 99-55 in this category since the beginning of the 2010-11 season; Azters are 165-36 in last 201 games SDSU Sores Stewen SDSU 5-2 43-21 Won 7 SDSU is 84-38 in its last 57 and 197-40 in this category since the beginning of the 2010-11 season; Azters are 165-36 in last 201 games SDSU Sores Stewen R0-79 10-0 4-2 Won 7 SDSU is 84-38 in its last 126 games, Loat loss; at Brigham Young (11-12-21); SDSU has won 32 streight games sorten as 25 streight games when scoring 70-79. Lost loss: x-s. Frems Ostat (3-6-19, 47-3 at home in last 50 SDSU Sores Stewen R0-89 1-0 26-3 Won 17 SDSU is 73-5 in its last 72 games when scoring 199-2000 when scoring 70-9; Lost loss: x-s. Frems Ostat (3-6-19, 47-3 at home in last 50 SDSU Sores Stewen R0-89 1-10 Won 27 The Azters howe won 27 straight games when reaching triple digits. SDSU is 4-1 in games when reaching triple digits. SDSU is 4-1 in games when reaching triple digits. SDSU is 4-2 in last 78 home games	
SDSU Banch Outscores Opp. 14-5 70-16 Won 1 SDSU is 49-8 in its lost 57 and 197-40 in this category since the beginning of the 2010-11 season. SDSU Socket Dutscores SDSU 5.2 43.21 Won 1 SDSU is 49-8 in its lost 57 and 197-40 in this category since the beginning of the 2010-11 season. SDSU Socket Seas AL Least 60 & Least Nam 70 8-1 32-15 Won 7 SDSU is 88-38 in its lost 57 genes when scoring less than 60 points; Last win: vs. Son Jose State (12-8-19) SDSU Socket Searce ND-79 10-0 4-5 Won 7 SDSU is 48-38 in its lost 52 genes when scoring less than 60 points; Last win: vs. Son Jose State (13-6-19); 47-3 at home in lest 50 SDSU Socket Searce ND-79 10-0 4-5 Won 72 SDSU is 47-5 in its lost 52 genes when scoring between 80-89 points SDSU Socket Searce ND-9 13-0 Won 28 The Attects howe won 72 straight genes: when reacting tipplicips: SDSU is 47-10 in this category (losses: at UW, 12-7-14; vs. Wyo, 3-14-15; Link Rock, 11-21-15; vs. 8 loise 1-22-22) Opp. Socket Searce ND-9 4-1 13-1 Won 2 SDSU is 17-3 in its lost 79 genes in the category losses: at UW, 12-7-14; vs. Wyo, 3-14-15; Link Rock, 11-21-15; vs. 8 loise 1-22-22) Opp. Socket Searce ND-9 8-2 0-4 Won 1 SDSU is 17-3 in its lost 59 genes when holding the opponent in thic category res.	ack to 12 19 15 (CCII)
Opp. Bench Outscores SDSU 5-2 43-21 Won 1 SDSU is 99-55 in this category since the beginning of the 2010-11 sesson SDSU Scores Less Than 60 0-6 1-15 Lost 9 SDSU is 24-43 in its lost 67 games, when scoring less than 60 points; Lost win: vs. San Jose State (12-8-19) SDSU Scores At Less Thon 70 8-1 32-15 Won 7 SDSU is 88-38 in its lost 126 games, Lost scs. 0 Brighom Young (11-12-21); SDSU how won 32 stroight games, when scoring at least 65 points and 65-1 SDSU Scores Between 70-79 10-0 42-5 Won 19 SDSU is 45-1 in its lost 52 games, when scoring between 80-89 points SDSU Scores Between 90-99 13-0 Won 28 The Aztecs howe won 27 stroight games when reaching triple digits. SDSU is 61-01 Loss vs. Fresno State (12-8-19) SDSU Scores Between 90-99 13-0 Won 28 The Aztecs howe won 27 stroight games when reaching triple digits. SDSU is 61-0 in this category (Loss vs. SDSU is 520 is 10-1 Loss vs. Points State (12-2-22) Opp. Scores Less Than 60 1-4 13-1 Won 2 SDSU is 73-6 in its lost 79 games in the category, cate 16 stots vs. Roles State (1-22-22) Opp. Scores Between 60-59 8-2 50-4 Won 1 SDSU is 10-2 in lost 13 SDSU is 10-2 in lost 13 SDSU is 10-2 in lost 13 SDSU is 10-2 in	JCK 10 1 2-10-13 (GCU)
Opp. Bench Outscores SDSU 5-2 43-21 Won 1 SDSU is 99-55 in this category since the beginning of the 2010-11 sesson SDSU Scores Less Than 60 0-6 1-15 Lost 9 SDSU is 24-43 in its lost 67 games, when scoring less than 60 points; Lost win: vs. San Jose State (12-8-19) SDSU Scores At Less Thon 70 8-1 32-15 Won 7 SDSU is 88-38 in its lost 126 games, Lost scs. 0 Brighom Young (11-12-21); SDSU how won 32 stroight games, when scoring at least 65 points and 65-1 SDSU Scores Between 70-79 10-0 42-5 Won 19 SDSU is 45-1 in its lost 52 games, when scoring between 80-89 points SDSU Scores Between 90-99 13-0 Won 28 The Aztecs howe won 27 stroight games when reaching triple digits. SDSU is 61-01 Loss vs. Fresno State (12-8-19) SDSU Scores Between 90-99 13-0 Won 28 The Aztecs howe won 27 stroight games when reaching triple digits. SDSU is 61-0 in this category (Loss vs. SDSU is 520 is 10-1 Loss vs. Points State (12-2-22) Opp. Scores Less Than 60 1-4 13-1 Won 2 SDSU is 73-6 in its lost 79 games in the category, cate 16 stots vs. Roles State (1-22-22) Opp. Scores Between 60-59 8-2 50-4 Won 1 SDSU is 10-2 in lost 13 SDSU is 10-2 in lost 13 SDSU is 10-2 in lost 13 SDSU is 10-2 in	
SDSU Scores At Least 60 & Less Than 70 8-1 32-15 Won 7 SDSU is 88-38 in its lost 126 games. Last loss: of Brigham Young (11-12-21); SDSU has won 32 straight games when scoring at least 65 points and 65-1 SDSU Scores Between 70-79 10-0 42-5 Won 29 SDSU is 44-5 in last 49, 131-13 in its its 14 44 when scoring 70-79. Last loss: vs. Freeno State (34-19); 47-3 at home in last 50 SDSU Scores Between 80-89 1-0 24-3 Won 19 SDSU is 47-5 in list last 52 games when reaching triple digits. SDSU is 4-4 in games where it has scored 100+ points SDSU Scores Between 80-89 1-0 Won 28 The Azters have won 22 straight games when reaching triple digits. SDSU is 4-4 in games where it has scored 100+ points since the 1999-2000 season. Opp. Scores Less Than 50 4-1 1-1 Won 2 SDSU is 7-3 in list lost 79 games in the category; Last loss: of Bois State (22-22) Opp. Scores Less Than 60 13-4 64-6 Won 1 SDSU is 10-4 tin last 134 home games when locating bargemes when locating bargemes 10-40 points or less (last loss: vs. Boise State, 1-22-22) Opp. Scores Between 50-59 8-2 50-4 Won 1 SDSU is 12-3 in list 54 games sol when allohing the opponent 160 points or less (last loss: vs. Boise State, 1-22-22) Opp. Scores Between 70-79 0-2 15-11 Lost 4 SDSU is 13-2 in	
SDSU Scores At Least 60 & Less Than 70 8-1 32-15 Won 7 SDSU is 88-38 in its lost 126 games. Last loss: of Brigham Young (11-12-21); SDSU has won 32 straight games when scoring at least 65 points and 65-1 SDSU Scores Between 70-79 10-0 42.5 Won 79 SDSU is 44-5 in last 49, 131-13 in its list 144 when scoring 70-79. Last loss: vs. Freeno State (36-19); 47-3 at home in last 50 SDSU Scores Between 80-89 1-0 26-3 Won 78 The Azters have won 28 straight games when reaching triple digits. SDSU is 4-4 in games where it has scored 100+ points SDSU Scores Between 80-99 1-0 Won 28 The Azters have won 27 straight games when reaching triple digits. SDSU is 4-4 in games where it has scored 100+ points since the 1999-2000 season. Opp. Scores Less Than 50 4-1 1-1 Won 2 SDSU is 7-3 in its lost 79 games in the category. Last loss: or Bois State (22-22) Opp. Scores Less Than 60 13-4 6-4.4 Won 1 SDSU is 10-4 tin last 134 home games when hocling the opponent 16.0 points or less (last loss: vs. Boise State, 1-22-22) Opp. Scores Between 70-59 8-2 50-4 Won 1 SDSU is 13-2 in last 124 games, son 0 in the category since the start of 201-11. Opp. Scores Between 70-79 0-2 15-31 SDSU is 13-2 in list c63 games when losing streage when mover in the scategory.	
SDSU Scores Between 70-79 10-0 42.5 Won 79 SDSU is 44.5 in last 49, 131-13 in its last 144 when scoring 70-79. Last loss: vs. Fresno State (3-6-19); 47-3 at home in last 50 SDSU Scores Between 80-89 1-0 26-3 Won 19 SDSU is 47-5 in its last 52 gunses when scoring Dery-2000 when scoring 90+ points SDSU Scores Between 80-99 13-0 Won 28 The Aztes have won 28 straight games and are 38-2 since 1999-2000 when scoring 90+ points SDSU Scores 100+ 1-0 Won 27 The Aztes have won 27 straight games and are 38-2 since 1999-2000 when scoring 90+ points Opp. Scores Less Than 50 4-1 13-1 Won 2 SDSU is 17-1 in last 18; 66-4 in last 70 in this category (losse: at UW, 12-7-14; vs. Wyo., 3-14-15; Little Rock, 11-21-15; vs. Boise 1-22-22) Opp. Scores Less Than 50 4-1 13-1 Won 2 SDSU is 17-1 in last 18; 66-4 in last 70 in this category (losse: at UW, 12-7-14; vs. Wyo., 3-14-15; Little Rock, 11-21-15; vs. Boise 1-22-22) Opp. Scores Estreen 50-59 8-2 SO4 Won 1 SDSU is 13-4 the last 34 games and 90-12 in last 1002 games in this category, 16-22 in last 70 games and pol-12 in last 102 games in the category, 16-22 in last 78 jame 199 co-12 in last 78 jame 199 co-12 in last 78 jame 199 Opp. Scores Between 70-79 0-2 15-11 Lost 3	1 · · · · · · · · · · · · · · · · · · ·
SDSU Scores Between 80-89 1-0 26-3 Won 19 SDSU is 47-5 in its lost 52 games when scoring between 80-89 points SDSU Scores Between 90-99 13-0 Won 27 The Aztes have won 27 straight games and are 38-2 since 1999-2000 when scoring 90+ points SDSU Scores 100+ 1-0 Won 27 The Aztes have won 27 straight games when reaching triple digits. SDSU is 40-1 in games where it has scored 100+ points since the 1999-2000 season. Opp. Scores Less Than 50 4-1 13-1 Won 2 SDSU is 17-1 in lost 70 in this category. Lost IS-22 and Boes State (2-22-22) Opp. Scores Between 50-59 8-2 50-4 Won 1 SDSU is 13-0 the lost 134 home games when holding the opponent to 60 points or less (last less: vs. Boise State, 1-22-22) Opp. Scores Between 60-69 6-1 35-8 Won 6 SDSU is 13-20 in its lost 50 games in the category. Isot IS-20 in lost 78 home games Opp. Scores Between 60-69 1-10 Lost 4 SDSU is 13-21 in lost 20 games; 90-30 in the category. Isot IS-20 in lost 78 home games Opp. Scores Between 80-89 1-10 Lost 4 SDSU sorget avera mode and 2-4 game losing streak in the category since the 1999-2000 season. Wearing Rlock 5-5 38-25 Won 1 SDSU is 22-4 in lost 32 and 81-56 in its last 137 in the black uniforms; Lost worn an thome: vs. Air Force (2-12-22) Wea	-1 since March 15, 2019
SDSU Scores Between 90-99 13-0 Won 28 The Azters have won 28 straight games and are 38-2 since 1999-2000 when scoring 90+ points SDSU Scores 100+ 1-0 Won 27 The Azters have won 27 straight games when reaching triple digits. SDSU is 4-0 in games where it has scored 100+ points since the 1999-2000 season. Opp. Scores Less Than 50 4-1 13-1 Won 2 SDSU is 17-1 in last 18; 66-4 in last 70 in this category (losses: at UW, 12-7-14; vs. Wyo., 3-14-15; Little Rock, 11-21-15; vs. Boise 1-22-22) Opp. Scores Less Than 60 13-4 64-6 Won 1 SDSU is 17-36 in its last 79 games in the category; Last loss: at Boise State (2-22-22) SDSU is 100-1 SDSU is 100-1 Its last 134 home games when holding the opponent to 60 points or less (last loss: vs. Boise State, 1-22-22) Opp. Scores Between 60-69 6-1 35-8 Won 6 SDSU is 13-21 in last 20 games; 90-30 in the category; since the start of 2010-11. Opp. Scores Between 70-79 0-2 15-11 Lost 3 SDSU is 3-21 in last 132 games when allowing between 70-79 points Opp. Scores Between 80-69 1-10 Lost 3 SDSU is 32-4 in last 32 and 81-56 in its last 137 in the black uniforms; Last worn at home: vs. Air Force (2-12-22) Wearing Black 5-5 38-25 Won 1 SDSU is 24-8 in last 32 and 81-56 in its last 137 in the black uniforms; Last worn at home: vs. Air Force	
SDSU Scores 100+ 1-0 Won 27 The Aztecs have won 27 straight gomes when reaching triple digits. SDSU is 4-0 in games where it has scored 100+ points since the 1999-2000 season. Opp. Scores Less Than 50 4-1 13-1 Won 2 SDSU is 17-1 in last 18; 66-4 in last 70 in this category (losses: at UW, 12-7-14; vs. Wyo., 3-14-15; Little Rack, 11-21-15; vs. Boise 1-22-22) Opp. Scores Less Than 60 13-4 64-6 Won 1 SDSU is 17-1 in last 18; 66-4 in last 70 in this category (losses: at UW, 12-7-14; vs. Wyo., 3-14-15; Little Rack, 11-22-22) Opp. Scores Less Than 60 13-4 64-6 Won 1 SDSU is 17-1 in last 18; 66-4 in last 70 games in the category; Last loss: at Boise State (2-22-22) SDSU is 130-4 the last 134 home games when holding the opponent to 60 points or less (last loss: vs. Boise State, 1-22-22) SDSU is 130-4 the last 134 home games when lobling the opponent to 50 points or less (last loss: vs. Boise State, 1-22-22) Opp. Scores Between 70-79 0-2 15-11 Lost 3 SDSU is 3-13 since the beginning of the 2010-11 season in this category. Opp. Scores Between 70-79 0-3 Lost 3 SDSU so 13-15 since the beginning of the 2010-11 season. Hard trape of 2-12-22) Opp. Scores Between 70-79 0-3 Lost 3 SDSU so 13-24 game losing streak in the category, winning at TWU (13-3-12) Opp. Scores Between 70-99 0-3 Lost 3 SDSU so 10-24 gam	
Opp. Scores Less Than 60 13-4 64-6 Won 1 SDSU is 73-6 in its last 79 games in the category. Last loss: at Boise State (2-22-22) Opp. Scores Between 50-59 8-2 50-4 Won 1 SDSU is 130-4 the last 134 home games when holding the opponent to 60 points or less (last loss: ws. Boise State, 1-22-22) Opp. Scores Between 60-69 6-1 35-8 Won 6 SDSU is 13-2 in last 20 games in this category; Active the start of 2010-11. Opp. Scores Between 70-79 0-2 15-11 Lost 3 SDSU is 31-32 in its last 63 games yhen allowing between 70-79 points Opp. Scores Between 90-89 0-3 Lost 3 SDSU so 31-32 in its last 63 games last etal etal 2010-11 eeanon it its category. Opp. Scores Between 90-99 0-3 Lost 3 SDSU so 30-31 in the category by winning at TCU (3-3-12) Opp. Scores 100+ Lost 9 The Aztecs are 0-3 in this category since the start of 2010-11; Last worn at home: vs. Air Force (2-12-22) Wearing Black 5-5 38-25 Won 1 SDSU is 24-8 in last 32 and 81-56 in its last 137 in the black uniforms; Last worn at home: vs. Air Force (2-12-22) Wearing Red 2-0 Won 3 Aztecs are 17-5 in their last 122 when wearing red since the start of 2010-11; Last worn: vs. Nevada (1-18-20) Wearing Retro White 3-1 Won 6 41-4 in	n.
Opp. Scores Less Than 60 13-4 64-6 Won 1 SDSU is 73-6 in its last 79 games in the category. Last loss: at Boise State (2-22-22) Opp. Scores Between 50-59 8-2 50-4 Won 1 SDSU is 130-4 the last 134 home games when holding the opponent to 60 points or less (last loss: ws. Boise State, 1-22-22) Opp. Scores Between 60-69 6-1 35-8 Won 6 SDSU is 13-2 in last 20 games in this category; Active the start of 2010-11. Opp. Scores Between 70-79 0-2 15-11 Lost 3 SDSU is 31-32 in its last 63 games yhen allowing between 70-79 points Opp. Scores Between 90-89 0-3 Lost 3 SDSU so 31-32 in its last 63 games last etal etal 2010-11 eeanon it its category. Opp. Scores Between 90-99 0-3 Lost 3 SDSU so 30-31 in the category by winning at TCU (3-3-12) Opp. Scores 100+ Lost 9 The Aztecs are 0-3 in this category since the start of 2010-11; Last worn at home: vs. Air Force (2-12-22) Wearing Black 5-5 38-25 Won 1 SDSU is 24-8 in last 32 and 81-56 in its last 137 in the black uniforms; Last worn at home: vs. Air Force (2-12-22) Wearing Red 2-0 Won 3 Aztecs are 17-5 in their last 122 when wearing red since the start of 2010-11; Last worn: vs. Nevada (1-18-20) Wearing Retro White 3-1 Won 6 41-4 in	
SD5U is 130-4 the last 134 home games when holding the opponent to 60 points or less (last loss: vs. Boise State, 1-22-22) Opp. Scores Between 60-69 6-1 35-8 Won 1 SD5U is 130-4 in last 102 games; in this category; 76-2 in last 78 home games Opp. Scores Between 70-79 0-2 15-11 Lost 3 SD5U is 31-32 in its last 54 games when allowing between 70-79 points Opp. Scores Between 80-89 1-10 Lost 4 SD5U is 31-32 in its last 54 games when following between 70-79 points Opp. Scores Between 90-99 0-3 Lost 3 SD5U is 31-32 in its last 54 games when following between 70-79 points Opp. Scores Between 90-99 0-3 Lost 3 SD5U is 31-32 in its last 54 games when holding at eagory since the start of 2010-11 Sonce 100-1 Lost 9 The Aztecs are 0-3 in this category. Opp. Scores Between 90-99 0-3 Lost 3 SD5U is 24-8 in last 32 and 81-56 in its last 137 in the black uniforms; Last worn at home: vs. Air Force (2-12-22) Wearing Alternate Black (Red Writing) 1-3 14-4 Lost 1 Worn ot San Diego, vs. Creighton, at CSU, at USU, at WYO, at Freso State, at UNUX at UNIX, at AFA at Boise State, vs. UNUX at NEV, at SU, vs. SMC Wearing Ret 1-3-2 70-13 Won 6 41-4 in last 45, last worn on the road at Freso State (2-20-21); Last worn: vs. Nevada (1-18-20) Wearing Retro White	
Opp. Scores Between 50-598-250-4Won 1SDSU is 50-4 in its last 54 games and 90-12 in last 102 games in this category; 76-2 in last 78 home gamesOpp. Scores Between 60-696-135-8Won 6SDSU is 18-2 in last 20 games; 90-30 in the category since the start of 2010-11.Opp. Scores Between 70-790-215-11Lost 3SDSU is 31-32 in its last 63 games when allowing between 70-79 pointsOpp. Scores Between 80-891-10Lost 4SDSU is 31-53 ince the beginning of the 2010-11 season in this category.Opp. Scores Between 90-990-3Lost 3SDSU is anopped a 24-game losing streak in the category by winning at TCU (3-3-12)Opp. Scores 100+Lost 9The Aztecs are 0-3 in this category since the 1999-2000 season.Wearing Black5-538-25Won 1SDSU is 24-8 in last 32 and 81-56 in its last 137 in the black uniforms; Last worn at home: vs. Air Force (2-12-22)Wearing Ref2-0Won 3Aztecs are 17-5 in their last 22 when wearing red since the start of 2010-11; Last worn: vs. Nevada (1-18-20)Wearing Retro White13-270-13Won 641-4 in last 45; Last worn on the road at Fresso State (2-20-21); Last neutral: vs. Southern California (11-26-21); 15-game win streak ended vs. Utch 51Wearing Retro White3-1Won 7Debuted vs. Colorado State (1-4-21)Wearing Retro White Shorts	
Opp. Scores Between 60-69 6-1 35-8 Won 6 SDSU is 18-2 in last 20 games; 90-30 in the category since the start of 2010-11. Opp. Scores Between 70-79 0-2 15-11 Lost 3 SDSU is 31-32 in its last 63 games when allowing between 70-79 points Opp. Scores Between 80-89 1-10 Lost 4 SDSU is 31-32 in its last 63 games when allowing between 70-79 points Opp. Scores Between 90-99 0-3 Lost 4 SDSU is 31-32 in its last 63 games when allowing between 70-79 by winning at TCU (3-3-12) Opp. Scores Botween 90-99 0-3 Lost 4 SDSU is 24-8 in last 32 and 81-56 in its last 137 in the black uniforms; Last worn at home: vs. Air Force (2-12-22) Wearing Black 5-5 38-25 Won 1 SDSU is 24-8 in last 32 and 81-56 in its last 137 in the black uniforms; Last worn at home: vs. Air Force (2-12-22) Wearing Ref 2-0 Won 3 Aztecs are 17-5 in their last 22 when wearing red since the start of 2010-11; Last worn: vs. Nevada (1-18-20) Wearing Rhite 13-2 70-13 Won 6 41-4 in last 45; Last worn on the road at Fresso State (2-20-21); Last neutral: vs. Southern California (L18-20) Wearing Retro White 3-1 Won 2 Wora vs. USD and vs. No. 2/3 Kanasa in 2015-16; vs. Alabama State, Wyoning, Air Force in 2016-17; vs. Georgia and California, USU, CSU is 2017-18 Wearing Retro White Sho	
Opp. Scores Between 70-79 0-2 15-11 Lost 3 SDSU is 31-32 in its last 63 games when allowing between 70-79 points Opp. Scores Between 80-89 1-10 Lost 4 SDSU is 3-15 since the beginning of the 2010-11 season in this category. Opp. Scores Between 90-99 0-3 Lost 3 SDSU snapped a 24-game losing streak in the category by winning at TCU (3-3-12) Opp. Scores 100+ Lost 9 The Aztecs are 0-3 in this category since the 1999-2000 season. Wearing Black 5-5 38-25 Won 1 SDSU is 24-8 in last 32 and 81-56 in its last 137 in the black uniforms; Last worn at home: vs. Air Force (2-12-22) Wearing Red 2-0 Won at San Diego, vs. Creighton, at CSU, at USU, at WYO, at Fresno State, at UNUX, at UNUX, at AFA at Boise State, vs. UNUX, at ASU, vs. SMC Wearing Red 2-0 Won 3 Aztecs are 17-5 in their last 22 when wearing red since the start of 2010-11; Last worn: vs. Nevada (1-18-20) Wearing Retro White 13-2 70-13 Won 6 41-4 in last 45; Last worn on the road at Fresno State (2-20-21); Last neutral: vs. Southern California (11-26-21); 15-game win streak ended vs. Utah St Wearing Retro White 3-1 Won 2 Wore vs. USD and vs. No. 2/3 Kansas in 2015-16; vs. Alabama State, Wyoming, Air Force in 2016-17; vs. Georgia and California, USU, CSU in 2017-18 Wearing Camouflage Lost 1 SDS	
Opp. Scores Between 90-99 0-3 Lost 3 SDSU snapped a 24-game losing streak in the category by winning at TCU (3-3-12) Opp. Scores 100+ Lost 9 The Aztecs are 0-3 in this category since the 1999-2000 season. Wearing Black 5-5 38-25 Won 1 SDSU is 24-8 in last 32 and 81-56 in its last 137 in the black uniforms; Last worn at home: vs. Air Force (2-12-22) Wearing Alternate Black (Red Writing) 1-3 14-4 Lost 1 Worn at San Diego, vs. Creighton, at CSU, at USU, at WYO, at Fresno State, at UNLV, at UNM, at AFA at Boise State, vs. UNLV, at ASU, vs. SMC Wearing Red 2-0 Won 3 Aztecs are 17-5 in their last 22 when wearing red since the start of 2010-11; Last worn: vs. Nevada (1-18-20) Wearing Retro White 13-2 70-13 Won 6 41-4 in last 45; Last worn on the road at Fresno State (2-20-21); Last neutral: vs. Southern California (11-26-21); 15-game win streak ended vs. Utah St Wearing Retro White 3-1 Won 2 Wore vs. USD and vs. No. 2/3 Kansas in 2015-16; vs. Alabama State, Wyoming, Air Force in 2016-17; vs. Georgia and California, USU, CSU in 2017-18 Wearing Camouflage Lost 1 SDSU lost to No. 9/9 Syracuse (11-11-12) Wearing Pewter Gray Won 2 Uniforms made its debut vs. USD (12-15-12); Also worn against UNLV (1-16-13), FS (2-9-13), BSU (3-13-13) <t< td=""><td></td></t<>	
Opp. Scores 100+ Lost 9 The Aztecs are 0-3 in this category since the 1999-2000 season. Wearing Black 5-5 38-25 Won 1 SDSU is 24-8 in last 32 and 81-56 in its last 137 in the black uniforms; Last worn at home: vs. Air Force (2-12-22) Wearing Alternate Black (Red Writing) 1-3 14-4 Lost 1 Worn at San Diego, vs. Creighton, at CSU, at USU, at WYO, at Fresno State, at UNLY, at UNM, at AFA at Boise State, vs. UNLY, at ASU, vs. SMC Wearing Mite 2-0 Won 3 Aztecs are 17-5 in their last 22 when wearing red since the start of 2010-11; Last worn: vs. Nevada (1-18-20) Wearing Mite 13-2 70-13 Won 6 41-4 in last 45; Last worn on the road at Fresno State (2-0-21); Last neutral: vs. Southern California (11-26-21); 15-game win streak ended vs. Utah St Wearing Retro White 3-1 Won 2 Wore vs. USD and vs. No. 2/3 Kansas in 2015-16; vs. Alabama State, Wyoming, Air Force in 2016-17; vs. Georgia and California, USU, CSU in 2017-18 Wearing Camouflage Lost 1 SDSU lost to No. 9/9 Syracuse (11-11-12) Wearing Pewter Gray Won 2 Uniforms made its debut vs. USD (12-15-12); Also worn against UNLV (1-16-13), FS (2-9-13), BSU (3-13-13) Wearing Turquoise 1-0 5-0 Won 8 Made its debut vs. Bakersfield (11-20-14); Also vs. SD Christian (11-18-15), vs. Savannah St. (11-28-16), vs. McNeese (11-17-17), Jackson St. (11-27-1 <tr< td=""><td></td></tr<>	
Wearing Black 5-5 38-25 Won 1 SDSU is 24-8 in last 32 and 81-56 in its last 137 in the black uniforms; Last worn at home: vs. Air Force (2-12-22) Wearing Alternate Black (Red Writing) 1-3 14-4 Lost 1 Worn at San Diego, vs. Creighton, at CSU, at USU, at USU, at WYO, at Fresso State, at UNLY, at UNM, at AFA at Boise State, vs. UNLY, at NEV, at ASU, vs. SMC Wearing Mite 2-0 Won 3 Aztecs are 17-5 in their last 22 when wearing red since the start of 2010-11; Last worn: vs. Nevada (1-18-20) Wearing Mite 13-2 70-13 Won 6 41-4 in last 45; Last worn on the road at Fresso State, 20-21); Last neutral: vs. Southern California (11-26-21); 15-game win streak ended vs. Utah St Wearing Retro White 3-1 Won 2 Wore vs. USD and vs. No. 2/3 Kansas in 2015-16; vs. Alabama State, Yourning, Air Force in 2016-17; vs. Georgia and California, USU, CSU in 2017-18 Wearing Camouflage Lost 1 SDSU lost to No. 9/9 Syracuse (11-11-12) Wearing Pewter Gray Won 2 Uniforms made its debut vs. USD (12-15-12); Also worn against UNLV (1-16-13), FS (2-9-13), BSU (3-13-13) Wearing Turquoise 1-0 5-0 Won 8 Made its debut vs. Bakersfield (11-20-14); Also vs. SD Christian (11-18-15), vs. Savannah St. (11-28-16), vs. McNeese (11-17-17), Jackson St. (11-27-17) Turquoise 1-0 5-0 Won 8 Made its debut vs. Bakersfield (11-20-	
Wearing Alternate Black (Red Writing) 1-3 14-4 Lost 1 Worn at San Diego, vs. Creighton, at CSU, at USU, at WYO, at Fresno State, at UNLV, at UNM, at AFA at Boise State, vs. UNLV, at ASU, vs. SMC Wearing Red 2-0 Won 3 Aztecs are 17-5 in their last 22 when wearing red since the start of 2010-11; Last worn: vs. Nevada (1-18-20) Wearing White 13-2 70-13 Won 6 41-4 in last 45; Last worn on the road at Fresno State (2-20-21); Last neutral: vs. Southern California (11-26-21); 15-game win streak ended vs. Utah St Wearing Retro White 3-1 Won 2 Wore vs. USD and vs. No. 2/3 Kansas in 2015-16; vs. Alabama State, Wyoming, Air Force in 2016-17; vs. Georgia and California, USU, CSU in 2017-18 Wearing Retro White Shorts 7-0 Won 7 Debuted vs. Colorado State (1-4-21) Wearing Camouflage Lost 1 SDSU lost to No. 9/9 Syracuse (11-11-12) Wearing Pewter Gray Won 2 Uniforms made its debut vs. USD (12-15-12); Also worn against UNLV (1-16-13), FS (2-9-13), BSU (3-13-13) Wearing Turquoise 1-0 5-0 Won 8 Made its debut vs. Buch risked (11-20-14); Also vs. SD Christian (11-18-15), vs. Savannah St. (11-28-16), vs. McNeese (11-17-17), Jackson St. (11-27-17) Tennessee State (11-25-19), UC Irvine (11-27-20), UT Arlington (11-20-21) Tennessee State (11-25-19), UC Irvine (11-27-20), UT Arlington (11-20-21)	
Wearing Alternate Black (Red Writing) 1-3 14-4 Lost 1 Worn at San Diego, vs. Creighton, at CSU, at USU, at WYO, at Fresno State, at UNLV, at UNM, at AFA at Boise State, vs. UNLV, at ASU, vs. SMC Wearing Red 2-0 Won 3 Aztecs are 17-5 in their last 22 when wearing red since the start of 2010-11; Last worn: vs. Nevada (1-18-20) Wearing White 13-2 70-13 Won 6 41-4 in last 45; Last worn on the road at Fresno State (2-20-21); Last neutral: vs. Southern California (11-26-21); 15-game win streak ended vs. Utah St Wearing Retro White 3-1 Won 2 Wore vs. USD and vs. No. 2/3 Kansas in 2015-16; vs. Alabama State, Wyoming, Air Force in 2016-17; vs. Georgia and California, USU, CSU in 2017-18 Wearing Retro White Shorts 7-0 Won 7 Debuted vs. Colorado State (1-4-21) Wearing Camouflage Lost 1 SDSU lost to No. 9/9 Syracuse (11-11-12) Wearing Pewter Gray Won 2 Uniforms made its debut vs. USD (12-15-12); Also worn against UNLV (1-16-13), FS (2-9-13), BSU (3-13-13) Wearing Turquoise 1-0 5-0 Won 8 Made its debut vs. Buch risked (11-20-14); Also vs. SD Christian (11-18-15), vs. Savannah St. (11-28-16), vs. McNeese (11-17-17), Jackson St. (11-27-17) Tennessee State (11-25-19), UC Irvine (11-27-20), UT Arlington (11-20-21) Tennessee State (11-25-19), UC Irvine (11-27-20), UT Arlington (11-20-21)	
Wearing Red 2-0 Won 3 Aztecs are 17-5 in their last 22 when wearing red since the start of 2010-11; Last worn: vs. Nevada (1-18-20) Wearing White 13-2 70-13 Won 6 41-4 in last 45; Last worn on the road at Fresno State (2-20-21); Last neutral: vs. Southern California (11-26-21); 15-game win streak ended vs. Utah St Wearing Retro White 3-1 Won 2 Wore vs. USD and vs. No. 2/3 Kansas in 2015-16; vs. Alabama State, Wyoming, Air Force in 2016-17; vs. Georgia and California, USU, CSU in 2017-18 Wearing Retro White Shorts 7-0 Won 7 Debuted vs. Colorado State (1-4-21) Wearing Camouflage Lost 1 SDSU lost to No. 9/9 Syracuse (11-11-12) Wearing Pewter Gray Won 2 Uniforms made its debut vs. USD (12-15-12); Also worn against UNLV (1-16-13), FS (2-9-13), BSU (3-13-13) Wearing Turquoise 1-0 5-0 Won 8 Made its debut vs. Bakersfield (11-20-14); Also vs. SD Christian (11-18-15), vs. Savannah St. (11-28-16), vs. McNeese (11-17-17), Jackson St. (11-27-17) Tennessee State (11-25-19), UC Irvine (11-27-20), UT Arlington (11-20-21) Tennessee State (11-25-19), UC Irvine (11-27-20), UT Arlington (11-20-21)	
Wearing White 13-2 70-13 Won 6 41-4 in last 45; Last worn on the road at Fresno State (2-20-21); Last neutral: vs. Southern California (11-26-21); 15-game win streak ended vs. Utah St Wearing Retro White 3-1 Won 2 Wore vs. USD and vs. No. 2/3 Kansas in 2015-16; vs. Alabama State, Wyoming, Air Force in 2016-17; vs. Georgia and California, USU, CSU in 2017-18 Wearing Retro White Shorts 7-0 Won 7 Debuted vs. Colorado State (1-4-21) Wearing Camouflage Lost 1 SDSU lost to No. 9/9 Syracuse (11-11-12) Wearing Pewter Gray Won 2 Uniforms made its debut vs. USD (12-15-12); Also worn against UNLV (1-16-13), FS (2-9-13), BSU (3-13-13) Wearing Turquoise 1-0 5-0 Won 8 Made its debut vs. Bakersfield (11-20-14); Also vs. SD Christian (11-18-15), vs. Savannah St. (11-28-16), vs. McNeese (11-17-17), Jackson St. (11-27-17)	
Wearing Retro White Shorts 7-0 Won 7 Debuted vs. Colorado State (1-4-21) Wearing Camouflage Lost 1 SDSU lost to No. 9/9 Syracuse (11-11-12) Wearing Pewter Gray Won 2 Uniforms made its debut vs. USD (12-15-12); Also worn against UNLV (1-16-13), FS (2-9-13), BSU (3-13-13) Wearing Turquoise 1-0 5-0 Won 8 Made its debut vs. Bakersfield (11-20-14); Also vs. SD Christian (11-18-15), vs. Savannah St. (11-28-16), vs. McNeese (11-17-17), Jackson St. (11-27-17) Tennessee State (11-25-19), UC Irvine (11-27-20), UT Arlington (11-20-21) Tennessee State (11-25-19), UC Irvine (11-27-20), UT Arlington (11-20-21)	1 State (3-7-20)
Wearing Camouflage Lost 1 SDSU lost to No. 9/9 Syracuse (11-11-12) Wearing Pewter Gray Won 2 Uniforms made its debut vs. USD (12-15-12); Also worn against UNLV (1-16-13), FS (2-9-13), BSU (3-13-13) Wearing Turquoise 1-0 5-0 Won 8 Made its debut vs. Bakersfield (11-20-14); Also vs. SD Christian (11-18-15), vs. Savannah St. (11-28-16), vs. McNeese (11-17-17), Jackson St. (11-27-1 Tennessee State (11-25-19), UC Irvine (11-27-20), UT Arlington (11-20-21)	18
Wearing Pewter Gray Won 2 Uniforms made its debut vs. USD (12-15-12); Also worn against UNLV (1-16-13), FS (2-9-13), BSU (3-13-13) Wearing Turquoise 1-0 5-0 Won 8 Made its debut vs. Bakersfield (11-20-14); Also vs. SD Christian (11-18-15), vs. Savannah St. (11-28-16), vs. McNeese (11-17-17), Jackson St. (11-27-17) Tennessee State (11-25-19), UC Irvine (11-27-20), UT Arlington (11-20-21) Tennessee State (11-25-19), UC Irvine (11-27-20), UT Arlington (11-20-21)	
Wearing Turquoise 1-0 5-0 Won 8 Made its debut vs. Bakersfield (11-20-14); Also vs. SD Christian (11-18-15), vs. Savannah St. (11-28-16), vs. McNeese (11-17-17), Jackson St. (11-27-17), Tennessee State (11-25-19), UC Irvine (11-27-20), UT Arlington (11-20-21)	
Tennessee State (11-25-19), UC Irvine (11-27-20), UT Arlington (11-20-21)	(7.10)
	/-10],
On Monday 3-0 7-1 Won 6 Aztecs are 19-3 on Monday since the beginning of 2010-11. Last loss: vs. (1/1) Duke (11-19-18)	
On Tuesday 3-1 19-6 Lost 1 SDSU is 51-13 in its last 64 games played on Tuesday. Last loss: at Utah State (2-26-19)	
On Wednesday 3-1 21-6 Won 1 SDSU is 36-10 in last 46 and 66-18 in its last 84 games played on Wednesday	
On Thursday 2-0 15-2 Won 6 Aztecs played just 39 Thursday games since the start of the 2010-11 season. On Friday 2-3 13-5 Won 1 SDSU is 35-10 in its last 45 games played on the day	
Un rriady 2-3 13-3 Won 1 SUSU is 33-10 in its last 45 games played on the day On Saturday 5-2 33-17 Won 2 SDSU is 87-41 in its last 128 games played on Saturday. Seven-game win streak snapped vs. UNLV (2-22-20)	
On Sunday 1-0 7-1 Won 7 The Aztecs have played only 28 Sunday games since the beginning of the 2010-11 campaign (20-8)	
In November 5-2 25-6 Won 1 SDSU is 59-15 in November since the beginning of the 2010-11 campaign	
In December 3-1 18-7 Won 3 The Aztecs are 62-16 in their last 78 games played in December. Last loss: at Michigan (12-4-21)	
In January 4-2 28-12 Won 1 SDSU is 56-19 in last 74 and 72-23 in last 95 January games	
In February 7-2 31-7 Won 2 SDSU is 58-20 in its last 78 games played during the month In March 13-6 Lost 1 The Aztecs are 59-23 in their last 82 March games	