

TWO THOUSAND SEVENTEEN

FLORIDA STATE

21 COLLEGE WORLD SERIES APPEARANCES • 22 FIRST ROUND DRAFT PICKS • 43 1ST TEAM ALL-AMERICANS

2017 SCHEDULE

#13 FLORIDA STATE (15-7, 3-3 ACC)

		· · · · · · · · · · · · · · · · · · ·	
Date	Ranking (FSU/Opp)	Opponent	Result/Time
2/17	3/-	VCU	L, 0-3
2/18	3/-	VCU	W, 12-3
2/19	3/-	VCU	W, 11-3
2/21	3/-	USF	L, 4-2
2/24	3/-	Samford Samford	W, 16-3
2/25 2/26	3/- 3/-	Samford	W, 8-0 W, 13-4
2/28	3/-	at Jacksonville	W, 13-4 W, 6-5
3/3	3/-	Oakland	W, 18-10
3/4	3/-	Oakland	W, 10 10 W, 12-1
3/5	3/-	Dakland	W, 14-6
3/7	3/-	at UCF	W, 5-2
3/8	3/-	at UCF	W, 5-0
3/10	3/-	Boston College*	L, 5-8
3/11	3/-	Boston College*	W, 11-1
3/11	3/-	Boston College*	W, 13-0
3/14	1/5	at Florida	L. 0-1
3/15	1/22	at FGCU	L, 2-5
3/17	1/-	at Virginia Tech*	W, 9-2
3/18	1/-	at Virginia Tech*	L, 12-13
3/19	1/-	at Virginia Tech*	L, 0-17
3/21	13/-	Jacksonville	W, 10-9
3/24	13/-	at Notre Dame*	6:05 PM
3/25	13/-	at Notre Dame*	4:05 PM
3/26	13/-	at Notre Dame*	1:05 PM
3/28		vs. Florida (Jax)	6:00 PM
3/31		North Carolina*	6:00 PM
4/1		North Carolina*	6:00 PM
4/2		North Carolina*	12:30 PM
4/4 4/5		FGCU	6:00 PM
4/3 4/7		at NC State*	4:00 PM 6:30 PM
4/8		at NC State*	6:30 PM
4/9		at NC State*	1:00 PM
4/11		Florida	6:00 PM
4/15		Clemson*	6:00 PM
4/16		Clemson*	2:00 PM
4/17		Clemson*	7:00 PM
4/18		Stetson	6:00 PM
4/19		Stetson	4:00 PM
4/21		at Miami*	7:00 PM
4/22		at Miami*	7:00 PM
4/23		at Miami*	1:00 PM
4/25		at Stetson	5:00 PM
4/28		Virginia*	6:00 PM
4/29		Virginia*	1:00 PM
4/30		Virginia*	1:00 PM
5/5		Pacific	6:00 PM
5/6		Pacific	6:00 PM
5/7		Pacific	12:00 PM
5/9		Jacksonville Walta Farrant*	6:00 PM
5/12		Wake Forest*	6:00 PM
5/13		Wake Forest*	6:00 PM
5/14 E/10		Wake Forest*	1:00 PM
5/18		at Louisville*	6:00 PM
5/19		at Louisville*	6:00 PM
5/20	Voc.	at Louisville*	7:30 PM
5/23-28	AUU	Tournament - Louisville, A	\y.
6/2-4		NCAA Regionals	
6/9-11	ı	NCAA Super Regionals	
6/18-29	<u> </u>	ICAA College World Serie	5

*ACC Game; Home Game

#13 FLORIDA STATE SEMINOLES





15-7 3-3 ACC

NOTRE DAME FIGHTING IRISH 7-12 2-4 ACC

Head Coach

Mike Martin (Florida State '66) Career: 1913-678-4 (.738) | 38th Season At FSU: Same

BY THE NUMBERS

March 24-26, 2017

TEAM COMPARISON				
.270	BATTING AVG.	.236		
<u>.413</u>	ON-BASE PCT.	.319		
.418	SLUGGING PCT.	.343		
22	HOME RUNS	9		
28-30	STOLEN BASES	28-33		
3.80	ERA	5.05		
3.21	K-BB RATIO	1.57		
<u>.970</u>	FIELDING PCT.	.962		

ALL-TIME RESULTS FSU leads, 11-7 Last meeting (2016): FSU 12-6, 7-6 (12), 11-6 Last meeting in ND (2015): ND 5-2, 4-1, 2-1

Head Coach

Mik Aoki (Davidson '90) Career: 391-436-2 (.473) | 16th Season At ND: 181-173-1 (.511) | 7st Season

BY THE NUMBERS

OVERALL	7-12	PROBABLE
CURRENT	W1	STARTERS
ACC	2-4	FRI Brandon Bielak
CURRENT	L1	(1-3, 5.32 ERA)
HOME	1-0	SAT Michael Hearne
AWAY	3-6	(1-1, 4.35 ERA)
NEUTRAL	3-6	SUN Brad Bass
LAST 5	4-1	(1-2, 4.00 ERA)
LAST 10	6-4	

STARTING 9: WHAT TO KNOW

- **Q among nation's leaders:** Senior first baseman/designated hitter Quincy Nieporte leads the country with 34 RBI's in 21 games played. He hit his third and fourth grand slams of the year last weekend at Virginia Tech, and he is now the single-season record holder for grand slams in a season at FSU. He has six home runs on the year.
- Grand Slams: Nieporte hit grand slams in consecutive games against Virginia Tech (3/17-18). His grand slam on Saturday was his fourth this year. He leads the country in grand slams and is one of only three players with more than one this season Jordan Glover (Delaware) and Michael DeRenzi (Georgetown) each have two.
- **3** Noles record second seven-run comeback win: Last time out, FSU trailed Jacksonville 7-0 before having an at-bat, and slowly chipped away at the JU lead until freshman J.C. Flowers' walk-off, two-run single with two outs in the ninth inning. Against Oakland (3/3), FSU trailed 7-0 before winning 18-10.
- Daughtry, Walls lead country in walks: After recording seven walks last weekend at Virginia Tech, infielder Tyler Daughtry has 26 walks on the season, tying shortstop Taylor Walls for the national lead. As a team, FSU's 153 walks are 14 more than the next closest team (Missouri, 139).
- Last week: After reaching the No. 1 ranking for the first time since 2014, Florida State went 1-4 on the road against No. 5 Florida (0-1), No. 22 Florida Gulf Coast (2-5) and Virginia Tech (9-2, 12-13, 0-17). The game at FGCU was Florida State's first game against the Eagles away from Tallahassee.
- Holton among nation's best: Two-time ACC Pitcher of the Week Tyler Holton is 4-0 with a 2.20 ERA in five starts this season. Before pitching just 3.2 innings at Virginia Tech before a 90-minute lightning delay, the sophomore from Tallahassee had a 0.36 ERA and 40 strikeouts.
- Noles on the basepaths: Florida State opened the season a perfect 27-for-27 in stolen bases before going just 1-for-3 at Virginia Tech. The Seminoles had the most stolen bases without being caught in the country. Freshman Nick Derr and junior Dylan Busby are both a perfect 5-for-5 on the year.
- **Martin active leader in wins:** Head coach Mike Martin, now in his 38th year as head coach at Florida State, is the active wins leader with 1,913. He also is the all-time winningest coach by percentage, with a .738 mark. He needs iust 63 wins to pass Augie Garrido's all-time wins record (1,975).
- **9** Miscellaneous: Quincy Nieporte needs just two more grand slams to tie the national single-season record of six, by Alabama's Kyle Bryan in 1984...junior Taylor Walls was 4-for-5 with a home run, double and two singles against Jacksonville. tving his career high in hits (twice previously, last at Duke 2016).

ROSTER

Hometown / Previous Schoo	Cl	Wt	Ht.	Pos.	B-T	Name	No.
Warner Robins, Ga. / Veterans	Fr.	180	5-10	INF	L/R	Tyler Daughtry	1
Orlando, Fla. / Orangewood Christian	So.	190	6-1	OF	S/R	Jackson Lueck	2
Lakewood Ranch, Fla. / Sarasota	Fr.	190	6-0	INF	R/R	Nick Derr	3
Mechanicsville, Va. / Lee Davis	Fr.	205	6-2	RHP/INF	R/R	Justin Sorokowski	5
Holiday, Fla. / J.W. Mitchel	Jr.	210	6-4	RHP	R/R	Cobi Johnson	6
Key West, Fla. / Key Wes	Jr.	175	6-2	RHP/OF	R/R	Steven Wells, Jr.	7
Orange Park, Fla. / Trinity Christian Academy	Fr.	185	6-2	RHP/OF	R/R	J.C. Flowers	8
Cordele, Ga. / Crisp County	Jr.	180	5-10	INF	S/R	Taylor Walls	10
Ocala, Fla. / Trinity Catholic	Fr.	175	6-1	RHP	R/R	Brandon Reitz	12
Arcadia, Fla. / Port Charlotte	So.	195	5-10	OF	L/L	Donovan Petrey	13
Tallahassee, Fla. / Lincoln	So.	200	6-2	LHP/OF	L/L	Tyler Holton	14
Ocala, Fla. / Fores	Sr.	190	6-1	INF/OF	R/R	Hank Truluck	15
Orlando, Fla. / Trinity Prep	Fr.	210	6-1	С	R/R	Jared Herron	16
Tampa, Fla. / Jesui	Fr.	215	6-2	LHP	L/L	Clayton Kwiatkowski	17
Atlanta, Ga. / Holy Innocents Episcopa	RJr.	205	6-7	RHP	R/R	Ed Voyles	18
Winter Garden, Fla. / West Orange	RSo.	210	6-3	RHP	R/R	Andrew Karp	19
Winter Park, Fla. / Trinity Prep / Tallahassee CO	RJr.	530	6-5	1B	R/R	Kyle Cavanaugh	20
Satellite Beach, Fla./Melbourne Central Cath./Eastern Fla	RFr.	195	6-1	RHP	R/R	Alex Carpenter	21
Minneola, Fla. / Lake Minneola	Fr.	210	6-4	INF	L/R	Drew Mendoza	22
Tampa, Fla. / Alonso	Fr.	190	6-1	OF	R/R	Ryan Mejia	23
Chico, Calif. / Pleasant Valley / Santa Barbara CO	Sr.	165	5-9	INF	S/R	Matt Henderson	24
Tampa, Fla. / Jesui	So.	180	5-9	RHP	R/R	Ronnie Ramirez	25
Tallahassee, Fla. / North Florida Christian	So.	210	6-3	RHP	R/R	Cole Sands	26
Sarasota, Fla. / Sarasota	Jr.	190	6-3	INF	R/R	Dylan Busby	28
Atlanta, Ga. / St. Pius X Catholic / Tallahassee CO	Sr.	223	6-1	1B	R/R	Quincy Nieporte	29
Fleming Island, Fla. / The Bolles Schoo	RJr.	550	6-5	RHP	R/R	Will Zirzow	30
Miami Shores, Fla. / St. Thomas Aquinas	Sr.	175	6-3	LHP	L/L	Alec Byrd	31
Paxton, Fla. / Paxtor	Fr.	170	5-10	LHP	L/L	Grant Stewart	32
Winter Garden, Fla. / Windermere Prep	So.	225	6-6	RHP	R/R	Chase Haney	33
Cullowhee, N.C. / Smoky Mountain	So.	205	6-3	С	S/R	Cal Raleigh	35
Lynn Haven, Fla. / Mosle	RFr.	170	6-0	RHP	R/R	Dillon Brown	36
Fleming Island, Fla. / Fleming Island / Seminole State	Jr.	550	6-2	LHP	L/L	Rhett Aplin	38
Atlanta, Ga. / Holy Innocents Episcopa	Sr.	205	6-7	RHP	R/R	Jim Voyles	42
Rockledge, Fla. / Rockledge	Fr.	180	5-11	LHP/OF	L/L	Drew Parrish	43
Lakeland, Fla. / George Jenkins	Jr.	207	6-1	RHP	R/R	Drew Carlton	46
Weaverville, N.C. / North Buncombe / Walters State CO	Sr.	220	6-2	С	R/R	Bryan Bussey	53

COACHING STAFF

- 11 Head Coach: Mike Martin 38th Season/Florida State (1966)
- 44 Associate Head Coach: Mike Bell 6th Season/Florida State (1996)
- 4 Assistant Coach: Mike Martin, Jr. 20th Season/Florida State (1995)
- 41 Volunteer Assistant Coach: Clyde Keller 2nd Season/Florida State (1990)

PRONUNCIATION GUIDE

ı	LUGINOMOTALION GOIDE						
	Jackson LUECK	Luke					
	Justin SOROKOWSKI	Sore-o-cow-ski					
	Brandon REITZ	Rights					
	Donovan PETREY	Pee-tree					
	Jared HERRON	Hair-in					
	Clayton KWIATKOWSKI	Quit-cow-ski					
	Ryan MEJIA	Muh-he-uh					
	Quincy NIEPORTE	Knee-port-e					
	Will ZIRZOW	Zeer-zow					
	Chase HANEY	Hay-knee					
	Rhett APLIN	App-lin					
	Bryan BUSSEY	Bus-E					
ı							

2017 INFORMATION	
Average (3.00 plate app/game)	
Rhett Aplin	.338
Quincy Nieporte	.307
Nick Derr	.295
J.C. Flowers	.279
<u>Hits</u>	
Rhett Aplin	24
Quincy Nieporte	23
Cal Raleigh	55
Dylan Busby	21
RBIs	
Quincy Nieporte	34
Taylor Walls	50
J.C. Flowers	18
Dylan Busby	17
ERA (min. 1 IP/game)	
Tyler Holton (28.2 IP)	2.20
Cole Sands (22.2 IP)	3.91
Andrew Karp (26.1 IP)	4.10
Drew Parrish (22.2 IP)	5.16

2017 QUICK FACTS

Tallahassee, FL Location Nickname Seminoles Garnet & Gold Colors 41.773 Enrollment John Thrasher President Athletics Director Stan Wilcox Conference Atlantic Coast Home Field Dick Howser Stadium Capacity 6,700 Surface Natural Grass LF-340, CF-400, RF-320 Dimensions 365-LC; 360-RC Ht of Wall - 10'; Ht of RF Screen - 30' Letterwinners R/L 22/11 Position Starters R/L 10/4 Pitcher R/L 12/7 2813-1049-10 (70) All-Time Record (Yrs) All-Time ACC Record (Yrs) 462-200-0 (25) All-Time NCAA Record (Yrs) 184-121-0 (54) Years in NCAA Regional (Last) 54 (2016) All-Time CWS Record (Yrs) 28-42-0 (21) Last CWS Appearance 2012

MEDIA INFORMATION

Baseball SID Steven McCartney
Phone Number 850.644.3920
Fax Number 850.644.3820
Cell Phone 850.322.6711
Press Box Number 850.644.1553
Email Address smccartney@fsu.edu
Athletic Website seminoles.com

INTERVIEW POLICY

All player and coach interviews must be arranged through the FSU Sports Information Office. On game days, coach Martin and requested players will be available to the media after the game and following a 10-minute cooling off period. Interviews will take place in the Tradition Room at Dick Howser Stadium.



HEAD COACH MIKE MARTIN

38th season as Head Coach | 43rd season coaching at FSU | 45th season at Florida State

- » Born: February 12, 1944, in Charlotte, N.C.
- » High School: Garinger HS, Charlotte, N.C.
- » Playing Experience: Wingate Junior College - 1963-64 Florida State - 1965-66
- » Family:

Wife - Carol; Children - Mary Beth, Mike Jr., Melanie Grandchildren - Hannah Elizabeth, Tyler, Thomas Joseph (T.J.), Lexi

THE WINNINGEST ACTIVE COACH IN COLLEGE BASEBALL. MARTIN...

- » was inducted into the American Baseball Coaches Association Hall of Fame January 5, 2007
- was inducted into the Florida Sports Hall of Fame in 2005
- » has 24 50-win seasons (no other coach at FSU has one)
- » owns the highest career winning percentage among active DI collegiate coaches (.738)
- » owns the second-most wins all-time in NCAA Division I baseball history and most among active coaches (1,913)
- » has led Florida State to 37 consecutive NCAA Regional appearances
- » has taken the Noles on 15 trips to the College World Series
- » has overseen 17 conference championships (11 Metro Conference, 6 Atlantic Coast Conference 95, 97, 02, 04, 10, 15)
- » coached eight consecutive ACC Atlantic Division Championships (2007-2014) including setting the school record for the most conference wins in a season with a 24-6 mark in 2008 6 2012
- » produced 19 first round draft picks with 17 coming since 1990. Overall, Martin has coached 49 of FSU's 69 players that have reached the Major Leagues
- » coached 89 All-Americans, 125 All-ACC selections and a record four Golden Spikes winners
- » is a seven-time ACC Coach of the Year 1996, 1998, 1999, 2001, 2007, 2009, 2012
- » is a six-time Metro Conference Coach of the Year
- » garnered Baseball America College Coach of the Year honors for the first time in his career in 2012
- » has led FSU to a top 15 final national ranking 32 times in 37 years as FSU head coach
- » was named to FSU's list of 100 distinguished graduates in celebration of the FSU Alumni Association centennial

WINNINGEST ACTIVE COACHES...(as of March 23, 2017)

(Minimum five years as a Division I head coach; includes record at four-year colleges only.)

		DV PERCENTAGE				
	COACH, TEAM	YRS.	WON	LOST	TIED	PCT.
1.	Mike Martin, Florida St.	38	1,913	678	4	.738
2.	Mike Fox, North Carolina	34	1,352	492	5	.732
3.	Brian O'Connor, Virginia	14	613	228	2	.728
4.	Dan McDonnell, Louisville	11	475	192	0	.713
5.	Wayne Graham, Rice	26	1,120	483	0	.699
6.	Jim Morris, Miami (FL)	36	1,545	674	4	.696
7.	Jim Schlossnagle, TCU	16	656	306	0	.682
8.	Kevin O'Sullivan, Florida	10	410	197	0	.675
9.	Gary Gilmore, Coastal Carolina	28	1,112	549	5	.669

		by VICTORIES			
	COACH, TEAM	YRS.	WON	LOST	TIED
1.	Mike Martin, Florida St.	38	1,909	673	4
2.	Mark Marquess, Stanford	41	1,596	867	7
3.	Jim Morris, Miami (FL)	36	1,545	674	4
4.	Mike Fox, North Carolina	34	1,352	492	5
5.	Paul Mainieri, LSU	35	1,343	679	7
6.	John Anderson, Minnesota	36	1,219	832	3
7.	Keith Guttin, Missouri St.	35	1,190	745	0
8.	Danny Hall, Georgia Tech	30	1,181	601	1
9.	Wayne Graham, Rice	26	1,120	483	0

MARTIN AT FSU

	141	MINITIN M	
PLAY	ER		
Year	W-L-T	Pct.	Postseason
1965	32-11-1	.739	College World Series
1966	39-13	.750	NCAA Regionals
Total	71-24-1	.745	Hommoglonais
ASST	. COACH		
Year	W-L-T	Pct.	Postseason
1975	49-10	.831	College World Series
<u>1976</u>	40-16	.714	NCAA Regionals
1977	37-13	.740	<u></u>
1978	44-18	.710	NCAA Regionals
1979	43-17-1	.713	NCAA Regionals
<u>Total</u>	213-74-1	.741	
ПЕУП	COACH		
	W-L-T	Dot	Dontoonen
Year		Pct.	Postseason
1980	51-12	.809	College World Series
1981	56-23	.709	NCAA Regionals
1982	<u>56-17-1</u>	.764	NCAA Regionals
1983	55-18-1	.750	NCAA Regionals
1984	55-29	.655	NCAA Regionals
1985	59-23	.720	NCAA Regionals
1986	61-13	.824	College World Series
<u>1987</u>	55-18	.753	College World Series
1988	50-18-1	.732	NCAA Regionals
1989	54-18	.750	College World Series
1990	57-15	.792	NCAA Regionals
1991	57-14	.789	College World Series
1992	49-21	.700	College World Series
1993	46-19	.708	NCAA Regionals
1994	53-22	.706	College World Series
1995	53-16	.768	College World Series
1996	52-17	.754	College World Series
1997	50-17	.746	NCAA Regionals
1998	53-20	.726	College World Series
1999	57-14	.800	College World Series
<u>2000</u>	53-19	.736	College World Series
2001	47-19	.712	NCAA Super Regionals
5005	60-14	.811	NCAA Super Regionals
2003	54-13-1	.801	NCAA Super Regionals
2004	45-23	.662	NCAA Super Regionals
2005	53-20	.726	NCAA Super Regionals
2006	44-21-0	.676	NCAA Regionals
2007	45-13	.776	NCAA Regionals
2008	54-14	.794	College World Series
2009	45-18	.714	NCAA Super Regionals
2010	48-20	.706	College World Series
2011	46-19	.708	NCAA Super Regionals
2012	50-17	.746	College World Series
2013	47-17	.734	NCAA Super Regionals
2014	43-17	.717	NCAA Regionals
2015	44-21	.677	NCAA Super Regionals
2016	41-22	.651	NCAA Super Regionals
2017	15-7	.682	-
Total		1913-678-4	.738
FSU Tot	tals	2197-776-6	.738

MARTIN (CONT.)

11 GETS WIN NO. 1.900

- » Florida State head coach Mike Martin won the 1,900th game of his 38-year career in FSU's 11-3 win over VCU on February 19.
- » For perspective, if a head coach started coaching today and went 56-0 each season (the maximum number of regular season games a team can play under current NCAA rules), it would take almost 34 seasons for a coach to get 1,900 career wins.
- » Martin becomes just the second coach in NCAA history to reach 1,900 career wins and the first to do so at one program. In fact, Martin is just 34 games away from participating in his 3,000th FSU baseball game - 96 as a player (1965-66), 288 as assistant coach (1975-79) and 2,595 as head coach (1980-present).
- » Here is a look at the other milestone wins of Martin's illustrious career:

OI IVI	ar cirro illaoci loao carcor.	
Win	Score	<u>Date</u>
1	FSU 9, Miami 8	2/24/80
100	FSU 5, Valdosta St. 3	4/27/81
500	FSU 8, Georgia Southern 1	4/20/83
300	FSU 17, Southern Miss 6	3/23/85
400	FSU 8, Samford 7	2/18/87
500	FSU 8, Arizona State 3	2/5/89
600	FSU 4, Cincinnati 1	5/13/90
700	FSU 3, Miami 2	4/26/92
800	FSU 15, Furman O	4/24/94
900	FSU 4, Jacksonville 1	4/10/96
1000	FSU 4, Jacksonville 3	4/8/98
1100	FSU 17, Duke O	3/10/00
1200	FSU 4, Appalachian State 2	3/13/02
1300	FSU 4, Oral Roberts 3	2/22/04
1400	FSU 12, Minneosta 4	2/25/06
1500	FSU 17, Georgia Tech 8	3/16/08
1600	FSU 9, Virginia Tech 6	4/4/10
1700	FSU 8, Georgia Tech 4	4/8/12
1800	FSU 4, Wake Forest 3 (13 inn)	4/21/14
1900	FSU 11, VCU 3	2/19/17

MARTIN VS. 2017 OPPONENTS

	5 /	
<u>Opponent</u>	Record	in 2017
VCU	2-1	2-1
USF	48-15	0-1
Samford	21-1	3-0
Jacksonville	86-24	5-0
Oakland	6-0	3-0
UCF	34-6	2-0
Boston College	30-5	2-1
Florida	76-69	0-1
Florida Gulf Coast	7-4	0-1
Virginia Tech	42-14	1-2
Notre Dame	<i>8-</i> 7	0-0
North Carolina	53-25	0-0
NC State	65-25	0-0
Clemson	53-52-1	0-0
Stetson	28-4	0-0
Miami	97-101-3	0-0
Virginia	51-27	0-0
Pacific	0-0	0-0
Wake Forest	70-19	0-0
Louisville	20-4	0-0

OPP. NOTES vs. ND

AGAINST THE FIGHTING IRISH

- » Florida State and Notre Dame have met 18 times, with FSU holding an 11-7 advantage.
- » Since Notre Dame joined the ACC prior to the 2014 season, the home team has won every game of the series.
- » In 2014, FSU won all three games in Tallahassee - 8-7 (12) on Friday and 11-2 and 4-3 in a Sunday doubleheader.
- » In 2015 in South Bend, Notre Dame swept the Seminoles and held FSU to four total runs in three games - 5-2, 4-1, 2-1.
- » Those were the first three games of the series played at Notre Dame.
- » Last year, FSU again swept the Fighting Irish in Tallahassee in April - 12-6, 7-6 (12) and 11-6.
- » Prior to Notre Dame joining the ACC, the teams had met nine times, including five in the postseason.
- The teams split a pair of regional games in Tallahassee in 1993, and Notre Dame won two of three games in Tallahassee in the 2002 Super Regionals.
- » In 1998, the teams opened the season in Orlando, with Notre Dame winning 10-1. Prior to a 3-0 loss to VCU this season, it was the last time that FSU lost its season opener.

AGAINST MIK AOKI

- » Prior to joining Notre Dame before the 2011 season, ND coach Mik Aoki was the head coach at Boston College for four seasons (2007-10).
- » FSU head coach Mike Martin is 17-6 against Aoki - 11-3 at Boston College and 6-3 at Notre Dame.

NOTRE DAME TEAM LEADERS

Category	Player	Value
Average	Matt Vierling	352
Runs	Kyle Fiala	15
Hits	Matt Vierling	25
	Nick Podkul	25
Home Runs	Matt Vierling	3
	Kyle Fiala	3
	Matt Vierling	
Walks	Matt Vierling	10
	Jake Shepski	
	Nick Podkul	
Stolen Bases	Cole Daily	7
	Brad Bass	
Wins	Scott Tully	2
	Matt Vierling	
	Brad Bass	
Hits Allowed	Brad Bass	29
Runs Allowed	Peter Solomon	18
	Brad Bass	
Walks	Brandon Bielak	20

ACC/NCAA

<u> 5tandings - 3/23</u>			
Atlantic	ACC	Overall	
Louisville			
Clemson	5-1	17-4	
Wake Forest	4-2	16-6	
Florida State	3-3	15-7	
NC State	3-3	12-10	
Notre Dame	2-4	7-12	
Boston College	1-5	7-11	
3			

<u>Coastal</u>	ACC	Uverali
North Carolina		
Virginia Tech	3-3	14-9
Duke	3-3	12-11
Miami	3-3	10-11
Virginia	2-4	17-5
Georgia Tech	2-4	12-7
Pitt		

ACC Player of the Week Tyler Holton......Pitcher......2/27 Tyler Holton.......Pitcher.....3/6

<u>Team Statistics - 3/23</u>			
Category	NCAA	ACC	Value
Base on Balls	1	1	153
Batting Average	122	8	.270
Complete Games	-	-	-
Double Plays	157	10	13
Double Plays per game	213	12	.59
Doubles	116	9	34
Doubles per game	187	11	1.55
Earned Run Average	71	5	3.80
Fielding Pct.	105	7	.970
Hit Batters	34	3	25
Hit by Pitch	8	2	36
Hits	85	7	197
Hits Allowed per nine innings	44	4	7.93
Home Runs	23	5	22
Home Runs per game	34	5	1.00
On-Base Pct.	16	3	.413
Runs	9	2	184
Sacrifice Bunts	129	7	10
Sacrifice Flies	5	3	15
Scoring	12	3	8.4
Shutouts	15	2	3
Slugging Pct.	87	8	.418
Stolen Bases	45	6	28
Stolen Bases per game	73	7	1.27
K-to-BB Ratio	16	2	3.21
Strikeouts per nine innings	15	2	10.0
Triple Plays	-	-	-
Triples	122	7	4
Triples per game	177	9	.18
WHIP	32	4	1.23
WL Pct.	49	6	.682
Walks Allowed per nine innings	43	5	3.11

<u>Individual</u> -Top 50 Nationally				
Category	Name	NCAA/ACC	Value	
Base on Balls	Taylor Walls	1/1	26	
	Tyler Daughtry	1/1	26	
	Nick Derr	34/6	18	
Base on Balls per game	Taylor Walls	3/2	1.18	
	Tyler Daughtry	3/2	1.18	
Games Started	Tyler Holton	26/1	5	
	Andrew Karp	26/1	5	
	Cole Sands	26/1	5	
Hits All. per 9 IP	Tyler Holton	24/3	4.71	
Home Runs	Quincy Nieporte	28/8	6	
Pitching Apps.	Chase Haney	20/3	12	
Runs	Taylor Walls	5/1	30	
RBI	Quincy Nieporte	1/1	34	
RBI per game	Quincy Nieporte	2/1	1.62	
Runs per game	Taylor Walls	8/2	1.36	
Strikeouts	Tyler Holton	20/2	43	
K per 9 IP	Tyler Holton	13/3	13.50	
Wins	Tyler Holton	12/1	4	
WHIP	Tyler Holton	4 <u>1</u> /4	.84	

GAME NOTES vs. NOTRE DAME

FLOWERS WALK-OFF BEATS JU

- For the first time this season, FSU won on a walk-off hit when freshman J.C. Flowers' two-run single capped FSU's comeback vs. Jacksonville (10-9).
 The Seminoles trailed 7-0 after the top of the first
- » The Seminoles trailed 7-0 after the top of the first inning, the second time this year that FSU rallied from a 7-0 deficit (Oakland, 3/3).
- » Against the Dolphins, the FSU bullpen allowed just one earned run in 8.1 innings, striking out 8 without walking a batter.

7-R 1st = WINNING RECORD

- » Tuesday's game against Jacksonville was the fifth time in school history that FSU has allowed seven runs in the first inning, and the Noles are amazingly 3-2 in those games.
- The 7 runs allowed are the most in school history in a first inning, and was done most recently in 2010 against NC State.

<u>Date</u>	Opponent	After 1	<u>Score</u>
3/21/17	Jacksonville	1-7	W, 10-9
5/16/10	NC State	0-7	W, 12-9 (7)
2/8/02	Stanford	0-7	L, 3-9
3/6/84	UNLV	4-7	L, 9-14
4/29/52	Fla. Southern	4-7	W, 22-11

NIEPORTE SETS SLAM RECORD

- With a grand slam in each of the first two games at Virginia Tech (3/17-18), senior Quincy Nieporte set an FSU record with his fourth grand slam this season.
- Q also leads the country in grand slams only two other players have even two grand slams in Division I.
- The national record for grand slams in a season is 6, by Kyle Bryan of Alabama in 1984.
- » Nieporte also had six RBI's in the game at Virginia Tech (3/18), a new season high and one shy of his career high of 7 at UCF in 2015, when he hit his only grand slam prior to this season.
- With his fourth grand slam, he passed five other Seminoles that previously had three in a season:

Year	Player	Grand Slams
2017	Quincy Nieporte	4
2012	Seth Miller	3
2008	Buster Posey	3
2006	Dennis Guinn	3
1996	Jeremy Morris	3
1996	J.D. Drew	3

KARP SETS RECORD WITH 11 K's

- » For the third time this season, a Florida State pitcher hit double digit strikeouts.
- » Against Florida (3/14), sophomore Andrew Karp struck out 11 Gator batters, topping his career-high of nine from his first start this season (USF, 2/21).
- » He joins Tyler Holton (13 vs. Oakland, 11 vs. Samford) with 10+ strikeouts in a game this season.
- » Before this year, the last time an FSU player had double-digit strikeouts was Mike Compton against Coastal Carolina in 2015.
- » Karp is just the 10th FSU pitcher, and first since 1996, to record at least 11 strikeouts against the Gators:

<u>Date</u>	Player S	<u>Strikeouts vs. UF</u>
3/14/17	Andrew Karp	11
2/29/96	Randy Choate	11
3/10/90	Ricky Kimball	13
3/1/75	Danny O'Brien	14
5/24/68	Steve Mastin	12
5/20/67	Wayne Vincent	11
5/29/64	Marty Howell	11
3/28/59	Frank Davis	14
6/7/58	Frank Slusser - NCAA Tourr	
4/6/57	Jerry Boxer	13

GAMES WITHOUT A WALK

- » Florida State leads the nation in walks this season with 153, so it is very rare that the Seminoles do not record a walk.
- » Against Florida (3/14), the Seminoles were held without a walk for the first time this season and just the fifth time since 2013.
- The game against the Gators was the first in that span that the Seminoles did not win:

Date	Opponent	Score
3/14/17	at Florida	L, 0-1
5/8/16	Bowling Green State	W, 6-1
4/7/15	Florida Gulf Coast	W, 5-0
5/17/13	Clemson	W, 2-1
3/3/13	Villanova	W, 2-1

GAMES WITHOUT ALLOWING BB

- In the same game that FSU did not draw a walk at Florida (3/14), Andrew Karp and Chase Haney combined to not allow a walk as well.
- to not allow a walk as well.

 Note: Andrew Karp went 7.0 innings, striking out 11 and not walking any. Chase Haney pitched the eighth inning without allowing a walk.

 It is the second time this season, and the fifth time
- » It is the second time this season, and the fifth time in three seasons, that the Florida State pitching staff has not allowed a walk.
- » Drew Carlton, FSU's closer, pitched a complete-game shutout of the Gators in last season's Super Regional, striking out nine and walking zero:

Date	Opponent	Score
3/14/17	at Florida	L, 0-1
2/17/17	VCU	L, 0-3
6/11/16	at Florida (Super Regional)	W, 3-0
3/14/15	Wake Forest	W, 12-2
3/3/15	USF	W, 24-1

LARGEST ACC SHUTOUT SINCE '03

- » FSU's 13-0 win in the second game of a doubleheader vs. Boston College (3/11) was the largest ACC shutout for FSU since 2003 against Duke (also 13-0).
- » It is the fifth straight season that Florida State has shut out Boston College, including the only game played in 2016 (3-0 at BC).
- It was the seventh time since joining the league in 1992 that FSU has scored more than 10 runs in a shutout of an ACC opponent:

<u>Date</u>	Upponent	<u>Score</u>
3/10/00	Duke	FSU, 17-0
3/11/17	Boston College	FSU, 13-0
5/22/03	Duke	FSU, 13-0 (ACC Tourn.)
5/26/06	Virginia	FSU, 11-0 (ACC Tourn.)
3/23/00	Maryland	FSU, 11-0
3/24/00	Maryland	FSU, 11-0
3/17/93	Virginia	FSU, 11-0

DERR TIES SCHOOL RECORD

- Freshman Nick Derr tied a school record after getting hit by three pitches against Boston College in the second game of a doubleheader (3/11).
- Twelve other players are tied for the single-game high nationally this season with three HBPs.
- » He is the fourth player in school history to get hit by three pitches, and the third player in the last four years to earn the honor:

Date	Player w/ 3 HBP	Opponent
3/11/17	Nick Derr	Boston College
3/3/15	Hayden Kelly	USF
2/15/14	Justin Gonzalez	Niagara
3/6/01	Karl Jernigan	St. Joseph's

NOLES LEAD NATION IN WALKS

- With seven walks in the series against Virginia Tech (3/17-19), Tyler Daughtry joins Taylor Walls as the national leader in walks with 26.
- Daughtry and Walls are the only teammates in the country with 20 walks each.
- » As a team, Florida State's 153 are the most in the country, and only four other teams have more than 130.

	Team	Games	Walks
1.	Florida State	22	153
2.	Missouri	21	139
3.	Mercer	23	137
4.	UTRGV	24	136
5.	Vanderbilt	22	135

NOLES ON THE BASEPATH

- Florida State opened the year a perfect 27-for-27 on the basepaths before being caught twice at Virginia Tech.
- » Dylan Busby and Nick Derr each lead the team with five stolen bases (5-for-5).

9-GAME WINNING STREAK

- The Seminoles had a nine-game winning streak snapped against Boston College (3/10).
- » It was FSU's longest winning streak since an 11-game stretch early in the 2015 season.

HOLTON IN ELITE COMPANY

- » Tallahassee native Tyler Holton continues to show why he is one of the top pitchers in college baseball this season, with a 2.20 ERA and 4-0 record in five starts.
- Against Oakland (3/4), Holton struck out 13 batters in just six innings of work without allowing a walk. He set a career-high in strikeouts for the second consecutive week after having 11 against Samford (2/25).
 Holton also became the first Nole with 13 K since Luke
- » Holton also became the first Nole with 13 K since Luki Weaver had 14 against Troy in the 2013 NCAA Regionals. He is the first Seminole with consecutive games of 10+ K's since Sean Gilmartin in 2011.
- » Andrew Karp struck out 11 batters at Florida (3/14). A look at the last six times a Seminole reached double-digit strikeouts:

Date	Pitcher	K's	Opponent
3/14/17	Andrew Karp	11	Florida
3/4/17	Tyler Holton	13	Dakland
2/25/17	Tyler Holton	11	Samford
5/2/15	Mike Compton	11	Coastal Carolina
5/1/15	Boomer Biegalski	12	Coastal Carolina
3/7/15	Boomer Biegalski	10	Boston College

ZIRZOW WOWS VS. KNIGHTS

- » At UCF (3/8), redshirt junior Will Zirzow pitched a career-high five innings, allowing just one hit while striking out a career-high seven in earning the win in a 5-0 shutout.
- Only two batters reached base against Big Z a single that was erased on a pickoff, and a strikeout that reached on an error that was then erased on a double play.
- » Zirzow's previous career highs in innings and strikeouts came in last year's ACC Championship Game against Clemson (4.1 innings, 6 strikeouts).

NOLES SCORE 44 vs. OAKLAND In three games against Oakland (3/3-5), the Seminoles

- In three games against Oakland (3/3-5), the Seminoles outscored the Golden Grizzlies 44-17 and scored 10+ runs in each game of the series.
- » It was the first time since 2010 against Hofstra that FSU scored in double-digits in each game of a threegame series. That season, FSU accomplished the feat each of the first two weekends of the season, against Georgia State and Hofstra.
- » Against Samford (2/24-26), FSU scored 37 runs in a three-game sweep.

CARLTON MOVES TO BULLPEN - 2-for-2 on SAVES

- » Florida State's Opening Day starter, junior Drew Carlton, was named the team's closer after four games in 2017.
- » Čarlton made his first relief apperance of the year against Samford (2/26) in a non-save situation.
- » Against Jacksonville (2/28), the Lakeland native was perfect for the final two innings in picking up his first career save in FSU's 6-5 win over the Dolphins.
- The game against Jacksonville was Carlton's 38th career appearance, but just his eighth out of the bullpen.
- » At UCF (3/7), Carlton again entered in the eighth inning and was perfect against all six batters faced, closing out FSU's 5-2 win. In two save situations this year, he has yet to allow a baserunner.
- » In 2016, Carlton started all 17 of his appearances, finishing with an 8-3 record and 3.94 ERA.
- Carlton got his first win of 2017 by pitching a perfect ninth inning against Jacksonville (3/21), and FSU rallied to win in the bottom of the 9th.

PARRISH SHINES IN FIRST START

 Freshman Drew Parrish allowed just two hits and a run while striking out six in six innings in his first career start vs. Samford (2/26).

— SEMINOLES.COM —

GAME NOTES

» He is the ninth current Seminole to start a game. Here is a look at how other Noles fared in their first career start.

Pitcher		First Start
A Byrd (L vs. UCF)	2014	2.1 IP, 4 H, 4 ER, 2/2 K/BB
D Carlton (W vs. USF)	2015	5.0 IP, 5 H, 0 ER, 5/0 K/BB
C Johnson (W vs. Oak)	2015	5.0 IP, 2 H, 0 ER, 6/2 K/BB
E Voyles (L vs. Wake)	2015	1.2 IP, 3 H, 0 ER, 2/0 K/BB
J Voyles (ND vs. USF)	2015	1.1 IP, 2 H, 3 ER, 2/3 K/BB
T Holton (L vs. JU)	2016	3.0 IP, 9 H, 4 ER, 2/2 K/BB
A Karp (W vs. Stetson)	2016	5.0 IP, 3 H, 1 ER, 1/0 K/BB
C Sands (W vs. RIU)	2016	5.0 IP, 2 H, 0 ER, 6/1 K/BB
D Parrish (W vs. Sam)	2017	6.0 IP, 2 H, 1 ER, 6/0 K/BB

PITCHING SHINES TO BEGIN YEAR

- FSU pitching has already registered three shutouts this season - against Samford (8-0), UCF (5-0) and Boston College (13-0). That matches the number of shutouts from 2016 in 65 games.
- » For just the fourth time in school history, the Seminoles allowed no more than four runs in any of the first seven games of a season.
- The four times FSU has allowed four or fewer runs in each of the first seven games:

<u>Year</u>	Streak	Runs allowed in streak
2017	7 games	20
2011	8 games	14
1992	10 games	20
1975	11 games	18

NEWCOMERS IMPRESS

- Seven Seminoles made the first appearances of their careers in the opening series against VCU, and 10 have played this season.
- With Jackson Lueck missing both games at UCF with an injury, the entire Seminole outfield was composed of freshmen: LF Tyler Daughtry (first start in the field), CF J.C. Flowers, and RF Nick Derr.
- Five players Nick Derr (LF), Rhett Aplin (LF), J.C. Flowers (CF), Kyle Cavanaugh (DH), Tyler Daughtry (DH) made the first starts of their career in the opening series against VCU.

NOLES ON THE ROAD

- » The Seminoles won at Jacksonville, 6-5, in its first road game of the season before sweeping UCF in two road games earlier this week.
- » Under head coach Mike Martin, the Seminoles have started 3-0 or better on the road eight times now, most recently in 2014 (5-0).
- FSU is 9-2 since 2007 in the first road game of a season, including a 3-1 mark against Jacksonville:

Year	Opponent	Score
2017	at Jacksonville	W, 6-5
2016	at USF	W, 12-4
2015	at Jacksonville	L, 3-5
2014	at Jacksonville	W, 12-6
2013	at Florida	W, 4-1
2012	at UCF	W, 7-6
2011	at Georgia	W, 6-5
2010	at Jacksonville	W, 2-0
2009	at Auburn	L, 9-10
2008	at Auburn	W, 7-5
2007	at Florida	W. 14-6

WALLS NAMED ALL-AMERICAN

- Taylor Walls, one of the top shortstops in the country, was named the 43rd first team All-American in school history after earning the honor by Baseball America.
- The Cordele, Ga., native started all 63 games for Florida State in 2016 and became just the third first team All-American shortstop at FSU, joining Dick Howser (1957-58) and Stephen Cardullo (2009).
- Walls also earned third team marks from NCBWA and D1Baseball.com. Walls led FSU with 72 runs scored (No. 2 in the country) and had a .355 average on 88 bite
- » Over the past summer, Walls played for the USA Collegiate National Team, leading the team with a .405 on-base percentage in 19 games.
- » To begin 2017, Walls has four doubles, a triple and three home runs. He ranks fifth nationally with 30 runs scored and leads the nation in walks with 26.

NOLES PLAY SUMMER BALL

Thirteen current Seminoles played summer ball throughout the country this season, including shortstop Taylor Walls and pitcher Cole Sands on the Team USA Collegiate National Team. Sands joined the team during the trip to Taiwan, while Walls played in 19 games in Cuba, Taiwan, Japan, and California.

games in caba, raiwan, sapan, ana camornia.
<u>Player Team</u>
Dillon Brown Winchester Royals
0-2, 4.37 ERA, 9 G, 29 K, 35 IP
Chase Haney Amsterdam Mohawks
2-1, 4 SV, 0.76 ERA, 23.2 IP - All-League
Tyler Holton Falmouth Commodores
1-1, 5.53 ERA, 14 K, 13 IP; 3-19 hitting
Cal Raleigh Harwich Mariners
.204, 27 G, HR, 9 RBI, 8 BB
#66 Prospect in Cape Cod (D1Baseball)
Cole Sands Falmouth Commodores
2-0, 18/5 K/BB, 14 IP
#21 Prospect in Cape Cod (D1Baseball)
.322, 4 HR, 10 2B, 12 RBI, 16 R, 9 SB - All-League
#4 Prospect in Cape Cod (D1Baseball)
#34 Prospect in Cape Cod (Baseball America)
Andrew Karp Chattam Anglers
1-3, 3.98 ERA, 6 GS, 22/4 K/BB
Taylor Walls Team USA
19 G, 14 GS, .415 OBP, 4 RBI, 14 BB, 1.000 FPCT
#14 Prospect on Team USA (Baseball America)
#16 Prospect on Team USA (D1Baseball)
Steven Wells Santa Barbara Foresters
1-0, 0.00 ERA, 11/2 K/BB, 9.2 IP
Brian Bussey Santa Barbara Foresters
.213, 10 H, 47 AB, 4 RBI, 2 BB, 18 G
Alec Byrd Cotuit Kettleers
2 SV, 1.62 ERA, 16.2 IP, 9 G, 23/5 K/BB
Matt Henderson Santa Barbara Foresters
0.00 0.00 1.00 12.007 12.00 7.00 40.00

MLB SPRING TRAINING BEGINS

Quincy Nieporte

With major league rosters reporting for spring training in Florida and Arizona, a number of former Seminole stars are trying to make major league rosters.

.349, 3 2B, 1 3B, 17 RBI, 17 BB, 7 SB - All-Star

.275, 54 G, 5 2B, 7 HR, 40 RBI, 27 BB, 12 K

Green Bay Bullfrogs

- At the end of 2016, 10 Seminoles were playing in the major leagues, including three who made their first appearance in 2016: P Luke Weaver for the Cardinals, P Robby Scott for the Red Sox, and OF Stephen Cardullo for the Rockies.
- » In the minor leagues, 20 former Seminoles were on active rosters at the end of 2016, including John Sansone, an eighth round pick in last year's draft by the Cincinnati Reds.
- » Free agent Ben DeLuzio is with the Arizona Diamondbacks organization.
- In total, 69 players in Florida State history have played in the Major League's, including 49 under head coach Mike Martin.
- The first player to reach the major's from Florida State was Dick Howser, the 1961 American League Rookie of the Year.

PRESEASON ACCOLADES

- » Florida State entered the 2017 season as a consensus Top 5 program, ranking anywhere from second (Baseball America) to ninth (Collegiate Baseball). Collegiate Baseball is the only poll of the six where FSU is not ranked in the top five.
- » Individually, four different Seminoles earned All-America honors, led by shortstop Taylor Walls. Walls earned honors from four different organizations, including first team honors from Collegiate Baseball and the NCBWA.
- » Collegiate Baseball: FIRST TEAM Taylor Walls and Dylan Busby
- Perfect Game: THIRD TEAM Taylor Walls and Cal Raleigh
 Baseball America: SECOND TEAM Dylan Busby; THIRD TEAM - Taylor Walls
- NCBWA: FÍRST TEAM Taylor Walls and Dylan Busby;
 THIRD TEAM Cal Raleigh and Jackson Lueck
 D1Baseball.com: SECOND TEAM Taylor Walls and Cal
- D1Baseball.com: SECOND TEAM Taylor Walls and Ca Raleigh

RECORD BROKEN DOWN...

NECOND DIVO		
0 "	<u>2017</u>	<u>2016</u>
Overall		
Home		
Away		
Neutral		
vs. Ranked Teams		
On TV		
On Internet		
ACC		
ACC Home		
ACC Away	1-5	b-/
vs. ACC (non-conference)	U-U	3-1
vs. Atlantic-10		
vs. American		
vs. Atlantic Sun		
vs. Big East		
vs. Big XII		
vs. Colonial Athletic		
vs. Conference USA		
vs. Horizon		
vs. MAAC		
vs. SEC		
vs. SoCon		
vs. SWAC		
vs. Sun Belt		
Extra Innings		
Morning Start	0-0	1-2
Afternoon Start	15-9	19-10
Evening Start		
In Florida		
In Massachusetts		
In North Carolina		
In Pennsylvania		
In South Carolina	U-U	1-5
In Virginia	1-5	U-U
On Monday	U-U	0-2
On Tuesday	3-2	4-5
On Wednesday	1-1	5-2
On Thursday	U-U	I-I
On Friday		
On Saturday		
On Sunday		
In February		
In March		
In April		
In May		
In June		
FSU scores 0-3 runs		
FSU scores 4-7 runs		
FSU scores 8 + runs		
Opp scores 0-3 runs		
Opp scores 4-7 runs		
Opp scores 8 +		
FSU homers		
Opponent homers		
FSU has more hits		
Opp has more hits		
Hits are tied		
versus LHP (Starter)		
versus RHP (Starter)		
when a reliever pitches		
In one-run games		
In two-run games	U-U	1-3
As the No. 1 team		
Against the No. 1 team	U-U	U-1

GAME NOTES

PLAYER RANKINGS

In D1Baseball.com's list of the top position players in the country, Florida State placed five different players in the Top 15 at their respective position. FSU also had players on a number of other lists from the organization, including top sophomore prospects and top freshmen.

Player	List	Ranking
Dylan Busby	First Basemen*	#5
Drew Carlton	Starting Pitchers	#73
J.C. Flowers	Outfielders	#150
	Freshmen	#70
Tyler Holton	Starting Pitchers	#101
Jackson Lueck	Outfielders	#11
	2018 Prospects	#27
Drew Mendoza	Third Basemen	#5
	Freshmen	#2
Quincy Nieporte	First Basemen*	#41
Cal Raleigh	Catchers	#2

	2018 Prospects	#9
Cole Sands	Starting Pitchers	#63
	2018 Prospects	#14
Taylor Walls	Shortstops	#2

*FSU is the only school with multiple first basemen among the Top 50 in the country

PRESEASON WATCH LISTS

- STOPPER OF THE YEAR Chase Haney GOLDEN SPIKES AWARD Dylan Busby & Taylor Walls JOHNNY BENCH AWARD Cal Raleigh

PRESEASON HONORS

- Baseball America's Top 100 draft prospects: Taylor Walls (#24) and Dylan Busby (#25)
- College Sports Madness Freshman of the Year: Drew Mendoza

FSU STARTING PITCHING: CAREER GBG

	14 • TYLER HOLTON								
2016									
Date	Opponent	ΙP	Н	R	ER	BB	SO	Result	
2/20/16	Rhode Island	4.0	1	0	0	1	6	Sv, 8-1	
2/26/16	Coll. of Charl.	3.0	1	0	0	1	2	ND	
3/1/16	Jacksonville*	3.0	9	4	4	2	2	L, 3-7	
3/8/16	at USF*	3.0	3	3	0	3	6	ND	
3/15/16	at Florida*	3.0	5	4	3	2	4	L, 0-6	
3/22/16	UCF*	2.0	3	2	1	2	4	ND	
4/6/16	Texas Tech	2.1	1	0	0	1	3	ND	
4/9/16	Louisville	3.0	2	2	5	3	5	ND	
4/12/16	Florida	0.0	0	0	0	2	0	ND	
4/19/16	Stetson*	6.0	4	2	1	1	6	W, 8-5	
4/24/16	Notre Dame	4.0	2	0	0	2	5	W, 11-6	
5/2/16	at Clemson	2.2	4	1	0	2	1	L, 3-7	
5/7/16	Bowling Green	2.0	0	0	0	3	5	ND	
5/11/16	FGCU*	5.0	7	6	4	5	6	ND	
5/21/16	Miami-2*	6.0	2	1	1	1	8	ND	
5/28/16	vs. Miami*	7.0	7	5	2	2	9	ND	
6/4/16	Southern Miss*	5.2	3	2	5	2	6	W, 7-2	
6/12/16	at Florida*	6.0	6	2	1	1	6	L, 3-4	
Totals:	2.79 ERA	67.2	60	31	21	33	84	3-4	

2017								
Date	Opponent	ΙP	Н	R	ER	ВВ	SO	Result
2/19/17	VCU*	6.0	3	2	1	1	8	W, 11-3
2/25/17	Samford*	7.0	5	0	0	3	11	W, 8-0
3/4/17	Oakland*	6.0	5	0	0	0	13	W, 12-1
3/11/17	Boston College-1*	6.0	5	1	0	5	8	W, 11-1
3/18/17	at Virginia Tech*	3.2	6	6	6	3	3	ND
Totals:	2.20 ERA	28.2	15	9	7	9	43	4-0

19 • ANDREW KARP									
2016									
Date	Opponent	ΙP	Н	R	ER	ВВ	SO	Result	
2/21/16	Rhode Island	1.0	4	3	3	1	1	ND	
3/1/16	Jacksonville	2.0	4	5	0	0	0	ND	
4/10/16	Louisville	1.0	0	0	0	0	5	ND	
4/15/16	at Wake Forest	1.0	5	4	4	1	5	ND	
4/20/16	Stetson*	5.0	3	1	1	0	1	W, 8-6	
5/7/16	Bowling Green	1.0	1	0	0	1	0	ND	
5/10/16	at Jacksonville*	1.0	5	3	3	3	0	L, 2-6	
5/21/16	Miami-1	1.1	3	0	0	0	5	ND	
6/13/16	at Florida	1.0	0	0	0	0	0	ND	
Totals:	6.91 ERA	14.1	19	13	11	6	8	1-1	
0017									
2017									
Date	Opponent	ΙP	Н	R	ER	BB	SO	Result	
2/17/17	VCU	1.2	1	0	0	0	1	ND	
2/21/17	USF*	7.0	3	0	0	0	9	ND	
2/28/17	at Jacksonville*	6.0	5	3	3	1	7	ND	
3/7/17	at UCF*	4.0	2	5	2	5	6	ND	

26.1 19 12

12

3/14/17 at Florida*

3/21/17 Jacksonville*

4.10 ERA

26 · COLE SANDS											
2016											
Date	Opponent	ΙP	Н	R	ER	ВВ	SO	Result			
2/21/16	Rhode Island*	5.0	2	1	0	1	6	W, 23-4			
2/28/16	Coll. of Charl.*	5.0	4	1	1	4	1	W, 11-2			
3/6/16	St. John's*	1.2	4	3	2	1	0	L, 1-5			
3/9/16	Toledo*	3.0	0	0	0	0	1	ND			
3/13/16	Georgia Tech*	5.1	4	3	3	3	5	W, 8-3			
3/20/16	at Pittsburgh*	4.1	4	3	1	5	2	L, 2-5			
3/29/16	vs. Florida	0.1	1	1	1	1	0	ND			
4/6/16	Texas Tech*	1.0	4	5	5	5	1	L, 4-8			
4/10/16	Louisville*	4.0	3	1	1	1	5	ND			
4/17/16	at Wake Forest*	4.0	8	4	4	3	5	L, 2-4			
4/24/16	Notre Dame*	3.1	7	5	0	0	5	ND			
5/2/16	at Clemson*	4.0	5	3	5	3	1	ND			
5/8/16	Bowling Green*	6.0	3	1	1	3	5	W, 6-1			
5/14/16	at Duke*	6.0	4	3	3	5	6	L, 1-3			
5/21/16	Miami-1*	3.1	6	5	5	1	4	L, 5-8			
5/26/16	vs. Georgia Tech*	5.0	3	1	1	1	2	W, 6-1			
6/5/16	South Alabama*	5.0	2	1	1	0	3	W, 18-6			
6/13/16	at Florida*	3.1	5	5	1	5	4	L, 0-7			
Totals:	4.13 ERA	69.2	69	43	32	33	50	6-7			
2017											
Date	Opponent	ΙP	Н	R	ER	ВВ	SO	Result			
2/18/17	VCU*	5.2	4	5	0	5	5	W, 12-3			
2/24/17	Samford*	5.0	3	5	5	5	6	W, 16-3			
3/3/17	Oakland*	3.0	7	7	3	5	5	ND			
3/10/17	Boston College*	6.0	8	5	5	1	2	L, 5-8			
0/17/17	1.10 1.1 T 1.5	- C	_	-	-	_	7	141.0.0			

pponent CU	<i>IP</i> 1.0	<u>Н</u>	<i>R</i>	ER 1	BB	SO.	Result
ĊŪ		<i>H</i>	<i>R</i>	ER 1	BB	<i>SO</i>	
	1.0	1	1	1	1	-	
			1	1	1	1	ND
SF .	0.1	0	0	0	0	0	ND
amford*	6.0	2	1	1	0	6	W, 13-4
akland*	4.0	7	5	4	5	5	ND
oston College-2*	6.0	6	0	0	5	5	W, 13-0
Virginia Tech*	5.1	8	7	7	5	7	L, 0-17
16 ERA	22.2	24	14	13	7	24	2-1
	imford* ikland* iston College-2* Virginia Tech*	umford* 6.0 ukland* 4.0 uston College-2* 6.0 Virginia Tech* 5.1	mford* 6.0 2 akland* 4.0 7 oston College-2* 6.0 6 Virginia Tech* 5.1 8	imford* 6.0 2 1 skland* 4.0 7 5 ston College-2* 6.0 6 0 Virginia Tech* 5.1 8 7	imford* 6.0 2 1 1 1 skland* 4.0 7 5 4 eston College-2* 6.0 6 0 0 Virginia Tech* 5.1 8 7 7	mford* 6.0 2 1 1 0 skland* 4.0 7 5 4 2 ston College-2* 6.0 6 0 0 2 Virginia Tech* 5.1 8 7 7 2	imford* 6.0 2 1 1 0 6 skland* 4.0 7 5 4 2 5 ston College-2* 6.0 6 0 0 2 5 Virginia Tech* 5.1 8 7 7 2 7

5.2 3

25.1 25 17

W, 9-2

3/17/17 at Virginia Tech*

L, 0-1

NΠ

0-1

3.91 ERA

HOME RUNS

SEASON										
No	Player	Date	Орр	Туре						
1	Aplin	2/18	VCU	2-R						
2	Nieporte	2/19	VCU	Solo						
	Busby									
4	Flowers	2/24	Samford	Solo						
5	Aplin	2/24	Samford	2-R						
6	Nieporte	2/25	Samford	GS						
7	Raleigh	2/28	J-Ville	Solo						
8	Nieporte	3/3	Oakland	GS						
9	Truluck	3/3	Oakland	Solo						
10	Nieporte	3/5	Oakland	Solo						
11	Busby	3/10	BC	2-R						
12	Walls	3/10	BC	2-R						
13	Flowers	3/11	BC	3-R						
14	Walls	3/11	BC	Solo						
15	Raleigh	3/17	VT	Solo						
16	Nieporte	3/17	VT	GS						
17	Busby	3/18	VT	2-R						
18	Nieporte	3/18	VT	GS						
19	Aplin	3/18	VT	2-R						
	Derr									
	Walls									
22	Raleigh	3/21	J-Ville	Solo						

		CAREER		
Player	Total	2017	2016	2015
Busby	26	3	14	9
Nieporte	18	6	5	7
Raleigh	13	3	10	
Walls	9	3	6	
Lueck	4		4	
Aplin	3	3		
Flowers	2	2		
Holton	2		2	-
Truluck	2	1	1	
Wells	2		1	1
Petrey	1		1	
Derr	1	1		-

	GI	RAND SLAMS		
Player	Total	2017	2016	2015
Nieporte	5	4		1
Busby	1		1	
Walls	1		1	-

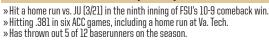
SEMINOLES.COM

PROJECTED STARTERS: vs. NOTRE DAME

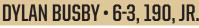






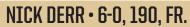






» Hit third home run at Va. Tech (3/18): 2 of 3 home runs in ACC play (Boston College).

» Batting .244 with 9 extra base hits (5 doubles, 1 triple, 3 home runs). » Tied with Nick Derr for team-high 5 stolen bases.



» Hit first career home run vs. Jacksonville (3/21); Noles rallied for 10-9 win.

» Hit by three pitches vs. Boston College; ties school record, most in a game this year.

» With the return of Jackson Lueck, moves from the outfield to second base.





TYLER DAUGHTRY • 5-10, 180, FR. » Leads the country (with Taylor Walls) with 26 walks this season.

» His .470 OBP ranks second on the team behind Nick Derr.

» Game-winning RBI single at Jacksonville (2/28); first career RBI.



TAYLOR WALLS • 5-10, 180, JR.

» Ranks fifth nationally with 30 runs scored.

» Ranks first nationally (with Tyler Daughtry) with 26 walks. » Three HRs on the year, including one vs. JU (4-for-5, HR, 2B, two 1B).



JACKSON LUECK · 6-1, 190, SO.

» Against JU (3/21), made first start since final Oakland game (3/3).

» Recorded a pair of hits and RBIs against the Dolphins; scored game-winning run.

» Career-high five RBI's earlier this season against Samford (2/26).



J.C. FLOWERS • 6-2, 185, FR.

» Walk-off two-run, two-out single vs. Jacksonville; capped FSU win (down 7-0).

» Has two triples on the season; only Seminole with more than one.

» Has started every game this season in centerfield.



RHETT APLIN • 6-2, 220, JR.

»Four hits, runs and RBI's vs. Samford (2/24), including second career HR.

» Had FSU's first home run this season, against VCU (2/18).

» JUCO transfer from Seminole State leads FSU in batting (.338).



OUINCY NIEPORTE • 6-1, 223, SR.

» Leads the nation with 34 RBI and leads the team in home runs (6). » Four grand slams on the season: most in the nation, most in FSU single-season hist.

» Six RBI's at Virginia Tech (3/18); one shy of career-high 7 at UCF in 2015.



COLE SANDS • 6-3, 210, SO.

» 3-1 record; allowed one run in 5.2 innings at Virginia Tech, earning the win.

» Career-high seven strikeouts against the Hokies.

» Picked up FSU's first win of the year against VCU; moved to the Friday role after game.



TYLER HOLTON • 6-2, 200, SO.

» Two-time ACC Pitcher of the Week after 11 K's vs. Samford and 13 vs. Oakland. » First four weeks: no more than 3 hits, 1 ER allowed; at least 8 K's each game.

» First back-to-back ACC POTW since 2014.





DREW PARRISH • 5-11, 180, FR.

» After pitching in relief the first week, assumed the Sunday starters role in Week 2.

» First career start (W): 6.0 IP, 2 H, 1 ER, 6 K.

» At VT: Career-high 7 strikeouts.

HITTING STREAK										
	Career	Season	Current							
Rhett Aplin	7	7	3							
Dylan Busby	10	8	3							
Bryan Bussey	1	-	-							
Kyle Cavanaugh	1	1	-							
Tyler Daughtry	4	4	-							
Nick Derr	4	4	1							
J.C. Flowers	4	4	1							
Matt Henderson	4	3	-							
Tyler Holton	4	-	-							
Jackson Lueck	10	5	1							
Ryan Mejia	1	1	1							
Quincy Nieporte	11	11	4							
Donovan Petrey	3	-	-							
Cal Raleigh	7	5	1							
Hank Truluck	2	5	1							
Taylor Walls	16	5	1							
Steven Wells	2	1	1							
Will Zirzow	1	1	1							

DEVURING BYCE

TRACKING THE BATS

П	CHPUTIA	U DAJE	
	Career	Season	Current
Rhett Aplin	8	8	3
Dylan Busby	19	10	3
Bryan Bussey	3	1	-
Kyle Cavanaugh	2	5	-
Tyler Daughtry	6	6	-
Nick Derr	6	6	1
J.C. Flowers	16	16	1
Matt Henderson	16	8	-
Tyler Holton	6	-	-
Jackson Lueck	12	8	1
Ryan Mejia	2	5	1
Quincy Nieporte	17	14	5
Donovan Petrey	12	5	-
Cal Raleigh	14	8	1
Hank Truluck	5	3	3
Taylor Walls	34	20	1
Steven Wells	6	1	1
Will Zirzow	1	1	1

IVIOLI	. 01	mair.	VILO					
	2	3	4	5+	Total			
Rhett Aplin	1	3	1	-	5			
Dylan Busby	5	1	-	-	6			
Kyle Cavanaugh	1	-	-	-	1			
Tyler Daughtry	-	2	-	-	5			
Nick Derr	2	2	-	-	4			
J.C. Flowers	4	1	-	-	5			
Matt Henderson	2	-	-	-	2			
Jackson Lueck	2	2	-	-	4			
Quincy Nieporte	6	-	-	-	6			
Cal Raleigh	5	2	-	-	7			
Taylor Walls	2	1	1	-	4			
Totals	30	14	5	0	46			

MIIITT-HTT GAMES

MULI	T-KR	I G₽	\IVIE:	j	
	2	3	4	5+	Total
Rhett Aplin	2	1	1	-	4
Dylan Busby	4	-	1	-	5
Tyler Daughtry	2	1	-	-	3
Nick Derr	3	-	-	-	3
J.C. Flowers	7	1	-	-	8
Matt Henderson	1	-	-	-	1
Jackson Lueck	-	1	1	1	3
Ryan Mejia	1	-	-	-	1
Quincy Nieporte	2	2	1	3	8
Cal Raleigh	3	-	-	-	3
Taylor Walls	3	4	-	-	7
Totals	28	10	4	4	46







WALKOFFS: (FSU SINCE 2009)

Name, Date	Walk-off Description
J.C. Flowers, March 21, 2017	2-Run Single to Left Field vs. Jacksonville (9th)
Dylan Busby, May 28, 2016 (ACC Tournament)	RRI Single to Left Field vs. Miami (9th)
Jackson Lueck, May 21, 2016	Solo HR vs. Miami (12th)
Jackson Lueck, April 23, 2016	
Taylor Walls, March 23, 2016	
Matt Henderson, March 9, 2016	
Cal Raleigh, March 2, 2016	
Josh Delph, May 29, 2015 (NCAA Tallahassee Regional)	RBI Single vs. Mercer (10th)
Quincy Nieporte, April 14, 2015	
Josh Delph, March 29, 2015	RBI Single/2B Throwing Error vs Virginia Tech
John Nogowski, May 3, 2014 (Game 1)	RBI Single vs Minnesota
Casey Smit, April 4, 2014	RBI Single vs. Notre Dame (12th)
Jose Brizuela, March 15, 2014 (Game 2)	RBI Single vs. NC State (13th)
Stephen McGee, May 5, 2013	RBI Single vs. UCF
DJ Stewart, February 17, 2013	2-Run HR vs Rhode Island (10th)
Jayce Boyd, April 29, 2012	2-Run Double vs. Rhode Island
Sherman Johnson, April 22, 2012	
Rafael Lopez, March 13th, 2011	
Mike McGee, June 11th, 2010 (NCAA Tallahassee Super Regi	ional)Solo HR vs Vanderbilt
Mike McGee, May 4th, 2010	RBI Single vs Jacksonville (13th)
Mike McGee, April 25th, 2010	
Stuart Tapley, April 24th, 2010	2-Run Double vs Miami
Ohmed Danesh, May 15th, 2009	2-Run HR vs Grambling State
Tommy Oravetz, April 22th, 2009	
Jason Stidham, April 15th, 2009	RBI Single vs North Florida
Jason Stidham, April 12th, 2009	2-Run Single vs North Carolina
Rafael Lopez, April 10th, 2009	
Mike McGee, March 22th, 2009	3-Run HR vs Clemson

SERIES STATS VS. OPPONENTS

	41/0	4.0	_		11110					.,
	AVG	AB	R	Н	RBI	2B	3B	HR	BB	K
VCU	.265	98	23	26	21	5	0	2	19	16
USF	.214	28	2	1	2	1	0	0	4	9
Samford	.327	98	37	32	32	5	0	4	32	19
Jacksonville	.325	77	16	25	14	3	0	4	7	21
Oakland	.333	102	44	34	37	6	1	3	24	15
UCF	.214	70	10	15	10	4	0	0	12	22
Boston College	.316	98	29	31	28	6	1	4	26	20
Florida	.138	29	0	4	0	0	0	0	0	10
Florida Gulf Coast	.161	31	2	5	2	1	1	0	9	11
Virginia Tech	.242	99	21	24	21	3	1	5	20	25
Notre Dame										
North Carolina										

North Carolina NC State Clemson Stetson Miami Virginia

Pacific Wake Forest Louisville

Clemson

Stetson Miami Virginia Pacific Wake Forest Louisville

					PITO	CHING					
	W-L	ERA	ΙP	Н	R	ER	2B	3B	HR	ВВ	Κ
VCU	2-1	2.00	27.0	23	9	6	3	0	0	5	23
USF	0-1	3.00	9.0	4	4	3	0	0	0	3	11
Samford	3-0	2.33	27.0	18	7	7	3	0	2	8	34
Jacksonville	2-0	6.00	18.0	19	14	12	6	0	0	3	17
Oakland	3-0	3.67	27.0	29	17	11	9	0	0	10	38
UCF	2-0	1.00	18.0	9	2	2	1	1	1	4	22
Boston College	2-1	2.00	27.0	22	9	6	4	0	0	10	28
Florida	0-1	1.12	8.0	6	1	1	2	0	0	0	12
Florida Gulf Coast	0-1	4.50	8.0	5	5	4	1	0	0	8	4
Virginia Tech	1-2	10.80	25.0	36	32	30	13	2	4	16	26
Notre Dame											
North Carolina											
NC State											

GOLDEN PERFORMANCES

Here is a look at how Florida State has fared when wearing the gold uniforms at home dating back to 2009:

^denotes walk-off win; *NCAA Tourney

2009 (6-1)

2009 (6-1	<u>]</u>	
2010 (10-	<u>0)</u>	
2011 [8-2] Feb. 20 Feb. 27 Mar. 13 Mar. 27 Apr. 10 Apr. 24 May 8 June 5 June 12 June 13	VMI Hofstra Boston College^ Wake Forest North Carolina Duke UCF Alabama* Texas A&M* Texas A&M*	W, 15-0 W, 7-0 W, 4-3 W, 11-2 L, 6-7 W, 13-9 W, 6-1 W, 11-1 W, 23-9 L, 2-11
2012 (12-6 Feb. 19 Feb. 26 Mar. 4 Mar. 18 Apr. 1 Apr. 22 Apr. 29 May 6 June 3 June 10 June 17	Hofstra FIU Maine Maine Virginia Virginia Tech Miami' (10) Rhode Island' Maryland Samford* Stanford* Stony Brook*	W, 13-6 W, 2-1 W, 18-2 W, 10-0 W, 4-3 W, 11-4 W, 8-7 W, 6-5 W, 9-2 W, 5-2 W, 18-7 W, 12-2
2013 (9-1) Feb. 17 Feb. 24 Feb. 24 Mar. 3 Mar. 10 Mar. 24 Apr. 28 May 5 June 2 June 9	Rhode Island^ (10) USF USF Villanova Boston College Georgia Tech Wake Forest UCF^ Troy* Indiana*	W, 8-6 W, 8-0 W, 5-2 W, 2-1 W, 9-1 W, 8-6 W, 11-2 W, 5-4 W, 11-4 L, 6-11
2014 (6-1) Feb. 16 Mar. 2 Mar. 9 Apr. 6 Apr. 6 Apr. 27 May 4	Niagara (8) Miami Maryland Notre Dame - GM 1 Notre Dame - GM 2 Virginia Minnesota	W, 13-0 W, 13-6 W, 7-0 W, 11-2 W, 4-3 L, 3-4 W, 7-1
2015 (5-1) Feb. 15 Mar. 1 Mar. 8 Mar. 15 Mar. 29 May 3	Oakland UNC Wilmington Boston College Wake Forest Virginia Tech^ Coastal Carolina	W, 5-1 W, 9-8 W, 8-4 W, 9-6 W, 6-5 L, 2-4
2016 (7-1) Feb. 21 Feb. 28 Mar. 6 Mar. 13 Apr. 10 Apr. 24 May 9 June 5	Rhode Island College of Charleston St. John's Georgia Tech Louisville Notre Dame Bowling Green South Alabama	W, 23-4 W, 11-2 L, 1-5 W, 8-3 W, 16-5 W, 11-6 W, 6-1 W, 18-6
2017 (3-0) Feb. 19 Feb. 26 Mar. 5) VCU Samford Oakland	W, 11-3 W, 13-4 W, 14-6

SEMINOLES.COM — 9

THE LAST TIME IT HAPPENED

A Seminole Hit A Grand Slam: Quincy Nieporte at Virginia Tech, March 18, 2017

Final Score: Virginia Tech 13, FSU 12 [4th Grand Slam of 2017 - all by Nieporte]

Florida State Hit Two Grand Slams: DJ Stewart & Chris Marconcini, April 17, 2015;

Final Score: FSU 15 Pitt 2

Hit A Walk Off Home Run: Jackson Lueck vs. Miami, May 21, 2016, Solo (10th);

Final Score: FSU 3 Miami 2 (10)

Had A Walk Off Hit: J.C. Flowers vs. Jacksonville (2-R single), March 21, 2017

Final Score: FSU 10, Jacksonville 9

Had A Walk Off Bunt: Matt Henderson vs. Toledo, March 9, 2016 - Bunt down first base line (9th), scoring Darren Miller from third: Final Score: FSU 3 Toledo 2

Had A Walk Off Sacrifice Hit: Cal Raleigh vs. Villanova, March 3, 2016 - Sacrifice to right field (14th); Final Score: FSU 11 Villanova 10 (14)

Florida State Hit 2 Home Runs In An Inning: J.C. Flowers & Taylor Walls vs. Boston College, March 11, 2017 Final Score: FSU 11, Boston College 1

Florida State Hit 3 Home Runs In An Inning: Cal Raleigh, Dylan Busby, Tyler Holton, 3rd Inning vs. South Alabama, June 5, 2016: Final Score: FSU 18 South Alabama 6

Florida State Hit 4 Home Runs In An Inning: Ryne Malone (2), Jack Rye, Dennis Guinn, 5th Inning, Brown, March 4, 2006; Final Score: FSU 21 Brown 5

Florida State Hit 5 Home Runs In A Game: 5 - Stephen Cardullo (3) & Mike McGee (2) vs. Virginia, May 27, 2010; Final Score: FSU 11 Virginia 4

Florida State Hit 6 Home Runs In A Game: 6 - Dylan Busby (2), Cal Raleigh, Tyler Holton, Jackson Lueck, Hayden Kelly vs. Alabama State, June 5, 2016; Final Score: FSU 18 South Alabama 6

Florida State Hit 7+ Home Runs In A Game: 7 - T. Holt (2), M. McGee (2), S. Cardullo, S.Tapley, J. Stidham vs. Miami, April 3, 2009; Final Score: FSU 14 Miami 4

A Seminole Hit An Inside-The-Park Home Run: James Ramsey vs. Hofstra, 2nd Inning, Feb. 25, 2011; Final Score: FSU 14 Hofstra 3

A Seminole Hit Two Or More Home Runs In An Inning: Ryne Malone (2) vs. Brown, 5th Inning, March 4, 2006; Final Score: FSU 21 Brown 5

A Seminole Led Off The Game With A Home Run: Sherman Johnson vs. Samford - NCAA Regional, June 2, 2012; Final Score: FSU 8 Samford 1

A Seminole Hit Back-To-Back Home Runs In Consecutive At-Bats: Dylan Busby vs. South Alabama, June 5, 2016; Final Score: FSU 18, South Alabama 6

Florida State Hit Back-To-Back Home Runs: Cal Raleigh & Dylan Busby , 3rd Inning vs. South Alabama, June 5, 2016; Final Score: FSU 18, South Alabama 6 [2nd time in 2016]

Florida State Hit Back-To-Back-To-Back Home Runs: T. Holt, S. Cardullo, M. McGee, 4th Inning, vs. Boston College, May 9, 2010; Final Score: FSU 11 BC 6

A Seminole Hit Two Home Runs In One Game: Dylan Busby vs. South Alabama, June 5, 2016; Final Score: FSU 18, South Alabama 6 [3rd time in 2016]

A Seminole Hit Three Home Runs In One Game: Stephen Cardullo (3) vs. Virginia, May 27, 2010; Final Score: FSU 11 Virginia 4

A Seminole Hit For The Cycle: Tyler Holt vs. Maryland, March 28, 2010 (In order - 1B(1), 2B(2), 3B(3), HR(5); Final Score: FSU 9 Maryland 5

A Seminole Had 5 Hits In One Game: Josh Delph (5-for-7) at Miami, April 24, 2015;

Final Score: FSU 8, Miami 7 (17 innings)

A Seminole Had 6 + Consecutive Hits: John Nogowski vs Minnesota - 5/3/14 - 5/4/14 (1B, 1B, 1B, 1B, 1B, 1B, 2B) [seven straight hits]

A Seminole Had 7 Hits In One Game: Stephen Cardullo (7-for-9) vs. Ohio State, May 31, 2009; Final Score: FSU 37 OSU 6

A Seminole Had 3 Doubles In One Game: John Sansone, (3) at Duke, May 15, 2016;

Final Score: FSU 4 Duke 3

A Seminole Had 6 RBIs In One Game: Quincy Nieporte (6) at Virginia Tech, March 18, 2017; Final Score: Virginia Tech 13, FSU 12

A Seminole Had 7 RBIs In One Game: Quincy Nieporte (7) vs. UCF, March 11, 2015; Final Score: FSU 15 UCF 11

A Seminole Had 8+ RBIs In One Game: Marshall McDougall (16) at Maryland, May 9, 1999; Final Score: FSU 26 Maryland 2

Florida State Had Multiple Players With 4+ RBI: J. Lueck (4) and Q. Nieporte (4) vs. Oakland, March 3, 2017 Final Score: FSU 18, Oakland 10

A Seminole Stole 5 Bases In One Game: Chip Bifano (6) vs. Kearney State, April 7, 1977; Final Score: FSU 11 Kearney St. 1

A Seminole Stole Home: Dylan Busby vs. Oakland, March 5, 2017

Final Score: FSU 14, Oakland 6

A Seminole Struck Out Four Or More Times In A Game: Jackson Lueck (4) vs. Oakland, March 5, 2017 Final Score: FSU 14, Oakland 6

A Seminole Recorded 12 Total Bases: Stephen Cardullo (12: 1 3B, 3 2B, 3 1B) vs. Ohio State, May 31, 2009; Final Score: FSU 37 OSU 6

A Seminole Scored 5 Runs In A Game: Jayce Boyd (5) vs. Texas A&M, June 12, 2011;

Final Score: FSU 23, Texas A&M 9

Florida State Left 15 Or More Runners On: 15 at Florida Gulf Coast, March 15, 2017

Final Score: Florida Gulf Coast 5, FSU 2

An Opposing Player Hit Two Home Runs In A Game: Kevin Williams, Jr. (2), Samford, February 24, 2017 Final Score: FSU 16, Samford 3

An Opponent Hit Back-To-Back Home Runs: AJ Murray & Mott Hyde - Georgia Tech, ACC Tournament, 9th Inning, May 22, 2013; Final Score: Georgia Tech 4, FSU 3

An Opponent Hit Back-To-Back-To-Back Home Runs: Jeroloman, McArthur and Leclerc at Florida, June 10, 2005; Final Score: UF 8 FSU 1

PITCHING

A Seminole Pitcher Threw A No-Hitter: Chris Chavez vs. Charleston Southern, February 18, 1998; Final Score: ESIL13 CSIL0

Florida State Combined to Throw A No-Hitter: Cole Sands/Cobi Johnson/Jim Voyes vs. Toledo, March 9, 2016; Final Score: FSU 3 Toledo 2

Florida State Was No-Hit: Terry Harvey, NC State, March 26, 1993

Final Score: NC State 8 FSU 0

A Seminole Pitcher Threw A Complete Game: Drew Carlton vs. Florida, June 11, 2016; Final Score: FSU 3 Florida 0 [1st FSU CG in 2016]

A Seminole Pitcher Threw A Complete Game Shutout: Drew Carlton vs. Florida, June 11, 2016; Final Score: FSU 3 Florida O [1st FSU CG in 2016]

A Seminole Pitcher Threw A Complete Game (7 INN or <): Sean Gilmartin vs. Grambling State, May 14, 2009; Final Score: FSU 9 GSU 1 (6 Inn, Rain)

A Seminole Pitcher Threw A Complete Game Shutout (7 INN): Mike Hyde vs. Virginia, May 26, 2006; Final

An Opposing Pitcher Threw A Complete Game: Brandon Glazer (8.0), College of Charleston, May 30, 2015; Final Score: FSU 3, College of Charleston 2

Florida State Shut Out An Opponent: vs. Boston College, March 11, 2017

Final Score: FSU 13, Boston College O [3rd shutout in 2017]

Florida State Was Shut Out: at Virginia Tech, March 19, 2017

Final Score: Virginia Tech 17, FSU O [3rd shutout in 2017]

A Seminole Pitcher Gave Up Three HR In a Game: Dylan Silva at NC State, April 4, 2015;

Final Score: NC State 11 FSU 7

A Seminole Pitcher Gave Up Four HR in a Game: Bryan Henry vs. Florida, June 10, 2005; Final Score: Florida 8 FSU 1

A Seminole Pitcher Gave Up A Grand Slam: Andrew Karp, April 15, to Ben Brezeale, Wake Forest, 8th Inning; Final Score: Wake Forest 9 FSU 0

A Seminole Struck Out 10 Or More Batters: Andrew Karp (11) at Florida, March 14, 2017

Final Score: Florida 1, FSILO

A Seminole Struck Out 10 Or More Batters in Consecutive Games: Tyler Holton - 11 vs. Samford (2/25/17), 13 vs. Oakland (3/4/17)

A Seminole Struck Out 15 Or More Batters: Tyler Chambliss (15) vs. Maryland, March 11, 2006; Final Score: FSU 6 Maryland 2

Florida State Walked 10 or More Batters: 10 - vs. Texas Tech, April 5, 2016

Final Score: FSU 10, Texas Tech 1 {4th time in 2016 season with 10+ walks}

Florida State Did Not Walk A Ratter: at Florida, March 14, 2017

Final Score: Florida 1, FSU 0

A Seminole Pitcher Won 13+ Games In A Season: Bryan Henry, 2007, 14-2

A Seminole Pitcher Won 20 Games In A Season: Mike Loynd, 1986, 20-1

SCORING & MISCELLANEOUS

Florida State Recorded 20 Or More Hits: 24 vs. Rhode Island. February 21, 2016:

Final Score: FSU 23, Rhode Island 4

Florida State Scored 20 Or More Runs: 23 vs. Rhode Island, February 21, 2016;

Final Score: FSU 23. Rhode Island 4

Florida State Scored 30 Or More Runs: 37 vs. Ohio State, May 31, 2009;

Final Score: FSU 37. Ohio State 6

Florida State Scored 10 Or More Runs In An Inning: 10 (5th Inn) vs. St. John's, March 4, 2016; Final Score: FSU 16, St. John's 4 (second time in 2016 season)

An Opponent Scored 10 Or More Runs In An Inning: 10 (6th Inn) at Virginia Tech, March 19, 2017 Final Score: Virginia Tech 17, FSU O

Florida State Swept A Three-Game ACC Series At Home: Notre Dame, April 22-24, 2016;

Scores: 12-6, 7-6 (12), 11-6 (Second time in 2016)

Florida State Swept A Three-Game ACC Series On The Road: Boston College, March 28-29, 2014 - played at URT: Scores: 6-0 11-7 10-1

Florida State Was Swept In An ACC Series At Home: Clemson, May 14-16, 2015;

Scores: 4-1 7-0 9-6

Florida State Was Swept In An ACC Series On The Road: at Notre Dame, April 10-12, 2015; Scores: 2-5, 1-4, 1-2

Florida State Lost An ACC Series At Home: Miami, May 19-21, 2016:

Scores: 2-4, 5-8, 3-2

Florida State Was Swept At Home: Clemson, May 14-16, 2015

Scores: 1-4, 0-7, 6-9

Florida State Was Swept In A Non-ACC Series: Florida, March 15 & 29, April 12, 2016

Scores: 0-6, 2-3, 2-8

Florida State Played 20 or more innings: Wake Forest, May 6, 2006

Final Score: FSU 4 Wake Forest 3 (20)

Florida State Turned a Triple Play: Virginia Tech, May 3, 2009; 3rd Inning (9-2-4) RF - Ruairi O'Connor to C - Parker Brunelle to 2B - Jason Stidham

Florida State Recorded A Walk-Off Win: Jacksonville, March 21, 2017 (J.C. Flowers 2-R single) Final Score: FSU 10, Jacksonville 9

A Florida State Opponent Recorded A Walk-Off Win: vs. Virginia, May 25, 2013;

Final Score: UVA 7, FSU 4 - Kenny Towns 3-run HR bottom 12th (ACC Tournament)

Committed 5+ Errors In One Game: 5 at NCS, Apr. 2, 2015; Final Score: FSU 3 NC State 2

POLLS: BASEBALL AMERICA POLLS: COLL. BASEBALL

														_
PS	W-1	W-2	W-3	W-4	W-5	W-6	W-7	W-8	W-9	W-10	W-11	W-12	F	
Louisville7	6	6	4	1	1									
Oregon State9	8	8	5	4	2									
TCU1	1	1	1	3	3									
LSU4	4	4	6	6	4									
Cal State Fullerton8	7	7	7	7	5									
Clemson10	15	15	9	9	6									
South Carolina5	5	5	10	10	7									
Texas Tech25	21	21	14	11	8									
Arizona22	19	19	11	12	9									
North Carolina17	14	13	17	13	10									
Ole Miss	55	50	21	18	11									
Florida Gulf Coast				21	12									
Florida3	3	3	3	5	13									
Florida State2	2	2	2	2	14									
Louisiana-Lafayette 13	16	16	15	14	15									
St. John's			55	19	16									
Stanford23	23	22	16	17	17									
Missouri					18									
Virginia16	13	12	13	15	19									
Baylor			24	16	20									
Oklahoma State18	50	24	23	53	21									
Washington12	10	11	12	25	55									
Michigan				24	23									
Oklahoma					24									
East Carolina6	11	9	8	8	25									
Coastal Carolina15	18	18	18	50										
Texas A&M		25	25	55										
Georgia Tech21	17	17	19											
North Carolina State 14	12	10	20											
Vanderbilt11	9	14												
UC Santa Barbara19	24	23												
Wright State	25													
Long Beach State20														

Maryland24

	PS	W-1	W-2	W-3	W-4	W-5	W-6	W-7	W-8	W-9	W-10	W-11	W-12	F
Oregon State	5	5	4	3	1	1								
Louisville	11	11	6	5	2	1								
TCU	l	1	1	1	3	3								
Texas Tech	29	50	12	12	4	4								
Missouri				26	23	5								
Cal State Fullerton	10	10	15	55	21	6								
Arizona	7	7	5	4	5	7								
LSU	2	5	3	6	7	8								
St. John's			16	9	9	9								
Oklahoma			18	13	12	10								
North Carolina	15	12	7	14	13	11								
Clemson	12	55	55	15	14	12								
South Carolina	4	4	13	18	16	13								
Michigan				19	17	14								
Florida Gulf Coast				24	55	15								
Auburn						16								
Florida	3	3	2	2	8	17								
Florida State	9	9	10	8	6	18								
Baylor			17	10	10	19								
Stanford	24	28	25	17	20	20								
Kentucky						21								
Virginia	16	13	8	7	15	55								
Ole Miss	22	14	9	30	30	23								
Vanderbilt	6	6	14	21	19	24								
Southern Miss						25								
San Diego					26	26								
UC Irvine					25	27								
Oregon					29	28								
Arkansas						29								
Washington	21	17	29	29		30								
Texas A&M	20	15	11	11	11									
East Carolina	13			20	18									
Tennessee				25	24									
Texas	30	25	24		27									
Louisiana-Lafayette	14	16	28	28	28									
Dallas Baptist	26	23	23	16										
Coastal Carolina	19	27		23										
Missouri State				27										
Virginia Tech			19											
UCLA			20											
Miami	8	8	21											
Oklahoma State	28	29	26											
Arizona State	25	19	27											
North Carolina State	31	30	30											
Sam Houston State	23	18												
Long Beach State	17	21												
Rice	27	24												
UC Santa Barbara	18	26												

SEMINOLES.COM

POLLS: D1BASEBALL.COM

				_									
PS	W-1	W-2	W-3	W-4	W-5	W-6	W-7	W-8	W-9	W-10	W-11	W-12	F
Oregon State8	8	7	4	5	1								
Louisville12	10	9	5	4	2								
Texas Tech14	11	10	6	6	3								
TCU1	1	1	1	3	4								
LSU5	5	4	7	7	5								
Cal State Fullerton16	12	12	11	10	6								
Clemson15	55	50	14	13	7								
South Carolina4	4	5	8	8	8								
Arizona19	15	14	9	9	9								
North Carolina9	9	8	13	11	10								
Florida2	2	5	2	5	11								
Stanford 18	50	19	12	12	12								
Florida State3	3	3	3	1	13								
Ole Miss	17	11	16	16	14								
Florida Gulf Coast				55	15								
Louisiana-Lafayette13	13	16	15	15	16								
St. John's		55	19	19	17								
Michigan			24	21	18								
Kentucky					19								
Auburn					50								
Virginia17	14	13	10	14	21								
Baylor			55	50	55								
San Diego				25	23								
Missouri					24								
Oklahoma					25								
Texas A&M20	16	15	17	17									
East Carolina10	18	18	18	18									
Coastal Carolina11	19	23	21	23									
Vanderbilt7	7	17	25	24									
North Carolina State 6	6	6	50										
Houston	25	25	23										
Texas		21											
Arkansas		24											
Miami21	21												
Rice23	53												
UNC Wilmington24	24												
Maryland22													

POLLS: NCBWA

PS	W-1	W-5	W-3	W-4	W-5	W-6	W-7	W-8	W-9	W-10	W-11	W-12	F
Louisville8	8	6	4	1	1								
Oregon State7	5	4	5	2	2								
TCU1	1	1	1	3	3								
Texas Tech17	18	11	9	8	4								
LSU3	3	3	7	7	5								
Arizona16	12	9	6	6	6								
South Carolina5	6	7	8	9	7								
Clemson13	20	17	10	11	8								
Cal State Fullerton 14	11	14	14	12	9								
North Carolina12	9	8	15	13	10								
Florida2	5	5	5	5	11								
Florida State4	4	5	3	4	12								
St. John's		18	50	17	13								
Baylor			23	10	14								
Oklahoma		53	29	50	15								
Florida Gulf Coast				24	16								
Ole Miss27	21	13	18	26	17								
Missouri				28	18								
Stanford23	55	16	13	16	19								
Virginia19	13	10	11	15	20								
Michigan				22	21								
Louisiana-Lafayette 15	16		17	19	55								
USF					23								
Auburn				05	24								
San Diego		20		25	25								
UCF		26		27	26								
Kentucky		วก	on		27								
Arkansas20	10	20	30 12	1/1	28								
Oklahoma State22	15 30	12 30	12	14	30								
East Carolina9	au	au	19	18	30								
Coastal Carolina11	19	21	21	21									
Louisiana Tech	10	LI	25	23									
Vanderbilt6	7	15	26	29									
Tennessee		10	LO	30									
Georgia Tech29	25	19	16	00									
North Carolina State 10	10	10	55										
Houston34	29	55	24										
Dallas Baptist31			27										
Washington26	24	28	28										
Utah		24											
Mississippi State32	27	25											
Texas		27											
UC Santa Barbara21		29											
Alabama	14												
Miami18	17												
UNC Wilmington30	23												
Rice24	26												
UCLA	28												
Maryland25													
Long Beach State28													
Tulane33													
Arizona State35													

12

UC Santa Barbara.....25

POLLS: PERFECT GAME

				_						_			
PS	W-1	W-2	W-3	W-4	W-5	W-6	W-7	W-8	W-9	W-10	W-11	W-12	F
Louisville6	6	6	4	1	1								
Oregon State7	7	7	5	4	5								
TCU1	1	1	1	5	3								
South Carolina5	5	5	7	7	4								
Texas Tech		24	8	8	5								
LSU2	2	5	6	6	6								
Clemson19	20	18	12	11	7								
North Carolina12	10	9	13	12	8								
Cal State Fullerton 15	12	15	16	16	9								
Louisiana-Lafayette 13	13	11	9	9	10								
Ole Miss8	8	8	14	14	11								
Florida State3	4	4	3	3	12								
Stanford16	18	17	11	13	13								
Florida4	3	3	5	5	14								
Arizona25	55	21	17	17	15								
Oklahoma State11	11	14	18	18	16								
Florida Gulf Coast				55	17								
Vanderbilt9	9	10	15	15	18								
East Carolina10	15	13	10	10	19								
Houston20	19	50	50	24	50								
USF					21								
Missouri					55								
Washington18	17	19	19	23	23								
Arkansas					24								
Baylor				19	25								
Texas A&M	53	55	55	20									
Texas17	16	16	24	21									
Virginia	24	23	21	25									
North Carolina State 14	14	12	23										
Dallas Baptist		25	25										
Rice21	21												
Maryland23	25												
Cal Poly22													
Coastal Carolina24													

POLLS: USA TODAY COACHES

PS	W-1	M-5	W-3	W-4	W-5	W-6	W-7	W-8	W-9	W-10	W-11	W-12	F
Louisville8			5	1	1								
Oregon State7			4	5	5								
Texas Tech19			9	6	3								
LSU3			7	7	4								
TCU1			1	4	5								
Arizona15			6	8	6								
Clemson12			11	10	7								
South Carolina4			13	12	8								
North Carolina13			10	9	9								
Cal State Fullerton11			17	15	10								
Florida State5			3	3	11								
Florida2			5	5	12								
Stanford21			14	18	13								
Ole Miss24			19	19	14								
St. John's			16	16	15								
Virginia18			8	11	16								
Florida Gulf Coast					17								
Baylor			15	14	18								
Oklahoma				21	19								
Missouri				25	50								
Michigan				55	21								
Louisiana-Lafayette 16			20	20	55								
Texas A&M20			12	13	23								
Auburn					24								
Kentucky					25								
East Carolina10			17	17									
Vanderbilt6			24	23									
Louisiana Tech			23	24									
Coastal Carolina9			21										
Georgia Tech			55										
Arkansas			25										
North Carolina State 14													
Miami17													
Oklahoma State22													
UC Santa Barbara23													
Rice25													

2017 BATTING ORDER: GAME-BY-GAME

<u>Date</u>	Opponent	1	2	3	4	5	6	7	8	9	SP
2/17	VCU	Walls	Lueck	Nieporte	Raleigh	Busby	Aplin	Henderson	Flowers	Daughtry	Carlton
2/18	VCU	Walls	Lueck	Raleigh	Busby	Nieporte	Aplin	Henderson	Daughtry	Flowers	Sands
2/19	VCU	Walls	Lueck	Raleigh	Busby	Nieporte	Henderson	Derr	Cavanaugh	Flowers	Holton
2/21	USF	Walls	Lueck	Nieporte	Raleigh	Aplin	Busby	Daughtry	Henderson	Flowers	Karp
2/24	Samford	Walls	Lueck	Raleigh	Nieporte	Aplin	Busby	Derr	Henderson	Flowers	Sands
2/25	Samford	Walls	Lueck	Raleigh	Aplin	Niepore	Derr	Flowers	Henderson	Truluck	Holton
2/26	Samford	Walls	Lueck	Raleigh	Aplin	Nieporte	Busby	Daughtry	Flowers	Henderson	Parrish
2/28	at Jacksonville	Walls	Lueck	Busby	Nieporte	Raleigh	Flowers	Derr	Cavanaugh	Henderson	Karp
3/3	Oakland	Walls	Lueck	Raleigh	Nieporte	Daughtry	Derr	Busby	Flowers	Henderson	Sands
3/4	Oakland	Walls	Lueck	Aplin	Nieporte	Raleigh	Derr	Busby	Daughtry	Flowers	Holton
3/5	Oakland	Walls	Lueck	Raleigh	Nieporte	Aplin	Derr	Busby	Daughtry	Flowers	Parrish
3/7	at UCF	Walls	Busby	Aplin	Nieporte	Raleigh	Derr	Daughtry	Flowers	Henderson	Karp
3/8	at UCF	Walls	Busby	Aplin	Nieporte	Raleigh	Derr	Daughtry	Flowers	Henderson	E. Voyles
3/10	Boston College	Walls	Busby	Aplin	Nieporte	Raleigh	Daughtry	Derr	Flowers	Henderson	Sands
3/11	Boston College	Walls	Busby	Aplin	Nieporte	Raleigh	Daughtry	Derr	Flowers	Henderson	Holton
3/11	Boston College	Walls	Busby	Aplin	Raleigh	Daughtry	Derr	Flowers	Wells	Henderson	Parrish
3/14	at Florida	Walls	Busby	Aplin	Raleigh	Nieporte	Daughtry	Derr	Flowers	Henderson	Karp
3/15	at FGCU	Walls	Busby	Aplin	Nieporte	Raleigh	Daughtry	Derr	Flowers	Henderson	E. Voyles
3/17	at Virginia Tech	Walls	Derr	Raleigh	Nieporte	Aplin	Busby	Daughtry	Flowers	Henderson	Sands
3/18	at Virginia Tech	Walls	Derr	Raleigh	Nieporte	Aplin	Busby	Daughtry	Flowers	Henderson	Holton
3/19	at Virginia Tech	Walls	Derr	Raleigh	Nieporte	Aplin	Busby	Daughtry	Flowers	Henderson	Parrish
3/21	Jacksonville	Walls	Daughtry	Raleigh	Nieporte	Aplin	Lueck	Busby	Derr	Flowers	Karp

2017 BY POSITION: GAME-BY-GAME

Date	Opponent	Times (Record)	С	1B	2B	3B	SS	LF	CF	RF	DH
2/17	VCU	1 (0-1)	Raleigh	Nieporte	Henderson	Busby	Walls	Lueck	Flowers	Aplin	Daughtry
2/18	VCU	2 (1-1)	Raleigh	Nieporte	Henderson	Busby	Walls	Lueck	Flowers	Aplin	Daughtry
2/19	VCU	1 (1-0)	Raleigh	Nieporte	Henderson	Busby	Walls	Lueck	Flowers	Derr	Cavanaugh
2/21	USF	3 (1-2)	Raleigh	Nieporte	Henderson	Busby	Walls	Lueck	Flowers	Aplin	Daughtry
2/24	Samford	1 (1-0)	Raleigh	Nieporte	Henderson	Busby	Walls	Lueck	Flowers	Derr	Aplin
2/25	Samford	1 (1-0)	Raleigh	Nieporte	Henderson	Truluck	Walls	Lueck	Flowers	Derr	Aplin
2/26	Samford	4 (2-2)	Raleigh	Nieporte	Henderson	Busby	Walls	Lueck	Flowers	Aplin	Daughtry
2/28	at Jacksonville	5 (5-0)		Nieporte	Henderson	Busby	Walls	Lueck	Flowers	Derr	Cavanaugh
3/3	Oakland	1 (1-0)		Nieporte	Henderson	Busby	Walls	Lueck	Flowers	Derr	Daughtry
3/4	Oakland	1 (1-0)	Raleigh	Nieporte	Derr	Busby	Walls	Lueck	Flowers	Aplin	Daughtry
3/5	Oakland	2 (2-0)	Raleigh	Nieporte	Derr	Busby	Walls	Lueck	Flowers	Aplin	Daughtry
3/7	at UCF	1 (1-0)		Nieporte	Henderson	Busby	Walls	Daughtry	Flowers	Derr	Aplin
3/8	at UCF	5 (5-0)		Nieporte	Henderson	Busby	Walls	Daughtry	Flowers	Derr	Aplin
3/10	Boston College			Nieporte	Henderson	Busby	Walls	Daughtry	Flowers	Derr	Aplin
3/11	Boston College			Nieporte	Henderson	Busby	Walls	Daughtry	Flowers	Derr	Aplin
3/11	Boston College			Busby	Henderson	Daughtry	Walls	Wells	Flowers	Aplin	Derr
3/14	at Florida	1 (0-1)	Raleigh	Busby	Henderson	Daughtry	Walls	Aplin	Flowers	Derr	Nieporte
3/15	at Florida Gulf (Busby	Henderson	Daughtry	Walls	Aplin	Flowers	Derr	Nieporte
3/17	at Virginia Tech			Busby	Henderson	Daughtry	Walls	Aplin	Flowers	Derr	Nieporte
3/18	at Virginia Tech			Busby	Henderson	Daughtry	Walls	Aplin	Flowers	Derr	Nieporte
3/19	at Virginia Tech			Busby	Henderson	Daughtry	Walls	Aplin	Flowers	Derr	Nieporte
3/21	Jacksonville	1 (1-0)	Raleigh	Busby	Derr	Daughtry	Walls	Lueck	Flowers	Aplin	Nieporte

PITCHING (STARTERS)

PITCHING (BULLPEN)

Date	Opp. (W-L-ND)	ΙP	Н	R	ER	ВВ	Κ	Date	Opp. (W-L-ND)	IP	Н	R	ER	ВВ	K
2/17	VCU (L)	5.2	9	2	2	0	4	2/17	VCU (ND)	3.1	3	1	1	0	3
2/18	VCU (W)	5.2	4	2	0	2	2	2/18	VCU (ND)	3.1	1	1	1	1	4
2/19	VCU (W)	6.0	3	2	1	1	8	2/19	VCU (ND)	3.0	3	1	1	1	2
2/21	USF (ND)	7.0	3	0	0	0	9	2/21	USF (L)	2.0	1	4	3	3	2
2/24	Samford (W)	5.0	3	2	2	2	6	2/24	Samford (ND)	4.0	3	1	1	1	6
2/25	Samford (W)	7.0	2	0	0	3	11	2/25	Samford (ND)	2.0	3	0	0	0	2
2/26	Samford (W)	6.0	2	1	1	0	6	2/26	Samford (ND)	3.0	5	3	3	2	3
2/28	at Jacksonville (ND)	6.0	5	3	3	1	7	2/28	at Jacksonville (W)	3.0	3	2	2	0	2
3/3	Oakland (ND)	3.0	7	7	3	2	2	3/3	Oakland (W)	6.0	7	3	3	3	8
3/4	Oakland (W)	6.0	2	0	0	0	13	3/4	Oakland (ND)	3.0	3	1	1	2	3
3/5	Oakland (ND)	4.0	7	5	4	2	5	3/5	Oakland (W)	5.0	3	1	0	1	7
3/7	at UCF (ND)	4.0	2	2	2	2	6	3/7	at UCF (W)	5.0	0	0	0	1	6
3/8	at UCF (ND)	2.0	3	0	0	0	1	3/8	at UCF (W)	7.0	4	0	0	1	9
3/10	Boston College (L)	6.0	8	5	5	1	2	3/10	Boston College (ND)	3.0	5	3	1	2	5
3/11	Boston College (W)	6.0	2	1	0	2	8	3/11	Boston College (ND)	3.0	0	0	0	1	4
3/11	Boston College (W)	6.0	6	0	0	2	5	3/11	Boston College (ND)	3.0	1	0	0	2	4
3/14	at Florida (L)	7.0	5	1	1	0	11	3/14	at Florida (ND)	1.0	1	0	0	0	1
3/15	at FGCU (L)	0.1	3	3	2	1	0	3/15	at FGCU (ND)	7.2	2	2	2	7	4
3/17	at Virginia Tech (W)	5.2	3	1	1	2	7	3/17	at Virginia Tech (ND)	3.1	3	1	1	1	3
3/18	at Virginia Tech (ND)	3.2	6	6	6	3	3	3/18	at Virginia Tech (L)	4.1	7	7	5	3	3
3/19	at Virginia Tech (L)	5.1	8	7	7	2	7	3/19	at Virginia Tech (ND)	2.2	9	10	10	5	3
3/21	vs. Jacksonville (ND)	0.2	3	6	6	2	0	3/21	vs. Jacksonville (W)	8.1	8	3	1	0	8
Totals	5	108	96	56	46	30	123	Total	S	86	75	44	36	37	92

SEASON & CAREER HIGHS

1 · TYLER DAUGHTRY

DAUGHTRY SEASON & CAREER HIGHS

At-Bats	5 vs. Oakland (3/4/17)
Runs	3 (two times), last vs. Oakland (3/5/17)
Hits	3 (two times), last vs. Boston College (3/11/17)
RBI	3 vs. Oakland (3/5/17)
Walks	4 (two times), last vs. Boston College (3/11/17)
Hit by Pitch	1 at Florida Gulf Coast (3/15/17)
Stolen Bases	1 (three times), last vs. Oakland (3/5/17)

2 · JACKSON LUECK

LUECK SEASON HIGHS

At-Bats	6 (two times), last vs. Oakland (3/5/17)
Runs	2 (two times), last vs. Jacksonville (3/21/17)
Hits	3 (two times), last vs. Oakland (3/3/17)
RBI	5 vs. Samford (2/26/17)
Walks	1 (five times), last at Florida Gulf Coast (3/15/17)
Hit by Pitch	2 vs. Oakland (3/4/17)
Stolen Bases	1 (two times), last at Jacksonville (2/28/17)

LUECK CAREER HIGHS

At-Bats	6 (three times), last vs. Oakland (3/5/17)
Runs	2 (10 times), last vs. Jacksonville (3/21/17)
Hits	3 (six times), last vs. Oakland (3/3/17)
RBI	5 (two times), last vs. Samford (2/26/17)
Walks	3 vs. College of Charleston (2/27/16)
Hit by Pitch	2 vs. Oakland (3/4/17)
Stolen Bases	1 (four times), last at Jacksonville (2/28/17)

3 · NICK DERR

DERR SEASON & CAREER HIGHS

At-Bats	5 vs. Samford (2/24/17)
Runs	3 (two times), last vs. Oakland (3/5/17)
Hits	3 (two times), last vs. Samford (2/24/17)
RBI	2 (three times), last vs. Boston College (3/11/17)
Walks	3 vs. Boston College (3/11/17)
Hit by Pitch	3 vs. Boston College (3/11/17)
Stolen Bases	2 at UCF (3/7/17)

6 · COBI JOHNSON

JOHNSON CAREER HIGHS

7.0 at Virginia (3/22/15)
7 (two times), last vs. Wake Forest (3/15/15)
6 (two times), last at NC State (4/4/15)
6 vs. UNC Wilmington (3/1/15)
3 (three times), last vs. Villanova (3/2/16)
6 (three times), last at Miami (4/24/15)

7 · STEVEN WELLS

WELLS SEASON HIGHS - BATTING

At-Bats	2 vs. Boston College (3/11/17)
Runs	2 vs. Boston College (3/11/17)
Hits	1 vs. Boston College (3/11/17)
RBI	-
Walks	1 vs. Samford (2/24/17)
Hit by Pitch	1 vs. Boston College (3/11/17)
Stolen Bases	-

WELLS SEASON HIGHS - PITCHING

Innings Pitched	1.U (two times), last at Virginia Tech (3/1//1/)
Hits Allowed	2 (two times), last vs. Boston College (3/10/17)
Runs Allowed	2 vs. Boston College (3/10/17)
Earned Runs Allowed	1 vs. VCU (2/17/17)
Walks Allowed	1 vs. Boston College (3/10/17)
Strikeouts	1 (three times), last at Virginia Tech (3/19/17)

WELLS CAREER HIGHS - BATTING

At-Bats	6 vs. Notre Dame (4/23/16)
Runs	2 (nine times), last vs. Boston College (3/11/17)
Hits	3 (four times), last vs. Georgia Tech - ACC Tournament (5/26/16)
RBI	5 at Wake Forest (4/16/16)
Walks	3 vs. College of Charleston (2/27/16)
Hit by Pitch	1 (two times), last vs. Boston College (3/11/17)
Stolen Bases	1 (two times), last vs. Miami (5/21/16)

WELLS CAREER HIGHS - PITCHING

Innings Pitched	1.0 (three times), last at Virginia Tech (3/17/17)
Hits Allowed	2 (two times), last vs. Boston College (3/10/17)
Runs Allowed	2 vs. Boston College (3/10/17)
Earned Runs Allowed	1 vs. VCU (2/17/17)
Walks Allowed	1 vs. Boston College (3/10/17)
Strikeouts	2 at Miami (4/26/15)

8 · J.C. FLOWERS

FLOWERS SEASON & CAREER HIGHS

At-Bats	5 vs. Jacksonville (3/21/17)
Runs	3 vs. Samford (2/26/17)
Hits	3 vs. Jacksonville (3/21/17)
RBI	3 vs. Boston College (3/11/17)
Walks	3 vs. Oakland (3/3/17)
Hit by Pitch	1 (two times), last vs. Oakland (3/4/17)
Stolen Bases	1 (three times), last vs. Boston College (3/11/17)

10 • TAYLOR WALLS

WALLS SEASON HIGHS

6 vs. Boston College (3/11/17)
3 (two times), last vs. Boston College (3/11/17)
4 vs. Jacksonville (3/21/17)
3 (four times), last vs. Boston College (3/11/17)
4 vs. Boston College (3/11/17)
1 vs. Boston College (3/11/17)
1 (four times), last at Florida Gulf Coast (3/15/17)

WALLS CAREER HIGHS

At-Bats	6 (six times), last vs. Boston College (3/11/17)
Runs	4 at Pittsburgh (3/18/16)
Hits	4 (three times), last vs. Jacksonville (3/21/17)
RBI	4 (two times), last vs. Florida Gulf Coast (5/11/16)
Walks	4 (two times), last vs. Boston College (3/11/17)
Hit by Pitch	1 (eight times), last vs. Boston College (3/11/17)
Stolen Bases	3 vs. Villanova (3/2/16)

12 · BRANDON REITZ

REITZ SEASON & CAREER HIGHS

Innings Pitched	1.0 (three times), last vs. Boston College (3/11/17)
Hits Allowed	2 vs. Oakland (3/4/17)
Runs Allowed	1 (two times), last vs. Oakland (3/4/17)
Earned Runs Allowed	1 (two times), last vs. Oakland (3/4/17)
Walks Allowed	1 (two times), last vs. Oakland (3/4/17)
Strikeouts	2 vs. Samford (2/24/17)

13 · DONOVAN PETREY

PETREY SEASON HIGHS

At-Bats	2 vs. Samford (2/24/17)
Runs	1 vs. Samford (2/25/17)
Hits	-
RBI	1 vs. Oakland (3/3/17)
Walks	1 (three times), last at Virginia Tech (3/17/17)
Hit by Pitch	1 vs. VCU (2/19/17)
Stolen Bases	_

PETREY CAREER HIGHS

At-Bats	5 vs. Rhode Island (2/21/16)
Runs	2 (two times), last at Wake Forest (4/16/16)
Hits	3 vs. Rhode Island (2/21/16)
RBI	3 vs. Rhode Island (2/21/16)
Walks	1 (16 times), last at Virginia Tech (3/17/17)
Hit by Pitch	1 (six times), last vs. VCU (2/19/17)
Stolen Bases	1 (two times), last at Clemson (5/1/16)

14 · TYLER HOLTON

HOLTON SEASON HIGHS - PITCHING

Innings Pitched	7.0 vs. Samford (2/25/17)
Hits Allowed	6 at Virginia Tech (3/18/17)
Runs Allowed	6 at Virginia Tech (3/18/17)
Earned Runs Allowed	6 at Virginia Tech (3/18/17)
Walks Allowed	3 (two times), last at Virginia Tech (3/18/17)
Strikeouts	13 vs. Oakland (3/4/17)

HOLTON CAREER HIGHS - BATTING

At-Bats	4 (two times), last vs. South Alabama - NCAA Tournament (6/5/16)
Runs	2 vs. Villanova (3/2/16)
Hits	1 (six times), last vs. South Alabama - NCAA Tournament (6/5/16)
RBI	2 (two times), last vs. South Alabama - NCAA Tournament (6/5/16)
Walks	1 (four times), last at Florida - NCAA Tournament (6/11/16)
Hit by Pitch	2 vs. Rhode Island (2/21/16)
Stolen Bases	3

HOLTON CAREER HIGHS - PITCHING

Innings Pitched	7.0 (two times), last vs. Samford (2/25/17)
Hits Allowed	9 vs. Jacksonville (3/1/16)
Runs Allowed	6 (two times), last at Virginia Tech (3/18/17)
Earned Runs Allowed	6 at Virginia Tech (3/18/17)
Walks Allowed	3 (five times), last at Virginia Tech (3/18/17)
Strikeouts	13 vs. Oakland (3/4/17)

15 · HANK TRULUCK

TRULUCK SEASON HIGHS

At-Bats	1 (11 times), last at Virginia Tech (3/17/17)
Runs	1 (two times), last vs. Jacksonville (3/21/17)
Hits	1 (four times), last at Virginia Tech (3/17/17)
RBI	1 vs. Oakland (3/3/17)
Walks	1 (two times), last at Virginia Tech (3/19/17)
Hit by Pitch	2 vs. Boston College (3/11/17)
Stolen Bases	-

TRULUCK CAREER HIGHS

At-Bats	4 (six times), last vs. Clemson - ACC Tournament (5/29/16)
Runs	2 (five times), last at USF (3/8/16)
Hits	2 (six times), last vs. Bowling Green State (5/7/16)
RBI	4 vs. USF (3/3/15)
Walks	4 at Virginia (3/22/15)
Hit by Pitch	2 (two times), last vs. Boston College (3/11/17)
Stolen Bases	1 (five times), last vs. Coastal Carolina (5/21/15)

17 · CLAYTON KWIATKOWSKI

KWIATKOWSKI SEASON & CAREER HIGHS

Innings Pitched	2.0 (two times), last at Virginia Tech (3/17/17)
Hits Allowed	2 at Virginia Tech (3/17/17)
Runs Allowed	1 at Virginia Tech (3/17/17)
Earned Runs Allowed	1 at Virginia Tech (3/17/17)
Walks Allowed	1 vs. Boston College (3/11/17)
Strikeouts	3 vs. Boston College (3/11/17)

18 • ED VOYLES

E. VOYLES SEASON HIGHS

Innings Pitched	2.0 at UCF (3/8/17)
Hits Allowed	4 vs. Oakland (3/3/17)
Runs Allowed	3 (two times), last at Florida Gulf Coast (3/15/17)
Earned Runs Allowed	3 vs. Oakland (3/3/17)
Walks Allowed	1 at Florida Gulf Coast (3/15/17)
Strikeouts	1 (four times), last vs. Boston College (3/11/17)

E. VOYLES CAREER HIGHS

Innings Pitched	4.U (two times), last at Wake Forest (4/1//16)
Hits Allowed	5 (four times), last at Duke (5/15/16)
Runs Allowed	6 vs. Clemson - ACC Tournament (5/29/16)
Earned Runs Allowed	3 (three times), last vs. Oakland (3/3/17)
Walks Allowed	? (five times), last vs. Clemson - ACC Tournament (5/29/16)
Strikeouts	6 vs. Villanova (3/2/16)

19 · ANDREW KARP

KARP SEASON HIGHS

Innings Pitched 7.0 (two times), last at Florida (3,	(14/17)
Hits Allowed 5 (two times), last at Florida (3)	(14/17)
Runs Allowed 6 vs. Jacksonville (3)	(21/17)
Earned Runs Allowed 6 vs. Jacksonville (3)	(21/17)
Walks Allowed 2 (two times), last vs. Jacksonville (3)	(21/17)
Strikeouts 11 at Florida (3)	(14/17)

KARP CAREER HIGHS

Innings Pitched	7.0 (two times), last at Florida (3/14/17)
Hits Allowed	5 (two times), last at Florida (3/14/17)
Runs Allowed	6 vs. Jacksonville (3/21/17)
Earned Runs Allowed	6 vs. Jacksonville (3/21/17)
Walks Allowed	3 at Jacksonville (5/10/16)
Strikeouts	11 at Florida (3/14/17)

SEMINOLES.COM —

SEASON & CAREER HIGHS

20 · KYLE CAVANAUGH

CAVANAUGH SEASON & CAREER HIGHS

At-Bats	2 (three times), last vs. Oakland (3/4/17)
Runs	1 (two times), last vs. Boston College (3/11/17)
Hits	2 vs. Samford (2/24/17)
RBI	-
Walks	1 (two times), last vs. Boston College (3/11/17)
Hit by Pitch	1 at Virginia Tech (3/17/17)
Stolen Bases	-

23 · RYAN MEJIA

MEJIA SEASON & CAREER HIGHS

	WILLER HIZOHO
At-Bats	1 (five times), last vs. Boston College (3/11/17)
Runs	-
Hits	1 (two times), last vs. Boston College (3/11/17)
RBI	2 vs. Boston College (3/11/17)
Walks	1 vs. Samford (2/24/17)
Hit by Pitch	-
Stolen Bases	-

24 • MATT HENDERSON

HENDERSON SEASON HIGHS

At-Bats	4 (three times), last at UCF (3/7/17)
Runs	2 (two times), last vs. Samford (2/26/17)
Hits	2 (two times), last at Virginia Tech (3/18/17)
RBI	2 vs. Boston College (3/11/17)
Walks	3 (two times), last vs. Boston College (3/11/17)
Hit by Pitch	1 (two times), last vs. Samford (2/24/17)
Stolen Bases	1 (three times), last at Florida Gulf Coast (3/15/17)

HENDERSON CAREER HIGHS

At-Bats	5 (two times), last vs. Villanova (3/2/16)
Runs	3 (four times), last vs. South Alabama - NCAA Tournament (6/5/16)
Hits	4 vs. Louisville (4/8/16)
RBI	2 (four times), last vs. Boston College (3/11/17)
Walks	3 (five times), last vs. Boston College (3/11/17)
Hit by Pitch	2 vs. Miami (5/21/16)
Stolen Base	s 2 at Pittsburgh (3/19/16)

25 • RONNIE RAMIREZ

RAMIREZ CAREER HIGHS

Innings Pitched	1.1 vs. St. John's (3/4/16)
Hits Allowed	4 vs. Georgia Tech (3/12/16)
Runs Allowed	4 vs. Georgia Tech (3/12/16)
Earned Runs Allowed	3 vs. Georgia Tech (3/12/16)
Walks Allowed	1 vs. Georgia Tech (3/12/16)
Strikeouts	1 (two times), last vs. Georgia Tech (3/12/16)

26 · COLE SANDS

SANDS SEASON HIGHS

Innings Pitched	6.U vs. Boston College (3/10/17)
Hits Allowed	8 vs. Boston College (3/10/17)
Runs Allowed	7 vs. Oakland (3/3/17)
Earned Runs Allowed	5 vs. Boston College (3/10/17)
Walks Allowed	2 (four times), last at Virginia Tech (3/17/17)
Strikeouts	7 at Virginia Tech (3/17/17)

SANDS CAREER HIGHS

Innings Pitched	6.0 (three times), last vs. Boston College (3/10/17)
Hits Allowed	8 (two times), last vs. Boston College (3/10/17)
Runs Allowed	7 vs. Oakland (3/3/17)
Earned Runs Allowed	5 (three times), last vs. Boston College (3/10/17)
Walks Allowed	5 at Pittsburgh (3/20/16)
Strikeouts	7 at Virginia Tech (3/17/17)
Earned Runs Allowed Walks Allowed	5 (three times), last vs. Boston College (3/10/17) 5 at Pittsburgh (3/20/16)

28 · DYLAN BUSBY

BUSBY SEASON HIGHS

At-Bats	6 vs. Boston College (3/11/1/)
Runs	4 vs. Oakland (3/5/17)
Hits	3 vs. Oakland (3/5/17)
RBI	4 vs. Samford (2/24/17)
Walks	1 (four times), last at UCF (3/8/17)
Hit by Pitch	1 (five times), last vs. Jacksonville (3/21/17)
Stolen Bases	2 vs. Samford (2/26/17)

BUSBY CAREER HIGHS

At-Bats	8 at Miami (4/24/15)
Runs	4 vs. Oakland (3/5/17)
Hits	4 vs. Miami - ACC Tournament (5/28/16)
RBI	5 (two times), last vs. Alabama State (6/3/16)
Walks	4 vs. Villanova (3/2/16)
Hit by Pitch	2 (two times), last vs. Coastal Carolina (5/3/15)
Stolen Bases	2 (four times), last vs. Samford (2/26/17)

29 · QUINCY NIEPORTE

NIEPORTE SEASON HIGHS

At-Bats	5 (three times), last at Virginia Tech (3/18/17)
Runs	3 vs. Samford (2/24/17)
Hits	2 (six times), last at Virginia Tech (3/18/17)
RBI	6 at Virginia Tech (3/18/17)
Walks	2 (three times), last at Florida Gulf Coast (3/15/17)
Hit by Pitch	2 vs. Oakland (3/3/17)
Stolen Bases	-

NIEPORTE CAREER HIGHS

At-Bats	6 (two times), last vs. Notre Dame (4/23/16)
Runs	3 (four times), last vs. Samford (2/24/17)
Hits	4 (two times), last vs. Notre Dame (4/23/16)
RBI	7 vs. UCF (3/11/15)
Walks	2 (four times), last at Florida Gulf Coast (3/15/17)
Hit by Pitch	2 (two times), last vs. Oakland (3/3/17)
Stolen Bases	1 (three times), last at Pittsburgh (3/19/16)

30 · WILL ZIRZOW

ZIRZOW SEASON HIGHS

Innings Pitched	5.0 at UCF (3/8/17)
Hits Allowed	3 at Virginia Tech (3/18/17)
Runs Allowed	4 at Virginia Tech (3/18/17)
Earned Runs Allowed	2 (two times), last at Virginia Tech (3/19/17)
Walks Allowed	3 vs. Oakland (3/3/17)
Strikeouts	7 at UCF (3/8/17)

ZIRZOW CAREER HIGHS

Innings Pitched	5.0 at UCF (3/8/17)
Hits Allowed	4 vs. Clemson - ACC Tournament (5/29/16)
Runs Allowed	4 (two times), last at Virginia Tech (3/18/17)
Earned Runs Allowed	4 at NC State (4/4/15)
Walks Allowed	3 vs. Oakland (3/3/17)
Strikeouts	7 at UCF (3/8/17)

31 · ALEC BYRD

BYRD SEASON HIGHS

Innings Pitched	2.0 at UCF (3/7/17)
Hits Allowed	5 (two times), last at Virginia Tech (3/19/17)
Runs Allowed	6 at Virginia Tech (3/19/17)
Earned Runs Allowed	6 at Virginia Tech (3/19/17)
Walks Allowed	3 at Florida Gulf Coast (3/15/17)
Strikeouts	4 at UCF (3/7/17)

BYRD CAREER HIGHS

Innings Pitched	5.2 vs. USF (3/4/15)
Hits Allowed	6 vs. UCF (3/10/15)
Runs Allowed	6 (two times), last at Virginia Tech (3/19/17)
Earned Runs Allowed	6 (two times), last at Virginia Tech (3/19/17)
Walks Allowed	3 (three times), last at Florida Gulf Coast (3/15/17)
Strikeouts	8 vs. UNC Wilmington (2/27/15)

32 · GRANT STEWART

STEWART SEASON & CAREER HIGHS

Innings Pitched	1.0 (three times), last vs. Boston College (3/10/17)
Hits Allowed	1 (three times), last at Virginia Tech (3/19/17)
Runs Allowed	2 at Virginia Tech (3/19/17)
Earned Runs Allowed	2 at Virginia Tech (3/19/17)
Walks Allowed	1 (three times), last at Virginia Tech (3/19/17)
Strikeouts	3 vs. Boston College (3/10/17)

33 · CHASE HANEY

HANEY SEASON HIGHS

Innings Pitched	1.1 at Virginia Tech (3/18/17)
Hits Allowed	2 vs. Jacksonville (3/21/17)
Runs Allowed	1 vs. USF (2/21/17)
Earned Runs Allowed	1 vs. USF (2/21/17)
Walks Allowed	1 (three times), last at Virginia Tech (3/18/17)
Strikeouts	1 (five times), last at Florida (3/14/17)

HANEY CAREER HIGHS

Innings Pitched		3.2 vs. Georgia Tech (3/12/16)
Hits Allowed	4 (two tim	es), last vs. So. Alabama - NCAA Tournament (6/5/16)
Runs Allowed		3 vs. South Alabama - NCAA Tournament (6/5/16)
Earned Runs All	owed	2 (five times), last at Florida - NCAA Tournament (6/12/16)
Walks Allowed		3 (two times), last at USF (3/8/16)
Strikeouts		4 at USF (3/8/16)

35 · CAL RALEIGH

RALEIGH SEASON HIGHS

At-Bats	5 (four times), last at Florida Gulf Coast (3/15/17)
Runs	3 (three times), last vs. Jacksonville (3/21/17)
Hits	3 (two times), last vs. Jacksonville (3/21/17)
RBI	2 (three times), last at Florida Gulf Coast (3/15/17)
Walks	2 (four times), last at Virginia Tech (3/17/17)
Hit by Pitch	1 vs. Samford (2/25/17)
Stolen Bases	1 vs. Oakland (3/5/17)

RALEIGH CAREER HIGHS

At-Bats	5 (16 times), last at Florida Gulf Coast (3/15/17)
Runs	3 (four times), last vs. Jacksonville (3/21/17)
Hits	3 (five times), last vs. Jacksonville (3/21/17)
RBI	4 at Pittsburgh (3/19/16)
Walks	3 at Florida - NCAA Tournament (6/11/16)
Hit by Pitch	1 (five times), last vs. Samford (2/25/17)
Stolen Bases	1 (two times), last vs. Oakland (3/5/17)

38 • RHETT APLIN

APLIN SEASON & CAREER HIGHS

At-Bats	5 (six times), last vs. Jacksonville (3/21/17)
Runs	4 vs. Samford (2/24/17)
Hits	4 vs. Samford (2/24/17)
RBI	4 vs. Samford (2/24/17)
Walks	2 (two times), last vs. Oakland (3/3/17)
Hit by Pitch	1 (four times), last at Florida Gulf Coast (3/15/17)
Stolen Bases	2 at Florida Gulf Coast (3/15/17)

42 · JIM VOYLES

J. VOYLES SEASON HIGHS

Innings Pitched	3.1 vs. Jacksonville (3/21/17)
Hits Allowed	4 vs. Jacksonville (3/21/17)
Runs Allowed	2 at Jacksonville (2/28/17)
Earned Runs Allowed	2 at Jacksonville (2/28/17)
Walks Allowed	1 (seven times), last at Virginia Tech (3/18/17)
Strikeouts	5 vs. Oakland (3/5/17

J. VOYLES CAREER HIGHS

Innings Pitched		5.0 vs. UCF (3/22/16
Hits Allowed		6 vs. Florida Gulf Coast (4/8/15
Runs Allowed		7 vs. Clemson - ACC Tournament (5/29/16
Earned Runs Allo	wed	7 vs. Clemson - ACC Tournament (5/29/16
Walks Allowed	3 (three times), la	st vs. Clemson - ACC Tournament (5/29/16
Strikeouts		6 at Pittsburgh (3/19/16

43 · DREW PARRISH

PARRISH SEASON & CAREER HIGHS

Innings Pitched	6.0 (two times), last vs. Boston College (3/11/17)
Hits Allowed	8 at Virginia Tech (3/19/17)
Runs Allowed	7 at Virginia Tech (3/19/17)
Earned Runs Allowed	7 at Virginia Tech (3/19/17)
Walks Allowed	2 (three times), last at Virginia Tech (3/19/17)
Strikeouts	7 at Virginia Tech (3/19/17)

SEMINOLES.COM

SEASON & CAREER HIGHS

46 • DREW CARLTON

CARLTON SEASON HIGHS

Innings Pitched	5.2 vs. VCU (2/1//1/)
Hits Allowed	9 vs. VCU (2/17/17)
Runs Allowed	2 (two times), last at Virginia Tech (3/18/17)
Earned Runs Allowed	2 (two times), last at Virginia Tech (3/18/17)
Walks Allowed	1 vs. Samford (2/26/17)
Strikeouts	4 vs. VCU (2/17/17)

CARLTON CAREER HIGHS

Innings Pitched	9.0 at Florida - NCAA Tournament (6/11/16)
Hits Allowed	11 at Wake Forest (4/16/16)
Runs Allowed	8 at Wake Forest (4/16/16)
Earned Runs Allowed	7 (three times), last at Wake Forest (4/16/16)
Walks Allowed	4 at Clemson (5/1/16)
Strikeouts	9 (three times), last vs. Bowling Green State (5/7/16)

53 • BRYAN BUSSEY

BUSSEY SEASON HIGHS

At-Bats	2 vs. Samford (2/24/17)
Runs	1 vs. Boston College (3/11/17)
Hits	_
RBI	1 vs. Oakland (3/5/17)
Walks	1 vs. Boston College (3/11/17)
Hit by Pitch	1 vs. Oakland (3/5/17)
Stolen Bases	_

BUSSEY CAREER HIGHS

At-Bats	3 (two times), last vs. Villanova (3/2/16)
Runs	1 (three times), last vs. Boston College (3/11/17)
Hits	1 (four times), last vs. Clemson - ACC Tournament (5/29/16)
RBI	2 vs. Villanova (3/2/16)
Walks	1 (two times), last vs. Boston College (3/11/17)
Hit by Pitch	1 (three times), last vs. Oakland (3/5/17)
Stolen Bases	-

SEMINOLES.COM —

FSU SEASON STATS

2017 Florida State Baseball Overall Statistics for Florida State (as of Mar 21, 2017) (All games Sorted by Batting avg)



Record: 15-7 Home: 11-3 Away: 4-4 ACC: 3-3

Player	avg	gp-gs	ab	r	h	2b	3b	hr	rbi	tb	slg%	bb	hp	so	gdp	ob%	sf	sh	sb-att	ро	а	e f	fld%
38 APLIN,Rhett	.338	22-19	71	18	24	5	0	3	15	38	.535	9	4	12	1	.430	2	0	2-3	18	0	0	1.000
29 NIEPORTE, Quincy	.307	21-21	75	18	23	1	0	6	34	42	.560	12	4	12	0	.419	2	1	0-0	121	5	2	.984
3 DERR,Nick	.295	22-18	61	19	18	1	0	1	11	22	.361	18	6	17	1	.483	2	0	5-5	11	8	2	.905
8 FLOWERS,JC	.279	22-22	68	17	19	1	2	2	18	30	.441	13	2	19	2	.405	1	4	3-3	42	0	1	.977
35 RALEIGH,Cal	.265	22-22	83	20	22	8	0	3	14	39	.470	14	1	13	2	.374	1	0	1-1	180	24	5	.976
10 WALLS, Taylor	.253	22-22	79	30	20	4	1	3	20	35	.443	26	1	14	3	.439	1	0	4-4	29	55	3	.966
28 BUSBY,Dylan	.244	22-21	86	17	21	5	1	3	17	37	.430	4	5	26	3	.316	0	3	5-5	65	29	6	.940
1 DAUGHTRY, Tyler	.222	22-18	54	15	12	5	0	0	10	17	.315	26	1	16	2	.470	2	0	3-4	16	19	2	.946
24 HENDERSON, Matt	.216	21-19	51	12	11	0	0	0	6	11	.216	16	2	14	1	.414	1	2	3-3	30	36	2	.971
30 ZIRZOW,Will	1.000	1-0	1	0	1	0	0	0	0	1	1.000	0	0	0	0	1.000	0	0	0-0	2	4	0	1.000
23 MEJIA,Ryan	.400	7-0	5	0	2	0	0	0	3	2	.400	1	0	0	0	.500	0	0	0-0	2	0	0	1.000
15 TRULUCK, Hank	.364	18-1	11	2	4	1	0	1	1	8	.727	2	3	5	1	.563	0	0	0-0	4	4	0	1.000
2 LUECK, Jackson	.333	14-12	48	10	16	3	0	0	16	19	.396	5	3	10	1	.414	2	0	2-2	8	0	0	1.000
7 WELLS,Steven	.250	5-1	4	2	1	0	0	0	0	1	.250	1	1	1	0	.500	0	0	0-0	4	3	0	1.000
20 CAVANAUGH,Kyle	.214	12-2	14	2	3	0	0	0	0	3	.214	2	1	6	0	.353	0	0	0-0	14	2	0	1.000
13 PETREY,Donovan	.000	12-0	10	1	0	0	0	0	1	0	.000	3	1	3	0	.286	0	0	0-0	4	0	0	1.000
53 BUSSEY, Bryan	.000	12-0	8	1	0	0	0	0	1	0	.000	1	1	0	0	.182	1	0	0-0	23	3	0	1.000
17 KWIATKOWSKI, Clayton	.000	1-0	1	0	0	0	0	0	0	0	.000	0	0	0	0	.000	0	0	0-0	0	1	0	1.000
Totals	.270	22	730	184	197	34	4	22	167	305	.418	153	36	168	17	.413	15	10	28-30	582	216	25	.970
Opponents	.235	22	729	100	171	42	3	7	90	240	.329	67	25	215	12	.318	6	13	8-13	563	181	41	.948

LOB - Team (197), Opp (158). DPs turned - Team (13), Opp (20).

(All games Sorted by Earned run avg)

Player	era	w-l	app gs	сg	sho	sv	ip	h	r	er	bb	so	2b	3b	hr	b/avg	wp	hp	bk s	sfa s	sha_
14 HOLTON, Tyler	2.20	4-0	5 5	0	0/1	0	28.2	15	9	7	9	43	3	0	1	.152	2	3	0	0	2
26 SANDS,Cole	3.91	3-1	5 5	0	0/0	0	25.1	25	17	11	9	19	6	0	1	.253	2	2	0	0	1
19 KARP, Andrew	4.10	0-1	6 5	0	0/0	0	26.1	19	12	12	5	34	3	0	1	.204	0	3	0	0	2
43 PARRISH, Drew	5.16	2-1	6 4	0	0/1	0	22.2	24	14	13	7	24	5	0	0	.270	2	2	0	1	0
33 HANEY, Chase	0.90	1-0	12 0	0	0/1	0	10.0	5	1	1	3	6	1	0	0	.147	0	3	1	1	1
17 KWIATKOWSKI, Clayton	1.29	0-0	5 0	0	0/0	0	7.0	4	1	1	1	7	1	1	0	.167	1	2	0	1	0
46 CARLTON, Drew	2.30	1-1	9 1	0	0/2	2	15.2	14	4	4	1	12	3	1	0	.237	1	2	0	1	0
30 ZIRZOW,Will	2.60	1-1	9 0	0	0/1	0	17.1	8	8	5	9	23	4	0	1	.138	2	3	0	0	2
7 WELLS, Steven	2.70	0-0	6 0	0	0/0	0	3.1	8	3	1	1	3	2	0	0	.471	1	1	0	1	1
42 VOYLES,Jim	3.24	1-0	10 0	0	0/2	0	16.2	20	7	6	7	18	5	0	1	.299	3	0	0	1	0
12 REITZ,Brandon	6.00	0-0	3 0	0	0/0	0	3.0	3	2	2	2	3	0	0	1	.250	2	0	0	0	0
32 STEWART, Grant	8.10	0-0	5 0	0	0/0	0	3.1	3	3	3	3	7	2	0	0	.250	1	0	0	0	1
18 VOYLES,Ed	8.53	1-1	6 2	0	0/2	0	6.1	13	9	6	1	4	5	1	0	.433	0	1	0	0	3
31 BYRD,Alec	10.80	1-1	11 0	0	0/1	0	8.1	10	10	10	9	12	2	0	1	.278	0	3	0	0	0
Totals	3.80	15-7	22 22	0	3/3	2	194.0	171	100	82	67	215	42	3	7	.235	17	25	1	6	13
Opponents	7.77	7-15	22 22	0	3/3	6	187.2	197	184	162	153	168	34	4	22	.270	16	36	3	15	10

PB - Team (4), RALEIGH,C 3, BUSSEY,B 1, Opp (12). Pickoffs - Team (4), RALEIGH,C 3, HOLTON,T 1, Opp (2).

FSU SEASON STATS

2017 Florida State Baseball Conference statistics for Florida State (as of Mar 19, 2017) (ACC games only Sorted by Batting avg)



Record: 3-3 Home: 2-1 Away: 1-2 ACC: 3-3

Player	avg	gp-gs	ab	r	h	2b	3b	hr	rbi	tb	slg%	bb	hp	so (gdp	ob%	sf	sh	sb-att	ро	а	e fld%
29 NIEPORTE, Quincy	.400	5-5	20	4	8	1	0	2	12	15	.750	2	0	3	0	.455	0	0	0-0	14	0	0 1.000
35 RALEIGH,Cal	.381	6-6	21	6	8	5	0	1	4	16	.762	3	0	2	1	.458	0	0	0-0	43	5	0 1.000
38 APLIN,Rhett	.360	6-6	25	4	9	0	0	1	4	12	.480	1	0	6	0	.370	1	0	0-1	6	0	0 1.000
28 BUSBY, Dylan	.280	6-6	25	4	7	1	0	2	6	14	.560	0	1	7	2	.308	0	1	0-0	27	4	0 1.000
8 FLOWERS,JC	.273	6-6	22	4	6	0	2	1	7	13	.591	1	0	7	1	.304	0	1	1-1	14	0	0 1.000
10 WALLS, Taylor	.261	6-6	23	9	6	0	0	2	6	12	.522	5	1	4	2	.414	0	0	0-0	6	20	2 .929
1 DAUGHTRY,Tyler	.250	6-6	12	4	3	1	0	0	2	4	.333	15	0	4	1	.667	0	0	0-1	5	9	0 1.000
3 DERR, Nick	.188	6-6	16	7	3	0	0	0	4	3	.188	7	3	6	1	.481	1	0	2-2	5	0	0 1.000
24 HENDERSON, Matt	.167	6-6	12	4	2	0	0	0	2	2	.167	7	0	2	0	.474	0	1	1-1	12	10	2 .917
23 MEJIA,Ryan	.500	2-0	2	0	1	0	0	0	2	1	.500	0	0	0	0	.500	0	0	0-0	1	0	0 1.000
15 TRULUCK, Hank	.500	5-0	2	0	1	1	0	0	0	2	1.000	1	2	1	0	.800	0	0	0-0	2	2	0 1.000
7 WELLS,Steven	.333	3-1	3	2	1	0	0	0	0	1	.333	0	1	0	0	.500	0	0	0-0	1	0	0 1.000
53 BUSSEY, Bryan	.000	4-0	4	1	0	0	0	0	0	0	.000	1	0	0	0	.200	0	0	0-0	9	0	0 1.000
13 PETREY,Donovan	.000	5-0	4	0	0	0	0	0	0	0	.000	2	0	1	0	.333	0	0	0-0	3	0	0 1.000
20 CAVANAUGH, Kyle	.000	5-0	4	1	0	0	0	0	0	0	.000	1	1	2	0	.333	0	0	0-0	7	0	0 1.000
17 KWIATKOWSKI, Clayton	.000	1-0	1	0	0	0	0	0	0	0	.000	0	0	0	0	.000	0	0	0-0	0	1	0 1.000
2 LUECK, Jackson	.000	1-0	1	0	0	0	0	0	0	0	.000	0	0	0	0	.000	0	0	0-0	0	0	0 .000
Totals	.279	6	197	50	55	9	2	9	49	95	.482	46	9	45	8	.433	2	3	4-6	156	54	5 .977
Opponents	.275	6	211	41	58	17	2	4	39	91	.431	26	8	54	3	.372	2	1	3-5	156	54	5 .977

LOB - Team (51), Opp (51). DPs turned - Team (3), Opp (10).

(ACC games only Sorted by Earned run avg)

Player	era	w-l	app g	5 (cg	sho	sv	ip	h	r	er	bb	so	2b	3b	hr	b/avg	wp	hp	bk s	sfa s	sha_
26 SANDS,Cole	4.63	1-1	2 2	2	0	0/0	0	11.2	11	6	6	3	9	1	0	0	.244	1	1	0	0	0
43 PARRISH, Drew	5.56	1-1	2 2	2	0	0/1	0	11.1	14	7	7	4	12	3	0	0	.304	2	1	0	0	0
14 HOLTON, Tyler	5.59	1-0	2 2	2	0	0/0	0	9.2	8	7	6	5	11	2	0	1	.216	0	0	0	0	1
33 HANEY,Chase	0.00	0-0	3 ()	0	0/1	0	2.2	1	0	0	2	2	1	0	0	.111	0	1	0	0	0
7 WELLS, Steven	0.00	0-0	3 ()	0	0/0	0	1.1	4	2	0	1	2	2	0	0	.444	0	0	0	0	0
12 REITZ,Brandon	0.00	0-0	1 ()	0	0/0	0	1.0	0	0	0	0	1	0	0	0	.000	0	0	0	0	0
18 VOYLES,Ed	0.00	0-0	1 ()	0	0/1	0	1.0	0	0	0	0	1	0	0	0	.000	0	0	0	0	0
17 KWIATKOWSKI, Clayton	1.80	0-0	3 ()	0	0/0	0	5.0	2	1	1	1	6	1	1	0	.125	1	2	0	1	0
42 VOYLES,Jim	5.40	0-0	2 ()	0	0/0	0	3.1	4	2	2	2	3	1	0	1	.333	1	0	0	1	0
46 CARLTON, Drew	9.00	0-0	2 ()	0	0/1	0	2.0	3	2	2	0	2	1	1	0	.300	1	1	0	0	0
32 STEWART, Grant	18.00	0-0	2 ()	0	0/0	0	1.0	1	2	2	1	3	1	0	0	.250	0	0	0	0	0
30 ZIRZOW,Will	27.00	0-1	2 ()	0	0/0	0	1.1	5	6	4	3	2	3	0	1	.500	1	0	0	0	0
31 BYRD,Alec	81.00	0-0	3 ()	0	0/1	0	0.2	5	6	6	4	0	1	0	1	.714	0	2	0	0	0
Totals	6.23	3-3	6	5	0	1/1	0	52.0	58	41	36	26	54	17	2	4	.275	7	8	0	2	1
Opponents	8.48	3-3	6	5	0	1/1	2	52.0	55	50	49	46	45	9	2	9	.279	4	9	0	2	3

PB - Team (1), BUSSEY,B 1, Opp (3). Pickoffs - Team (0), Opp (1).