

Overview

The DM7 is a Dante-equipped versatile digital mixing console with unparalleled sound quality, ease of operation, and high reliability that make it perfect for a wide range of applications. The DM7 is configured with 12 + 12 + 4 faders and a 2 x 12.1" + 1 x 7" multi-touch screen.





Features

- Input mixing channels: 120 mono
- Buses: 48 Mix + 12 Matrix + 2 Stereo
- Display: 12.1" multi-touch screen x 2, 7" multi-touch screen x 1
- Faders: 28 (12 + 12 + 4)
- Analog I/O: 32 inputs / 16 outputs
- Dante: 144 in / 144 out
- AES/EBU: 2 in / 2 out (with SRC)
- Slot: PY Slot x 1
- USB Audio Interface: 18 in / 18 out
- · Power supply: Redundant power supply built-in
- Power consumption: 240 W
- Dimensions (W x H x D): 793 mm x 324 mm x 564 mm (31.3" x 12.8" x 22.2")
- Net Weight: 23.5 kg (51.8 lb)



Specifications 1/3

Functional Specifications

	Input Channels	120 mono			
	Mix Buses	48			
	Matrices	12 (Input to Matrix supported)			
Mixing Capacity	Stereo Buses	2			
	Mono Buses	1 (Stereo B can be changed)			
	Cue Buses	2			
	Analog Input	32			
	Analog Output	16			
	Dante I/O	Primary / Secondary			
	AES/EBU Input	2 (4ch)			
	AES/EBU Output	2 (4ch) with SRC			
	Expansion Slot (PY Slot)	1			
	Word Clock I/O	In / Out			
	MIDI I/O	No (MIDI protocol supported on USB to HOST)			
	GPI	5 in / 5 out			
Local Connectors	USB	2 (File Save / Load, 2 Track Rec / Play)			
	USB to Host	1 (USB Type-C, USB2.0)			
	Ethernet	Yes			
	Meter Bridge	On screen			
	Lamp	0 (Built-in LED Strip Light)			
	Video Out	No.			
	TC In	Yes			
	Phones	1			
	AC Inlet	2 (V-Lock Type)			
	External Redundant	Built-in dual power supply			
	Number of Scenes	500			
	Recall Safe	Yes			
	Focus Recall	Yes			
	Fade Time	Yes			
	Preview	No			
Scene Memory	Selective Load / Save	Yes			
	Global Paste	Yes			
	Event List	No			
	Overlay	No			
	Isolate	No			
	Tactile Control Keys	No			
	Input A/B	Yes			
	Gain Compensation	Yes			
	Digital Gain	Yes (-96 dB to +24 dB)			
	ATT	Yes (-96 dB to +24 dB)			
	HPF	20 Hz to 2,000 Hz, -6/-12/-18/-24 dB/oct Selectable			
	PEQ	4 Band Full PEQ (4 algorithms, RTA overlay supported)			
Innut Channal	LPF	20 Hz to 20 kHz, -6/-12 dB/oct			
Input Channel Functions	Dynamics 1	Legacy Comp / Comp260 / Expander / Gate / Ducking / De-Esser			
	Dynamics 2	Legacy Comp / Comp260 / Expander / Gate / Ducking / De-Esser / FET Limiter / Diode Bridge Comp			
	Input Delay	Yes (0 ms to 1,000 ms)			
	Pan	Center Nominal / LR Nominal			
	DCA Group	24 (Output DCA supported)			
	DCA Rollout	Yes			

	MUTE Group	12
	Number of Inserts	4 slots on 1 insert point
Input Channel Functions	Dan Dugan Automixer	Yes (Up to 64ch)
	Direct Out	Yes
	PEQ	8 Band Full PEQ
	GEQ	Virtual Rack (EQ Rack)
Output Channel Functions	Dynamics 1	Legacy Comp / Comp260 / Expander / Gate / Ducking / De-Esser / FET Limiter / Diode Bridge Comp
Functions	Output Channel Delay	Yes (0 ms to 1,000 ms)
	MUTE Group	12
	Number of Inserts	4 slots on 1 insert point
	Number of DSP Resources	64
Premium Rack	Mountable Plug-ins	RND Portico5033 / RND Portico5043 / Portico 5045 / U76 / Opt-2A / Comp276/ Buss Comp 369 / MBC4 / DaNSe / EQ-1A / Equalizer601 / Dynamic EQ / Dynamic EQ4 / REV-X / OpenDeck / Analog Delay / Max100 / Vintage Phaser / Dual Phaser / HQ. Pitch
Effect Rack	Number of DSP Resources	16
Lilotitadi	Number of Effect Programs	43
EQ Rack	Number of DSP Resources	32
- Cartaon	Mountable Device	31BandGEQ / Flex15GEQ / 8Band PEQ (RTA overlay supported)
	Number of I/O Channels	144 in / 144 out
	Number of I/O devices that can be discovered from the console *1	127
Dante	Number of I/O devices that can be mounted	24
	Number of I/O devices with HA remote control	24
	Dante Patch from Console	Yes
USB to Host	Number of I/O Channels	18 in / 18 out
	USB MIDI	Yes
	Solo Mode	Yes
Monitor	Oscillator	Sine Wave 1ch / Sine Wave 2ch / Pink Noise / Burst Noise
	Port to Port	Yes
	Timecode Reader / Display	Yes
	Timecode Chase	No
	GPI	Yes (5 in / 5 out)
Other Functions	MIDI	Yes (USB MIDI)
	OSC Server	Yes
	DAW Remote	Yes
	Nuendo Live: Control Integration	Yes
	Virtual Soundcheck	Yes



Specifications 2/3

	Wireless Mic Monitoring	Yes
	RTA	Yes
	Delay Compensation	Yes
	Output Port Delay	Yes (Up to 20 ports) * Future Update
	Sub In	Yes
	User Levels	Yes
Other Functions	Channel Link	Yes
	Temporary Channel Link	Yes * Future Update
	Multi Language Channel Names	Yes
	Mix / Matrix to Input	Yes
	Split Mode	Yes
	Assist	Yes (HA / Naming / Fader)
	Displays	12.1" multi-touch x 2, 7" multi-touch x 1
	Faders	24 + 4
	Channel / Screen Encoders	Yes
	Channel Name / Color Displays	No (On-screen)
	Custom Fader Banks	Yes
User Interface	Shift Keys	Yes
Oser interface	User Defined Keys	Surface: 12 (6 keys x 4 bank) Utility Screen (On-screen): 12 (12 keys x 4 bank)
	User Defined Knobs	Yes (by 4 encoders below the Utility screen)
	Touch and Turn Knob	Yes
	Monitor Level Knob	No
	Arm Rest	Yes
	Rack Mountable	No
	Editor	DM7 Editor (Win/Mac)
	StageMix	DM7 StageMix
	MonitorMix	Yes
Software	Console File Converter	Yes
	ProVisionaire Control / Touch	Yes
	Software Package	Broadcast Package, Theatre Package

^{*1} This is the maximum number of I/O devices shown in the ONLINE DEVICE LIST of Dante SETUP. Only devices shown in the list can be mounted from the console.

General specifications

Mixing capacity		120 Inputs, 48 Mix + 12 Matrix + 2 Stereo		
Compline freezueneu	External clock frequency range	48 kHz / 96 kHz ±200 ppm		
Sampling frequency	Internal clock frequency	48 kHz / 96 kHz		
Signal delay		Less than 1.5 ms, INPUT to OMNI OUT @Fs=96 kHz		
Screens		12.1" multi-touch screen × 2, 7" multi-touch screen × 1		
Fader		100 mm touch-sensitive motorized fader × 28		
Power requirements		100-240 V, 50/60 Hz		
Power consumption		240 W		
Dimensions (W × H ×	D)	793 mm × 324 mm × 564 mm (31.3" x 12.8" x 22.2") including the rubber feet		
Weight		23.5 kg (51.8 lbs)		
NC value *1	Fan Speed Low	NC=20		
NC value 1	Fan Speed High	NC=30		

Operating temperature range	Min: 0°C, Max: 40°C
Storage temperature range	Min: -20°C, Max: 60°C
Accessories	Owner's Manual, AC power cord × 2, Dust cover, Cable hook, Nuendo Live and VST Rack Elements Download Information leaflet
Optional items	PY cards, DM7 CONTROL (CTL-DM7)

^{*1.} Measured 30 cm horizontally away and vertically up from the unit (front pad)

Audio characteristics

During measurement, all faders were nominal. The output impedance of the signal generator was 150 Ω . The output load impedance was either 600Ω or $10k\Omega$ (set with the Output Load Impedance button on the OMNI OUT screen).

Frequency characteristics

@20Hz-20kHz, reference to the nominal output level @1kHz

Input	Output	RL	Conditions	Min.	Тур.	Max.	Unit
INPUT 1-32	OMNI OUT 1-16	600Ω	GAIN: +66dB	-1.5	0.0	0.5	dB

Total harmonic distortion

Input	Output	RL	Conditions	Min.	Тур.	Max.	Unit
INPUT 1-32	OMNI OUT 1-16	600Ω	+4dBu @20Hz-20k Hz, GAIN: -6dB			0.05	%
INPUT 1-32	PHONES	40Ω	50mW @1kHz, PHONES LEVEL: Max.			0.15	%

^{*1.} Total harmonic distortion was measured using an 80 kHz, 18 dB/octave low pass filter.

Hum & noise *2

Input	Output	RL	Conditions	Min.	Тур.	Max.	Unit
INPUT 1-32	OMNI OUT	600Ω	Rs=150Ω,		-128 EIN*1		dBu
INF 01 1-32	1-16	00012	GAIN: +66dB		-62		
INPUT 1-32	OMNI OUT 1-16	600Ω	Rs=150Ω, GAIN: -6dB		-88	-85	dBu
-	OMNI OUT 1-16	600Ω	Residual output noise; Output channel is off.			-92	dBu
-	PHONES	40Ω	Residual output noise; PHONES LEVEL: Min.			-94	dBu

^{*1.} EIN is Equivalent Input Noise.

Dynamic range

Input	Output	RL	Conditions	Min.	Тур.	Max.	Unit
INPUT 1-32	OMNI OUT 1-16	600Ω	AD + DA, GAIN: -6dB		112		dB
-	OMNI OUT 1-16	600Ω	DA Converter		117		dB

^{*1.} Dynamic range was measured using an A-weight filter.

^{*2.} Hum & noise levels were measured using an A-weight filter.



Specifications 3/3

Crosstalk

Input	Output	Conditions	Min.	Тур.	Max.	Unit
INPUT n	OMNI IN (n-1) or (n+1)	INPUT 1-32, adjacent inputs, GAIN: -6dB			-100	dB
INPUT n	OMNI OUT (n-1) or (n+1)	Input to output			-100	dB

^{*1.} Crosstalk was measured using a 22 kHz, 30 dB/octave low pass filter.

Analog input standards

Input jack	Gain	Input impedance	Source impedance	Input level: Sensitivity *1	Input level: Specified level	Input level: Maximum non-clip level	('onnactor	Balanced / Unbalanced
INPUT 1-32	+66dB	- 7.5kΩ	$50-600\Omega$ Mics & 600Ω Lines	-82dBu (61.6µV)	-62dBu (0.616mV)	-42dBu (6.16mV)	XLR 3-hole chassis *2	Balanced
	-6dB			-10dBu (245mV)	+10dBu (2.45V)	+30dBu (24.5V)		

^{*1.} Sensitivity is the input level needed to produce +4 dBu (1.23 V) or the specified level when all faders and level controls are set to maximum.

Analog output standards

Output jack	Output impedance	Load impedance	Output level: Specified level	Output level: Maximum non-clip level	Connector	Balanced / Unbalanced
OUTPUT 1-16	75Ω	600Ω Lines	+4dBu (1.23 V)	+24dBu (12.3V)	XLR 3-pin chassis *1	Balanced
PHONES	8Ω Phones $40Ω$ Phones	60mW *2	60mW	Otana - Dhana - Caalast /TDO*4	Habalaaad	
PHONES		40Ω Phones	60mW *3	100mW	Stereo Phone Socket (TRS)*4	Unbalanced

^{*1.} The connectors are balanced type (1=GND, 2=HOT, 3=COLD).

Digital I/O standards

Jack	Format	Data length	Level	Audio	Connector	Balanced / Unbalanced
Dante Primary, Secondary	Dante	24bit / 32bit	1000BASE-T	144ch input 144ch output	etherCON CAT5e *1*2	-
USB TO HOST	USB2.0	32-bit	USB2.0	18ch input 18ch output	USB C chassis	_
AES/EBU IN 1/2,3/4 *3	AES/EBU	24-bit	RS422	2ch input	XLR 3-hole chassis *4	Balanced
AES/EBU OUT 1/2, 3/4 *3	AES/EBU	24-bit	RS422	2ch output	XLR 3-pin chassis *4	Balanced

^{*1.} The connection cables are CAT5e or higher.

Control I/O standards

Jack	Format	Level	Connector	Balanced / Unbalanced
WORD CLOCK IN	-	TTL/75Ω terminated	BNC	-
WORD CLOCK OUT	_	TTL/75Ω	BNC	-
TC IN	SMPTE	0.3Vpp(min)/ 10.0Vpp(max), 10kΩ	XLR 3-hole chassis *1	Balanced
USB *2	USB2.0/1.1	USB2.0/1.1	USB A chassis	-
NETWORK	IEEE802.3	10BASE-T/ 100BASE-TX	RJ-45 CAT5 *3*4	-
GPI *5	-	-	D-SUB 15-hole chassis	-

^{*1.} The connectors are balanced type (1=GND, 2=HOT, 3=COLD).

^{*2.} The connectors are balanced type (1=GND, 2=HOT, 3=COLD).

^{*3. 0} dBu = 0.775 Vrms.

^{*4.} The INPUT 1-32 jacks have +48 VDC (phantom power) that can be set from the main unit's software for each terminal.

^{*2.} This is the value when the PHONES LEVEL knob is set to 12dB below the maximum position.
*3. This is the value when the PHONES LEVEL knob is set to 10dB below the maximum position.

^{*4.} The connectors are unbalanced type (Tip = LEFT, Ring = RIGHT, Sleeve = GND).

^{*5. 0} dBu = 0.775 Vrms.

^{*2.} STP is recommended for the connection cables.

^{*3.} Built-in sampling rate converter (DM7 only), Supported input/output frequencies: 40-102kHz

^{*4.} The connectors are balanced type (1=GND, 2=HOT, 3=COLD).

^{*2.} The USB port can supply up to 1A for each jack.

^{*3.} The connection cables are CAT5 or higher.

^{*4.} STP is recommended for the connection cables.

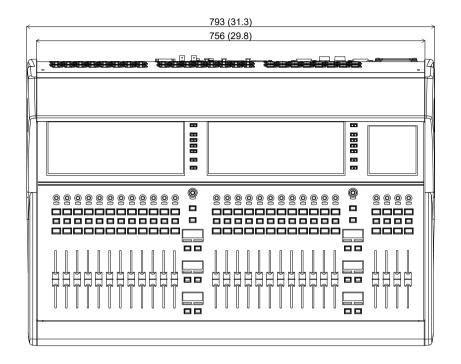
Input pins CH 1-5: TTL level (input voltage 0–5V) with internal 47kΩ pull-up resistor
 Output pins CH 1-5: Open collector output (maximum supply voltage 12V, maximum inflowing current/pin 75mA)

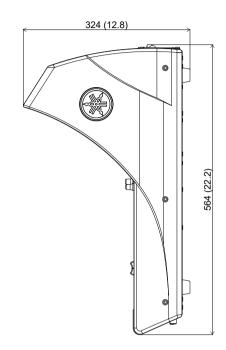
Power supply pins: Output voltage 5V, maximum output current 300mA



Dimensions

Unit: mm (inch)





Options

• Expansion Controller

Software Package

Software Package

· Audio Interface Card

Audio Interface Card

Interface Card

I/O Rack

I/O Rack

I/O RackI/O Rack

• L2 Switch

· L2 Switch

DM7 Control

Broadcast Package (DEK-DM7-BR)

Theatre Package (DEK-DM7-TH)

PY64-MD

PY8-AE

PY-MIDI-GPI

Rio3224-D2

Rio1608-D2

RMio64-D

RSio64-D

SWP2-10SMF

SWP2-10MMF

Software

- DM7 Editor
- DM7 StageMix
- MonitorMix
- · Yamaha Console File Converter
- · Steinberg Nuendo Live
- VST Rack Elements

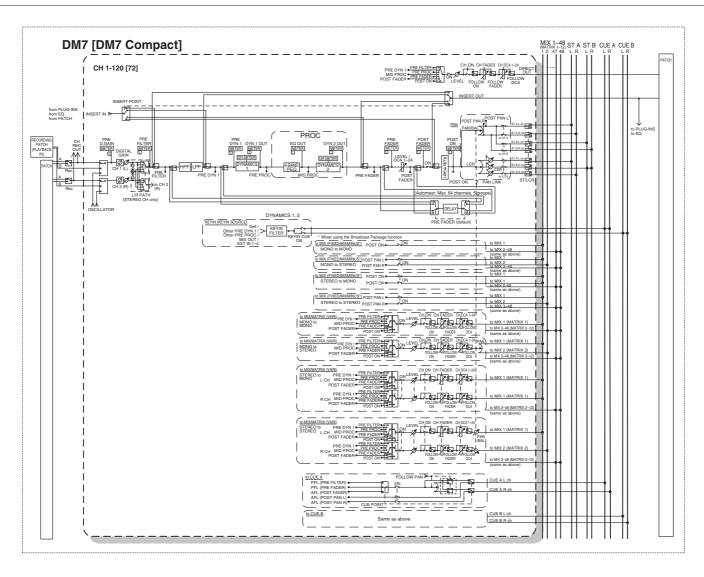


Architectural and Engineering Specifications for DM7

The Yamaha DM7 digital mixing console shall be intuitive and easy to operate with two 12.1-inch multi-touch screens and one 7-inch multitouch screen. DM7 shall have two bays of 12 faders each, and an additional 4 faders, so 28 faders in total. All the faders shall be 100mm long and motorized. DM7 shall provide a mixing capacity of 120 input channels, 48 mix buses, 2 main stereo buses and 12 matrix buses. The internal signal processing shall allow operation at sample rates of 96kHz and 48kHz. The rear panel shall include XLR connections for 32 mic/line inputs with recallable pre-amp settings. It shall have 16 XLR connections for OMNI OUT, and two pairs of AES/EBU in and out with sample-rate converters. The digital mixer shall include a slot for optional cards capable of providing up to 64 channels in and out at 96kHz or 48kHz. There shall be an RJ-45 connection for networking, USB-C for computer connection capable of 18 channel multi-track recording, and a Time Code input. The rear panel Dante connections shall support 144 channels in and out for networking with various additional Dante devices. It shall include the ability to remotely control up to 24 external audio devices including R-series i/o racks, DZR-D and DXS-XLF-D powered loudspeakers, Nexo NXAMPs and Yamaha PC-D amps. The rear panel shall include lockable dual power connections for redundancy. Power consumption shall be 240W. On the top panel there shall be two USB-B sockets for portable storage devices capable of stereo audio recording and playback, and on the front panel there shall be a 1/4 inch TRS headphone socket. The top panel shall also feature two TOUCH AND TURN rotary encoders, two sets of FADER BANK keys, two HOME keys and 12 USER DEFINED KEYS. DM7 shall be compatible with a range of software applications including DM7 Editor, DM7 StageMix, MonitorMix and ProVisionaire, and it shall provide remote control capability for Digital Audio Workstation software such as Cubase and Nuendo. It shall be compatible with MIDI and OSC control protocols. Dimensions shall be 793 (W) x 324 (H) x 564 (D) mm, and weight shall be 23.5kg.



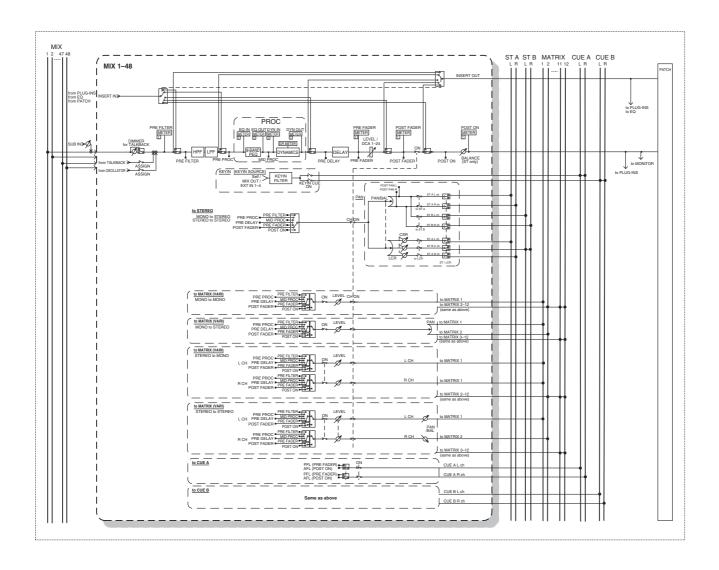
Block Diagrams 1/6



Technical Data Sheet 7/12

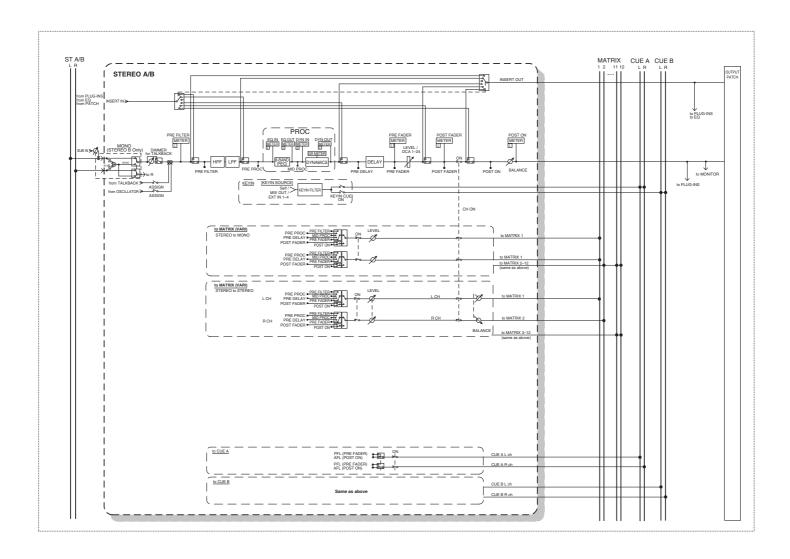


Block Diagrams 2/6



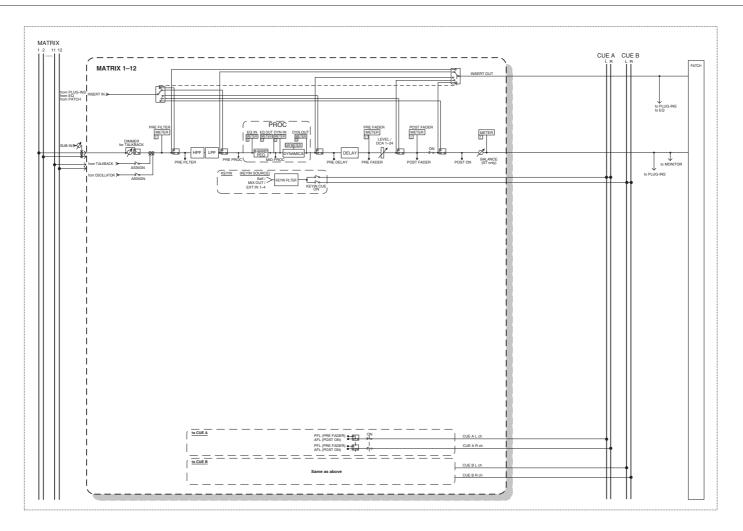


Block Diagrams 3/6





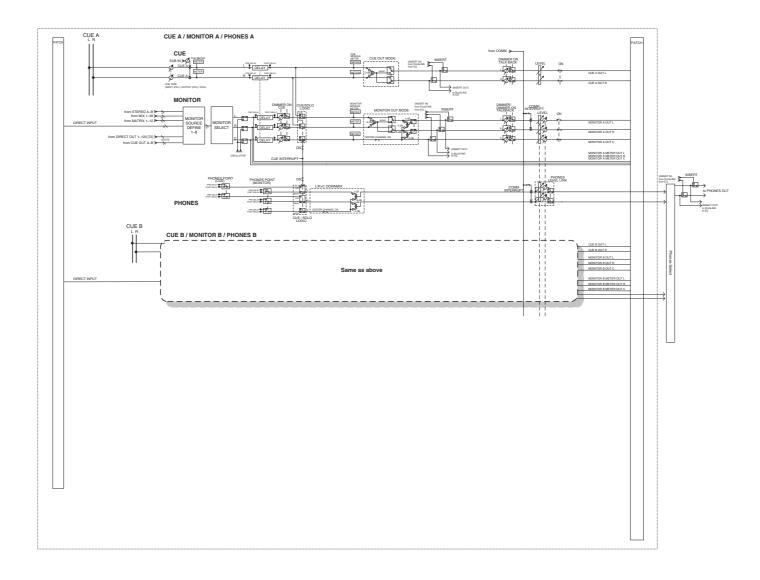
Block Diagrams 4/6



Technical Data Sheet 10/12



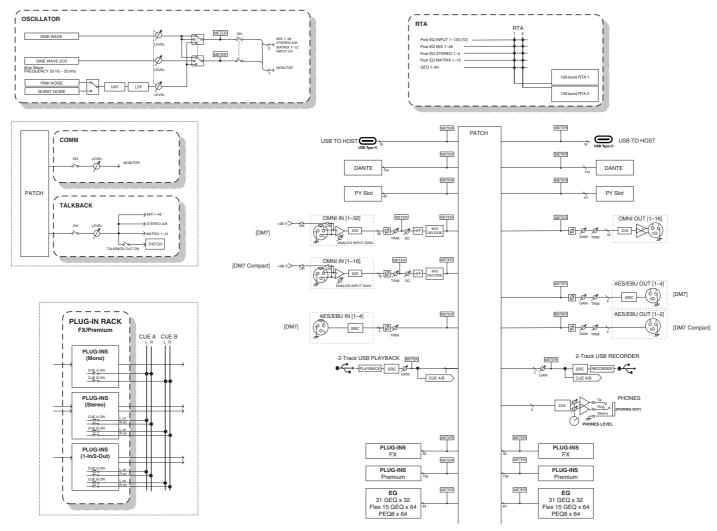
Block Diagrams 5/6



Technical Data Sheet 11/12



Block Diagrams 6/6



^{*}All information subject to change without notice.

YAMAHA CORPORATION P.O.BOX 1, Hamamatsu Japan

^{*}All trademarks and registered trademarks are property of their respective owners. Created in September, 2023