# THE & TRANSFER TEST

www.thetransfertest.com

info@thetransfertest.com

# Revision Booklet 4

### In Maths and English

Tasks	Completed <b>☑</b>
Speed +	
Speed -	
Speed x	
Speed ÷	
Poetry Text	
Apostrophes	
Non-Fiction Text	
Homonyms	

Tasks	Completed ☑
2D Shape	
3D Shape	
3D Shape: True or False	
Nets	
Volume	
Angles	
Interior Angles	
Coordinates	

# Suggested Guidance

Spend 5 minutes on the Speed Test.

Spend 15 minutes on the two Maths Topics.

Spend 10 minutes on the English Topic.

**Total time spent: 30 minutes** 

Week 1	Week 2	Week 3	Week 4
Speed +	Speed -	Speed x	Speed ÷
2D Shape	3D Shape: True or False	Volume	Interior Angles
3D Shape	Nets	Angles	Coordinates
Poetry Text	Apostrophes	Non-Fiction Text	Homonyms

#### **ADDITION SPEED TEST**

Use a timer.

Spend **five minutes** on this Speed Test.

	T .	I	T	
1 + 3 =	0 + 9 =	6 + 9 =	2 + 0 =	1 + 5 =
3 + 7 =	8+2=	4 + 5 =	6 + 0 =	4 + 2 =
8 + 8 =	5 + 6 =	6 + 3 =	6 + 8 =	7 + 7 =
2 + 2 =	0 + 1 =	7 + 5 =	2 + 3 =	8 + 4 =
3 + 5 =	9 + 2 =	2 + 3 =	6 + 7 =	5 + 5 =
8 + 7 =	8 + 5 =	1 + 8 =	1 + 9 =	2 + 9 =
1 + 3 =	8 + 6 =	2 + 0 =	8 + 7 =	8+3=
4 + 9 =	2 + 5 =	2 + 9 =	8 + 9 =	3 + 9 =
9 + 9 =	1 + 1 =	4 + 3 =	4 + 8 =	6 + 2 =
3 + 9 =	7+9=	3 + 7 =	4 + 1 =	5 + 6 =
3 + 3 =	2 + 7 =	6 + 6 =	5 + 8 =	0 + 3 =
4+0=	6 + 1 =	6 + 7 =	7 + 3 =	5 + 7 =
7 + 8 =	8 + 8 =	7 + 8 =	5 + 4 =	8 + 5 =
8 + 7 =	9 + 9 =	0 + 5 =	6 + 9 =	1 + 7 =
9 + 5 =	4 + 4 =	6 + 5 =	5 + 9 =	7 + 5 =
6 + 4 =	6 + 8 =	7 + 9 =	8 + 9 =	0 + 7 =
8 + 6 =	9 + 7 =	8 + 6 =	4 + 7 =	9 + 6 =
7 + 9 =	8 + 0 =	9 + 4 =	9 + 8 =	8 + 4 =
5 + 5 =	9 + 8 =	8 + 1 =	9 + 6 =	4 + 6 =
9 + 2 =	12 + 5 =	10 + 3 =	13 + 6 =	11 + 4 =
<u> </u>				

#### SUBTRACTION SPEED TEST

Use a timer.

Spend **five minutes** on this Speed Test.

0 - 0 =	6 - 1 =	7 - 3 =	1 - 1 =	8 - 3 =
9 - 5 =	2 - 1 =	9 - 4 =	9 - 9 =	4 - 0 =
2 - 0 =	10 - 6 =	5 - 4 =	5 - 0 =	6 - 5 =
6 - 2 =	3 - 0 =	3 - 1 =	7 - 6 =	9 - 7 =
10 - 5 =	2 - 1 =	3 - 3 =	7 - 2 =	6 - 3 =
6 - 5 =	8 - 4 =	5 - 1 =	4 - 1 =	12 - 9 =
12 - 7 =	7 - 4 =	5 - 2 =	4 - 4 =	11 - 8 =
8 - 7 =	5 - 2 =	11 - 6 =	8 - 5 =	3 - 2 =
14 - 9 =	9 - 8 =	12 - 9 =	6 - 6 =	8 - 6 =
5 - 5 =	9 - 6 =	4 - 3 =	10 - 7 =	13 - 9 =
12 - 8 =	2 - 2 =	11 - 7 =	13 - 8 =	7 - 3 =
11 - 2 =	17 - 9 =	10 - 1 =	8 - 8 =	4 - 2 =
7 - 5 =	5 - 3 =	9 - 9 =	9 - 3 =	9 - 0 =
8 - 2 =	6 - 4 =	14 - 5 =	6 - 0 =	10 - 6 =
12 - 6 =	13 - 4 =	6 - 4 =	17 - 9 =	15 - 4 =
16 - 5 =	7 - 1 =	13 - 7 =	11 - 5 =	7 - 7 =
16 - 8 =	17 - 3 =	13 - 3 =	17 - 8 =	14 - 5 =
18 - 9 =	13 - 7 =	10 - 4 =	12 - 3 =	18 - 9 =
15 - 6 =	19 - 7 =	13 - 2 =	16 - 7 =	16 - 3 =
14 - 3 =	12 - 4 =	17 - 5 =	14 - 6 =	18 - 7 =
	I	<u> </u>	I	

#### MULTIPLICATION SPEED TEST

Use a timer.

Spend **five minutes** on this Speed Test.

9 X 1 =	8 X 1 =	0 X 0 =	4 X 3 =	2 X 1 =
7 X 2 =	4 X 2 =	9 X 2 =	1 X 1 =	3 X 3 =
8 X 4 =	0 X 1 =	5 X 1 =	3 X 9 =	6 X 2 =
0 X 5 =	7 X 1 =	3 X 2 =	5 X 5 =	1 X 5 =
5 X 3 =	2 X 9 =	3 X 4 =	0 X 2 =	6 X 4 =
1 X 2 =	6 X 3 =	0 X 6 =	8 X 3 =	1 X 7 =
7 X 3 =	4 X 1 =	5 X 4 =	2 X 5 =	3 X 1 =
6 X 7 =	0 X 3 =	1 X 6 =	7 X 4 =	0 X 4 =
3 X 5 =	4 X 9 =	8 X 2 =	2 X 8 =	4 X 4 =
7 X 5 =	6 X 1 =	2 X 2 =	1 X 3 =	2 X 4 =
1 X 8 =	2 X 7 =	3 X 6 =	6 X 6 =	4 X 6 =
8 X 5 =	5 X 6 =	7 X 6 =	0 X 7 =	5 X 2 =
1 X 4 =	2 X 3 =	3 X 8 =	8 X 6 =	2 X 6 =
4 X 5 =	6 X 5 =	7 X 7 =	1 X 9 =	4 X 8 =
5 X 8 =	0 X 8 =	4 X 7 =	9 X 9 =	3 X 7 =
7 X 9 =	8 X 7 =	6 X 8 =	5 X 7 =	9 X 3 =
9 X 5 =	9 X 12 =	9 X 4 =	0 X 9 =	8 X 9 =
9 X 8 =	5 X 9 =	7 X 8 =	8 X 12 =	9 X 7 =
8 X 8 =	7 X 12 =	9 X 6 =	6 X 12 =	6 X 9 =
11 X 3 =	9 X 6 =	4 X 12 =	8 X 7 =	5 X 12 =

### **DIVISION SPEED TEST**

Use a timer.

Spend **five minutes** on this Speed Test.

			1	
10 ÷ 5 =	4 ÷ 4 =	4 ÷ 1 =	$3 \div 3 =$	8 ÷ 2 =
24 ÷ 3 =	0 ÷ 0 =	18 ÷ 3 =	20 ÷ 5 =	0 ÷ 4 =
10 ÷ 2 =	6 ÷ 3 =	27 ÷ 3 =	2 ÷ 1 =	4 ÷ 2 =
8 ÷ 4 =	6 ÷ 2 =	0 ÷ 1 =	15 ÷ 5 =	36 ÷ 4 =
0 ÷ 7 =	5 ÷ 1 =	12 ÷ 4 =	9 ÷ 3 =	0 ÷ 6 =
40 ÷ 4 =	2 ÷ 2 =	1 ÷ 1 =	32 ÷ 4 =	30 ÷ 3 =
21 ÷ 3 =	0 ÷ 2 =	5 ÷ 5 =	12 ÷ 2 =	25 ÷ 5 =
12 ÷ 3 =	35 ÷ 5 =	7 ÷ 1 =	16 ÷ 4 =	28 ÷ 4 =
3 ÷ 1 =	12 ÷ 6 =	30 ÷ 5 =	18 ÷ 6 =	0 ÷ 3 =
35 ÷ 7 =	0 ÷ 5 =	15 ÷ 3 =	6 ÷ 6 =	40 ÷ 5 =
24 ÷ 4 =	50 ÷ 5 =	28 ÷ 7 =	0 ÷ 8 =	6 ÷ 1 =
24 ÷ 6 =	21 ÷ 7 =	60 ÷ 5 =	7 ÷ 7 =	42 ÷ 7 =
45 ÷ 5 =	44 ÷ 4 =	20 ÷ 4 =	8 ÷ 1 =	55 ÷ 5 =
54 ÷ 6 =	0 ÷ 9 =	24 ÷ 8 =	27 ÷ 9 =	8 ÷ 8 =
14 ÷ 7 =	16 ÷ 8 =	48 ÷ 6 =	49 ÷ 7 =	9 ÷ 1 =
80 ÷ 8 =	30 ÷ 6 =	64 ÷ 8 =	9 ÷ 9 =	40 ÷ 8 =
48 ÷ 8 =	18 ÷ 9 =	36 ÷ 9 =	36 ÷ 6 =	45 ÷ 9 =
42 ÷ 6 =	56 ÷ 7 =	32 ÷ 8 =	108 ÷ 9 =	60 ÷ 6 =
96 ÷ 8 =	54 ÷ 9 =	56 ÷ 8 =	63 ÷ 7 =	63 ÷ 9 =
72 ÷ 6 =	70 ÷ 7 =	72 ÷ 9 =	84 ÷ 7 =	72 ÷ 8 =
	I .	l .	I .	I

#### 7 2D Shape

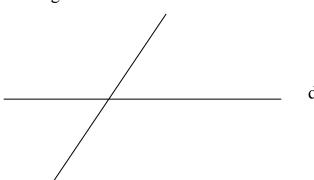
MAKE SURE YOU HAVE LEARNED THE INFORMATION ON THIS PAGE BEFORE TRYING THE QUESTIONS.

Parallel Lines		
Lines that never cross ar	called parallel lines.	
-		a
		b
Line <b>a</b> is <b>parallel</b> to line	<b>)</b> .	



Lines that cross are called intersecting lines.

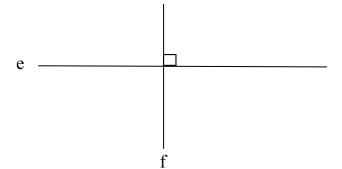
c



Line c intersects line d.

### **Perpendicular Lines**

Lines that intersect at right angles are called perpendicular lines.



Line e is perpendicular to line f.

1.	Look at the lines marked <b>h</b> , <b>i</b> , <b>j</b> , <b>k</b> , <b>l</b> and <b>m</b> drawn in the figure below.  Line <b>h</b> is <b>parallel</b> to line <b>j</b> .	
_	h j m	
	Tick ☑ each of the statements below true or false.	
	Line m is perpendicular to line k  Line i is parallel to line m  Line k is perpendicular to line m  Line j is perpendicular to line i	
2.	Look at the three statements below. Tick ☑ each statement true or false.	
	A rhombus has four 90° angles  True False  The three angles of a triangle add to make 180°  Opposite angles are equal in a parallelogram	
		(7

	9	
3.	The figure below shows 4 lines <b>r</b> , <b>s</b> , <b>t</b> and <b>u</b> .	
	t s	
	Tick ☑ each of the statements below true or false.	
	Line s is parallel to line r  Line t is parallel to line u  Line t is perpendicular to line r  Line u is perpendicular to line s	
4.	Look at the three statements below. Tick ☑ each statement true or false.	
	A square has four 60° angles  A scalene triangle has two sides of equal length  A hexagon has 6 sides	

(7)

#### 10 3D Shape

# MAKE SURE YOU HAVE LEARNED THE INFORMATION ON THIS PAGE BEFORE TRYING THE QUESTIONS.

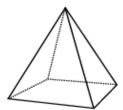
Shape	Name	Faces	Edges	Vertices
	Sphere	1	0	0
	Cone	2	1	1
	Cylinder	3	2	0
	Cube	6	12	8
	Cuboid	6	12	8
	Triangle-based pyramid	4	6	4
	Square-based pyramid	5	8	5
	Triangular prism	5	9	6

A vertex is a corner.

An edge joins one vertex with another.

A **face** is an individual surface and can be flat or curved.

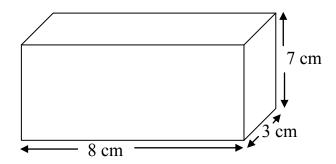
1.	Look at the square-based	l pyramid below
----	--------------------------	-----------------



Complete the table below to show the number of **faces**, **edges and vertices** in the pyramid. Write your answers in the boxes below.

Faces	Edges	Vertices

Look at the cuboid below. Its dimensions are 8 cm by 7 cm by 3 cm.



^	3371	4 4 3 3 4 4 3	e 11 /1		C /1	1 . 10
2.	What is the	total length	of all the	edges	of the	cuboid?

Write your answer in the space below.

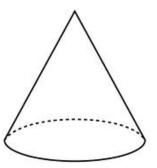
\_\_\_\_ cm

3. The cuboid has six faces. What is the **area of the face** with the

largest area? Write your answer in the space below.

\_\_\_\_ cm <sup>2</sup>

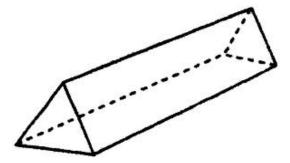
4. Look at the **cone** below.



Complete the table below to show the number of **faces**, **edges and vertices** in the cone. Write your answers in the boxes below.

Faces	Edges	Vertices

5. Look at the **triangular prism** below.



Complete the table below to show the number of **faces**, **edges and vertices** in the triangular prism. Write your answers in the boxes below.

Faces	Edges	Vertices

(2)

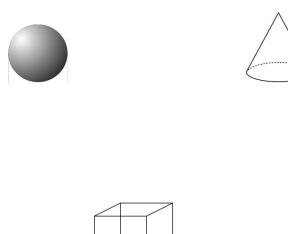
Poetry Text	
All through the winter, long and cold,	
Dear Minnie every morning fed	
The little sparrows, pert and bold,	
And robins, with their breasts so red.	
She loved to see the little birds	
Come fluttering to the window pane,	
In answer to the gentle words	
With which she scattered crumbs and grain.	
One robin, bolder than the rest,	
Would perch upon her finger fair,	
And this of all she loved the best,	
And daily fed with tenderest care.	
But one sad morn', when Minnie came,	
Her precious little pet she found,	
Not hopping, when she called his name,	
But lying dead upon the ground.	
Anonymous	
1. In the final verse the word <b>morn</b> ' is used. Write the word without the	
apostrophe and using all its letters. Write your answer in the space below.	
	(1)

3. Which line of the third verse of the poem tells us that Minnie lovingly gave the robin food every day? Write the line in the space below.  4. Look at the three statements below. Based on your reading of the poem, tick  the correct box to show whether each statement is true or false.  True False  She found her sparrow lying dead on the ground  Minnie spoke kindly to them when she gave them food  Minnie fed the birds at the coldest time of year  5. Which of these words best describes the poem? Tick  the best answer.  Serious  Humorous  Depressing  Exciting		robin robin	round 	rot	rolling	rod
tick ☑ the correct box to show whether each statement is <b>true</b> or <b>false</b> .  True False She found her sparrow lying dead on the ground Minnie spoke kindly to them when she gave them food Minnie fed the birds at the coldest time of year  5. Which of these words best describes the poem? Tick ☑ the best answer.  Serious Humorous Depressing	3.			•		G <b>3</b>
Serious  Humorous  Depressing	4.	tick ☑ the co She found he Minnie spoke	er sparrow lying the kindly to the	now whether  g dead on to  m when she	he ground	nt is <b>true</b> or <b>false</b> .  True False
	5.	Which of the Serious Humorous Depressing			•	✓ the best answer.

MAKE SURE YOU HAVE LEARNED THE INFORMATION ON THIS PAGE BEFORE TRYING THE QUESTIONS.

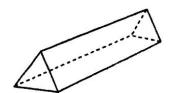
#### **TOP TIP:**

REVISE THE INFORMATION ABOUT 3D SHAPES BEFORE TRYING THE FOLLOWING QUESTIONS.







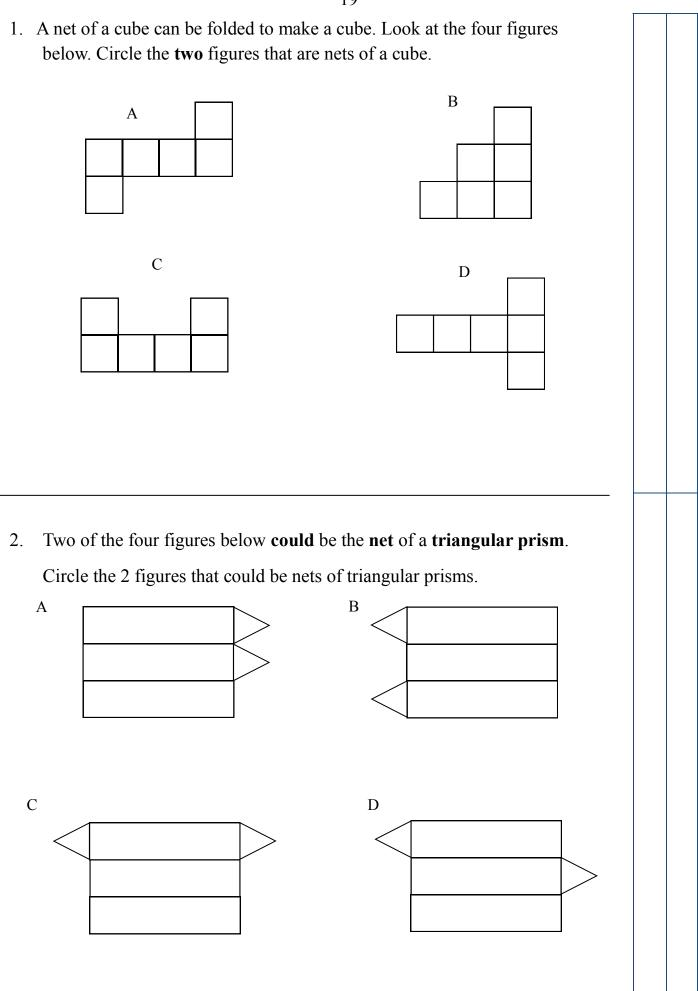


	Tick <b>□</b> each of the statements below <b>true or f</b>		Б. 1	
	A cone has 1 face	True	False	
	A cuboid has 12 edges			
	A cube has 6 faces			
	A triangular prism has 9 vertices			
2.	The statements below are about three dimension.  Tick ☑ each of the statements below <b>true or f</b>	•		-
		True	False	
	A sphere has 1 curved face			
	A cylinder has 2 vertices A triangle-based pyramid has 5 faces			
	A triangular prism has 6 edges			
3.	The statements below are about three dimension.  Tick ☑ each of the statements below <b>true or f</b>	•		-
		True	False	
	A cuboid has 8 vertices			
	A cube has 6 edges			
	A sphere has no edges			
	A cone has 1 vertex			
				- (3

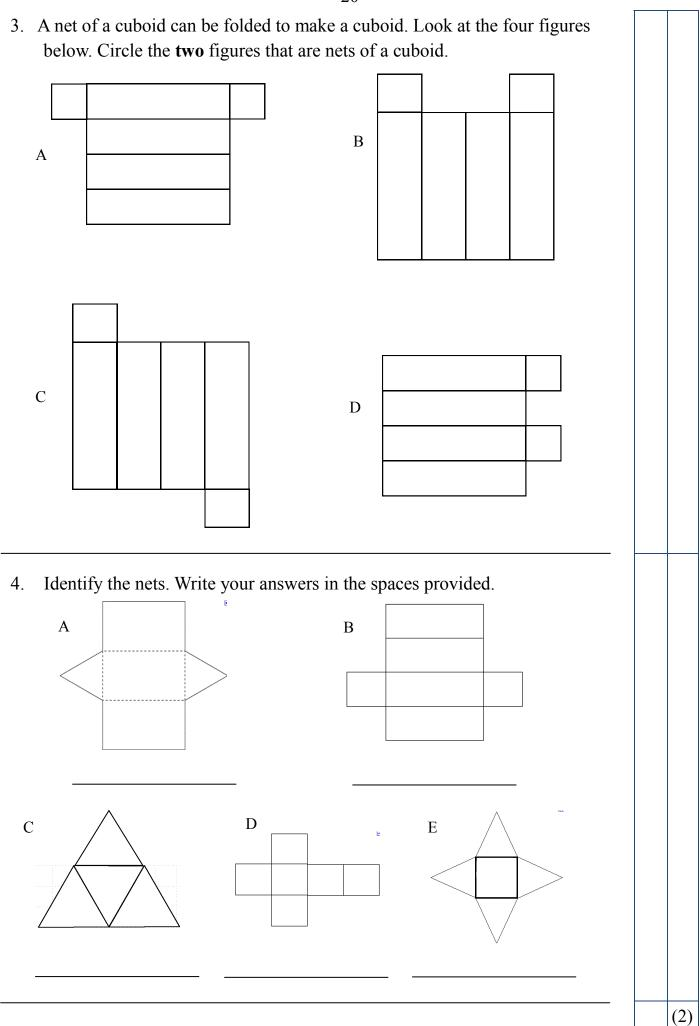
	Tick <b>☑</b> each of the statements below <b>true or fals</b>			
	A triangular prism has 5 faces	True	False	
	A cylinder has 2 edges A cuboid has 8 faces			
	A cylinder has no edges			
5.	The statements below are about three dimensional Tick ☑ each of the statements below <b>true or fals</b>			
	A1in 1 1 2 C	True	<b>False</b>	
	A cylinder has 2 faces			
	A triangle-based pyramid has 5 vertices			
	A cone has 1 edge			
	A square-based pyramid has 5 vertices			
6.	The statements below are about three dimensional Tick ☑ each of the statements below <b>true or fals</b>			
		True	False	
	A sphere has no vertices			
	A triangle-based pyramid has 6 edges			
	A cube has 6 vertices			
	A square-based pyramid has 7 edges			
				-   (

### MAKE SURE YOU HAVE LEARNED THE INFORMATION ON THIS PAGE BEFORE TRYING THE QUESTIONS.

A **net** is the **2D pattern** that creates the 3D shape. Think about taking apart a box so it is flat. This would be the net. The Net of a Cube The Net of a Cuboid The Net of a Triangle-based Pyramid The Net of a Square-based Pyramid The Net of a Triangular Prism



(2)



#### 21 Apostrophes

### MAKE SURE YOU HAVE LEARNED THE INFORMATION ON THIS PAGE BEFORE TRYING THE QUESTIONS.

Apostrophes are used in contractions (the shortened form of words, where some letters have been left out).

The apostrophe always goes where the letters have been left out.

I am	I'm
you are	you're
he is	he's
she is	she's
we are	we're
they are	they're
it is	it's

I will / I shall	I'11
you will / you shall	you'll
he will / he shall	he'll
she will / she shall	she'll
we will / we shall	we'll
they will / they shall	they'll
it will / it shall	it'll

I have	I've
you have	you've
he has	he's
she has	she's
we have	we've
they have	they've
it has	it's

I would / I had	I'd
you would / you had	you'd
he would / he had	he'd
she would / she had	she'd
we would / we had	we'd
they would / had	they'd
it would / it had	it'd

1.	Write the contraction (she words below. Remember	ortened form of the words) for each of the pairs of to write an apostrophe.	
	I have		
	it will		
	he would		
2.	The words below are con	tractions. Write the two words that the contraction is	
	formed from in the space	below.	
	I'm		
	I'll		
	you've		
3.	Write the contraction (sh words below. Remember I would	nortened form of the words) for each of the pairs of to write an apostrophe.	
	you are		
	it has		
4.	The words below are conformed from in the space	ntractions. Write the two words that the contraction is below.	
	he's		
	you'll		
	you 'd		
			(4)

5.	Write the contraction (she words below. Remember	ortened form of the words) for each of the pairs of to write an apostrophe.	
	she has		
	she will		
	it is		
	11 15		
6.	The words below are con	tractions. Write the two words that the contraction is	
	formed from in the space	below.	
	they'll		
	we're		
	they've		
7.	Write the contraction (she words below. Remember we will she is	nortened form of the words) for each of the pairs of r to write an apostrophe.	
	we have		
8.	The words below are conformed from in the space	ntractions. Write the two words that the contraction is e below.	
	he's		
	they're		
	·		
	he'll	- <u></u>	
			(4)

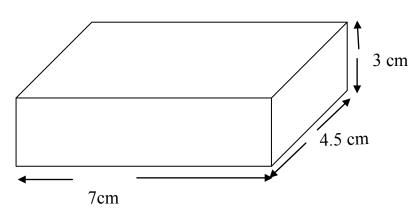
#### MAKE SURE YOU HAVE LEARNED THE INFORMATION ON THIS PAGE BEFORE TRYING THE QUESTIONS.

Volume is the amount of space a solid shape takes up.

To calculate the volume of a shape, multiply its length, width and height.

Volume = length x width x height

To calculate the volume of this cuboid:

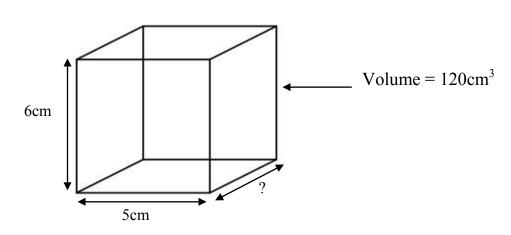


Volume = length x width x height

Volume =  $7 \times 4.5 \times 3$ 

Answer: 94.5 cm<sup>3</sup>

To calculate a missing dimension:



Volume = length x width x height

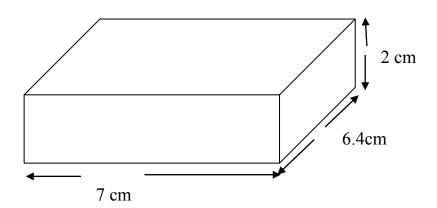
$$120 = 6 \times 5 \times ?$$

$$120 = 30 \text{ x}$$
?  $120 = 30 \text{ x}$  4

$$120 = 30 \text{ y } 4$$

Answer: 4 cm

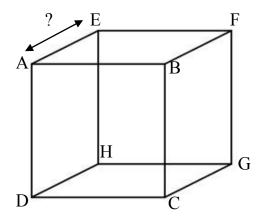
1. The **cuboid** below is 7 cm by 6.4 cm by 2 cm.



What is the **volume** of this cuboid? Write your answer in the space below.

	cm <sup>3</sup>
--	-----------------

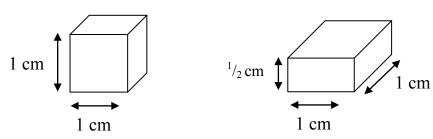
Look at the cuboid below.



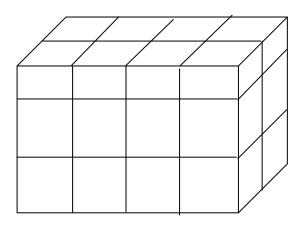
2. **ABCD** is a **square**. **Each side** of the square is 4cm. The **volume** of the cuboid is **80cm<sup>3</sup>**. What is the length of the line **AE**? Write your answer in the space below.

(2)

3. Look at the blocks below. One block is a cube and one block is a cuboid.



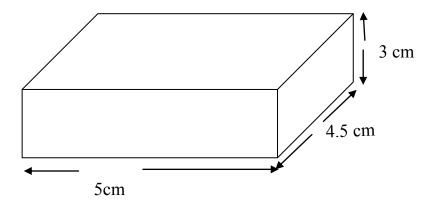
The blocks are used to build the structure below. The block has two layers of cubes and one layer of cuboids.



What is the **volume** of the block? Write your answer in the space below.

\_\_\_\_ cm<sup>3</sup>

4. The **cuboid** below is 5 cm by 4.5 cm by 3 cm.



What is the **volume** of this cuboid? Write your answer in the space below.

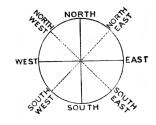
cm<sup>3</sup>

#### 27 Angles

## MAKE SURE YOU HAVE LEARNED THE INFORMATION ON THIS PAGE BEFORE TRYING THE QUESTIONS.

Angle	Name	Description
	Acute	Less than 90°
	Right-angle	90° exactly
	Obtuse	More than 90° less than 180°
	Straight-line	180° exactly
	Reflex	More than 180° less than 360°
	Full rotation	360° exactly

### Each interval on the compass is $45^{\circ}$



From	Clockwise to	Angle of Turn
North	North East	45°
North	East	90°
North	South East	135°
North	South	180°
North	South West	225°
North	West	270°
North	North West	315°
North	North	360°

Each interval on the clock is 30°

So...

The acute angle is  $60^{\circ}$ 

The reflex angle is 300°

	11	12	1	
10				2
9				3

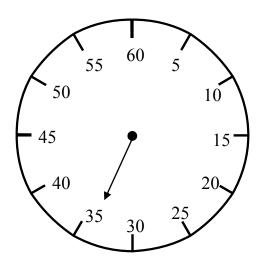
8

7 6 5

From	Clockwise to	Angle of Turn
12	1	30°
12	2	60°
12	3	90°
12	4	120°
12	5	150°
12	6	180°
12	7	210°
12	8	240°
12	9	270°
12	10	300°
12	11	330°
12	12	360°

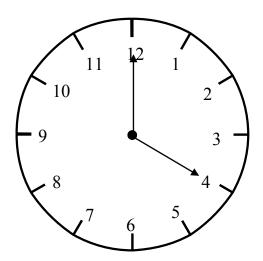
1.	A ballerina spins on the stage. She turns $2^{-1}/_{4}$ times before stopping. How many degrees has she turned?			
	Write your answer in the space below.			
2.	Seana is facing <b>South</b> . She <b>turns through 45°</b> . In which direction is she now facing? There are <b>two possible correct answers</b> . Write your answers in the spaces below.			
3.	Look at the statements below. Tick ☑ each statement true or false.			
	True False  1/6 of a complete turn is an acute angle			
	<sup>4</sup> / <sub>6</sub> of a complete turn is an obtuse angle			
	<sup>5</sup> / <sub>6</sub> of a complete turn is less than 3 right angles			
4.	I face <b>East</b> . I turn <b>135° anti-clockwise</b> . In what direction do I now face? Tick <b>☑</b> the correct answer.			
	South-East			
	South-West			
	North-East			
	North-West			
5.	I am facing <b>South</b> . Through <b>how many degrees</b> must I turn <b>clockwise</b> to face <b>North East</b> ? Write your answers in the space below.			
			(5)	
			(5)	

Look at the stopwatch below.



6. The hand on the stopwatch is pointing to **35**. The hand now moves **clockwise** through **210°**. What **number** will the hand be pointing to after turning **clockwise through 210°**? Write your answer in the space below.

Look at the clock below.



7. The hands of the clock show that the time is **4 o'clock**. What is the value of the **reflex angle between the hands** of the clock? Write your answer in the space below.

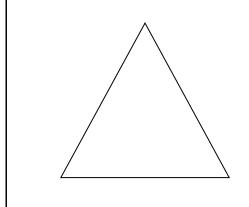
(2)

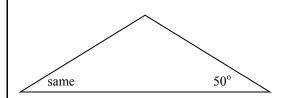
The passage you are about to read contains five errors. Read the then answer the questions that follow it.	e passage and
Non-Fiction Text	
A sandwich that stays fresh for two years has been developed	(line 1)
for the US Army. Food scientists created the long-lasting	(line 2)
snack using engredients that can keep moisture trapped inside	(line 3)
them, like honey, salt and sugar.	(line 4)
	(line 5)
Thats important because the bacteria that decays food needs	(line 6)
water to grow, By keeping its moisture, the sandwich holds	(line 7)
off the bacteria and it stays fresh and tasty to eat! Inside the	(line 8)
andwich that stays fresh for two years has been developed the US Army. Food scientists created the long-lasting ck using engredients that can keep moisture trapped inside m, like honey, salt and sugar.  Atts important because the bacteria that decays food needs the to grow, By keeping its moisture, the sandwich holds the bacteria and it stays fresh and tasty to eat! Inside the dwich wrapper there is also a tiny pack of iron shavings. It is oxygen, which is another thing some bacteria need.  Atts and with the field. That's a big challenge because food has to tight to carry, easy to eat, contain loads of energy and last a g time. Would you like to eat a sandwich like this.  In one line of the passage a comma has been used incorrect.	(line 9)
zaps oxygen, which is another thing some bacteria need.	(line 10)
	(line 11)
The sandwich has been made to help feed soldiers while	(line 12)
their in the field. That's a big challenge because food has to	(line 13)
be light to carry, easy to eat, contain loads of energy and last a	(line 14)
ts important because the bacteria that decays food needs er to grow, By keeping its moisture, the sandwich holds the bacteria and it stays fresh and tasty to eat! Inside the dwich wrapper there is also a tiny pack of iron shavings. It is oxygen, which is another thing some bacteria need.  sandwich has been made to help feed soldiers while in the field. That's a big challenge because food has to eight to carry, easy to eat, contain loads of energy and last a graine. Would you like to eat a sandwich like this.  In one line of the passage a comma has been used incorrect stop rather than a comma should have been used. Tick is of the line in which this error was made.	(line 15)
	(line 16)
1. In one line of the passage a comma has been used incorrect stop rather than a comma should have been used. Tick ☑	· ·
line 4	
line 7	
line 10	
line 14	

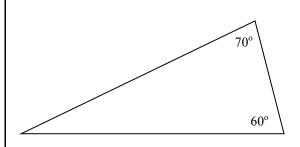
2.	A question mark is needed instead of a full stop on one line of the passage.  Tick   the number of the line in which the question mark is needed.			
	line 4			
	line 10			
	line 13			
	line 15			
3.	_	elling error in one of the lines of the passage. Tick ☑ the e line containing the spelling error.		
	line 1			
	line 3			
	line 9			
	line 14			
4.		been used incorrectly in the passage. Tick \(\overline{\sigma}\) the number of aining the incorrect word.		
	line 7			
	line 9			
	line 13			
	line 14			
5.		postrophe missing from one of the words in the passage. number of the line containing the word with the missing		
	line 1			
	line 6			
	line 7			
	line 12			
				(4)

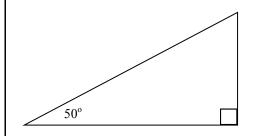
### MAKE SURE YOU HAVE LEARNED THE INFORMATION ON THIS PAGE BEFORE TRYING THE QUESTIONS.

Remember: the interior angles of ANY TRIANGLE add to give 180°









#### An Equilateral Triangle has:

- 3 sides the same length
- 3 angles the same
- Each angle is  $60^{\circ}$

#### An Isosceles Triangle has:

- 2 sides the same length
- 2 angles the same

If you know one angle, you can work out the others.

If one angle is  $50^{\circ}$  so is the opposite angle.

 $180 - 50 - 50 = 80^{\circ}$ , so the last angle is  $80^{\circ}$ 

#### A Scalene Triangle has:

- no sides the same length
- no angles the same

If you know two angles, you can work out the other.

The angles we know are 70° and 60°

 $180 - 60 - 70 = 50^{\circ}$  so the last angle is  $50^{\circ}$ 

#### A Right-angled triangle has:

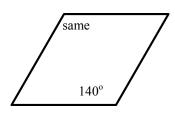
• One 90° angle.

If you know two angles, you can work out the other.

The angles we know are 90° and 50°

 $180 - 90 - 50 = 40^{\circ}$ , so the last angle is  $40^{\circ}$ 


#### Remember: the interior angles of ANY QUADRILATERAL add to give 360°



#### A rhombus has:

- All sides the same length
- Opposite angles are the same

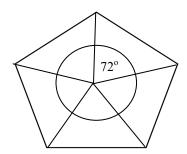
If you know one angle, you can work out the others. If one angle is  $140^{\circ}$  so is the opposite angle. The angles at the same side add to give  $180^{\circ}$  This means that the missing angles are each  $40^{\circ}$ 



#### A parallelogram has:

- Opposite sides are the same length
- Opposite angles are the same

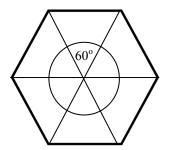
If you know one angle, you can work out the others. If one angle is 120° so is the opposite angle. The angles at the same side add to give 180° This means that the missing angles are each 60°



#### A regular pentagon has:

- 5 sides the same length
- 5 equal interior angles

There is a full rotation inside the pentagon. The pentagon is divided into 5 equal parts.  $360^{\circ} \div 5 = 72^{\circ}$ 

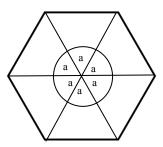


#### A regular hexagon has:

- 6 sides the same length
- 6 equal interior angles

There is a full rotation inside the hexagon. The hexagon is divided into 6 equal parts.  $360^{\circ} \div 6 = 60^{\circ}$ 

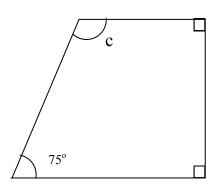
1. Look at the **hexagon** below. There are **6 equal angles** drawn at the centre of the hexagon. **Each angle is a<sup>o</sup>.** 

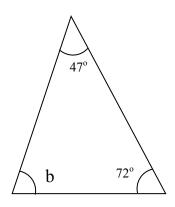


Write the value of a in the space below.

\_\_\_\_\_

2. Look at the triangle and quadrilateral below.



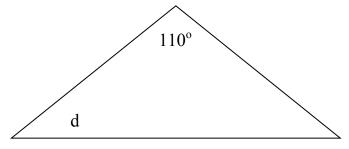


By **how many degrees** is angle c **greater** than angle b?

Write your answer in the space below.

(

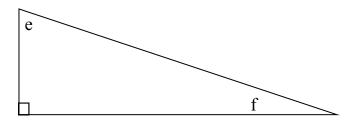
The **triangle** below is **isosceles**.



3. Calculate the value of the angle **d**. Write your answer in the space below.

\_\_\_\_\_

4. Look at the **right-angled triangle** below.




Angle e is  $30^{\circ}$  bigger than angle f. What is the size of angle f?

Write your answer in the space below.

\_\_\_\_\_

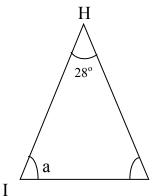
5. Look at the **quadrilateral** below.

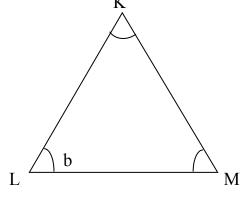


The angles of the quadrilateral are 112°, 114°, 68° and g. Work out the size of the missing angle. Write your answer in the space below.

\_\_\_\_

6. Look at the 2 **triangles** below. The triangle **HIJ** is **isosceles**. The sides **HI** and **HJ** are the **same length**. The triangle **KLM** is **equilateral**.

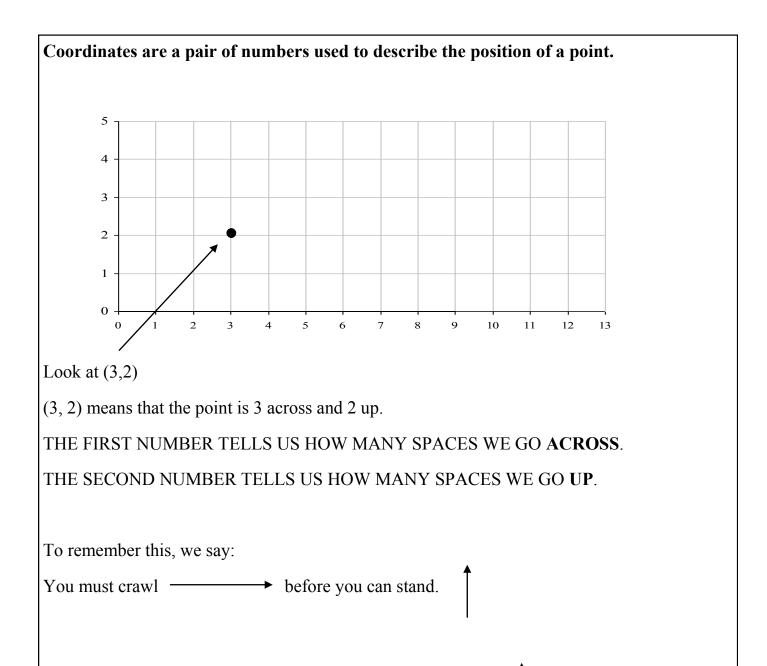




By **how many degrees** is angle a **greater than** angle b? Write your answer in the space below.

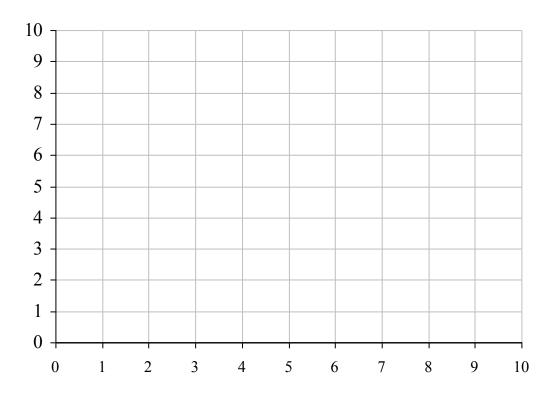
#### 37 Coordinates

MAKE SURE YOU HAVE LEARNED THE INFORMATION ON THIS PAGE BEFORE TRYING THE QUESTIONS.



You go in the door before you go up the stairs.

Look at the grid below.



1.

- (a) Plot the points (3, 2), (7, 2) and (3, 4) on the grid.
- (b) When a fourth point is added to the grid, the four points can be joined to form a rectangle. Write the coordinates of the fourth point in the space below.

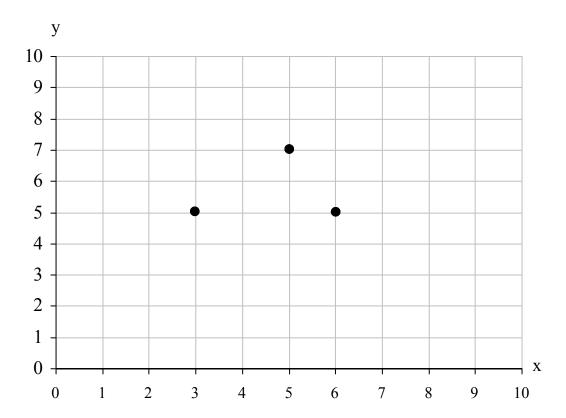
2.

- (a) Plot the points (2, 8), (2, 10) and (4, 10) on the grid.
- (b) When a fourth point is added to the grid, the four points can be joined to form a square. Write the coordinates of the fourth point in the space below.

\_\_\_\_

(2)

3. Three of the vertices of a parallelogram are shown by dots in the grid below.

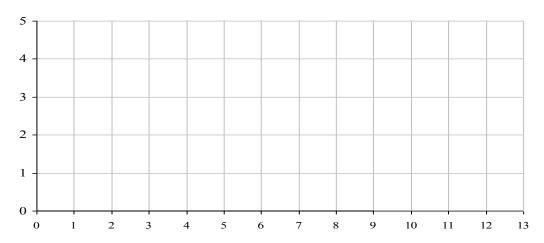


Two possible points for the fourth vertex can be drawn on the grid. Write the co-ordinates of the 2 points in the spaces below.

 $(\quad \ \, ,\quad )\qquad (\quad \ \, ,\quad )$ 

(2)

4. In this question you may use the grid below to plot points. In each of the statements (a), (b) and (c) below you will be given the coordinates of four points. By plotting these four points and joining them in order you will be able to draw a quadrilateral.



Here are the names of five quadrilaterals:

square rectangle parallelogram kite trapezium

Look at the statements below. Make statements (b) and (c) true by **choosing a name** from the five above. Write **the name** in the space provided. Statement (a) has been done for you.

- (a) (2, 1) (4, 1) (2, 3) and (4, 3) join to make a **square**
- (b) (8, 1) (12, 1) (9, 2) and (11, 2) join to make a \_\_\_\_\_
- (c) (3, 5) (9, 5) (2, 3) and (8, 3) join to make a \_\_\_\_\_

(2)

#### 41 Homonyms

# MAKE SURE YOU HAVE LEARNED THE INFORMATION ON THIS PAGE BEFORE TRYING THE QUESTIONS.

If a word has been used incorrectly, then its homonym (same sound word) has been used in the passage instead.

Common homonyms to look out for are:

our	It is <u>our</u> classroom. (belonging to us)						
Jui	it is our classroom. (ocionging to us)						
are	We are going to school.						
hour	There are sixty seconds in one <u>hour</u> .						
there	The door is over <u>there</u> . (Talking about a place; notice how <u>here</u> is in t <u>here</u> ).						
they're	They're (they are) my friends.						
their	Their dog is very friendly. (belonging to them)						
where	Where is the toilet? (Talking about a place; notice how here is in where).						
were	We were going out to play. (past tense of are)						
wear	I will wear my pyjamas to bed.						
to	I am going to the shop.						
too	Would you like to come too?						
two	The number after one is <u>two</u> .						
its	The dog chewed <u>its</u> bone. (belonging to <u>it</u> ).						
it's	It's a fine day. (the contraction for it is).						

1.	The words <b>they're</b> , <b>their and there</b> sound the same but are used differently.  Complete the sentences below correctly by writing the word <b>they're</b> , <b>their and there</b> in the space provided.				
	looking fordog. It might be over				
2.	The words <b>to</b> , <b>two</b> and <b>too</b> sound the same but are used differently. Complete each sentence by writing the word <b>to</b> , <b>two</b> or <b>too</b> in each of the blank spaces.				
	Fergus went to the shop get buns. His mum went to the shop				
3.	It's and its sound the same but have different meanings. Complete the sentences below correctly by circling either the word it's or its in each case.				
	It's / its important to look after your dog properly. Always make sure it has water in it's / its bowl and brush it's / its coat so that it stays neat and glossy.				
		(2)			

4.	The words <b>where</b> , <b>were</b> and <b>wear</b> sound the same but are used differently. Complete each sentence by writing the word <b>where</b> , <b>were</b> or <b>wear</b> in each of the blank spaces.					
	We wanted to buy something new to to the party, but we -					
	not sure the best shops					
5.	<b>Hour, our</b> and <b>are</b> sound the same but have different meanings. Complete the sentences below correctly by circling either the word <b>hour, our</b> or <b>are</b> in each case.					
	Hour / Our / Are lessons are so much fun! Tomorrow we hour / our / are					
	going to spend an hour / our / are working on hour / our / are projects.					
			(2)			
			(4)			

#### **Addition Answers**

1 + 3 = 4	0 + 9 = 9	6 + 9 = 15	2 + 0 = 2	1 + 5 = 6
3 + 7 = 10	8+ 2 = 10	4 + 5 = 9	6 + 0 = 6	4+2= 6
8 + 8 = 16	5 + 6 = 11	6 + 3 = 9	6 + 8 = 14	7 + 7 = 14
2 + 2 = 4	0 + 1 = 1	7 + 5 = 12	2 + 3 = 5	8 + 4 = 12
3 + 5 = 8	9 + 2 = 11	2 + 3 = 5	6 + 7 = 13	5 + 5 = 10
8 + 7 = 15	8 + 5 = 13	1 + 8 = 9	1 + 9 = 10	2 + 9 = 11
1 + 3 = 4	8 + 6 = 14	2 + 0 = 2	8 + 7 = 15	8 + 3 = 11
4 + 9 = 13	2 + 5 = 7	2 + 9 = 11	8 + 9 = 17	3 + 9 = 12
9 + 9 = 18	1 + 1 = 2	4 + 3 = 7	4 + 8 = 12	6 + 2 = 8
3 + 9 = 12	7+9=16	3 + 7 = 10	4 + 1 = 5	5 + 6 = 11
3 + 3 = 6	2 + 7 = 9	6+6=12	5 + 8 = 13	0 + 3 = 3
4 + 0 = 4	6 + 1 = 7	6 + 7 = 13	7 + 3 = 10	5 + 7 = 12
7 + 8 = 15	8 + 8 = 16	7 + 8 = 15	5 + 4 = 9	8 + 5 = 13
8 + 7 = 15	9 + 9 = 18	0 + 5 = 5	6 + 9 = 15	1 + 7 = 8
9 + 5 = 14	4 + 4 = 8	6 + 5 = 11	5 + 9 = 14	7 + 5 = 12
6 + 4 = 10	6 + 8 = 14	7 + 9 = 16	8 + 9 = 17	0 + 7 = 7
8 + 6 = 14	9 + 7 = 16	8 + 6 = 14	4 + 7 = 11	9+6=15
7 + 9 = 16	8 + 0 = 8	9 + 4 = 13	9 + 8 = 17	8 + 4 = 12
5 + 5 = 10	9 + 8 = 17	8 + 1 = 9	9 + 6 = 15	4+6=10
9 + 2 = 11	12 + 5 = 17	10 + 3 = 13	13 + 6 = 19	11 + 4 = 15

## **Subtraction Answers**

0 - 0 = 0	6 - 1 = 5	7 - 3 = 4	1 - 1 = 0	8 - 3 = 5
9 - 5 = 4	2 - 1 = 1	9 - 4 = 5	9 - 9 = 0	4 - 0 = 4
2 - 0 = 2	10 - 6 = 4	5 - 4 = 1	5 - 0 = 5	6 - 5 = 1
6 - 2 = 4	3 - 0 = 3	3 - 1 = 2	7 - 6 = 1	9 - 7 = 2
10 - 5 = 5	2 - 1 = 1	3 - 3 = 0	7 - 2 = 5	6 - 3 = 3
6 - 5 = 1	8 - 4 = 4	5 - 1 = 4	4 - 1 = 3	12 - 9 = 3
12 - 7 = 5	7 - 4 = 3	5 - 2 = 3	4 - 4 = 0	11 - 8 = 3
8 - 7 = 1	5 - 2 = 3	11 - 6 = 5	8 - 5 = 3	3 - 2 = 1
14 - 9 = 5	9 - 8 = 1	12 - 9 = 3	6 - 6 = 0	8 - 6 = 2
5 - 5 = 0	9 - 6 = 3	4 - 3 = 1	10 - 7 = 3	13 - 9 = 4
12 - 8 = 4	2 - 2 = 0	11 - 7 = 4	13 - 8 = 5	7 - 3 = 4
11 - 2 = 9	17 - 9 = 8	10 - 1 = 9	8 - 8 = 0	4 - 2 = 2
7 - 5 = 2	5 - 3 = 2	9 - 9 = 0	9 - 3 = 6	9 - 0 = 9
8 - 2 = 6	6 - 4 = 2	14 - 5 = 9	6 - 0 = 6	10 - 6 = 4
12 - 6 = 6	13 - 4 = 9	6 - 4 = 2	17 - 9 = 8	15 - 4 = 11
16 - 5 = 11	7 - 1 = 6	13 - 7 = 6	11 - 5 = 6	7 - 7 = 0
16 - 8 = 8	17 - 3 = 14	13 - 3 = 10	17 - 8 = 9	14 - 5 = 9
18 - 9 = 9	13 - 7 = 6	10 - 4 = 6	12 - 3 = 9	18 - 9 = 9
15 - 6 = 9	19 - 7 = 12	13 - 2 = 11	16 - 7 = 9	16 - 3 = 13
14 - 3 = 11	12 - 4 = 8	17 - 5 = 12	14 - 6 = 8	18 - 7 = 11

# **Multiplication Answers**

9 X 1 = 9	8 X 1 = 8	$0 \times 0 = 0$	4 X 3 = 12	2 X 1 = 2
7 X 2 = 14	4 X 2 = 8	9 X 2 = 18	1 X 1 = 1	3 X 3 = 9
8 X 4 = 32	0 X 1 = 0	5 X 1 = 5	3 X 9 = 27	6 X 2 = 12
$0 \times 5 = 0$	7 X 1 = 7	3 X 2 = 6	5 X 5 = 25	1 X 5 = 5
5 X 3 = 15	2 X 9 = 18	3 X 4 = 12	0 X 2 = 0	6 X 4 = 24
1 X 2 = 2	6 X 3 = 18	0 X 6 = 0	8 X 3 = 24	1 X 7 =7
7 X 3 = 21	4 X 1 = 4	5 X 4 = 20	2 X 5 = 10	3 X 1 = 3
6 X 7 = 42	0 X 3 = 0	1 X 6 = 6	7 X 4 = 28	0 X 4 = 0
3 X 5 = 15	4 X 9 = 36	8 X 2 = 16	2 X 8 = 16	4 X 4 = 16
7 X 5 = 35	6 X 1 = 6	2 X 2 = 4	1 X 3 = 3	2 X 4 = 8
1 X 8 = 8	2 X 7 = 14	3 X 6 = 18	6 X 6 = 36	4 X 6 = 24
8 X 5 = 40	5 X 6 = 30	7 X 6 = 42	0 X 7 = 0	5 X 2 = 10
1 X 4 = 4	2 X 3 = 6	3 X 8 = 24	8 X 6 = 48	2 X 6 = 12
4 X 5 = 20	6 X 5 = 30	7 X 7 = 49	1 X 9 = 9	4 X 8 = 32
5 X 8 = 40	$0 \times 8 = 0$	4 X 7 = 28	9 X 9 = 81	3 X 7 = 21
7 X 9 = 63	8 X 7 = 56	6 X 8 = 48	5 X 7 = 35	9 X 3 = 27
9 X 5 = 45	9 X 12 = 108	9 X 4 = 36	$0 \times 9 = 0$	8 X 9 = 72
9 X 8 = 72	5 X 9 = 45	7 X 8 = 56	8 X 12 = 96	9 X 7 = 63
8 X 8 = 64	7 X 12 = 84	9 X 6 = 54	6 X 12 = 72	6 X 9 = 54
11 X 3 = 33	9 X 6 = 54	4 X 12 = 48	8 X 7 = 56	5 X 12 = 60
l	1	I	1	

### **Division Answers**

$10 \div 5 = 2$	$4 \div 4 = 1$	$4 \div 1 = 4$	$3 \div 3 = 1$	8 ÷ 2 = 4
$24 \div 3 = 8$	$0 \div 0 = 0$	$18 \div 3 = 6$	$20 \div 5 = 4$	$0 \div 4 = 0$
$10 \div 2 = 5$	$6 \div 3 = 2$	$27 \div 3 = 9$	$2 \div 1 = 2$	$4 \div 2 = 2$
$8 \div 4 = 2$	$6 \div 2 = 3$	$0 \div 1 = 0$	$15 \div 5 = 3$	$36 \div 4 = 9$
$0 \div 7 = 0$	$5 \div 1 = 5$	$12 \div 4 = 3$	$9 \div 3 = 3$	$0 \div 6 = 0$
$40 \div 4 = 10$	$2 \div 2 = 1$	$1 \div 1 = 1$	$32 \div 4 = 8$	$30 \div 3 = 10$
$21 \div 3 = 7$	$0 \div 2 = 0$	$5 \div 5 = 1$	$12 \div 2 = 6$	$25 \div 5 = 5$
$12 \div 3 = 4$	$35 \div 5 = 7$	$7 \div 1 = 7$	$16 \div 4 = 4$	$28 \div 4 = 7$
$3 \div 1 = 3$	$12 \div 6 = 2$	$30 \div 5 = 6$	$18 \div 6 = 3$	$0 \div 3 = 0$
$35 \div 7 = 5$	$0 \div 5 = 0$	$15 \div 3 = 5$	$6 \div 6 = 1$	$40 \div 5 = 8$
$24 \div 4 = 6$	$50 \div 5 = 10$	$28 \div 7 = 4$	$0 \div 8 = 0$	6 ÷ 1 = 6
$24 \div 6 = 4$	$21 \div 7 = 3$	$60 \div 5 = 12$	$7 \div 7 = 1$	$42 \div 7 = 6$
$45 \div 5 = 9$	$44 \div 4 = 11$	$20 \div 4 = 5$	$8 \div 1 = 8$	$55 \div 5 = 11$
54 ÷ 6 = 9	$0 \div 9 = 0$	24 ÷ 8 = 3	$27 \div 9 = 3$	$8 \div 8 = 1$
$14 \div 7 = 2$	$16 \div 8 = 2$	$48 \div 6 = 8$	$49 \div 7 = 7$	9 ÷ 1 = 9
$80 \div 8 = 10$	$30 \div 6 = 5$	$64 \div 8 = 8$	$9 \div 9 = 1$	$40 \div 8 = 5$
$48 \div 8 = 6$	$18 \div 9 = 2$	$36 \div 9 = 4$	$36 \div 6 = 6$	$45 \div 9 = 5$
$42 \div 6 = 7$	56 ÷ 7 = 8	$32 \div 8 = 4$	$108 \div 9 = 12$	$60 \div 6 = 10$
$96 \div 8 = 12$	54 ÷ 9 = 6	$56 \div 8 = 7$	$63 \div 7 = 9$	$63 \div 9 = 7$
$72 \div 6 = 12$	$70 \div 7 = 10$	$72 \div 9 = 8$	$84 \div 7 = 12$	$72 \div 8 = 9$

## **Answers**

2D Shape		4c. triangular based pyramid		4.	line 13	
1. TFTT		4d. cube		5.	Line 6	
2.	FTT	4e. square based pyramid				
3.	TFFT			Interior Angles		
4.	FFT	Apo	strophes	1.	60°	
		1.	I've, it'll, he'd	2.	44°	
3D S	Shape	2.	I am, I will / shall, you have	3.	35°	
1.	5, 8, 5	3.	I'd, you're, it's	4.	30°	
2.	72 cm	4.	he is / has, you will / shall,	5.	66°	
3.	56 cm	5	you had / would	6.	16°	
4.	2, 1, 1	<ul><li>5.</li><li>6.</li></ul>	she's, she'll, it's they will / shall, we are, they			
5.	5, 9,6	0.	have	Coo	rdinates	
		7.	we'll, she's, we've	1.	(7, 4)	
Poet	ry Text	8.	he is / has, they are, he will /	2.	(4, 8)	
1.	morning		shall	3.	(2, 7) (8, 7)	
2.	robin, rod, rolling, rot, round			4b.	trapezium	
3.	and daily fed with tenderest care	Volu		4c.	parallelogram	
4.	FTT	1.	89.6 cm <sup>3</sup>			
5.	depressing	2.	5cm	Hon	nonyms	
٥.	doprossing	3.	20cm <sup>3</sup>	1.	they're, their, there	
3D S	Shape: True or False	4.	67.5cm <sup>3</sup>	2.	to, two, too	
1.	FTTF	Angles		3.	it's, its, its	
2.	TFFF	_	810°	4.	wear, were, where, were	
3.	ТГТТ	1. 2.	SW and SE	5.	our, are, hour, our	
4.	TTFF	3.	T F F			
5.	FFTT	<i>3</i> . 4.	NW			
6.	TTFF	5.	225°			
		6.	10			
Nets		7.	240°			
1.	A D	<i>'</i> .	2.0			
2.	C D	Non	-Fiction Text			
3.	A C	1.	line 7			
4a. tı	4a. triangular prism		line 15			
4b. c	euboid	<ol> <li>3.</li> </ol>	line 3			
		٥.	<del>-</del>			