Cad é an fhuaim cheart le cur ag an deireadh? Scríobh isteach í.

Write in the correct sound at the end of the word.

Cad é an fhuaim cheart le cur ag an deireadh? Scríobh isteach í.

c m l

Cad é an túsfhuaim? Gearr amach na pictiúir seo agus sórtáil de réir túsfhuaime iad.



Beginning sounds- Cut out the pictures and match them to the words on the next page. Use the sound at the start of the word to help you.

capall cat

madadh : crann

mála muc

lámh lacha

bfr

Cad à an túsfhuaim? Gearr amach na pictiúir seo agus sórtáil de réir túsfhuaime iad.



Beginning sounds- Cut out the pictures and match them to the words on the next page. Use the sound at the start of the word to help you.

bád balún foghlaí bláth mara fáinne folcadán

rón

rothar

g p v

Cad é an túsfhuaim? Gearr amach na pictiúir seo agus sórtáil de réir túsfhuaime iad.



Beginning sounds- Cut out the pictures and match them to the words on the next page. Use the sound at the start of the word to help you.


gráinneog | gabhar

pota gloine

pláta panda

vás vaein

Tóg iasc ó iascaire 1, 2 agus 3. Cuir le chéile iad le focail a dhéanamh. Scríobh na focail ar do chlár bán. Cá mhéad focal a rinne tú?



Take a fish from fisherman 1, 2 and 3. Put them together to make a word. Write the words on a whiteboard. How many words did you make?


E.g.- Cón, fón, rón, muc, mac, cat, bus etc.

Gearr amach na stocaí seo. Cuir dhá stoca le chéile leis na focail seo a dhéanamh.



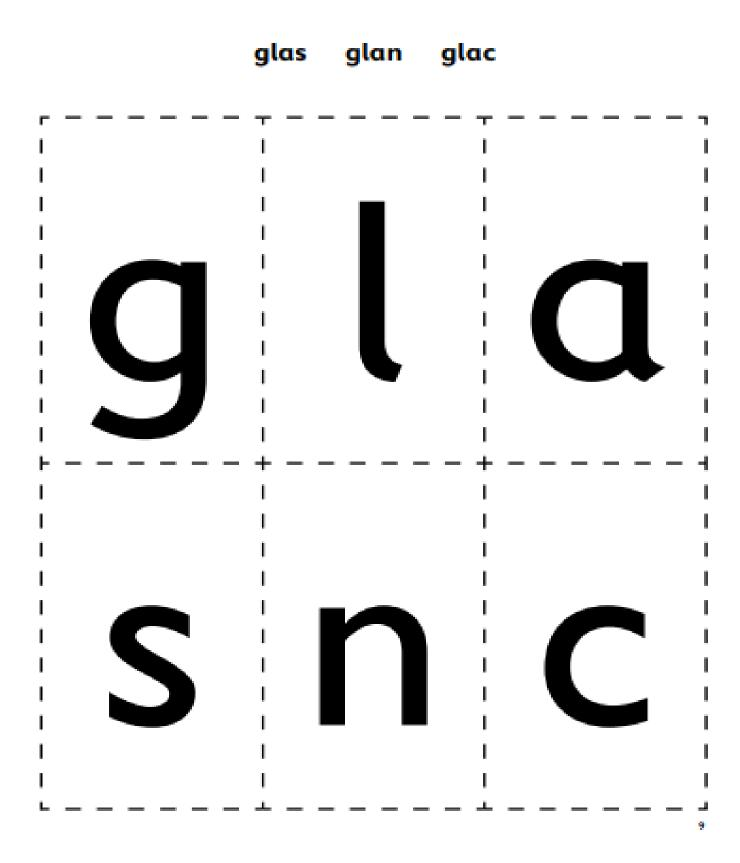
Cut out the socks. Put two socks together to make the words.

Gearr amach na focail thíos. Cuir le chéile iad leis na focail a dhéanamh arís.



Cut out the words above. Mix them up and put them back together to make the words.

Gearr amach na fuaimeanna seo agus déan focail leo.



Cut out the sounds and make the words.

Glas- green glan-clean glac-take

Céim 2 Déan Focail

Gearr amach na fuaimeanna seo agus déan focail leo.

brón srón clón

Cut out the sounds and make the words.

brón-sorrow srón-nose clón-clone


Gearr amach na fuaimeanna seo agus déan focail leo.

brón srón slán stán

13

Cut out the sounds and make the words.

1, 2, 3 shiolla. Sórtáil na pictiúir seo de réir siollaí.



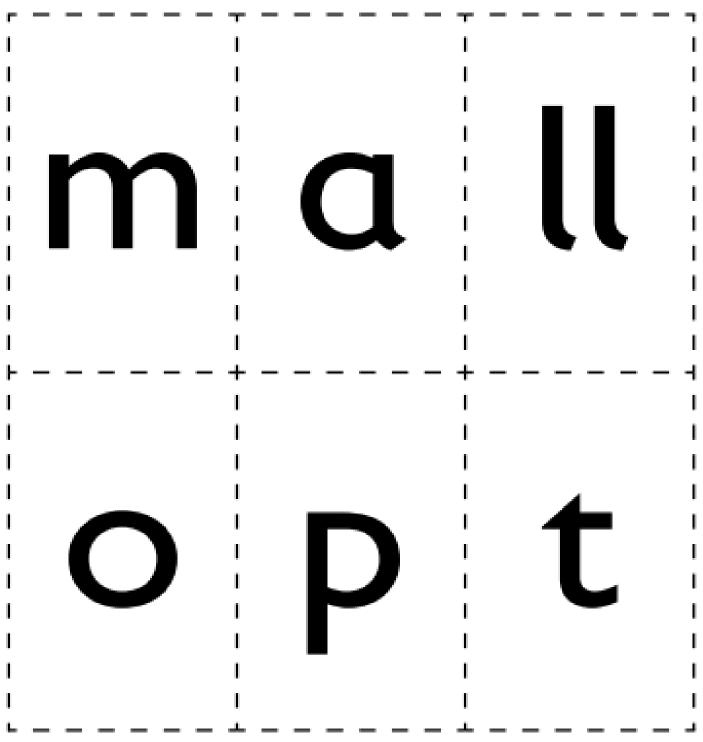
1, 2, 3 syllables. Sort the words according to syllables.

duilleoga- leaves- dil-yoge-a leaba- bed- lab-a líreacán- lolly- leer-a-can clog-clock - clug bríste- trousers- bree-ste ospidéal- hospital- os-pidge-al folcadán-bath- fol-ca-dan banana-banana- ba-na-na lámh- hand- lav oráistí- oranges- or-is-thcee

cos- foot- cus
bosca- box-bos-ca
srón- nose- srone
smig-chin- smig
pluma- pluma- plum-a

Gearr amach na fuaimeanna seo agus déan na focail leo.

mall moll poll toll



Double letters- Cut out the sounds and make the words.

Mall-late moll-heap poll-hole toll-hollow

ı


Gearr amach na fuaimeanna seo agus déan na focail leo.

carr corr barr borr

Double letters- Cut out the sounds and make the words.

Carr- car corr-odd barr-top borr- swell/bloat


Gearr amach na focail seo. Ansin, cuir le chéile iad leis na focail a dhéanamh arís.




Double letters- $\it Cut$ out the words above. Mix them up and put them back together to make the words,

Picnic ar an Trá

Gearr amach na focail ag bun an leathanaigh agus cuir san ord ceart ar an line iad le habairt a dhéanamh. Déan pictiúr ansin faoin abairt.





Picnic on the beach. Put the words in the correct order. Tá siad ag dul ar an phicnic.

Amharc ar an phictiúr thíos. Gearr amach na focail ag bun an leathanaigh le habairt faoin phictiúr a dhéanamh ar an líne.




r 1	7	 т – – .	-,	r
sa In	nadadh ¦	leis	Tá	leaba

Put the words in the correct order. Tá madadh sa leaba leis.

Mo Bhróga

Déan pictiúr de phéire deas buataisí sa bhosca thíos. Ansin, gearr amach na focail ag bun an leathanaigh agus cuir san ord ceart ar an líne iad le habairt a dhéanamh.





Déan líne ón cheannlitir go dtí an litir bheag.

R t h В Н F

Banda 1c Leabhar 1/2



Banda 1c Leabhar 3/4

larr ar an pháiste an spriocfhocal a scríobh amach trí huaire ar línte thíos.

isteach

Banda 1c Leabhar 5/6



Banda 1c Leabhar 7/8





Banda 1c Leabhar 11/12









