

As recommended by gov.uk

Home Learning Pack Year 1

Week 6 01/06/2020







Take a picture while you work through this booklet and tweet us @ClassroomSecLtd using the hashtags #CSKids and #HomeLearningHero to be in with a chance of winning a month's subscription to classroomsecrets.co.uk.

Monday - Measure Mass

1. Complete the sentences to match the scales. The train weighs blocks. The duck weighs acorns. The ball weighs cubes. 2. Put an 'X' next to the correct sentence. A. The apple weighs 7 cubes. B. The carrot is lighter than 4 cubes. C. The pear weighs less than 6 cubes. 3. Which two items would balance the scales?



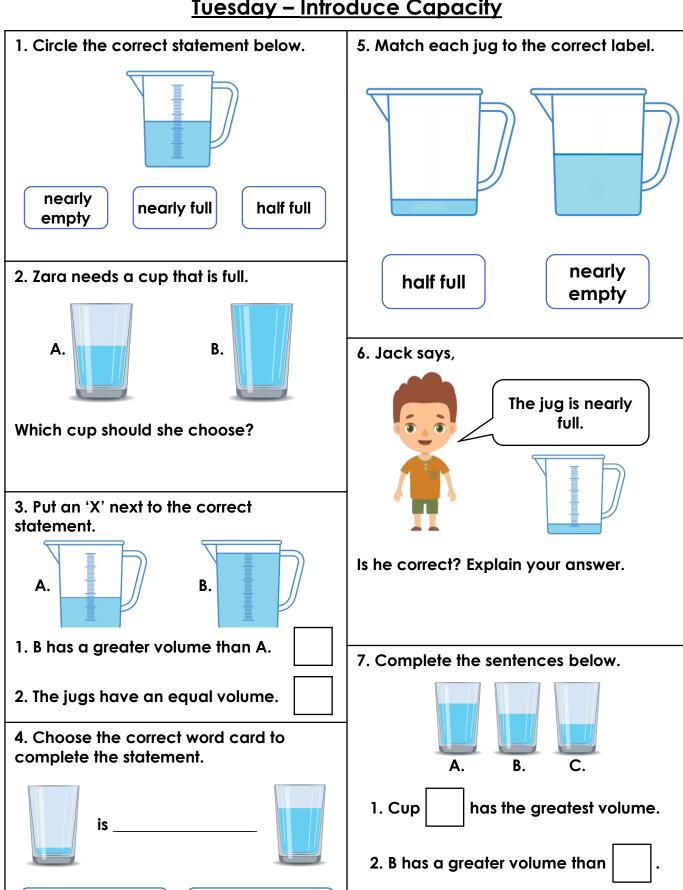
3 cubes	4 cubes	5 cubes	6 cubes	7 cubes
pinwheel	paint	spinning top	boat	trumpet

Find two possibilities.

Monday - Writing Challenge

Complete the words about this pirate. Use the sound buttons to help you. Write a sentence or more about the pirate. Use your completed words to help you.

Tuesday - Introduce Capacity



greater than

3. Cup

less than

is half full.

Tuesday - Commands with Exclamations

<u>-</u>			
1. Tick the commands below.	3. Use the word bank to write a command with an exclamation mark.		
A. Do you like it?			
B. Be careful!			
C. Stand up!	on Sit ! chair your		
2. Sort the sentences below.	4. Change the sentence below into a command with an exclamation mark.		
Command Not a command			
	Please get me a drink.		
A. He is asleep. B. Sit still!			
5. The pirate captain has a list of jobs for his			
Use an exclamation mark (!) at the end of e	ach commana.		
feed			
draw			
clean			

Wednesday - Measure Capacity

1. Sally emptied the water from the vase into the glasses. The vase was full.



Complete the sentence.

The capacity of the vase is glasses.

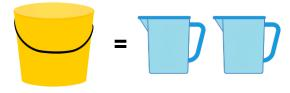
2. Sam emptied a full teapot into these cups.



Circle the correct capacity of the teapot.

- A. The capacity of the teapot is 8 cups.
- B. The capacity of the teapot is 7 cups.
- C. The capacity of the teapot is 5 cups.

3. One bucket holds two jugs of water.




What is the capacity of five buckets?



Wednesday - Recognising '-ing', '-ed', '-er'

1. Underline the words with the suffix 'ing', 'ed' or 'er'.		3. Choose the correct words to complete the sentence.			
shout	helper	The pirate was as he			
	shouted	the deck of the ship.			
look		singing cleaned			
looking	help	cleaning singer			
Circle the words with a suffix in the sentence below.		4. Pirate Sam has been adding suffixes to words. Is he correct?			
They looked at the map and then		reader			
		reading			
walked across the sand.		readed			
		Explain how you know.			
cleaned — cooked — helped	ce to tell the captain what	job each pirate has done.			
-					

Thursday – Weight and Mass Problem Solving



<u>Thursday – Exclamation or Full Stop?</u>

 Circle the sentence that needs an exclamation mark. 	3. Use the word bank to write a sentence with an exclamation mark.				
A. Look, a map	can I see				
	gold . !				
B. The parrot sat in a tree					
2. Complete with an exclamation mark or a full stop.	4. Complete the sentence below using the correct punctuation.				
A. We looked at the map					
B. We are lost					
C. Oh no	Look				
5. The children can see a pirate ship. Write a sentence using an exclamation mark (!) fo each child.					

<u>Friday – Using '-ly'</u>

1. Circle the words which could become adverbs when adding –ly.		3. Which word i	b?		
ممما	w		badly		sadly
sad	run				
				strongly	
cup	quic	:k			
			bookly		quietly
2. Tick the sente correctly.	ence which uses an	adverb	4. Choose an a into an adverb	-	
The kind <u>slow</u>	<u>rly</u> girl helped me.		green	quick	big
The snail mov	ved <u>slowly</u> .				
5. The captain is writing pirate rules for his crew. Tell the adding adverbs ending in —ly. The first one is done for year.				v how to do ed	ich action by
1. 0	Growl at other sailor	rs <u>loudly</u> .		growl	loud
2.	Fight other pirates _			fight	brave
3.	Fire the canon			fire	quick
4.	Drop the anchor			drop	quiet