


FS2MOUSE CLUB

Term 6 | Week 3




Our Book of the Week

This week we will read a wonderful story by Kes Gray and Garry Parsons called, 'Billy's Bucket'. You can listen to the story, together at home, by hitting this LINK.







Song of the Week

Our song of the week is 'There is a Hole at the Bottom of the Sea' and you can listen to the song by clicking here.

Ideas to try at home

- Listen to the story and chat about why Billy's dad is surprised by Billy's choice of present.
- What does Billy do with the bucket?
- What does Billy see?
- Why doesn't Billy want anyone to borrow the bucket?
- What happens when the bucket is borrowed?
- Can you make a bucket?
 - o Be as creative as you like. It could be made from a plastic cup, an old plant pot, or out of paper.
- What might you find in your bucket, once it is made?
- Imagine you have a bucket like Billy. What might you see if you looked inside it?
- Have a go at drawing what is in your bucket. Can you then label your picture?

Click <u>here</u> for a great BBC Bitesize clip that showing incredible sea creatures in their habitats...




















FS2MOUSE CLUB

Term 6 | Week 3



Our Makaton Signs of the Week



Flat hand brushes down and out from chest.



Palm down hand moves sideways in wavy motion.



Open index and middle finger move forward from eye.



Make the bucket shape then use one hand to pull up handle.



Please click <u>here</u> for some more Makaton signs for sea creatures!





