
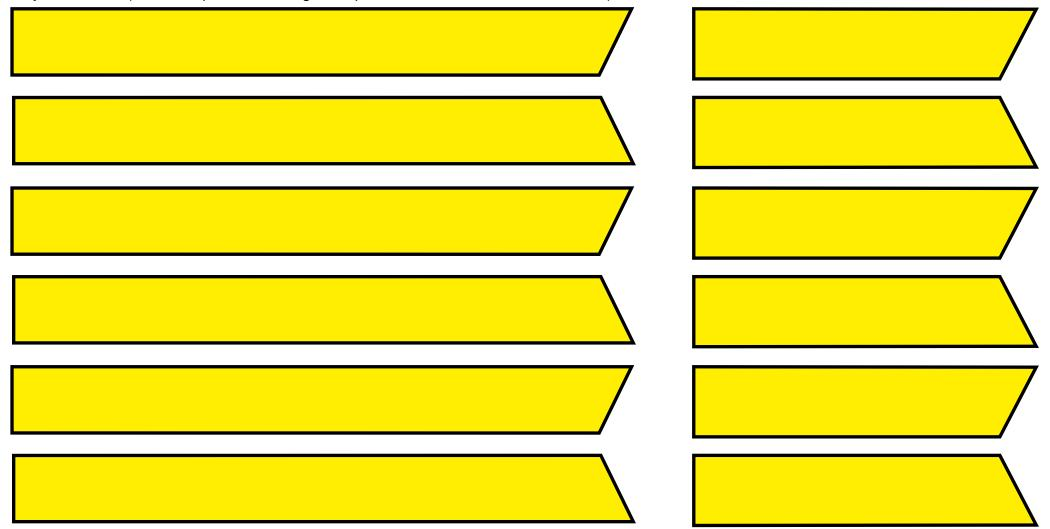
Cut out and assemble these cartoon/comic elements to create a large-scale cartoon strip during Literacy lessons, or as part of a classroom display.

Cartoon picture boxes:




Cut out and assemble these cartoon/comic elements to create a large-scale cartoon strip during Literacy lessons, or as part of a classroom display.

Caption boxes (for words/phrases stating time, place and additional information etc):

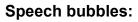



Cut out and assemble these cartoon/comic elements to create a large-scale cartoon strip during Literacy lessons, or as part of a classroom display.

Speech bubbles:



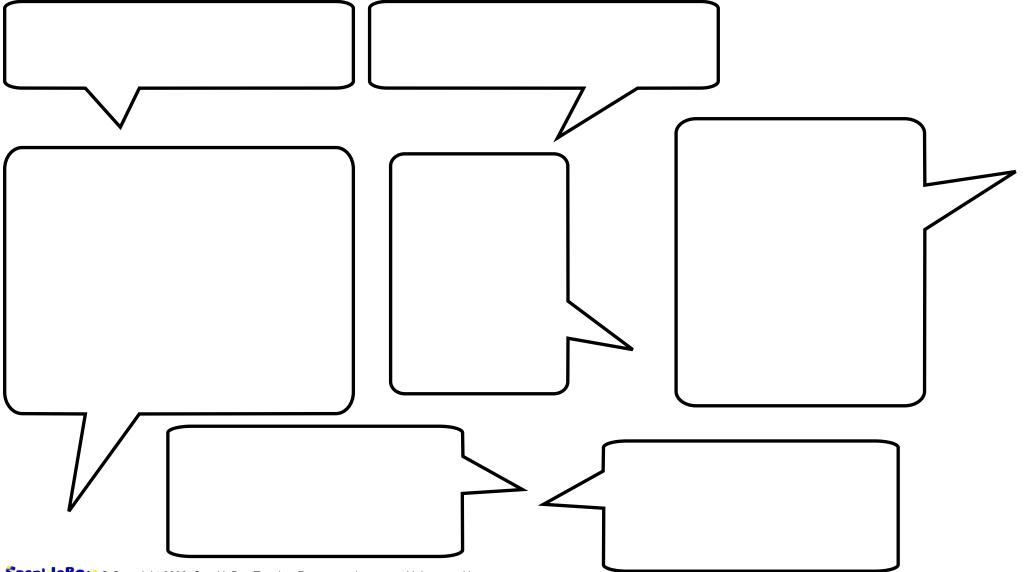
Cut out and assemble these cartoon/comic elements to create a large-scale cartoon strip during Literacy lessons, or as part of a classroom display.






Cut out and assemble these cartoon/comic elements to create a large-scale cartoon strip during Literacy lessons, or as part of a classroom display.

Speech bubbles:




Cut out and assemble these cartoon/comic elements to create a large-scale cartoon strip during Literacy lessons, or as part of a classroom display.

Speech bubbles:



Cut out and assemble these cartoon/comic elements to create a large-scale cartoon strip during Literacy lessons, or as part of a classroom display.


Thought bubbles:



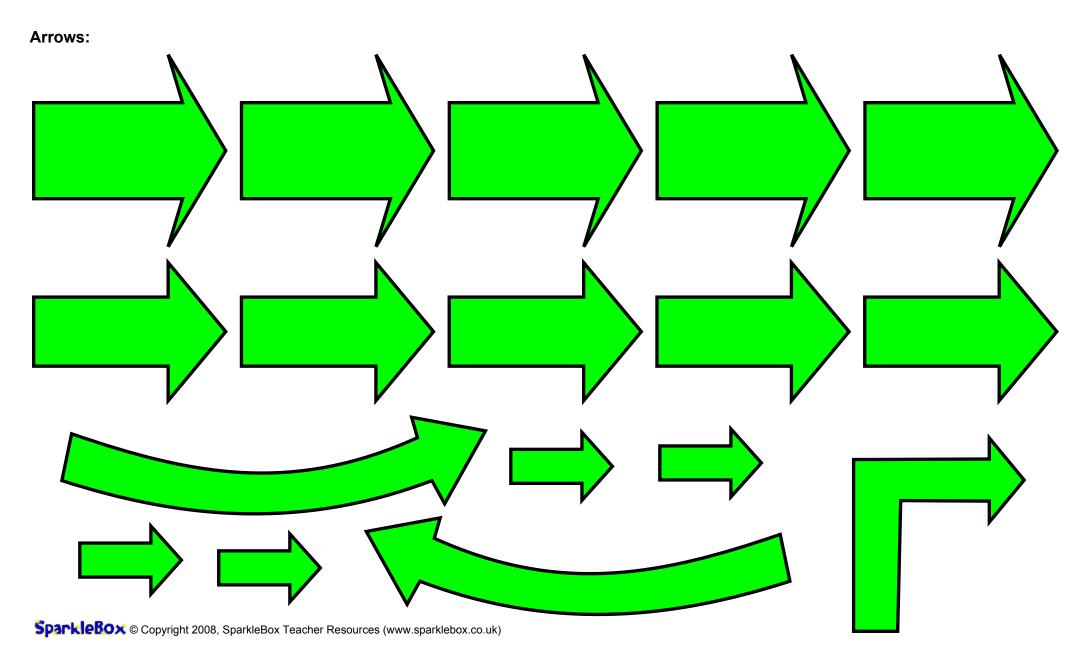
SparkleBox © Copyright 2008, SparkleBox Teacher Resources (www.sparklebox.co.uk)

Cut out and assemble these cartoon/comic elements to create a large-scale cartoon strip during Literacy lessons, or as part of a classroom display.

Thought bubbles:




Cut out and assemble these cartoon/comic elements to create a large-scale cartoon strip during Literacy lessons, or as part of a classroom display.



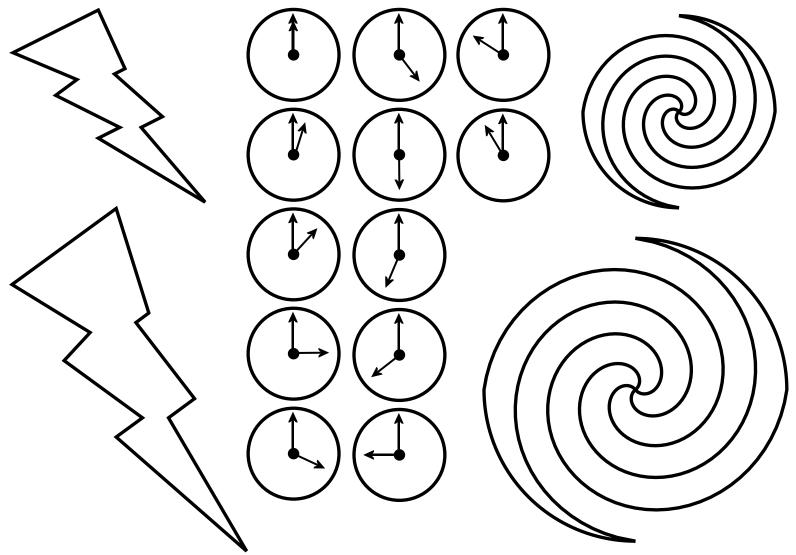
Cut out and assemble these cartoon/comic elements to create a large-scale cartoon strip during Literacy lessons, or as part of a classroom display.

Action bubbles (these often contain onomatopoeias to describe an event or action):




Cut out and assemble these cartoon/comic elements to create a large-scale cartoon strip during Literacy lessons, or as part of a classroom display.

Other useful cartoon elements:



Cut out and assemble these cartoon/comic elements to create a large-scale cartoon strip during Literacy lessons, or as part of a classroom display.



Your cartoon strip could look a little like this... (you get the idea!)