### Musical instrument labels



### Many thanks for visiting SparkleBox, enjoy using the resource!

Regards,

### The SparkleBox Team

### How to shrink the print size

If you want to print these smaller than A4, simply follow the instructions below before printing:


- 1. In Adobe Reader, click the File menu (top left).
- 2. Select 'Print...'.
- 3. Click the drop-down box next to 'Print Scaling' and select Multiple Pages per sheet.
- 4. You can then select various options that will reduce the size of the print outs and allow you to print several pages on one sheet of paper.





### Chime bars

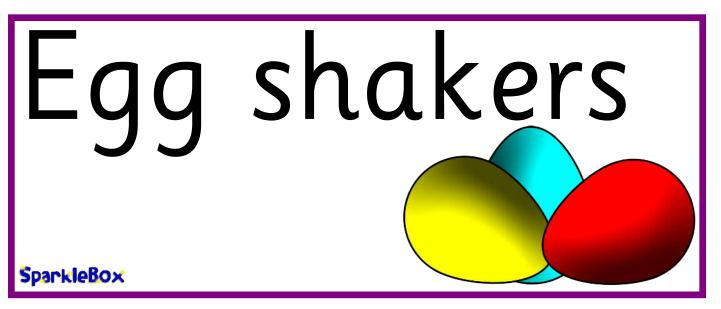
Wood block SparkleBox



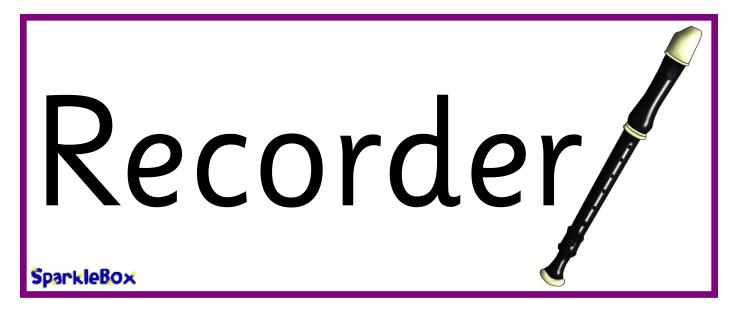












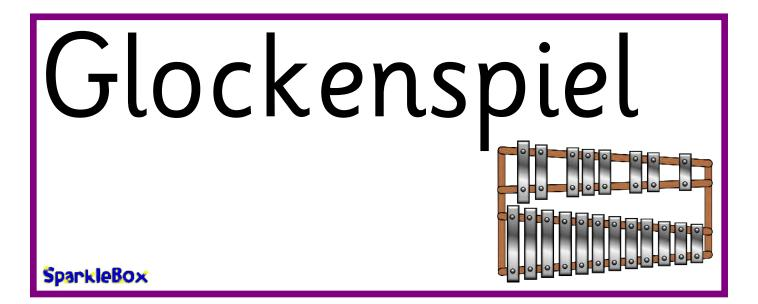






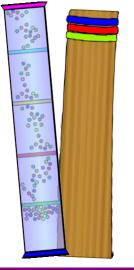


Xylophone





### Rain shakers



SpankleBox












## Clarinet











# Kettle drum

