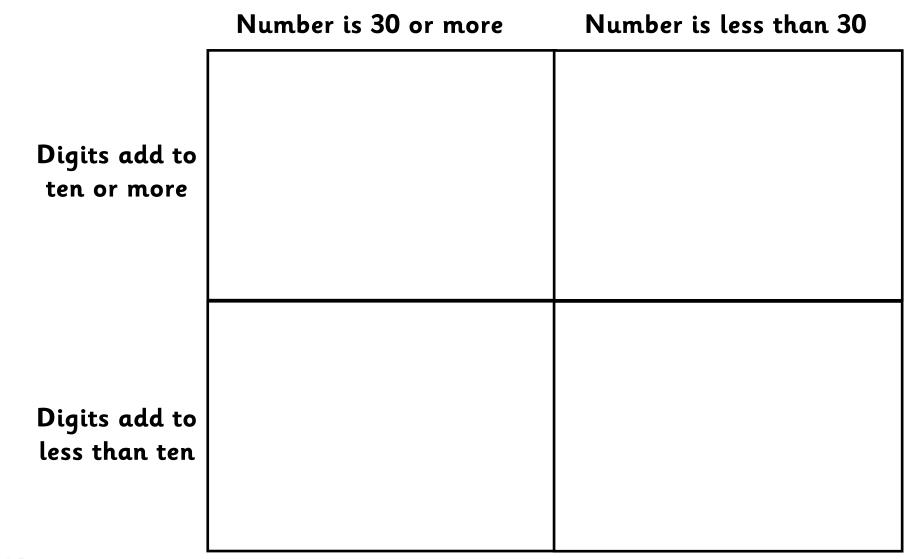
Carroll Diagram

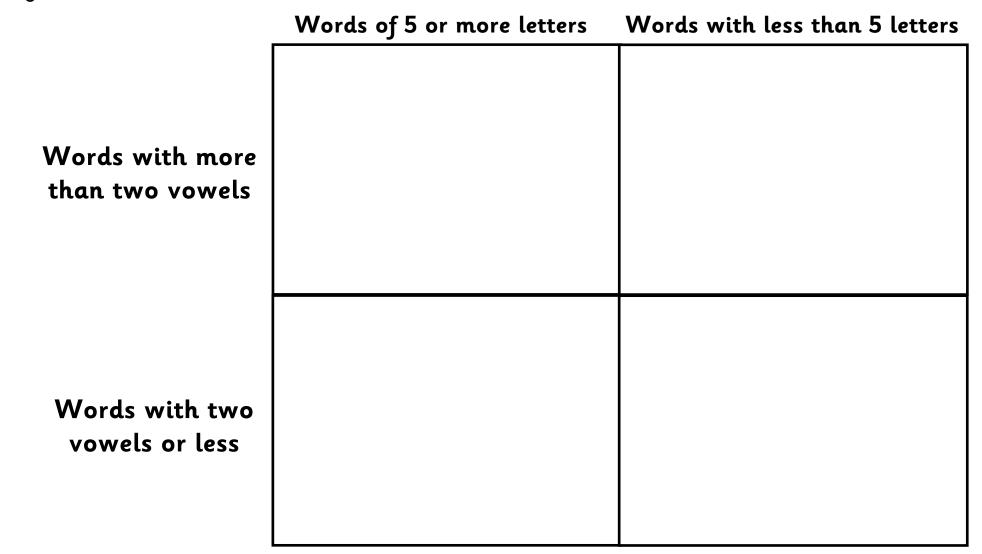
Add the following numbers to the Carroll diagram: 17, 19, 34, 38, 14, 26, 51, 48, 29, 44, 65. Then add one number of your own into each box.



SparkleBox © Copyright 2008, SparkleBox Teacher Resources (SpakleBox KS2 - www.sparklebox2.co.uk)

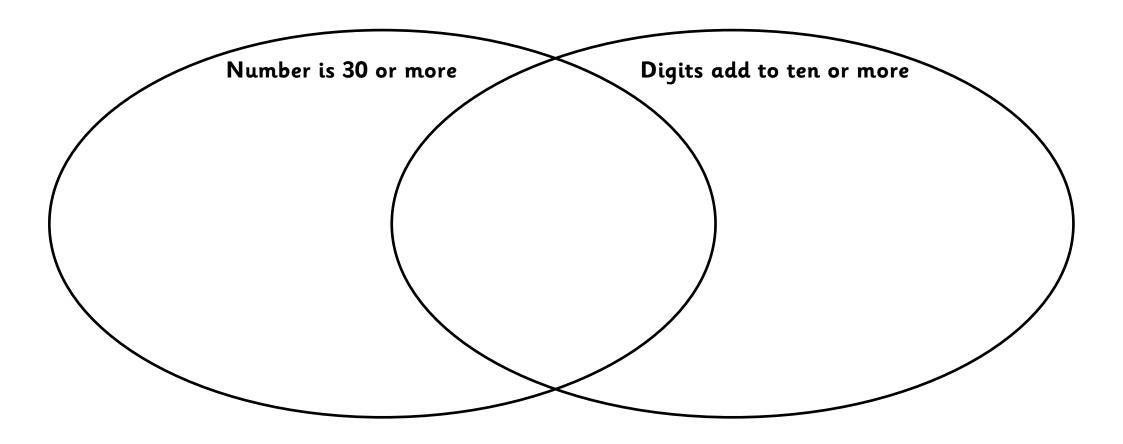
Carroll Diagram

Choose a page from your reading book. Can you fit the words on that page into this Carroll diagram.



Venn Diagram

Add the following numbers to the Venn diagram: 17, 19, 34, 38, 14, 26, 51, 48, 29, 44, 65. Then add one number of your own into each section.



Venn Diagram

Choose a page from your reading book. Can you fit the words on that page into this Venn diagram.

