

How to shrink the print size

If you want to print these smaller than A4, simply follow the instructions below before printing:

- 1. An Adobe Reader, click the File menu (top left).
- 2. Select 'Print...'.
- 3. Click the drop-down box next to 'Print Scaling' and select Multiple Pages per sheet.
- 4. You can then select various options that will reduce the size of the print outs and allow you to print several pages on one sheet of paper.


Many thanks for your purchase, enjoy using the resource!

Regards,

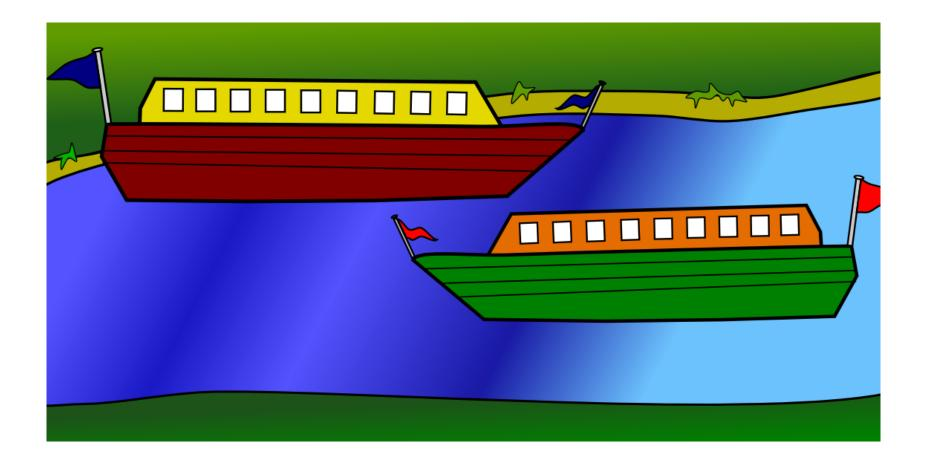





tools in the shed




ships in the port




boats on the river



fish and chips on a dish



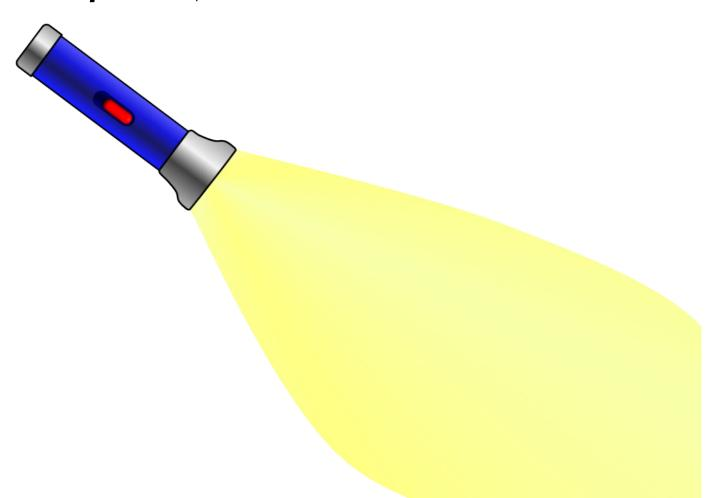
a goat and a cow



sixteen trees




looking at books



the light of a torch




digging in the soil



goats in the farmyard




Mark and Carl got wet in the rain.



Jill has fair hair but Jack has dark hair.



I can hear an owl hoot at night.




Bow down to the king and queen.



I can see a pair of boots on the mat.




The farmer gets up at six in the morning.



Jim has seven silver coins.



Nan is sitting in the rocking-chair.



Gurdeep had a chat with his dad.



It has been hot this year.



Limited Teacher Resources SparkleBox

Address: PO Box 1008, Cheltenham, GL50 9GN | Fax: 01242 524548 | Email: samuel@sparklebox.co.uk

A polite reminder about copyright

Many thanks for visiting <u>my website</u>. As you can imagine, I spend a huge amount of time designing artwork and creating resources to add to the site each day. I trust that you have found some useful items to download!

In order to protect my livelihood, the products on the site are subject to Copyright Conditions. I would kindly ask that you respect these as it will mean that I can continue making resources for you in the future.

The full copyright stipulations are available at http://www.sparklebox.co.uk/copydon.html, but I have provided brief summary below. These conditions apply to this resource and all purchased resources from my website.

What you can do with this resource:

You may reproduce it for your own PERSONAL or CLASSROOM use ONLY
This means you can print it as often as you want, make photocopies, back up on disc etc,
PROVIDED it is for your own use!

What you must NOT do with this resource:

It must NOT be reproduced for others IN ANY FORM or BY ANY MEANS This includes electronic or mechanical, including photocopying, recording, or by any information storage or retrieval system.

Do not distribute to your friends!

Not only is it against the law, but it will ultimately prevent me from continuing to produce predominantly free resources for teachers.

Thank you for respecting these terms - I appreciate it!

Kind regards,

Samuel

Samuel.