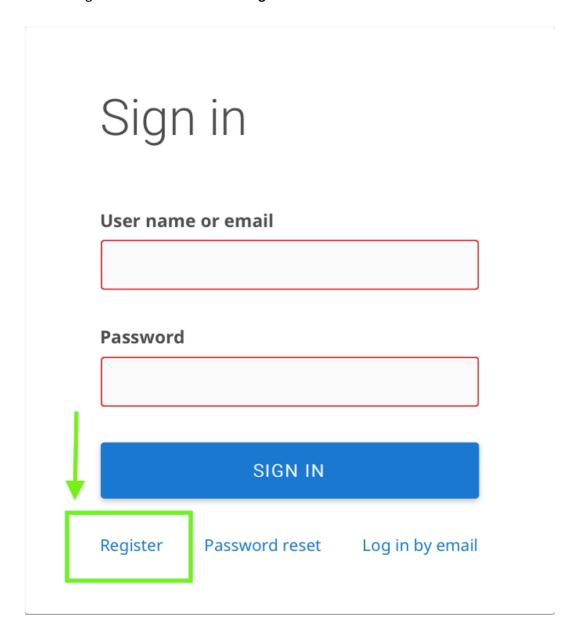


STEPS TO PARTICPATE & THINGS TO NOTE DURING THE TOURNAMENT

How to create a Lichess user ID?

In case you do not have a Lichess ID, you can create one here: https://lichess.org/signup. Click on Register as shown below in Image 1





SFAPLAY .COM

Create a user name and password of your choice

Enter your registered email ID and click and agree on the Terms & Conditions as mentioned below in Image 2. Click on register and enter the username in the registration form.

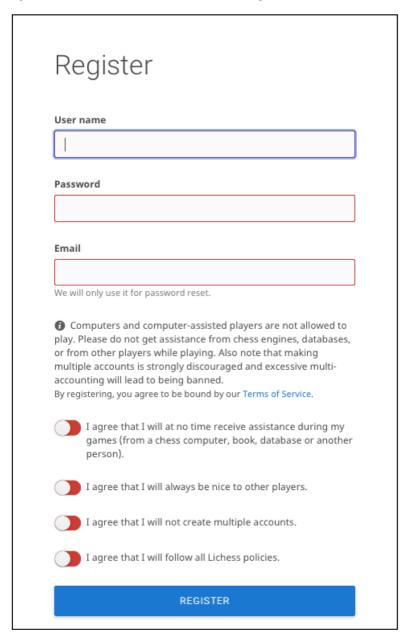


Image 2



Step 2: Join Team and Tournament

- Click on the Team Link provided by the organisers on your registered email ID.
- Click on "JOIN TEAM" as mentioned below in Image 3.

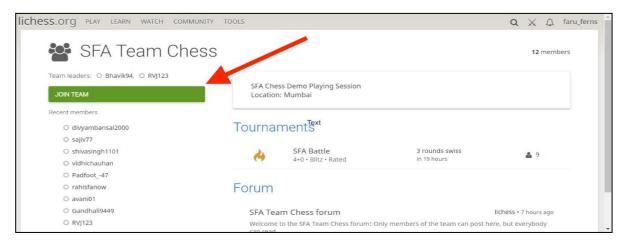


Image 3

Click on the tournament tab as mentioned in Image 4
 OR

Click on the Tournament Link provided by the organisers on your registered email ID to enter the Tournament.



Please click on the Team and Tournament link provided on your registered Email ID. In case a player is found playing in another tournament within the Balaji Coaching Classes online sports competition, 2021 Tournament then he / she will be disqualified from the tournament.

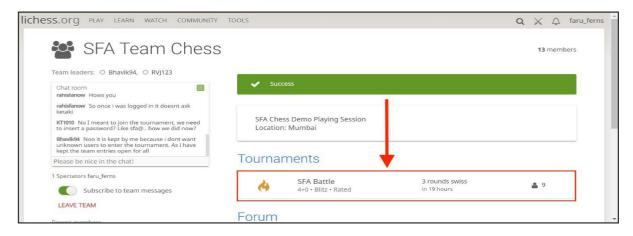


Image 4

- Click on "Join" to successfully enter the tournament as mentioned below in Image 5

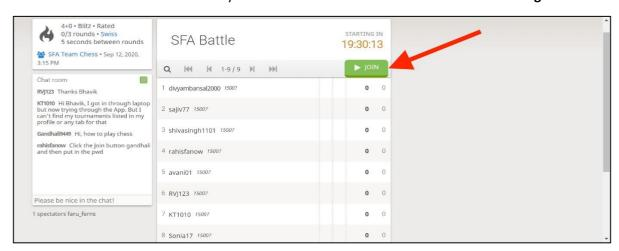



Image 5



- Enter the password sent to you on your registered email ID as mentioned below in Image 6
- Please note do not enter your Lichess Sign In password here

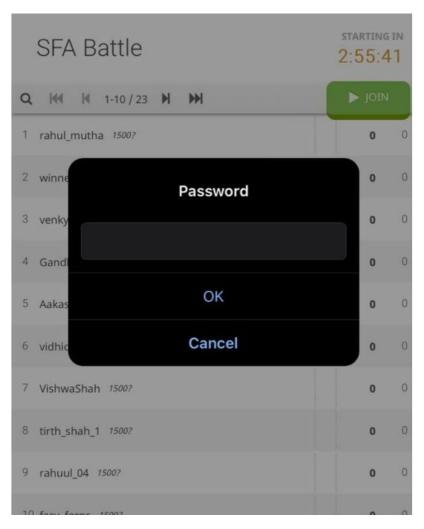


Image 6

You have successfully entered the tournament!

You can now log in 15 minutes prior to your match schedule.



IMPORTANT THINGS TO NOTE DURING THE TOURNAMENT

 Once you finish the current match, click on "Back to Tournament" as mentioned below in Image 7 (Mobile view) & Image 8 (Desktop/ laptop view) and wait for the next match to start automatically. DO NOT CLICK ANYWHERE ELSE.



Desktop / Laptop view on Google Chrome
Image 8

0 Rvg123 1 faru_ferr 00:30

00:00.00

Mobile view on Google Chrome

Image 7

ALL THE BEST!!!