UIKINGS

2018-19 Portland State Vikings Basketball • Game 6

PORTLAND STATE VIKINGS (3-2) at STANFORD CARDINAL (3-3)

Wednesday, November 28, 2018, 7 p.m. • Maples Pavilion (7,233), Palo Alto, CA



PORTLAND STATE VIKINGS

2018-19 Record: 3-2

Head Coach: Barret Peery (23-16/2nd year)



STANFORD CARDINAL

2018-19 Record: 3-3

Head Coach: Jerod Haase (36-36/3rd year/116-89/7th year)

Television: Pac-12 Network Bay Area

Play-by-Play: Ted Robinson • Analyst: Dan Belluomini

Live Stream: Pac-12.com/live

Live Stats: https://admin.gostanford.com/sidearmstats/mbball/summary

GAIVIE DILE	-111	
TEAM STATS	PSU	STAN
Scoring Average	82.6	67.0
Opp. Scoring Avg.	72.0	68.5
FG Percentage	.421	.405
3-pt Percentage	.259	.325
3-pt FG per game	7.0	6.3
FT Percentage	.630	.712
Rebounding +/-	+8.0	+0.0
Turnover +/-	+5.6	-1.7

CAME RREAKDOWN

THE OPENING TIP

Portland State plays its second and final Pac-12 opponent this Wednesday on the road when the Vikings travel to face Stanford in Palo Alto.

The Vikings (3-2) will be looking for their best all-around performance of the season in order to get a win over a quality opponent. Inconsistency on offense has, at times, held them back. Poor shooting was costly in a close loss to UC Santa Barbara last Friday. That was followed by a much better offensive performance in a win over Northwest Nazarene on Saturday.

PSU goes into the game averaging over 82 points per contest, but would like to improve their shooting line of .421/.259/.630. The Vikings face a Stanford team (3-3) that has played a rugged schedule including North Carolina, Wisconsin and Florida.

No doubt the Cardinal will be looking for revenge after an 87-78 loss last season to the Vikings at the PK80 Invitational. PSU came back from an 11-point second-half deficit. The Vikings forced 28 Stanford turnovers to spark the comeback win.

Portland State is now 1-2 in games away from home (0-1 in true road games). The Cardinal will be playing just their second home game (1-0).

Wednesday's game airs on the Pac-12 Network Bay Area and be live streamed at Pac-12.com/live. Live stats are available at https://admin.gostanford.com/sidearmstats/mbball/summary.

COMING UP

Following the game at Stanford, Portland State will play four of its final five non-conference games at home. PSU hosts Portland Bible on Saturday at 7:05 p.m. On Dec. 5, the Vikings battle the University of Portland in a big cross-town rivalry game. It will be the first time the Pilots have played at PSU since 2015, although the Vikings have won the last two seasons at UP.

ROBABLE STARTERS	Pos	Hgt	Yr	ppg, rpg, apg	Notes	Hometown
3 Holland Woods	G	6-0	SO	14.0, 2.8, 4.8	16 pts, 9 ast vs. NNU	Phoenix, AZ
0 Derek Brown	G	6-0	SR	10.0, 5.2, 1.8	16 pts, 5 reb vs. NNU	Seattle, WA
13 Jamie Orme	F	6-7	SR	11.6, 6.6, 1.0	leads team in rebounding	Seattle, WA
10 Robert McCoy	F	6-7	JR	8.4, 6.2, 0.6	12 pts, 7 reb, 3 st vs. NNU	Chicago, IL
4 Brendan Rumel	C	6-10	SO	7.0, 4.0, 0.2	career-high 10 reb vs. NNU	Tucson, AZ
1 Michael Nuga	G	6-2	JR	12.4, 2.2, 0.8	15 pts vs. NNU	Toronto, Canad
35 Sal Nuhu	<u> </u>	6-8	JR_	8.8, 4.8, 0.4	12 pts, 9 reb, 2 blk vs. NNU	Bronx, NY
22 Juwan Williams11 Deante Strickland	G G	6-5 5-11	JR SR	5.6, 2.2, 1.4 2.8, 1.4, 2.0	8 pts, 2 reb vs. NNU 5 min vs. NNU	Houston, TX Portland, OR
23 Rashaad Goolsby	F	6-7	JR	1.6, 3.6, 1.0	7 reb in 15 min vs. NNU	Phoenix, AZ
32 Filip Fullerton	F	6-9	FR	1.0, 1.5, 0.0	played in 2 games	Hillsboro, OR
2 Michael Mayhew	G	6-2	SR	NA	DNP-eligible in Dec.	Flower Mound,
15 Vonte Carter	G	6-2	SR	NA	DNP-eligible in Dec.	Portland, OR

2018-19 PORTLAND STATE VIKINGS SCHEDULE

Date	Opponent	Time	W-L
N.2	MULTNOMAH (exhibition)	_W, 119-89	
N.6	at #14 Oregon Pac-12	L, 57-84	0-1
N.10	UC RIVERSIDE	W, 71-64	1-1
N.17	WILLAMETTE	W, 125-61	2-1
<u>N.23</u>	1 vs. UC Santa Barbara	L, 69-76	2-2
<u>N.24</u>	1 vs. NW Nazarene	W, 91-75	3-2
N.28	at Stanford Pac-12	7 p.m.	
D.1	PORTLAND BIBLE	7:05 p.m.	
<u>D.5</u>	PORTLAND	7:05 p.m.	
D.12	at BYU	6 p.m. PT	
D.15	LOYOLA MARYMOUNT	7:05 p.m.	
<u>D.20</u>	BAKERSFIELD	7:05 p.m.	

BIG SKY CONFERENCE GAMES

<u>D.31</u>	NORTHERN COLORADO)*2:05 p.m.
<u>J.3</u>	at Montana State*	6 p.m. PT
<u>J.5</u>	at Montana*	6 p.m. PT
<u>J.12</u>	WEBER STATE* Eleven Sports	7:05 p.m.
<u>J.17</u>	at Southern Utah* 5:	30 p.m. PT
<u>J.19</u>	at Northern Arizona*	1 p.m. PT
<u>J.24</u>	EASTERN WASHINGTON	*7:05 p.m.
<u>J.26</u>	IDAHO*	7:05 p.m.
<u>J.31</u>	at Weber State*	6 pm. PT
<u>F.2</u>	at Idaho State* 6:	05 p.m. PT
<u>F.7</u>	at Northern Colorado*	6 p.m. PT
<u>F.11</u>	at Sacramento State*	7:05 p.m.
<u>F.14</u>	NORTHERN ARIZONA*	7:05 p.m.
<u>F.16</u>	SOUTHERN UTAH* Eleven S	ports 7:05 p.m.
<u>F.21</u>	IDAHO STATE* Eleven Sports	7:05 p.m.
<u>F.23</u>	SACRAMENTO STATE*	7:05 p.m.
<u>F.28</u>	at Idaho*	7 p.m.
<u>M.2</u>	at Eastern Washington*	2:05 p.m.
<u>M.7</u>	MONTANA* Eleven Sports	7:05 p.m.
<u>M.9</u>	MONTANA STATE*	7:05 p.m.

BIG SKY CONFERENCE TOURNAMENT Century Link Arena, Boise, ID

M.13 Big Sky Tournament First Round
M.14 Big Sky Tournament Quarterfinals
M.15 Big Sky Tournament Semifinals
M.16 Big Sky Tournament Championship ESPNU

* Big Sky Conference game 1 Vandal Holiday Hoops Showcase, Boise, ID

2018-19 BIG SKY CONFERENCE STANDINGS

(through Nov. 25)	<u>Big Sky</u>	<u>Season</u>
Sacramento State	0-0	3-0
Montana	0-0	4-1
Southern Utah	0-0	3-1
Northern Colorado	0-0	3-1
Portland State	0-0	3-2
Weber State	0-0	3-2
Northern Arizona	0-0	2-2
Idaho State	0-0	2-2
Eastern Washington	0-0	1-3
Idaho	0-0	1-4
Montana State	0-0	1-6

VIKING QUICK FACTS

School	_ Portland State University
Location	Portland, OR
Founded	1946
Enrollment	28,407
Nickname	
Colors Green (PMS 3435C)), White, Silver (PMS 877C)
National Affiliation	NCAA Division I
Conference	Big Sky
President	Dr. Rahmat Shoureshi
Director of Athletics	Valerie Cleary
Arena	Viking Pavilion/3,094

COACHING STAFF

Head Coach	Barret Peery
Alma Mater	Southern Utah/1996
Portland State Record _	23-16/2nd year
Junior College Record _	178-30/6 years
Assistant Coach	Jase Coburn
Alma Mater	Arizona State, '06/5th year
Assistant Coach	Chris Skinkis
Alma MaterWisco	onsin-Parkside, '06/2nd year
Assistant Coach	Zach Payne
Alma Mater	Whitworth, '14/1st year
Director of Basketball Oper	rations Scott Sommer
Team Athletic Trainer	Jim Wallis
Team Manager	Cameron Parenti

TEAM INFORMATION

2017-18 Season Record	20-14
Big Sky Conference Record	9-9/t6th
Big Sky Tournament	Quarterfinals (1-1)
Letterwinners Returning/Lost	7/6
Starters Returning/Lost	2/3
Newcomers: Freshmen/Transfers	3/4

VIKING BASKETBALL PROGRAM HISTORY

Program Year	58th
(1946-47 to 1980-81, 1996-97 to present)	
Big Sky Conference Year	23rd
(1996-97 to present)	
Big Sky Conference Championships	2
(2004-05, 2007-08)	
Big Sky Tournament Championships	2
(2007-08, 2008-09)	
Big Sky Tournament Appearances	15
(1999, 2000, 2002, 2005, 2006, 2007,	
2008, 2009, 2010, 2012, 2014, 2015, 2016	,
2017, 2018)	
National Postseason Appearances	7
2014, 2018 (Collegeinsider.com)	
2008, 2009 (NCAA Division I)	
1967 (NCAA College Division)	
1955, 1956 (NAIA)	
Winning Seasons	30
	2-764
9,	4-333
Big Sky Conference record 185-	-198*
*includes tournament games	

2018-19 PORTLAND STATE VIKINGS ROSTER

No.	Name	Pos.	Hgt.	Wgt.	Yr.	Ехр.	Hometown (Schools)
0	Derek Brown	G	6-0	180	SR	1V	Federal Way, WA (Auburn Riverside/Everett CC)
1	Michael Nuga	G	6-2	180	JR	JC	Toronto, Canada (Clarkson Academy/Eastern Florida JC)
2	Michael Mayhew	G	6-2	190	SR	2V	Flower Mound, TX (Marcus HS/Hill (TX) College)
3	Holland Woods	G	6-0	170	SO	1V	Phoenix, AZ (Apollo HS)
4	Brendan Rumel	C	6-10	240	SO	1V/RS	Tucson, AZ (Rincon HS)
5	Kyle Greeley (redshirt) G	6-4	200	FR	HS	Salem, OR (West Salem HS)
10	Robert McCoy	F	6-7	195	JR	JC	Chicago, IL (Eisenhower HS/San Diego CC)
11	Deante Strickland	G	5-10	180	SR	1V	Portland, OR (Central Catholic HS/Casper (WY) College)
12	Trey Wood (redshirt)	F	6-9	190	FR	HS	Anthem, AZ (Anthem HS)
13	Jamie Orme	F	6-7	200	SR	1V	Seattle, WA (O'Dea HS/Highline CC)
15	Vonte Carter	G	6-2	175	SR	1V	Portland, OR (Benson Tech/Eastern Arizona College)
22	Juwan Williams	G	6-5	215	JR	JC	Houston, TX (Fort Bend Travis/Weber State/Panola CC)
23	Rashaad Goolsby	F	6-7	195	JR	JC	Phoenix, AZ (Cesar Chavez HS/Phoenix College)
32	Filip Fullerton	F	6-9	215	FR	HS	Hillsboro, OR (Southridge HS)
35	Sal Nuhu	C	6-8	215	JR	JC	Bronx, NY (Taft Educational/Hutchinson CC)

HEAD COACH:

Barret Peery (2nd year/Southern Utah, 1996)

ASSISTANT COACHES:

Jase Coburn (6th year/Arizona State, 2006)

Chris Skinkis (3rd year/Wisconsin-Parkside, 2006)

Zach Payne (1st year/Whitworth, 2014)

DIRECTOR OF OPERATIONS: Scott Sommer (1st year/Xavier, 2011)

TEAM ATHLETIC TRAINER: Jim Wallis

NAME PRONUNCIATIONS

Vonte Carter	VON-tay	Jamie Orme	ORM
Michael Nuga	NEW-guh	Brendan Rumel	RUM-ul
Sal Nuhu	NEW-hoo	Deante Strickland	DEE-on-tay

MEDIA RELATIONS

iviedia Relations Directorivike Lund
Phone: 503.725.5602 • Email: lundm@pdx.edu
Twitter: @mikelund65
Assistant Media Relations Director Ryan McCall
Assistant Media Relations Director Andy Jobanek
Media Relations Assistant Jackson Wagner
Viking Athletics Website www.GoViks.com
Live Streaming Audio/Video_ www.WatchBigSky.com,
Pluto TV (www.pluto.tv) Channel 232
Play-by-play Matt Richert
Live Stats www.ViksLive.com
Social Media
Facebook www.Facebook.com/PSUVIKINGS
Twitter@psuviks
Basketball @psuviksMBB
Barret Peery @coachbpeery
Instagram psuviksmbb
YouTube www.youtube.com/GoPortlandState

MEDIA INFORMATION

Media seeking information, interviews, credentials or practice times for Viking basketball should contact Mike Lund in the Portland State Media Relations Office.

INTERVIEW POLICY

COACH PEERY: Coach Peery is available in his office each morning from 9-10 a.m. To schedule an interview, contact Mike Lund in the office of Media Relations.

PLAYERS: Media may interview players following practice. Practice will begin on time and then players will not be available until it concludes. Players are also not available on game day until following the game.

PRACTICES: Practice times most days are 11 a.m.-1 p.m. However, contact Mike Lund in the PSU Media Relations Office for confirmation. Interviews can also be coordinated through the Media Relations Office.

TICKETS

Season tickets begin at \$150 for general admission, \$250 for reserved seats. Tickets for all home games can be purchased at GoViks.com/tickets. Prices are \$14 for general admission and \$19 for reserved seats. Fans can also call the box office to purchase tickets at 1-888-VIK-TIKS (845-8457).

DIRECTIONS TO CAMPUS

The PSU campus is located in downtown Portland. It is bordered on the north by SW Market, on the east by SW 1st, on the south by I-405, and on the west by SW 13th.

- TO PORTLAND STATE FROM THE AIR-PORT: Exit the Airport on Airport Way, heading east. Take I-205 South for approximately 3 miles. Exit on I-84 West and follow for approximately six miles. Move into the left lane of I-84 westbound as you approach the I-5 interchange. Take I-5 southbound and move into the left lane as you cross the Marquam Bridge. Merge with I-405, moving into the right lane. The 4th, 6th and 13th Avenue exits all lead onto the Portland State campus.
- **DIRECTIONS TO THE VIKING PAVILION:** The Portland State Vikings practice at the Peter W. Stott Center located at SW 10th and Hall on the PSU campus. To get to the Stott Center/Viking Pavilion, follow the directions to the PSU campus. On-street parking is available after exiting on 6th Avenue. A parking garage is also located on 6th Avenue between Hall and Harrison Streets. Walk three blocks west through the Park Blocks.

HEAD COACH BARRET PEERY

Barret Peery was named Portland State's Men's Basketball Coach on April 10, 2017. He quickly put his stamp on the Viking program, leading the team to 20 wins, national recognition and a post-season bid in the CIT in his first year.



Peery came to Portland State after two de-

cades of collegiate coaching to lead the Viking program into a future that includes the opening of a brand new playing facility in 2018. One of those previous seasons was as a Viking basketball assistant coach (2002-03).

In addition to Portland State, Peery has been an assistant coach at high-profile programs like Utah and Arizona State, at a Big Sky school; his alma mater Southern Utah, and comes from Santa Clara where he was the Associate Head Coach. He has worked with Head Coaches Bill Evans (Southern Utah), Jim Boylen (Utah) and Herb Sendek (Arizona State, Santa Clara) at the Division I level, as well as Heath Schroyer at Portland State.

Peery had two head coaching stints to great acclaim at the junior college level. He compiled a career record of 178-30 in six seasons at College of Southern Idaho (2002-05, 85-19) and Indian Hills (IA) Community College (2011-14, 93-11). In 2014, Indiana Hills was the NJCAA runner-up, going 34-3 and winning regional and district tiles.

Peery's teams routinely were among the top scoring in the nation. His 2012-13 squad averaged 97.9 points per game. In three seasons at Indian Hills, his teams went 60-1 at home and reached the number one ranking in the nation.

At CSI, Peery led his team to two national tournaments in three seasons and twice led the nation in scoring. The Golden Eagles placed fourth in the nation in 2006-07. Peery was the Scenic West Athletic Conference Coach of the Year in 2007-08 after leading his team to a third straight SWAC title. CSI was ranked number one in the nation for the last four weeks of the regular season.

THE BARRET PEERY FILE

Hometown: Payson, Utah

Alma Mater: Southern Utah, 1996, BS Physical Education, Minor: Communications

Playing Career: Snow College, 1991-93; Southern Utah, 1993-95

Date of Birth: April 3, 1971

Family: Wife, Tracy; daughter Kennedy (15), sons Crew (11), Whitton (7), Meyer (4)

COACHING EXPERIENCE

2017-19	Portland State, Head Coach
2016-17	Santa Clara, Associate Head Coach
2014-15	Arizona State, Assistant Coach
2011-14	Indian Hills CC (IA), Head Coach (93-11)
2008-11	Utah, Assistant Coach
2003-08	College of Southern Idaho.

Head Coach (2005-08, 85-19)
Assistant Coach (2003-05)

2002-03 **Portland State**, Assistant Coach 1998-02 **Southern Utah**, Assistant Coach

1997-98 **Utah Valley**, Assistant Coach1996-97 **Snow College**, Assistant Coach

1995-96 **Southern Utah**, Grad. Assistant Coach

GAME NOTES: PORTLAND STATE vs. STANFORD

- ALL-TIME SERIES: Stanford leads the all-time series, 2-1. The two wins came in Palo Alto in 2001 and 2009. The Viking win came last year at the PK80 Invitational at Memorial Coliseum in Portland, 87-78.
- LAST YEAR: NOV. 26, 2017, PORTLAND STATE 87, STANFORD 78: The Vikings overcame a nine-point halftime deficit, and 11-point second-half deficit, to pull away for the win. Though the Cardinal out-shot and out-rebounded the Vikings, PSU made 18 steals, forcing 28 turnovers. Deontae North scored 22 points, Bryce Canda had 17, and Holland Woods came off the bench to score 13. Reid Travis scored 28 points with 14 rebounds for Stanford.
- **PORTLAND STATE vs. THE PAC-12 CONFERENCE**: Portland State is 7-53 all-time against current members of the Pac-12 Conference. Barret Peery is 2-2 as Viking Head Coach, with an 87-78 win over Stanford in the PK80 Invitational, a 106-81 win at Cal, and a 95-84 loss at Oregon last year. Then, an 84-57 loss at Oregon this year... PSU has wins over Oregon (2), Arizona State (2), USC (1), Stanford (1) and Cal (1) all coming within the past 20 seasons.
- **COACHES:** Vikings Coach Barret Peery (Southern Utah, 1996) is in his second season on the Park Blocks and has a 23-16 career record. Peery is 1-0 against Standord and 2-2 against Pac-12 schools... Peery's only other head coaching experience is at the junior college level where he was 178-30 in six seasons (2005-08, College of Southern Idaho; 2011-14, Indian Hills (IA) CC)... the Cardinal are coached by Jerod Haase (Kansas, 1997), who is in third second season. Haase is 36-36 at Stanford and 116-89 in seven seasons as a collegiate head coach. He is 0-1 against Portland State.

STANFORD CARDINAL

- Stanford is a member of the Pac-12 Conference, located in Palo Alto, CA.
- The Cardinal were 19-16 last season, reaching the second round of the NIT. Stanford was 11-7 in the Pac-12, placing third.
- Stanford has started the season 3-3, including 1-0 at home. The roster includes 11 freshmen and sophomores among 15 players.
- Sophomore forward KZ Okpala is the team leader with 17.7 points and 6.2 rebounds per game. Freshman guard Cormac Ryan averages 11.2 points, 4.2 rebounds and has a team-leading 14 three-point field goals.
- The Cardinal are averaging 67.0 points on .405 shooting from the field. They shoot .325 from three-point range and .706 at the free throw line.

SUSTAINABLE AND RECYCLABLE VIKING QUICK NOTES WINNING LINES

- Portland State is 3-2 on the season, 2-0 at home, 0-1 on the road, 1-1 at neutral sites.
- PSU was 20-14 in 2017-18, 8-5 at home, 10-6 on the road, 2-3 at neutral sites.
- In Big Sky Conference games, PSU was 9-9 (4-5 at home, 5-4 on the road).
- PSU was 9-6 in games decided by five points or less or overtime.
- The Vikings were 2-1 in overtime.

Home Court(s)

- Portland State opens the Viking Pavilion at the Peter W. Stott Center in 2018-19. The Stoller Family Court
 will be PSU's fifth (and hopefully final) home court since joining the Big Sky Conference in 1996-97. The
 main home court was the old Peter W. Stott Center. However, the Vikings also used the Rose Garden
 (now Moda Center) and Memorial Coliseum occasionally over the years. In 2017-18, PSU used Lewis &
 Clark College's Pamplin Sports Center as a home court while the Viking Pavilion was being completed.
 Here is the breakdown:
- Viking Pavilion 2 games, 2-0
- Peter W. Stott Center 233 games, 168-65
- Rose Garden (Moda Center) 28 games, 19-9
- Memorial Coliseum 19 games, 13-6
- Lewis and Clark 12 games, 7-5
- 23rd season 294 games, 209-85 at home overall
- Since the start of the 2006-07 season, PSU is 122-46 at home, including 71-38 in Big Sky Conference regular season and tournament games.
- Portland State has lost only eight non-conference home games in the last 12 seasons (51-8). PSU is 27-8 against Division I schools, and 24-0 against lower division schools over that span.

Big Sky Battles

- Portland State is 185-198 all-time in all Big Sky Conference games, including the Big Sky Tournament (12-13).
- PSU is 120-63 in home games, 59-125 in road games and 6-10 in neutral-site games.

And The Trivial

- Portland State is 29-30 all-time in overtime, including 2-1 in 2017-18.
- PSU is 2-17 against nationally-ranked opponents since joining the Big Sky Conference in 1996-97.
- The Vikings are 0-1 on television (0-0 home, 0-1 road) this season. Portland State is 23-52 in games televised in the Portland area since joining the Big Sky Conference in 1996-97. That includes a 9-7 home



BARRET PEERY'S RECORD vs. THE FIELD

Portland State Record: 23-16

Home: 10-5 • Road: 10-7 • Neutral: 3-4

vs. the Big Sky (includes tourney): 10-10 Home: 4-5 • Road: 5-4 • Neutral: 1-1

vs. Non-Conference Opponents: 13-6

Home: 6-0 • Road: 5-3 • Neutral: 2-3

vs. ACC: 0-1

vs. Big East: 0-1

vs. Big Sky: 10-10

vs. Big West: 2-1

vs. Mountain West: 1-0

vs. Pac-12: 2-2

vs. WCC: 3-1

vs. Lower Division: 5-0

Butler	
California	1-0
UC Riverside	2-0
UC Santa Barbara	0-1
Duke	0-1
Eastern Washington	1-2
Idaho	1-1
Idaho State	2-0
Linfield	
Loyola Marymount	
Montana	
Montana State	2-0
North Dakota	
Northern Arizona	
Northern Colorado	
Northwest Nazarene	1-0
Oregon	
Portland	
Portland Bible	
Sacramento State	1-2
San Diego	
Santa Clara	
Southern Utah	
Stanford	
Utah State	
Weber State	
Willamette	

CAREER HEAD COACHING RECORD

 _ 23-16
 178-30
 201-46

JUNIOR COLLEGE HEAD COACHING RECORD

2011-14	Indian Hills CC (IA)	93-11
2005-08	College of Southern Idaho	85-19
JUNIOR C	OLLEGE RECORD	178-30

record and 13-40 road record and 1-5 neutral site record.

 Portland State has won 34 straight games against lower division schools dating back to 2002. The Vikings are 46-1 against lower division schools in 22 seasons as a member of the Big Sky Conference and Division I (1996-2017).

WHO IS HOT

- **NU-COMERS:** Portland State newcomers JR G Michael Nuga and JR C Sal Nuhu are having a big impact off the bench for the Vikings... Nuga is averaging 12.4 points per game in just 17.0 minutes per night. He is shooting .558 from the field and .471 on three-pointers... Nuhu averages 8.8 points, 4.8 rebounds and has a team-leading six blocked shots while shooting .696 from the field, also in 17.0 minutes per game... Nuhu ranks third in the Big Sky Conference in field goal percentage while Nuga ranks 12th... Nuhu has made 12-13 shots (.923) in the last three games, averaging 11.7 points.
- **BESTIES:** SR G Derek Brown tied his career-high with 16 points against Northwest Nazarene. SO G Holland Woods had a season-best nine assists. SO C Brendan Rumel hauled down a career-high 10 rebounds.
- VIKING DEFENSE: Portland State has forced 100 turnovers (20.0), turning them into 120 points (24.0).
- **OFFENSIVE REBOUNDERS:** The Vikings have 90 offensive rebounds (18.0). They have converted them to 86 second-chance points (17.2).

WHO IS NOT

- **THREE-POINT SHOOTING:** Portland State had its best three-point shooting night of the season against Northwest Nazarene (11-26, .423). However, the Vikings are still only 35-135 (.259) from long range on the season.
- PARDON ME: The Vikings are averaging 26 fouls per game, including a season-high 36 against UC Santa Barbara.

CHEERING FOR BOO BOO: SO G Holland "Boo Boo" Woods is the Vikings' leader in scoring (14.0), assists (4.8) and steals (2.2). He ranks third in the Big Sky in both assists and steals.

- Woods, the Big Sky leader in assists last season (5.6), has led the Vikings in assists in 29 of 39 career games.
- Woods reached 200 career assists in 36 career games. He is now 32 assists short of reaching the Portland State all-time top 10 for assists.
- He had a season-high 22 points (7-12 FG, 2-4 3-pt, 6-6 FT), career-high seven steals and four assists in the win over Willamette.
- Woods went for 16 points, nine assists, three rebounds and two steals in a win over Northwest Nazarene

FINDING HIS F-ORME: A lot is expected SR F Jamie Orme as he steps into the starting lineup this season. So far, he is delivering. Orme averages 11.6 points and a team-leading 6.6 rebounds per game.

Orme had career-highs of 19 points and 13 rebounds for his first career double-double against Willamette

NEW SEASON, NEW LOOK: Portland State Head Coach Barret Peery has four new starters in his lineup this season, along with returning starter SO G Holland Woods. Also tipping it off are SO C Brendan Rumel (three total starts in the previous two years), SR F Jamie Orme (one start last year), JR F Robert McCoy and SR G Derek Brown.

• In addition to McCoy, also new to the Vikings are JR Gs Michael Nuga and Juwan Williams, JR F Rashaad Goolsby, JR C Sal Nuhu and FR F Filip Fullerton.

IF YOU BUILD IT: The crowd of 1,424 that attended the first official game in the Viking Pavilion and Portland State's home opener against UC Riverside was the largest since a sellout crowd of 1,500 attended the Portland State/Oregon State game in the old Stott Center gym on Dec. 12, 2012... PSU had a crowd of 1,010 in the win over Willamette.

WHAT IS PEERY PRESSURE?

Portland State Head Coach Barret Peery emphasizes a full-court pressure defense that forces turnovers and creates transition opportunities. Then, on the offensive end, his team relentlessly attacks the offensive glass. The results proved out quite well in 2017-18. Here are the analytics of those two areas.

- The Vikings forced 18.1 turnovers per game and had a +5.4 turnover margin (1st in the nation).
- The Vikings averaged 14.5 offensive rebounds per game (2nd in the nation) while opponents averaged 10.2 offensive rebounds.
- In all, the difference in total turnovers (184) and total offensive rebounds (145) meant 329 extra possessions compared to opponents (9.7).
- It is no wonder the Vikings had 361 more field goal attempts and 199 more free throw attempts than their opponents last year and 85.2 points (3rd in the nation).

VIKING COACHING STAFF



Jase Coburn
Associate Head Coach, 6th year
Named Associate Head Coach in
off-season... spent two seasons at
Howard JC before coming to PSU...
also a coach at Phoenix JC and two
stints as a high school head coach...
led McClintock (AZ) HS to Arizona 4A
title.



Chris Skinkis
Assistant Coach, 3rd year
Spent two seasons at North Carolina
Central... also coached at Division II
and JC levels... assistant to Peery at
Indiana Hills CC.



Zach Payne Assistant Coach, 1st year Spent past two seasons at Western Oregon as assistant coach... also worked at Whitworth, his alma mater... from Danville, CA



Scott Sommer
Director of Operations, 1st year
Was the DOBO at Cal State
Northridge for two seasons... one
season as an assistant at Pearl River
CC... from San Diego.



Jim Wallis Athletic Trainer, 30th year Head Athletic Trainer at Portland State, Wallis has worked specifically with the basketball program for more than 15 years.

CONFERENCE CALL

PSU's all-time records vs. non-conference opponents and their conferences, as well as results this season. Due to significant conference movement, records are against teams currently in that conference and not necessarily while members of that conference (PSU wins listed first):

PSU vs. The Pac-12 (7-53)

vs. Oregon (2-13, L, 57-84) vs. Stanford (1-2)

PSU vs. The Big West (28-36)

vs. UC Riverside (5-2, W, 71-64) vs. UC Santa Barbara (0-1, L, 69-76)

PSU vs. The WCC (39-72)

vs. Portland (19-36)

vs. BYU (0-1)

vs. Loyola Marymount (4-3)

PSU vs. The WAC (17-13)

vs. CSU Bakersfield (2-3)

PSU vs. non-Division I

vs. Willamette (7-5, W, 125-61)

vs. Northwest Nazarene (1-0, W, 91-75)

vs. Portland Bible (1-0)

PEERY PRESSURE, PART II

In 2018-19:

- The Vikings have forced 20.0 turnovers per game and have a +5.6 turnover margin.
- The Vikings average 18.0 offensive rebounds per game while opponents average 8.8.
- In all, the difference in total turnovers (28) and total offensive rebounds (46) is 74 extra possessions compared to opponents (14.8 per game).
- As a result, PSU has 93 more field goal attempts than their opponents. Opponents have 28 more free throw attempts.

SEASON HIGHLIGHT REEL

- Nov. 6: #14 Oregon 84, PSU 57: The Vikings opened the season with their usual aggressive approach on defense and the glass, but suffered through a woeful shooting night in a loss to the 14th-ranked Ducks. PSU made only 21-73 shots from the field (.288) compared to 27-50 for Oregon (.540). SO G Holland Woods led the Vikings with 13 points and three assists.
- Nov. 10: PSU 71, UC Riverside 64: The Vikings held the Highlanders without a field goal for eight minutes late in the second half. PSU trailed by four with 8:24 to play but pulled away in the closing minutes leading by as many as 10. SR G Derek Brown scored 12 points with six rebounds and three assists.
- Nov. 16: PSU 125, Willamette 61: PSU needed little time to dispatch Division III Willamette, jumping to a 23-0 lead in the first five minutes and cruising to an easy win. SO G Holland Woods and JR G Michael Nuga each scored 22 points, while SR F Jamie Orme (19 pts, 13 reb) and JR F Robert McCoy (11 pts, 12 reb) each had double-doubles.
- Peery Wins 200th: Portland State Head Basketball Coach Barret Peery captured his 200th career victory on Saturday in a 125-61 win over Willamette. Peery, who is in his second season at Portland State, is currently 22-15 as Vikings' Head Coach. He also won 178 games in six seasons at the junior college level (93-11, Indian Hills CC (IA), 2011-14; College of Southern Idaho, 85-19, 2005-08). His composite record is 200-45.
- Nov. 23: UCSB 76, PSU 69: Portland State shoots .355 from the field, making only 3-23 three-pointers in the game. The Vikings also had 36 fouls, sending the Gauchos to the line 42 times. JR G Michael Nuga came off the bench to score 13 points for PSU.
- Nov. 24: PSU 91, Northwest Nazarene 75: Portland State jumped to a 23-5 lead in the first eight minutes and never looked back. The Vikings held the Nighthawks to .367 shooting and forced 20 turnovers. SR G Derek Brown scored 16 points with five rebounds. SO G Holland Woods had 16 points and nine assists.

2018-19 SEASON NOTES

PEERY WINS 200TH CAREER GAME

Portland State Head Basketball Coach Barret Peery captured his 200th career victory on No. 17 in a 125-61 win over Willamette. Peery, who is in his second season at Portland State, won his 22nd game as Vikings' Head Coach. He also won 178 games in six seasons at the junior college level (93-11, Indian Hills CC (IA), 2011-14; College of Southern Idaho, 85-19, 2005-08). His composite record is now 201-46.

THE VIKING PAVILION

Portland State University held Grand Opening ceremonies for the new Viking Pavilion at the Peter W. Stott Center on April 9.

The long-awaited arena and events facility became a first-class venue for the university and the Viking Athletics program. Viking volleyball opened the Pavilion for Viking Athletics with the first official sporting events in August. The first major athletics event was on Apr. 28 when PSU hosted a Grand Opening Gala (Wine and Roses). Numerous other campus events have taken place over the past six months.

The Viking Pavilion, a 141,700-square foot facility seats just over 3,000 people for basketball. Seating is more than double the size of the old Stott Center main gym. The facility also has a new weight room, locker rooms, academic center and administrative offices as well as the new OHSU Sports Medicine Center. A new Viking Athletics Hall of Fame display will be completed in October. Other additions include five new classrooms, new student lounges and a new cafe.

The \$52.1 million project, which was part renovation and part rebuild, was designed by Woofter Architects/Perkins+Will. Fortis Construction was the general contractor. \$19.1 million came from private gifts and PSU project funds, \$7.5 million was a sponsorship from OHSU, \$24 million are from state bonds and \$1.5 million are from student fees. None of the funding came from general operating funds or tuition dollars. Formal fund-raising began in 2013. An official ground breaking took place on April 23, 2016.

WOOD, GREELEY WILL REDSHIRT 2018-19 SEASON

FR F Trey Wood is scheduled to redshirt the 2018-19 season. The 6-9 recruit from Anthem, AZ had corrective surgery on his right shoulder in mid-October and will spend the season recuperating.

FR G Kyle Greeley, a 6-5 recruit from West Salem, will also redshirt the 2018-19 season.



JADEN NIELSEN-SKINNER SIGNS WITH VIKINGS

Portland State Basketball Head Coach Barret Peery has announced the signing of Jaden Nielsen-Skinner to a national letter of intent for the 2019-2020 academic year.

"Jaden is an individual that we targeted early on when we came to Portland State. We offered him quickly," said the second-year Head Coach. "He is extremely quick with the basketball and plays fast at both ends of the floor. I love Jaden's knowledge and feel for the game. He fits who we are both on and off the court."

A point guard at South Salem High School, Nielsen-Skinner is a two-time first team All-Greater Valley Conference selection. He averaged 22.3 points, 3.7 assists and 1.2 steals per game as a junior. During his sophomore season, he led South Salem to a third-place finish in the Oregon 6A State Tournament while averaging 18.7 points per game.

Beginning with his freshman season, Nielsen-Skinner has started every game of his high school career.

WOODS PICKED AS PRESEASON ALL-CONFERENCE

Portland State's Holland "Boo Boo" Woods, the Big Sky Conference Freshman of the Year in 2017-18, received another accolade before playing a single game of his sophomore season. Woods was named to the Big Sky's Preseason All-Conference Team today in a vote of league media.

In his first season as a Viking Woods averaged 10.5 points and a Big Sky-leading 5.6 assists per game. He also averaged 1.5 steals to rank fourth in the conference, and 2.7 rebounds. In addition, Woods had some big highlights throughout his freshman year:

- Eight points, five rebounds and five assists in a Thanksgiving Day game against #1-ranked Duke
- A 13-assist, 12-point performance in a 106-81 blowout victory over California on Dec. 21.
- A game-winning put-back shot to beat at Idaho on Jan. 6 with 0.6 seconds remaining.
- A school-record 10-10 field goal shooting performance, 29 points, nine assists and no turnovers to beat Eastern Washington on Feb. 3.
- A last-second three-pointer at Southern Utah to send the game to overtime and an eventual Viking win at Southern Utah on Feb. 22.
- Scored the last 11 points (and 18 overall with four assists) for Portland State
 in a Big Sky Tournament first round win over Sacramento State on Mar. 6.
- The fourth-most assists for a season in Portland State school history (191).
- Averaged 32 minutes per game at point guard as he led the Vikings to 20 wins (third-most in its Big Sky history).

VIKINGS PICKED FIFTH, SEVENTH IN BIG SKY POLLS

Big Sky Conference Coaches have picked the Portland State men's basketball team to finish fifth in this season's 2018-19 league preseason poll. Big Sky media tabbed the Vikings for seventh in the 11-team league. (Polls listed on page eight of this release).

VIKINGS WILL BE TELEVISED ON ELEVEN SPORTS FOUR TIMES

The Big Sky Conference released its Eleven Sports television schedule for 2018-19 and Portland State will appear in four of the 11 regular season games (Jan. 12 vs. Weber State, Feb. 16 vs. Southern Utah, Feb. 21 vs. Idaho State and Mar. 7 vs. Montana). All four games will air from the Viking Pavilion.

Eleven Sports also televises the Big Sky Conference Tournament quarterfinals and semifinals.

Eleven Sports Network is available on DirecTV channel 623, AT&T Uverse (Channel 1665), Verizon FiOS (Channel 597) and Google Fiber (Channel 251).

All Eleven Sports productions will also be available on WatchBigSky. com and Pluto TV. Eleven Sports is available on various Cable, Satellite, Telco, and OTT providers. Go to http:// elevensportsusa.com/where-to-watch/ to find Eleven Sports in your area.

THE SCHEDULE

The Vikings return home after a season of playing off campus due to Viking Pavilion construction. In all, PSU will play 16 home games.

- Portland State will play three teams from the West Coast Conference, two teams from the Pac-12, two from the Big West and one from the Western Athletic Conference in the non-conference schedule. Portland State was 7-2 against teams from other Division I basketball conferences in the west last year (3-1 vs. West Coast Conference; 2-1 vs Pac-12; 1-0 against vs. Big West; 1-0 vs. Mountain West).
- PSU also plays three lower division opponents. The Vikings are 44-1 against lower division schools in the previous 22 seasons, including winning 31 in a row.
- Big Sky Conference play begins on Dec. 31 for the Vikings as Northern Colorado comes to town. That begins a new 20-game conference schedule. The league has dropped to 11 teams with the departure of North Dakota, creating a new, balanced home-and-home schedule. Due to the uneven number of teams the new league schedule also necessitates two Monday games, including Northern Colorado and a Feb. 11 game at Sacramento State.
- The Big Sky Conference Tournament takes place Mar. 13-16 at CenturyLink Arena in Boise. The format has changed to Wednesday through Saturday. The bottom six seeds will compete in first-round play on Wednesday. The top five seeds will earn quarterfinal round berths and open play on Thursday. Semifinals are on Friday, with the Championship on Saturday. The winner advances to the NCAA Tournament.

MORE TASTY VIKING TIDBITS

- Portland State is in its 23rd season as a member of the Big Sky Conference and Division I. PSU played basketball from 1946-1981 before discontinuing the program. Basketball was reinstated for the 1996-97 season. Portland State won Big Sky Conference regular season titles in 2004-05 and 2007-08. The Vikings won Big Sky Conference Tournament titles in 2007-08 and 2008-09, advancing to the NCAA Tournament.
- Former Viking Ime Udoka played seven seasons in the NBA. He started 75 games for the Portland Trail Blazers in 2006-07. Udoka is now an assistant coach with the San Antonio Spurs, and won an NBA title with the team in 2013-14.
- Julius Thomas (2006-10), who holds Portland State records for games played (121), field goal percentage in a season and career (.671/.663), and career wins (78), was a two-time Pro Bowler for the NFL's Denver Broncos. Thomas played on two Big Sky Conference Championship/NCAA Tournament teams (2007-08, 2008-09) at PSU. He went on to play one season of football at PSU (2010). Thomas competed in Super Bowl XLVIII in 2014. Thomas signed a free agent contract with the Jacksonville Jaguars in 2015 making him the highest paid tight end in the NFL, then moved on to play for the Miami Dolphins.
- Portland State's biggest star was Freeman Williams (1974-78), who still
 ranks as the second all-time leading scorer in college basketball history behind Pete Maravich. Williams, a Division I All-American in 1978, scored 3,249
 points in his career.

2017-18 SEASON REVIEW

Under the guidance of first-year Head Coach Barret Peery, the Portland State basketball program put together one of its best seasons ever during its 22-year run in the Big Sky Conference. The Vikings finished 20-14 overall, posting the third-most wins in that span, and earned a berth in the CollegeInsider. com Post-season Tournament.

The Vikings started off the season strong, winning 10 of 13 non-conference games, and impressed during the PK80 Invitational Tournament, matching up favorably with some of the nation's best teams. PSU was noted for its pressure defense, putting the Vikings among the nation's leaders in steals, forced turnovers and points scored.

Despite a rash of mid-season injuries and illness, the Vikings were able to reach 20 victories, marking only the sixth time in school history that has occurred. Portland State pulled that off by compiling the most road wins in school history (10). In addition, PSU did not have a true home court and had to play off campus due to construction of the new Viking Pavilion.



WHAT THE VIKINGS ACCOMPLISHED IN 2017-18

Here is a look at the memorable moments and milestones for the Portland State Vikings in the 2017-18 season:

- 20 wins the most by a Viking team since 2008-09 when it reached the NCAA Tournament... also the third-most wins in the Big Sky era (22 seasons) and third time PSU has reached 20 wins (six times in school history).
- 10-6 road record Portland State had the most road wins and best road winning percentage in school history. Including neutral site games (12-9), the Vikings also had the most "away from home wins" in school history (11-9 in 2008-09).
- Head Coach Barret Peery had the most wins (20) and second-best winning percentage (.588) by a first-year coach at the Division I level in Portland State history.
- The Vikings beat two Pac-12 schools (Stanford, Cal) in the same season for the first time in school history.
- PSU's 10-3 non-conference record was its best in school history. The Vikings three losses came against prominent programs (Duke, Butler, Oregon).
- Comeback wins Portland State had nine second-half, come-from-behind victories (four by double digits). Six of those were on the road, two at Memorial Coliseum.
- Portland State was 7-2 against teams from other Division I basketball conferences in the west (3-1 vs. West Coast Conference; 2-1 vs Pac-12; 1-0 against vs. Big West; 1-0 vs. Mountain West).

- Scoring Portland State averaged 85.2 points per game this season, ranking as third-best in the nation.
- PSU was also nationally-ranked in steals (9.8, 2nd), turnover margin (+5.4, 1st), turnovers forced (18.1, 2nd) and offensive rebounds (14.5, 2nd).
- Portland State's CIT bid marked the seventh time in its 57-season basketball
 history that PSU has received a national post-season bid, and the second
 time PSU has been picked for the CIT (NAIA in 1955 and 1956; NCAA College
 Division in 1967; NCAA Division I Tournament in 2008 and 2009; CIT in 2014
 and 2018).
- FR G Holland "Boo Boo" Woods was named the Big Sky Conference Freshman of the Year. SR G Bryce Canda and SR F Brandon Hollins were each selected as honorable mention All-Big Sky.
- FR G Holland Woods led the Big Sky Conference in assists in both season (5.6) and conference stats (5.6). SR F Brandon Hollins led the Big Sky in rebounding in conference games (9.7). SR C Ryan Edwards led the Big Sky in blocked shots in conference games (1.7).
- PSU led the Big Sky in scoring, assists, steals, turnover margin, offensive rebounds and assist-to-turnover ratio.



M 2018-19 BIG SKY CONFEREN

6. NUHU, Sal-PSU

t9. ORME, Jamie-PSU

ASSIST/TURNOVER RATIO

4. WOODS, Holland-PSU

Standings, Stats and Awards

2018-19 BIG SKY CONFERENCE STANDINGS

	BSC	PCT.	PF	PA	ALL	PCT.	PF	PA
Sacramento State	0-0	.000	0.0	0.0	3-0	1.000	73.7	63.0
Montana	0-0	.000	0.0	0.0	4-1	.800	80.6	69.2
Northern Colorado	0-0	.000	0.0	0.0	3-1	.750	91.5	73.2
Southern Utah	0-0	.000	0.0	0.0	3-1	.750	79.8	67.0
Weber State	0-0	.000	0.0	0.0	3-2	.600	83.8	71.4
Portland State	0-0	.000	0.0	0.0	3-2	.600	82.6	72.0
Idaho State	0-0	.000	0.0	0.0	2-2	.500	85.5	83.2
Northern Arizona	0-0	.000	0.0	0.0	2-2	.500	78.8	80.8
Eastern Washington	0-0	.000	0.0	0.0	1-3	.250	61.5	77.2
Idaho	0-0	.000	0.0	0.0	1-4	.200	72.6	74.2
Montana State	0-0	.000	0.0	0.0	1-6	.143	66.9	85.3

2018-19 PRESEASON POLLS

2012-19	Chachas	: Pall

Team, Points, last season's record 1. Montana, 100 (10) - 26-8, 16-2 2. Weber State, 90 (1) - 20-11, 13-5 3. Northern Colorado, 70 - 23-12, 11-7

4. Eastern Washington, 63 - 20-15, 13-5 5. Portland State, 55 - 20-14, 9-9

t6. Montana State, 53 - 13-19, 6-12 t6. Southern Utah, 53 - 13-19, 5-13

8. Idaho State, 50 - 14-16, 9-9

9. Idaho, 34 - 22-9, 14-4 10. Sacramento State, 27 - 7-25, 4-14

11. Northern Arizona, 10 - 5-27, 2-16

2018-19 Media Poll

Team, Points

1. Montana, 383 (33)

2. Weber State, 346 (2)

3. Northern Colorado, 280

4. Eastern Washington, 261

5. Montana State, 194

6. Idaho, 192

7. Portland State, 189

8. Idaho State, 176 9. Southern Utah, 128

10. Sacramento State, 115

11. Northern Arizona, 46

BIG SKY PLAYERS OF THE WEEK

Cameron Oluyitan, Southern Utah Nov. 13 Nov. 20 Jerrick Harding, Weber State

* no longer a member of the Big Sky Conference

VIKINGS VS. BIG SKY OPPONENTS

The 2018-19 season is the 23rd for Portland State as a member of the Big Sky Conference. Listed below are PSU's records against the Big Sky Conference's current schools.

	Big Sky			Big Sky	All-Time	Coach
PSU vs.	Games	Home	Away	Tourney	Games	Peery vs.
Eastern Washington	23-23	14-7	8-15	1-2	26-24	1-2
Idaho	2-5	1-2	1-3		12-15	1-1
Idaho State	28-16	17-6	10-11	2-0	32-21	2-0
Montana	14-30	10-12	4-17	1-0	23-37	0-2
Montana State	21-26	15-9	5-17	4-0	24-33	2-0
Northern Arizona	24-22	15-6	7-14	2-2	24-23	1-0
Northern Colorado	14-9	7-4	6-4	1-0	18-8	0-1
Sacramento State	29-17	18-4	10-13	1-1	30-18	1-2
Southern Utah	9-1	4-0	4-1		9-1	1-0
Weber State	13-35	11-9	2-22	0-6	13-38	0-2
Cal State Northridge*	3-7	2-3	1-4			
North Dakota*	5-7	4-1	1-4	0-2		1-0
PSU wins listed first neutral site tourney red	185-198 ord	118-63	59-124 4-8	12-13	211-218	10-10

VIKINGS IN BIG SKY SEASON STATISTICS **SCORING** GP FG 3FG FT Points Avg/G 13. WOODS, Holland-PSU 5 22 6 20 70 14.0

21. NUGA, Michael-PSU 5 24 8 6 62 12.4 25. ORME, Jamie-PSU 5 22 2 12 58 11.6 REBOUNDING GP Off Def Total Avg/G t6. ORME, Jamie-PSU 5 14 19 33 6.6 12. MCCOY, Robert-PSU 5 17 14 31 6.2 FIELD GOAL PCT GP Pct CIFG FGA 3. NUHU, Sal-PSU 5 16 23 .696 12. NUGA, Michael-PSU 5 24 43 .558 GP No. Avg/G 3. WOODS, Holland-PSU 5 24 4.8 **STEALS** GP No. Avg/G 3. WOODS, Holland-PSU 5 11 2.2 t10. BROWN, Derek-PSU 5 7 1.4 t10. STRICKLAND, Deante-PSU 5 7 1.4 3-POINT FG PCT CIGP 3FG 3FGA Pct 9. NUGA, Michael-PSU 17 .471 5 **BLOCKED SHOTS** GP No. Avg/G

5

5

GP

5

Cl

6

4

24

1.2

0.8

4.8

Assists Avg T-Overs Avg

Ratio

2.7

1.8



PORTLAND STATE AND THE BIG SKY CONFERENCE

HONORS
1006-07

Brian Towne Honorable Mention All-Conference Academic All-Conference Academic All-Conference Derek Nesland

<u>1997-98</u>

Brian Towne 1st team All-Conference Player of the Week (Feb. 9) 1st team All-Conference Jason Hartman Big Sky Newcomer of the Year

Player of the Week (Jan. 12) Jamaal Sanford Honorable Mention All-Conference Academic All-Conference

Derek Nesland

1998-99 **Brian Towne** 1st team All-Conference Player of the Week (Dec. 1) Jason Hartman 1st team All-Conference

Player of the Week (Jan. 25) Derek Nesland Academic All-Conference

1999-00

Ime Udoka 1st team All-Conference Big Sky Newcomer of the Year Player of the Week (Dec. 6, Jan. 17) Derek Nesland 1st team All-Conference

Academic All-Conference

Hasan Artharee Honorable Mention All-Conference

2000-01

Anthony Lackey 1st team All-Conference Player of the Week (Feb. 19) Seamus Boxley co-Outstanding Freshman

Academic All-Conference

2001-02

1st team All-Conference Anthony Lackey Player of the Week (Dec. 27, Mar. 4) Seamus Boxley Honorable Mention All-Conference Player of the Week (Dec. 10) Honorable Mention All-Conference Jeb Ivey Player of the Week (Feb. 25)

Troy DeVries Academic All-Conference Billy Feeney Academic All-Conference

2002-03

Jeb Ivey Honorable Mention All-Conference Kevin Briggs Honorable Mention All-Conference Seth Scott Player of the Week (Jan. 20) **Chris Walter** Academic All-Conference

2003-04

Seamus Boxley 1st team All-Conference

Big Sky Defensive Player of the Year Player of the Week (Jan. 19) Honorable Mention All-Conference, Player of the Week (Dec. 15, Dec. 22)

2004-05

Blake Walker

1st team All-Conference Seamus Boxley

Big Sky Player of the Year Big Sky Defensive Player of the Year Player of the Week (Dec. 20,

Jan. 10, Feb. 7) Will Funn 1st team All-Conference Blake Walker 1st team All-Conference Tyler Hollist Academic All-Conference

2005-06

Jake Schroeder 1st team All-Conference Player of the Week (Feb. 20) **Scott Morrison** Player of the Week (Jan. 2) **Anthony Washington** Honorable Mention All-Conference Tyler Hollist Academic All-Conference

2006-07

2nd team All-Conference **Dupree Lucas** Big Sky Newcomer of the Year

Player of the Week (Jan. 22) Scott Morrison Honorable Mention All-Conference Player of the Week (Nov. 21) Paul Hafford Player of the Week (Dec. 26)

Portland State is in its 23rd season as a member of the Big Sky Conference. PSU won the 2004-05 and 2007-08 Big Sky Conference regular season titles. The Vikings have had 10 records of .500 or better in conference play in 22 previous seasons, winning the 2008 and 2009 Big Sky Conference Tournament titles. The Vikings are 12-13 all-time in the Big Sky Tournament.

PORTLAND STATE'S BIG SKY CONFERENCE RECORD

		Seas	son	Big	Sky		
Year	Coach	W	L	W	L	Place	Big Sky Tournament (all teams eligible in 2015-16)
1996-97	Ritchie McKay	9	17	6	10	7th	reinstated men's basketball, joined Big Sky/NCAA I
1997-98	Ritchie McKay	15	12	10	6	t3rd	not eligible for BSC Tournament (NCAA I transition)
1998-99	Joel Sobotka	17	11	9	7	3rd	reached BSC Tournament semifinals (1-1)
1999-00	Joel Sobotka	15	14	7	9	6th	reached BSC Tournament quarterfinals (0-1)
2000-01	Joel Sobotka	9	18	6	10	7th	
2001-02	Joel Sobotka	12	16	6	8	6th	reached BSC Tournament quarterfinals (0-1)
2002-03	Heath Schroyer	5	22		11	8th	
2003-04	Heath Schroyer	11	16		9	8th	
2004-05	Heath Schroyer	19	9	11	3	1st	won BSC regular season, lost in BSC semifinals (0-1)
2005-06	Ken Bone	12	16		9	t5th	reached BSC Tournament (0-1)
2006-07	Ken Bone	19	13	9	7	4th	reached BSC Tournament semifinals (1-1)
2007-08	Ken Bone	23	10	14		1st	won BSC regular season, won BSC Tournament (2-0)
2008-09	Ken Bone	23	10	11	5	t2nd	won BSC Tournament (2-0)
2009-10	Tyler Geving	13	19	7	9	6th	reached BSC Tournament semifinals (1-1)
2010-11	Tyler Geving	14	16		11	7th	not eligible for BSC Tournament (APR)
2011-12	Tyler Geving	17	15	10		3rd	reached BSC Tournament semifinals (1-1)
2012-13	Tyler Geving	8	20		15	t10th	
2013-14	Tyler Geving	17	15	11	9	5th	reached BSC Tournament semifinals (1-1)
2014-15	Tyler Geving	15	14	9	9	6th	reached BSC Tournament (0-1)
2015-16	Tyler Geving	13	18		10	8th	reached BSC Tournament quarterfinals (1-1)
2016-17	Tyler Geving	15	16		11	8th	reached BSC Tournament quarterfinals (1-1)
2017-18	Barret Peery	20	14	9	9	t6th	reached BSC Tournament quarterfinals (1-1)
2018-19	Barret Peery	3	2				

Deonte Huff Player of the Week (Feb. 26) Sean Smith Academic All-Conference

2007-08

Deonte Huff

Scott Morrison

Jeremiah Dominguez Big Sky Player of the Year

Big Sky Newcomer of the Year 1st team All-Conference Big Sky All-Tournament Team Player of the Week (Feb. 4, Mar. 5) 1st team All-Conference Big Sky Tourney Most Valuable Player Big Sky Defensive Player of the Year

2nd team All-Conference Player of the Week (Feb. 11) Big Sky All-Tournament Team Kyle Coston Academic All-Conference Tyrell Mara

Mickey Polis Academic All-Conference Ken Bone Big Sky Conference Coach of the Year

2008-09

Jeremiah Dominguez 1st team All-Conference

Big Sky Tournament MVP Player of the Week (Nov. 18, Dec. 29) 2nd team All-Conference Andre Murray Big Sky Conference All-Tournament **Dominic Waters** 2nd team All-Conference Player of the Week (Jan. 5) Big Sky Conference All-Tournament Julius Thomas Academic All-Conference Tyrell Mara

Academic All-Conference

Mickey Polis 2009-10

1st team All-Conference Jamie Jones **Dominic Waters** 2nd team All-Conference Player of the Week (Dec. 7, Mar. 3) Player of the Week (Dec. 14) Phil Nelson Julius Thomas Big Sky Conference All-Tournament

<u> 2010-11</u> Charles Odum

2nd team All-Conference Chris Harriel Player of the Week (Dec. 27)

2011-12

Charles Odum 1st team All-Conference

Player of the Week (Jan. 16, Jan. 23,

Feb. 27)

Big Sky Conference All-Tournament Chehales Tapscott 1st team All-Conference Nate Lozeau Academic All-Big Sky Conference Martin Whitmore Academic All-Big Sky Conference

2012-13

Aaron Moore Michael Harthun Martin Whitmore Honorable Mention All-Conference Player of the Week (Feb. 25) Academic All-Big Sky Conference

<u>2013-14</u>

Gary Winston DaShaun Wiggins

Tim Douglas Kyle Richardson 2nd team All-Conference co-6th Man of the Year Honorable Mention All-Conference Player of the Week (Dec. 9) Player of the Week (Mar. 10)

2014-15

Tiegbe Bamba DaShaun Wiggins Player of the Week (Nov. 18) Honorable Mention All-Conference

2015-16 Cameron Forte

2nd team All-Big Sky Conference Player of the Week (Feb. 22, Mar. 7)

2016-17

De'Sean Parsons Brendan Rumel **Brandon Hollins** 3rd team All-Big Sky Conference Academic All-Big Sky Conference Academic All-Big Sky Conference

Big Sky Freshman of the Year

2017-18

Holland Woods

Player of the Week (Dec. 12) Bryce Canda Player of the Week (Nov. 21) Honorable Mention All-Conference **Brandon Hollins** Honorable Mention All-Conference Player of the Week (Nov. 28)

Deontae North

2018-19 **Holland Woods**

Preseason All-Big Sky Conference

OVERALL RECORD: 3-2 • Home: 2-0 • Road: 0-1 • Neutral: 1-1
BIG SKY CONFERENCE: 0-0 • Home: 0-0 • Road: 0-0

Date	Opponent	Score	W/L	Atten.	Leading Scorer		Leading Rebounder		Assist Leader		W-L BSC
Nov. 6	at #14 Oregon	54-87	L	8,212	Woods	13	Brown	7		3	0-1
Nov. 10	UC RIVERSIDE	71-64	W	1,424	Brown	12	Brown	6	Woods	6	1-1
Nov. 17	WILLAMETTE	125-61	W	1,010	Woods/Nuga	22	Orme	13	Strickland	5	2-1
Nov. 23	vs. UC Santa Barbara VHHS	69-76	L	1,569	Nuga	13	Orme	9	Woods/Strickland	2	2-2
Nov. 24	vs. Northwest Nazarene VHHS	91-75	W	1,689	Brown/Woods	16	Rumel	10	Woods	9	3-2
Nov. 28	at Stanford										
Dec. 1	PORTLAND BIBLE										
Dec. 5	PORTLAND										
Dec. 12	at BYU										
Dec. 15	LOYOLA MARYMOUNT										
Dec. 20	CSU BAKERSFIELD										
Dec. 31	NORTHERN COLORADO*										
Jan. 3	at Montana State*										
Jan. 5	at Montana*										
Jan. 12	WEBER STATE*										
Jan. 17	at Southern Utah*										
Jan. 19	at Northern Arizona*										
Jan. 24	EASTERN WASHINGTON*										
Jan. 26	IDAHO*										
Jan. 31	at Weber State*										
Feb. 2	at Idaho State*										
Feb. 7	at Northern Colorado*										
Feb. 11	at Sacramento State*										
Feb. 14	NORTHERN ARIZONA*										
Feb. 16	SOUTHERN UTAH*										
Feb. 21	IDAHO STATE*										
Feb. 23	SACRAMENTO STATE*										
Feb. 28	at Idaho*										
Mar. 2	at Eastern Washington*										
Mar. 7	MONTANA*										
Mar. 9	MONTANA STATE*										
BIG SK	Y CONFERENCE TOURNAME	ENT, Ma	r. 13-	16, Bois	e, ID						
Mar. 13	Big Sky Conference Tournament 1s	st Round									
Mar. 14	Big Sky Conference Tournament Q	uarterfina	I								
Mar. 15	Big Sky Conference Tournament Se	emifinal									
Mar. 14	Big Sky Conference Tournament Cl	hampions	hip								
*Dia Clar	Conference come										

*Big Sky Conference game

VHHS - Vandal Holiday Hoops Showcase

Attendance:	Games	Total	Average
Home	2	2,434	1,217
Away	1	8,212	8,212
Neutral	2	3,258	1,629
Total	5	13,904	2,781



2018-19 SEASON STATISTICS

Season	Statistics
--------	-------------------

					Total		3-Poi	nt	F-Thro	w	Rebounds		Rebounds									
##	Player	gp-gs	min	avg	fg-fga	fg%	3fg-fga	3fg%	ft-fta	ft%	off	def	tot	avg	pf	dq	а	to	blk	stl	pts	avg
03	WOODS, Holland	5-5	162	32.4	22-56	.393	6-23	.261	20-28	.714	2	12	14	2.8	11	0	24	9	0	11	70	14.0
01	NUGA, Michael	5-0	85	17.0	24-43	.558	8-17	.471	6-9	.667	5	6	11	2.2	8	0	4	5	2	1	62	12.4
13	ORME, Jamie	5-5	110	22.0	22-49	.449	2-17	.118	12-23	.522	14	19	33	6.6	19	1	5	6	4	6	58	11.6
00	BROWN, Derek	5-5	107	21.4	18-40	.450	5-14	.357	9-14	.643	10	16	26	5.2	19	2	9	10	1	7	50	10.0
35	NUHU, Sal	5-0	85	17.0	16-23	.696	0-0	.000	12-22	.545	9	15	24	4.8	14	0	2	4	6	2	44	8.8
10	McCOY, Robert	5-5	101	20.2	13-34	.382	5-21	.238	11-17	.647	17	14	31	6.2	15	1	3	7	2	6	42	8.4
04	RUMEL, Brendan	5-5	93	18.6	15-32	.469	0-0	.000	5-7	.714	10	10	20	4.0	10	0	1	9	0	0	35	7.0
22	WILLIAMS, Juwan	5-0	76	15.2	11-34	.324	6-19	.316	0-0	.000	3	8	11	2.2	11	0	7	10	2	5	28	5.6
11	STRICKLAND, Deante	5-0	87	17.4	4-27	.148	3-19	.158	3-5	.600	3	4	7	1.4	8	0	10	6	0	7	14	2.8
23	GOOLSBY, Rashaad	5-0	85	17.0	3-15	.200	0-5	.000	2-2	1.000	5	13	18	3.6	10	0	5	3	2	6	8	1.6
32	FULLERTON, Filip	2-0	8	4.0	1-1	1.000	0-0	.000	0-0	.000	0	3	3	1.5	5	1	0	1	0	0	2	1.0
	Team										12	10	22					2				
	Total	5	999		149-354	.421	35-135	.259	80-127	.630	90	130	220	44.0	130	5	70	72	19	51	413	82.6
	Opponents	5	1001		112-261	.429	29-88	.330	107-155	.690	44	136	180	36.0	105	-	68	100	23	28	360	72.0

TEAM STATISTICS	PSU	OPP
SCORING	413	360
Points per game	82.6	72.0
Scoring margin	+10.6	-
FIELD GOALS-ATT	149-354	112-261
Field goal pct	.421	.429
3 POINT FG-ATT	35-135	29-88
3-point FG pct	.259	.330
3-pt FG made per game	7.0	5.8
FREE THROWS-ATT	80-127	107-155
Free throw pct	.630	.690
F-Throws made per game	16.0	21.4
REBOUNDS	220	180
Rebounds per game	44.0	36.0
Rebounding margin	+8.0	-
ASSISTS	70	68
Assists per game	14.0	13.6
TURNOVERS	72	100
Turnovers per game	14.4	20.0
Turnover margin	+5.6	-
Assist/turnover ratio	1.0	0.7
STEALS	51	28
Steals per game	10.2	5.6
BLOCKS	19	23
Blocks per game	3.8	4.6
ATTENDANCE	2434	9781
Home games-Avg/Game	2-1217	1-8212
Neutral site-Avg/Game	-	2-784

Score by Periods	1st	2nd	Totals
Portland State	217	196	413
Opponents	168	192	360

Date	Opponent		Score	Att.
11/06/18	at Oregon	L	57-84	8212
11/10/18	UC RIVERSIDE	W	71-64	1424
11/17/18	WILLAMETTE	W	125-61	1010
11/23/18	vs UCSB	L	69-76	1569
11/24/18	vs NNU-M	W	91-75	0

^{* -} Conference game

TEAM GAME-BY-GAME STATISTICS

				Total		3-Pointers		Free throws		Rebounds										
Opponent	Date	Score		fg-fga	pct	3fg-fga	pct	ft-fta	pct	off	def	tot	avg	pf	а	t/o	blk	stl	pts	avg
at Oregon	11/06/18	57-84	L	21-73	.288	5-35	.143	10-16	.625	25	16	41	41.0	25	8	11	4	5	57	57.0
UC RIVERSIDE	11/10/18	71-64	W	27-59	.458	3-18	.167	14-29	.483	12	23	35	38.0	21	15	12	5	11	71	64.0
WILLAMETTE	11/17/18	125-61	W	46-84	.548	13-33	.394	20-24	.833	19	33	52	42.7	19	25	14	3	21	125	84.3
vs UCSB	11/23/18	69-76	L	22-62	.355	3-23	.130	22-32	.688	17	24	41	42.2	36	8	16	3	3	69	80.5
vs NNU-M	11/24/18	91-75	W	33-76	.434	11-26	.423	14-26	.538	17	34	51	44.0	29	14	19	4	11	91	82.6
Portland State		413		149-354	.421	35-135	.259	80-127	.630	90	130	220	44.0	130	70	72	19	51	413	82.6
Opponents		360		112-261	.429	29-88	.330	107-155	.690	44	136	180	36.0	105	68	100	23	28	360	72.0

COMPARISON GAME-BY-GAME STATISTICS

Opponent	1st	2nd	Score	Mar	Total FG	FG Pct	3-Pointers	3FG Pct	Free Throws	FT Pct	Reboun	ds A	Assist	T/Over	Block	Steal	Fouls
Oregon	29/45	28/39	57-84	(27)	21-73/27-50	.288/.540	5-35/4-7	.143/.571	10-16/26-33	.625/.788	41/38 -	+3	8/12	11/14	4/8	5/4	25/18
UC RIVERSIDE	36/36	35/28	71-64	+7	27-59/21-47	.458/.447	3-18/9-23	.167/.391	14-29/13-20	.483/.650	35/34 -	+1	15/15	12/24	5/3	11/4	21/22
WILLAMETTE	70/26	55/35	125-61	+64	46-84/18-52	.548/.346	13-33/10-27	.394/.370	20-24/15-22	.833/.682	52/27 +	-25	25/14	14/29	3/3	21/7	19/17
UCSB	34/38	35/38	69-76	(7)	22-62/24-52	.355/.462	3-23/2-16	.130/.125	22-32/26-42	.688/.619	41/39	+2	8/14	16/13	3/4	3/6	36/25
NNU-M	48/23	43/52	91-75	+16	33-76/22-60	.434/.367	11-26/4-15	.423/.267	14-26/27-38	.538/.711	51/42	+9	14/13	19/20	4/5	11/7	29/23

Note: Game totals are displayed in the format TEAM/OPPONENT for each category

PORTLAND STATE GAME HIGHS

Portland State - INDIVIDU	AL GAME HIGH	IS
Points	22	NUGA, Michael vs Willamette (11/17/18)
	22	WOODS, Holland vs Willamette (11/17/18)
	19	ORME, Jamie vs Willamette (11/17/18)
Field Goals Made	9	NUGA, Michael vs Willamette (11/17/18)
Field Goal Att.	16	WOODS, Holland at Oregon (11/06/18)
FG Pct (min 5 made)	818 (9-11)	NUGA, Michael vs Willamette (11/17/18)
3-Point FG Made		WOODS, Holland vs NNU-M (11/24/18)
	3	WILLIAMS, Juwan vs Willamette (11/17/18)
3-Point FG Att.	9	WOODS, Holland at Oregon (11/06/18)
3-Pt FG Pct (min 3 made)	750 (3-4)	WILLIAMS, Juwan vs Willamette (11/17/18)
Free Throws Made	7	WOODS, Holland vs UCSB (11/23/18)
Free Throw Att		
FT Pct (min 4 made)	1.000 (6-6)	WOODS, Holland vs Willamette (11/17/18)
Rebounds	13	ORME, Jamie vs Willamette (11/17/18)
Assists		WOODS, Holland vs NNU-M (11/24/18)
Steals	7	WOODS, Holland vs Willamette (11/17/18)
Blocked Shots		NUHU, Sal vs UC Riverside (11/10/18)
Turnovers	4	WILLIAMS, Juwan vs NNU-M (11/24/18)
	4	ORME, Jamie vs NNU-M (11/24/18)
	4	BROWN, Derek vs UCSB (11/23/18)
	4	BROWN, Derek vs Willamette (11/17/18)
	4	WOODS, Holland at Oregon (11/06/18)
Minutes	35	WOODS, Holland vs UCSB (11/23/18)
	35	WOODS, Holland at Oregon (11/06/18)

Team - GAME HIGHS		
POINTS	125	WILLAMETTE (11/17/18)
	91	vs NNU-M (11/24/18)
	71	UC RIVERSIDE (11/10/18)
FIELD GOALS MADE	46	WILLAMETTE (11/17/18)
FIELD GOAL ATTEMPTS	84	WILLAMETTE (11/17/18)
FIELD GOAL PERCENTAGE	548 (46-84)	WILLAMETTE (11/17/18)
3 PT FIELD GOALS MADE	13	WILLAMETTE (11/17/18)
3 PT FG ATTEMPTS	35	at Oregon (11/06/18)
3 PT FG PERCENTAGE		vs NNU-M (11/24/18)
FREE THROWS MADE	22	vs UCSB (11/23/18)
FREE THROW ATTEMPTS		vs UCSB (11/23/18)
FREE THROW PERCENTAGE		WILLAMETTE (11/17/18)
REBOUNDS	52	WILLAMETTE (11/17/18)
ASSISTS		WILLAMETTE (11/17/18)
STEALS		WILLAMETTE (11/17/18)
BLOCKED SHOTS		UC RIVERSIDE (11/10/18)
TURNOVERS	19	vs NNU-M (11/24/18)
FOULS	36	vs UCSB (11/23/18)



OPPONENT GAME-BY-GAME STATISTICS

				Total		3-Point	ers	Free thr	ows		Rebou	nds								
Opponent	Date	Score		fg-fga	pct	3fg-fga	pct	ft-fta	pct	off	def	tot	avg	pf	а	t/o	blk	stl	pts	avg
at Oregon	11/06/18	57-84	L	27-50	.540	4-7	.571	26-33	.788	10	28	38	38.0	18	12	14	8	4	84	84.0
UC RIVERSIDE	11/10/18	71-64	W	21-47	.447	9-23	.391	13-20	.650	7	27	34	36.0	22	15	24	3	4	64	74.0
WILLAMETTE	11/17/18	125-61	W	18-52	.346	10-27	.370	15-22	.682	6	21	27	33.0	17	14	29	3	7	61	69.7
vs UCSB	11/23/18	69-76	L	24-52	.462	2-16	.125	26-42	.619	11	28	39	34.5	25	14	13	4	6	76	71.2
vs NNU-M	11/24/18	91-75	W	22-60	.367	4-15	.267	27-38	.711	10	32	42	36.0	23	13	20	5	7	75	72.0
Opponents		360		112-261	.429	29-88	.330	107-155	.690	44	136	180	36.0	105	68	100	23	28	360	72.0
Portland State		413		149-354	.421	35-135	.259	80-127	.630	90	130	220	44.0	130	70	72	19	51	413	82.6

OPPONENT GAME HIGHS

Portland State - INDIVIDU	AL GAME HIG
Points	22
	20
	18
Field Goals Made	
Field Goal Att.	17
FG Pct (min 5 made)	857 (6-7)
3-Point FG Made	5
3-Point FG Att.	14
3-Pt FG Pct (min 3 made)	429 (3-7)
Free Throws Made	9
Free Throw Att	10
FT Pct (min 4 made)	1.000 (9-9)
Rebounds	12
Assists	
Steals	
Blocked Shots	
	3
	3
Turnovers	

Payton Pritchard at Oregon (11/06/18) Davis, Armond vs UCSB (11/23/18) 3 Arms, Adonis vs NNU-M (11/24/18) Davis, Armond vs UCSB (11/23/18) Eaglesmith, Justus vs Willamette (11/17/18) Payton Pritchard at Oregon (11/06/18) Eaglesmith, Justus vs Willamette (11/17/18) Eaglesmith, Justus vs Willamette (11/17/18) Elkaz, Dragan vs UC Riverside (11/10/18) Payton Pritchard at Oregon (11/06/18) Megwa, Obi vs NNU-M (11/24/18) Payton Pritchard at Oregon (11/06/18) Bol Bol at Oregon (11/06/18) Gilliam, Jordan vs UC Riverside (11/10/18) Nelson, James vs NNU-M (11/24/18) Blackmon, Jarriesse vs UCSB (11/23/18) Bol Bol at Oregon (11/06/18) Kenny Wooten at Oregon (11/06/18) Gilliam, Jordan vs UC Riverside (11/10/18)

Team - GAME HIGHS	_
POINTS	
	76
	7!
FIELD GOALS MADE	27
FIELD GOAL ATTEMPTS	
FIELD GOAL PERCENTAGE	
3 PT FIELD GOALS MADE	10
3 PT FG ATTEMPTS	27
3 PT FG PERCENTAGE	571 (4-7
FREE THROWS MADE	
FREE THROW ATTEMPTS	42
FREE THROW PERCENTAGE	
REBOUNDS	42
ASSISTS	
STEALS	
BLOCKED SHOTS	8
TURNOVERS	29
FOULS	

at Oregon (11/06/18) vs UCSB (11/23/18) vs NNU-M (11/24/18) at Oregon (11/06/18) vs NNU-M (11/24/18) at Oregon (11/06/18) WILLAMETTE (11/17/18) WILLAMETTE (11/17/18) at Oregon (11/06/18) vs NNU-M (11/24/18) vs UCSB (11/23/18) at Oregon (11/06/18) vs NNU-M (11/24/18) UC RIVERSIDE (11/10/18) vs NNU-M (11/24/18) WILLAMETTE (11/17/18) at Oregon (11/06/18) WILLAMETTE (11/17/18) _25 vs UCSB (11/23/18)



MISCELLANEOUS STATISTICS

Scoring Leaders	19_10	Career
Holland Woods	3	8
Derek Brown	2	4
Michael Nuga	2	2
Michael Mayhew	0	2
Deante Strickland	0	1
Deante Strickland	U	'
Rebounding Leaders		Career
Jamie Orme	2	4
Derek Brown	2	2
Brendan Rumel	1	2
Deante Strickland	0	1
	-	•
Michael Mayhew	0	1
Assist Leaders	18-19	Career
Holland Woods	4	29
Deante Strickland	2	9
Jamie Orme	0	1
Junio 511116	•	1
Derek Brown	0	ı
		_
10-Point Games	18-19	
Holland Woods	4	23
Jamie Orme	4	7
Michael Nuga	3	3
Sal Nuhu	3	3
Derek Brown	2	5
		2
Robert McCoy	2	2 3
Brendan Rumel	1	
Juwan Williams	1	1
Deante Strickland	0	15
Michael Mayhew	0	11
Vonte Carter	0	1
20-Point Games	18-19	Career
Holland Woods	1	5
Michael Nuga	1	1
	0	1
Michael Mayhew	U	1
40 Dahassad Cassas	40.40	6
10-Rebound Games		Career
Jamie Orme	1	1
Robert McCoy	1	1
Brendan Rumel	1	1
<u>Double-Doubles</u>	18-19	Career
Jamie Orme	1	1
Robert McCoy	1	1
Holland Woods (pts/a	st) ()	1
Tronama troods (pasia)	J., J	•
Dunks	18-19	Career
Sal Nuhu	5	5
Jamie Orme	3	10
Brendan Rumel	2	8
Derek Brown	1	3
Robert McCoy	1	1
Juwan Williams	1	1
Vonte Carter	0	3
1		

THE LAST TIME	
PSU scored 100 points11/17/18 vs. Willamette (125-61)	
PSU's opponent scored 100 points2/4/17 at Eastern Washington (L, 124-1	30, 3ot)
PSU beat a ranked opponent 12/02/09 at #25 Portland (W, 86-82)	
PSU lost to a ranked opponent 11/6/18 at Oregon (L, 57-84) - 2-17 all-	ime
PSU won an overtime game3/3/18 vs. North Dakota (W, 97-90) - wo	on 2 in a row
PSU lost an overtime game2/15/18 vs. Weber State (L, 86-95)	
A Viking scored 20 points11/17/18, Holland Woods and Michael I	luga (22) vs. Willamette
A Viking scored 30 points1/6/18, Deontae North (30) at Idaho	
A Viking scored 40 points1/4/09, Dominic Waters (41) at Northeri	n Arizona - 4 ot
A Viking had 10 rebounds11/17/18, Jamie Orme (13), Robert McC	oy (12) vs. Willamette
A Viking had 15 rebounds2/17/18, Brandon Hollins (16) vs. Idaho	State
A Viking had 20 rebounds1/30/16, Cameron Forte (20) at Idaho	
A Viking had 10 assists2/10/18, Holland Woods (10) at Montar	a State
A Viking had a double-double (pt/reb) 11/17/18, Jamie Orme (19 pts, 13 reb),	
	nette
A Viking had a 20-20 game (pt/reb) 1/30/16, Cameron Forte at Idaho (20 pt	s, 20 reb)
A Viking had a double-double (pt/ast) 12/21/17, Holland Woods at California	12 pts, 13 ast)
A Viking had a triple-double	ona (20 pts, 15 reb, 10 ast) - only time
STARTER'S RECORDS	PSU'S RECORD WHEN

SIAKIEK S	KECC	JKD2					
		2018-19	Pct.	Career	Pct.		
Deante Strick	land	0-0	.000	7-3	.700		
Michael Mayl	new	0-0	.000	10-10	.500		
Jamie Orme		3-2	.600	4-2	.667		
Holland Wood	ds	3-2	.600	16-14	.533		
Brendan Rum	el	3-2	.600	4-4	.500		
Robert McCoy	/	3-2	.600	3-2	.600		
Derek Brown		3-2	.600	3-2	.600		
						ı	lineup
Starting lines	ups	1	2	3	4	5	W-L
at Oregon	Ĺ	Woods	Brown	Orme	McCoy	Rumel	0-1
UC Riverside	W	Woods	Brown	Orme	McCoy	Rumel	1-1
Willamette	W	Woods	Brown	Orme	McCoy	Rumel	2-1
vs. UC Santa Barl	bara L	Woods	Brown	Orme	McCoy	Rumel	2-2
Northwest Nazar	ene W	Woods	Brown	Orme	McCoy	Rumel	3-2

•
PSU'S RECORD WHEN
At Home2-0
Away 0-1
Neutral1-1
Leading at halftime2-0
Trailing at halftime0-2
Tied at halftime1-0
In overtime0-0
Outrebounding an opponent 3-2
Outrebounded by opponent 0-0
When rebounding is tied 0-0
Outshooting an opponent3-0
Being outshot by opponent 0-2
Scoring less than 70 points 0-2
Scoring 70 or more points3-0
Scoring 80 or more points2-0
Scoring 90 or more points2-0
Scoring 100 or more points1-0

SCORING MA	RGIN	
Pt. Differential	Won	Lost
1	0	0
2	0	0
3	0	0
4	0	0
5	0	0
6	0	0
7	11	1
8	0	0
9	0	0
10	0	0
11	0	0
12	0	0
16	11	0
27	0	11
64	1	0



O • DEREK BROWN
SR • 1V • Guard • 6-0 • 180
Federal Way, WA
Auburn Riverside HS
Everett Community College

CAREER HIGI	HS
Points16	at Montana, 2/8/18
16	vs. Northwest Nazarene, 11/24/18
Rebounds7	at Oregon, 11/6/18
FG Made6	at Montana, 2/8/18
6	vs. Northwest Nazarene, 11/24/18
FG Attempted15	at Montana, 2/8/18
3-pt FG Made2	vs. Eastern Washington, 3/8/18
2	vs. Northwest Nazarene, 11/24/18
3-pt FG Attempts _4	vs. Willamette, 11/17/18
4	vs. Northwest Nazarene, 11/24/18
FT Made4	at Montana, 2/8/18;
4	vs. UC Riverside, 11/10/18
FT Attempted7	at Montana, 2/8/18
7	vs. UC Riverside, 11/10/18
Assists4	vs. Willamette, 11/17/18
Steals3	vs. Willamette, 11/17/18
Blocked Shots1	twice
Turnovers4	three times
Minutes 28	vs. Northwest Nazarene, 11/24/18



COACH PEERY SAYS: "Derek is an exciting player that really fits our system. His speed and athleticism really help him fit what we want to do."

2018-19 • SENIOR SEASON

Has led the team in scoring twice and rebounding twice... career-high seven rebounds against Oregon... career high four assists against Willamette... tied his career high with 16 points against Northwest Nazarene.

2017-18 • JUNIOR SEASON

A walk-on who has played in nine games... averaged 2.7 points in four minutes per game... shot .556 from the field... had 11 points (5-8 FG, 1-2 3-pt) with four steals in a the win over Portland Bible (12/2).

PREVIOUS TO PORTLAND STATE

Played two seasons at Eastern Arizona College.


Attended Benson Tech in Portland... earned first team All-PIL and honorable mention All-State as a senior... McDonalds All-American nominee... team captain.

PERSONAL INFORMATION

Son of Rhoda Carter and Mary Tompkins... born March 4, 1996... has one brother, Nate... majoring in Business Administration... hobbies are photography, music and modeling... would like to become a sports agent.

				Total		3-Pointers		Free throws		Rebounds										
Opponent	Date	gs	min	fg-fga	pct	3fg-fga	pct	ft-fta	pct	off	def	tot	avg	pf	а	t/o	blk	stl	pts	avg
at Oregon	11/06/18	*	18	2-6	.333	1-3	.333	1-2	.500	2	5	7	7.0	4	0	0	1	1	6	6.0
UC RIVERSIDE	11/10/18	*	23	4-7	.571	0-1	.000	4-7	.571	0	6	6	6.5	3	3	0	0	1	12	9.0
WILLAMETTE	11/17/18	*	20	3-9	.333	1-4	.250	0-0	.000	2	2	4	5.7	2	4	4	0	3	7	8.3
vs UCSB	11/23/18	*	18	3-5	.600	1-2	.500	2-3	.667	3	1	4	5.3	5	1	4	0	0	9	8.5
vs NNU-M	11/24/18	*	28	6-13	.462	2-4	.500	2-2	1.000	3	2	5	5.2	5	1	2	0	2	16	10.0
Totals		5	107	18-40	.450	5-14	.357	9-14	.643	10	16	26	5.2	19	9	10	1	7	50	10.0

Porti	Portland State Career Statistics																								
Year	GP	GS	Min	Avg	FG	FGA	Pct	3FG	3FA	Pct	FT	FTA	Pct	Off	Def	Tot	Avg	PF	DQ	Ast	TO	Blk	Stl	Pts	Avg
2017-18	19	0	223	11.7	37	71	.521	4	16	.250	19	30	.633	13	21	34	1.8	45	2	22	22	1	12	97	5.1
2018-19	5	5	107	21.4	18	40	.450	5	14	.357	9	14	.643	10	16	26	5.2	19	2	9	10	1	7	50	10.0
TOTAL	24	5	330	13.8	55	111	.495	9	30	.300	28	44	.636	23	37	60	2.5	64	4	31	32	2	19	147	6.1
Big S	ky	Co	nfei	renc	e St	atis	tics																		
Year	GP	GS	Min	Avg	FG	FGA	Pct	3FG	3FA	Pct	FT	FTA	Pct	Off	Def	Tot	Avg	PF	DQ	Ast	TO	Blk	Stl	Pts	Avg
2017-18	14	0	170	12.1	27	56	.482	2	12	.167	17	27	.630	10	16	26	1.9	32	1	15	16	1	8	73	5.2



1 • MICHAEL NUGA

JR • JC • Guard • 6-2 • 180

Toronto, CN • Clarkson Academy

Eastern Florida JC

CAREER HIGHS

Points 22	vs. Willamette, 11/17/18
Rebounds5	vs. Willamette, 11/17/18
FG Made9	vs. Willamette, 11/17/18
FG Attempted12	vs. UC Santa Barbara, 11/23/18
3-pt FG Made2	three times
3-pt FG Attempts _6	at Oregon, 11/6/18
FT Made2	vs. Willamette, 11/17/18
2	vs. UC Santa Barbara, 11/23/18
FT Attempted3	vs. UC Santa Barbara, 11/23/18
Assists1	four times
Steals1	vs. Willamette, 11/17/18
Blocked Shots2	vs. UC Santa Barbara, 11/23/18
Turnovers3	vs. UC Santa Barbara, 11/23/18
Minutes 25	vs. UC Santa Barbara, 11/23/18



COACH PEERY SAYS: "Michael is a talented scorer who is a good athlete and really fits how we want to play. He comes from a very successful junior college program."

2018-19 • JUNIOR SEASON

Led the team in scoring twice... shooting .558 from the field, .471 from three-point range... scored a season-high 22 points on 9-11 from the field against Willamette.

BEFORE PORTLAND STATE

Played two seasons at Eastern Florida Junior College... averaged 14.2 points, 3.8 rebounds and 1.9 assists per game as a sophomore... his team was 30-5 overall... was named first team All-Conference and team MVP... selected as the North Pole Hoops MVP... played in the JUCO all-star game... as a freshman he averaged 6.1 points and 2.4 rebounds per game for a team that was 31-6 overall and reached the national title game.

PERSONAL INFORMATION

Son of Foiake and Siji Nuga... born December 27, 1997... has two brothers, Raphael and Samuel... majoring in Business Administration... hobbies are video games, eating, meeting new people and playing the drums... would like to play professional basketball.

				Total		3-Pointers		Free throws		Rebounds										
Opponent	Date	gs n	nin	fg-fga	pct	3fg-fga	pct	ft-fta	pct	off	def	tot	avg	pf	а	t/o	blk	stl	pts	avg
at Oregon	11/06/18	1	10	2-7	.286	2-6	.333	0-0	.000	0	0	0	0.0	2	1	1	0	0	6	6.0
UC RIVERSIDE	11/10/18	1	12	2-3	.667	1-2	.500	1-2	.500	1	1	2	1.0	1	0	0	0	0	6	6.0
WILLAMETTE	11/17/18	2	21	9-11	.818	2-3	.667	2-2	1.000	2	3	5	2.3	1	1	0	0	1	22	11.3
vs UCSB	11/23/18	2	25	5-12	.417	1-2	.500	2-3	.667	1	1	2	2.3	1	1	3	2	0	13	11.8
vs NNU-M	11/24/18	1	17	6-10	.600	2-4	.500	1-2	.500	1	1	2	2.2	3	1	1	0	0	15	12.4
Totals		0 8	35	24-43	.558	8-17	.471	6-9	.667	5	6	11	2.2	8	4	5	2	1	62	12.4

Portla	anc	I S	tate	Car	eer	Sta	tisti	ics																	
Year	GP	GS	Min	Avg	FG	FGA	Pct	3FG	3FA	Pct	FT	FTA	Pct	Off	Def	Tot	Avg	PF	DQ	Ast	TO	Blk	Stl	Pts	Avg
2018-19	5	0	85	17.0	24	43	.558	8	17	.471	6	9	.667	5	6	11	2.2	8	0	4	5	2	1	62	12.



2 • MICHAEL MAYHEW SR • 2V • Guard • 6-2 • 190 Flower Mound, TX Marcus Hill HS • Hill (TX) College

CAREER HIGHS

Points	_20	vs. Idaho, 2/1/18
Rebounds	7	vs. Montana State, 1/11/18
FG Made	7	vs. Idaho, 2/1/18
FG Attempted	_12	vs. Idaho, 2/1/18
	_12	at UC Riverside, 11/18/17
3-pt FG Made	6	vs. Montana State, 1/11/18
3-pt FG Attempts	10	vs. Idaho, 2/1/18
	_10	at California, 12/21/17
FT Made	6	at Northern Arizona, 2/24/18
	6	vs. Utah State, 11/20/17
FT Attempted	6	at Northern Arizona, 2/24/18
	6	vs. Utah State, 11/20/17
Assists	6	vs. Weber State, 2/15/18
	6	vs. Linfield, 12/16/17
Steals	5	vs. Stanford, 11/26/17
Blocked Shots	_1	vs. North Dakota, 3/9/17
Turnovers	4	at San Diego, 3/17/18
	4	at Loyola Marymount, 12/6/17
Minutes	33	vs. Butler, 11/24/17



COACH PEERY SAYS: "We will rely heavily on Mike's experience and his leadership as a senior. He is as good of a shooter as anybody in the country."

2017-18 • JUNIOR SEASON

Had 20 starts, playing in all 34 games... averaged 8.1 points, 2.5 rebounds and 1.5 assists and 1.2 steals in 21 minutes per game... ranked second on the team with 66 three-point field goals... had eight double-figure scoring games... scored 18 points (6-9 3-pt FG) with seven rebounds in the win over Montana State (1/11)... totaled 15 points (5-10 3-pt FG) in the win at Cal (12/21)... posted 17 points (6-11 FG, 5-9 3-pt) with five rebounds against Butler (11/24)... had a career-high 20 points (7-12 FG, 5-10 3-pt, 1-1 FT) against Idaho (2/1).

2016-17 • SOPHOMORE SEASON

Played in 14 games, averaging six minutes per game... averaged 2.4 points... scored a season-high 12 points with three assists and two steals against Walla Walla (12/22)... had eight points each in games against George Fox (11/17) and New Hope Christian (12/13).

PREVIOUS TO PORTLAND STATE

Played his freshman season at Hill College... averaged 13.7 points, making 82-168 three-pointers (.488)... shot .468 overall and .892 at the free throw line, which ranked second in the nation at the NJCAA level... named second team All-Conference.

Lettered in basketball three times at Marcus High School... named first team All-District as a junior and senior, second team All-District as a sophomore.

PERSONAL INFORMATION

Son of Bryan and Lisa Mayhew... born December 19, 1996... has one brother, Tyler, and one sister, Julia... majoring in Business Management... would like to play professional basketball.

Porti	and	d S	tate	Car	eer	Sta	tisti	ics																	
Year	GP	GS	Min	Avg	FG	FGA	Pct	3FG	3FA	Pct	FT	FTA	Pct	Off	Def	Tot	Avg	PF	DQ	Ast	TO	Blk	Stl	Pts	Avg
2016-17	14	0	87	6.2	11	39	.282	8	33	.242	4	5	.800	5	5	10	0.7	11	0	5	2	1	3	34	2.4
2017-18	34	20	682	20.1	89	226	.394	66	171	.386	33	41	.805	29	55	84	2.5	70	2	51	47	0	40	277	8.1
TOTAL	48	20	769	16.0	100	265	.377	74	204	.363	37	46	.804	34	60	94	2.0	81	2	56	49	1	43	311	6.5
Big S	ky	Co	nfei	renc	e St	tatis	tics																		
Year	ĞΡ	GS	Min	Ava	FG	FGA	Pct	3FG	3FA	Pct	FT	FTA	Pct	Off	Def	Tot	Ava	PF	DO	Ast	TO	Blk	Sti	Pts	Ava
									J					011											
2016-17	8	0	23	2.9	1	14	.071	0	13	.000	0	0	.000	2	0	2	0.3	4	0	0	0	0	0	2	0.3
2016-17 2017-18	8 18	0 14	23 362	2.9 20.1	1 45	14 116	.071 .388	0						2 15	0	2 47		4 33	0	0 27		0	0 17	2 139	



3 • HOLLAND WOODS SO • 1V • Guard • 6-0 • 170 Phoenix, AZ • Apollo HS

CAREER HIGHS

Points	29	vs. Eastern Washington, 2/3/18
Rebounds	8	at UC Riverside, 11/18/17
FG Made	_10	vs. Eastern Washington, 2/3/18
	10	at Santa Clara, 12/9/17
FG Attempted	17	at Southern Utah, 2/22/18
3-pt FG Made	3	at Santa Clara, 12/9/17
3-pt FG Attempts_	_ 9	at Oregon, 11/6/18
FT Made	_ 9	vs. Sacramento State, 3/6/18
	9	at UC Riverside, 11/18/17
FT Attempted	14	at UC Riverside, 11/18/17
Assists	_13	at California, 12/21/17
Steals	7	vs. Willamette, 11/17/18
Blocked Shots	2	vs. Butler, 11/24/17
Turnovers	5	vs. North Dakota, 3/3/18
	5	at UC Riverside, 11/18/17
	5	at Oregon, 12/13/17
Minutes	 	at Southern Utah 2/22/18



COACH PEERY SAYS: "Boo Boo is very talented and had a great freshman year. He will be relied on to up his game in all categories and continue to be a great leader."

2018-19 • SOPHOMORE SEASON

Has led the team in scoring three times and assists four times... team-leader in scoring (14.0), assists (4.8) and steals (2.2)... has passed 200 career assists... scored 22 points with seven steals and four assists in a win over Willamette... 16 points and season-high nine assists in win over Northwest Nazarene.

2017-18 • FRESHMAN SEASON

Grew into the starting point guard role by game 10... averaged 32 minutes per game - second on the team... averaged 10.5 points, 2.7 rebounds, 5.6 assists and 1.6 steals per game... led the Big Sky Conference in assists and ranked in the top 10 in steals... had 19 double-figure scoring games and four 20-point games... led the team in assists 25 times with four double-figure totals... made 23 straight free throws at one point of the season... posted back-to-back 20-point games in wins at Loyola Marymount (20 pts, 6-9 FG, 8-9 FT), then Santa Clara (26 pts, 10-12 FG, 3-4 3-pt, 3-3 FT)... was named Big Sky Conference Player of the Week on Dec. 12 after those two wins, averaging 23.0 points, 5.5 assists, 3.5 rebounds and 2.0 steals, shooting 16-21 (.761) from the field and 11-12 (.917) at the line... scored 12 points (3-6 FG, 1-2 3-pt, 5-7 FT) with a season-high 13 assists in the win at Cal (12/21)... recorded 10 assists and three steals at Oregon (12/13)... made a put-back game-winner from the middle of the key with 0.6 seconds left in a 73-72 win at Idaho (1/6)... went for a career-high 29 points (10-10 FG, 2-2 3-pt, 7-8 FT) with nine assists and

no turnovers in a win over Eastern Washington (2/3)... his 10-10 FGs established a new school record for most field goals made in a game without a miss... had 10 assists in a win at Montana State (2/10)... scored 20 points (6-17 FG, 2-7 3-pt, 6-7 FT) with nine assists in win over Southern Utah (2/22)... hit a three-pointer with 3.2 seconds left to send the game to overtime and an eventual Viking win... tallied 18 points, six rebounds, four assists and two steals in a Big Sky Tournament win over Sacramento State (3/6).

PREVIOUS TO PORTLAND STATE

Played basketball at Apollo High School in Phoenix earning four letters... was named conference, district and division Player of the Year as a senior... led his team to the state championship, scoring 33 points in an overtime loss... for the season, averaged 27.0 points, 5.7 assists, 3.9 rebounds and 1.8 steals per game... was runner-up for Gatorade Player of the Year in the state... averaged 22.1 points, 7.5 assists and 2.9 steals as a junior... as a sophomore averaged 14.3 points, 5.5 assists and 2.5 steals... Apollo High School all-time leader in scoring and assists.

PERSONAL INFORMATION

Son of Holland Woods and Jennifer Savage, and step-mother Jerylyn Woods... born November 13, 1998... has three brothers, Paris, Marcus and Shean, and two sisters, Lillyanna and Maya... majoring in Business Management... hobby is playing NBA 2K... nickname is "Boo Boo"... would like to play professional basketball.

			Total		3-Point	ers	Free th	rows		Rebou	nds								
Date	gs	min	fg-fga	pct	3fg-fga	pct	ft-fta	pct	off	def	tot	avg	pf	а	t/o	blk	stl	pts	avg
11/06/18	*	35	5-16	.313	1-9	.111	2-4	.500	1	2	3	3.0	0	3	4	0	0	13	13.0
11/10/18	*	33	3-9	.333	0-2	.000	2-4	.500	0	3	3	3.0	3	6	3	0	2	8	10.5
11/17/18	*	25	7-12	.583	2-4	.500	6-6	1.000	0	1	1	2.3	0	4	0	0	7	22	14.3
11/23/18	*	35	2-6	.333	0-2	.000	7-9	.778	1	3	4	2.8	4	2	2	0	0	11	13.5
11/24/18	*	34	5-13	.385	3-6	.500	3-5	.600	0	3	3	2.8	4	9	0	0	2	16	14.0
	5	162	22-56	.393	6-23	.261	20-28	.714	2	12	14	2.8	11	24	9	0	11	70	14.0
	11/06/18 11/10/18 11/17/18 11/23/18	11/06/18 * 11/10/18 * 11/17/18 * 11/23/18 * 11/24/18 *	11/06/18 * 35 11/10/18 * 33 11/17/18 * 25 11/23/18 * 35 11/24/18 * 34	Date gs min fg-fga 11/06/18 * 35 5-16 11/10/18 * 33 3-9 11/17/18 * 25 7-12 11/23/18 * 35 2-6 11/24/18 * 34 5-13	Date gs min fg-fga pct 11/06/18 * 35 5-16 .313 11/10/18 * 33 3-9 .333 11/17/18 * 25 7-12 .583 11/23/18 * 35 2-6 .333 11/24/18 * 34 5-13 .385	Date gs min fg-fga pct 3fg-fga 11/06/18 * 35 5-16 313 1-9 11/10/18 * 33 3-9 .333 0-2 11/17/18 * 25 7-12 .583 2-4 11/23/18 * 35 2-6 .333 0-2 11/24/18 * 34 5-13 .385 3-6	Date gs min fg-fga pcl 4fg-fga pcl 11/06/18 * 35 5-16 .313 1-9 .111 11/10/18 * 33 3-9 .333 0-2 .000 11/12/18 * 25 7-12 .583 2-4 .500 11/23/18 * 35 2-6 .333 0-2 .000 11/24/18 * 34 5-13 .385 3-6 .500	Date gs min fg-fga pcl dfg-fga pcl ft-fta 11/06/18 * 35 5-16 .313 1-9 .111 2-4 11/10/18 * 33 3-9 .333 0-2 .000 2-4 11/12/18 * 25 7-12 .583 2-4 .500 6-6 11/23/18 * 35 2-6 .333 0-2 .000 7-9 11/24/18 * 34 5-13 .385 3-6 .500 3-5	Date gs min fg-fga pct 3fg-fga pct ft-fta pct 11/06/18 * 35 5-16 .313 1-9 .111 24 .500 11/10/18 * 33 3-9 .333 0-2 .000 24 .500 11/12/18 * 25 7-12 .583 2-4 .500 6-6 1.000 11/23/18 * 35 2-6 .333 0-2 .000 7-9 .778 11/24/18 * 34 5-13 .385 3-6 .500 3-5 .600	Date gs min fg-fga pct 3fg-fga pct ft-fta pct off 11/06/18 * 35 5-16 .313 1-9 .111 2-4 .500 1 11/10/18 * 33 3-9 .333 0-2 .000 2-4 .500 0 11/12/18 * 25 7-12 .583 2-4 .500 6-6 1.000 0 11/12/3/18 * 35 2-6 .333 0-2 .000 7-9 .778 1 11/12/4/18 * 34 5-13 .385 3-6 .500 3-5 .600 0	Date gs min fg-fga pct 3fg-fga pct ft-fta pct off def 11/106/18 * 35 5-16 .313 1-9 .111 2-4 .500 1 2 11/10/18 * 33 3-9 .333 0-2 .000 2-4 .500 0 3 11/17/18 * 25 7-12 .583 2-4 .500 6-6 1.000 0 1 1 11/23/18 * 35 2-6 .333 0-2 .000 7-9 .778 1 3 11/24/18 * 34 5-13 .385 3-6 .500 3-5 .600 0 3	Date gs min fg-fga pcl 3fg-fga pcl ft-fta pcl off def tot 11/106/18 * 35 5-16 .313 1-9 .111 2-4 .500 1 2 3 11/10/18 * 33 3-9 .333 0-2 .000 2-4 .500 0 3 3 11/17/18 * 25 7-12 .583 2-4 .500 6-6 1.000 0 1 2 11/12/3/18 * 35 2-6 .333 0-2 .000 7-9 .778 1 3 4 11/12/4/18 * 34 5-13 .385 3-6 .500 3-5 .600 0 3 3	Date gs min fg-fga pcl 3fg-fga pcl ft-fta pcl off def tot avg 11/06/18 * 35 5-16 .313 1-9 .111 2-4 .500 1 2 3 3.0 11/10/18 * 33 3-9 .333 0-2 .000 2-4 .500 0 0 1 1 2.3 11/12/3/18 * 25 7-12 .583 2-4 .500 6-6 1.000 0 1 1 2.3 11/12/3/18 * 35 2-6 .333 0-2 .000 7-9 .778 1 3 4 2.8 11/12/4/18 * 34 5-13 .385 3-6 .500 3-5 .600 0 3 3 3 2.8	Date gs min fg-fga pcl 3fg-fga pcl ft-fta pcl off def tot avg pf 11/06/18 * 35 5-16 .313 1-9 .111 2-4 .500 1 2 3 3.0 0 11/10/18 * 33 3-9 .333 0-2 .000 2-4 .500 0 3 3 3.0 3 11/12/3/18 * 25 7-12 .583 2-4 .500 6-6 1.000 0 1 2 .3 3.0 3 11/12/3/18 * 35 2-6 .333 0-2 .000 7-9 .778 1 3 4 2.8 4 11/12/4/18 * 34 5-13 .385 3-6 .500 3-5 .600 0 3 3 2.8 4	Date gs min fg-fga pcl 3fg-fga pcl ft-fta pcl off def tot avg pf a 11/106/18 * 35 5-16 .313 1-9 .111 2-4 .500 1 2 3 3.0 0 3 11/10/18 * 33 3-9 .333 0-2 .000 2-4 .500 0 1 2 3 3.0 3 0 11/12/18 * 25 7-12 .583 2-4 .500 6-6 1.000 0 1 1 2.3 0 4 11/12/18 * 35 2-6 .333 0-2 .000 7-9 .778 1 3 4 2.8 4 2 11/12/18 * 34 5-13 .385 3-6 .500 3-5 .600 0 3 3 2.8 4 9	Date gs min fg-fga pct 3fg-fga pct ft-fta pct off def tot avg pf a to 11/10/6/18 * 35 5-16 .313 1-9 .111 2-4 .500 1 2 3 3.0 0 3 4 11/10/18 * 33 3-9 .333 0-2 .000 2-4 .500 0 3 3 3.0 3 6 3 11/12/3/18 * 25 7-12 .583 2-4 .500 6-6 1.000 0 1 2 3 3 0 4 2 11/12/3/18 * 35 2-6 .333 0-2 .000 7-9 .778 1 3 4 2 2 11/12/3/18 * 34 5-13 .385 3-6 .500 3-5 .600 0 3 3 2.8 4	Date gs min fg-fga pcl lfg-fga pcl ft-fta pcl off def tot avg pf a to blk 11/10/618 * 35 5-16 .313 1-9 .111 2.4 .500 1 2 3 3.0 0 3 4 0 11/10/18 * 33 3-9 .333 0-2 .000 2-4 .500 0 3 3 3.0 3 6 3 0 11/12/3/18 * 25 7-12 .583 2-4 .500 6-6 1.000 0 1 2.3 3 4 2 2 1 11/23/18 * 35 2-6 .333 0-2 .000 7-9 .778 1 3 4 2.8 4 2 2 0 11/24/18 * 34 5-13 .385 3-6 .500 3-5 .600	Date gs min fg-fga pcl 3fg-fga pcl ft-fta pcl off def tot avg pf a to blk st 11/10/618 * 35 5-16 .313 1-9 .111 2-4 .500 1 2 3 3.0 0 3 4 0 0 11/10/118 * 33 3-9 .333 0-2 .000 2-4 .500 0 1 1 2.3 3 0 2 0 2 11/12/18 * 25 7-12 .583 2-4 .500 6-6 1.000 0 1 1 2.3 3 4 2 2 0 0 11/23/18 * 35 2-6 .333 0-2 .000 7-9 .778 1 3 4 2 2 2 0 0 11/23/18 * 34 5-13 .385	Date gs min fg-fga pct 3fg-fga pct ff-fta pct off def tot avg pf a t/o blk stl pt 11/10/18 * 35 5-16 .313 1.9 .111 2.4 .500 1 2 3 3.0 0 3 4 0 0 1 11/10/18 * 33 3-9 .300 2.4 .500 0 0 3 3.0 3 6 3 0 2 A 11/17/18 * 25 7-12 .583 2-4 .500 6-6 1.000 0 1 1 2.3 0 4 0 0 7 2 11/23/18 * 35 2-6 .333 0-2 .000 7-9 .778 1 3 4 2 2 0 0 1 11/23/18 * 34 5-13

Porti	and	d S	tate	Car	eer	Sta	tisti	ics																	
Year	GP	GS	Min	Avg	FG	FGA	Pct	3FG	3FA	Pct	FT	FTA	Pct	Off	Def	Tot	Avg	PF	DQ	Ast	TO	Blk	Stl	Pts	Avg
2017-18	34	25	1098	32.3	106	267	.397	27	92	.293	117	148	.791	18	75	93	2.7	71	2	191	88	4	50	356	10.5
2018-19	5	5	162	32.4	22	56	.393	6	23	.261	20	28	.714	2	12	14	2.8	11	0	24	9	0	11	70	14.0
TOTAL	39	30	1260	32.3	128	323	.396	33	115	.287	137	176	.778	20	87	107	2.7	82	2	215	97	4	61	426	10.9
Big S																									
Year	GΡ	GS	Min	Avg	FG	FGA	Pct	3FG	3FA	Pct	FT	FTA	Pct	Off	Def	Tot	Avg	PF	DQ	Ast	TO	Blk	Stl	Pts	Avg
2017-18	18	18	587	32.6	55	145	.379	13	53	.245	57	70	.814	6	33	39	2.2	38	1	101	45	1	20	180	10.0



4 • BRENDAN RUMEL SO • 1V/RS • Center • 6-10 • 240 Tucson, AZ • Rincon HS

CAREER HIGHS

Points 19	vs. Portland Bible, 12/2/17
Rebounds 10	vs. Northwest Nazarene, 11/24/18
FG Made 8	vs. Portland Bible, 12/2/17
FG Attempted 13	vs. Portland Bible, 12/2/17
3-pt FG Made 0	
3-pt FG Attempts _ 1	vs. Portland Bible, 12/2/17
FT Made 4	vs. North Dakota, 3/9/17
FT Attempted 4	three times
Assists 1	three times
Steals 2	at Loyola Marymount, 12/6/17
Blocked Shots 2	vs. Portland Bible, 12/2/17
Turnovers 3	vs. UC Riverside, 11/10/18
3	vs. Northwest Nazarene, 11/24/18
Minutes 26	at Oregon, 11/6/18



COACH PEERY SAYS: "Brendan has taken tremendous strides in his game and is now ready to make a great impact on our team."

2018-19 • SOPHOMORE SEASON

Started every game... averaging 7.0 points... grabbed a career-high 10 rebounds against Northwest Nazarene

2017-18 • REDSHIRT SEASON

Played in eight of the first nine games before a hip injury knocked him out for the season... averaged 4.8 points, 2.3 rebounds in 7.4 minutes per game... shot .583 from the field and .833 at the line... scored 12 points (5-7 FG, 2-3 FT) with seven rebounds against Willamette (11/14)... had 19 points (8-13 FG, 3-3 FT), five rebounds and two blocked shots against Portland Bible (12/2)... should be eligible to receive a redshirt for the season and return as a sophomore.

2016-17 • FRESHMAN SEASON

Played in 16 games with two starts, averaging just about five minutes per game... averaged 2.4 points, 1.0 rebounds... made 13-20 shots on the season (.650) and 12-13 at the free throw line (.923)... scored a

season-high nine points with seven rebounds against Walla Walla (12/22)... had four points each in against Sacramento State (1/7) and Montana State (2/16)... had eight points (2-3 FG, 4-4 FT) against North Dakota (3/9)... earned Academic All-Big Sky Conference honors.

PREVIOUS TO PORTLAND STATE

Lettered in basketball and tennis four times each at University High School... named second team All-State, Section Player of the Year and first team All-Southern Arizona as a senior... averaged 24.4 points, 12.8 rebounds and 3.6 blocks per game while shooting 52% from the field and 75% at the line... as a junior, he averaged 17.8 points, 9.6 rebounds and 2.9 blocks... reached state quarterfinals in doubles in tennis... selected as Student-Athlete of the Year at University HS as a junior and a senior.

PERSONAL INFORMATION

Son of Tiffany and Scott Rumel... born November 4, 1997... has one brother, Rian, and three sisters, Andrea, Kyla and Lauren... plans to major in History and is interested in Law School.

				Tota	ı	3-Point	ters	Free th	rows		Rebou	nds								
Opponent	Date	gs	min	fg-fga	pct	3fg-fga	pct	ft-fta	pct	off	def	tot	avg	pf	а	t/o	blk	stl	pts	avg
at Oregon	11/06/18	*	26	3-5	.600	0-0	.000	3-4	.750	2	1	3	3.0	2	1	1	0	0	9	9.0
UC RIVERSIDE	11/10/18	*	21	5-7	.714	0-0	.000	0-0	.000	1	2	3	3.0	1	0	3	0	0	10	9.5
WILLAMETTE	11/17/18	*	16	3-5	.600	0-0	.000	1-1	1.000	2	0	2	2.7	0	0	1	0	0	7	8.7
vs UCSB	11/23/18	*	10	1-4	.250	0-0	.000	1-2	.500	1	1	2	2.5	4	0	1	0	0	3	7.3
vs NNU-M	11/24/18	*	20	3-11	.273	0-0	.000	0-0	.000	4	6	10	4.0	3	0	3	0	0	6	7.0
Totals		5	93	15-32	.469	0-0	.000	5-7	.714	10	10	20	4.0	10	1	9	0	0	35	7.0

Porti	anı	4 C	tato	Car	oor	Sta	tieti	CE																	
Year		GS	Min	Avg			Pct		3FA	Pct	FT	FTA	Pct	Off	Def	Tot	Avg	PF	DQ	Ast	то	Blk	Stl	Pts	Avg
2016-17	16	2	72	4.5	13	20	.650	0	0	.000	12	13	.923	5	11	16	1.0	6	0	2	1	1	0	38	2.4
2017-18	8	1	59	7.4	14	24	.583	0	1	.000	10	12	.833	11	7	18	2.3	10	0	0	4	3	4	38	4.8
2018-19	5	5	93	18.6	15	32	.469	0	0	.000	5	7	.714	10	10	20	4.0	10	0	1	9	0	0	35	7.0
TOTAL	29	8	224	7.7	42	76	.553	0	1	.000	27	32	.844	26	28	54	1.9	26	0	3	14	4	4	111	3.8
Big S	ky	Co	nfei	renc	e St	tatis	tics																		
Year	ĞΡ	GS	Min	Avg	FG	FGA	Pct	3FG	3FA	Pct	FT	FTA	Pct	Off	Def	Tot	Avg	PF	DQ	Ast	TO	Blk	Stl	Pts	Avg
2016-17	8	2	29	3.6	5	6	833	0	0	000	2	2	1 000	0	4	4	0.5	2	0	1	1	1	0	12	15



10 • ROBERT McCOY
JR • JC • Forward • 6-7 • 195
Chicago, IL • Eisenhower HS
San Diego CC

CAREER HIGHS

Points 12	vs. Northwest Nazarene, 11/24/18
Rebounds 12	vs. Willamette, 11/17/18
FG Made 4	vs. Northwest Nazarene, 11/24/18
FG Attempted 9	vs. Northwest Nazarene, 11/24/18
3-pt FG Made 2	twice
3-pt FG Attempts _ 6	vs. Northwest Nazarene, 11/24/18
FT Made 5	vs. UC Santa Barbara, 11/23/18
FT Attempted 6	vs. UC Santa Barbara, 11/23/18
Assists 1	three times
Steals 3	vs. Northwest Nazarene, 11/24/18
Blocked Shots 1	twice
Turnovers 3	vs. UC Riverside, 11/10/18
Minutes 25	vs. Northwest Nazarene, 11/24/18



COACH PEERY SAYS: "Robert has great length and skill. He is a guy who can play multiple positions and comes from a winning program."

2018-19 • JUNIOR SEASON

Started every game this season... had a double-double (11 pts, 12 reb) in a win over Willamette... season-high 12 points in a win over Northwest Nazarene

BEFORE PORTLAND STATE

Played two seasons at San Diego City College... was named the Southern California Junior College Player of the Year as a sophomore, Conference MVP and was a two-time All-Conference selection... his team finished 33-3 placing second in state in the CCCAA... averaged

16.8 points, 7.4 rebounds, had 59 steals and 58 blocked shots... shot .499 from the floor, .341 from three-point range and .714 at the line... as a freshman, he averaged 9.5 points and 4.1 rebounds... shot .513 from the field, .344 from three-point range and .573 at the line... his team won the CCCAA state championship.

PERSONAL INFORMATION

Son of Mary McCoy... born February 27, 1997... majoring in Business Marketing... hobbies are Xbox and hanging out with friends... hopes to play professional basketball.

				Tota	1	3-Point	ters	Free th	rows		Rebou	nds								
Opponent	Date	gs	min	fg-fga	pct	3fg-fga	pct	ft-fta	pct	off	def	tot	avg	pf	а	t/o	blk	stl	pts	avg
at Oregon	11/06/18	*	14	2-4	.500	0-2	.000	1-1	1.000	2	1	3	3.0	2	0	0	1	1	5	5.0
UC RIVERSIDE	11/10/18	*	21	3-6	.500	1-4	.250	0-2	.000	2	2	4	3.5	5	0	3	0	1	7	6.0
WILLAMETTE	11/17/18	*	20	3-8	.375	2-5	.400	3-4	.750	5	7	12	6.3	2	1	1	1	0	11	7.7
vs UCSB	11/23/18	*	21	1-7	.143	0-4	.000	5-6	.833	3	2	5	6.0	4	1	2	0	1	7	7.5
vs NNU-M	11/24/18	*	25	4-9	.444	2-6	.333	2-4	.500	5	2	7	6.2	2	1	1	0	3	12	8.4
Totals		5	101	13-34	.382	5-21	.238	11-17	.647	17	14	31	6.2	15	3	7	2	6	42	8.4

Porti	and	l S	tate	Car	eer	Sta	tisti	ics																	
Year	GP	GS	Min	Avg	FG	FGA	Pct	3FG	3FA	Pct	FT	FTA	Pct	Off	Def	Tot	Avg	PF	DQ	Ast	TO	Blk	Stl	Pts	Avg
2018-19	5	5	101	20.2	13	34	.382	5	21	.238	11	17	.647	17	14	31	6.2	15	1	3	7	2	6	42	8.4



11 • DEANTE STRICKLAND
SR • 1V • Guard • 5-10 • 180
Portland, OR • Central Catholic HS
Casper (WY) College

CAREER HIGHS

Points 18	vs. Idaho State, 2/17/18
Rebounds 8	vs. Portland Bible, 12/2/17
FG Made 6	at San Diego, 3/17/18
6	vs. Idaho State, 2/17/18
6	vs. Willamette, 11/14/17
FG Attempted 13	vs. Eastern Washington, 3/8/18
3-pt FG Made 4	vs. Idaho State, 2/17/18
4	vs. Weber State, 2/15/18
4	vs. Idaho, 2/1/18
4	vs. UC Riverside, 11/18/17
3-pt FG Attempts _ 7	four times
FT Made 4	vs. Eastern Washington, 3/8/18
4	at Southern Utah, 2/22/18
FT Attempted 6	at Southern Utah, 2/22/18
Assists 11	vs. Portland Bible, 12/2/17
Steals 4	vs. Portland Bible, 12/2/17
4	vs. Linfield, 12/16/17
4	vs. Willamette, 11/17/18
Blocked Shots 1	at Sacramento State, 12/30/17
Turnovers 4	vs. Montana State, 1/11/18
Minutes 35	at San Diego, 3/17/18



COACH PEERY SAYS: "Strick has great experience in our program and can impact the game doing multiple things. He will also be expected to be a great leader this season."

2018-19 • SENIOR SEASON

Averaging 17.4 minutes off the bench.

2017-18 • JUNIOR SEASON

Played in every game, starting 10... averaged 7.7 points and 2.6 assists in 20 minutes per game... shot .422 from three-point range to rank 11th in the Big Sky... had 15 double-figure scoring games... led the team in assists six times... scored 15 points (6-10 FG, 3-5 3-pt) against Willamette (11/14)... handed off a season-high 11 assists with eight rebounds and four steals against Portland Bible (12/2)... posted 14 points (5-10 FG, 2-6 3-pt, 2-2 FT) in a win at Idaho State (1/18)... scored 13 points (5-6 FG, 3-4 3-pt) with two assists and two steals in a win over Eastern Washington (2/3)... posted a career-high 18 points (6-11 FG, 4-7 3-pt, 2-4 FT) with seven rebounds and eight assists in a win over Idaho State (2/17)... went for 17 points (6-8 FG, 2-3 3-pt, 3-3 FT) at San Diego (3/17)

PREVIOUS TO PORTLAND STATE

Attended Casper College for two seasons... Region IX North Conference Player of the Year and honorable mention All-American as a sophomore... averaged 15.6

points, 3.6 rebounds and 5.7 assists per game... made 74 three-point field goals in 32 games, shot .771 at the free throw line and added 2.0 steals per game... Casper College was 24-9 overall... as a freshman, averaged 9.6 points, 2.9 rebounds, 5.1 assists and 1.9 steals per game... earned third team All-Region for the 25-9 Thunderbirds... named to the All-Tournament team

Attended Central Catholic High School where he played basketball and football... earned first team All-League and All-State honors... was conference player of the year... earned the Mr. Hustle Award at the Les Schwab Invitational Tournament... a state champion in football as a senior.

PERSONAL INFORMATION

Son of Teresa White and Edward Strickland Jr... born March 15, 1997... has two brothers, Klum and Elijah, and two sisters, Tamena and Aminah... majoring in Social Science... would like to play professional basketball and become a sports agent.

				Tota	ıl	3-Point	ters	Free th	rows		Rebou	nds								
Opponent	Date	gs	min	fg-fga	pct	3fg-fga	pct	ft-fta	pct	off	def	tot	avg	pf	а	t/o	blk	stl	pts	avg
at Oregon	11/06/18		26	1-9	.111	1-7	.143	2-2	1.000	2	2	4	4.0	3	1	1	0	1	5	5.0
UC RIVERSIDE	11/10/18		21	0-6	.000	0-4	.000	1-2	.500	1	0	1	2.5	1	1	1	0	1	1	3.0
WILLAMETTE	11/17/18		15	2-8	.250	2-6	.333	0-1	.000	0	1	1	2.0	1	5	3	0	4	6	4.0
vs UCSB	11/23/18		20	1-4	.250	0-2	.000	0-0	.000	0	1	1	1.8	2	2	0	0	1	2	3.5
vs NNU-M	11/24/18		5	0-0	.000	0-0	.000	0-0	.000	0	0	0	1.4	1	1	1	0	0	0	2.8
Totals		0	87	4-27	.148	3-19	.158	3-5	.600	3	4	7	1.4	8	10	6	0	7	14	2.8

Porti	and	d Si	tate	Car	eer	Sta	tisti	cs																	
Year	GP	GS	Min	Avg	FG	FGA	Pct	3FG	3FA	Pct	FT	FTA	Pct	Off	Def	Tot	Avg	PF	DQ	Ast	TO	Blk	Stl	Pts	Avg
2017-18	34	10	696	20.5	91	213	.427	54	128	.422	25	40	.625	20	52	72	2.1	57	0	88	42	1	34	261	7.7
2018-19	5	0	87	17.4	4	27	.148	3	19	.158	3	5	.600	3	4	7	1.4	8	0	10	6	0	7	14	2.8
TOTAL	39	10	783	20.1	95	240	.396	57	147	.388	28	45	.622	23	56	79	2.0	65	0	98	48	1	41	275	7.1
Big S	ky	Co	nfei	renc	e St	atis	tics																		
Year	GP	GS	Min	Avg	FG	FGA	Pct	3FG	3FA	Pct	FT	FTA	Pct	Off	Def	Tot	Avg	PF	DQ	Ast	TO	Blk	Stl	Pts	Avg
2017-18	18	0	389	21.6	50	113	.442	29	72	.403	16	24	.667	12	26	38	2.1	30	0	43	20	1	13	145	8.1



13 • JAMIE ORME
SR • 1V • Forward • 6-7 • 200
Seattle, WA • O'Dea HS
Highline CC

CAREER HIGHS

Points	19	vs. Willamette, 11/17/18
Rebounds	13	vs. Willamette, 11/17/18
FG Made	8	vs. Willamette, 11/17/18
FG Attempted	14	vs. Willamette, 11/17/18
3-pt FG Made	_ 2	vs. Portland Bible, 12/2/17
	_ 2	vs. Linfield, 12/16/17
3-pt FG Attempts _	_ 5	three times
FT Made	_ 5	vs. Linfield, 12/16/17
FT Attempted	11	vs. Linfield, 12/16/17
Assists	_ 3	vs. Willamette, 11/17/18
Steals	_ 6	at Loyola Marymount, 12/6/17
Blocked Shots	_ 3	at Loyola Marymount, 12/6/17
Turnovers	_ 4	vs. Northwest Nazarene, 11/24/18
Minutes	26	at Loyola Marymount, 12/6/17



COACH PEERY SAYS: "Jamie is a great athlete who really fits the system at both ends of the floor. He will be counted on heavily as a senior."

2018-19 • SENIOR SEASON

Has started every game this season... averaging 11.6 points and a team-leading 6.6 rebounds... scored in double figures four times... had his first career double-double with 19 points and 13 rebounds against Willamette.

2017-18 • JUNIOR SEASON

Played in 31 games with one start, averaging 13 minutes... scored 4.0 points with 3.1 rebounds per game... ranked second on the team with 19 blocked shots and had 28 steals... led the team in rebounding twice... three double-figure scoring games... had a season-high 15 points (6-10 FG, 2-5 3-pt, 1-2 FT) with eight rebounds in a win over Portland Bible (12/2)... grabbed six steals with six rebounds and nine points in a win at Loyola Marymount (12/6)... had a season-high nine rebounds with 13 points in a win over Linfield (12/16).

PREVIOUS TO PORTLAND STATE

Played two seasons at Highline Community College... averaged 19.1 points, 10.8 rebounds, 2.0 assists, 1.7 steals and 1.6 blocks per game as a sophomore... first team All-Western Region selection.... also named to the Western Region All-Defensive Team... averaged 19.8 points, 9.5 rebounds and 2.0 steals per game as a freshman.

Lettered in basketball three times at O'Dea High School... was a second team All-Conference selection... named a Washington state All-Star.

PERSONAL INFORMATION

Son of James Orme... born July 31, 1996... has two brothers, Damion and Ben.

				Tota	ı	3-Point	ers	Free thi	ows		Rebou	nds								
Opponent	Date	gs	min	fg-fga	pct	3fg-fga	pct	ft-fta	pct	off	def	tot	avg	pf	а	t/o	blk	stl	pts	avg
at Oregon	11/06/18	*	23	5-10	.500	0-2	.000	1-3	.333	4	1	5	5.0	3	1	1	0	0	11	11.0
UC RIVERSIDE	11/10/18	*	19	3-8	.375	0-3	.000	5-8	.625	1	2	3	4.0	4	1	0	0	2	11	11.0
WILLAMETTE	11/17/18	*	24	8-14	.571	1-5	.200	2-3	.667	5	8	13	7.0	3	3	0	2	2	19	13.7
vs UCSB	11/23/18	*	21	4-10	.400	1-5	.200	2-3	.667	4	5	9	7.5	5	0	1	0	1	11	13.0
vs NNU-M	11/24/18	*	23	2-7	.286	0-2	.000	2-6	.333	0	3	3	6.6	4	0	4	2	1	6	11.6
Totals		5	110	22-49	.449	2-17	.118	12-23	.522	14	19	33	6.6	19	5	6	4	6	58	11.6

Porti	and	d S	tate	Car	eer	Sta	tisti	ics																	
Year	GP	GS	Min	Avg	FG	FGA	Pct	3FG	3FA	Pct	FT	FTA	Pct	Off	Def	Tot	Avg	PF	DQ	Ast	TO	Blk	Stl	Pts	Avg
2017-18	31	1	406	13.1	42	109	.385	10	32	.313	30	49	.612	39	58	97	3.1	86	4	9	21	19	28	124	4.0
2018-19	5	5	110	22.0	22	49	.449	2	17	.118	12	23	.522	14	19	33	6.6	19	1	5	6	4	6	58	11.6
TOTAL	36	6	516	14.3	64	158	.405	12	49	.245	42	72	.583	53	77	130	3.6	105	5	14	27	23	34	182	5.1
Big S	ky	Co	nfe	renc	e St	tatis	tics																		
Year																									
2017 10	16	Λ	155	0.7	12	27	251	2	0	222	0	11	727	12	21	22	2.1	20	Λ	Λ	0	1	6	26	2.2



15 • VONTE CARTER
SR • 1V • Guard • 6-2 • 175
Portland, OR • Benson Tech
Eastern Arizona College

CAREER HIGHS

Points	11	vs. Portland Bible, 12/2/17
Rebounds	_ 3	vs. Linfield, 12/16/17
FG Made	_ 5	vs. Portland Bible, 12/2/17
FG Attempted	_ 8	vs. Portland Bible, 12/2/17
3-pt FG Made	_ 1	three times
3-pt FG Attempts	_ 2	vs. Portland Bible, 12/2/17
	_ 2	vs. Linfield, 12/16/17
FT Made	_ 1	vs. Willamette, 11/14/17
FT Attempted	_ 2	vs. Willamette, 11/14/17
Assists	_ 0	
Steals	_ 4	vs. Portland Bible, 12/2/17
Blocked Shots	_ 1	vs. Willamette, 11/14/17
Turnovers	_ 1	twice
Minutes	_ 9	vs. Willamette, 11/14/17
	_ 9	vs. Portland Bible, 12/2/17



COACH PEERY SAYS: "Vonte has really grown in our program. I am excited for what he can do in his senior year."

2017-18 • JUNIOR SEASON

A walk-on who has played in nine games... averaged 2.7 points in four minutes per game... shot .556 from the field... had 11 points (5-8 FG, 1-2 3-pt) with four steals in a the win over Portland Bible (12/2).

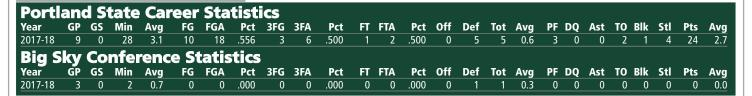
PREVIOUS TO PORTLAND STATE


Played two seasons at Eastern Arizona College.

Attended Benson Tech in Portland... earned first team All-PIL and honorable mention All-State as a senior... McDonalds All-American nominee... team captain.

PERSONAL INFORMATION

Son of Rhoda Carter and Mary Tompkins... born March 4, 1996... has one brother, Nate... majoring in Business Administration... hobbies are photography, music and modeling... would like to become a sports agent.





22 • JUWAN WILLIAMS
JR • JC • Guard • 6-5 • 215
Houston, TX • Fort Bend Travis HS
Weber State • Panola (TX) CC

CAREER HIGHS Points ______ 13 vs. '

Points	13	vs. Willamette, 11/17/18
Rebounds	_ 4	at Oregon, 11/6/18
FG Made	_ 5	vs. Willamette, 11/17/18
FG Attempted	10	at Oregon, 11/6/18
3-pt FG Made	_ 3	vs. Willamette, 11/17/18
3-pt FG Attempts	_ 5	at Oregon, 11/6/18
FT Made	_ 0	
FT Attempted	_ 0	
Assists	_ 4	vs. Willamette, 11/17/18
Steals	_ 2	at Oregon, 11/6/18
Blocked Shots	_ 2	vs. UC Riverside, 11/10/18
Turnovers	_ 4	vs. Northwest Nazarene, 11/24/18
Minutes	16	three times



COACH PEERY SAYS: "Juwan is a very mature and physically gifted athlete. I love his athleticism and his ability to shoot the ball. He is coming from a very good program that will prepare him well for the next level."

2018-19 • JUNIOR SEASON

Played in his first five games as a Viking averaging 5.6 points and 2.2 rebounds... scored a season-high 13 points against Willamette.

BEFORE PORTLAND STATE

Played last season at Panola Community College in Texas... averaged 11.2 points and 2.8 rebounds per game... shot 44% from the field and 35% from three-point range... played his freshman season at Weber State

in 2015-16 where he competed in 20 games, averaging 3.3 points and 1.6 rebounds per game.

A three-year letterwinner at Fort Bend Travis High School... averaged 13.6 points, 5.9 rebounds, 2.3 assists and 1.6 steals per game as a senior... during his junior season he averaged 12.7 points, 4.6 rebounds and 1.6 assists per game... helped lead his team to the 5A State title as a sophomore in 2013.

PERSONAL INFORMATION

Son of Kanisha Williams Inman and Herbert Inman... has three brothers and two sisters... majoring in Psychology... hobbies are connecting sneakers, music and reading.

				Total		3-Point	ers	Free th	rows		Rebou	nds								
Opponent	Date	gs	min	fg-fga	pct	3fg-fga	pct	ft-fta	pct	off	def	tot	avg	pf	а	t/o	blk	stl	pts	avg
at Oregon	11/06/18		16	1-10	.100	0-5	.000	0-0	.000	2	2	4	4.0	2	0	2	0	2	2	2.0
UC RIVERSIDE	11/10/18		15	2-3	.667	1-2	.500	0-0	.000	0	2	2	3.0	1	1	1	2	1	5	3.5
WILLAMETTE	11/17/18		16	5-8	.625	3-4	.750	0-0	.000	1	2	3	3.0	2	4	2	0	1	13	6.7
vs UCSB	11/23/18		16	0-5	.000	0-4	.000	0-0	.000	0	0	0	2.3	3	1	1	0	0	0	5.0
vs NNU-M	11/24/18		13	3-8	.375	2-4	.500	0-0	.000	0	2	2	2.2	3	1	4	0	1	8	5.6
Totals		0	76	11-34	.324	6-19	.316	0-0	.000	3	8	11	2.2	11	7	10	2	5	28	5.6

Portla	anc	I S	tate	Car	eer	Sta	tisti	ics																	
Year	GP	GS	Min	Avg	FG	FGA	Pct	3FG	3FA	Pct	FT	FTA	Pct	Off	Def	Tot	Avg	PF	DQ	Ast	TO	Blk	Stl	Pts	Avg
2018-19	5	0	76	15.2	11	34	.324	6	19	.316	0	0	.000	3	8	11	2.2	11	0	7	10	2	5	28	5.6



23 • RASHAAD GOOLSBY
JR • JC • Forward • 6-7 • 195
Phoenix, AZ • Cesar Chavez HS
Phoenix College

CAREER HIGHS

Points 4	vs. Willamette, 11/17/18
Rebounds 7	vs. Northwest Nazarene, 11/24
FG Made1	three times
FG Attempted 4	three times
3-pt FG Made 0	
3-pt FG Attempts _ 2	twice
FT Made 2	vs. Willamette, 11/17/18
FT Attempted 2	vs. Willamette, 11/17/18
Assists 2	vs. UC Riverside, 11/10/18
2	vs. Willamette, 11/17/18
Steals 3	vs. Willamette, 11/17/18
Blocked Shots 1	at Oregon, 11/6/18
Turnovers 1	three times
Minutes 20	vs. Willamette, 11/17/18



COACH PEERY SAYS: "Rashaad is another guy who really fits how we play. He can play multiple positions. I am excited for what he can become as he learns what we do."

2018-19 • JUNIOR SEASON

Played in all five games... season-high seven rebounds against Northwest Nazarene.

BEFORE PORTLAND STATE

Played two seasons at Phoenix College... was the Arizona Community College Athletic Conference Player of the Year in 2017-18... also named first team NJCAA Division 2 All-American, first team NABC NJCAA Division 2 All-American, first team All-NJCAA Division 2 Region 1 and first team All-ACCAC... averaged 18.0 points, 9.0 rebounds, 3.6 assists and 2.1 blocked shots per game... shot .539 from the field and .776 at the free throw

line... in conference games, he averaged 20.0 points and shot .572 from the field... Phoenix College was 24-8 overall... as a freshman, he averaged 7.0 points, 4.8 rebounds, 2.1 assists and 2.1 blocked shots... shot .455 from the field and .659 at the line... the team was 25-7 overall.

Played basketball at Cesar Chavez High School where he earned first team All-Conference honors.

PERSONAL INFORMATION

Son of Willie Goolsby and Evone Brock... born August 19, 1997... has two sisters, Shakorah and Symone... majoring in Business Administration: Human Resources... hobbies are playing video games and watching movies... would like to play professional basketball.

			To	tal	3-Poin	ters	Free tl	rows		Rebou	nds								
Opponent	Date	gs mi	n fg-fga	pct	3fg-fga	pct	ft-fta	pct	off	def	tot	avg	pf	а	t/o	blk	stl	pts	avg
at Oregon	11/06/18	19	0-4	.000	0-1	.000	0-0	.000	2	1	3	3.0	3	1	1	1	0	0	0.0
UC RIVERSIDE	11/10/18	16	1-2	.500	0-0	.000	0-0	.000	0	1	1	2.0	1	2	0	0	2	2	1.0
WILLAMETTE	11/17/18	20	1-4	.250	0-2	.000	2-2	1.000	1	3	4	2.7	1	2	1	0	3	4	2.0
vs UCSB	11/23/18	15	1-4	.250	0-2	.000	0-0	.000	1	2	3	2.8	4	0	0	1	0	2	2.0
vs NNU-M	11/24/18	15	0-1	.000	0-0	.000	0-0	.000	1	6	7	3.6	1	0	1	0	1	0	1.6
Totals		0 85	3-15	.200	0-5	.000	2-2	1.000	5	13	18	3.6	10	5	3	2	6	8	1.6

Portla	nd	Si	tate	Car	eer	Sta	tisti	CS																	
Year G	GP	GS	Min	Avg	FG	FGA	Pct	3FG	3FA	Pct	FT	FTA	Pct	Off	Def	Tot	Avg	PF	DQ	Ast	TO I	Blk	Stl	Pts	Avg
2018-19	5	0	85	17.0	3	15	.200	0	5	.000	2	2	1.000	5	13	18	3.6	10	0	5	3	2	6	8	1.6



32 • FILIP FULLERTON FR • HS • Forward • 6-9 • 215 Hillsboro, OR • Southridge HS

CAREER HIGHS

Points 2	vs. Willamette, 11/17/18
Rebounds 3	vs. Willamette, 11/17/18
FG Made1	vs. Willamette, 11/17/18
FG Attempted 1	vs. Willamette, 11/17/18
3-pt FG Made 0	
3-pt FG Attempts _ 0	
FT Made 0	
FT Attempted 0	
Assists 0	
Steals 0	
Blocked Shots 0	
Turnovers 1	vs. Willamette, 11/17/18
Minutes 7	vs. Willamette, 11/17/18



COACH PEERY SAYS: "Filip is a very skilled young player that I have high expectations for. He will be able to impact a game in many different ways."

2018-19 • FRESHMAN SEASON

Played in two games.


BEFORE PORTLAND STATE

Named second team All-State and first team All-League as a senior at Southridge High School... he was team MVP and was named to the All-Tournament team at the state tournament... part of the first league championship in Southridge High School history... averaged 13 points and nine rebounds per game as a junior... played for Team Fly AAU.

PERSONAL INFORMATION

Son of Susanne and Eric Fullerton... born March 18, 2000... has one brother, Alex, and one sister, Caroline... plans to major in Business Marketing and Spanish... hobbies are biking and music.

				Tota	al I	3-Point	ers	Free th	rows		Rebou	nds								
Opponent	Date	gs	min	fg-fga	pct	3fg-fga	pct	ft-fta	pct	off	def	tot	avg	pf	а	t/o	blk	stl	pts	avg
UC RIVERSIDE	11/10/18		dnp	-	-	-	-	-	-	-	-	-	-	-	-	-	-	-	-	-
WILLAMETTE	11/17/18		7	1-1	1.000	0-0	.000	0-0	.000	0	3	3	3.0	5	0	1	0	0	2	2.0
vs UCSB	11/23/18		dnp	-	-	-	-	-	-	-	-	-	-	-	-	-	-	-	-	-
vs NNU-M	11/24/18		1	0-0	.000	0-0	.000	0-0	.000	0	0	0	1.5	0	0	0	0	0	0	1.0
Totals		0	8	1-1	1.000	0-0	.000	0-0	.000	0	3	3	1.5	5	0	1	0	0	2	1.0



35 • SAL NUHU

JR • JC • Center • 6-8 • 215

Bronx, NY • Taft Educational
Hutchinson (KS) CC

CAREER HIGHS

Points 12	vs. Willamette, 11/17/18
12	vs. Northwest Nazarene, 11/24/18
Rebounds 9	vs. Northwest Nazarene, 11/24/18
FG Made 4	four times
FG Attempted 8	vs. UC Riverside, 11/10/18
3-pt FG Made 0	
3-pt FG Attempts _ 0	
FT Made 4	vs. Willamette, 11/17/18
4	vs. Northwest Nazarene, 11/24/18
FT Attempted 7	vs. Northwest Nazarene, 11/24/18
Assists 1	twice
Steals 1	twice
Blocked Shots 3	vs. UC Riverside, 11/10/18
Turnovers 2	vs. UC Santa Barbara, 11/23/18
Minutes 19	three times



COACH PEERY SAYS: "Sal is a big, long athlete that brings great energy. He can finish on the rim and also protect it. His junior college experience will have him ready for this level."

2018-19 • JUNIOR SEASON

Played in all five games... ranks third in the Big Sky in field goal shooting (.696).. scored in double figures in three straight games... went for 12 points (4-4 FG, 4-7 FT) with nine rebounds and two blocks in a win over Northwest Nazarene.

BEFORE PORTLAND STATE

Played two seasons at Hutchinson (KS) Community College where his team won the National Championship in 2016-17 with a 35-2 record... Hutchinson reached the sweet 16 in 2017-18 with a 29-7 record... averaged 5.5 points and 5.5 rebounds with 54 blocked shots in 15.5

minutes per game as a sophomore... shot .477 from the field and .673 at the line... earned honorable mention All-Conference... averaged 4.7 points and 3.9 rebounds with 39 blocks as a freshman, playing 10.5 minutes per game... shot .505 from the field and .576 at the line.

Competed in basketball at Taft Educational in the Bronx where he was team MVP.

PERSONAL INFORMATION

Son of Abimbola Dodoo... born November 26, 1995... has one brother, Osumanu, and two sisters, Ayisha and Sara... majoring in Communication Studies with a minor in Computer Science... hobbies are ice skating, video games and photography.

				Tota	al	3-Point	ers	Free the	rows		Rebou	nds								
Opponent	Date	gs	min	fg-fga	pct	3fg-fga	pct	ft-fta	pct	off	def	tot	avg	pf	а	t/o	blk	stl	pts	avg
at Oregon	11/06/18		12	0-2	.000	0-0	.000	0-0	.000	1	1	2	2.0	4	0	0	1	0	0	0.0
UC RIVERSIDE	11/10/18		19	4-8	.500	0-0	.000	1-4	.250	3	2	5	3.5	1	1	0	3	1	9	4.5
WILLAMETTE	11/17/18		16	4-4	1.000	0-0	.000	4-5	.800	1	1	2	3.0	2	1	1	0	0	12	7.0
vs UCSB	11/23/18		19	4-5	.800	0-0	.000	3-6	.500	2	4	6	3.8	4	0	2	0	0	11	8.0
vs NNU-M	11/24/18		19	4-4	1.000	0-0	.000	4-7	.571	2	7	9	4.8	3	0	1	2	1	12	8.8
Totals		0	85	16-23	.696	0-0	.000	12-22	.545	9	15	24	4.8	14	2	4	6	2	44	8.8

Porti	and	l S	tate	Car	eer	Sta	tisti	ics																	
Year	GP	GS	Min	Avg	FG	FGA	Pct	3FG	3FA	Pct	FT	FTA	Pct	Off	Def	Tot	Avg	PF	DQ	Ast	TO	Blk	Stl	Pts	Avg
2018-19	5	0	85	17.0	16	23	.696	0	0	.000	12	22	.545	9	15	24	4.8	14	0	2	4	6	2	44	8.8

Nov. 6 • Matthew Knight Arena, Eugene, OR

#14 OREGON 84, PORTLAND STATE 57

Portland State 57 • 0-1

			Total	3-Ptr		Rel	oour	ıds							
##	Player		FG-FGA	FG-FGA	FT-FTA	Off	Def	Tot	PF	TP	Α	TO	Blk	Stl	Min
04	RUMEL, Brendan	f	3-5	0-0	3-4	2	1	3	2	9	1	1	0	0	26
10	McCOY, Robert	f	2-4	0-2	1-1	2	1	3	2	5	0	0	1	1	14
13	ORME, Jamie	f	5-10	0-2	1-3	4	1	5	3	11	1	1	0	0	23
00	BROWN, Derek	g	2-6	1-3	1-2	2	5	7	4	6	0	0	1	1	18
03	WOODS, Holland	g	5-16	1-9	2-4	1	2	3	0	13	3	4	0	0	35
01	NUGA, Michael		2-7	2-6	0-0	0	0	0	2	6	1	1	0	0	10
11	STRICKLAND, Deante		1-9	1-7	2-2	2	2	4	3	5	1	1	0	1	26
22	WILLIAMS, Juwan		1-10	0-5	0-0	2	2	4	2	2	0	2	0	2	16
23	GOOLSBY, Rashaad		0-4	0-1	0-0	2	1	3	3	0	1	1	1	0	19
35	NUHU, Sal		0-2	0-0	0-0	1	1	2	4	0	0	0	1	0	12
	Team					7	0	7							
	Totals		21-73	5-35	10-16	25	16	41	25	57	8	11	4	5	199

FG % 1st Half: 11-34 22.4% 2nd half: 10-39 25.6% Game: 21-73 28.8% 3FG % 1st Half: 4-19 21.1% 2nd half: 1-16 6.3% Game: 5-35 14.3% FT % 1st Half: 3-6 50.0% 2nd half: 7-10 70.0% Game: 10-16 62.5% Deadhall

Oregon 84 • 1-0

٠.,	cgon o r v r o														
			Total	3-Ptr		Rel	boun	ds							
##	Player		FG-FGA	FG-FGA	FT-FTA	Off	Def	Tot	PF	TP	Α	TO	Blk	Stl	Min
13	Paul White	f	5-8	2-3	3-6	0	3	3	2	15	1	1	1	0	33
14	Kenny Wooten	f	2-5	0-0	0-0	0	2	2	1	4	1	1	3	0	19
01	Bol Bol	С	4-12	0-0	4-5	3	9	12	4	12	1	4	3	1	23
03	Payton Pritchard	g	6-7	1-1	9-9	2	1	3	1	22	3	5	0	1	31
04	Ehab Amin	g	2-6	0-1	0-0	1	5	6	3	4	1	1	1	0	21
00	Will Richardson		2-2	0-0	3-4	0	0	0	1	7	1	0	0	0	8
10	Victor Bailey Jr.		2-4	1-2	2-2	0	1	1	1	7	1	0	0	1	27
24	Abu Kigab		1-1	0-0	1-2	0	2	2	2	3	3	2	0	1	21
33	Francis Okoro		3-5	0-0	4-5	3	3	6	3	10	0	0	0	0	17
54	Will Johnson		0-0	0-0	0-0	0	0	0	0	0	0	0	0	0	1
	Team					1	2	3							
	Totals		27-50	4-7	26-33	10	28	38	18	84	12	14	8	4	201

FG % 1st Half: 16-26 61.5% 2nd half: 11-24 45.8% Game: 27-50 54.0% 3FG % 1st Half: 3-6 50.0% 2nd half: 1-1 100.0 Game: 4-7 57.1% FT % 1st Half: 10-12 83.3% 2nd half: 16-21 76.2% Game: 26-33 78.8% Deadball Rebounds 4,1

Technical fouls: Portland State-None. Oregon-None. Attendance: 8212

Score by periods	1st	2nd	Total
Portland State	29	28	57
Oregon	45	39	84

Last FG - PSU 2nd-00:57, UO 2nd-01:49. Largest lead - PSU by 3 1st-18:32, UO by 27 2nd-02:14. PSU led for 04:04. UO led for 33:40. Game was tied for 02:16.

Off 2nd Fast T/O Chance Break Bench 15 15 7 13 8 12 16 27 Points PSU 24 42 UO

Score tied - 5 times. Lead changed - 6 times.

Nov. 10 • Viking Pavilion at the Peter W. Stott Center, Portland, OR

T. I. J. D.

Total 3-Ptr

PORTLAND STATE 71, UC RIVERSIDE 64

UC Riverside 64 ● 0-2

			Total	3-PLF		Rei	ouri	us							
##	Player		FG-FGA	FG-FGA	FT-FTA	Off	Def	Tot	PF	TP	Α	TO	Blk	Stl	Min
25	McRae, Callum	С	3-4	0-0	4-6	0	4	4	1	10	1	5	0	1	15
32	Dijkstra, Menno	С	2-4	0-0	0-0	2	4	6	2	4	0	2	0	0	29
02	Gilliam, Jordan	g	4-11	2-5	1-4	1	2	3	4	11	8	7	1	1	34
13	Rwahwire, Eric	g	3-7	2-5	2-2	0	5	5	3	10	1	3	0	1	26
15	Martin, Dikymbe	g	3-10	1-4	3-4	1	3	4	4	10	2	3	0	1	37
00	Elkaz, Dragan		3-7	3-7	2-2	0	1	1	5	11	0	2	0	0	23
11	Watson, Zac		1-1	0-0	1-2	0	2	2	1	3	3	1	2	0	27
22	Pickett, Dominick		2-3	1-2	0-0	0	2	2	2	5	0	1	0	0	9
	Team					3	4	7							
	Totals		21-47	9-23	13-20	7	27	34	22	64	15	24	3	4	200

FG % 1st Half: 14-22 63.6% 2nd half: 7-25 28.0% Game: 21-47 44.7% 3FG % 1st Half: 5-9 55.6% 2nd half: 4-14 28.6% Game: 9-23 39.1% FT % 1st Half: 3-4 75.0% 2nd half: 10-16 62.5% Game: 13-20 65.0% Deadball Rebounds

Rehounds

Portland State 71 • 1-1

##	Player	FG-FGA	FG-FGA	FT-FTA	Off	Def	Tot	PF	TP	Α	TO	Blk	Stl	Min
04	RUMEL, Brendan f	5-7	0-0	0-0	1	2	3	1	10	0	3	0	0	21
10	McCOY, Robert f	3-6	1-4	0-2	2	2	4	5	7	0	3	0	1	21
13	ORME, Jamie	3-8	0-3	5-8	1	2	3	4	11	1	0	0	2	19
00	BROWN, Derek	4-7	0-1	4-7	0	6	6	3	12	3	0	0	1	23
03	WOODS, Holland	3-9	0-2	2-4	0	3	3	3	8	6	3	0	2	33
01	NUGA, Michael	2-3	1-2	1-2	1	1	2	1	6	0	0	0	0	12
11	STRICKLAND, Deante	0-6	0-4	1-2	1	0	1	1	1	1	1	0	1	21
22	WILLIAMS, Juwan	2-3	1-2	0-0	0	2	2	1	5	1	1	2	1	15
23	GOOLSBY, Rashaad	1-2	0-0	0-0	0	1	1	1	2	2	0	0	2	16
35	NUHU, Sal	4-8	0-0	1-4	3	2	5	1	9	1	0	3	1	19
	Team				3	2	5				1			
	Totals	27-59	3-18	14-29	12	23	35	21	71	15	12	5	11	200

FG % 1st Half: 16-36 44.4% 2nd half: 11-23 47.8% Game: 27-59 45.8% 3FG % 1st Half: 3-11 27.3% 2nd half: 0-7 0.0% Game: 3-18 16.7% FT % 1st Half: 1-4 25.0% 2nd half: 13-25 52.0% Game: 14-29 48.3%

Deadball Rebounds

Officials: Nate Harris, Klaus Endrissat, Justin Shamion Technical fouls: UC Riverside-None. Portland State-None. Attendance: 1424

Score by periods	1st	2nd	Total
UC Riverside	36	28	64
Portland State	36	35	71

Last FG - UCR 2nd-00:10, PSU 2nd-02:21. Largest lead - UCR by 5 1st-03:32, PSU by 10 2nd-00:35. UCR led for 13:00. PSU led for 21:50. Game was tied for 05:10.

2nd Fast Chance Break Bench 6 4 19 14 10 23 Off T/O 10 30

Score tied - 7 times. Lead changed - 11 times.

Nov. 17 • Viking Pavilion at the Peter W. Stott Center, Portland, OR

PORTLAND STATE 125, WILLAMETTE 61

Willamette 61

		lotal	3-Ptr		Rei	oour	ıds							
##	Player	FG-FGA	FG-FGA	FT-FTA	Off	Def	Tot	PF	TP	Α	TO	Blk	Stl	Min
00	Jenkins, Jordan *	5-8	1-1	4-4	2	2	4	3	15	3	4	1	2	28
01	Callan, Trent *	1-2	0-1	1-2	0	3	3	0	3	4	5	0	1	29
05	Roberts, Caleb *	2-5	2-5	1-2	0	1	1	1	7	1	3	1	1	20
12	Barba, Alec *	2-5	2-5	1-2	1	2	3	1	7	0	3	0	0	12
32	Walker, CJ *	1-6	0-0	1-2	1	3	4	3	3	0	3	0	0	24
02	Stubbs, Joshua	0-0	0-0	0-0	0	0	0	0	0	0	0	0	0	1
10	Streett, Dylan	0-0	0-0	0-0	0	0	0	0	0	1	0	0	0	3
20	Eaglesmith, Justus	6-17	5-14	0-0	0	1	1	3	17	2	4	0	1	27
23	Watts, Jonathan	1-6	0-0	3-4	0	3	3	1	5	0	4	1	2	25
24	Hicks, Charles	0-1	0-1	0-0	0	0	0	0	0	0	0	0	0	3
34	Huntington, Will	0-0	0-0	0-0	1	0	1	0	0	0	1	0	0	4
50	Sutherland, Jeff	0-1	0-0	0-2	0	0	0	2	0	1	1	0	0	11
52	Peterson, Ryan	0-1	0-0	4-4	0	2	2	3	4	2	1	0	0	13
	Team				1	4	5							
	Totals	18-52	10-27	15-22	6	21	27	17	61	14	29	3	7	200

FG % 1st Half: 10-26 38.5% 2nd half: 8-26 30.8% Game: 18-52 34.6% 3FG % 1st Half: 5-15 33.3% 2nd half: 5-12 41.7% Game: 10-27 37.0% FT% 1st Half: 1-2 50.0% 2nd half: 14-20 70.0% Game: 15-22 68.2% Deadball Rebounds

Portland State 125 • 2-1

			rotai	. 3-Ptr		. Kei	ooun	as .							
##	Player		FG-FGA	FG-FGA	FT-FTA	Off	Def	Tot	PF	TP	Α	TO	Blk	Stl	Min
00	BROWN, Derek	*	3-9	1-4	0-0	2	2	4	2	7	4	4	0	3	20
03	WOODS, Holland	*	7-12	2-4	6-6	0	1	1	0	22	4	0	0	7	25
04	RUMEL, Brendan	*	3-5	0-0	1-1	2	0	2	0	7	0	1	0	0	16
10	McCOY, Robert	*	3-8	2-5	3-4	5	7	12	2	11	1	1	1	0	20
13	ORME, Jamie	*	8-14	1-5	2-3	5	8	13	3	19	3	0	2	2	24
01	NUGA, Michael		9-11	2-3	2-2	2	3	5	1	22	1	0	0	1	21
11	STRICKLAND, Deante		2-8	2-6	0-1	0	1	1	1	6	5	3	0	4	15
22	WILLIAMS, Juwan		5-8	3-4	0-0	1	2	3	2	13	4	2	0	1	16
23	GOOLSBY, Rashaad		1-4	0-2	2-2	1	3	4	1	4	2	1	0	3	20
32	FULLERTON, Filip		1-1	0-0	0-0	0	3	3	5	2	0	1	0	0	7
35	NUHU, Sal		4-4	0-0	4-5	1	1	2	2	12	1	1	0	0	16
	Team					0	2	2							
	Totals		46-84	13-33	20-24	19	33	52	19	125	25	14	3	21	200

FG % 1st Half: 25-43 58.1% 2nd half: 21-41 51.2% Game: 46-84 54.8% 3FG % 1st Half: 8-16 50.0% 2nd half: 5-17 29.4% Game: 13-33 39.4% FT % 1st Half: 12-13 92.3% 2nd half: 8-11 72.7% Game: 20-24 83.3% Deadball Rebounds 2

Officials: Kevin Brill, Dan Church, Davis Torgerson Technical fouls: Williamette-None. Portland State-None. Attendance: 1010 Counting game for Portland State. Exhibition game for Willamette.

Score by periods	1st	2nd	Total
Willamette	26	35	61
Portland State	70	55	125

Last FG - WU 2nd-03:25, PSU 2nd-01:16. Largest lead - WU None, PSU by 64 2nd-01:16. WU led for 00:00. PSU led for 38:53. Game was tied for 01:07.

Off 2nd Fast T/O Chance Break 11 7 0 44 30 12 PSU

Score tied - 0 times. Lead changed - 0 times.

Nov. 23 • Vandal Holiday Hoops Showcase, Century Link Arena, Boise, ID **UC SANTA BARBARA 76, PORTLAND STATE 69**

Portland State 69 • 2-2

Fortiana State 05 v 2-2															
			Total	3-Ptr		Rel	boun	ds							
##	Player		FG-FGA	FG-FGA	FT-FTA	Off	Def	Tot	PF	TP	Α	TO	Blk	Stl	Min
00	BROWN, Derek	*	3-5	1-2	2-3	3	1	4	5	9	1	4	0	0	18
03	WOODS, Holland	*	2-6	0-2	7-9	1	3	4	4	11	2	2	0	0	35
04	RUMEL, Brendan	*	1-4	0-0	1-2	1	1	2	4	3	0	1	0	0	10
10	McCOY, Robert	*	1-7	0-4	5-6	3	2	5	4	7	1	2	0	1	21
13	ORME, Jamie	*	4-10	1-5	2-3	4	5	9	5	11	0	1	0	1	21
01	NUGA, Michael		5-12	1-2	2-3	1	1	2	1	13	1	3	2	0	25
11	STRICKLAND, Deante		1-4	0-2	0-0	0	1	1	2	2	2	0	0	1	20
22	WILLIAMS, Juwan		0-5	0-4	0-0	0	0	0	3	0	1	1	0	0	16
23	GOOLSBY, Rashaad		1-4	0-2	0-0	1	2	3	4	2	0	0	1	0	15
35	NUHU, Sal		4-5	0-0	3-6	2	4	6	4	11	0	2	0	0	19
	Team					1	4	5							
	Totals		22-62	3-23	22-32	17	24	41	36	69	8	16	3	3	200

FG % 1st Half: 12-31 38.7% 2nd half: 10-31 32.3% Game: 22-62 35.5% 3FG % 1st Half: 1-6 16.7% 2nd half: 2-17 11.8% Game: 3-23 13.0% FT % 1st Half: 9-11 81.8% 2nd half: 13-21 61.9% Game: 22-32 68.8%

UCSB 76 • 4-1

		Total	3-Ptr		Rel	ooun	ds							
##	Player	FG-FGA	FG-FGA	FT-FTA	Off	Def	Tot	PF	TP	Α	TO	Blk	Stl	Min
01	Davis, Armond *	7-14	2-6	4-6	1	5	6	2	20	2	0	0	0	35
02	Blackmon, Jarriesse *	4-6	0-0	2-2	5	4	9	2	10	3	1	3	2	28
03	McLaughlin, JaQuori *	3-9	0-3	4-8	0	3	3	1	10	5	3	0	2	32
04	Ramsey, Devearl *	1-9	0-3	7-8	0	4	4	3	9	3	2	0	1	35
12	Sow, Amadou *	0-1	0-0	1-4	1	1	2	4	1	0	2	0	0	11
00	Toure, Sekou	3-4	0-1	5-8	1	2	3	3	11	1	2	0	1	20
05	Nagle, Jay	1-3	0-2	0-0	0	0	0	0	2	0	0	0	0	11
10	Kupchak, Maxwell	0-0	0-0	2-2	0	2	2	0	2	0	0	0	0	4
14	Lakoju, Ami	1-1	0-0	1-4	0	1	1	2	3	0	0	0	0	7
34	Moore, Zack	1-2	0-1	0-0	0	0	0	4	2	0	0	0	0	7
35	Idehen, Robinson	3-3	0-0	0-0	1	2	3	4	6	0	2	1	0	10
	Team				2	4	6				1			
	Totals	24-52	2-16	26-42	11	28	39	25	76	14	13	4	6	200

FG % 1st Half: 12-29 41.4% 2nd half: 12-23 52.2% Game: 24-52 46.2% 3FG % 1st Half: 2-11 18.2% 2nd half: 0-5 0.0% Game: 2-16 12.5% FT % 1st Half: 12-21 57.1% 2nd half: 14-21 66.7% Game: 26-42 61.9% Deadball Rebounds 9

Officials: DG NELSON, CHAD SHEPHERD, SCOTT DEBO Technical fouls: Portland State-None. UCSB-None. Attendance:

Score by periods	1st	2nd	Total
Portland State	34	35	69
UCSB	38	38	76

Last FG - PSU 2nd-00:18, UCSB 2nd-01:55. Largest lead - PSU by 7 1st-09:24, UCSB by 13 2nd-13:11. PSU led for 12:41. UCSB led for 24:58. Game was tied for 02:21.

 Off T/O
 2nd Chance
 Fast Break Break 6
 Bench 28

 12
 14
 6
 28

 14
 13
 14
 26
 Points Paint

Score tied - 4 times. Lead changed - 3 times.



Nov. 24 • Vandal Holiday Hoops Showcase, Century Link Arena, Boise, ID

PORTLAND STATE 91, NORTHWEST NAZARENE 75

NNU-M 75 • 5-1

NN	U-M /5 ● 5-1														
			Total	3-Ptr		Rel	boun	ds							
##	Player		FG-FGA	FG-FGA	FT-FTA	Off	Def	Tot	PF	TP	Α	TO	Blk	Stl	Min
03	Megwa,Obi	*	4-11	0-0	3-10	0	1	1	1	11	2	2	0	0	26
14	Diaz,Adalberto	*	2-6	0-2	1-1	1	2	3	4	5	0	3	0	1	15
25	Arms, Adonis	*	5-12	1-3	7-9	1	5	6	3	18	1	5	1	0	22
30	Bezzant, Jayden	*	3-7	0-2	8-8	0	5	5	0	14	1	2	1	1	25
33	Adetunji,Olamilekan	*	2-5	1-1	2-2	3	6	9	3	7	1	0	1	0	15
00	Nelson, James		2-4	1-3	2-3	0	5	5	3	7	2	1	2	3	17
01	Burkett,Jalen		1-4	0-0	0-0	0	1	1	2	2	1	1	0	0	17
04	Prvulj,Nikola		0-1	0-0	0-0	0	0	0	2	0	0	0	0	0	8
05	Franks,Sam		1-2	1-2	0-0	0	0	0	2	3	0	0	0	0	6
12	Roth,Sam		0-3	0-0	0-0	0	3	3	2	0	3	3	0	2	24
20	Wicks,Luke		0-0	0-0	0-0	0	2	2	0	0	1	1	0	0	6
23	White,Felix		0-0	0-0	0-0	0	0	0	1	0	0	0	0	0	5
32	Furgerson,Zac		2-5	0-2	4-5	2	1	3	0	8	1	0	0	0	14
	Team					3	1	4				2			
	Totals		22-60	4-15	27-38	10	32	42	23	75	13	20	5	7	200

FG % 1st Half: 6-30 20.0% 2nd half: 16-30 53.3% Game: 22-60 36.7% 3FG % 1st Half: 1-7 14.3% 2nd half: 3-8 37.5% Game: 4-15 26.7% FT % 1st Half: 10-13 76.9% 2nd half: 17-25 68.0% Game: 27-38 71.1%

Portland State 91 • 3-2

			Total	3-Ptr		Rel	ooun	ds							
##	Player		FG-FGA	FG-FGA	FT-FTA	Off	Def	Tot	PF	TP	Α	TO	Blk	Stl	Min
00	BROWN, Derek	*	6-13	2-4	2-2	3	2	5	5	16	1	2	0	2	28
03	WOODS, Holland	*	5-13	3-6	3-5	0	3	3	4	16	9	0	0	2	34
04	RUMEL, Brendan	*	3-11	0-0	0-0	4	6	10	3	6	0	3	0	0	20
10	McCOY, Robert	*	4-9	2-6	2-4	5	2	7	2	12	1	1	0	3	25
13	ORME, Jamie	*	2-7	0-2	2-6	0	3	3	4	6	0	4	2	1	23
01	NUGA, Michael		6-10	2-4	1-2	1	1	2	3	15	1	1	0	0	17
11	STRICKLAND, Deante		0-0	0-0	0-0	0	0	0	1	0	1	1	0	0	5
22	WILLIAMS, Juwan		3-8	2-4	0-0	0	2	2	3	8	1	4	0	1	13
23	GOOLSBY, Rashaad		0-1	0-0	0-0	1	6	7	1	0	0	1	0	1	15
32	FULLERTON, Filip		0-0	0-0	0-0	0	0	0	0	0	0	0	0	0	1
35	NUHU, Sal		4-4	0-0	4-7	2	7	9	3	12	0	1	2	1	19
	Team					1	2	3				1			
	Totals		33-76	11-26	14-26	17	34	51	29	91	14	19	4	11	200

FG % 1st Half: 16-39 41.0% 2nd half: 17-37 45.9% Game: 33-76 43.4% Deadball 3FG % 1st Half: 6-16 37.5% 2nd half: 5-10 50.0% Game: 11-26 42.3% Rebounds FT % 1st Half: 10-17 58.8% 2nd half: 4-9 44.4% Game: 14-26 53.8% 6

Officials: DG Nelson, Mark Cook, Eric Boyce Technical fouls: NNU-M-None. Portland State-None. Attendance:

Score by periods	1st	2nd	Total
NNU-M	23	52	75
Portland State	48	43	91

| In Off 2nd Fast | Points | Points | NIU-M | 32 | 19 | 9 | 8 | 20 | PSU | 42 | 19 | 13 | 6 | 35 |

Last FG - NNU-M 2nd-00:16, PSU 2nd-01:38. Largest lead - NNU-M None, PSU by 30 2nd-14:52. NNU-M led for 00:00. PSU led for 39:31. Game was tied for 00:29.

PORTLAND STATE VIKINGS TV/RADIO CHART



DEREK BROWN SR • 1V • Guard • 6-0 • 180 Federal Way, WA Auburn Riverside HS **Everett Community College**



MICHAEL NUGA JR • JC • Guard • 6-2 • 180 Toronto, CN Clarkson Academy Eastern Florida JC



MICHAEL MAYHEW HOLLAND WOODS BRENDAN RUMEL Flower Mound, TX Marcus Hill HS Hill (TX) College



SR • 2V • Guard • 6-2 • 190 SO • 1V • Guard • 6-0 • 170 Phoenix, AZ Apollo HS



SO • 1V/RS • Center 6-10 • 240 Tucson, AZ Rincon HS



KYLE GREELEY Salem, OR West Salem HS (redshirt)



ROBERT McCOY FR • HS • Guard • 6-4 • 200 JR • JC • Forward • 6-7 • 195 Chicago, IL Eisenhower HS San Diego CC



DEANTE STRICKLAND SR • 1V • Guard • 5-10 • 180 Portland, OR Central Catholic HS Casper (WY) College)



TREY WOOD Anthem, AZ Anthem HS (redshirt)



JAMIE ORME FR • HS • Forward • 6-9 • 190 SR • 1V • Forward • 6-7 • 200 Seattle, WA O'Dea HS Highline (WA) CC



VONTE CARTER SR • 1V • Guard • 6-2 • 175 Portland, OR Benson Tech Eastern Arizona College



JUWAN WILLIAMS JR • JC • Guard • 6-5 • 215 Houston, TX Fort Bend Travis HS Weber State Panola (TX) CC



RASHAAD GOOLSBY JR • 1V • Forward • 6-2 • 190 Phoenix, AZ Cesar Chavez HS Phoenix College



FILIP FULLERTON Hillsboro, OR Southridge HS



SAL NUHU FR • HS • Forward • 6-9 • 215 JR • JC • Center • 6-8 • 215 Bronx, NY Taft Educational Hutchinson (KS) CC

NAME PRONUNCIATIONS

Vonte Carter: VON-tay • Michael Nuga: NEW-guh • Sal Nuhu: NEW-hoo • Jamie Orme: ORM • Brendan Rumel: RUM-ul • Deante Strickland: DEE-on-tay