

83 Winning Seasons • 30 NCAA Regionals • 17 Conference Titles • 16 NCAA College World Series appearances • 1987 NCAA Champions • 1988 NCAA Champions

SID Contact:

Eric Dolan edolan@stanford.edu 585-260-8322

2017 **SCHEDULE**

2017 SCHEDULE							
Febru	uary	(6-2)					
Fri.	16	at #8 Cal State Fullerton 0-1, L					
Sat.	18	at #8 Cal State Fullerton 1-8, L					
Sun.	19	at #8 Cal State Fullerton 7-6 (11), W					
Thu.	20	Cal Poly5-2, W					
Fri.	24	Kansas 6-0, W					
Sat.	25	Kansas 5-0, W					
Sun.	26	Kansas 4-2, W					
Tue.	28	UC Davis					
Marc							
Thu.	2	Texas 0-4, L					
Fri.	3	Texas 3-2, W					
Sat.	4	Texas5-2 (10), W					
Sun.	5	Texas 2-1, W					
Thu.	9	at Rice 16-6, W					
Fri.	10	at Rice 0-4, L					
Sun.	12	at Rice 2-12, L					
Sun.	12	at Rice2-12, L					
Fri.	24	Utah*0-4, L					
Sat.	25	Utah*6-4, W Utah*5-1, W					
Sun.	26	Long Beach State7-3, W					
Tue.	28						
Fri.	31	#1 Oregon State* 1-3, L					
April		5)					
Sat.	1	#1 Oregon State* 7-15, L #1 Oregon State* 0-7, L					
Sun.	2	#1 Oregon State" 0-7, L					
Tue.	4	Cal 8-4, W					
Thu.	6	at USC*5-7, L					
Fri.	7	at USC*8-3 (10), W					
Sat.	8	at USC*6-3, W					
Tue.	11	at San Jose State9-3, W					
Thu.	13	UCLA* 0-2, L					
Fri.	14	UCLA* 5-3, W					
Sat.	15	UCLA* 6-7 (10), L					
Tue.	18	Cal 6-4, W					
Fri.	21	at #25 Oregon*4-3, W at #25 Oregon*8-5, W					
Sat.	22	at #25 Oregon* 8-5, W					
Sun.	23	at #25 Oregon* 10-4, W					
Tue.	25	Santa Clara 8-2, W					
Thu.	27	#13 Arizona*					
Fri.	28	#13 Arizona* 4-3, W					
Sat.	29	#13 Arizona*3-1, W					
May	(13-2	2)					
Tue.	2	San Jose State4-3, W					
Fri.	5	at Arizona State*7-5, W					
Sat.	6	at Arizona State* 13-8, W					
Sun.	7	at Arizona State* 13-8, W at Arizona State* 6-9, L					
Tue.	9	San Francisco 4-0. W					
Sat.	13	at Cal* 6-5, W					
Sun.	14	at Cal* 8-5, W					
Mon.	15	at Cal* 3-5, L					
Wed.	17	at Santa Clara 15-9, W					
Fri.	19						
Sat.	20	Washington* 8-4, W Washington* 7-5, W					
Sun.	21	Washington*6-5 (10), W					
Thu.	25	at Washington State* 13-2, W					
Fri.	26	at Washington State* 5-3. W					
Sat.	27	at Washington State* 5-3, W at Washington State* 15-1, W					
June							
Thu.	1	Sacramento State 6 p.m.					
Fri.	2	TBA 1 p.m./6 p.m.					
Sat.	3	TBATBA					
		game; All times PST					
r u	-12 (guine, All tilles i Si					

Follow the Cardinal...









On Pintrest

Not really

No. 3 BYU Cougars (37-19, 20-7 WCC) No. 4 Sacramento State Hornets (32-27, 12-12 WAC)

No. 1 Stanford Cardinal (40-14, 21-9 Pac-12) vs.

No. 2 Cal State Fullerton Titans (34-21, 15-9 Big West)

📆 Dates: June 1-5, 2017 📍 Location: Stanford, Calif.

Stadium: Sunken Diamond (4,000)

TV/Web: ESPN3

Radio: KZSU 90.1 FM • **III Live Stats:** ncaa.com/scoreboard/baseball/d1

PROBABLE STARTERS

LHP Kris Bubic (6-6, 3.06 ERA) vs. TBA LHP Andrew Summerville (5-1, 4.09 ERA) vs. TBA LHP Chris Castellanos (8-3, 3.51 ERA) vs. TBA

SERIES **HISTORY**

- Sacramento State
- » Under Coach Marquess, Stanford is 23-13 against the Hornets.
- » These programs last met on April 29, 2009—Stanford won 6-4 at Sunken Diamond.
- » Current Stanford assistant Nicholas Enriquez was a player and assistant under Head Coach Reggie Christiansen during his first year as a head coach at Menlo College.
- **Cal State Fullerton -** (Stanford leads series, 59-46)
- » In the season opening series for both teams, the Titans won 1-0 on Opening Day and took the middle game, 8-1. Stanford rallied from a 6-0 deficit to win 7-6 in 11 innings in the finale.
- » These teams have met each of the past three seasons. Prior to that, the last meeting between these schools was in the 2011 NCAA Regional in Fullerton in 2011—Stanford defeated the eighth-ranked Titans, 1-0. Jordan Pries (7.2 innings) and eventual first round draft pick Chris Reed (1.1) combined for the shutout. Stanford won the Regional the next day with a 14-2 victory over Illinois, but eventually fell in the Super Regional at North Carolina.
- » The season prior, Fullerton ended Stanford's season in the 2010 Fullerton Regional, 6-5.
- » Titans assistant Chad Baum coached Stanford assistant Jon Karcich at Santa Clara.

- » Stanford is 3-1 against the Cougars under Coach Marquess, including a 2-1 victory in the 1981 Austin Regional.
- » These programs last met on April 24, 2012—Stanford won 10-9 at Sunken Diamond.
- » Stanford Director of Baseball Operations Kevin Bills was on the last two postseason teams for the Cougars in 2000 and 2001.

LAST WEEKEND

- Stanford capped the season with its fourth Pac-12 sweep (second on the road).
- In the opener at Washington State on Thursday, Stanford scored two in the first and five in the second for an early 7-0 lead. Matt Winaker and Quinn Brodey each homered in a four-run fifth, and Bubic struck out six en route to a 13-2 victory.
- On Friday, Matt Winaker went 2-for-5 with the game-tying, two-run double in the seventh. He was followed by RBI hits from Nico Hoerner and Quinn Brodey to turn a two-run deficit into a two-run lead. Colton Hock got the save in a 5-3 win.
- 🔽 In the finale, Brandon Wulff hit a three-run homer in a four-run first, and Chris Castellanos allowed just one earned run in seven innings of work. Stanford cruised to a 15-1 win.

UP NEXT

Regional winner will face either Long Beach State, UCLA, Texas or San Diego State in the Super Regional, June 9-12. Stanford would host its first Super since 2003 if it advances.

OUICK FACTS

Stanford Baseball
Seasons (First) 122nd (1894)
College World Series titles2
College WS appearances16
College WS record 40-29 (.580)
NCAA Super Regional appearances9
NCAA Super Regional record 12-8 (.600)
NCAA Regional appearances28
NCAA Regional record 78-28 (.736)
Conference titles17
Winning seasons82
50+ win seasons6
40+ win seasons21
National Player of the Year3
National Freshman of the Year5
National Coach of the Year3
Conference Players of the Year15
All-Americans54
U.S. National Team members33
Olympians7
MLB first-round draft picks25
·

Stanford University

Location	. Stanford, Calif.
Founded	1891
Enrollment	18,136
7,061 undergrad • 1	11,075 graduate
Twitter	@Stanford
Nickname	Cardinal
ColorsCar	dinal and White
Fight Song	All Right Now
President Marc	Tessier-Lavigne

Stanford Athletics

Affiliation	NCAA Division I
Conference	Pacific-12
Twitter	@GoStanford
Athletics director	Bernard Muir
Sport admin	Patrick Dunkley
Dept. phone	650.723.4591
Ticket office	800.STANFORD
Facility	Sunken Diamond
Capacity	4,000
Surface	Bermuda
Dimensions	335-375-400-375-335
Address	641 E. Campus Drive
	Stanford, Calif. 94305

Baseball Support Staff

Director of Baseball Ope	erationskevin Bills
Email	kjbills@stanford.edu
Phone	650.723.4528
Athletic Communication	s ContactEric Dolan
Email	edolan@stanford.edu
Cell	585.260.8322
Twitter	@ejdolan
Academic Advisor	Melissa Schellberg
Athletic Trainer	Tomoo Yamada
Equipment Manager	Ted Hanson
Strength and Condition	ing Hans Straub

Team Information


Record (2016)	. 31-23 (.574)
Pac-12 record (2016)	. 15-15 (.500)
Position players returning/lost)	16/3
Starters (returning / lost)	3/0
Pitchers (returning / lost)	11/4
Newcomers	8

It's Cardinal, Please

Stanford's nickname is always singular: Cardinal. Thanks!

CARDINAL NOTES >

Regional Round Up 🤠



- 2014 and last hosted in 2012. Stanford has won three straight
- Regionals (2011, 2012, 2014). Stanford has won 16 of its 29 Regionals with a record of 86-33 (.723) in Regional play.
- This will be the 16th time Sunken Diamond has served as host to a Regional (Stanford has advanced 12 of the previous 15 times).

Weekend Schedule Thursday, June 1

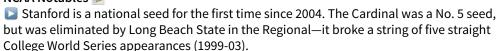
1 p.m. — Game 2: Cal State Fullerton vs. BYU 6 p.m. — Game 1: Stanford vs. Sacramento State Friday, June 2

1 p.m. — Game 3: loser game 1 vs. loser game 2 6 p.m. — Game 4: winner game 1 vs. winner game 2 Saturday, June 3

1 p.m. — Game 5: winner game 3 vs. loser game 4 6 p.m. — Game 6: winner game 4 vs. winner game 5 Sunday, June 4 OR Monday, June 5 1 or 6 p.m. — Game 7, if necessary

- The Cardinal is 49-10 all-time in Regionals on The Farm (.831).
- Stanford has won seven straight Regional games at Sunken Diamond.
- Stanford has not hosted a Super Regional since 2003 (national runner-up).

NCAA Notables 📝



- Stanford holds an all-time record of 139-72 (.659) in 32 postseason appearances.
- In 75 postseason games at Sunken Diamond, Stanford is 61-14 (.813).
- Stanford has made 16 College World Series appearances, most recently in 2008 (finished third), and has won two national championships (1987 and 1988).
- This is the 30th postseason appearance under Coach Marquess, which already includes six NCAA Super Regional titles, 16 NCAA Regional crowns, 14 trips to Omaha and two national titles.

Moving Up IIII

- Junior reliever Colton Hock set the school season saves record on May 9 against San Francisco. He surpassed the record of 13 set 30 seasons ago by Steve Chitren and matched by Jeff Burksch in 2000.
- Hock's 16 saves are tied for most in the nation.
- Recorded 4+ outs in 10 of his 16 saves.
- Hock's 25 career saves ranks second at Stanford behind Chitren's 26 from 1986-89, and is tied for ninth all-time in Pac-12 history.
- Chitren, who recorded the final out of both of Stanford's national championships (1987 and 1988), congratulated Hock after his record was broken.

Stanford Season Saves Leaders Player (Years)

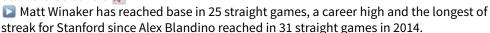
16
13
13

Pac-12 Career Saves Leaders Player (Years)

28

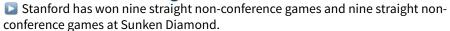
- 8. Ian Hamilton, WSU (14-16)
- 9. Steve Chitren, STAN (86-89) 26 Brian Nichols, USC (85-88) 26
- 11. Kevin Rhoderick, OSU (08-10) 25 Colton Hock (15-17) 25

Stanford Streakers 📈



- Brandon Wulff and Jesse Kuet each have career-high 10-game hit streaks. Freshman Daniel Bakst owns Stanford's longest hit streak this year at 11 games (March 12-April 6).
- Wulff has reached base in 14 straight games.
- D Duke Kinamon (2B) and Nico Hoerner (SS) have started all 54 games together this year.
- Winaker has played in 122 straight games. The last time he did not enter Coach. Marguess' lineup was April 28, 2015 vs. SJSU).
- Junior Quinn Brodey has started 118 consecutive games for the Cardinal last time he was not in starting lineup was May 5, 2015 vs. Santa Clara.
- Stanford has 10+ hits in nine straight games.

Non-Conference Dominance



Stanford finished undefeated in midweek games this year (10-0).



NCAA TOURNAMENT

Tournament	App.	W	L	Pct.
NCAA District/Regionals	32	86	33	.723
NCAA Super Regionals	10	13	10	.565
College World Series	16	40	29	.580
Total	32	139	72	.659

NCAA at Sunken	App.	W	L	Pct.
NCAA Districts	2	2	2	.500
NCAA Regionals	15	49	10	.831
NCAA Super Regionals	5	10	2	.833
Total		61	14	.813

Last National Seed: 2004 (No. 5)
Last Regional Appearance: 2014
Last Super Regional Apperance: 2014
Last College World Series Appearance: 2008

- Most Games: 13 (2008)
- Fewest Games: 2 (1994, 2010)
- Most Wins: 10 (2008)
- Fewest Wins: 0 (1994, 2010)
- Most Losses: 3 (6x, last: 2008)
- Fewest Losses: 1 (1987)
- Longest Winning Streak, Total: 9 (1988-89)
- Longest Winning Streak, Season: 7 (2x, last: 2008)

STANFORD IN THE SHOW

Stanford has four players on Opening Day MLB rosters, and one manager.

Jason Castro	С	Twins
Jed Lowrie	3B	Athletics
Stephen Piscotty	RF	Cardinals
Drew Storen	RHP	Reds
AJ Hinch	Manager	Astros

CARDINAL NOTES >

Stanford Win Totals 🙌

- Stanford's 40 wins are the most since 2012 (41), and the most in a regular season since 2004 (44, finished with 46 overall).
- The Cardinal has won seven in a row and 21 of its last 23 games, including a 16-2 record in its last 18 Pac-12 games.
- Stanford's 21 conference wins are the most since winning the 1998 Pac-8 Southern Division with a 22-8 mark.
- Stanford was the runner-up in the Pac-12—its best finish since 2008.
- Stanford's 11-game win streak from April 18-May 6 was the program's best since 1999. In that span, Stanford won eight straight conference games (first time since 1999).
- Stanford has won 10 straight at home and is 23-7 at Sunken Diamond this year, the most home wins since 26 in 2012. The Cardinal also won 12 straight at home earlier this season in a streak that carried over from the end of the 2016 season.
- Stanford won six straight conference series for the first time since 2008, and swept back-to-back Pac-12 opponents for the first time since 2012 (did so twice this season).
- The Cardinal went 5-0 in Pac-12 road series this year. Overall, Stanford went 8-2 in Pac-12 series and 10-3-1 in 14 series this season.
- Stanford had not won 13 games in one month since posting 15 wins in May of 2003— the Cardinal has now done so in back-to-back months (13-5 in April and 13-2 in May).

Stanford Leaders

- Nico Hoerner had 52 hits in conference play (led Pac-12). His .388 average against Pac-12 competition was second to Oregon State's Nick Madrigal (.392).
- Matt Winaker led the Pac-12 with 35 runs and 34 RBI in conference play (was second with 75 total bases). All eight of Winaker's home runs came against Pac-12 competition (tied for most in the conference).
- Stanford finished first with 311 hits, 74 doubles and .297 average in Pac-12 play.

Stanford Stats III

- A lefty has started 45 straight games for Stanford and all but two this year (senior righty Brett Hanewich started Feb. 18 and Feb. 28). Stanford has used just five starting pitchers this season (Miller, Castellanos, Bubic, Summerville, Hanewich).
- Stanford is 40-8 (.833) this year when scoring a run (0-6 when scoring 0 or less).
- Stanford is 38-5 (.884) this season when scoring more than three runs.
- The Cardinal is 52-5 (.912) when out-hitting its opponent since 2016.
- Stanford, which led the nation with a school record fielding percentage of .983 last season, ranks 15th this year (.979) and is 24-1 when not committing an error this year.
- Stanford is 25-6 (.806) with RHP Kris Bubic as the starting DH.
- ▶ With Brandon Wulff starting in RF, Stanford is 32-8 (.800) and just 8-6 with anyone else.

Closing the Door

- Stanford is 28-0 this year when leading after six innings and 37-0 when tied or leading after seven innings.
- The Cardinal is 24-4 (.857) this season when scoring first, and is 9-2 in one-run games.
- Stanford led the Pac-12 with 23 saves (12 in conference play).

Preseason Prognostications <a>

- Pac-12 coaches correctly picked Stanford to finish second in the conference in 2017.
- Oregon State was correctly selected as the Pac-12 favorite. The Beavers earned 97 points and eight first-place votes, while Stanford garnered two first-place votes and 89 points.

IIN I	HE RANKINGS																
Poll		Pre	2/20	2/27	3/6	3/13	3/20	3/27	4/3	4/10	4/17	4/24	5/1	5/8	5/15	5/22	5/29
Bas	seball America	23	23	22	16	17	17	15	20	18		18	13	10	9	9	9
Col	legiate Baseball News	24	28	25	17	20	20	19				29	13	11	10	8	6
D1E	Baseball.com	18	20	19	12	12	12	11	21	17		20	14	12	11	10	8
NC	BWA	23	22	16	13	16	19	17	23	22	29	20	15	14	11	11	9
Per	fect Game	16	18	17	11	13	13	12	19	16	23	18	13	12	11	11	9
USA	A TODAY Coaches Poll	21	No	poll	14	18	13	14	23	19		20	14	13	10	8	8



IN THE DANKINGS

2017 HONORS/AWARDS

Tristan Beck (#34)

- Golden Spikes Award preseason watch list
- Preseason First-Team All-America Perfect Game
- Preseason Second-Team All-America Baseball America
- Preseason Second-Team All-America College Sports Madness
- Preseason Second-Team All-America d1baseball.com
- Preseason Third-Team All-America Collegiate Baseball News

Kris Bubic (#36)

• Honorable Mention Academic All-Pac-12

Quinn Brodey (#24)

- Golden Spikes Award preseason watch list
- Preseason Third-Team All-America Baseball America
- Preseason Second-Team All-America d1haseball.com
- National Player of the Week (3/6) Collegiate Baseball News
- Pac-12 Player of the Week (3/7)
- Pac-12 Player of the Week (3/14)
- Second-Team Academic All-Pac-12

Chris Castellanos (#39)

• Honorable Mention Academic All-Pac-12

Mikey Diekroeger (#1)

• Honorable Mention Academic All-Pac-12

Colton Hock (#16)

- Golden Spikes Award preseason watch list
- NCBWA Stopper of the Year preseason watch list
- NCBWA Stopper of the Year midseason watch list
- Preseason First-Team All-America Baseball America
- Pac-12 Pitcher of the Week (3/7)
- Honorable Mention Academic All-Pac-12

Nico Hoerner (#4)

• Honorable Mention Academic All-Pac-12

Jack Klein (#2)

• Honorable Mention Academic All-Pac-12

Duke Kinamon (#12)

• Honorable Mention Academic All-Pac-12

Jesse Kuet (#7)

• Pac-12 Player of the Week (5/22)

Andrew Summerville (#17)

- Pac-12 Pitcher of the Week (2/28)
- CoSIDA Academic All-District
- First-Team Academic All-Pac-12

Tyler Thorne (#11)

• Second-Team Academic All-Pac-12

Keith Weisenberg (#15)

• Honorable Mention Academic All-Pac-12

Matt Winaker (#21)

- Pac-12 Player of the Week (5/29)
- Pac-12 Player of the Week (5/1)
- CoSIDA Academic All-District
- Second-Team Academic All-Pac-12

NINE NOTES

Big Milestone

Only five NCAA coaches have reached 1,600 career wins, only four have been Division I coaches, and only three have done it at one school. Coach Marguess is a member of each

Marquess Milestone Wins

1st Career Win Feb. 4, 1977 - vs. USF - 6-1 1,000th Career Win Feb. 9, 2001 - vs. Florida State, 6-2 1,500th Career Win March 4, 2014 - at Cal, 11-1 1,600th Career Win April 4, 2017 - vs. Cal, 8-4

of those exclusive clubs after an 8-4 win over arch rival Cal at Sunken Diamond on April 4.

Augie Garrido (1,975 wins at five schools), Mike Martin (1,937 wins and counting at Florida State), Gordie Gillespie (1,893 wins in Division III) and Gene Stephenson (1,768 wins at Wichita State) are the only coaches to reach the milestone.

#FinalSeas9n 💼

Shortly after the 2016 campaign, head coach Mark Marquess announced that 2017 would be his final season.

- » Became fourth Division I head coach (fifth ever) to win 1,600 games (4/4/17 vs. Cal).
- » Coached 2,500th game at Cal on May 14—fifth ever to sign that many lineup cards.
- » Most wins in Pac-12 history, fourth-most wins in Division I history.
- » Two national championships (1987, 1988), 30 NCAA Tournament berths and 14 CWS.
- » Stanford finished .500 or better in 39 of his 41 seasons.
- » Nine-time conference Coach of the Year, three-time national Coach of the Year.
- » Six 50-win campaigns, 21 years with 40 wins and 37 campaigns with 30 wins.
- Other "9" Notables
- » All his student-athletes get at least one quarter ahead academically by their junior year.
- » Handwrites all his practice schedules.
- » Carries his signature briefcase to the dugout for each game.
- » Baseball student-athletes are responsible for Sunken Diamond groundskeeping.



For the first time in program history, Stanford baseball retired a number. No one will wear No. 9 again after Coach Marquess retires following the 2017 season. The official announcment was made following Marquess' final home game on May 21—Stanford won that day with a walk off single in the 10th inning.

Honoring 9

Colloquially known by his jersey number "9", here are some ways the University and team have honored Coach Marquess this season:

- » Served as football's honorary captain for the weekend and game against Rice (Nov. 26)
- » More than 100 alumni returned to Sunken Diamond for a pregame ceremony to honor Coach Marquess on Feb. 25.
 - » A "9" flag was raised on Feb. 25 and will fly at Sunken Diamond all season.
- » All season ticket prices end in 9, and Two for Tuesday ticket deals went to \$9 (was \$12).
- » May 9 had 1977 theme and ticket prices based on his first season as head coach.
- » Majority of first pitches this season were thrown by Marquess friends and family.
- » Concessions unveiled the Commemorative Coach Marquess cup, available all season.
- » Concessions featured several Coach Marguess combos for \$9.99 all season.
- » Final season logo was created as well as #FinalSeas9n hashtag.
- » Bobblehead and trading card giveaway son May 20.
- » Framed jersey after his last home game, and giant "9" signed by players, co-workers, fans.
- » A video tribute can be seen at bit.ly/NineTributeVideo
- » Personal messages can be sent to Coach Marquess at this link: bit.ly/NineNote
- Several opposing teams also recognized Coach Marquess during Stanford road games.
- » Video tribute at Arizona State and lineup exchange with Athletics Director Ray Anderson, who played under Marquess while he was an assistant coach at Stanford.
 - » Oregon's George Horton gifted a personalized bat signed by the Ducks coaching staff.
 - » San Jose State gifted a framed Spartans No. 9 jersey.
 - » Washington State gifted local signature wine and Cougar Gold Cheese.
- » Santa Clara presented a gift card to Omaha Stakes.
- » Pregame recognition at Cal



2017 ROSTER

No.	Name	Pos.	B/T	Ht.	Wt.	Yr.	Major	Hometown (High School)
1	Mikey Diekroeger	INF	L/R	6-2	195	Jr.	Science, Technology & Society	Woodside, Calif. (Menlo)
2	Jack Klein	OF	R/R	6-2	195	Sr.	Communication	San Francisco, Calif. (St. Ignatius))
3	Daniel Bakst	INF	R/R	6-2	190	Fr.	Undeclared	New York, N.Y. (Poly Prep Country Day School)
4	Nico Hoerner	INF	R/R	5-11	195	So.	Undeclared	Oakland, Calif. (Head Royce)
5	Beau Branton	INF	R/R	5-7	175	Jr.	Mgmt. Science & Engineering	Honolulu, Hawaii (Punahou)
6	Kyle Stowers	OF/LHP	L/L	6-3	200	Fr.	Undeclared	El Cajon, Calif. (Christian)
7	Jesse Kuet	INF	R/R	5-10	190	Jr.	Economics	Huntington Beach, Calif. (Huntington Beach)
8	Bryce Carter	С	L/R	6-1	215	Jr.	Architectural Design	Tulsa, Okla. (Cascia Hall Prep)
10	Maverick Handley	С	R/R	5-10	195	Fr.	Undeclared	Lakewood, Colo. (Mullen)
11	Tyler Thorne	RHP	R/R	6-4	220	Sr.	Science, Technology & Society	Lubbock, Texas (Coronado)
12	Duke Kinamon	INF	R/R	5-11	180	So.	Undeclared	Peachtree City, Ga. (McIntosh)
13	John Henry Styles	LHP	L/L	5-11	180	Jr.	Mgmt. Science & Engineering	Houston, Texas (Episcopal)
14	Alec Wilson	OF	L/L	6-0	195	So.	Undeclared	Cumming, Ga. (West Forsyth)
15	Keith Weisenberg	RHP	R/R	6-5	210	Jr.	Science, Technology & Society	St. Petersburg, Fla. (Osceola)
16	Colton Hock	RHP	R/R	6-5	235	Jr.	Science, Technology & Society	Bloomsburg, Pa. (Bloomsburg)
17	Andrew Summerville	LHP	L/L	6-3	195	Jr.	Mgmt. Science & Engineering	Seattle, Wash. (Lakeside)
19	Will Matthiessen	INF	R/R	6-5	205	Fr.	Undeclared	West Linn, Ore. (West Linn)
21	Matt Winaker	1B/OF	L/L	6-1	200	Jr.	Science, Technology & Society	Alamo, Calif. (San Ramon Valley)
22	Alex Dunlap	Ċ	R/R	6-2	215	Sr.	Science, Technology & Society	The Woodlands, Texas (The Woodlands)
23	Nickolas Oar	OF	R/R	6-1	215	So.	Architectural Design	Pleasant Hill, Calif. (College Park)
24	Quinn Brodey	OF/LHP	L/L	6-1	200	Jr.	Mgmt. Science & Engineering	Los Angeles, Calif. (Loyola)
25	Andrew Daschbach	INF/OF	R/R	6-3	220	Fr.	Undeclared	Atherton, Calif. (Sacred Heart Preparatory)
26	Erik Miller	LHP	L/L	6-5	220	Fr.	Undeclared	Wildwood, Mo. (De Smet Jesuit)
27	Brett Hanewich	RHP	S/R	6-3	240	Sr.	Product Design	Bradenton, Fla. (IMG Academy)
28	Matt Decker	С	R/R	6-4	220	Sr.	Public Policy	Portland, Ore. (Jesuit)
29	Brandon Wulff	OF	R/R	6-1	230	So.	Undeclared	Las Vegas, Nev. (Bishop Gorman)
30	Zach Grech	RHP	R/R	6-0	165	Fr.	Undeclared	Las Vegas, Nev. (Bishop Gorman)
31	Nick Bellafronto	INF	R/R	6-1	230	So.	Undeclared	San Jose, Calif. (Bellarmine)
33	Jack Little	RHP	R/R	6-4	190	Fr.	Undeclared	Las Vegas, Nev. (Bishop Gorman)
34	Tristan Beck	RHP	R/R	6-4	190	So.	Undeclared	Corona, Calif. (Corona)
36	Kris Bubic	LHP	L/L	6-3	220	So.	Communication	San Jose, Calif. (Archbishop Mitty)
37	Luke Sleeper	LHP	L/L	6-4	220	Fr.	Undeclared	Haslett, Mich. (Haslett)
38	Ben Baggett	RHP	R/R	6-0	195	So.	Undeclared	Fayetteville, Ga. (Landmark Christian)
39	Chris Castellanos	LHP	L/L	5-10	190	Sr.	Public Policy	Long Beach, Calif. (Long Beach Poly)
42	Christian Molfetta	С	R/R	5-11	185	So.	Undeclared	Laguna Beach, Calif. (JSerra)

ROSTER BREAKDOWN >

By Class: Freshmen (9), Sophomores (10), Juniors (10), Seniors (6)

By Position: Infield (9), Outfield (8), Catchers (5), Right-Handed Pitchers (8), Left-Handed Pitchers (8)

By State: California (14), Georgia (3), Nevada (3), Texas (3), Florida (2), Oregon (2), Colorado, Hawaii, Michigan, Missouri, New York, Oklahoma, Pennsylvania, Washington

PRONUNCIATION GUIDE

Kris Bubic	boo-bich
Chris Castellanos	Casty-awn-owes
Andrew Daschbach	dash-bock
Mikey Diekroeger	deh-CROW-gurr
Brett Hanewich	HANN-uh-wich
Christian Molfetta	mahl-fett-uh
Keith Weisenberg	Whys-in-burgh
Matt Winaker	WIN-uh-kerr

Coaches	
Mark Marquess	MARR-KWISS
Jon Karcich	CAR-sitch

COACHING STAFF



9 MARK MARQUESS Clarke and Elizabeth Nelson Director of Baseball • 41st season • Stanford '69

- 1,625-876-7 (.649) overall, 648-455 (.587) Pac-12
- Two-time national champion (1987, 1988)
- 1st Career Win (Feb. 4, 1977 vs. USF, 6-1); Win No. 1600 (April 4, 2017 vs. Cal, 8-4) 2. Mike Martin (Florida State)*
- 60 former student-athletes have reached MLB, 52 of those earned their degrees
- Three-time NCAA Coach of the Year, nine-time Pac-10 Coach of the Year
- Head coach of the 1988 gold-medal winning USA Olympic team in Seoul, South Korea

NCAA Division I All-Time Wins Leaders (*= active)

1. Augie Garrido (Multiple) 1,975 48 seasons 2. Mike Martin (Florida State)* 1,937 37th season 3. Gene Stephenson (Wichita State) 1,768 36 seasons

3. Gene Stephenson (Wichita State) 1,768 36 seasons
4. Mark Marquess, (Stanford)* 1,625 41st season



50 RUSTY FILTER Assistant Coach - Eighth season - San Diego State '90 - @CoachFilter50

- Handles Stanford's pitching staff Coached Stanford's Mark Appel to become the No. 1 overall pick in 2014 Cal Quantrill was selected eighth overall last season
- Came to Stanford after 21 years on the campus of San Diego State as both an assistant and student-athlete Mentored Stephen Strasburg while at San Diego State.



20 JON **KARCICH** Assistant Coach • Third season • Santa Clara '10 • @JKarcich6

• Coaches third base • First season as assistant after two years as volunteer • Two-time All-West Coast Conference at Santa Clara • Played three seasons in minors • 2009 MLB Draft - 7th round - Anaheim Angels • Attended Serra High School (same as Barry Bonds and Tom Brady) and was named the San Francisco Chronicle Player of the Year as a senior in 2006 • Players know him for his favorite saying "Do things the easy way and life will be hard, but do things the hard way and life will be easy."



44 NICHOLAS **ENRIQUEZ** <u>Volunteer Assistant Coach • First season • Menlo College '01 • @StanfordCoachE</u>

• Coaches first base • Spent last four seasons as an assistant at San Jose State • Four-year letterman and two-year starter in the infield at Menlo College





1 MIKEY **DIEKROEGER** INF·L/R·6-2·195·Jr.·Woodside, Calif. (Menlo)·Science, Technology and Society

Stanford: Reaggravated shoulder injury, return TBD (day-to-day) • 10 multi-hit games this year • One of 3 Cardinal to start every game in 2016, started all but one this year before injury on May 5 • Led team with 15 doubles (sixth in Pac-12) last year • Two-time Academic All-Pac-12 honorable mention

Mikey Fun Facts: Turned GW triple play in HS playoffs • Brother, Danny, is in Cardinals system • Both brothers were Academic All-Americans at Stanford

Career Highs: HITS - 4 (twice last at Oregon, 4/23/17); RBI - 4 (v. Texas, 3/6/15); RUNS - 4 (vs. USC, 4/2/16); DOUBLES - 2 (four times, last at Oregon, 4/23/17)

MULTI-HIT GMS: 29

Year	avg	gp-gs	ab	r	h	2b	3b	hr	rbi	tb	slg%	bb	hbp	so	gdp	ob%	sf	sh	sb-att	ро	а	е	fld%
2015	.315	31-29	108	18	34	5	2	1	15	46	.426	12	8	12	3	.419	1	0	1-2	28	56	4	.955
2016	.220	54-54	200	30	44	15	1	4	26	73	.365	14	10	31	3	.301	2	0	1-1	39	104	8	.947
2017	.262	39-39	141	16	37	7	1	0	14	46	.326	9	5	31	2	.323	3	0	1-1	29	57	10	.896
TOTAL	.256	124-122	449	64	115	27	4	5	55	165	.367	35	23	74	8	.337	6	0	3-4	96	217	22	.934



2 JACK KLEIN OF • R/R • 6-2 • 195 • Sr. • San Francisco, Calif. (St. Ignatius) • Communication • @jackson25klein

Stanford: Missed 11 games with glove hand injury (wrist), returned on March 25 vs. Utah • Started last 36 • Made college pitching debut with a scoreless inning at No. 8 Fullerton • First career HR vs. Indiana State in 2014 Regional • 2017 Academic All-Pac-12 honorable mention

Jack Fun Facts: Drafted in 33rd Round as a picther by Phillies last year • Does independent research with Professor Jeremy Bailenson in the virtual reality lab at Stanford • Mother and father attended Stanford • Grandfather, Bud Klein, played baseball at Stanford and Klein Field is named after him • Go-to karaoke song is "Fast Car" by Tracy Chapman • Favorite baseball movie is Bull Durham • On his bucket list: cage diving, travel Europe, fly a plane, play the piano

Career Highs: HITS - 3 (3x, last at USC, 4/8/17); RBI - 3 (twice, last vs. Utah, 4/18/15); RUNS - 3 (twice, last vs. Santa Clara, 5/10/16); SB - 2 (five times); MULTI-HIT GMS: 24

Year	avg	gp-gs	ab	r	h	2b	3b	hr	rbi	tb	slg%	bb	hbp	so	gdp	ob%	sf	sh	sb-att	t p	ю	а	е	fld%
2014	.256	27-11	43	13	11	2	0	1	6	16	.372	6	3	6	1	.385	0	5	2-3	3	34	0	0 1.	.000
2015	.217	53-44	157	10	34	8	1	0	16	44	.280	8	4	25	2	.267	3	7	1-2	12	20	3	2 .	.984
2016	.197	53-51	152	25	30	6	0	5	21	51	.336	21	1	23	1	.295	2	10	5-5	15	57	2	1.	.994
2017	.283	42-41	145	17	41	8	0	1	17	52	.359	12	3	25	2	.348	1	5	1-3	11	0	0	1.	.991
TOTAL	.233	175-147	497	65	116	24	1	7	60	163	.328	47	11	79	6	.310	6	27	9-13	42	21	5	4 .	.991
Year	era	w-l	арр	gs	cg	sho	sv	į	ip	h	r e	r b	b so	o 21	b 3k	hr hr		bf I	bavg	wp h	ıbp	bk	sfa	sha
2017	0.00	0-0	1	0	0	0/0	0	1.	0	0	0	0	0 -	1 (0 (0 (4	.000	0	1	0	0	0
TOTAL	0.00	0-0	1	0	0	0/0	0	1.	0	0	0	0	0 -	1 (0 0	0 (4	.000	0	1	0	0	0



3 DANIEL **BAKST** INF • R/R • 6-2 • 190 • Fr. • New York, N.Y. (Poly Prep Country Day School) • Undelcared • @DanielBakst

Stanford: Career-high four hits, three doubles, 3 RBI vs. Washington (5/21/17) • Two hit streaks of 9+ games this year (11-game hit streak, 3/12-4/6) • One start at third base (4/4), all other games at DH • GW 3-RBI double at USC (4/8/17) • First career hit against Kansas (2/25)

High School: Drafted 27th Rd in 2016 MLB Draft by Baltimore Orioles • 2016 New York Gatorade Player of the Year • Perfect Game First-Team Underclass All-American Daniel Fun Facts: Hobbies include guitar, ping pong and tennis • Parents, Anna and Peter, met at Stanford business school

 $\bullet \ \mathsf{Mother} \ \mathsf{played} \ \mathsf{tennis} \ \mathsf{at} \ \mathsf{Purdue} \ \mathsf{and} \ \mathsf{older} \ \mathsf{brother}, \mathsf{Andrew}, \mathsf{is} \ \mathsf{a} \ \mathsf{junior} \ \mathsf{at} \ \mathsf{Stanford}$

Career Highs: HITS - 4 (vs. Washington, 5/21/17); RUNS - 2 (twice, last vs. USF, 5/9/17); RBI - 3 (twice, vs. Washington, 5/21/17); DOUBLES - 3 (vs. Wash, 5/21/17); MULTI-HIT GMS: 12

Year	avg	gp-gs	ab	r	h	2b	3b	hr	rbi	tb	slg%	bb	hbp	so	gdp	ob%	sf	sh	sb-att	ро	а	е	fld%
2017	.317	51-4	180	21	57	15	0	2	33	78	.433	18	2	28	3	.376	5	1	0-0	0	1	0 1	.000
TOTAL	.317	51-4	180	21	57	15	0	2	33	78	.433	18	2	28	3	.376	5	1	0-0	0	1	0 1	.000



4 NICO HOERNER INF • R/R • 5-11 • 195 • So. • Oakland, Calif. (Head Royce) • Undeclared • @nico_hoerner

Stanford: Team-high 20 this year, including 11 gms w/3+ hits • Second-toughest to strike out in Pac-12 (27th nationally) • Hit shy of cycle in back-to-back games at Oregon • Started all 54 this year at SS, and 53 of 54 games last year at 2B • Third on 2016 team in hits (53) & RBI (24) • 2017 Academic All-Pac-12 **High School:** Two-time *Max Preps* California Small Schools Player of the Year • Never missed a game in HS • Two-time all-league in soccer **Nico Fun Facts:** Volunteered at orphanage in Peru • Used to sleep with his bat as a kid • First word was "ball" • Mother graduated from Stanford

Career Highs: HITS - 4 (2x, last at Oregon, 4/22/17); RBI - 3 (vs. UW, 5/20/17); RUNS - 4 (at Oregon, 4/22/17); DOUBLES - 3 (vs. UC Davis, 2/28/17); MULTI-HIT GMS: 34

Year	avg	gp-gs	ab	r	h	2b	3b	hr	rbi	tb	slg%	bb	hbp	so	gdp	ob%	sf	sh	sb-att	ро	а	е	fld%
2016	.254	53-53	209	28	53	8	2	0	24	65	.311	13	1	29	4	.298	2	11	1-3	126	131	4	.985
2017	.315	54-54	235	42	74	17	2	1	33	98	.417	14	5	17	1	.365	1	3	2-3	93	155	7	.973
TOTAL	.2861	07-107	444	70	127	25	4	1	57	163	.367	27	6	46	5	.333	3	14	3-6	219	286	11	.979



5 BEAU **BRANTON** INF • R/R • 5-7 • 175 • Jr. • Honolulu, Hawaii (Punahou) • Management, Science and Engineering • @BeauBranton **Stanford:** Team's go-to situational bunter • Scored tying run in the ninth and caught the final out in six-run comeback win at No. 8 Fullerton (2/26)

High School: All-state as a sophomore and senior • 2014 Interscholastic League of Honolulu batting title (.460) • Led HS league in doubles, slugging, OPS in 2014 • Beau Fun Facts: Born and raised in Saudi Arabia, played for Saudi Arabia in Little League World Series • Spent summer in Japan for Mitsubishi internship • Uncle played football at Hawaii • Voted 'best snaps' on the team • Favorite TV show as a kid was Pokemon • Go-to karaoke song is "Love is an Open Door" from Frozen Career Highs: HITS - 2 (11 times); RBI - 2 (six times); RUNS - 2 (at Oregon, 5/3/15); MULTI-HIT GMS: 11

Year	avg	gp-gs	ab	r	h	2b	3b	hr	rbi	tb	slg%	bb	hbp	so	gdp	ob%	sf	sh	sb-att	ро	а	е	fld%
2015	.220	51-28	168	18	37	4	1	0	23	43	.256	20	2	11	6	.306	3	11	2-4	26	48	9	.892
2016	.300	17-0	20	4	6	0	0	0	1	6	.300	2	0	3	0	.364	0	3	0-1	2	0	0	1.000
2017	.000	12-0	5	1	0	0	0	0	0	0	.000	0	0	1	0	.000	0	2	0-1	2	0	0	1.000
TOTAL	.223	80-28	193	23	43	4	1	0	24	49	.254	22	2	15	6	.305	3	16	2-6	30	48	9	.897



6 KYLE **STOWERS** OF/P·L/L·6-3·200·Fr.·El Cajon, Calif. (Poly Prep Country Day School)·Undelcared

Stanford: First career HR against Kansas (2/24) • Started opening day at No. 8 Cal State Fullerton (2/16/17) • All 8 starts in LF (last April 7) • SF at WSU on Saturday High School: Max Preps Small School All-America as a junior (2015) • Led team to two league championships and one state title • Combined to hit .387, 54 RBI, 10 HR, .493 OBP as junior and senior • Served as captain of baseball and basketball teams in 2015 and 2016

Kyle Fun Facts: Volunteered as umpire at his old Little League

Career Highs: RBI - 2 (at vs. Kansas, 2/24/17)

Year	avg	gp-gs	ab	r	h	2b	3b	hr	rbi	tb	slg%	bb	hbp	so	gdp	ob%	sf	sh	sb-att	ро	а	е	fld%
2017	.105	17-8	38	2	4	1	0	1	4	8	.211	3	0	11	1	.167	1	0	0-0	7	1	1	.889
TOTAL	.105	17-8	38	2	4	1	0	1	4	8	.211	3	0	11	1	.167	1	0	0-0	7	1	1	.889



7 JESSE **KUET** INF • R/R • 5-10 • 190 • Jr. • Huntington Beach, Calif. (Huntington Beach) • Economics • @jesse_kuet008

Stanford: Career-high 10-game hit streak • Started last 13 games at 3B • Started 2-for-19 since replacing Diekroeger and is 18-for-32 (.563) since • 2+ hits in 5 of last 7 games • Walk off single in Coach Marquess' final home game • Career-high four hits, four RBI at Santa Clara (5/17/17) • Also started vs. Long Beach State w/RBI • Pac-12 Player of the Week (5/22) • Started 19 games as a freshman • Made one start last year vs. Kansas & had a SB

Jesse Fun Facts: Plays the ukulele and guitar, and can leran most songs in just minutes • Led Huntington Beach to 2014 Sunset League title • 2009 USA 14-U MVP
• MLB Urban Youth Academy volunteer in Compton • Best Halloween costume was as a bottle of ketchup • Looking for a career in investment banking

Career Highs: HITS - 4 (twice, last at Santa Clara, 5/17/17); RBI - 4 (at Santa Clara, 5/17/17); RUNS - 2 (twice, at Santa Clara, 5/17/17); MULTI-HIT GMS: 7

Year	avg	gp-gs	ab	r	h	2b	3b	hr	rbi	tb	slg%	bb	hbp	so	gdp	ob%	sf	sh	sb-att	ро	а	е	fld%
2015	.239	30-18	88	7	21	1	0	1	7	25	.284	4	4	12	1	.299	1	4	1-1	18	38	4	.933
2016	.143	8-1	7	1	1	0	0	0	0	1	.143	1	0	2	0	.250	0	0	1-1	1	0	1	.500
2017	.354	26-14	65	12	23	2	0	0	10	25	.385	3	2	6	0	.394	1	3	1-1	6	29	3	.921
TOTAL	.281	64-33	160	20	45	3	0	1	17	51	.319	8	6	20	1	.335	2	7	3-3	25	67	8	.920



8 BRYCE **CARTER** C·L/R·6-1·215·Jr.·Tulsa, Okla. (Cascia Hall Prep)·Architectural Design·@BCarter2582

Stanford: Out indefinitely with elbow injury • 22 starts at catcher in 2016 • Started against Utah (3/25)

High School: 2014 Louisville Slugger First Team HS All-American • Over 100 hours of community service during HS • MLB Draft - 40th round - San Diego Padres Bryce Fun Facts: Architectural Design major, made a Finding Nemo pinball machine in ME 101 • Broadway fan and knows nearly every word to Les Miserable, Rent & Phantom of the Opera • Spongebob was his favorite show as a kid • Hates bugs • Wears favorite number • Cereal of choice is Lucky Charms • Texas Rangers fan Career Highs: Hits - 3 (vs. Santa Clara, 5/10/16); RBI - 2 (3x, last vs. Santa Clara, 5/10/16); RUNS - 3 (v. Utah, 4/18/15); RUNNERS CS - 3 (2x, last at Arizona State, 3/28/15)

MULTI-HIT GMS: 10

Year	avg	gp-gs	ab	r	h	2b	3b	hr	rbi	tb	slg%	bb	hbp	so	gdp	ob%	sf	sh	sb-att	ро	а	е	fld%
2015	.156	37-31	96	9	15	1	0	2	6	22	.229	9	1	38	1	.236	0	3	0-0	192	39	3	.987
2016	.273	31-22	77	10	21	6	0	1	13	30	.390	5	1	15	0	.321	1	0	1-2	149	27	0 1	1.000
2017	.111	9-1	9	0	1	0	0	0	0	1	.111	0	0	5	0	.111	0	0	0-0	6	2	0 1	1.000
TOTAL	.203	77-54	182	19	37	7	0	3	19	53	.291	14	2	58	1	.266	1	3	1-2	347	68	3	.993



10 MAVERICK **HANDLEY** C.R/R.5-10.195.Fr..Lakewood, Colo. (Mullen). Undelcared.@maverickhandley

Stanford: Second on team with .395 OBP, leads team with 8 sac bunts • Had a hit in first six career starts (Stanford is 26-5 when he starts) • First career hit against Utah (3/25) • First career multi-hit game vs. Arizona (4/28) • First career RBI in first career start (3/25 vs. Utah) • Made collegiate debut against UC Davis (2/28) High School: First-team all-Colorado (2015, 2016) • First-team all-state (2016) • Frist-team all-conference (2015, 2016) • Hit .461 with six home runs, 33 RBIs as senior Maverick Fun Facts: Wants to major in biomechanical engineering • Wants to be an orthopedic surgeon • Bucket list includes traveling the world, learning an instrument and graduating from Stanford • Favorite cereal is Rice Chex • Favorite baseball movie is Sandlot

Career Highs: Hits - 3 (at Cal, 5/15/17); RBI - 2 (twice, last at Santa Clara, 5/17/17); RUNS - 3 (2x, last at Washington State, 5/25/17); WALKS - 4 (vs. USF, 5/9/17); MULTI-HIT GMS: 4

Year	avg g	gp-gs	ab	r	h	2b	3b	hr	rbi	tb	slg%	bb	hbp	so	gdp	ob%	sf	sh	sb-att	ро	а	е	fld%
2017	.263 3	35-31	99	25	26	9	1	0	13	37	.374	20	3	29	1	.395	2	8	3-3	224	24	4	.984
TOTAL	.263 3	35-31	99	25	26	9	1	0	13	37	.374	20	3	29	1	.395	2	8	3-3	224	24	4	.984



11 TYLER THORNE RHP • 6-4 • 210 • Sr. • Lubbock, Texas (Coronado) • Science, Technology & Society • @tthorne23

Stanford: Set-up man • Next appearance is 100th of his career, most for a Cardinal this century • Career-high five strikeouts, earned win on Senior Day w/5.0 scoreless inn vs. Washington (5/21/17) • Pitched and earned win in Coach Marquess' 1,500th career win, 1,600th career win and final home game • Two-time Academic All-Pac-12 second team • Led Pac-12 with 29 appearances in 2016 • Second on team with three saves in 2015 • Stanford was 5-0 in his five starts in 2014 Tyler Fun Facts: Graduated fourth in his high school class • Played in 2007 Little League World Series and finished as U.S. runner-up • Went as March of the Penguins for Halloween with teammates Griffin Weir, Chris Viall, Cal Quantrill, Tommy Edman and Jack Klein for Halloween • Pittsburgh Pirates fan

Career Highs: IP - 6.2 (at Washington, 5/21/16); STRIKEOUTS - 5 (vs. Washington, 5/21/17) PITCHES - 104 (at Washington, 5/21/17)

Year	era	w-l	арр	gs	cg	sho	sv	ip	h	r	er	bb	so	2b	3b	hr	bf	bavg	wp	hbp	bk	sfa	sha
2014	4.76	2-0	19	5	0	0/0	2	28.1	27	21	15	16	17	2	1	2	130	.248	7	3	0	1	1
2015	5.18	4-0	23	2	0	0/0	0	48.2	49	30	28	32	37	7	2	4	224	.274	1	2	1	4	7
2016	3.38	3-2	29	0	0	0/3	3	45.1	40	23	17	25	34	4	2	1	195	.255	7	4	0	3	6
2017	2.36	4-1	28	0	0	0/2	2	49.2	39	15	13	19	42	4	0	4	207	.217	5	3	1	3	2
TOTAL	3.82	13-3	99	7	0	0/5	7	172.0	155	89	73	92	130	17	5	11	756	.248	20	12	2	11	16



🗕 #GoStanford 🐉



12 DUKE KINAMON INF • R/R • 5-11 • 180 • So. • Peachtree, Ga. (McIntosh) • Undeclared • @DukeKinamon

Stanford: 2017 Academic All-Pac-12 honorable mention • 13 steals is third in Pac-12, most for Stanford since 2009 (Zach Jones, 18) • Career-high five hits (5-for-5) and 5 RBI at Arizona State (5/6/17)

High School: 2015 Perfect Game Honorable Mention All-America • 2015 County and Region Player of the Year • Three-time all-region and all-county first team • Also lettered in football and served as captain • Eighth player in Georgia High School history with seven touchdown passes in a game

Duke Fun Facts: Volunteer at Midwest Food Bank, Field of Hope Baseball Parks, We Care Respite Center and Special Olympics • Favorite show as a kid was Survivor

• Favorite ice cream flavor is peppermint • Uncle, Eric Degraw, played baseball at Stanford and was a member of the 1987 and 1988 national title teams

• Father played football at Air Force, brother boxes at Air Force and sister is a gymnast at Brown

Career Highs: HITS - 5 (at Arizona State, 5/6/17); RBI - 5 (at Arizona State, 5/6/17); DOUBLES - 2 (vs. Utah, 3/25/17); RUNS - 3 (at Rice, 3/9/17); MULTI-HIT GMS: 18

Year	avg	gp-gs	ab	r	h	2b	3b	hr	rbi	tb	slg%	bb	hbp	so	gdp	ob%	sf	sh	sb-att	ро	а	е	fld%
2016	.243	38-26	103	15	25	3	0	2	11	34	.330	5	6	26	2	.313	1	4	2-4	30	2	1	.970
2017	.288	54-54	198	35	57	11	0	3	22	77	.389	17	8	49	3	.364	2	7	13-15	109	174	4	.986
TOTAL	.272	92-80	301	50	82	14	0	5	33	111	.369	22	14	75	5	.347	3	11	15-19	139	176	5	.984



13 JOHN HENRY STYLES LHP • L/L • 5-11 • 180 • Jr. • Houston, Texas (Episcopal) • Management, Science and Engineering • @JHStyles3

Stanford: Pitched at Rice this season • First college app came in hometown of Houston (at Rice), also pitched at Rice this season • Threw 0.2 innings at Texas last season and did not allow a run

High School: 15-2, 110 IP, 1.46 ERA, 126 K during final two HS seasons

John Henry Fun Facts: He and Summerville started co-term (graduate degree) and are on pace to get undergrad degree in three years and grad degree in four years—virtually unheard of for athletes • Grandfather is on Baylor Wall of Honor for football

Career Highs: IP - 1.0 (vs. Utah, 4/19/15); **STRIKEOUTS** - 1 (twice)

Year	era	w-l	арр	gs	cg	sho	sv	ip	h	r	er	bb	so	2b	3b	hr	bf	bavg	wp	hbp	bk	sfa	sha
2015	0.00	0-0	5	0	0	0/0	0	3.0	2	1	0	5	2	0	0	0	15	.250	1	1	0	1	0
2016	0.00	0-0	1	0	0	0/0	0	0.2	1	0	0	0	0	0	0	0	3	.500	0	1	0	0	0
2017	99.00	0-0	1	0	0	0/0	0	0.0	2	1	1	0	0	1	0	0	2	1.000	0	0	0	0	0
TOTAL	2.45	0-0	7	0	0	0/0	0	3.2	5	2	1	5	2	1	0	0	20	.417	1	2	0	1	0



14 ALEC WILSON OF • L/L • 6-0 • 185 • So. • Cumming, Ga. (West Forsyth) • Undeclared • @adubillson

Stanford: Typically a defensive replacement in RF • First career RBI vs. Santa Clara (4/25) • Two of six hits have been extra base hits in late innings • Made first career start vs. Texas (3/4/17) • No AB's in 14 games last year—pinch runner or defensive replacement each time • First career hit against Kansas (2/24/17) **High School:** 2015 all-state • Three-time first-team all-region and all-county (2013, 2014, 2015) • GPA finished third out of 562 in graduating class

Alec Fun Facts: Biggest fear is snakes • Favorite MLB team: Atlanta Braves • Most embarassing baseball moment was forgetting his jersey twice in one weekend when he was 12 • Always played as the Cardinal on video games as a kid\

Career Highs: RBI - 2 (at Washington State, 5/27/17)

Year	avg	gp-gs	ab	r	h	2b	3b	hr	rbi	tb	slg%	bb	hbp	so	gdp	ob%	sf	sh	sb-att	ро	а	е	fld%
2016	.000	14-0	0	3	0	0	0	0	0	0	.000	0	0	0	0	.000	0	0	0-0	0	0	0	.000
2017	.212	41-2	33	6	7	3	0	0	3	10	.303	1	0	17	0	.235	0	1	0-0	20	0	0 1	.000
TOTAL	.212	55-2	33	9	7	3	0	0	3	10	.303	1	0	17	0	.235	0	1	0-0	20	0	0 1	.000



15 KEITH WEISENBERG RHP • R/R • 6-5 • 210 • Jr. • St. Petersburg, Fla. (Osceola) • Science, Technology and Society • @KWeis

Stanford: 2017 Academic All-Pac-12 honorable mention • Earned win with scoreless inning vs. San Jose State • 1.2 scoreless vs. #1 Oregon State (4/1/17) and another scoreless inning vs. Cal (4/4/17) • Earned win v. UC Davis (2.1 scoreless) last season • Pitched 4.2 scoreless at Texas (2/25/16)

High School: Two-time all-state • 9-2, 1.09 ERA, 88 K, 64 IP as a HS senior • 2013 USA Baseball 18-U 40-man roster • 2014 MLB Draft - 38th round - Toronto Blue Jays Keith Fun Facts: Doesn't like baseball movies • Loves spaghetti and meatballs • Tampa Bay Rays fan

Career Highs: IP - 4.2 (at Texas, 2/25/16); STRIKEOUTS -7 (at Texas, 2/25/16); PITCHES - 69 (at Texas, 2/25/16)

<u>Year</u>	era	w-l	app	gs	cg	sho	sv	ip	h	r	er	bb	SO	2b	3b	hr	bf	bavg	wp	hbp	bk	sfa	<u>sha</u>
2015	9.35	1-2	12	3	0	0/0	1	26.0	37	28	27	18	17	6	1	4	127	.363	4	2	0	1	4
2016	3.45	1-0	9	0	0	0/1	0	15.2	9	7	6	11	13	1	0	0	73	.158	5	5	0	0	0
2017	4.43	1-0	16	0	0	0/0	0	20.1	17	11	10	10	17	0	1	2	85	.236	2	3	0	0	0
TOTAL	6.24	3-2	37	3	0	0/1	1	62.0	63	46	43	39	47	7	2	6	285	.273	11	10	0	1	4



16 COLTON **HOCK** RHP • R/R • 6-5 • 235 • Jr. • Bloomsburg, Pa. (Bloomsburg) • Science, Technology and Society • @Hockeye

Stanford: Leads nation with 16 saves • Set school season saves record (original record of 13 set in 1987) • 25 career saves is one off school record, T11th in Pac-12 history • 10 saves of 4+ outs this season (longest is 2.2 inn, twice) • Earned a win and a save in a doubleheader vs. Texas (3/4) • 2017 NCBWA Stopper of the Year midseason watch list • 2016 All-Pac-12 • Two-time Academic All-Pac-12 honorable mention • First college pitch went for HR at Cal

High School: 2014 first team all-state as a pitcher and hitter • First all-state player in Bloomsburg history

Colton Fun Facts: Cutter, curve, fastball • Big Game hunter • Would like to own a company with his brothers • Cereal of choice is Cookie Crisp • Academic focus on nature and environment and has taken classes like Understanding Energy, Air Pollution and Global Warming, and Managing Sustainable Building Projects.

Career Highs: IP - 5.2 (at Texas, 2/25/16); STRIKEOUTS - 8 (at Texas, 2/25/16); PITCHES - 94 (at Texas, 2/25/16)

Year	era	w-l	app	gs	cg	sho	sv	ip	h	r	er	bb	so	2b	3b	hr	bf	bavg	wp	hbp	bk	sfa	<u>sha</u>
2015	5.25	0-2	23	2	0	0/2	3	36.0	36	25	21	20	24	6	0	6	164	.265	7	3	2	1	4
2016	2.03	4-5	27	0	0	0/3	6	57.2	37	17	13	24	61	5	0	2	234	.186	9	2	0	2	7
2017	1.94	6-1	26	0	0	0/2	16	46.1	35	10	10	11	35	6	0	1	181	.211	0	1	1	0	3
TOTAL	2.83	10-8	76	2	0	0/7	25	140.0	108	52	44	55	120	17	0	9	579	.216	16	6	3	3	14



17 ANDREW SUMMERVILLE LHP • L/L • 6-3 • 195 • Jr. • Seattle, Wash. (Lakeside) • Management Science & Engineering • @Asummerville17

Stanford: Stanford is 11-1 in his starts this season • First Team Academic All-Pac-12 and CoSIDA Academic All-District for second straight year • Top 10 in Pac-12 with just 19 walks allowed • Pac-12 Pitcher of the Week (Feb. 28) • Combined on one-hitter w/six no-hit innings in season debut vs. Kansas (2/24/17) • 3-0, 0.95 ERA out of bullpen (28.1 inn) in 2016 • Top 10 in Pac-12 in 2016 in ER, walks, hits allowed • Tied for team lead in wins (4) in 2015

High School: 2014 Washington State 3A Player of the Year • Led Lakeside to first state tourney appearance

Andrew Fun Facts: Starting his co-term (graduate degree) and is on pace to get undergrad degree in three years and grad degree in four years • Only redhead in his immediate family • Strict Paleo diet since high school • Wants to visit every MLB stadium (seen Safeco, Fenway & old Yankee) • Father, Clyde, is a 1972 Stanford grad

Career Highs: IP - 8.2 (at Cal, 5/14/17); STRIKEOUTS - 9 (twice, last at USC, 4/7/17); PITCHES - 122 (at Cal, 5/14/17); four career games over 100 pitches

Year	era	w-l	арр	gs	cg	sho	sv	ip	h	r	er	bb	so	2b	3b	hr	bf	bavg	wp	hbp	bk	sfa	sha
2015	3.38	4-1	15	6	0	0/0	0	32.0	25	15	12	19	33	3	1	2	137	.221	2	0	0	1	4
2016	2.90	5-2	16	7	0	0/1	1	59.0	49	21	19	21	34	13	2	3	242	.230	3	3	3	1	4
2017	4.09	5-1	14	12	0	0/1	0	70.1	77	36	32	19	65	12	1	7	302	.283	4	1	0	1	8
TOTAL	3.51	14-4	45	25	0	0/2	1	161.1	151	72	63	59	132	28	4	12	681	.253	9	4	3	3	16



19 WILL MATTHIESSEN RHP/INF • R/R • 6-5 • 205 • Fr. • West Linn, Ore. (West Linn) • Undeclared • @willmatthiessen

Stanford: Did not allow a run in first 16.2 innings of his career (five appearances) • Made college debut as defensive replacement at 1B (2/16) • Retired all six batters he faced in collegiate pitching debut at No. 8 Fullerton (2/18) • Combined on program's fifth one-hitter (three inning save vs. Kansas, 2/24)

High School: No. 1 ranked third baseman in Oregon and No. 5 overall recruit in Oregon • Served as captain of the baseball and basketball teams as a senior

• Led team to two league titles, four state tournament appearances and state runner-up in 2015

Will Fun Facts: Two uncles rowed for Cal • Grandmother is the No. 1 ranked tennis player in the world for her age group

Career Highs: IP - 4.0 (vs. UC Davis, 2/28/17); STRIKEOUTS - 4 (vs. UC Davis, 2/28/17); PITCHES - 80 (at Arizona State, 5/5/17)

Year	avg	gp-gs	ab	r	h	2b	3b	hr	rbi	tb s	lg%	bb h	nbp	so g	gdp (ob%	sf :	sh	sb-att	t	ро	а	е	fld%
2017	.000	4-0	0	0	0	0	0	0	0	0 .	000	1	0	0	0 1.	000	0	0	0-0		6	0	0 1	.000
TOTAL	.000	4-0	0	0	0	0	0	0	0	0 .	000	1	0	0	0 1.	000	0	0	0-0		6	0	0 1	.000
Year	era	w-l	арр	gs	cg	sho	sv	ip) h	r	er	bb	so	2b	3b	hr	b	f b	avg	wp	hbp	bk	sfa	sha
<u>Year</u> 2017	era 2.52		app	gs 0	cg	sho 0/1	sv	i <u>r</u> 35.2			<u>er</u>	bb		2b		<u>hr</u>			avg 223	wp 2	hbp 1	bk	sfa 3	sha 1



21 MATT WINAKER 1B/OF·L/L·6-1·200·Jr.·Alamo, Calif. (San Ramon Valley) • Undeclared • @mattwinaker

Stanford: Top 10 in Pac-12 in BB, R, SF, OBP, RBI, HR and slugging • Two-time Pac-12 Player of the Week (5/1 and 5/29) • First Cardinal with two home runs in same game in three years (4/6 at USC) • First Cardinal to lead off game with home run since 2010 (4/6 at USC) • All 154 career starts at first base • String of 79 games without an error ended at Rice (3/12) • Led team in walks in 2015 and 2016, also leads this year • Two-time Academic All-Pac-12 • 2017 CoSIDA Academic All-District High School: Also a QB and kicker in high school, and led league in passing yards and touchdowns and was 50-for-50 on field goals and extra points in 2014 Matt Fun Facts: Father, Jeff Winaker '88, and mother, Pam Winaker '87, both attended Stanford University.

Career Highs: HITS - 3 (7x; last vs. Washington State, 5/25/17); HOME RUNS - 2 (at USC, 4/6/17); DOUBLES - 2 (3x, last at USC, 4/7/17); RBI - 4 (2x, last at Washington State, 5/25/17); RUNS - 3 (2x, last at vs. Oregon State, 4/1/17); WALKS - 4 (vs. WSU, 3/24/16); MULTI-HIT GMS: 38

Year	avg	gp-gs	ab	r	h	2b	3b	hr	rbi	tb	slg%	bb	hbp	so	gdp	ob%	sf	sh	sb-att	ро	а	е	fld%
2015	.268	52-49	179	23	48	10	2	2	26	68	.380	31	3	30	4	.383	1	2	1-2	414	29	2	.996
2016	.254	54-51	189	29	48	9	4	1	23	68	.360	28	2	20	2	.356	0	1	0-0	442	27	0 -	000.1
2017	.318	54-54	192	51	61	13	1	8	42	100	.521	39	8	32	1	.441	6	3	3-7	483	13	4	.992
TOTAL	.280	160-154	560	103	157	32	7	11	91	236	.421	98	13	82	7	.395	7	6	4-9	1339	69	6	.996



22 ALEX **DUNLAP** C/OF • R/R • 6-2 • 215 • Sr. • The Woodlands, Texas (The Woodlands) • Science, Technology & Society • @Dunslap15

Stanford: Out with wrist injury since April 14 • Four starts in LF, 21 at catcher • Last year, 9 starts in LF and 31 at catcher • Led 2016 team in average and on-base % • 2016 All-Pac-12 and Academic All-Pac-12 honorable mention

Alex Fun Facts: Spent 2016 summer as a fellow at U.S. Consulate in New Zealand • Contemplating viticulture and studying the process of wine making • Has almost died four times: Got trapped in a river valley after a snow melt in Colorado; nearly slipped while free climbing on the side of a mountain; had a standoff with a wild boar in the woods in Texas; flipped a kayak while exploring these same woods after a they were flooded by a tropical storm. "I'm an outdoorsy type and sometimes

Career Highs: HITS - 5 (at Washington 5/21/16); RBI - 3 (three times, last vs. Arizona State, 4/24/16); RUNS - 2 (eight times, last vs. Washington, 5/21/16); WALKS - 3 (v. San Jose State, 4/28/15); Runners CS - 3 (v. Utah, 4/17/15); MULTI-HIT GMS: 31

Year	avg	gp-gs	ab	r	h	2b	3b	hr	rbi	tb	slg%	bb	hbp	so	gdp	ob%	sf	sh	sb-att	ро	а	е	fld%
2014	.237	37-20	118	5	28	3	0	0	14	31	.263	10	0	16	7	.295	1	2	0-2	37	1	1	.974
2015	.209	47-46	172	13	36	6	0	2	14	48	.279	13	0	31	12	.262	2	3	1-1	209	21	7	.970
2016	.292	50-40	161	19	47	13	0	4	21	72	.447	21	6	36	1	.392	1	2	1-2	214	20	1	.996
2017	.274	25-25	84	8	23	4	0	2	10	33	.393	8	4	21	0	.365	0	0	0-0	167	14	0 .	1.000
TOTAL	.250	159-131	535	45	134	26	0	8	59	184	.344	52	10	104	20	.326	4	7	2-5	627	56	9	.987



🗕 #GoStanford 🍇



23 NICK OAR OF • R/R • 6-1 • 215 • So. • Pleasant Hill, Calif. (College Park) • Architectural Design

Stanford: Out with eye injury • First career hit at UC Davis in 2016

High School: 2015 first-team all-state and all-league • 2014 Perfect Game All-America second team • Ranked 2015 No. 1 outfielder in NorCal by NorCal Preps **Nick Fun Facts:** Drinks a gallon of milk every day • Favorite activity on an off day is mini-golf • Go-to karaoke song is Waterfalls by TLC • Biggest fear is spiders • Dragon Ball Z fan • MLB team is the Boston Red Sox • Favorite movie quote is "You can't handle the truth"

Career Highs: HITS - 1 (at UC Davis, 2/22/16)

Year	avg	gp-gs	ab	r	h	2b	3b	hr	rbi	tb	slg%	bb	hbp	so	gdp	ob%	sf	sh	sb-att	ро	а	е	fld%
2016	.077	5-1	13	0	1	0	0	0	0	1	.077	0	0	5	0	.077	0	0	0-0	0	0	0	.000
TOTAL	.077	5-1	13	0	1	0	0	0	0	1	.077	0	0	5	0	.077	0	0	0-0	0	0	0	.000



24 OUINN **BRODEY** OF/LHP • L/L • 6-1 • 200 • Jr. • Los Angeles, Calif. (Loyola) • Management, Science and Engineering • @QuinnBrodey2

Stanford: 5 GW RBI in sixth inning or later this year • Leads team in HR, RBI, TB • Back-to-back Pac-12 Player of the Week (3/7 & 3/14) • GW inside-the-park HR vs. San Jose State (5/2) • 2 HRs vs. Santa Clara (4/25) • Game-tying, two-run, two-out double in the ninth at Fullerton on Feb. 19 • Two walk offs in 18 hours against Texas (3/4-5/17) • Also had GW inside-the-park HR at Arizona in 2016 • 2016 All-Pac-12 • Two-time Academic All-Pac-12 • Led team in hits, home runs, RBI, TB last season • Two-way player in 2015 with 10 relief appearances

Quinn Fun Facts: 2014 MLB Draft - 37th round -Washington Nationals

Career Highs: HITS - 4 (vs. UC Davis, 2/28/17); RBI - 7 (at Rice, 3/9/17); DOUBLES - 2 (3x, last at San Jose State, 4/11/17) STEALS - 2 (v. Indiana, 2/14/15);

HOME RUNS - 2 (v. Santa Clara, 4/25/17); IP - 2.0 (three times); STRIKEOUTS - 2 (at SJSU, 3/3/15); MULTI-HIT GMS: 41

Year	avg	gp-gs	ab	r	h	2b	3b	hr	rbi	tb	slg%	bb	hbp	so	gdp	ob%	sf	sh	sb-at	t	ро	а	е	fld%
2015	.262	41-28	103	15	27	3	1	1	10	35	.340	12	1	24	1	.345	0	0	4-5		50	2	4	.929
2016	.280	54-54	218	25	61	9	3	7	41	97	.445	9	1	28	4	.302	7	1	2-4		92	3	1	.990
2017	.302	54-54	222	34	67	16	2	8	47	111	.500	22	2	30	3	.364	4	1	3-6	1	106	1	3	.973
TOTAL	.285	149-136	543	74	155	28	6	16	98	243	.448	43	4	82	8	.336	11	2	9-15	2	248	6	8	.969
Year	era	w-l	арр	gs	cg	sho	sv	i	р	h	r e	r b	b so	o 21	b 3k	hr hr		bf	bavg	wp	hbp	bk	sfa	sha
2015	3.48	0-3	10	1	0	0/0	0	10.	1 .	15	11	4 1	0 4	4 2	2 () 1	5	56	.349	4	0	0	0	3
TOTAL	3.48	0-3	10	1	0	0/0	0	10.	1 .	15	11	4 1	0 4	4 2	2 () 1	5	56	.349	4	0	0	0	3



25 ANDREW DASCHBACH INF/OF • R/R • 6-3 • 220 • Fr. • Atherton, Calif. (Sacred Heart Preparatory) • Undeclared

Stanford: Two pinch hits in first two career at-bats (1B, 2B, RBI) • Pinch-hit RBI single, GW run against UCLA (4/14) • 9-3 record when he starts in left

High School: Drafted in 40th round of the 2016 MLB Draft by the Tampa Bay Rays • 2016 MaxPreps Small School State Player of the Year • 2016 Cal-Hi Boys Division

IV State Athlete of the Year • 2016 Rawlings Perfect Game second-team All-American • 2016 Palo Alto Daily News Football Player of the Year

Andrew Fire Facts: Played Jacrosse as a freshman in college instead of baseball + Had a cooking show on high school's TV station • Volunteer at St. Francis of Assiss

Andrew Fun Facts: Played lacrosse as a freshman in college instead of baseball • Had a cooking show on high school's TV station • Volunteer at St. Francis of Assissi Youth Club and The Riekes Center • Father graduated from Stanford in 1984

Career Highs: HITS - 2 (vs. UCLA, 4/14/17); RUNS: 2 (vs. UC Davis, 2/28/17); MULTI-HIT GMS: 1

Year	avg	gp-gs	ab	r	h	2b	3b	hr	rbi	tb	slg%	bb	hbp	so	gdp	ob%	sf	sh	sb-att	ро	а	e fld	l%
2017	.186	28-13	59	7	11	4	0	0	3	15	.254	4	3	20	1	.273	0	1	1-1	21	0	0 1.00	00
TOTAL	.186	28-13	59	7	11	4	0	0	3	15	.254	4	3	20	1	.273	0	1	1-1	21	0	0 1.00	00



26 ERIK **MILLER** LHP • L/L • 6-5 • 220 • Fr. • Wildwood, Mo. (De Smet Jesuit) • Undeclared • @E_Rex23

Stanford: Started last seven Tuesday games (2.05 ERA, Stanford went 7-0) • Threw 4.0 innings in relief (2 ER) and earned win on Saturday at Washington State (5/27) • Earned win with 6.0 shutout inn vs. San Francisco (5/9/17) • One-out save at USC (4/8) • Made collegiate debut in relief with the bases loaded at No. 8 Fullerton • Seven scoreless innings in first career start (vs. Kansas, 2/24)

High School: 2016 Prep Baseball USA Top 25 • 2016 Baseball America USA Top 25 • 2016 U.S. Army Reserve Scholar Athlete • 2015 18U USA Baseball National Team Erik Fun Facts: Wants to major in engineering • Superstition is to not touch the line • On his bucket list: go to a Real Madrid soccer game, visit Bora Bora, go to every MLB Stadium • St. Louis Cardinals fan • Favorite baseball movie is sandlot • Favorite cereal is Honey Bunches of Oats

Career Highs: IP - 7.1 (vs. Texas, 3/4/17); STRIKEOUTS - 6 (at Rice, 3/12/17); PITCHES - 93 (vs. Utah, 3/25/17)

Year	era	w-l	арр	gs	cg	sho	sv	ip	h	r	er	bb	so	2b	3b	hr	bf	bavg	wp	hbp	bk	sfa	sha	
2017	3.49	5-1	16	12	0	0/2	1	56.2	58	25	22	18	32	10	1	2	240	.270	4	4	0	0	3	
TOTAL	3.49	5-1	16	12	0	0/2	1	56.2	58	25	22	18	32	10	1	2	240	.270	4	4	0	0	3	



27 BRETT **HANEWICH** RHP • 6-3 • 240 • Sr. • Bradenton. Fla. (IMG Academy) • Product Design • @BrettHanewich

Stanford: Weekend starter for most of career • 5.1 innings in relief at Arizona State (1 ER) • Earned first career save with 3.0 IP in 16-6 win at Rice (3/9) • Allowed just 1 ER in 4.0 innings and earned win vs. UC Davis (2/28) • 6 inn, 0 ER in last start of 2016 (5/26 v. Ore.) • 7.0 IP, 1 R in Regional elimination game vs. YSU, June 1, 2014

Brett Fun Facts: Sister, Corey '14, played softball at Stanford

Career Highs: IP - 9.0 (twice); STRIKEOUTS - 9 (twice)

Year	era	w-l	арр	gs	cg	sho	sv	ip	h	r	er	bb	so	2b	3b	hr	bf	bavg	wp	hbp	bk	sfa	<u>sha</u>
2014	3.17	4-4	16	14	1	0/0	0	76.2	79	35	27	31	49	16	2	3	345	.275	8	13	0	2	12
2015	4.00	4-6	15	13	1	0/1	0	78.2	62	38	35	49	62	12	2	2	348	.224	15	10	1	2	10
2016	3.92	3-2	11	8	0	0/0	0	43.2	31	22	19	22	30	6	2	0	192	.209	8	17	0	2	3
2017	5.19	2-1	10	2	0	0/0	1	26.0	21	15	15	18	26	2	2	1	123	.216	6	6	0	1	1
TOTAL	3.84	13-13	52	37	2	0/1	1	225.0	193	110	96	120	167	36	8	6	1008	.239	37	46	1	7	26



28 MATT DECKER C.R/R.6-4.220.Sr..Portland, Ore. (Jesuit).Public Policy.@teckdeck28

Stanford: First start of season on Senior Day, scored • Season debut in 2nd game of season at No. 8 Fullerton • 1-3, 2 R in first start at catcher last season (at SJSU) High School: 2014 summer Mat-Su Miners (Alaska): .253, HR, 14 RBI • Two-time first team All-Metro League

Matt Fun Facts: Grandfather played football at Kansas • Studying Public Policy and Condoleezza Rice is his advisor

Career Highs: HITS - 1 (four times); **RUNS** - 2 (twice, last at San Jose State, 3/28/16)

Year	avg	gp-gs	ab	r	h	2b	3b	hr	rbi	tb	slg%	bb	hbp	so	gdp	ob%	sf	sh	sb-att	ро	а	e fld%
2014	.000	1-0	1	0	0	0	0	0	0	0	.000	0	0	1	0	.000	0	0	0-0	0	0	0 .000
2015	.143	7-5	14	3	2	0	0	0	0	2	.143	0	2	7	0	.250	0	1	0-0	34	5	0 1.000
2016	.118	11-4	17	2	2	1	0	0	0	3	.176	2	0	5	0	.211	0	0	0-0	37	3	0 1.000
2017	.000	5-1	7	1	0	0	0	0	0	0	.000	0	0	4	0	.000	0	0	0-0	4	1	0 1.000
TOTAL	.103	24-10	39	6	4	1	0	0	0	5	.128	2	2	17	0	.186	0	1	0-0	75	9	0 1.000



29 BRANDON WULFF OF • 6-1 • 230 • So. • Las Vegas, Nev. (Bishop Gorman) • Undeclared • @brandon wulff

Stanford: Started 22 straight in RF (Stanford is 20-2) • Career-high 10-gm hit streak and 14-gm on-base streaks • Two multi-hit games last wknd at WSU • Career-high 4 RBI vs. USC (4/3/16) • Game-tying RBI w/2 out in 9th at Cal (4/5/16) • First two career hits at Texas (2/28/16) • First career HR vs. Kansas (3/20/16)

Brandon Fun Facts: Skilled pianist, played national anthem on keyboard on May 19 • Has jumped off New Zealand's Sky Tower (629') and Las Vegas' Stratosphere Tower (829') • Wants to design the best rollercoaster in the world • Hates getting slapped on the back • Third-team ABCA/Rawlings High School All-America

Career Highs: HITS - 3 (vs. USC, 4/3/16); RUNS - 3 (at Santa Clara, 5/15/17); RBI - 4 (vs. USC, 4/3/16); MULTI-HIT GMS: 15

Year	avg	gp-gs	ab	r	h	2b	3b	hr	rbi	tb	slg%	bb	hbp	so	gdp	ob%	sf	sh	sb-att	ро	а	е	fld%
2016	.270	28-11	74	8	20	2	0	1	10	25	.338	9	2	17	2	.356	2	1	0-0	8	0	0	1.000
2017	.248	42-40	129	23	32	4	0	6	22	54	.419	14	4	24	1	.340	0	0	2-2	52	2	1	.982
TOTAL	.256	70-51	203	31	52	6	0	7	32	79	.389	23	6	41	3	.346	2	1	2-2	60	2	1	.984



30 ZACH **GRECH** RHP•R/R•6-0•165•Fr.•Las Vegas, Nev. (Bishop Gorman)•Undeclared•@ZGrech

Stanford: Made collegiate debut at No. 8 Fullerton • Last pitched vs. Utah (3/25)

High School: Nevada Division I state champions and Sunset League champions in 2015 • Winning pitcher in 2015 State Championship Game

• Three-time varsity letterman • Team captain for senior season • Nevada All-Academic team

Zach Fun Facts: Was up against Jack Little for Prom King in high school and won • Favorite baseball movie is Moneyball • Volunteered at Miracle League of Las Vegas and Three-Square Food Bank • Wants to major in management science and engineering **Career Highs: PITCHES** - 34 (vs. Texas, 3/2/17)

Year	era	w-l	арр	gs	cg	sho	sv	ip	h	r	er	bb	so	2b	3b	hr	bf	bavg	wp	hbp	bk	sfa	sha
2017	9.00	0-0	3	0	0	0/0	0	3.0	4	4	3	3	1	1	0	0	18	.308	0	1	0	0	1
TOTAL	9.00	0-0	3	0	0	0/0	0	3.0	4	4	3	3	1	1	0	0	18	.308	0	1	0	0	1



31 NICK BELLAFRONTO INF • 6-1 • 230 • So. • San Jose, Calif. (Bellarmine) • Undeclared • @nickbellafronto

Stanford: Did not see action last year as a freshman

High School: 2015 All-Mercury News honorable mention •Two-time all-league

Nick Fun Facts: Has seen Toy Story 27 times • Likes to binge watch Prison Break • Volunteered two years to help disabled children play soccer • Best Halloween costume was as Geico caveman • Role models include his Dad and Derek Jeter • Oakland A's fan



33 JACK **LITTLE** RHP • R/R • 6-4 • 190 • Fr. • Las Vegas, Nev. (Bishop Gorman) • Undeclared • @Jack_Little11

Stanford: Struck out the side in his collegiate debut (1.0 inn at No. 8 Fullerton) • Last appearance at Washington State (5/25/17)

High School: Two-time first-team all-state • Led team to regional and state championships in 2015 • Served as team captain as a senior • Co-valedictorian **Jack Fun Facts:** Was up against Zach Grech for Prom King (Zach won).

 $\textbf{Career Highs: IP} - 1.0 \ (2x, last \ at \ Washington \ State, 5/25/17); \textbf{STRIKEOUTS} - 3 \ (at \ Fullerton, 2/18/17); \textbf{PITCHES} - 32 \ (at \ Washington \ State, 5/25/17); \textbf{STRIKEOUTS} - 3 \ (at \ Fullerton, 2/18/17); \textbf{PITCHES} - 32 \ (at \ Washington \ State, 5/25/17); \textbf{STRIKEOUTS} - 3 \ (at \ Fullerton, 2/18/17); \textbf{PITCHES} - 32 \ (at \ Washington \ State, 5/25/17); \textbf{STRIKEOUTS} - 3 \ (at \ Fullerton, 2/18/17); \textbf{PITCHES} - 32 \ (at \ Washington \ State, 5/25/17); \textbf{STRIKEOUTS} - 3 \ (at \ Fullerton, 2/18/17); \textbf{PITCHES} - 32 \ (at \ Washington \ State, 5/25/17); \textbf{STRIKEOUTS} - 3 \ (at \ Fullerton, 2/18/17); \textbf{PITCHES} - 32 \ (at \ Washington \ State, 5/25/17); \textbf{STRIKEOUTS} - 3 \ (at \ Fullerton, 2/18/17); \textbf{PITCHES} - 32 \ (at \ Washington \ State, 5/25/17); \textbf{STRIKEOUTS} - 3 \ (at \ Fullerton, 2/18/17); \textbf{PITCHES} - 32 \ (at \ Washington \ State, 5/25/17); \textbf{STRIKEOUTS} - 3 \ (at \ Fullerton, 2/18/17); \textbf{PITCHES} - 32 \ (at \ Washington \ State, 5/25/17); \textbf{STRIKEOUTS} - 3 \ (at \ Fullerton, 2/18/17); \textbf{PITCHES} - 32 \ (at \ Washington \ State, 5/25/17); \textbf{STRIKEOUTS} - 3 \ (at \ Fullerton, 2/18/17); \textbf{PITCHES} - 32 \ (at \ Washington \ State, 5/25/17); \textbf{STRIKEOUTS} - 3 \ (at \ Fullerton, 2/18/17); \textbf{PITCHES} - 32 \ (at \ Washington \ State, 5/25/17); \textbf{STRIKEOUTS} - 3 \ (at \ Fullerton, 2/18/17); \textbf{PITCHES} - 32 \ (at \ Washington \ State, 5/25/17); \textbf{STRIKEOUTS} - 3 \ (at \ Fullerton, 2/18/17); \textbf{PITCHES} - 32 \ (at \ Washington \ State, 5/25/17); \textbf{STRIKEOUTS} - 3 \ (at \ Fullerton, 2/18/17); \textbf{PITCHES} - 32 \ (at \ Washington \ State, 5/25/17); \textbf{STRIKEOUTS} - 3 \ (at \ Fullerton, 2/18/17); \textbf{PITCHES} - 32 \ (at \ Washington \ State, 5/25/17); \textbf{STRIKEOUTS} - 3 \ (at \ Fullerton, 2/18/17); \textbf{PITCHES} - 32 \ (at \ Washington \ State, 5/25/17); \textbf{PITCHES} - 32 \ (at \ Washington \ State, 5/25/17); \textbf{PITCHES} - 32 \ (at \ Washington \ State, 5/25/17); \textbf{PITCHES} - 32 \ (at \ Washington \ State, 5/25/17); \textbf{PITCHES} - 32 \ (at \ Washington \ State, 5/25/17); \textbf{PITCHES} - 32 \ (at \ Washington \$

Year	era	w-l	арр	gs	cg	sho	sv	ip	h	r	er	bb	so	2b	3b	hr	bf	bavg	wp	hbp	bk	sfa	sha
2017	23.14	0-0	4	0	0	0/1	0	2.1	5	6	6	5	4	3	0	0	17	.417	1	0	0	0	0
TOTAL	23.14	0-0	4	0	0	0/1	0	2.1	5	6	6	5	4	3	0	0	17	.417	1	0	0	0	0





34 TRISTAN **BECK** RHP • R/R • 6-4 • 190 • So. • Corona, Calif. (Corona) • Undeclared • @t_beck07

Stanford: Has not pitched this season • Allowed 3 or fewer runs in 13 of 14 starts • First three starts vs. Top 25 teams • First Cardinal with 11 K's in a game (vs. ASU) since former No. 1 overall MLB pick Mark Appel in 2013 • Second Stanford freshman since Mike Mussina in 1988 to start Opening Day

Tristan Fun Facts: Threw two no-hitters and a 10-inning, 1-hitter in high school • Mother (1984) and sister, Megan (2010), graduated from Stanford • Selected in the 34th round of the 2015 MLB Draft by the Milwaukee Brewers • First chair alto sax in HS jazz band • Wanted to go to Stanford since the fifth grade when he visited his sister here when she was a student • Anaheim Angels fan • Brother, Brendan, will play baseball at Stanford next year

Career Highs: IP - 8.0 (vs. Washington State, 3/24/16); STRIKEOUTS - 11 (vs. Arizona State, 4/22/16); PITCHES - 108 (vs. Oregon, 5/27/16) Over 100 pitches six times in career

Year	era	w-l	арр	gs	cg	sho	sv	ip	h	r	er	bb	so	2b	3b	hr	bf	bavg	wp	hbp	bk	sfa	sha
2016	2.48	6-5	14	14	0	0/2	0	83.1	60	24	23	26	76	5	1	2	332	.205	4	5	0	1	7
TOTAL	2.48	6-5	14	14	0	0/2	0	83.1	60	24	23	26	76	5	1	2	332	.205	4	5	0	1	7



36 KRIS **BUBIC** LHP • L/L • 6-3 • 220 • So. • San Jose, Calif. (Archbishop Mitty) • Communication • @KrisBubic

Stanford: Stanford has won his last six starts (won all six series) • Sixth in Pac-12 in ERA, seventh in strikeouts • Career-high 7.0 IP in each of last two starts • Carried no-hitter into fifth and had 10 K's in Opening Day Start at No. 8 Fullerton • Career-high 11 K's against Cal Poly (2/23) • Earned save in first collegiate app (2016)

High School: San Jose Mercury News second team (2015) and first team (2014) honoree • 2014 league co-Pitcher of the Year and team MVP • Also played football and was 2014 all-league honorable mention, third-team all-area and Mercury News second team as a kicker

Kris Fun Facts: Aspiring sports broadcaster • Owns a collection of autographs from baseball players, most cherished autograph is one from Willie Mays •

Superstitious about touching base line • 2017 Academic All-Pac-12 honorable mention

Career Highs: IP - 7.0 (3x, last at Washington State, 5/25/17); STRIKEOUTS - 11 (vs. Cal Poly, 2/23/17); PITCHES - 124 (vs. UCLA, 4/13/17)

Year	era	w-l	арр	gs	cg	sho	sv	ip	h	r	er	bb	so	2b	3b	hr	bf	bavg	wp	hbp	bk	sfa	sha
2016	3.26	0-3	21	6	0	0/3	1	47.0	46	23	17	26	38	8	1	1	210	.260	1	1	0	0	6
2017	3.06	6-6	14	14	0	0/0	0	82.1	74	34	28	31	85	12	0	2	353	.241	2	4	0	4	7
TOTAL	3.13	6-9	35	20	0	0/3	1	129.1	120	57	45	57	123	20	1	3	563	.248	3	5	0	4	13



37 LUKE **SLEEPER** LHP·L/L·6-4·220·Fr.·Haslett, Mich. (Haslett)·Undeclared·@L_Sleep_17

High School: 2016 Perfect Game Preseason All-America honorable mention • Three-time all-conference academic team

Luke Fun Facts: Hobbies include golfing and playing basketball • Favorite baseball movie is Bull Durham • Favorite baseball team is the Detroit Tigers • Was thrown out at third base three times in one game in seventh grade • Father, Chuck, was a four-year starting pitcher at Grand Valley State University



38 BEN **BAGGETT** RHP • R/R • 6-0 • 195 • So. • Fayetteville, Ga. (Landmark Christian) • Undeclared • @Ben_Baggett

Stanford: DNP last season due to injury • Fractured foot (Jones fracture) • First surgery unsuccesful in April of 2015 • Had second surgery in August High School: 2015 Perfect Game Honorable Mention All-American • Holds school records for strikeouts in a season and career, and wins • Set state record for strikeouts in a season (116).



39 CHRIS CASTELLANOS LHP • 5-10 • 190 • Sr. • Long Beach, Calif. (Long Beach Poly) • Public Policy

Stanford: Stanford has won 15 of his last 19 starts • 12 strikeouts vs. #13 Arizona (4/29) • Complete game against #1 Oregon State (4/2/17) • Also led team in wins (8) in 2016 and is 16-5 in last two seasons • Top 10 this year in Pac-12 in wins (third) and fewest walks (second) • 0 ER in first 7 collegiate appearances • 7.0 IP, 0 H, 0 ER vs. Cal in 1st career start • 8.0, 8 H, 0 R, 3 K in last start (at Washington State, 5/27/17) • 2017 Academic All-Pac-12 honorable mention

High School: 2012 & 2013 Moore League Pitcher of Year • Threw a perfect game • Poly's all-time leader in strikeouts (243) and wins (25)

Chris Fun Facts: Aspires to work in a MLB front office • Favorite TV shows include That 70's Show, Breaking Bad, Dexter • Los Angeles Dodgers fan

Career Highs: IP - 9.0 (vs. Oregon State, 4/2/17); STRIKEOUTS - 12 (vs. Arizona, 4/29/17); PITCHES - 122 (vs. Arizona, 4/29/17), over 100 pitches eight times this year

Year	era	w-l	app	gs	cg	sho	sv	ip	h	r	er	bb	so	2b	3b	hr	bf	bavg	wp	hbp	bk	sfa	sha
2014	4.12	0-1	22	0	0	0/1	3	24.0	26	14	11	11	15	5	3	1	105	.289	3	1	0	1	2
2015	3.44	2-3	21	6	0	0/1	0	49.2	44	24	19	13	37	11	1	2	213	.230	2	4	1	0	5
2016	3.41	8-2	14	12	0	0/2	0	87.0	97	36	33	15	42	18	2	7	365	.290	1	2	1	3	10
2017	3.51	8-3	14	14	1	0/1	0	89.2	91	46	35	15	53	18	3	6	375	.262	1	2	0	1	10
TOTAL	3.52	18-9	71	32	1	0/5	3	250.1	258	120	98	54	147	52	9	16	1058	.268	7	9	2	5	27



42 CHRISTIAN **MOLFETTA** C·R/R·5-11·180·So.·Laguna Beach, Calif. (JSerra)·Undeclared·@TheCMo 2

Stanford: First career hit (1B) and RBI on Saturday at WSU • Pinch ran, stole a base in first collegiate appearance (vs. Texas, 3/3/17) • GW run in 9's final home game High School: Two-time league champion and all-league selection (first team in 2015) • Named to 2015 Orange County All-Star team • 2015 Trinity League Scholar Athlete of the Year • 2015 Trinity League home run and RBI champion • Four-time JSerra Scholar Athlete Award winner

Christian Fun Facts: Mariah Carey fan • Jersey number is #4 (Lou Gehrig) and #2 (Derek Jeter) • Grew up a Stanford fan • Favorite baseball movie is Moneyball • Father played pro football in Europe and International rugby • Grandfather, Gordon Otter, was a diver at Stanford • Uncle, Roger Crist, played football at Stanford

Year	avg	gp-gs	ab	r	h	2b	3b	hr	rbi	tb	slg%	bb	hbp	so	gdp	ob%	sf	sh	sb-att	ро	а	е	fld%
2017	.500	8-0	2	4	1	0	0	0	1	1	.500	0	0	1	0	.500	0	0	1-1	0	0	0	.000
TOTAL	.500	8-0	2	4	1	0	0	0	1	1	.500	0	0	1	0	.500	0	0	1-1	0	0	0	.000

LAST TIME "

Team	Hitting 9
27 hits	37
26 hits	28
24 hits	26
23 hits	24
27 runs	23
26 runs	21
25 runs	20
20+ runsat Washington State (22-3) • 4.2.11	19
Back-to-Back Shutoutsvs. Kansas (6-0, 5-0) • 2.24.17 • 2.25.17	17
Back-to-Back Shutout Losses2006 at Oregon State (3-0 • 1-0)	16
18 strikeouts	16
15 strikeouts	15
One-HitterSummerville/Mattheissen • vs. Kansas • 2.24.17	15
Two-Hitter	15
Three-Hitter	15
Triple playDiekroeger/Kauppila/Ragira • 4-6-3 • at Oregon State • 5.11.13 Overcame Ninth Inning DeficitTrailed 2-1 • Won 3-2 (10) • vs. Texas • 3.4.17	15
Won on Walk OffJesse Kuet (1B) • vs. Washington (6-5) • 5.21.17	
Lost on Walk Off	Consecu
Extra Innings	16
11-Innings at #8 Cal State Fullerton (W, 7-6) • 2.19.17	12
12-Inningsat #17 Washington (W, 8-7) • 5.21.16	11
	10
Individual	10
7 RBI	10
6 RBIQuinn Brodey • at Rice • 3.9.17	9
5 RBI Duke Kinamon • at Arizona State • 5.6.17 6 hitsLonnie Kauppila • at Washington State • 4.2.11	9
5 hits	9 8
6 runs	8
5 runs	8
10 total bases	0
Hit for cycleBrian Ragira • vs. Santa Clara • 3.22.11	Hit for C
3 home runsEdmund Muth • vs. Louisiana-Lafayette • 6.15.00	Brian Ra
2 home runs	Michael
Back-to-back home runsBrodey (GS) • Dunlap • 4th • at Rice • 3.9.17	Steve So
Two home runs in same inningMichael Taylor (4th) • at USC • 5.26.07	
Game leadoff home run	One-Hit
Inside-the-park home run	Summe: Manship
Inside-the-park grand slam Sean Ratliff • at Arizona State • 4.6.07	Jeff Aust
Grand slamQuinn Brodey • at Rice • 3.9.17	Brian Sa
Shutout	Kyle Pet
Complete game winMarc Brakeman • at Washington State (W, 3-1) • 5.23.15	,
Complete gameChris Castellanos • vs. #1 Oregon State (L, 7-0) • 4.2.17	No-Hitte
16 strikeouts	Chad Hu
15 strikeouts	Jason M
13 strikeouts	Jamie Se
12 strikeouts	Paul Gra
10 strikeouts	Phil Kell
Back-to-back 10 strikeout games . Kris Bubic • at CSF, 2.16.17 • vs. Cal Poly, 2.23.17	Bob Leo
Five errors	Ed Verdu
Four errors Lonnie Kauppila • vs. USC • 3.26.12	
20 putoutsBrian Ragira (21) • vs. California • 5.25.12	
Longest Games (last 20 years)	
18 innings	
18 innings	
15 innings	
15 innings at Santa Clara • 5.9.06 • W, 8-4	

Hitting Streaks (since 1988)

31	Jenrey Hammonds • 1990
28	Troy Paulsen • 1988
26	Carlos Quentin • 2003
	Austin Slater • 2014
24	Tyler Gaffney • 2011-12
	Kenny Diekroeger • 2010
	Brian Hall • 2004
20	Ryan Garko • 2001
	Josh Hochgesang • 1997
	Sam Fuld • 2003
	John Mayberry Jr. • 2003
	Kenny Diekroeger • 2011
	Donny Lucy • 2004
	Danny Putnam • 2004
	Andy Topham • 2001
	Jason Cooper • 2002
	Paul Carey • 1988

Consecutive Winning Streaks (since 1996)

16	vvayne • 1999-2000
12	Romanczuk • 2003
11	Guthrie • 2001-02
	Hochstatter • 2014
10	lglesias • 1996
	Cunningham • 2001-02
	Romanczuk • 2004
	Austin • 1998
	McArdle • 2010-11
	Bruksch • 2002
	Young • 2000
~	

Hit for Cycle (since 1992)

Brian Ragira	vs. Santa Clara • 3.22.11
Michael Taylor	vs. San Jose State • 4.19.05
Steve Soloman	vs California • 5 9 92

One-Hitters (since 1966)

Summerville • Mattheissen	vs. Kansas • 2.24.1
Manship • Cunningham	vs. Santa Clara • 1.26.03
Jeff Austin (7)	vs. Cal State Fullerton • 2.9.9
Brian Sager (6) • Mike Gosling (3)	at California • 2.26.00
Kyle Peterson (8) • Chad Hutchinson (9)	at Cal State Fullerton • 2.2.9

No-Hitters (since 1956)

Chad Hutchinson (5, rain shortened)	at Fresno State (W, 4-0) • 2.1.9
Jason Middlebrook (9)	vs. UCLA (W, 3-0) • 5.8.9
Jamie Sepeda (6) • Wilie Adams (3)	
Paul Grame (9)	vs. Cal State Hayward (W, 8-0) • 2.4.8
Phil Keller (9)	vs. Arizona State (W, 1-0) • 3.23.7
Steve Dunning (9)	vs. Cal Poly Pomona (W, 10-1) • 3.7.6
Bob Leopold (9)	vs. USC (W, 4-0) • 4.14.5
Ed Verdurmen (7)	vs. Pepperdine (W. 11-0) • 4.7.5



#36 Bubic, Kris - 14 appearances (All games)

Date Opponent	GS	IP	Н	R	ER	ВВ	SO	2B	3B	HR	WP	вк н	ВP	IBB Score	W-L	Sv	ERA NP
Feb 16 at Cal State Fullert	*	6.0	2	1	1	2	10	1	0	0	0	0	0	0 0-1	0-1	0	1.50 88
Feb 23 CAL POLY	*	6.2	3	2	2	2	11	0	0	0	0	0	0	0 5-2	1-1	0	2.13 105
Mar 02 TEXAS	*	6.0	6	1	0	2	9	1	0	0	0	0	0	0 0-4	1-2	0	1.45 99
Mar 9 at Rice	*	6.0	8	5	5	1	6	1	0	0	0	0	0	0 16-6	2-2	0	2.92 98
Mar 25 UTAH-1	*	6.1	9	4	4	1	6	0	0	0	0	0	0	0 0-4	2-3	0	3.48 111
Mar 31 OREGON STATE	*	5.2	5	2	2	4	6	3	0	0	0	0	0	0 1-3	2-4	0	3.44 118
Apr 06 at USC	*	3.0	6	6	4	3	3	1	0	1	0	0	0	0 5-7	2-5	0	4.08 80
Apr 13 UCLA	*	6.1	4	2	2	4	2	1	0	0	1	0	3	0 0-2	2-6	0	3.91 124
Apr 21 at Oregon	*	6.1	5	2	2	3	7	1	0	1	0	0	0	0 4-3	3-6	0	3.78 99
Apr 27 ARIZONA	*	7.0	8	2	1	0	4	0	0	0	0	0	0	0 3-2	4-6	0	3.49 118
May 05 at Arizona State	*	3.0	4	1	1	3	2	0	0	0	0	0	0	0 7-5	4-6	0	3.47 57
May 13 at Cal	*	6.0	4	2	2	3	7	1	0	0	0	0	0	0 6-5	4-6	0	3.42 102
May 19 WASHINGTON	*	7.0	3	4	2	3	6	2	0	0	1	0	1	0 8-4	5-6	0	3.35 109
May 25 at Washington Stat	*	7.0	7	0	0	0	6	0	0	0	0	0	0	0 13-2	6-6	0	3.06 104
Totals	14	82.1	74	34	28	31	85	12	0	2	2	0	4	0 68-50	6-6	0	3.06 -

#39 Castellanos, Chris - 14 appearances (All games)

Date Opponent	GS	IP	Н	R	ER	ВВ	SO	2B	3B	HR	WP	BK H	ВP	IBB Sco	re W-L	Sv	ERA NP
Feb 19 at Cal State Fullert	*	4.0	8	6	3	1	3	4	0	0	0	0	0	0 7-6	6 0-0	0	6.75 78
Feb 26 KANSAS	*	6.2	5	1	- 1	- 1	5	2	0	0	0	0	0	0 4-2	2 1-0	0	3.38 108
Mar 04 TEXAS-2	*	7.0	4	1	- 1	0	8	0	- 1	0	0	0	0	0 2-	2-0	0	2.55 102
Mar 12 at Rice-2	*	5.2	2	0	0	- 1	3	1	0	0	0	0	0	0 2-0	3-0	0	1.93 77
Mar 26 UTAH	*	6.1	2	1	- 1	- 1	2	0	0	1	0	0	0	0 5-	4-0	0	1.82 77
Apr 02 OREGON STATE	*	9.0	8	7	3	0	4	0	1	2	1	0	0	0 0-7	⁷ 4-1	0	2.09 111
Apr 08 at USC	*	8.0	9	3	3	1	2	3	0	1	0	0	0	0 6-3	3 5-1	0	2.31 121
Apr 15 UCLA	*	7.1	7	4	4	1	2	1	0	2	0	0	1	1 6-7	7 5-1	0	2.67 106
Apr 23 at Oregon	*	6.2	10	4	4	1	4	4	0	0	0	0	0	0 10-	4 6-1	0	2.97 119
Apr 29 ARIZONA	*	8.0	3	0	0	2	12	0	0	0	0	0	0	0 3-	7-1	0	2.62 122
May 07 at Arizona State	*	2.1	8	8	7	2	1	1	0	0	0	0	0	0 6-9	7-2	0	3.42 59
May 15 at Cal	*	6.1	10	5	4	- 1	2	0	1	0	0	0	0	0 3-	7-3	0	3.61 99
May 21 WASHINGTON	*	4.1	7	5	3	2	2	0	0	Ō	Ō	Ó	Ó	0 6-	7-3	Ō	3.75 75
May 27 at Washington Stat	*	8.0	8	1	1	- 1	3	2	0	0	0	0	1	0 15-	1 8-3	0	3.51 104
Totals	14	89.2	91	46	35	15	53	18	3	6	1	0	2	1 75-	2 8-3	0	3.51 -

#26 Miller, Erik - 16 appearances (All games)

Date	Opponent	GS	IP	H	R	ER	BB	so	2B	3B	HŖ	WP	BK F	IBP		core	W-L	Sv	ERA	NP
Feb 18	at Cal State Fullert		3.2		3	3	3	2		Ŭ	Ĭ	Ŭ	Ŭ	Ŭ		1-8	0-0	Ŭ	7.36	72
Feb 25	KANSAS		7.0	3	Ū	Q	1	4	1	Q	Ū	Q	Q	Ų		5-0	1-0	Ū	2.53	83
Mar 04	TEXAS-1	*	7.1	4	2	2	2	3	1	0	0	0	0	1	0 5	5-2	1-0	0	2.50	91
Mar 12	at Rice-1	*	4.1	8	4	2	1	6	2	1	0	0	0	1	0 2	-12	1-1	0	2.82	90
Mar 25	UTAH-2	*	6.1	6	4	3	3	2	1	0	0	1	0	1	0 6	3-4	1-1	0	3.14	93
Apr 01	OREGON STATE	*	1.2	7	4	4	0	1	1	0	0	0	0	1	0 7	-15	1-1	0	4.15	38
Apr 04	CAL	*	4.0	4	2	2	2	1	1	0	0	0	0	0	0 8	3-4	1-1	0	4.19	48
Apr 08	at USC		0.1	0	0	0	0	0	0	0	0	0	0	0	0 6	3-3	1-1	1	4.15	3
Apr 11	at SJSU	*	3.0	1	0	0	0	1	0	0	0	0	0	0	0 9	9-3	2-1	1	3.82	35
Apr 18	CAL	*	2.0	2	0	0	1	2	0	0	0	1	0	0	0 6	3-4	2-1	1	3.63	27
Apr 21	at Oregon		0.0	- 1	- 1	- 1	- 1	0	0	0	0	0	0	0	0 4	4-3	2-1	1	3.86	9
Apr 25	SANTĂ CLARA	*	3.0	2	- 1	1	0	2	1	0	1	0	0	0	0 8	3-2	2-1	1	3.80	37
May 02	SJSU	*	2.0	2	- 1	- 1	- 1	2	0	0	0	1	0	0	0 4	4-3	2-1	1	3.83	26
May 09	SAN FRANCISCO	*	6.0	2	0	0	2	2	0	0	0	0	0	0	0 4	4-0	3-1	1	3.38	79
May 17	at Santa Clara	*	2.0	3	1	1	1	3	1	0	0	1	0	0	0 1	5-9	4-1	1	3.42	37
	at Washington Stat		4.0	6	2	2	0	1	0	Ō	Ō	0	0	0	0 5	5-3	5-1	1	3.49	56
Totals		12	56.2	58	25	22	18	32	10	Ť	2	4	Ö	4	0 9	5-75	5-1	1	3.49	-

#17 Summerville, Andrew - 14 appearances (All games)

Date	Opponent	GS	IΡ	Н	R	ER	BB	SO	2B	3B	HR	WP	BK F	1BP	IBB	Score	W-L	Sv	ERA	NP
Feb 24	KÄNSAS	*	6.0	0	0	0	4	8	0	0	0	0	0	0	0	6-0	1-0	0	0.00	97
Mar 03	TEXAS	*	7.0	4	2	2	1	9	0	0	0	0	0	0	0	3-2	1-0	0		103
Mar 10	at Rice	*	5.0	8	4	3	1	3	1	0	2	0	0	0	1	0-4	1-1	0	2.50	93
Mar 26	UTAH		0.1	0	0	0	0	0	0	0	0	0	0	0	0	5-1	1-1	0	2.45	1
Mar 28	LONG BEACH ST.	*	4.0	3	2	2	1	2	0	0	2	0	0	0	0	7-3	1-1	0	2.82	59
Apr 01	OREGON STATE		2.2	8	1	1	2	3	0	0	0	0	0	0	0	7-15	1-1	0	2.88	68
Apr 07	at USC	*	5.0	8	3	2	2	9	1	0	0	0	0	0	0	8-3	1-1	0		102
Apr 14	UCLA	*	5.2	8	3	3	1	5	2	0	0	1	0	0	0	5-3	1-1	0	3.28	96
Apr 22	at Oregon	*	6.2	9	3	3	1	5	2	0	1	0	0	0	0	8-5	2-1	0	3.40	108
Apr 28	ARIZONA	*	5.0	3	3	2	3	5	0	0	0	0	0	0	0	4-3	2-1	0	3.42	92
May 06	at Arizona State	*	6.1	8	5	5	0	3	1	1	2	0	0	0	0	13-8	3-1	0	3.86	109
May 14	at Cal	*	8.2	11	5	5	1	6	3	0	0	2	0	0	0	8-5	4-1	0		122
May 20	WASHINGTON	*	6.0	5	4	3	2	4	2	0	0	1	0	1	0	7-5	5-1	0	4.08	98
<u>May 26</u>	at Washington Stat	*	2.0	2	1	1_	0	3	0	0	0	0	0	0	0	5-3	5-1	0	4.09	44
Totals		12	70.1	77	36	32	19	65	12	1	7	4	0	1	1	86-60	5-1	0	4.09	-
																(Table)				



2017 Stanford Baseball Games Summary for Stanford (as of May 28, 2017) (All games)

Score by innings Stanford Opponents	1 32 20	2 44 28	3 31 25	4 40 21	5 32 26	6 32 24	7 46 33	8 26 25	9 11 11	EX 11 1	To	otal 305 214
Record when the content of the conte	40-14 21-9 19-1 23- 17-1 0-0 20-1 20-1	9 7 7 0 6 8				After	r 7 le tı r 8 le tı	railin tie eadin railin tie eadin	gd ggd ggd g	28-0 8-13 4-1 34-0 2-14 3-0 33-1 2-12 4-0		
vs Right s 1-Run 2-Run 5+Run Extra ii	S S S	25-1: 9-2 9-4 12-4 5-:	2 4 4 1				2+	home	ne ru e run	n IS	20-10 13-3 7-1	
Sh Scoring 0- 3-	S	2-9 14-2	9		Op _l		ent 0 1 	_	ne ru	n	28-7 9-3 3-4	
6-	+ run	S	18-3	0					de 0 1 . 2+	erro	r	24-1 10-8 6-5
Opponent 0- 3- 6- 10-	S S	16-2 20-5 4-5 0-2	5 5			٠.	o. mad	1	erro	r	10-9 12-4 18-1	
Scored in 1st Opp. scored Score Opp. score	in 1s es firs	t	15-3 12-3 24-4 16-10	3 4	Out-hit opponent Out-hit by opponent Hits are tied							31-2 6-11 3-1
	ores: 2 -1	3 3-1	2 5-	-	5 6-1	6-		7 4-1		3 -0	9 1-0	10+ 6-0
	t sco 2 -1	res: 3 9-1	4 5-		5 6-1	6 2-		7 0-3		3 -1	9 1-1	10+ 0-2
	3	4 25-1	26		6 28-0	7 34		8 33-1				
	3	4 8-11		5 12	6 8-13	7 2-:		8 2-12				
	r: 3 -2	4 7-2	5 7-	5 ·1	6 4-1	7 3-		8 4-0				
Current winning streak: Longest winning streak: Longest losing streak: 3												

Home attendance : 44648 (30 dates avg = 1488) Away attendance : 36354 (24 dates avg = 1514) Total attendance: 81002 (54 dates avg = 1500)

Starting Lineup By Position (Team W-L record when starter)

PITCHER:		
39 Castellanos, Chris	14	
36 Bubic, Kris 26 Miller, Erik	14	(8-6)
17 Summerville, Andr	12 12	(10-2) (11-1)
27 Hanewich, Brett	2	(1-1)
CATCHER:		· · ·
10 Handley, Maverick	31	
22 Dunlap, Alex 8 Carter, Bryce	21	(13-8) (0-1)
28 Decker, Matt FIRST BASE:	ī	(0-1) (1-0)
FIRST BASE:		
21 Winaker, Matt SECOND BASE:	54	(40-14)
12 Kinamon, Duke	54	(40-14)
THIRD BASE:	٠.	(10 11)
1 Diekroeger, Mikey		(27-12)
7 Kuet, Jesse	14	(12-2) (1-0)
3 Bakst, Daniel SHORTSTOP:	1	(1-0)
4 Hoerner, Nico	54	(40-14)
LEFT FIELD:	20	(24.5)
24 Brodey, Quinn 25 Daschbach, Andre	29 12	(24-5) (9-3)
6 Stowers, Kyle	8	(3-5)
22 Dunlap, Alex	4	(3-1) (1-0)
14 Wilson, Alec	1	(1-0)
CENTER FIELD: 2 Klein, Jack	41	(31-10)
24 Brodey, Quinn	13	(9-4)
RIGHT FIELD:		(-)
29 Wulff, Brandon	40	(32-8)
24 Brodey, Quinn 25 Daschbach, Andre	12 1	(7-5) (0-1)
14 Wilson, Alec	1	(1-0)
DESIGNATED HITTER:	_	` ,
36 Bubic, Kris	31 13	(25-6)
39 Castellanos, Chris 3 Bakst, Daniel	13	(10-3)
17 Summerville, Andr	3	(0-3) (2-1)
27 Hanewich, Brett	2	(1-1) (2-0)
26 Miller, Erik	2	(2-0)



At bats: Runs scored:

TEAM GAME HIGHS

Batting

46 - at Cal State Fullerton (Feb 19, 2017) 16 - at Rice (Mar 9, 2017)

at Washington State (May 27, 2017) Hits: at Rice (Mar 9, 2017) at Santa Clara (May 17, 2017) RBIs: 14 14 (4 times) Doubles: 6 Triples: (7 times) Home runs: Total bases: (8 times) 30 at Washington State (May 27, 2017) at Cal (May 13, 2017) at Rice (Mar 10, 2017) vs UCLA (Apr 14, 2017) Walks: 9 Strikeouts: 14 Sac hits: Sac flies: (5 times) at Rice (Mar 12, 2017) vs Utah (Mar 26, 2017) at Santa Clara (May 17, 2017) Stolen bases: Hit by pitch: Caught stealing: Runners LOB: 3 - at Cal (May 14, 2017) 13 - at Cal (May 13, 2017) Hit into DP: vs Kansas (Feb 24, 2017)

Fielding

at Cal State Fullerton (Feb 19, 2017)
vs Washington (May 21, 2017)
at Cal State Fullerton (Feb 19, 2017) Putouts: Assists: 17 Errors: 3

vs Texas (Mar 04, 2017) 3 at USC (Apr 07, 2017)

Passed balls: (6 times)

DPs turned: at Washington State (May 25, 2017)

Pitchina

Innings pitched: 11.0 - at Cal State Fullerton (Feb 19, 2017)
Runs allowed: 15 - vs Oregon State (Apr 01, 2017)
Earned runs: 13 - vs Oregon State (Apr 01, 2017) at Cal State Fullerton (Feb 18, 2017) vs Cal Poly (Feb 23, 2017) vs Oregon State (Apr 01, 2017) Walks allowed: 15 Strikeouts: Hits allowed: Doubles allowed: (4 times) Triples allowed: (8 times) Homers allowed: vs UCLA (Apr 15, 2017) at Santa Clara (May 17, 2017) vs UC Davis (Feb 28, 2017) vs UCLA (Apr 13, 2017) Wild pitches: 3 Hit batters:

INDIVIDUAL GAME HIGHS

Batting

At bats: (10 times) Hoerner, Nico at Oregon (Apr 22, 2017)
Brodey, Quinn at Arizona State (May 06, 2017)
Kinamon, Duke at Arizona State (May 06, 2017)
Brodey, Quinn at Rice (Mar 9, 2017)
Hoerner, Nico vs UC Davis (Feb 28, 2017)
Bakst, Daniel vs Washington (May 21, 2017) Runs scored: RBIs: Doubles: Bakst, Daniel vs Washington (May 21, 2017) (7 times)
Winaker, Matt at USC (Apr 06, 2017)
Brodey, Quinn vs Santa Clara (Apr 25, 2017)
Brodey, Quinn vs Long Beach St. (Mar 28, 2017)
Handley, Maverick vs San Francisco (May 09, 2017)
Diekroeger, Mikey vs Utah (Mar 25, 2017)
Kinamon, Duke vs UCLA (Apr 14, 2017)
Handley, Maverick at Oregon (Apr 22, 2017)
Handley, Maverick vs Washington (May 20, 2017)
(26 times) Triples: Home runs: Total bases: Walks: Strikeouts Sac hits: Sac flies: Stolen bases: (26 times) (31 times) Daschbach, Andrew at USC (Apr 08, 2017) Winaker, Matt at Santa Clara (May 17, 2017) Wulff, Brandon at Santa Clara (May 17, 2017) Hit by pitch: aught stealing (13 times) Runners LOB: Klein, Jack at Arizona State (May 05, 2017)

Fielding

Winaker, Matt at SJSU (Apr 11, 2017) Putouts: Assists: Errors: Kinamon, Duke vs SJSU (May 02, 2017) Diekroeger, Mikey at Cal State Fullerton (Feb 19, 2017) 9 Passed balls: (6 times)

Pitching

Castellanos, Chris vs Oregon State (Apr 02, 2017)
Castellanos, Chris at Arizona State (May 07, 2017)
Castellanos, Chris at Arizona State (May 07, 2017)
Castellanos, Chris at Arizona State (May 07, 2017)
Summerville, Andrew vs Kansas (Feb 24, 2017)
Bubic, Kris vs Oregon State (Mar 31, 2017)
Bubic, Kris vs UCLA (Apr 13, 2017)
Castellanos, Chris vs Arizona (Apr 29, 2017)
Castellanos, Chris at Cal State Fullerton (Feb 19, 2017)
Castellanos, Chris at Oregon (Apr 23, 2017)
(8 times) ınings pitched: Runs allowed: Earned runs: Walks allowed Strikeouts: Hits allowed: ubles allowed: riples allowed: (8 times) mers allowed: Wild pitches: (5 times) Thorne, Tyler at Arizona State (May 06, 2017) Hanewich, Brett at Arizona State (May 07, 2017) Summerville, Andrew at Cal (May 14, 2017) Hanewich, Brett vs UC Davis (Feb 28, 2017) Hit batters:

Bubic, Kris vs UCLA (Apr 13, 2017)

Multiple Hit Games	2	3	4	5+	Total
4 Hoerner, Nico	9	10	1	-	20
24 Brodey, Quinn	11	4	2	-	17
21 Winaker, Matt	10	6	-	-	16
12 Kinamon, Duke	9	2	1	1	13
3 Bakst, Daniel	11	1	1	-	13
2 Klein, Jack	10	2	-	-	12
1 Diekroeger, Mikey	6	1	3	-	10
29 Wulff, Brandon	8	-	-	-	8
22 Dunlap, Alex	6	1	-	-	7
7 Kuet, Jesse	4	1	1	-	6
10 Handley, Maverick	4	1	-	-	5
25 Daschbach, Andrew	1	-	-	-	1
TEAM	89	29	9	1	128

Hitting Streaks	Longest	Current	_
3 Bakst, Daniel	11	6	
29 Wulff, Brandon	10	10	
7 Kuet, Jesse	10	10	
21 Winaker, Matt	9	6	
4 Hoerner, Nico	8	7	
22 Dunlap, Alex	6	1	
24 Brodey, Quinn	6	3	
12 Kinamon, Duke	6	1	
10 Handley, Maverick	5	1	
2 Klein, Jack	5	2	
1 Diekroeger, Mikey	5	-	
14 Wilson, Alec	2	2	
25 Daschbach, Andrew	2	-	
7 Kuet, Jesse	-	- 1 -	· 1
14 Wilson, Alec	1		· 1
TEAM	44 14	4 3 2	63

Reached Base Streaks	Longest	Current
21 Winaker, Matt	25	25
29 Wulff, Brandon	14	14
3 Bakst, Daniel	11	6
7 Kuet, Jesse	10	10
24 Brodey, Quinn	10	10
12 Kinamon, Duke	9	1
1 Diekroeger, Mikey	9	1
4 Hoerner, Nico	9	8
10 Handley, Maverick	9	3
2 Klein, Jack	7	7
22 Dunlap, Alex	6	4
6 Stowers, Kyle	3	-
25 Daschbach, Andrew	2	-
14 Wilson, Alec	2	2
19 Matthiessen, Will	1	1
42 Molfetta, Christian	1	1
8 Carter, Bryce	1	-



2017 Stanford Baseball Team Game-by-Game for Stanford (as of May 28, 2017) Batting (All games)

Date	Opponent	ab	r	h	rbi	2b	3b	hr	tb	hh	ibb	sb	cs	hbp s	ac	sf	qdp	k	ро	а	е	lob	avg
Feb 16	at Cal State Fullerto	32	Ö	6	0	1	0	0	7	1	0	2	1	0	0	0	0	10	24	5	ŏ	6	.188
Feb 18	at Cal State Fullerto	30	1	5	Ö	1	Ō	Ö	6	2	Ō	0	0	Ö	1	Ō	1	10	24	8	1	5	.177
Feb 19	at Cal State Fullerto	46	7	14	7	6	0	0	20	0	0	0	0	1	0	1	0	7	33	9	3	8	.231
Feb 23	CAL POLY	34	5	10	5	1	0	1	14	4	0	1	0	0	0	0	0	5	27	6	0	9	.246
Feb 24	KANSAS	34	6	11	4	0	0	1	14	2	0	1	0	0	0	0	0	10	27	4	0	6	.261
Feb 25	KANSAS	33	5	11	5	3	0	0	14	2	0	0	0	2	1	1	0	4	27	11	0	10	.273
Feb 26	KANSAS	32	4	9	4	2	0	1	14	0	0	0	0	0	2	0	0	8	27	12	0	6	.274
Feb 28	UC DAVIS	37	8	15	6	6	0	0	21	1	0	2	0	0	2	0	0	6	27	11	0	8	.291
Mar 02	TEXAS	29	0	3	0	0	0	0	3	3	0	0	0	1	0	0	0	10	27	9	1	6	.274
Mar 03	TEXAS	33	3	8	3	2	0	0	10	4	1	0	0	1	0	1	0	6	27	6	0	10	.271
Mar 04	TEXAS	36	5	9	4	1	1	1	15	3	2	1	0	0	0	0	0	5	30	15	0	5	.269
Mar 04	TEXAS	29	2	5	1	0	0	0	5	3	0	0	0	1	0	0	0	3	27	6	3	7	.262
Mar 9	at Rice	45	16	17	14	2	0	2	25	7	0	1	0	2	0	0	0	7	27	9	0	11	.273
Mar 10	at Rice	30	0	3	0	1	0	0	4	2	0	2	0	1	0	0	0	14	24	11	1	6	.262
Mar 12	at Rice	28 27	2	5 8	1	1	0	0	6	5 1	0	3	0	0 1	1	1	0	10 7	22 21	9 10	2	9	.258
Mar 12	at Rice	32			0	1	0	0	9	2	0	0	0	0	0	0	0	10	27	9	1	7	.260 .256
*Mar 25 *Mar 25	UTAH UTAH	37	0	6 13	5	5	0	0	18	3	0	0	1	1	0	1	0	3	27	14	1	12	.262
*Mar 26	UTAH	31	5	10	5	1	0	0	11	6	0	3	1	Ó	0	2	0	3	27	7	Ó	10	.265
Mar 28	LONG BEACH ST.	34	7	10	6	2	1	2	20	4	0	0	1	2	0	0	0	5	27	10	0	9	.266
*Mar 31	OREGON STATE	28	1	4	1	1	Ó	0	5	2	ŏ	Ö	Ö	0	2	1	ő	3	27	12	2	5	.261
*Apr 01	OREGON STATE	35	7	11	7	3	ő	1	17	4	Ö	ő	Õ	1	1	i	Ő	9	27	14	2	8	.264
*Apr 02	OREGON STATE	36	0	9	0	1	ĭ	Ò	12	Ó	Ŏ	ĭ	Ŏ	Ò	Ò	Ò	ĭ	6	27	8	2	9	.263
Apr 04	CAL	31	8	9	8	3	0	Ō	12	5	Ō	1	Ō	1	Ō	Ō	0	3	27	14	0	5	.264
*Apr 06	at USC	33	5	7	5	2	0	2	15	3	0	0	1	0	0	0	1	5	24	11	1	4	.262
*Apr 07	at USC	38	8	13	6	4	0	0	17	3	0	0	1	1	2	1	1	7	30	10	3	7	.266
*Apr 08	at USC	35	6	10	6	3	0	0	13	4	0	1	0	3	0	0	2	3	27	9	1	9	.266
Apr 11	at SJSU	33	9	9	9	2	0	0	11	5	0	1	1	3	1	1	1	4	27	13	1	7	.267
*Apr 13	UCLA	31	0	4	0	0	0	0	4	0	0	0	0	1	0	0	0	12	27	15	2	5	.262
*Apr 14	UCLA	24	5	5	4	1	0	0	6	3	0	1	0	2	4	2	0	3	27	8	0	6	.261
*Apr 15	UCLA	39	6	11	6	4	0	1	18	5	0	0	0	2	1	0	0	9	30	10	1	11	.262
Apr 18	CAL	32	6	11	5	2	0	0	13	2	0	0	0	1	2	1	0	9	27	12	0	8	.264
*Apr 21	at Oregon	33	4	10	4	2	0	0	12	0	0	0	0	1	1	1	1	7	27	11	1	5	.265
*Apr 22	at Oregon	37	8	13	6	3	0	1	19	1	0	0	0	0	2	1	1	4	27	12	0	6	.268
*Apr 23	at Oregon	42	10	16	9	6	1	0	24 15	2	0	0	0	0	1	0	0	7	27 27	11	1	8 7	.272 .272
Apr 25 *Apr 27	SANTA CLARA ARIZONA	32 32	8	9	8	0 3	0	1	13	5	1	1	0	0	0	1	0	6 8	27	11	2	8	.272
*Apr 28	ARIZONA	30	4	7	3	0	0	2	13	5	1	2	0	0	1	0	0	9	27	7	1	8	.270
*Apr 29	ARIZONA	30	3	8	3	3	0	0	11	8	1	0	0	1	Ó	0	2	5	27	5	Ó	12	.270
May 02	SJSU	30	4	4	4	0	0	1	7	4	Ó	0	0	i	0	0	0	6	27	14	1	7	.267
*May 05	at Arizona State	39	7	12	6	1	1	2	21	6	ŏ	1	ő	i	ő	ŏ	ő	3	27	8	ò	12	.268
*May 06	at Arizona State	42	13	15	13	4	Ö	2	25	3	Õ	Ö	Õ	2	Õ	2	1	6	27	7	1	9	.271
*May 07	at Arizona State	31	6	6	5	Ó	Ŏ	ō	-6	5	Ŏ	Ŏ	Ŏ	1	Ŏ	2	1	4	24	8	1	6	.269
May 09	SAN FRANCISCO	30	4	7	4	1	0	1	11	7	0	1	1	1	0	0	0	4	27	15	0	10	.268
*May 13	at Cal	36	6	9	6	1	0	1	13	9	0	1	0	2	1	1	0	11	30	8	0	13	.268
*May 14	at Cal	34	8	10	4	3	0	0	13	2	0	2	3	1	1	0	0	2	27	10	0	3	.268
*May 15	at Cal	35	3	11	3	3	0	1	17	5	0	0	2	1	1	0	0	11	24	10	1	12	.269
May 17	at Santa Clara	39	15	13	14	2	0	1	18	6	0	0	0	5	1	1	0	5	27	6	0	10	.271
*May 19	WASHINGTON	34	8	14	8	1	0	1	18	4	0	0	0	0	1	0	0	4	27	8	1	7	.274
*May 20	WASHINGTON	30	7	11	7	1	0	1	15	5	0	0	0	1	2	1	2	5	27	9	1	8	.276
*May 21	WASHINGTON	39	6	13	6	4	0	0	17	4	3	0	0	0	1	0	0	4	30	17	2	9	.277
*May 25	at Washington State	41	13	15	11	4	1	2	27	5	0	0	0	1	1	0	1	8	27	14	0	8	.279
*May 26	at Washington State	39	5	12	5	3	0	0	15	1	0	2	0	0	0	0	0	4	27	12	2	8	.280
*May 27	at Washington State	44 843	15 305	<u>19</u> 522	<u>13</u> 274	6 114	1	1 32	<u>30</u> 746	<u> 5</u>	10	0	<u>0</u> 13	10	25	2 26	10	12	<u>27</u>	9 538	<u>0</u> 43	<u>10</u> 426	.283
Totals		043	303	522	214	114	1	٥۷	740	185	10	31	13	49	35	20	19	3511	400	550	40	420	.283



#GoStanford 💃

2017 Stanford Baseball Team Game-by-Game for Stanford (as of May 28, 2017) Pitching (All games)

Date	Opponent	ip	h	r	er	bb	so	2b	3b	hr	wp	bk	hbp	dp	ibb	score	w-l	sv	era
Feb 16	at Cal State Fullerto	8.0	3	1	1	4	13	1	0	0	Ö	0	Ö	1	0	0-1	0-1	0	1.12
Feb 18	at Cal State Fullerto	8.0	9	8	7	7	8	2	0	1	2	0	1	0	0	1-8	0-2	0	4.50
Feb 19	at Cal State Fullerto	11.0	10	6	3	2	5	4	Ŏ	Ò	0	Ŏ	Ó	ĭ	Ŏ	7-6	1-2	ŏ	3.67
Feb 23	CAL POLY	9.0	5	2	2	3	15	Ö	Ö	Ö	1	1	Õ	Ö	Õ	5-2	2-2	1	3.25
Feb 24	KANSAS	9.0	1	ō	ō	4	10	ő	ŏ	ŏ	ò	Ö	1	1	Õ	6-0	3-2	2	2.60
Feb 25	KANSAS	9.0	3	ő	Ö	3	6	1	Ö	0	Ö	0	Ó	2	Ö	5-0	4-2	2	2.17
Feb 26	KANSAS	9.0	7	2	2	2	7	2	1	0	ő	0	0	1	0	4-2	5-2	3	2.17
							-	1	0		1				0			4	2.14
Feb 28	UC DAVIS	9.0	6	2	2	3	9			0		0	3	0	-	8-2	6-2	- 1	
Mar 02	TEXAS	9.0	9	4	3	6	12	2	0	1	1	0	1	1	1	0-4	6-3	4	2.22
Mar 03	TEXAS	9.0	4	2	2	1	10	0	0	0	0	0	0	0	0	3-2	7-3	4	2.20
Mar 04	TEXAS	10.0	4	2	2	5	4	1	0	0	0	0	1	0	0	5-2	8-3	4	2.16
Mar 04	TEXAS	9.0	5	1	1	2	10	0	1	0	0	0	0	0	0	2-1	9-3	5	2.06
Mar 9	at Rice	9.0	11	6	6	3	9	1	0	0	0	0	0	1	0	16-6	10-3	6	2.36
Mar 10	at Rice	8.0	10	4	3	4	4	1	0	2	0	0	Q	1	1	0-4	10-4	6	2.43
Mar 12	at Rice	7.1	16	12	10	4	11	4	1	1	0	0	1	1	0	2-12	10-5	6	2.97
Mar 12	at Rice	7.0	3	0	0	1	3	1	0	0	0	0	0	0	0	2-0	11-5	7	2.82
*Mar 25	UTAH	9.0	11	4	4	1	8	1	0	0	0	0	0	0	0	0-4	11-6	7	2.89
*Mar 25	UTAH	9.0	8	4	3	3	2	1	0	0	1	0	1	1	0	6-4	12-6	8	2.90
*Mar 26	UTAH	9.0	4	1	1	2	2	0	0	1	0	0	0	0	0	5-1	13-6	9	2.80
Mar 28	LONG BEACH ST.	9.0	6	3	3	5	3	0	0	2	0	0	1	2	0	7-3	14-6	10	2.81
*Mar 31	OREGON STATE	9.0	7	3	3	4	10	3	0	0	1	0	0	0	0	1-3	14-7	10	2.82
*Apr 01	OREGON STATE	9.0	25	15	13	4	5	3	0	0	0	0	2	2	1	7-15	14-8	10	3.29
*Apr 02	OREGON STATE	9.0	8	7	3	0	4	0	1	2	1	0	0	1	0	0-7	14-9	10	3.28
Apr 04	CAL	9.0	6	4	4	4	6	2	Ö	0	0	Ŏ	Ö	1	Ö	8-4	15-9	10	3.31
*Apr 06	at USC	8.0	12	7	5	4	4	2	ŏ	2	ŏ	ŏ	Ŏ	Ò	ŏ	5-7	15-10	10	3.39
*Apr 07	at USC	10.0	12	3	2	2	14	1	Ö	0	Ö	Ŏ	1	2	Õ	8-3	16-10	10	3.32
*Apr 08	at USC	9.0	11	3	3	1	2	3	ŏ	1	ŏ	ŏ	Ö	0	ő	6-3	17-10	11	3.31
Apr 11	at SJSU	9.0	8	3	3	2	7	1	ŏ	Ö	1	ŏ	1	ő	ő	9-3	18-10	11	3.30
*Apr 13	UCLA	9.0	6	2	2	5	3	1	ŏ	ŏ	i	Õ	3	ő	ő	0-2	18-11	11	3.25
*Apr 14	UCLA	9.0	9	3	3	2	6	2	Ö	0	i	0	0	0	0	5-3	19-11	11	3.24
*Apr 15	UCLA	10.0	12	7	7	3	4	3	ŏ	3	Ó	ŏ	1	ŏ	2	6-7	19-12	11	3.35
Apr 18	CAL	9.0	6	4	4	4	8	0	0	1	1	0	2	1	0	6-4	20-12	12	3.37
		9.0	8	3	3	5	10	2	0	i	Ó	0	0	Ó	0	4-3	21-12	13	3.36
*Apr 21	at Oregon									1				_					
*Apr 22	at Oregon	9.0	13	5	5	4	7	3	0	•	0	0	0	2	0	8-5	22-12	14	3.41
*Apr 23	at Oregon	9.0	10	4	4	- 1	6	4	0	0	0	0		-	0	10-4	23-12	14	3.43
Apr 25	SANTA CLARA	9.0	6	2	2	ı	7	1	1	1	1	0	0	0	0	8-2	24-12	14	3.39
*Apr 27	ARIZONA	9.0	9	2	1	0	6	0	0	0	0	0	0	0	0	3-2	25-12	15	3.32
*Apr 28	ARIZONA	9.0	4	3	2	4	9	0	0	0	0	0	0	0	0	4-3	26-12	16	3.29
*Apr 29	ARIZONA	9.0	4	1	1	2	13	0	0	1	0	0	0	1	0	3-1	27-12	17	3.23
May 02	SJSU	9.0	8	3	2	2	5	0	0	0	2	0	1	1	0	4-3	28-12	18	3.20
*May 05	at Arizona State	9.0	14	5	5	4	8	2	0	2	0	0	0	1	0	7-5	29-12	19	3.24
*May 06	at Arizona State	9.0	10	8	8	2	5	1	1	2	2	1	0	1	0	13-8	30-12	19	3.36
*May 07	at Arizona State	8.0	12	9	8	5	6	2	0	0	2	0	1	0	0	6-9	30-13	19	3.47
May 09	SAN FRANCISCO	9.0	5	0	0	3	5	1	0	0	0	0	0	0	0	4-0	31-13	20	3.40
*May 13	at Cal	10.0	9	5	5	3	12	1	0	1	0	0	1	0	0	6-5	32-13	20	3.42
*May 14	at Cal	9.0	11	5	5	1	7	3	0	0	2	0	0	1	0	8-5	33-13	21	3.46
*May 15	at Cal	8.0	11	5	4	2	5	0	1	0	1	0	0	1	1	3-5	33-14		3.48
May 17	at Santa Clara	9.0	12	9	8	4	12	1	1	1	3	0	1	1	0	15-9	34-14		3.57
*May 19	WASHINGTON	9.0	3	4	2	3	9	2	0	0	1	0	1	0	0	8-4	35-14	21	3.54
*May 20	WASHINGTON	9.0	9	5	4	2	7	4	0	0	1	0	1	1	0	7-5	36-14	22	3.55
*May 21	WASHINGTON	10.0	9	5	3	5	8	0	0	0	0	0	0	0	0	6-5	37-14		3.53
*May 25	at Washington State	9.0	10	2	2	2	7	2	0	0	0	0	0	3	0	13-2	38-14		3.50
*May 26	at Washington State	9.0	10	3	3	2	9	0	0	0	0	0	0	1	0	5-3	39-14		3.49
*May 27	at Washington State	9.0	8	1	1	1	3	2	Ō	Ō	Ō	Ö	1	1	0	15-1	40-14		3.44
Totals	-	483.1	452	214	185	158	390	75	8	27	27	2	27	36	6	305-214	40-14	23	3.44





2017 Stanford Baseball Conference statistics for Stanford (as of May 28, 2017) (Pac-12 games only Sorted by Batting avg)

Record: 21-9 Home: 9-6 Away: 12-3 Pac-12: 21-9

Player	avg	gp-gs	ab	r	h	2b	3b	hr	rbi	tb	slg%	bb	hp	so g	gdp	ob%	sf	sh	sb-att	ро	а	е	fld%
42 Molfetta, Christian	.500	7-0	2	3	1	0	0	0	1	1	.500	0	0	1	0	.500	0	0	0-0	0	0	0	.000
4 Hoerner, Nico	.388	30-30	134	26	52	10	2	1	20	69	.515	9	2	9	1	.434	0	1	0-1	60	93	5	.968
7 Kuet, Jesse	.370	16-11	46	10	17	2	0	0	5	19	.413	2	2	5	0	.412	1	3	1-1	6	24	3	.909
21 Winaker, Matt	.347	30-30	118	35	41	8	1	8	34	75	.636	21	3	19	1	.445	4	1	3-6	255	11	3	.989
3 Bakst, Daniel	.339	30-2	115	12	39	11	0	2	26	56	.487	13	2	16	2	.403	4	0	0-0	0	0	0	.000
2 Klein, Jack	.284	29-28	102	12	29	8	0	0	9	37	.363	8	1	15	2	.339	1	4	0-1	79	0	1	.988
29 Wulff, Brandon	.282	22-22	78	14	22	3	0	5	17	40	.513	7	1	9	1	.349	0	0	1-1	28	1	1	.967
12 Kinamon, Duke	.281	30-30	114	13	32	7	0	1	13	42	.368	9	2	31	2	.341	1	6	5-6	71	89	3	.982
10 Handley, Maverick	.265	27-24	83	19	22	8	1	0	8	32	.386	9	3	23	1	.351	2	6	3-3	173	18	4	.979
24 Brodey, Quinn	.258	30-30	120	20	31	10	1	1	14	46	.383	17	2	16	3	.352	3	1	1-3	64	0	2	.970
1 Diekroeger, Mikey	.217	19-19	69	8	15	4	0	0	6	19	.275	6	3	16	1	.304	1	0	0-0	17	24	3	.932
25 Daschbach, Andrew	.200	12-6	25	2	5	2	0	0	2	7	.280	0	2	9	1	.259	0	0	0-0	11	0	0	1.000
14 Wilson, Alec	.200	20-0	10	2	2	1	0	0	2	3	.300	0	0	6	0	.200	0	0	0-0	11	0	0	1.000
22 Dunlap, Alex	.154	6-6	13	1	2	0	0	1	2	5	.385	5	2	3	0	.450	0	0	0-0	22	3	0	1.000
6 Stowers, Kyle	.125	6-2	8	0	1	0	0	0	1	1	.125	0	0	4	0	.111	1	0	0-0	2	1	1	.750
28 Decker, Matt	.000	3-1	5	1	0	0	0	0	0	0	.000	0	0	2	0	.000	0	0	0-0	4	1	0	1.000
8 Carter, Bryce	.000	3-1	3	0	0	0	0	0	0	0	.000	0	0	2	0	.000	0	0	0-0	5	2	0	1.000
5 Branton, Beau	.000	5-0	2	0	0	0	0	0	0	0	.000	0	0	1	0	.000	0	1	0-1	0	0	0	.000
Totals	.297	30	1047	178	311	74	5	19	160	452	.432	107	25	187	15	.370	18	23	14-23	813	302	30	.974
Opponents	.277	30	1044	134	289	48	3	17	126	394	.377	79	13	201	14	.332	11	27	13-24	797	316	35	.970

LOB - Team (245), Opp (228). DPs turned - Team (20), Opp (24). CI - Team (1), Handley, M. 1. IBB - Team (7), Brodey, Q. 5, Klein, J. 2, Opp (4). Picked off - Hoerner, N. 2, Winaker, M. 1, Brodey, Q. 1.

(Pac-12 games only Sorted by Earned run avg)

Player	era	w-l	app gs	cg	sho	sv	ip	h	r	er	bb	so	2b	3b	hr	b/avg	wp	hp	bk s	sfa :	sha_
30 Grech, Zach	0.00	0-0	1 0	0	0/0	0	1.0	1	0	0	0	0	0	0	0	.250	0	0	0	0	0
27 Hanewich, Brett	1.42	0-0	2 0	0	0/0	0	6.1	4	1	1	5	6	1	0	0	.182	2	1	0	1	0
11 Thorne, Tyler	2.30	3-1	16 0	0	0/0	2	31.1	24	10	8	8	27	2	0	3	.214	3	2	1	3	2
16 Hock, Colton	3.07	3-1	14 0	0	0/0	8	29.1	29	10	10	8	22	5	0	1	.259	0	1	0	0	2
36 Bubic, Kris	3.12	4-4	10 10	0	0/0	0	57.2	55	25	20	24	49	9	0	2	.253	2	4	0	4	7
39 Castellanos, Chris	4.07	5-3	10 10	1	0/0	0	66.1	72	38	30	12	34	11	2	6	.278	1	2	0	1	8
19 Matthiessen, Will	4.61	1-0	9 0	0	0/0	1	13.2	17	7	7	3	14	5	0	2	.315	1	0	0	2	1
17 Summerville, Andre	4.66	4-0	10 8	0	0/0	0	48.1	62	28	25	12	43	11	1	3	.318	4	1	0	0	6
15 Weisenberg, Keith	4.91	0-0	4 0	0	0/0	0	3.2	2	2	2	3	1	0	0	0	.200	0	0	0	0	0
26 Miller, Erik	7.30	1-0	5 2	0	0/0	1	12.1	20	11	10	4	4	2	0	0	.377	1	2	0	0	1
33 Little, Jack	18.00	0-0	1 0	0	0/0	0	1.0	3	2	2	0	1	2	0	0	.500	0	0	0	0	0
Totals	3.82	21-9	30 30	1	0/0	12	271.0	289	134	115	79	201	48	3	17	.277	14	13	1	11	27
Opponents	5.22	9-21	30 30	2	3/2	2	265.2	311	178	154	107	187	74	5	19	.297	27	25	4	18	23

PB - Team (3), Handley, M. 2, Decker, M. 1, Opp (4). Pickoffs - Team (3), Summerville 2, Hock, C. 1, Opp (4). SBA/ATT - Handley, M. (12-20), Bubic, K. (6-10), Summerville (3-5), Thorne, T. (2-4), Dunlap, A. (1-3), Castellanos (1-2), Matthiessen (1-1), Miller, E. (0-1), Decker, M. (0-1), Hock, C. (0-1).



💳#GoStanford 🛐



2017 Stanford Baseball Overall Statistics for Stanford (as of May 28, 2017) (All games Sorted by Batting avg)

Record: 40-14 Home: 23-7 Away: 17-7 Pac-12: 21-9

Player	avg	gp-gs	ab	r	h	2b	3b	hr	rbi	tb	slg%	bb	hp	so :	gdp	ob%	sf	sh	sb-att	ро	а	е	fld%
42 Molfetta, Christian	.500	8-0	2	4	1	0	0	0	1	1	.500	0	0	1	0	.500	0	0	1-1	0	0	0	.000
7 Kuet, Jesse	.354	26-14	65	12	23	2	0	0	10	25	.385	3	2	6	0	.394	1	3	1-1	6	29	3	.921
21 Winaker, Matt	.318	54-54	192	51	61	13	1	8	42	100	.521	39	8	32	1	.441	6	3	3-7	483	13	4	.992
3 Bakst, Daniel	.317	51-4	180	21	57	15	0	2	33	78	.433	18	2	28	3	.376	5	1	0-0	0	1	0	1.000
4 Hoerner, Nico	.315	54-54	235	42	74	17	2	1	33	98	.417	14	5	17	1	.365	1	3	2-3	93	155	7	.973
24 Brodey, Quinn	.302	54-54	222	34	67	16	2	8	47	111	.500	22	2	30	3	.364	4	1	3-6	106	1	3	.973
12 Kinamon, Duke	.288	54-54	198	35	57	11	0	3	22	77	.389	17	8	49	3	.364	2	7	13-15	109	174	4	.986
2 Klein, Jack	.283	42-41	145	17	41	8	0	1	17	52	.359	12	3	25	2	.348	1	5	1-3	110	0	1	.991
22 Dunlap, Alex	.274	25-25	84	8	23	4	0	2	10	33	.393	8	4	21	0	.365	0	0	0-0	167	14	0	1.000
10 Handley, Maverick	.263	35-31	99	25	26	9	1	0	13	37	.374	20	3	29	1	.395	2	8	3-3	224	24	4	.984
1 Diekroeger, Mikey	.262	39-39	141	16	37	7	1	0	14	46	.326	9	5	31	2	.323	3	0	1-1	29	57	10	.896
29 Wulff, Brandon	.248	42-40	129	23	32	4	0	6	22	54	.419	14	4	24	1	.340	0	0	2-2	52	2	1	.982
14 Wilson, Alec	.212	41-2	33	6	7	3	0	0	3	10	.303	1	0	17	0	.235	0	1	0-0	20	0	0	1.000
25 Daschbach, Andrew	.186	28-13	59	7	11	4	0	0	3	15	.254	4	3	20	1	.273	0	1	1-1	21	0	0	1.000
8 Carter, Bryce	.111	9-1	9	0	1	0	0	0	0	1	.111	0	0	5	0	.111	0	0	0-0	6	2	0	1.000
6 Stowers, Kyle	.105	17-8	38	2	4	1	0	1	4	8	.211	3	0	11	1	.167	1	0	0-0	7	1	1	.889
28 Decker, Matt	.000	5-1	7	1	0	0	0	0	0	0	.000	0	0	4	0	.000	0	0	0-0	4	1	0	1.000
5 Branton, Beau	.000	12-0	5	1	0	0	0	0	0	0	.000	0	0	1	0	.000	0	2	0-1	2	0	0	1.000
Totals	.283	54	1843	305	522	114	7	32	274	746	.405	185	49	351	19	.359	26	35	31-44	1450	538	43	.979
Opponents	.249	54	1816	214	452	75	8	27	199	624	.344	158	27	390	20	.316	13	36	26-43	1406	518	62	.969

LOB - Team (426), Opp (387). DPs turned - Team (36), Opp (40). CI - Team (1), Handley, M. 1. IBB - Team (10), Brodey, Q. 6, Klein, J. 2, Daschbach 1, Kinamon, D. 1, Opp (6). Picked off - Hoerner, N. 2, Brodey, Q. 1, Daschbach 1, Winaker, M. 1.

(All games Sorted by Earned run avg)

Player	era	w-I	app gs	ca	sho	sv	ip	h	r	er	bb	so	2b	3b	hr l	b/avg	wp	hn	hk a	-fa	cha
2 Klein, Jack	0.00	0-0	1 0	0	0/0	0	1.0	0	0	0	0	1	0	0	0	.000	0	1	0	0	0
16 Hock, Colton	1.94	6-1	26 0	0	0/2	16	46.1	35	10	10	11	35	6	0	1	.211	0	1	1	0	3
•		_		-	•	10			_				-	•	1		-	7	1	3	2
11 Thorne, Tyler	2.36	4-1	28 0	0	0/2	- 4	49.2	39	15	13	19	42	4	0	4	.217	5	3	1	3	2
19 Matthiessen, Will	2.52	3-0	18 0	0	0/1	3	35.2	29	11	10	9	29	6	0	2	.223	2	1	0	3	1
36 Bubic, Kris	3.06	6-6	14 14	0	0/0	0	82.1	74	34	28	31	85	12	0	2	.241	2	4	0	4	7
26 Miller, Erik	3.49	5-1	16 12	0	0/2	1	56.2	58	25	22	18	32	10	1	2	.270	4	4	0	0	3
39 Castellanos, Chris	3.51	8-3	14 14	1	0/1	0	89.2	91	46	35	15	53	18	3	6	.262	1	2	0	1	10
17 Summerville, Andre	4.09	5-1	14 12	0	0/1	0	70.1	77	36	32	19	65	12	1	7	.283	4	1	0	1	8
15 Weisenberg, Keith	4.43	1-0	16 0	0	0/0	0	20.1	17	11	10	10	17	0	1	2	.236	2	3	0	0	0
27 Hanewich, Brett	5.19	2-1	10 2	0	0/0	1	26.0	21	15	15	18	26	2	2	1	.216	6	6	0	1	1
30 Grech, Zach	9.00	0-0	3 0	0	0/0	0	3.0	4	4	3	3	1	1	0	0	.308	0	1	0	0	1
33 Little, Jack	23.14	0-0	4 0	0	0/1	0	2.1	5	6	6	5	4	3	0	0	.417	1	0	0	0	0
13 Styles, J.H.	99.00	0-0	1 0	0	0/0	0	0.0	2	1	1	0	0	1	0	0	1.000	0	0	0	0	0
Totals	3.44	40-14	54 54	1	4/4	23	483.1	452	214	185	158	390	75	8	27	.249	27	27	2	13	36
Opponents	4.99	14-40	54 54	3	6/5	5	469.0	522	305	260	185	351	114	7	32	.283	45	49	7	26	35

PB - Team (6), Handley, M. 3, Dunlap, A. 2, Decker, M. 1, Opp (8). Pickoffs - Team (3), Summerville 2, Hock, C. 1, Opp (5). SBA/ATT - Handley, M. (15-24), Dunlap, A. (11-18), Bubic, K. (8-12), Summerville (4-8), Thorne, T. (3-5), Castellanos (3-4), Matthiessen (3-4), Hanewich, B. (3-3), Weisenberg (1-3), Miller, E. (0-2), Hock, C. (0-1), Decker, M. (0-1), Little, J. (1-1).



727 2017 NCAA Division I Baseball Championship

Men's College World Series (DWS) Super Regionals June 17-21/28 Omaha, Nebraska Omaha, Nebraska Campus or Neutral Sites Double Elimination First-Round Pairings Best-of-Three Cames *#1 North Caroline (47-12) #4 Davidson (32-24)	Regions Champeon #3 Michigan (42-15) #2 FGCU (42-18)	Super Programd Chammpeon *#1 Houston (40-19) #4 I lowa (38-20) #4 I lowa (38-20) #5 I loward (38-21) #3 Texas A&M (36-21) #2 Baylor (34-21)	*#1 Kentucky (39-20) #4 Ohio (31-26) #3 North Carolina St. (34-23) #2 Indiana (33-22-2)	Super Pergenal Champeon *#1 Louisville (47-10) *#1 Louisville (47-10) *#1 Louisville (47-10) *#2 Louisville (47-10) *#3 Kavier (37-35) *#3 Kavier (32-25) *#4 Coklahoma (34-22) *#4 Coklahoma (34-22) **4 Louisville (47-10) **4	*#1 TCU (42-16) #4 Central Conn. St. (36-20) Regional Claumpion #3 DBU (40-19) #2 Viriginia (42-14)	Super Pergional Champeon *#1 Arkansas (42-17) 17 18 18 19 19 19 19 19 19	*#1 Wake Forest (39-18) #4 UMBC (23-23) Regonal Caumpion #3 Maryland (37-21) #2 West Virginia (34-24)	*#1 Florida (42-16) Super Responsi Champion (72-21) #4 Marfet (32-21)	Regional Coumplon #3 Bethune-Cookman (33-23) #2 South Fla. (41-17)
Men's College World Series (CWS) Men's College World Series (CWS) June 17-27/2 Omaha, Nebraska Omaha, Neb Omah			NCAA	CHAMPIONSHIP	National Top Eight Seeds 1. Oregon St. (49-4) 2. North Carolina (47-12) 3. Florida (42-16)	4. LSU (43-17) 5. Texas Tech (43-15) 6. TCU (42-16) 7. Louisville (47-10) 8. Stanford (40-14)			
		Super Regional Champion		Super Regional Champion		Super Regional Champion		Super Regional Champion	_
Super Regionals June 9-11 or June (1-12 'Campus or Neutral Siles Best-of-Three Games	Regional Champion	Regional Chempion	Regional Champion	Regional Champion	Regional Chempion	Regional Chempion	Regional Champion		Regional Chempion Regional Learning Author the Author the Sea all forms of sports wagering.
Regionals \$\text{sum 1-5\text{Jum 2-5}}\$\$ Sum 1-5\text{Jum 2-5}\$\$ Campus or Neutral Sites Double Elimination First-Round Pairings \$\pi\pi\pi\pi\pi\pi\pi\pi\pi\pi\pi\pi\pi\	#3 Yale (32-16) ^{vs.} #2 Nebraska (35-20-1)	*#1 Clemson (39-19) #4 UNCG (35-22)* #3 St. John's (NY) (42-11) #2 Vanderblit (33-22-1)	*#1 Long Beach St. (37-17-1) #4 San Diego St. (41-19) #3 UCLA (30-25) #2 Texas (37-22)	\$*#1 Stanford (40-14) #4 Sacramento St. (32-27) #3 BVU (37-19) #2 Cal St. Fullerton (34-21)	*#1 Texas Tech (43-15) #4 Delaware (34-21) #3 Sam Houston St. (40-20) "5. #2 Arizona (37-19)	*#1 Florda St. (39-20) #4 Tennessee Tech (40-19) #3 Aubum (35-24) #2 UCF (40-20)	*#1 Southern Miss. (48-14) #4 IIIChicago (39-15) #3 South Ala. (39-19) %2 Mississippi St. (36-24)	*#1 LSU (43-17) vs. #4 Texas Southern (20-32)	#3 Rice (31-29) #2 Southeastern La. (36-20) © 2017 National Collegiae Arthetic Asodation No commercial use without the NCAA's written permission. The NCAA spopses all forms of sports wagering.

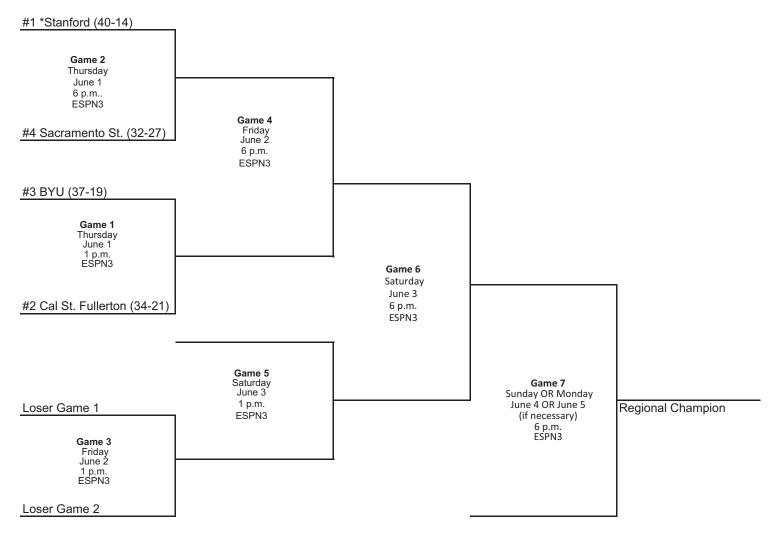






2017 NCAA DIVISION I BASEBALL CHAMPIONSHIP

Stanford Regional - Stanford Host June 1-5, 2017 All times are local



© 2017 National Collegiate Athletic Association. No commercial use without the NCAA's written permission.

The NCAA opposes all forms of sports wagering.

* Home Team

