

STANFORD MEN'S BASKETBALL







@STANFORDMBB #GOSTANFORD

CONTACT: Zach Reynolds | 541.419.0615 | zreynold@stanford.edu

2022-23 SCHEDULE AND RESULTS

NOVEMB	<u>ER</u>		
7 (Mon)	Pacific	W, 88-78	P12NET
11 (Fri)	Wisconsin (1)	L, 50-60	FS1
15 (Tue)	#17/19 San Diego Stat	e L,62-74	P12NET
18 (Fri)	Cal Poly	W, 80-43	P12NET
24 (Thu)	Ole Miss (2)	10:30 a.m.	ESPNU
25 (Fri)	Florida State/Siena (2)	TBA	ESPN/N
27 (Sun)	ESPN Events Invite (2)	TBA	ESPN/2/U

DECEMBER

1 (Thu)	UCLA *	7:30 p.m.	ESPN2
4 (Sun)	at Arizona State *	4 p.m.	ESPN2
16 (Fri)	Green Bay	5 p.m.	P12NET
18 (Sun)	Texas (3)	10 a.m.	ESPN
22 (Thu)	Loyola Chicago (4)	7 p.m.	P12NET
29 (Thu)	Colorado *	8 p.m.	ESPN2/U
31 (Sat)	Utah *	1 p.m.	P12NET

JANUARY

6 (Fri)	at California *	6 p.m.	ESPNU
12 (Thu)	at Washington *	8 p.m.	FS1
14 (Sat)	at Washington State *	5 p.m.	P12NET
19 (Thu)	Oregon State *	8 p.m.	P12NET
21 (Sat)	Oregon *	8 p.m.	FS1
25 (Wed)	Chicago State	7 p.m.	P12NET
28 (Sat)	California *	7 p.m.	ESPN2/U

FEBRUARY

2 (Thu)	at Utah *	5 p.m.	P12NET
5 (Sun)	at Colorado *	4 p.m.	FS1
9 (Thu)	Arizona State *	7 p.m.	FS1
11 (Sat)	Arizona *	TBA	ESPN/2
16 (Thu)	at UCLA *	8 p.m.	ESPN2
18 (Sat)	at USC *	TBA	ESPN2/U
23 (Thu)	Washington State *	8 p.m.	P12NET
26 (Sun)	Washington *	TBA	FS1

MARCH

2 (Thu)	at Oregon State *	6 p.m.	P12NET
4 (Sat)	at Oregon *	1 p.m.	CBS

* Pac-12 game

Bold indicates home game

- (1) at American Family Field, Milwaukee, Wis.
- (2) at ESPN Wide World of Sports, Orlando, Fla.
- (3) at American Airlines Center, Dallas, Texas
- (4) at Kaiser Permanente Arena, Santa Cruz, Calif.

All times listed PT





STANFORD 2-2, 0-0 Pac-12

OLE MISS 2 VS. 4-0, 0-0 SEC

GAM	E IN	1FO	КW	AΠ	ON

DateNov. 24, 2022
Time10:30 a.m. PT
Venue State Farm Field House, Orlando, Fla.
TV ESPNU
Talent Rich Hollenberg, Chris Spatola
Stanford RadioCardinal Sports Network
TalentScott Reiss
All-Time Series First Meeting
Last Meeting
Streak

SETTING THE SCENE

Stanford heads to Florida for Feast Week, participating in the ESPN Events Invitational at the ESPN Wide World Of Sports complex in Orlando. The Cardinal opens the tournament on Thanksgiving against Ole Miss.

THE OPENING TIP

- The Cardinal is 2-2 to open the campaign, including home wins over Pacific (88-78) in the season opener and Cal Poly (80-43) on Nov. 19.
- Through four games, Michael Jones leads the team with 13.8 points per game, while two other players are averaging double-figure scoring: Spencer Jones (11.0) and Maxime Raynaud (10.5).
- Harrison Ingram, who was Stanford's first Pac-12 Freshman of the Year since Casey Jacobsen in 2000, withdrew his name from the 2022 NBA Draft to return to The Farm for his sophomore campaign. He is averaging 7.3 points and leads the team with 5.5 rebounds and 4.3 assists per game.
- The Cardinal returns eight of its top nine rotation players from a year ago, while also bringing in the program's first transfer in 12 years and the first graduate transfer in program history in Michael Jones (Davidson). Jones had a debut to remember in the season opener, with his 31 points the most by a Stanford player in his team debut on record. The 31 points were a career-high.
- Stanford is 17-9 all-time against the tournament field in Orlando, but has never matched up against Ole Miss or Florida State. The Cardinal boasts six wins over Nebraska and five over Seton Hall.

WIDE WORLD OF SPORTS

Stanford is competing at the ESPN Events Invitational for the second time, having previously gone 2-1 at the event in 2016 with wins over Indiana State and Seton Hall. The Cardinal also played in the Red Lobster Classic in 1990, splitting a pair of games, and beat Florida in a neutral-site meeting in Orlando in 1988. Stanford will play on Thanksgiving Day for the first time since 2018, at the Battle 4 Atlantis.

The Cardinal went 2-0 last year in it's MTE, with wins over Wyoming and Liberty at the Diamond Head Classic, but is looking for its first tournament title since 2007's Basketball Traveler's Classic, held at Maples Pavilion, and its first bracketed event title since going back-to-back with the 2001 Stanford Invitational and the 2000 Puerto Rico Shootout.

		P	OSSIBLE	START	ERS			
No.	Player	Pos	. Ht.	Wt.	Yr.	PPG	RPG	APG
1	Isa Silva	G	6-4	190	So.	3.0	1.0	1.0
14	Spencer Jones	F	6-7	225	Sr.	11.0	5.0	0.7
22	James Keefe	F	6-9	240	Sr.	6.3	4.3	0.8
23	Brandon Angel	F	6-8	240	Jr.	8.8	2.8	0.8
55	Harrison Ingram	F	6-7	230	So.	7.3	5.5	4.3
			OFF TH	E BENC	Н			
3	Jarvis Moss	G	6-4	200	So.	0.0	2.5	0.5
5	Michael O'Connell	G	6-2	195	Jr.	3.8	2.8	2.3
10	Max Murrell	F	6-9	225	Jr.	6.0	2.5	0.5
11	Ryan Agarwal	G	6-6	190	Fr.	4.0	1.0	0.5
13	Michael Jones	G	6-5	205	Gr.	13.8	3.5	2.0
15	Benny Gealer	G	6-1	160	Fr.	-	-	-
21	Neal Begovich	F	6-9	230	R-Jr.	2.0	1.0	0.0
24	Jaylen Thompson	F	6-8	195	Fr.	-	-	-
42	Maxime Raynaud	F	7-1	250	So.	10.5	5.5	0.5
						*Starters b	pased on prev	ious game

ANNE AND TONY JOSEPH DIRECTOR OF MEN'S BASKETBALL JEROD HAASE

In his first six seasons as Stanford's Anne and Tony Joseph Director of Men's Basketball, Jerod Haase has instilled an invested, tough and selfless attitude into the program.

Since arriving on The Farm, the Cardinal has won 98 games, recorded its best conference finish and most league wins in a decade and earned a postseason berth for the first time since 2015. The 2020 team was set to be postseason bound before the cancellation of the NCAA Tournament.

Stanford won 16 games in 2021-22, including the program's first win over an AP top-five opponent since 2007 and its first over a top-25 team on the road since 2014. Harrison Ingram was named Pac-12 Freshman of the Year – Stanford's first since 2000 – while Spencer Jones blossomed into an All-Pac-12 conference forward. Sam Beskind was named Pac-12 Scholar-Athlete of the Year, becoming the program's third honoree in the last five seasons.

The 2020-21 campaign was turned upside down by the COVID-19 global outbreak and subsequent restrictions in Santa Clara County, and Stanford showed its resilience and tenacity with a 14-13 overall record and 10 Pac-12 wins. The season included three wins over eventual Sweet 16 teams, two over Elite Eight programs, and a sweep of Arizona for the first time since 2008. Oscar da Silva established himself as one of the top forwards in the country as one of two players to average 18 points, six rebounds and two assists per game while shooting over 55 percent from the floor. He was also named the Pac-12 Scholar Athlete of the Year.

The Cardinal signed its third top-20 recruiting class in four seasons, led by five-star forward Harrison Ingram. Ingram gives the program a McDonald's All-American for the second-straight year, the first time in Stanford history the feat has been accomplished.

Stanford finished 20-12 overall in 2019-20, and remained solidly in contention for an NCAA Tournament berth throughout a season shortened by the COVID-19 global pandemic. Boasting the nation's No. 16-ranked scoring defense (KenPom No. 7), the Cardinal also shot its highest field goal percentage (,469) since 2003-04. The 20 wins marked Stanford's first such season since the 2014-15 campaign.

Haase and his staff capped the season with a top-10 national recruiting class for 2020 - it's second top-10 class since Haase joined the Cardinal - including top-five signee Ziaire Williams and four players rated at least four stars by one outlet.

Fueled by back-to-back top-25 recruiting classes, Haase's 2018-19 squad featured freshmen and sophomores accounting for 80 percent of the scoring and rebounding. In 2017-18, Haase guided Stanford to a third-place finish in the Pac-12 with 11 conference wins and earned a postseason berth for the first time in three years with a second-round appearance in the NIT.

During Haase's first season in 2016-17, Stanford posted 14 wins against a challenging schedule and finished among the nation's top-10 percent in the classroom. Haase was appointed Stanford's 18th head coach in school history on March 25, 2016.

At UAB, Haase led the Blazers to a regular-season Conference USA championship in 2016 and the program's 15th all-time NCAA Tournament berth in 2015. Haase compiled an 80-53 overall record in four seasons while improving the Blazers' win total every year.

OVEDALI

DOCTCEACON

VEAD

CCHOOL

TEAR	SCHOOL	UVERALL	PUSISEASUN
2012-13	UAB	16-17	-
2013-14	UAB	18-13	-
2014-15	UAB	20-16	NCAA Third Round
2015-16	UAB	26-7	NIT First Round
2016-17	Stanford	14-17	_
2017-18	Stanford	19-16	NIT Second Round
2018-19	Stanford	15-16	-
2019-20	Stanford	20-12	Postseason Canceled
2020-21	Stanford	14-13	-
2021-22	Stanford	16-16	-
2022-23	Stanford	2-2	<u> </u>
	OVR	180-145	3 appearances
	at Stanford at UAB	100-92 80-53	1 appearance
	at UAD	80-33	2 appearances

LAST TIME OUT

Stanford opened the game with a 19-0 run and the Cardinal cruised to an 80-43 victory over Cal Poly. Max Murrell and Michael Jones topped Stanford with 15 points apiece, while Spencer Jones and Maxime Raynaud were also in double figures with 10 each. Harrison Ingram was one assist shy of tying his career high with eight assists, while Ryan Agarwal had a career-best eight points. The team shot 49 percent from the field, 48 percent from 3-point range (14/29) and got off 16 more shots than Cal Poly. 11 different Cardinal players had at least one field goal, and Stanford won the rebound battle by 17, 42-25.

JONESING FOR JONES

Spencer Jones garnered his first All-Pac-12 awards with honorable mention selections to the all-conference and all-defense teams last season. The swingman was the team's leading scorer at 12.0 points per game, while averaging 4.5 rebounds per night. He was one of six players league-wide last season to earn all-conference and all-defense honors. Establishing himself as one of the best 3-point shooters in program history, the sniper has 193 career threes, and is three away from tying Dorian Pickens for fifth.

Jones is averaging 11.0 points, 5.0 rebounds and 2.3 blocks per game to open the season, the last of which is third-best in the Pac-12.

FRESHMAN OF THE YEAR RETURNS TO STANFORD

One of the most dynamic and versatile players in the country, Harrison Ingram was Stanford's first Pac-12 Freshman of the Year since 2000, and also garnered All-Pac-12 honorable mention status a year ago. He was Stanford's first Freshman of the Year since Casey Jacobsen, and just the fifth all-time, joining Brevin Knight (1994), Johnny Rogers (1982) and John Revelli (1981). He joins only Jacobsen in program history with all-conference and all-freshman recognition in the same year.

Ingram is the only rising sophomore in the country to have averaged 10 points, six rebounds and three assists per game last season, as he was joined by only Paolo Banchero, the top pick in the 2022 NBA Draft, in meeting those benchmarks as true freshmen. The only first-year player in the league last year to average double-figure scoring, he won six Pac-12 Freshman of the Week awards, which is the secondmost in conference history, behind only USC's Evan Mobley (2020-21), who won the honor seven times.

FIVE-STAR CLASS OF 2023

Adding a pair of highly-touted student-athletes to the program in the class of 2023, Stanford signed Kanaan Carlyle (Atlanta, Ga.) and Andrej Stojakovic (Carmichael, Calif.) to national letters of intent. Carlyle is rated a five-star prospect by Rivals and the 247 composite, ranking as high as the 19th-rated recruit in the country from Rivals. Stojakovic is also a five-star signee via the 247 composite rankings and is ranked No. 17 overall nationally by 247 Sports. Both prospects are rated in ESPN's top-30 overall, with Stanford one of just four schools nationally with multiple top-30 signees, joining Kentucky, Duke and Oregon.

Stanford has multiple top-25 signees in the same class for the first time since 2006, when Brook and Robin Lopez committed to play on the Farm.

PRESEASON PROGNOSTICATION

Stanford was picked fifth in the Pac-12's preseason poll, earning one first place vote while slotting in behind UCLA, Arizona, Oregon and USC. Spencer Jones and Harrison Ingram were each on the Pac-12 preseason first team, with Stanford joining only UCLA and USC with multiple players on the first team. Ingram also earned a selection to the Julius Erving Small Forward of the Year watch list for the second consecutive season, as well as nods to the Naismith Trophy and Wooden Award watch lists.

	2022-23 ROSTER							
No.	. Player	Pos.	Ht.	Wt.	Yr.	Major		Hometown (Previous School)
1	Isa Silva	G	6-4	190	So.	Undeclared		Sacramento, Calif. (Jesuit)
3	Jarvis Moss	G	6-4	200	So.	Undeclared		Concord, N.C. (Cannon School)
5	Michael O'Conne	ll G	6-2	195	Jr.	Economics	Min	eola, N.Y. (Blair Academy (N.J.))
10	Max Murrell	F	6-9	225	Jr.	Computer S	cience	Omaha, Neb. (Millard North)
11	Ryan Agarwal	G	6-6	190	Fr.	Undeclared		Coppell, Texas (Coppell)
13	Michael Jones	G	6-5	205	Gr.	MS Statistic	s Woodbu	ry, Minn. (Woodbury/Davidson)
14	Spencer Jones	F	6-7	225	Sr.	Managemen	t Sci. and Engineering Roo	eland Park, Kan. (Bishop Miege)
15	Benny Gealer	G	6-0	160	Fr.	Undeclared	San	Pedro, Calif. (Rolling Hills Prep)
21	Neal Begovich	F	6-9	230	R-Jr.	Economics	San Francisco,	Calif. (St. Ignatius College Prep)
22	James Keefe	F	6-9	240	Sr.	Economics		Los Angeles, Calif. (Loyola)
23	Brandon Angel	F	6-8	240	Jr.	Economics		San Diego, Calif. (Torrey Pines)
24	Jaylen Thompsor	n F	6-8	195	Fr.	Undeclared	Oakland, Calif.	(Southern California Academy)
42	Maxime Raynaud	F	7-1	250	So.	Undeclared		Paris, France (Lycee Henri IV)
55	Harrison Ingram	F	6-7	230	So.	Undeclared		Dallas, Texas (St. Mark's)
					PF	RONUNCIAT	ION GUIDE	
JEF	ROD HAASE		Jar	ed rh	vmes w	ith pass	Rob EHSAN	EE-sahn
ISA	Silva				,	EE-suh	Max MURRELL	Mearl (rhymes with pearl)
Rya	n AGARWAL				AG-	are-wall	Benny GEALER	GHEE-ler
Nea	al BEGOVICH				BEG-	oh-vitch	MAXIME RAYNAUD	Max-eem Ray-no

WEST COAST, BEST COAST

Stanford holds a 19-13 all-time mark against current members of the SEC, while the matchup with Ole Miss is the first between the two schools. The Cardinal owns wins in three of the last five SEC meetings, including a win over Vanderbilt in the 2015 NCAA Tournament and against Alabama in the first round of the 2020 Maui Invitational. Jerod Haase holds a 5-3 coaching mark against Kermit Davis from their tenures in Conference USA, with Haase's UAB squads winning each of the final five matchups.

LEADING THE PAC

The Cardinal boasts one of the top returning corps in the country, leading the Pac-12 in returning minutes, scoring and rebounding, while the program is one of just two power conference teams in the country to bring back eight of its top nine scorers from a year ago, joining TCU. Stanford ranks fifth nationally in minutes continuity, per KenPom, while lining up the sixth biggest team in the country.

STILL TIPPIN', NOW FOR STANFORD

Michael Jones joined the Cardinal program in May in a groundbreaking moment, as Stanford's first graduate transfer in program history and the first transfer of any kind since 2009-10 (Andrew Zimmerman). Jones played his first three seasons at Davidson, and he led the Wildcats to the NCAA Tournament a year ago after averaging 11.8 points and 3.6 rebounds per game while shooting 42.1 percent from 3-point range. He is one of two returners in college basketball to have scored 400 points while shooting at least 46 percent from the floor, 42 percent from 3-point range and 84 percent from the free throw line (Isiaih Mosley, Missouri) last season. Jones is earning master's degree in statistics at Stanford this fall.

RANKINGS REPORT

Stanford faced its first ranked opponent of the season on Tuesday with San Diego State. The Cardinal boasts six wins over ranked opponents since the calendar turned to 2020, and two last season, including the program's first over a top-five opponent since 2007 (UCLA) and its first over a top-25 team on the road since 2014 (Texas). Both wins came in Stanford's season sweep of USC.

A CHALLENGING SLATE

Stanford has once again scheduled a rigorous non-conference slate, headlined by a home contest with San Diego State (Nov. 15), neutral contest clashes with Wisconsin (Nov. 11), Texas (Dec. 18) and Loyola Chicago (Dec. 22) and three games in Orlando at the ESPN Events Invitational (Nov. 24-27), which starts with a matchup against Ole Miss on Thanksgiving Day. The contest with Wisconsin, the Brew City Battle, was played at American Family Field, home of the Milwaukee Brewers, and was the first college basketball game to be played on an MLB diamond since 2015. The Cardinal has faced a top-80 schedule in each of Jerod Haase's six seasons at Stanford, including top-40 slates in each of the last two years, per KenPom.

SEASON OPENING SUCCESS

The Cardinal is 7-0 in season openers under head coach Jerod Haase, and the program has won 13 straight season debuts dating back to the 2010-11 campaign. Pacific was the third WCC team in that stretch to be Stanford's season-opening foe, and the Cardinal is 10-0 at home in season openers since 2010.

IN THE PROS

Stanford boasts five NBA alumni entering the 2022-23 season: Ziaire Williams (Memphis Grizzlies), Brook Lopez (Milwaukee Bucks), Robin Lopez (Cleveland Cavaliers), Dwight Powell (Dallas Mavericks) and KZ Okpala (Sacramento Kings), while a plethora of alumni are plying their trade in leagues around the world. Additionally, Chasson Randle spent the preseason with the Denver Nuggets and Landry Fields was promoted to general manager of the Atlanta Hawks in the offseason.

25 YEARS AGO

This season Stanford will celebrate the 25th anniversary of the 1997-98 Cardinal team that went 30-5 and advanced to the Final Four for just the second time in program history, and the first since Stanford won the national championship in 1942. The team was led by leading scorers Arthur Lee and Kris Weems, had four future NBA players: Tim Young, Mark Madsen, Jarron Collins and Jason Collins, and was captained by Peter Sauer, for whom the team's captain patch is named in honor of.

FLOOR BURNS

During his playing career at Kansas, Jerod Haase was known for his energy and passion on the court. Whether it be diving for loose balls or taking charges, Haase's trademark hustle was always on display. During his time with the Jayhawks, the "floor burns" statistic was created in his honor and is still tracked by the program. Haase totaled 167 floor burns during the 1996-97 season. Stanford's individual totals (41 combined, 10.3 per game) are as follows:

	pencer Jones	
В	randon Angel	6
	lichael Jones	
Н	larrison Ingram	5
	ames Keefe	
M	lichael O'Connell	4
Is	sa Silva	3

Ryan Agarwal	3
Max Murrell	
Maxime Raynaud	1

2022-23 PAC-12 STANDINGS

	CON	/ER/	RALL			
TEAM	W	L	PCT.	W	L	PCT
Arizona	0	0	000	4	0	.1.000
Arizona State	0	0	000	4	1.	800
Utah	0	0	000	4	1.	800
Oregon State	0	0	000	3	1.	750
USC	0	0	000	3	1.	750
Washington	0	0	000	3	1.	750
UCLA	0	0	000	3	2.	600
Stanford	0	0.	000 .	2	2	500
Colorado	0	0	000	3	3.	500
Oregon	0	0	000	2	2.	500
Washington Stat	e. 0	0	000	2	2.	500
California	0	0	000	0	5.	000
				*Thro	ugh I	Nov. 21

INSIDE THE SERIES - OLE MISS

STANFORD QUICK FACTS

Stanford University

Stanford University
Enrollment (undergraduate)
Enrollment (total)16,937
Home Arena Maples Pavilion
Opened1968
Capacity
Record at Maples567-232 (.709)
Conference Record at Maples 286-179 (.614)
Anne and Tony Joseph Director of
Men's BasketballJerod Haase
Alma MaterKansas '97
Record at Stanford 100-92 (7th year)
Overall 180-145 (11th year)
James C. Gaither Assistant Men's Basketball
Coach Jesse Pruitt (7th year)
Oscar da Silva Assistant Men's Basketball
CoachRob Ehsan (2nd year)
Assistant Coach Brandon Dunson (1st year)
Assistant AD - MBB Ops David Berkun (7th year)
Player DevelopmentNate Britt II (1st year)
Athletic TrainerDominic Vincentini (7th year)
Sports Performance Mike Chatman (4th year)
Assistant to the Head CoachJack Frost (4th year)
Asst. Operations DirectorMichael Reutt (2nd Year)
First Season
All-Time Record
NCAA Championships1 (1942)
NCAA Final Four
NCAA Appearances 17 (1942, '89, '92, '95, '96, '97,
'98, '99, '00, '01, '02, '03, '04, '05, '07, '08, '14)
NIT Championships3 (1991, 12, '15)
NIT Appearances9 (1988, '90, '91, '94, '06, '12, '13,
'15, '18)
Conference Championships 7 (1920 (PCC),

'21(PCC), '63 (co-AAWU), 1999, '00, '01, '04) **Pac-12 Championships.......** 4 (1999, '00, '01, '04)

STANFORD IN 2022-23 WHEN...

Overall
When Leading At Halftime 2-0 When Trailing At Halftime 0-2 When Tied At Halftime 0-0 In Overtime 0-0
When Scoring Less Than 60 Points 0-1 When Scoring 60-69 Points 0-1 When Scoring 70-79 Points 0-0 When Scoring 80+ Points 2-0
When Opponent Scores Less Than 40 Points
When Shooting 50% or Better 1-0 When Shooting Under 50% 1-2 When Shooting 35% or Better From 3 2-0 When Shooting Under 35% From 3 0-2 When Shooting 75% or Better From FT Line 0-0 When Shooting Under 75% From FT Line 2-2
When Outrebounding Opponent
When Committing Less Than 15 Turnovers
In Games Decided By 1-3 Points
In Morning Games
On Monday 1-0 On Tuesday 0-1 On Wednesday 0-0 On Thursday 0-0 On Friday 1-1 On Saturday 0-0 On Sunday 0-0
November 2-2 December 0-0 January 0-0 February 0-0 March 0-0
When Wearing White

BY THE NUM	IBERS	
DOUBLE-DOUBLES	2022-23	CAREER
Harrison Ingram	-	5
Maxime Raynaud	-	1
Brandon Angel James Keefe	-	1
James Neere	_	1
20+ POINT GAMES	2022-23	CAREER
Michael Jones	1	3
Maxime Raynaud	1	1 7
Spencer Jones Harrison Ingram	-	1
Michael O'Connell	-	1
DOUBLE-DIGIT POINTS	2022.22	CAREER
Spencer Jones	2022-23	39
Michael Jones	2	31
Brandon Angel	2	13
Maxime Raynaud	2	7
Harrison Ingram	1	18
Max Murrell	1	2 16
Michael O'Connell James Keefe	-	16 5
Isa Silva	-	1
DOUBLE BIGIT BEROUNDS	2022 22	CAREER
DOUBLE-DIGIT REBOUNDS Harrison Ingram	2022-23	CAREER 6
James Keefe	-	4
Maxime Raynaud	-	1
Brandon Angel	-	1
DOUBLE-DIGIT ASSISTS N/A	2022-23	CAREER
LED STANFORD IN SCORING	2022-23	CAREER
(includes ties)		
Michael Jones	2	2
Spencer Jones	1	18
Brandon Angel Max Murrell	1 1	7 2
Harrison Ingram	_	8
Michael O'Connell	_	3
Maxime Raynaud	-	2
Isa Silva	-	1
James Keefe	-	1
LED STANFORD IN REBOUNDING	2022-23	CAREER
(includes ties) Harrison Ingram	1	16
James Keefe	1	10
Spencer Jones	1	10
Maxime Raynaud	1	4
Brandon Angel	-	3
Michael O'Connell	-	3
Max Murrell	-	1
LED STANFORD IN ASSISTS	2022-23	CAREER
(includes ties)	2	17
Harrison Ingram Michael O'Connell	2 1	17 31
Michael Jones	1	1
Spencer Jones	-	7
Isa Silva	-	3
Maxime Raynaud	-	2
James Keefe	-	2
Max Murrell	_	1

2022-23 STANFORD TEAM HIGHS

Points	88, vs. Pacific (11-7-22)
FG made	29, twice
FG att.	59, vs. Cal Poly (11-18-22)
FG%	60.4, vs. Pacific (11-7-22)
3-pt. FG made	14, vs. Cal Poly (11-18-22)
3-pt. FG att.	29, vs. Cal Poly (11-18-22)
FT made	22, vs. Pacific (11-7-22)
FT att.	34, vs. Pacific (11-7-22)
Rebounds	42, vs. Cal Poly (11-18-22)
Assists	18, twice
Steals	7, vs. Cal Poly (11-18-22)
Blocks	9, vs. Wisconsin (11-11-22)
Fewest Turnovers	13, vs. Cal Poly (11-18-22)
Fewest Fouls	15, vs. Pacific (11-7-22)
First Half pts.	47, vs. Cal Poly (11-18-22)
Second Half pts.	44, vs. Pacific (11-7-22)

2022-23 STANFORD TEAM LOWS

50, vs. Wisconsin (11-11-22)
17, vs. Wisconsin (11-11-22)
47, vs. Wisconsin (11-11-22)
36.2, vs. Wisconsin (11-11-22)
1, vs. Wisconsin (11-11-22)
16, vs. Wisconsin (11-11-22)
8, vs. Cal Poly (11-18-22)
12, vs. Cal Poly (11-18-22)
32, vs. San Diego State (11-15-22)
6, vs. Wisconsin (11-11-22)
3, vs. San Diego State (11-15-22)
2, vs. Cal Poly (11-18-22)
17, vs. San Diego State (11-15-22)
22, vs. Cal Poly (11-18-22)
20, vs. Wisconsin (11-11-22)
30, vs. Wisconsin (11-11-22)

2022-23 OPPONENT TEAM HIGHS

Points	78, vs. Pacific (11-7-22)
FG made	28, vs. Pacific (11-7-22)
FG att.	67, vs. Pacific (11-7-22)
FG%	51.0, vs. San Diego State (11-15-22)
3-pt. FG made	11, vs. Pacific (11-7-22)
3-pt. FG att.	30, vs. Pacific (11-7-22)
FT made	14, vs. San Diego State (11-15-22)
FT att.	18, three times
Rebounds	32, vs. Wisconsin (11-11-22)
Assists	15, vs. San Diego State (11-15-22)
Steals	11, vs. Wisconsin (11-11-22)
Blocks	4, vs. Wisconsin (11-11-22)
Fewest Turnovers	9, vs. Wisconsin (11-11-22)
Fewest Fouls	17, vs. Cal Poly (11-18-22)
First Half pts.	41, vs. San Diego State (11-15-22)
Second Half pts.	46, vs. Pacific (11-7-22)

2022-23 OPPONENT TEAM LOWS

	,,,,,,,,,,,,,,,,,,,,,,,,,,,,,,,,,,,,,,,
Points	43, vs. Cal Poly (11-18-22)
FG made	12, vs. Cal Poly (11-18-22)
FG att.	43, vs. Cal Poly (11-18-22)
FG%	27.9, vs. Cal Poly (11-18-22)
3-pt. FG made	5, vs. Wisconsin (11-11-22)
3-pt. FG att.	20, vs. Wisconsin (11-11-22)
FT made	11, twice
FT att.	14, vs. Pacific (11-7-22)
Rebounds	25, vs. Cal Poly (11-18-22)
Assists	5, vs. Cal Poly (11-18-22)
Steals	4, vs. Cal Poly (11-18-22)
Blocks	1, vs. Cal Poly (11-18-22)
Most Turnovers	16, vs. Cal Poly (11-18-22)
Most Fouls	24, vs. Pacific (11-7-22)
First Half pts.	19, vs. Cal Poly (11-18-22)
Second Half pts.	24, vs. Cal Poly (11-18-22)

Max Murrell

THE LAST TIME - TEAM

Scored 100 points

 Stanford
 104, vs. UCLA (2-16-19)

 Opponent
 108, vs. Florida (11-23-17)

Scored less than 50 points

 Stanford
 39, at California (2-26-22)

 Opponent
 43, vs. Cal Poly (11-18-22)

Scored less than 40 points

Stanford 39, at California (2-26-22) Opponent 38, vs. Carroll College (12-27-15)

Overtime game

Stanford win vs. Dartmouth (89-78 on 12-16-21)
Stanford loss at Washington State (85-76 in 3OT on 2-20-21)

Double Overtime game

Stanford win vs. UCLA (107-99 in 2OT on 1-4-18)
Stanford loss at Washington State (85-76 in 3OT on 2-20-21)

Three or More Overtimes

Stanford win at Oregon State (103-101 in 4OT on 1-7-12)
Stanford loss at Washington State (85-76 in 3OT on 2-20-21)

40-point win

Stanford Stanford 98, Washington State 50 (2-28-19)
Opponent Oregon State 81, Stanford 38 (1-11-82)

50-point win

Stanford Stanford 111, Harvard 56 (11-9-07)
Opponent never

60 points in a half

 Stanford
 63 (1st half), vs. Harvard (11-9-07)

 Opponent
 60 (2nd half), at USC (1-26-02)

Between 16-20 points in a half

 Stanford
 20 (1st half), vs. Wisconsin (11-11-22)

 Opponent
 19 (1st half), vs. Cal Poly 11-18-22)

15 points or less in a half

Stanford 12 (1st half), at California (2-26-22)
Opponent 15 (1st half), Washington State (2-28-19)

50 rebounds by a team

 Stanford
 51, vs. North Carolina A&T (11-23-21)

 Opponent
 51, Portland State (11-28-18)

12 or more three-pointers in a game

Stanford 14, vs. Cal Poly (11-18-22) Opponent 15, vs. Arizona State (3-9-22)

10 or more steals in a game

 Stanford
 10, vs. USC (1-11-22)

 Opponent
 11, vs. Wisconsin (11-11-22)

25 turnovers in a game

Stanford 28, vs. Portland State (11-26-17)
Opponent 25, vs. Arkansas-Pine Bluff (12-29-14)

Five players scoring in double digits

Stanford 5, at Washington State (2-20-21)
Opponent 5, vs. Colorado (2-19-22)

More than five players scoring in double digits

Stanford 6, vs. Green Bay (11-13-15)
Opponent 6, at Colorado (3-2-17)

THE LAST TIME - INDIVIDUAL

Player recorded a double-double

Stanford James Keefe (16 pts/10 reb), vs. Arizona State (3-9-22) Opponent Christian Koloko (21 pts/10 reb), at Arizona (3-3-22)

Two players recorded a double-double

Stanford Oscar da Silva (17 pts/10 reb)/Ziaire Williams (12 pts/12 reb/10 ast), vs. Washington (1-7-21) Opponent Branden Carlsen (14 pts/12 rebs), Riley Battin (11 pts/10 rebs), at Utah (2-6-20)

Player recorded a triple-double

Stanford Ziaire Williams (12 pts/12 reb/10 ast), vs. Washington (1-7-21)
Opponent Kyle Weaver (14 pts/13 reb/10 ast), vs. Washington State (1-13-07)

Game decided by buzzer-beater

Stanford win Jaiden Delaire, vs. Oregon (12-12-21)
Stanford loss Lamont Jones, vs. Arizona (2-27-10)

30 points

Stanford Michael Jones (31), vs. Pacific (11-7-22) Opponent Terrell Brown (30), vs. Washington (2-6-22)

40 points

Stanford Casey Jacobsen (41), vs. Oregon (2-7-02) Opponent Darius McGhee (41), vs. Liberty (12-23-21)

Two players with 20 or more points

Stanford Michael Jones (31)/Maxime Raynaud (22), vs. Pacific (11-7-22) Opponent Christian Koloko (24/ Bennedict Mathurin (20), vs. Arizona (3-10-22)

Three players with 20 or more points

Stanford Brown (21)/Randle (21)/Nastic (20), vs. Arizona State (1-24-15)
Opponent Moore (25)/Brown (23)/Carmichael (21), vs. Illinois State (3-19-12)

No double-digit scorer

Stanford vs. Arizona (1-20-22) Opponent vs. Carroll College (12-27-15)

12 field goals

Stanford Oscar da Silva (12), at North Carolina A&T (12-6-20)
Opponent Terrell Brown (13), vs. Washington (2-6-22)

7 three-pointers

Stanford Tyrell Terry (7) vs. Utah (2-26-20) Opponent Darius McGhee (7), vs. Liberty (12-23-21)

15 free throws

Stanford Reid Travis (19), at Kansas (12-3-16)
Opponent Jared Cunningham (15), vs. Oregon State (3-9-11)

15 rebounds

Stanford Oscar da Silva (15), vs. Oregon (2-1-20) Opponent Jaden McDaniels (15), Washington (1-9-20)

20 rebounds


Stanford Michael Humphrey (20), at Oklahoma State (3-19-18) Opponent Andre Roberson (20), at Colorado (1-24-13)

Three players with 10 or more rebounds

Stanford Travis (12)/R. Allen (10)/Pickens (10), vs. Villanova (11-26-15)
Opponent McCoy (12)/Bailey (11)/Johnson (10), vs. UCLA (1-17-98)

10 assists

Stanford Ziaire Williams (10), vs. Washington (1-7-21) Opponent James Akinjo (11), at Baylor (11-20-21)



#1 ISA SILVA _____

Sophomore | Guard | 6-4 | 190 Sacramento, Calif. | Jesuit | Undeclared

Three things to know...

- 1: Consensus four-star recruit, rated No. 53 nationally by ESPN, No. 66 by 247Sports and No. 73 by Rivals
- 2: True point guard with an excellent feel for the game and high basketball IQ
- 3: Five relatives graduated from Stanford, and cousin, Josue, is a manager for the team. Grandfather, Rafael, had his oral history as a bracero immigrant archived at Stanford's Special Collections and University Archives

Career Accolades: N/A

Trending: Shot 50% from 3-point range as a freshman ... Earned second-career start last time out vs. Cal Poly (Nov. 18)

SILVA'S CAREER HIGHS

Points	12, at Santa Clara 11/12/21
FG	5, at Santa Clara 11/12/21
FGA	9, at Santa Clara 11/12/21
3FG	2, three times
3FGA	4, at Santa Clara 11/12/21
FT	2, three times
FTA	3, vs. Texas 12/19/21
Rebounds	4, three times
Assists	5, vs. Valparaiso 11/17/21
Blocks	1, three times
Steals	3, twice
Minutes	24. three times

Date	<u> </u>	IVIIII	FG-FGP	FLL	SFG-FGA	ru	FI-FIA	ru	0/0/1	Avg		FU	A/ I		<u> </u>		Avg
11/07/22		16	0-0	.000	0-0	.000	0-0	.000	0/0/0	0.0	2	0	0/1	0	0	0	0.0
11/11/22		12	1-1	1.000	0-0	.000	1-2	.500	0/0/0	0.0	4	0	0/1	0	1	3	1.5
11/15/22		16	2-5	.400	0-1	.000	1-1	1.000	0/0/0	0.0	3	0	2/2	0	0	5	2.7
11/18/22	*	18	2-3	.667	0-1	.000	0-0	.000	0/4/4	1.0	3	0	2/1	0	1	4	3.0
	11/07/22 11/11/22 11/15/22	11/07/22 11/11/22 11/15/22	11/07/22 16 11/11/22 12 11/15/22 16	11/07/22 16 0-0 11/11/22 12 1-1 11/15/22 16 2-5	11/07/22 16 0-0 .000 11/11/22 12 1-1 1.000 11/15/22 16 2-5 .400	11/07/22 16 0-0 .000 0-0 11/11/22 12 1-1 1.000 0-0 11/15/22 16 2-5 .400 0-1	11/07/22 16 0-0 .000 0-0 .000 11/11/22 12 1-1 1.000 0-0 .000 11/15/22 16 2-5 .400 0-1 .000	11/07/22 16 0-0 .000 0-0 .000 0-0 11/11/22 12 1-1 1.000 0-0 .000 1-2 11/15/22 16 2-5 .400 0-1 .000 1-1	11/07/22 16 0-0 .000 0-0 .000 0-0 .000 11/11/22 12 1-1 1.000 0-0 .000 1-2 .500 11/15/22 16 2-5 .400 0-1 .000 1-1 1.000	11/07/22 16 0-0 .000 0-0 .000 0-0 .000 0/0/0 11/11/22 12 1-1 1.000 0-0 .000 1-2 .500 0/0/0 11/15/22 16 2-5 .400 0-1 .000 1-1 1.000 0/0/0	11/07/22 16 0-0 .000 0-0 .000 0-0 .000 0-0 .000 0/0/ 0.0 11/11/22 12 1-1 1.000 0-0 .000 1-2 .500 0/0/0 0.0 11/15/22 16 2-5 .400 0-1 .000 1-1 1.000 0/0/0 0.0	11/07/22 16 0-0 .000 0-0 .000 0-0 .000 0/0 0/0 0.0 2 11/11/22 12 1-1 1.000 0-0 .000 1-2 .500 0/0/0 0.0 4 11/15/22 16 2-5 .400 0-1 .000 1-1 1.000 0/0/0 0.0 3	11/07/22 16 0-0 .000 0-0 .000 0-0 .000 0/0/0 0.0 2 0 11/11/22 12 1-1 1.000 0-0 .000 1-2 .500 0/0/0 0.0 4 0 11/15/22 16 2-5 .400 0-1 .000 1-1 1.000 0/0/0 0.0 3 0	11/07/22 16 0-0 .000 0-0 .000 0-0 .000 0/0 0.0 2 0 0/1 11/11/22 12 1-1 1.000 0-0 .000 1-2 .500 0/0/0 0.0 4 0 0/1 11/15/22 16 2-5 .400 0-1 .000 1-1 1.000 0/0/0 0.0 3 0 2/2	$\begin{array}{cccccccccccccccccccccccccccccccccccc$	$\begin{array}{cccccccccccccccccccccccccccccccccccc$	$\begin{array}{cccccccccccccccccccccccccccccccccccc$

2022-23 GAME-BY-GAME

SILVA'S SEASON HIGHS

Points 5, vs. San Dlego State 11/15/22
FG2, twice
FGA 5, vs. San Diego State 11/15/22
3FG
3FGA
FT 1, twice
FTA2, vs. Wisconsin 11/11/22
Rebounds4, vs. Cal Poly 11/18/22
Assists2, twice
Blocks
Steals1, twice
Minutes18, vs. Cal Poly 11/18/22

			3-POINT										REBOUNDING												
YEAR	GP	GS	Min	Avg	FG	FGA	Рст	FG	FGA	Рст	FT	FTA	Рст	Off	DEF	Тот	Avg	PF	FO	Ast	TO	BLK	(STL	. PTS	Avg
2021-22	32	1	445	13.9	40	101	.396	19	38	.500	12	19	.632	7	28	35	1.1	49	0	38	52	3	20	111	3.5
2022-23	4	1	62	15.5	5	9	.556	0	2	.000	2	3	.667	0	4	4	1.0	12	0	4	5	0	2	12	3.0
TOTAL	36	2	507	14.1	45	110	.409	19	40	.475	14	22	.636	7	32	39	1.1	61	0	42	57	3	22	123	3.4



#3 JARVIS MOSS _____

Sophomore | Guard | 6-4 | 200 Concord, N.C. | Cannon School | Undeclared

Three things to know...

- 1: All-around guard and one of the best shooters in the 2021 recruiting class
- 2: Consensus three-star recruit, averaged 26 points per game as a senior for Cannon
- 3: Led Cannon to back-to-back NCASAA state championships

Career Accolades: N/A

Trending: Played a career-high eight minutes in the opener against Pacific (Nov. 7).

MOSS' CAREER HIGHS

Points
FG
FGA4, vs. Cal Poly 11/18/22
3FG
3FGA2, three times
FT
FTA
Rebounds3, vs. Cal Poly 11/18/22
Assists1, twice
Blocks
Steals
Minutes8, vs. Pacific 11/7/22

2022-23 GAME-BY-GAME

Opponent	Date	GS	Min	FG-FGA	Pct	3FG-FGA	Pct	FT-FTA	Pct	O/D/T	Avg	PF	FO	A/T	B	S	P	Avg
PACIFIC	11/07/22		8	0-3	.000	0-2	.000	0-0	.000	0/2/2	2.0	0	0	0/0	0	0	0	0.0
vs Wisconsin	11/11/22	DNP																
SAN DIEGO ST.	11/15/22	DNP																
CAL POLY	11/18/22		6	0-4	.000	0-2	.000	0-0	.000	1/2/3	2.5	1	0	1/0	0	0	0	0.0

MOSS' SEASON HIGHS

Points
FG
FGA4, vs. Cal Poly 11/18/22
3FG
3FGA
FT
FTA
Rebounds3, vs. Cal Poly 11/18/22
Assists1, vs. Cal Poly 11/18/22
Blocks
Steals
Minutes8, vs. Pacific 11/7/22

		3-POINT F									REBOUNDING														
YEAR	GP	GS	Min	Avg	FG	FGA	Рст	FG	FGA	Рст	FT	FTA	Рст	Off	DEF	Тот	Avg	PF	FO	Ast	TO	BL	< STL	<u>PTS</u>	Avg
2021-22	5	0	13	2.6	0	7	.000	0	5	.000	0	0	.000	0	1	1	0.2	1	0	1	1	0	0	0	0.0
2022-23	2	0	14	7.0	0	7	.000	0	4	.000	0	0	.000	1	4	5	2.5	1	0	1	0	0	0	0	0.0
TOTAL	7	0	27	3.9	0	14	.000	0	9	.000	0	0	.000	1	5	6	0.9	2	0	2	1	0	0	0	0.0



#5 MICHAEL O'CONNELL _____

Junior | Guard | 6-2 | 195 Mineola, N.Y. | Blair Academy (N.J.) | Economics

Three things to know...

- 1: First prospect since recruiting databases began to be rated a top-100 recruit in both basketball (247 Sports) and lacrosse (Inside Lacrosse) at the time of his signing.
- 2: Was committed to Maryland for lacrosse before electing to play basketball at Stanford
- 3: Ranks third in the Pac-12 among returning guards conference wide in assists per game (3.6).

Career Accolades: CoSIDA Academic All-District (2022) ... Pac-12 Freshman of the Week (Feb. 1, 2021) ... Pac-12 Academic Honor Roll (2022)

Trending: Ranks third among Pac-12 returners in assists per game (3.6), had the 2022 Pac-12 Tournament's best assist-to-turnover ratio (11-to-1) ... Four assists on opening day against Pacific (Nov. 7) ... Leads team with 1.5 steals per game, ranks 9th in the Pac-12.

O'CONNELL'S CAREER HIGHS

Points	20, vs. USC 2/2/21
FG	
FGA	13, at Santa Clara 11/12/19
3FG	4, at Arizona 3/3/22
3FGA	6, at Arizona 3/3/22
FT	
FTA	8, twice
Rebounds	9, vs. California 2/7/21
Assists	8, twice
Blocks	1, four times
Steals	4, twice
Minutes	52. at Washington State 2/20/21

O'CONNELL'S SEASON HIGHS

Points	9, vs. Pacific 11/7/22
FG	3, vs. Pacific 11/7/22
FGA	5, twice
3FG	1, vs. Pacific 11/7/22
3FGA	3, vs. Pacific 11/7/22
FT	2, vs. Pacific 11/7/22
FTA	2, vs. Pacific 11/7/22
Rebounds	5, vs. Wisconsin 11/11/22
Assists	4, vs. Pacific 11/7/22
Blocks	
Steals	2, twice
Minutes	28, vs. Wisconsin 11/11/22

2022-23 GAME-BY-GAME

Opponent	Date	GS	Min	FG-FGA	Pct	3FG-FGA	Pct	FT-FTA	Pct	O/D/T	Avg	PF	_FO_	_A/T_	B	S	P	Avg
PACIFIC	11/07/22	*	25	3-5	.600	1-3	.333	2-2	1.000	0/2/2	2.0	2	0	4/2	0	1	9	9.0
vs Wisconsin	11/11/22	*	28	1-5	.200	0-1	.000	1-1	1.000	1/4/5	3.5	2	0	2/1	0	2	3	6.0
SAN DIEGO ST.	11/15/22	*	22	0-2	.000	0-2	.000	1-2	.500	1/1/2	3.0	4	0	1/2	0	1	1	4.3
CAL POLY	11/18/22		22	1-3	.333	0-0	.000	0-0	.000	1/1/2	2.8	1	0	2/2	0	2	2	3.8



#10 MAX MURRELL

Junior | Forward | 6-9 | 225 Omaha, Neb. | Millard North | Computer Science

Three things to know...

- 1: 247Sports (#79) and Rivals (#116) four-star recruit. Ranked 14th and 23rd nationally at his position, respectively.
- 2: Reached Nebraska state championship game with Millard North. Broke school record for blocks in a game, season and career, and career field goal percentage.
- 3: Selected Stanford over Creighton, Iowa, Minnesota and TCU.

Career Accolades: Pac-12 Academic Honor Roll (2022)

Trending: Leads the Pac-12 in 3-point percentage through Nov. 19 (83.3%) ... Had 15 points and six rebounds last time out against Cal Poly (Nov. 18) ... Led the nation in free throws made without a miss (16-for-16) as a freshman in 2020-21, is an 83.3% FT shooter for his career.

MURRELL'S CAREER HIGHS

Points 18, vs. North Carolina A&T 11/23/21
FG 6, vs. North Carolina A&T 11/23/21
FGA 8, vs. North Carolina A&T 11/23/21
3FG 4, twice
3FGA 6, vs. North Carolina A&T 11/23/21
FT 4, twice
FTA6, at Washington 1/15/22
Rebounds6, vs. Cal Poly 11/18/22
Rebounds
Assists3, vs. Arizona 3/10/22

MURRELL'S SEASON HIGHS

Points 15, vs. Cal Poly 11/18/22
FG4, vs. Cal Poly 11/18/22
FGA7, vs. Cal Poly 11/18/22
3FG4, vs. Cal Poly 11/18/22
3FGA5, vs. Cal Poly 11/18/22
FT 3, vs. Cal Poly 11/18/22
FTA4, vs. Cal Poly 11/18/22
Rebounds6, vs. Cal Poly 11/18/22
Assists1, twice
Blocks1, vs. San Diego State 11/15/22
Steals1, twice
Minutes21, vs. Cal Poly 11/18/22

2022-23 GAME-BY-GAME

Opponent	Date	65	IVIII	FG-FG <i>F</i>	PCt	3FG-FGA	PCt	FI-FIA	PCt	U/U/ I	Avg	PF	FU	A/I	В	_ 5	- Р	AVg
PACIFIC	11/07/22		15	0-0	.000	0-0	.000	2-2	1.000	0/3/3	3.0	0	0	1/2	0	1	2	2.0
vs Wisconsin	11/11/22		4	0-0	.000	0-0	.000	2-3	.667	0/0/0	1.5	1	0	0/0	0	0	2	2.0
SAN DIEGO ST.	11/15/22		11	2-2	1.000	1-1	1.000	0-0	.000	1/0/1	1.3	1	0	0/1	1	0	5	3.0
CAL POLY	11/18/22		21	4-7	.571	4-5	.800	3-4	.750	1/5/6	2.5	2	0	1/0	0	1	15	6.0

			3-POINT											REBOUNDING											
YEAR	GP	GS	Min	Avg	FG	FGA	Рст	FG	FGA	Рст	FT	FTA	Рст	OF	F DEF	Тот	Avg	PF	FO	Ast	TO	BL	(STL	<u>. Pts</u>	Avg
2020-21	21	0	166	7.9	15	30	.500	2	9	.222	16	16	1.000	5	13	18	0.9	17	0	4	11	7	5	48	2.3
2021-22	32	5	319	10.0	26	86	.302	13	56	.232	12	17	.706	8	26	34	1.1	25	0	13	17	13	6	77	2.4
2022-23	4	0	51	12.8	6	9	.667	5	6	.833	7	9	.778	2	8	10	2.5	4	0	2	3	1	2	24	6.0
TOTAL	57	5	526	9.4	47	125	376	20	71	282	25	42	633	15	47	62	11	46	0	10	21	21	12	149	2.6



#11 RYAN AGARWAL

Freshman | Guard | 6-6 | 190 Coppell, Texas | Coppell | Undeclared

Three things to know...

- 1: One of three Division I college basketball players of Indian descent, along with Ishaan Jagiasi (Penn State) and Amaan Sandhu (Monmouth)
- 2: Four-star wing by Rivals and ESPN, once rated as high as No. 84 nationally by Rivals
- 3: One of the top 3-point shooters in the 2022 recruiting class

Career Accolades: N/A

Trending: Career-high eight points last time out vs. Cal Poly (Nov. 18)

AGARWAL'S CAREER HIGHS

Points	8, vs. Cal Poly 11/18/22
FG	3, vs. Cal Poly 11/18/22
FGA	5, vs. Cal Poly 11/18/22
3FG	2, vs. Cal Poly 11/18/22
3FGA	3, vs. Cal Poly 11/18/22
FT	
FTA	
Rebounds	1, twice
Assists	1, vs. Cal Poly 11/18/22
Blocks	
Steals	1, vs. Pacific 11/7/22
Minutes	15, vs. Cal Poly 11/18/22

2022-23 GAME-BY-GAME

Opponent	Date	GS	Min	FG-FGA	Pct	3FG-FGA	Pct	FT-FTA	Pct	O/D/T	Avg	PF	FO	A/T	В	S	P	Avg
PACIFIC	11/07/22		6	0-2	.000	0-2	.000	0-0	.000	0/1/1	1.0	0	0	0/2	0	1	0	0.0
vs. Wisconsin	11/11/22	DNP																
SAN DIEGO ST.	11/15/22	DNP																
CAL POLY	11/18/22		15	3-5	.600	2-3	.667	0-0	.000	0/1/1	1.0	2	0	1/1	0	0	8	4.0

AGARWAL'S SEASON HIGHS

Points	8, vs. Cal Poly 11/18/22
FG	3, vs. Cal Poly 11/18/22
FGA	5, vs. Cal Poly 11/18/22
3FG	2, vs. Cal Poly 11/18/22
3FGA	3, vs. Cal Poly 11/18/22
FT	
FTA	
Rebounds	1, twice
Assists	1, vs. Cal Poly 11/18/22
Blocks	
Steals	1, vs. Pacific 11/7/22
Minutes	15 vs. Cal Poly 11/18/22

								3-POINT						REBOUNDING											
YEAR	GP	GS	Min	Avg	FG	FGA	Рст	FG	FGA	Рст	FT	FTA	Рст	Off	DEF	Тот	Avg	PF	FO	Ast	TO	BL	< STL	<u>PTS</u>	Avg
2022-23	2	0	21	10.5	3	7	.429	2	5	.400	0	0	.000	0	2	2	1.0	2	0	1	3	0	1	8	4.0
TOTAL	2	0	21	10.5	3	7	.429	2	5	.400	0	0	.000	0	2	2	1.0	2	0	1	3	0	1	8	4.0



JONES' CAREER HIGHS

Points 31, vs. Pacific 11/7/22
FG
FGA 15, vs. Pacific 11/7/22
3FG 8, at Richmond 1/24/22
3FGA12, vs. George Mason 1/25/20
FT 10, vs. Pacific 11/7/22
FTA 12, vs. Pacific 11/7/22
Rebounds7, at Rhode Island 2/12/22
Assists8, vs. East Carolina 11/21/21
Blocks2, five times
Steals3, three times
Minutes41, at George Washington 1/29/20

JONES' SEASON HIGHS

Points	31, vs. Pacific 11/7/22
FG	9, vs. Pacific 11/7/22
FGA	15, vs. Pacific 11/7/22
3FG	3, vs. Pacific 11/7/22
3FGA	
FT	10, vs. Pacific 11/7/22
FTA	12, vs. Pacific 11/7/22
Rebounds	5, vs. Pacific 11/7/22
Assists	3, vs. Pacific 11/7/22
Blocks	2, vs. Wisconsin 11/11/22
Steals	1, vs. Pacific 11/7/22
Minutes	35, vs. Pacific 11/7/22

#13 MICHAEL JONES _____

Graduate Student | Guard | 6-5 | 205 Woodbury, Minn. | Woodbury | Davidson | M.S. Statistics

Three things to know...

- 1: First graduate transfer in Stanford men's basketball history
- 2: Ended Davidson career ranked fifth in program history in 3-point percentage (40.3 %, minimum 120 made)
- 3: One of two returners in college basketball to have scored 400 points while shooting at least 46 percent from the floor, 42 percent from 3-point range and 84 percent from the free throw line (Isiaih Mosley, Missouri) last season

Career Accolades: N/A

Trending: Scored a career-high 31 points in his Stanford debut against Pacific (Nov. 7), marking the best debut by a Stanford player on record. First 30-point game by a Stanford player since Jan. 4, 2021 (Oscar da Silva vs. Oregon State), and most in a single game by a Pac-12 player this season ... Reached NCAA Tournament with 10-seed Davidson in 2022.

2022-23 GAME-BY-GAME

Opponent	Date	GS	Min	FG-FGA	Pct	3FG-FGA	Pct	FT-FTA	Pct	O/D/T	Avg	PF	FO	A/T	B	S	P	Avg
PACIFIC	11/07/22	*	35	9-15	.600	3-8	.375	10-12	.833	0/5/5	5.0	2	0	3/0	0	1	31	31.0
vs Wisconsin	11/11/22	*	33	3-7	.429	0-2	.000	3-5	.600	1/3/4	4.5	2	0	1/2	2	0	9	20.0
SAN DIEGO ST.	11/15/22	*	27	0-4	.000	0-1	.000	0-1	.000	0/3/3	4.0	3	0	3/2	0	1	0	13.3
CAL POLY	11/18/22		20	4-6	.667	3-5	.600	4-5	.800	0/2/2	3.5	0	0	1/1	1	0	15	13.8

				3-POINT										REBOUNDING											
YEAR	GP	GS	Min	Avg	FG	FGA	Рст	FG	FGA	Рст	FT	FTA	Рст	Off	DEF	Тот	Avg	PF	FO	Ast	TO	BL	<u>(STL</u>	<u>PTS</u>	Avg
2019-20	26	21	591	22.7	50	112	.446	39	92	.424	8	12	.667	12	34	46	1.8	31	0	24	15	5	17	147	5.7
2020-21	22	1	381	17.3	41	86	.477	16	52	.308	14	22	.636	14	26	40	1.8	26	0	26	10	2	15	112	5.1
2021-22	34	34	1056	31.0	129	280	.461	69	164	.421	75	89	.843	19	104	123	3.6	57	0	66	36	10	33	402	11.8
2022-23	4	3	115	28.8	16	32	.500	6	16	.375	17	23	.739	11	13	14	3.5	7	0	8	5	3	2	55	13.8
TOTAL	86	59	2141	24.9	236	510	.463	130	324	.401	114	146	.781	46	177	223	2.6	121	0	124	66	20	67	716	8.3



JONES' CAREER HIGHS

Points	28, vs. Arizona 3/10/22
FG	12, vs. Arizona 3/10/22
FGA	18, vs. Arizona 3/10/22
3FG	6, twice
3FGA	12, vs. Arizona State 3/9/22
FT	5, twice
FTA	7, vs. San Diego State 11/15/22
Rebounds	8,four times
Assists	4, three times
Blocks	4, vs. Wisconsin 11/11/22
Steals	4, vs. Washington 2/6/22
Minutes	47, at Washington State 2/20/21

JONES' SEASON HIGHS

Points 15, vs. San Diego State 11/15/22
FG 4, twice
FGA 15, vs. San Diego State 11/15/22
3FG
3FGA 7, vs. San Diego State 11/15/22
FT 5, vs. San Diego State 11/15/22
FTA 7, vs. San Diego State 11/15/22
Rebounds 6, vs. San Diego State 11/15/22
Assists1, twice
Blocks 4, vs. Wisconsin 11/11/22
Steals1, twice
Minutes26, vs. San Diego State 11/15/22

#14 SPENCER JONES _____

Senior | Forward | 6-7 | 225

Roeland Park, Kan. | Bishop Miege | Management Science & Engineering

Three things to know...

- 1: Elite shooter on the wing, great defender. One of the best forwards in the Pac-12.
- 2: Committed to Stanford two weeks after first recruiting call.
- 3: He was one of six players league-wide last season, and is one of two returners, to earn both all-conference and all-defense honors

Career Accolades: 2022-23 Preseason All-Pac-12 first team ... 2022 All-Pac-12 honorable mention ... 2022 Pac-12 All-Defense honorable mention ... 2021 Diamond Head Classic All-Tournament Team ... 2022 Pac-12 Tournament All-Tournament Team

Trending: 9th all-time in made 3-pointers at Stanford (193). Three away from tying for eighth (Dorian Pickens '18) ... Averaged 27.0 points per game at the 2022 Pac-12 Tournament, finished 2021-22 with seven 20-point outings ... Made season debut Nov. 11 vs. Wisconsin with eight points and a career-high four blocks ... One of seven players nationally averaging at least 11.0 points, 2.0 blocks and one made three per game, and one of two in the Pac-12 (Branden Carlson, Utah) ... Averaging 12.5 points per game over the last two games.

2022-23 GAME-BY-GAME

Opponent	Date	65	IVIII	FG-FGA	PCt	3FG-FGA	PCt	FI-FIA	PCt	U/U/ I	AVg	PF	FU	A/I	В	_ 5	P	AVg
PACIFIC	11/07/22	DNP																
vs Wisconsin	11/11/22		20	3-9	.333	0-5	.000	2-2	1.000	1/3/4	4.0	2	0	1/2	4	1	8	8.0
SAN DIEGO ST.	11/15/22		26	4-15	.267	2-7	.286	5-7	.714	3/3/6	5.0	1	0	1/0	3	1	15	11.5
CAL POLY	11/18/22	*	20	4-9	.444	2-5	.400	0-0	.000	3/2/5	5.0	3	0	0/0	0	0	10	11.0

			3-POINT											REE	OUN	DING									
YEAR	GP	GS	Min	Avg	FG	FGA	Рст	FG	FGA	Рст	FT	FTA	Рст	Off	DEF	Тот	Avg	PF	FO	Ast	TO	BL	(STL	. PTS	Avg
2019-20	32	29	913	28.5	93	221	.421	81	188	.431	16	23	.696	16	85	101	3.2	59	0	27	27	28	19	283	8.8
2020-21	26	25	735	28.3	72	173	.416	46	124	.371	22	33	.667	21	80	101	3.9	81	1	27	31	17	32	212	8.2
2021-22	31	31	827	26.7	136	287	.474	62	165	.376	39	52	.750	52	86	138	4.5	80	1	35	45	18	27	373	12.0
2022-23	3	1	66	22.0	11	33	.333	4	17	.235	7	9	.778	7	8	15	5.0	6	0	2	2	7	2	33	11.0
TOTAL	92	86	2541	27.6	312	714	.437	193	494	.391	84	117	.718	96	259	355	3.9	226	5 2	91	105	70	80	901	9.8



#15 BENNY GEALER _____

Freshman | Guard | 6-1 | 160 San Pedro, Calif. | Rolling Hills Prep | Undeclared

Three things to know...

- 1: Won the gold medal with Team USA at the 2022 Maccabi Games in Israel
- 2: 3-star recruit at point guard from Rivals
- 3: Valedictorian at Rolling Hills Prep with a 4.8 GPA

Career Accolades: N/A

Trending: N/A

GEALER'S CAREER HIGHS

	_	_

2022-23 GAME-BY-GAME

Opponent	Date	GS	Min	FG-FGA	Pct	3FG-FGA	Pct	FT-FTA	Pct	O/D/T	Avg	PF	FO	A/T	В	S	Р	Avg
PACIFIC	11/07/22	DNP																
vs. Wisconsin	11/11/22	DNP																
SAN DIEGO ST.	11/15/22	DNP																
CAL POLY	11/18/22	DNP																

GEALER'S SEASON HIGHS

Points
FG
FGA
3FG
3FGA
FT
FTA
Rebounds
Assists
Blocks
Steals
Minutes

								3-P	OINT					REE	BOUN	DING									
YEAR	GP	GS	Min	Avg	FG	FGA	Рст	FG	FGA	Рст	FT	FTA	Рст	Off	DEF	Тот	Avg	PF	FO	Ast	TO	BLK	STL	. PTS	Avg
2022-23	0	0	0	0.0	0	0	.000	0	0	.000	0	0	.000	0	0	0	0.0	0	0	0	0	0	0	0	0.0
TOTAL	0	0	0	0.0	0	0	.000	0	0	.000	0	0	.000	0	0	0	0.0	0	0	0	0	0	0	0	0.0



#21 NEAL BEGOVICH

Redshirt Junior | Forward | 6-9 | 230 San Francisco, Calif. | St. Ignatius College Prep | Economics

Three things to know...

- 1: Surprised with a scholarship for the 2022-23 season after spending his first three as a walk-on
- 2: Two brothers graduated from Stanford, including Daniel, who played on the basketball team with him from 2019-22
- 3: Switched jersey number from 0 to 21, previously worn by Daniel, to honor his late father, Dan, who played basketbal at Cal

Career Accolades: Pac-12 Academic Honor Roll (2021, 2022) ... NABC Honors Court (2022)

Trending: Made season debut Nov. 18 against Cal Poly, scored two points.

BEGOVICH'S CAREER HIGHS

Points 3, at North Carolina A&T 12/6/20
FG
FGA4, vs. Cal Poly 11/18/22
3FG 1, at North Carolina A&T 12/6/20
3FGA2, vs. Cal Poly 11/18/22
FT
FTA
Rebounds
Assists
Blocks
Steals
Minutes5, vs. Cal Poly 11/18/22

Opponent	Date	GS	MIN	FG-FGA	PCT 31	-G-FGA	PCt	FI-FIA	PCt	U/U/ I	Avg	PF	FU	A/I	В	5	Р	AVg
PACIFIC	11/07/22	DNP																
vs. Wisconsin	11/11/22	DNP																
SAN DIEGO ST.	11/15/22	DNP																
CAL POLY	11/18/22		5	1-4	.250	0-2	.000	0-0	.000	0/1/1	1.0	1	0	0/0	0	0	2	2.0

2022-23 GAME-BY-GAME

BEGOVICH'S SEASON HIGHS

Points2, vs. Cal Poly 11/18/22
FG1, vs. Cal Poly 11/18/22
FGA4, vs. Cal Poly 11/18/22
3FG
3FGA2, vs. Cal Poly 11/18/22
FT
FTA
Rebounds1, vs. Cal Poly 11/18/22
Assists
Blocks
Steals
Minutes5, vs. Cal Poly 11/18/22

								3-POINT							BOUN	DING									
YEAR	GP	GS	Min	Avg	FG	FGA	Рст	FG	FGA	Рст	FT	FTA	Рст	Off	DEF	Тот	Avg	PF	FO	Ast	TO	BL	<u> </u>	_ PTS	Avg
2020-21	3	0	7	2.3	3	3	1.000	1	1	1.000	0	0	.000	0	1	1	0.3	0	0	0	0	0	0	7	2.3
2021-22	4	0	11	2.8	1	2	.500	0	1	.000	0	0	.000	0	1	1	0.3	2	0	0	0	0	0	2	0.5
2022-23	1	0	5	5.0	1	4	.250	0	2	.000	0	0	.000	0	1	1	1.0	1	0	0	0	0	0_	2	2.0
TOTAL	8	0	23	2.9	5	9	.556	1	4	.250	0	0	.000	0	3	3	0.4	3	0	0	0	0	0	11	1.4



KEEFE'S CAREER HIGHS

Points	17, vs. Washington 2/6/22
FG	7, twice
FGA	9, vs. Washington 2/6/22
3FG	
3FGA	1, vs. Arizona 3/10/22
FT	6, vs. Arizona State 1/22/22
FTA	
Rebounds	11, vs. California 2/1/22
Assists	4, vs. Dartmouth 12/16/21
Blocks	3, vs. USC 1/11/22
Steals	2, three times
Minutes	32. vs. Dartmouth 12/16/21

KEEFE'S SEASON HIGHS

Points	9, vs. San Diego State 11/15/22
FG	3, twice
FGA	5, vs. San Diego State 11/15/22
3FG	
3FGA	
FT	3, twice
FTA	
Rebounds	7, vs. Cal Poly 11/18/22
Assists	2, vs. Pacific 11/7/22
Blocks	
Steals	2 vs. Cal Poly 11/18/22
Minutes	24. vs. San Diego State 11/15/22

#22 JAMES KEEFE

Senior | Forward | 6-9 | 240 Los Angeles, Calif. | Loyola | Economics

Three things to know...

- 1: Physical rim-running forward, tireless worker. Can defend both post positions.
- 2: Son of Adam Keefe, a nine-year NBA veteran and Stanford's all-time leading rebounder (1,119) and third-leading scorer (2,319), and Kristin Klein Keefe, an Olympian and four-time All-American on the Stanford volleyball team. Older sisters Caitlin and Michaela, class of 2020, played for Stanford's volleyball team, and won three national titles. Youngest sister, Kerry, is a freshman on the volleyball team at Duke.
- 3: Spent the summer as a private equity summer analyst at KKR

Career Accolades: CoSIDA Academic All-District (2022) ... Pac-12 Academic Honor Roll (2021, 2022) ... NABC Honors Court (2022)

Trending: First-career double-double, including buzzer-beater for the win with 16 points and 10 rebounds, against Arizona State in the first round of the 2022 Pac-12 Tournament ... Shooting 75 percent from the floor through four games.

2022-23 GAME-BY-GAME

Opponent	Date	GS	MIN	FG-FG/	A PCT .	3FG-FGA	PCT	FI-FIA	PCT	U/U/ I	Avg	PF	FU	A/I	В	5	Р	Avg
PACIFIC	11/07/22	*	19	2-2	1.000	0-0	.000	3-9	.333	0/2/2	2.0	1	0	2/1	0	1	7	7.0
vs Wisconsin	11/11/22	*	16	1-2	.500	0-0	.000	0-0	.000	0/4/4	3.0	2	0	1/4	0	1	2	4.5
SAN DIEGO ST.	11/15/22	*	24	3-5	.600	0-0	.000	3-5	.600	3/1/4	3.3	2	0	0/2	0	0	9	6.0
CAL POLY	11/18/22	*	15	3-3	1.000	0-0	.000	1-2	.500	3/4/7	4.3	3	0	0/2	0	2	7	6.3

				3-POINT									REBOUNDING												
YEAR	GP	GS	Min	Avg	FG	FGA	Рст	FG	FGA	Рст	FT	FTA	Рст	Off	DEF	Тот	Avg	PF	FO	Ast	TO	BL	(STL	_ PTS	Avg
2019-20	30	0	272	9.1	27	51	.529	0	0	.000	12	32	.375	16	44	60	2.0	42	0	4	11	7	5	66	2.2
2020-21	24	0	182	7.6	9	26	.346	0	0	.000	12	20	.600	14	28	42	1.8	18	0	6	7	3	4	30	1.3
2021-22	30	24	611	20.4	63	105	.600	0	1	.000	34	56	.607	57	86	143	4.8	50	1	20	21	11	11	160	5.3
2022-23	4	4	74	18.5	9	12	.750	0	0	.000	7	16	.438	6	11	17	4.3	8	0	3	9	0	4	25	6.3
TOTAL	88	28	1139	12.9	108	194	.557	0	1	.000	65	124	.524	93	169	262	3.0	118	1	33	48	21	24	281	3.2



#23 BRANDON ANGEL _____

Junior | Forward | 6-8 | 240 San Diego, Calif. | Torrey Pines | Economics

Three things to know...

- 1: 247Sports four-star recruit (#123). Top-25 rated forward nationally
- 2: Elite shooter who can line up at either forward position. Chose Stanford over California and Wisconsin
- 3: Ranked fourth in the Pac-12 as a sophomore in scoring off the bench

Career Accolades: Pac-12 Academic Honor Roll (2022)

Trending: Earned first start of his career in the season opener against Pacific (Nov. 7) ... Fourth on the team with 8.8 points per game, led the team with 14 points in Milwaukee against Wisconsin (Nov. 11).

ANGEL'S CAREER HIGHS

Points18, vs. Dartmouth 12/16/21
FG7, vs. Dartmouth 12/16/21
FGA11, three times
3FG4, at Arizona State 3/5/22
3FGA 7, vs. Utah 2/17/22
FT 7, vs. Arizona State 1/22/22
FTA 7, vs. Arizona State 1/22/22
Rebounds 10, at Oregon 2/10/22
Assists3, three times
Blocks
Steals 3, at Washington State 1/13/22
Minutes31. vs. Wisconsin 11/11/22

Points	12, vs. Wisconsin 11/11/22
FG	5, vs. Wisconsin 11/11/22
FGA	11, vs. Wisconsin 11/11/22
3FG	
3FGA	5, vs. Wisconsin 11/11/22
FT	3, twice
FTA	4, twice
Rebounds	4, vs. San Diego State 11/15/22
Assists	1, twice
Blocks	
Steals	
Minutes	31, vs. Wisconsin 11/11/22

ANGEL'S SEASON HIGHS

2022-23 GAME-BY-GAME

10.0
12.0
9 11.0
2 8.8

				3-POINT									REBOUNDING												
YEAR	GP	GS	Min	Avg	FG	FGA	Рст	FG	FGA	Рст	FT	FTA	Рст Р	Off	DEF	Тот	Avg	PF	FO	Ast	TO	BLI	K STL	<u>. Pts</u>	Avg
2020-21	17	0	154	9.1	11	36	.306	5	20	.250	4	4	1.000	2	18	20	1.2	19	0	4	10	1	4	31	1.8
2021-22	32	0	636	19.9	86	183	.470	30	84	.357	45	56	.804	24	70	94	2.9	66	0	21	34	4	11	247	7.7
2022-23	4	4	100	25.0	13	23	.565	3	10	.300	6	8	.750	3	8	11	2.8	12	0	3	9	0	0	35	8.8
TOTAL	53	4	890	16.8	110	242	455	38	114	333	55	68	809	29	96	125	2.4	97	0	28	53	5	15	313	5.9



#24 JAYLEN THOMPSON _____

Freshman | Forward | 6-8 | 195 Oakland, Calif. | Southern California Academy | Undeclared

Three things to know...

- 1: Consensus four-star recruit, rated as high as No. 67 by 247Sports
- 2: Elite athlete, switchable defender who can guard multiple positions
- 3: Selected Stanford over USC, Arizona, Arizona State, Harvard, Cal and Washington

Career Accolades: N/A

Trending: N/A

THOMPSON'S CAREER HIGHS

Points
FG
FGA
3FG
3FGA
FT
FTA
Rebounds
Assists
Blocks
Steals
Minutes

2022-23 GAME-BY-GAME

Opponent	Date	GS	Min	FG-FGA	Pct	3FG-FGA	Pct	FT-FTA	Pct	O/D/T	Avg	PF	FO	A/T	В	S	Р	Avg
PACIFIC	11/07/22	DNP																_
vs. Wisconsin	11/11/22	DNP																
SAN DIEGO ST.	11/15/22	DNP																
CAL POLY	11/18/22	DNP																

THOMPSON'S SEASON HIGHS

Points
FG
FGA
3FG
3FGA
FT
FTA
Rebounds
Assists
Blocks
Steals
Minutes

- CAREER STATS ———————

								3-POINT						REBOUNDING											
YEAR	GP	GS	Min	Avg	FG	FGA	Рст	FG	FGA	Рст	FT	FTA	Рст	Off	DEF	Тот	Avg	PF	FO	Ast	TO	BLK	STL	. PTS	Avg
2022-23	0	0	0	0.0	0	0	.000	0	0	.000	0	0	.000	0	0	0	0.0	0	0	0	0	0	0	0	0.0
TOTAL	0	0	0	0.0	0	0	.000	0	0	.000	0	0	.000	0	0	0	0.0	0	0	0	0	0	0	0	0.0



#42 MAXIME RAYNAUD _____

Sophomore | Forward | 7-1 | 250 Paris, France | Lycee Henri IV | Undeclared

Three things to know...

- 1: Played for Espoirs Nanterre before Stanford, where he averaged 12.8 points and 8.7 rebounds per game. Can stretch his game to the 3-point line. Teammate of projected 2023 NBA top pick Victor Wembanyama.
- 2: Part of French national team system. Won a silver medal at the FIBA U16 European Championships in 2019 in Italy.
- 3: Attended the prestigious Lycee Henri IV in Paris, interested in astrophysics

Career Accolades: N/A

Trending: Scored a career-high 22 points on 9-of-11 shooting in the season-opener against Pacific (Nov. 7) ... One of three Stanford players averaging in double figures.

RAYNAUD'S CAREER HIGHS

Points 22, vs. Pacific 11/7/22	2
FG 9, vs. Pacific 11/7/22	2
FGA 11, vs. Pacific 11/7/22	2
3FG2, vs. Cal Poly 11/18/22	2
3FGA3, vs. Cal Poly 11/18/22	2
FT 3, vs. Pacific 11/7/22	2
FTA 5, vs. Pacific 11/7/22	2
Rebounds10, at Santa Clara 11/12/23	1
Assists4, at Santa Clara 11/12/21	1
Blocks2, twice	ē
Steals2, vs. Valparaiso 11/17/23	1
Minutes 24 twice	2

2022-23 GAME-BY-GAME

Opponent	Date	GS	Min	FG-FGA	Pct	3FG-FGA	Pct	FT-FTA	Pct	O/D/T	Avg	PF	FO	A/T	В	S	P	Avg
PACIFIC	11/07/22		21	9-11	.818	1-1	1.000	3-5	.600	2/7/9	9.0	2	0	1/2	2	0	22	22.0
vs Wisconsin	11/11/22		24	1-4	.250	0-1	.000	1-2	.500	0/6/6	7.5	1	0	0/2	1	0	3	12.5
SAN DIEGO ST.	11/15/22		14	3-5	.600	0-1	.000	1-2	.500	1/2/3	6.0	1	0	0/1	0	0	7	10.7
CAL POLY	11/18/22		22	4-6	.667	2-3	.667	0-1	.000	1/3/4	5.5	1	0	1/0	1	0	10	10.5

RAYNAUD'S SEASON HIGHS

Points 22, vs. Pacific 11/7/22	
FG 9, vs. Pacific 11/7/22	
FGA 11, vs. Pacific 11/7/22	
3FG2, vs. Cal Poly 11/18/22	
3FGA3, vs. Cal Poly 11/18/22	
FT 3, vs. Pacific 11/7/22	
FTA 5, vs. Pacific 11/7/22	
Rebounds	
Assists1, twice	
Blocks2, vs. Pacific 11/7/22	
Steals	
Minutes24, vs. Wisconsin 11/11/22	

								3-P	OINT					REE	OUN	DING									
YEAR	GP	GS	Min	Avg	FG	FGA	Рст	FG	FGA	Рст	FT	FTA	Рст	Off	DEF	Тот	Avg	PF	FO	Ast	TO	BLK	(STL	<u>PTS</u>	Avg
2021-22	29	5	349	12.0	53	98	.541	11	26	.423	14	26	.538	35	76	111	3.8	41	1	22	32	6	5	131	4.5
2022-23	4	0	81	20.3	17	26	.654	3	6	.500	5	10	.500	4	18	22	5.5	5	0	2	5	4	0	42	10.5
TOTAL	33	5	430	13.0	70	124	.565	14	32	.438	19	36	.528	39	94	133	4.0	46	1	24	37	10	5	173	5.2



INGRAM'S CAREER HIGHS

Points	21, vs. USC 1/11/22
FG	8, vs. San Jose State 11/15/21
FGA	15, vs. Dartmouth 12/16/21
3FG	3, three times
3FGA	7, four times
FT	6, three times
FTA	10, vs. Arizona State 1/22/22
Rebounds	11, vs. San Jose State 11/15/21
Assists	
Blocks	2, twice
Steals	3, twice
Minutes	38, twice

INGRAM'S SEASON HIGHS

Points 11,	vs. San Diego State 11/15/22
FG 4,	vs. San Diego State 11/15/22
FGA9	vs. San Diego State 11/15/22
3FG	1, three times
3FGA	4, vs. Pacific 11/7/22
FT	2, three times
FTA	4 twice
	4, twice
	8, vs. Wisconsin 11/11/22
Rebounds	•
Rebounds	8, vs. Wisconsin 11/11/22
Rebounds Assists Blocks	8, vs. Wisconsin 11/11/22

#55 HARRISON INGRAM _____

Sophomore | Forward | 6-7 | 230 Dallas, Texas | St. Mark's | Undeclared

Three things to know...

- 1: Reigning Pac-12 Freshman of the Year, Stanford's first to win the honor since Casey Jacobsen in 2000
- 2: Consensus five-star recruit, rated No. 12 nationally by Rivals, No. 16 by 247Sports and No. 20 by ESPN. Ninth McDonald's All-American in program history
- 3: Won a gold medal at the FIBA U19 World Cup with the United States, where head coach Jerod Haase was an assistant coach

Career Accolades: 2022-23 Preseason All-Pac-12 first team ... 2023 Julius Erving Small Forward of the Year watch list ... 2023 Naismith Trophy watch list ... 2023 Wooden Award watch list ... 2022 Pac-12 Freshman of the Year ... 2022 All-Pac-12 honorable mention ... 2022 Pac-12 All-Freshman Team ... 2022 Preseason All-Pac-12 honorable mention ... 2022 Julius Erving Small Forward of the Year Top-10 Finalist ... Six-time Pac-12 Freshman of the Week (Nov. 15, Dec. 13, Dec. 20, Dec. 27, Jan. 31, Feb. 14) ... Stanford Athletic Board Conference Athlete of the Year (2022)

Trending: Nation's only rising sophomore to have averaged at least 10 points, six rebounds and three assists per game last season as a freshman.

2022-23 GAME-BY-GAME

Opponent	Date	GS	Min	FG-FGA	Pct	3FG-FGA	Pct	FT-FTA	Pct	O/D/T	Avg	PF	FO	A/T	B	S	P	Avg
PACIFIC	11/07/22	*	31	2-6	.333	1-4	.250	2-4	.500	2/4/6	6.0	2	0	6/4	1	0	7	7.0
vs Wisconsin	11/11/22	*	32	2-8	.250	0-2	.000	2-4	.500	2/6/8	7.0	2	0	1/3	2	0	6	6.5
SAN DIEGO ST.	11/15/22	*	32	4-9	.444	1-3	.333	2-2	1.000	0/4/4	6.0	2	0	2/3	0	0	11	8.0
CAL POLY	11/18/22	*	19	2-6	.333	1-2	.500	0-0	.000	1/3/4	5.5	3	0	8/1	0	1	5	7.3

								3-P	OINT					REE	BOUN	DING									
YEAR	GP	GS	Min	Avg	FG	FGA	Рст	FG	FGA	Рст	FT	FTA	Рст	Off	DEF	Тот	Avg	PF	FO	Ast	TO	BL	< STL	<u> Pts</u>	Avg
2021-22	32	30	995	31.1	119	307	.388	36	115	.313	63	95	.663	58	156	214	6.7	54	0	97	72	8	30	337	10.5
2022-23	4	4	114	28.5	10	29	.345	3	11	.273	6	10	.600	5	17	22	5.5	9	0	17	11	3	1	29	7.3
TOTAL	36	34	1109	30.8	129	336	.384	39	126	.310	69	105	.657	63	173	236	6.6	63	0	114	83	11	31	366	10.2



2022-23 Stanford Men's Basketball Team Game-by-Game All games

Page 1/1 as of Nov 19, 2022

				Tota	ıl	3-Pointe	ers	Free th	rows		Rebo	ounds	5							
Opponent	Date	Score		FG-FGA	PCT	3FG-3FGA	PCT	FT-FTA	PCT	OFF	DEF	TOT	AVG	PF	Α	то	BLK	STL	PTS	AVG
Pacific	11/07/2022	88-78	W	29-48	.604	8-22	.364	22-34	.647	6	30	36	36.0	15	18	16	3	5	88	88.0
vs Wisconsin	11/11/2022	50-60	L	17-47	.362	1-16	.063	15-23	.652	7	31	38	37.0	20	6	16	9	5	50	69.0
San Diego St.	11/15/2022	62-74	L	21-52	.404	4-18	.222	16-24	.667	12	20	32	35.3	19	10	17	4	3	62	66.7
Cal Poly	11/18/2022	80-43	W	29-59	.492	14-29	.483	8-12	.667	12	30	42	37.0	22	18	13	2	7	80	70.0
Total		280		96-206	.466	27-85	.318	61-93	.656	37	111	148	37.0	76	52	62	18	20	280	70.0
Opponents		255		88-220	.400	30-94	.319	49-68	.721	26	89	115	28.8	82	40	48	9	31	255	63.8

Stanford Averages

Games Played	Points/ game	FG Pct	3FG Pct	FT Pct	Rebounds/ game	Assists/ game	Turnovers/ game	Assist/Turnover ratio	Steals/ game	Blocks/ game
4	70.0	46.6	31.8	65.6	37.0	13.0	15.5	0.8	5.0	4.5



2022-23 Stanford Men's Basketball Opponents Game-by-Game All games

Page 1/1 as of Nov 19, 2022

				Tota	al	3-Pointe	ers	Free th	rows		Reb	ounds	5							
Opponent	Date	Score		FG-FGA	PCT	3FG-3FGA	PCT	FT-FTA	PCT	OFF	DEF	TOT	AVG	PF	Α	то	BLK	STL	PTS	AVG
Pacific	11/07/2022	88-78	W	28-67	.418	11-30	.367	11-14	.786	9	22	31	31.0	24	11	12	2	7	78	78.0
vs Wisconsin	11/11/2022	50-60	L	22-59	.373	5-20	.250	11-18	.611	9	23	32	31.5	20	9	9	4	11	60	69.0
San Diego St.	11/15/2022	62-74	L	26-51	.510	8-21	.381	14-18	.778	3	24	27	30.0	21	15	11	2	9	74	70.7
Cal Poly	11/18/2022	80-43	W	12-43	.279	6-23	.261	13-18	.722	5	20	25	28.8	17	5	16	1	4	43	63.8
Total		255		88-220	.400	30-94	.319	49-68	.721	26	89	115	28.8	82	40	48	9	31	255	63.8
Stanford		280		96-206	.466	27-85	.318	61-93	.656	37	111	148	37.0	76	52	62	18	20	280	70.0

Opponents Averages

Games Played	Points/ game	FG Pct	3FG Pct	FT Pct	Rebounds/ game	Assists/ game	Turnovers/ game	Assist/Turnover ratio	Steals/ game	Blocks/ game
4	63.8	40.0	31.9	72.1	28.8	10.0	12.0	0.8	7.8	2.3



2022-23 Stanford Men's Basketball Combined Team Statistics All games

Page 1/1 as of Nov 19, 2022

Game Records

Record	Overall	Home	Away	Neutral
ALL GAMES	2-2	2-1	0-0	0-1
CONFERENCE	0-0	0-0	0-0	0-0
NON-CONFERENCE	2-2	2-1	0-0	0-1

Score by Periods

Team	1st	2nd	ОТ	тот
Stanford	141	139	0	280
Opponents	124	131	0	255

Team Box Score

Na	Diavor				Tota	al	3-Poi	nt	F-Th	ow		Reb	ounds	5								
NO.	Player	GP-GS	MIN	AVG	FG-FGA	FG%	3FG-3FGA	3FG%	FT-FTA	FT%	OFF	DEF	TOT	AVG	PF	DQ	Α	то	BLK	STL	PTS	AVG
13	JONES, Michael	4-3	114:23	28.6	16-32	.500	6-16	.375	17-23	.739	1	13	14	3.5	7	0	8	5	3	2	55	13.8
14	JONES, Spencer	3-1	66:18	22.1	11-33	.333	4-17	.235	7-9	.778	7	8	15	5.0	6	0	2	2	7	2	33	11.0
42	RAYNAUD, Maxime	4-0	81:42	20.4	17-26	.654	3-6	.500	5-10	.500	4	18	22	5.5	5	0	2	5	4	0	42	10.5
23	ANGEL, Brandon	4-4	98:35	24.6	13-23	.565	3-10	.300	6-8	.750	3	8	11	2.8	12	0	3	9	0	0	35	8.8
55	INGRAM, Harrison	4-4	114:59	28.7	10-29	.345	3-11	.273	6-10	.600	5	17	22	5.5	9	0	17	11	3	1	29	7.3
22	KEEFE, James	4-4	74:15	18.6	9-12	.750	0-0	.000	7-16	.438	6	11	17	4.3	8	0	3	9	0	4	25	6.3
10	MURRELL, Max	4-0	50:13	12.6	6-9	.667	5-6	.833	7-9	.778	2	8	10	2.5	4	0	2	3	1	2	24	6.0
11	AGARWAL, Ryan	2-0	21:11	10.6	3-7	.429	2-5	.400	0-0	.000	0	2	2	1.0	2	0	1	3	0	1	8	4.0
5	O'CONNELL, Michael	4-3	97:16	24.3	5-15	.333	1-6	.167	4-5	.800	3	8	11	2.8	9	0	9	7	0	6	15	3.8
1	SILVA, Isa	4-1	60:53	15.2	5-9	.556	0-2	.000	2-3	.667	0	4	4	1.0	12	0	4	5	0	2	12	3.0
21	BEGOVICH, Neal	1-0	05:38	5.6	1-4	.250	0-2	.000	0-0	.000	0	1	1	1.0	1	0	0	0	0	0	2	2.0
3	MOSS, Jarvis	2-0	14:37	7.3	0-7	.000	0-4	.000	0-0	.000	1	4	5	2.5	1	0	1	0	0	0	0	0.0
Tea	m										5	9	14					3				
Tot	al	4	800		96-206	.466	27-85	.318	61-93	.656	37	111	148	37.0	76	0	52	62	18	20	280	70.0
Op	ponents	4	800		88-220	.400	30-94	.319	49-68	.721	26	89	115	28.8	82	0	40	48	9	31	255	63.8

Team Statistics

	STAN	OPF
Scoring	280	255
Points per game	70.0	63.8
Scoring margin	+6.3	-
Field goals-att	96-206	88-220
Field goal pct	.466	.400
3 point fg-att	27-85	30-94
3-point FG pct	.318	.319
3-pt FG made per game	6.8	7.5
Free throws-att	61-93	49-68
Free throw pct	.656	.721
F-Throws made per game	15.3	12.3
Rebounds	148	115
Rebounds per game	37.0	28.8
Rebounding margin	+8.3	-
Assists	52	40
Assists per game	13.0	10.0
Turnovers	62	48
Turnovers per game	15.5	12.0
Turnover margin	-3.5	-
Assist/turnover ratio	0.8	0.8
Steals	20	31
Steals per game	5.0	7.8
Blocks	18	9
Blocks per game	4.5	2.3
Winning streak	1	-
Home win streak	1	-
Attendance	9588	0
Home games-Avg/Game	3-3196	0-0
Neutral site-Avg/Game	-	1-17927

Team Results

	Date	Opponent	Score	Att.	
Г	11/07/2022	Pacific	W	88-78	3380
	11/11/2022	vs Wisconsin	L	50-60	17927
	11/15/2022	San Diego St.	L	62-74	3945
	11/18/2022	Cal Poly	W	80-43	2263





2022-23 Stanford Men's Basketball Season/Career Statistics All games

Page 1/1 as of Nov 19, 2022


				Seaso	Career Statistics															
Player	GP-GS	MIN/G	FG%	3FG%	FT%	R/G	A/G	STL	BLK	PTS/G	GP-GS	MIN/G	FG%	3FG%	FT%	R/G	A/G	STL	BLK	PTS/G
AGARWAL, Ryan	2-0	10.6	.429	.400	.000	1.0	0.5	1	0	4.0	2-0	10.6	.429	.400	.000	1.0	0.5	1	0	4.0
ANGEL, Brandon	4-4	24.6	.565	.300	.750	2.8	0.8	0	0	8.8	53-4	16.7	.455	.333	.809	2.4	0.5	15	5	5.9
BEGOVICH, Neal	1-0	5.6	.250	.000	.000	1.0	0.0	0	0	2.0	8-0	2.9	.556	.250	.000	0.4	0.0	0	0	1.4
INGRAM, Harrison	4-4	28.7	.345	.273	.600	5.5	4.3	1	3	7.3	36-34	30.8	.384	.310	.657	6.6	3.2	31	11	10.2
JONES, Michael	4-3	28.6	.500	.375	.739	3.5	2.0	2	3	13.8	86-59	24.9	.463	.401	.781	2.6	1.4	67	20	8.3
JONES, Spencer	3-1	22.1	.333	.235	.778	5.0	0.7	2	7	11.0	92-86	27.7	.437	.391	.718	3.9	1.0	80	70	9.8
KEEFE, James	4-4	18.6	.750	.000	.438	4.3	0.8	4	0	6.3	88-28	12.9	.557	.000	.524	3.0	0.4	24	21	3.2
MOSS, Jarvis	2-0	7.3	.000	.000	.000	2.5	0.5	0	0	0.0	7-0	3.8	.000	.000	.000	0.9	0.3	0	0	0.0
MURRELL, Max	4-0	12.6	.667	.833	.778	2.5	0.5	2	1	6.0	57-5	9.5	.376	.282	.833	1.1	0.3	13	21	2.6
O'CONNELL, Michael	4-3	24.3	.333	.167	.800	2.8	2.3	6	0	3.8	60-51	26.5	.405	.296	.696	2.8	3.2	70	4	6.7
RAYNAUD, Maxime	4-0	20.4	.654	.500	.500	5.5	0.5	0	4	10.5	33-5	13.0	.565	.438	.528	4.0	0.7	5	10	5.2
SILVA, Isa	4-1	15.2	.556	.000	.667	1.0	1.0	2	0	3.0	36-2	14.0	.409	.475	.636	1.1	1.2	22	3	3.4

			Seas	on Stat	istics			Career Statistics									
Player	FG-FGA	FG%	3FG-3FGA	3FG%	FT-FTA	FT%	PTS	PTS/G	FG-FGA	FG%	3FG-3FGA	3FG%	FT-FTA	FT%	PTS	PTS/G	
AGARWAL, Ryan	3-7	.429	2-5	.400	0-0	.000	8	4.0	3-7	.429	2-5	.400	0-0	.000	8	4.0	
ANGEL, Brandon	13-23	.565	3-10	.300	6-8	.750	35	8.8	110-242	.455	38-114	.333	55-68	.809	313	5.9	
BEGOVICH, Neal	1-4	.250	0-2	.000	0-0	.000	2	2.0	5-9	.556	1-4	.250	0-0	.000	11	1.4	
INGRAM, Harrison	10-29	.345	3-11	.273	6-10	.600	29	7.3	129-336	.384	39-126	.310	69-105	.657	366	10.2	
JONES, Michael	16-32	.500	6-16	.375	17-23	.739	55	13.8	236-510	.463	130-324	.401	114-146	.781	716	8.3	
JONES, Spencer	11-33	.333	4-17	.235	7-9	.778	33	11.0	312-714	.437	193-494	.391	84-117	.718	901	9.8	
KEEFE, James	9-12	.750	0-0	.000	7-16	.438	25	6.3	108-194	.557	0-1	.000	65-124	.524	281	3.2	
MOSS, Jarvis	0-7	.000	0-4	.000	0-0	.000	0	0.0	0-14	.000	0-9	.000	0-0	.000	0	0.0	
MURRELL, Max	6-9	.667	5-6	.833	7-9	.778	24	6.0	47-125	.376	20-71	.282	35-42	.833	149	2.6	
O'CONNELL, Michael	5-15	.333	1-6	.167	4-5	.800	15	3.8	150-370	.405	37-125	.296	64-92	.696	401	6.7	
RAYNAUD, Maxime	17-26	.654	3-6	.500	5-10	.500	42	10.5	70-124	.565	14-32	.438	19-36	.528	173	5.2	
SILVA, Isa	5-9	.556	0-2	.000	2-3	.667	12	3.0	45-110	.409	19-40	.475	14-22	.636	123	3.4	

Totals

			S	eason S	tatistic	s		Career Statistics									
Player	O-REB	D-REB	TOTAL	PF	FO	Α	TO	A/TO	O-REB	D-REB	TOTAL	PF	FO	Α	то	A/TO	
AGARWAL, Ryan	0	2	2	2	0	1	3	0.3	0	2	2	2	0	1	3	0.3	
ANGEL, Brandon	3	8	11	12	0	3	9	0.3	29	96	125	97	0	28	53	0.5	
BEGOVICH, Neal	0	1	1	1	0	0	0	0.0	0	3	3	3	0	0	0	0.0	
INGRAM, Harrison	5	17	22	9	0	17	11	1.5	63	173	236	63	0	114	83	1.4	
JONES, Michael	1	13	14	7	0	8	5	1.6	46	177	223	121	0	124	66	1.9	
JONES, Spencer	7	8	15	6	0	2	2	1.0	96	259	355	226	2	91	105	0.9	
KEEFE, James	6	11	17	8	0	3	9	0.3	93	169	262	118	1	33	48	0.7	
MOSS, Jarvis	1	4	5	1	0	1	0	0.0	1	5	6	2	0	2	1	2.0	
MURRELL, Max	2	8	10	4	0	2	3	0.7	15	47	62	46	0	19	31	0.6	
O'CONNELL, Michael	3	8	11	9	0	9	7	1.3	23	147	170	98	1	191	109	1.8	
RAYNAUD, Maxime	4	18	22	5	0	2	5	0.4	39	94	133	46	1	24	37	0.6	
SILVA, Isa	0	4	4	12	0	4	5	0.8	7	32	39	61	0	42	57	0.7	





1 Isa

G•6-4•190•So.
Sacramento, Calif.
Jesuit




3 Jarvis Moss

G • 6-4 • 200 • So. Concord, N.C. Cannon School



5 Michael O'Connell

G•6-2•195•Jr. Mineola, N.Y. Blair Academy (N.J.)



10 Max Murrell

F•6-9•225•Jr. Omaha, Neb. Millard North



11 Ryan Agarwal

G•6-6•190•Fr. Coppell, Texas Coppell



13 Michael Jones

G•6-5•205•Gr. Woodbury, Minn. Davidson



14 Spencer Jones

F•6-7•225•Sr. Roeland Park, Kan. Bishop Miege



15 Benny Gealer

G•6-1•160•Fr. San Pedro, Calif. Rolling Hills Prep



Neal Begovich

F•6-9•230•R-Jr. San Francisco, Calif. St. Ignatius College Prep



James Keefe

F•6-9•240•Sr. Los Angeles, Calif. Loyola



23 Brandon Angel

F•6-8•240•Jr. San Diego, Calif. Torrey Pines




24 Jaylen Thompson

F•6-8•195•Fr. Oakland, Calif. Southern CA Academy



42 Maxime Raynaud

F•7-1•250•So. Paris, France Lycee Henri IV



Harrison Ingram

F•6-7•230•So. Dallas, Texas St. Mark's



Jerod Haase

Anne and Tony Joseph Director of Men's Basketball



Jesse Pruitt

James C. Gaither Assistant Men's Basketball Coach



Rob Ehsan

Oscar da Silva Assistant Men's Basketball Coach



Brandon Dunson

Assistant Coach



David Berkun

Assistant Athletics Director, Men's Basketball



Nate Britt II

Director of Player Development



Michael Chatman

Sports Performance Coach



Jack Frost

Assistant to the Head Coach



Dominic Vincentini

Associate Athletic Trainer



Michael Reutt

Assitant Director, Basketball Operations