



## CAL MEN'S BASKETBALL

## **GOLDEN BEARS**

8-18 **OVERALL** 

**RANK** 

2-11 PAC-12

**HEAD COACH** 

Wyking Jones



## STANFORD CARDINAL

13-13 **OVERALL** 

7-6 PAC-12

**RANK** 

**Jerod Haase HEAD COACH** 



SUN., FEB. 18 5 PM PT



HAAS PAVILION Berkeley, Calif.



**BROADCAST FSPNU** 



LIVE STREAM watchESPN.com



LIVE STATS CalBears.com

## **SCHEDULE**

Overall: 8-18 • Pac-12: 2-11 Home: 5-9 • Away: 3-6 • Neutral: 0-3

DATE	OPPONENT (TV)	TIME
NOV. 6	EXH: PROVIDENCE	W, 81-52
NOV. 10	UC RIVERSIDE	L, 74-66
NOV. 12	CAL POLY	W, 85-82
NOV. 16	MAUI INV: WOFFORD	W, 79-65
Nov. 20	Maui Inv: #6 Wichita St.%	L, 92-82
Nov. 21	Maui Inv: VCU	L, 83-69
Nov. 22	Maui Inv: Chaminade	L, 96-72
NOV. 28	CSUN	W, 83-63
DEC. 2	SAINT MARY'S (CA)	L, 74-63
DEC. 6	CENTRAL ARKANSAS	L, 96-69
Dec. 9	at San Diego State	W, 63-62
DEC. 16	CAL STATE FULLERTON	W, 95-89 (OT)
Dec. 19	at Seattle	W, 81-59
DEC. 21	PORTLAND STATE	L, 106-81
Dec. 30	at Stanford*	W, 77-74
JAN. 4	USC*	L, 80-62
JAN. 6	UCLA*	L, 107-84
Jan. 11	at Washington*	L, 66-56
Jan. 13	at Washington State*	L, 78-53
JAN. 17	#14 ARIZONA*	L, 79-58
JAN. 20	#16 ARIZONA STATE*	L, 81-73
Jan. 25	at UCLA*	L, 70-57
Jan. 28	at USC*	L, 77-59
FEB. 1	OREGON*	L, 66-53
FEB. 3	OREGON STATE*	W, 74-70
Feb. 7	at Colorado*	L, 68-64
Feb. 10	at Utah*	L, 77-43
FEB. 18	STANFORD* (ESPNU)	5 PM
FEB. 22	WASHINGTON STATE* (P12)	
FEB. 24	WASHINGTON* (P12N)	1:30 PM
March 1	at Arizona State* (ESPNU	
March 3	at Arizona* (P12N)	3:30 PM
Mar 7-10	2018 Pac-12 Tournamen	t^ TBA

% at Maui Jim Maui Invitational (Maui, Hawai'i) ^ T-Mobile Arena (Las Vegas, Nev.)

\* Pac-12 Conference game Home games in BOLD All times listed PT and subject to change

## TEAM INFORMATION

----

COACHING STAFF	
Head Coach	Wyking Jones (LMU '95)
Record at Cal/Caree	er Record: 8-18 (1st season)
Associate Head Coach	Tim O'Toole (2nd season)
Assistant Coach	Chris Walker (1st season)
Assistant CoachT	heo Robertson (1st season)
Starters Returning/Lost	1/4
Letterwinners Returning/	Lost2/8

## **NEED TO KNOW**

California men's basketball has a chance at its first regular-season series sweep over Stanford this Sunday when the Golden Bears host the Cardinal in Haas Pavilion. Tipoff from Pete Newell Court is set for 5 p.m., live on ESPNU and KGO 810 AM.

The Bears opened Pac-12 play with a win over the Cardinal at Maples Pavilion for the first time since 2014, downing Stanford 77-74 after overcoming a 17-point second-half deficit. Cal saw double-figure contributions from four of its starters, led by Marcus Lee's 19 points and seven rebounds. Justice Sueing turned in pivotal shots down the stretch to pour in 18 points, Don Coleman scored 15 points and Darius McNeill added 13.

Sueing, Lee and McNeill have continued their double-digit performances through Pac-12 play, with the freshman Sueing leading the Bears with 15.5 points in league action. The Honolulu, Hawai'i product scored in double figures in every conference game until Feb. 7 at Colorado and is now coming off a two-game span without double-digit outputs. Lee is averaging 12.2 points and shooting 56.9 percent in Pac-12 action, and McNeill has scored in double figures in three-straight games.

Stanford is on a two-game losing streak after also dropping both games to the Mountain schools last weekend. The Cardinal is 2-4 on the road in league play.

#### HOW TO FOLLOW THE ACTION:

Roxy Bernstein and Corey Williams have the call for Sunday's action, airing live on ESPNU. Fans can also watch at www.watchESPN.com or on the watchESPN app. The California Golden Bears Sports Network will offer play-by-play and analysis, as well as post-game interviews, from Todd McKim and Jay John live on KGO 810 AM. Live stats, full broadcast details and more can be accessed via the Cal men's basketball schedule page on CalBears.com, and fans can follow the Bears on social media via @CalMBball on Twitter and Instagram, and at Facebook.com/CalMBball.

## BY THE NUMBERS

Darius McNeill is nine three-pointers away from tying current Brooklyn Nets star Allen Crabbe's freshman record of 62 three-pointers made. McNeill has 53 triples with a single-game high of 6.

2009-10

California's last regular-season sweep of the Cardinal came in the 2009-10 season. The Bears opened the series with a 92-66 win in Haas on Jan. 2, 2010, and then topped the Cardinal, 71-61, at Maples on March 6, 2010.

Justice Sueing helped lead Cal's comeback over the Cardinal in the Pac-12 opener with eight points in the final three minutes. He scored 14 of his 18 points against Stanford in the second half.

In Cal's December 30 win over the Cardinal, the Bears came back from a 17-point second-half deficit to outscore Stanford 53-37 in the second half. Cal's 53 second-half points remain a season-high for points in a single half.

With 188 career blocks, Kingsley Okoroh is three blocked shots shy of joining the Pac-12 career top 10 leaders. Two Bears already rank among the Top 10 -- David Kravish (6th, 226) and Michael Stewart (7th, 207). With three Bears in the Top 10, Cal would lead the list with the most players of any Pac-12 program.

### **OUICK FACTS**

#### **GENERAL INFORMATION**

Location: Berkeley, CA **Founded:** 1868 **Enrollment:** 40,173

Colors: Blue (282) & Gold (116)

Nickname: Golden Bears

Mascot: Oski

#### **UNIVERSITY PERSONNEL**

Chancellor: Carol Christ

Director of Athletics: H. Michael Williams Senior Women's Administrator: Jenny Si-

mon-O'Neill Conference: Pac-12

#### **COACHING STAFF**

Head Coach: Wyking Jones (1st season as HC) Loyola Marymount, 1995

Assoc. Head Coach: Tim O'Toole (2nd season)

Fairfield, 1987

Assistant Coach: Chris Walker (1st season) Villanova, 1992

Assistant Coach: Theo Robertson (1st season) California, 2010

#### **TEAM INFORMATION**

Starters Returning/Lost: 1/4 Letterwinners Returning/Lost: 2/8

Facility: Walter A. Haas, Jr. Pavilion (11,858)

NCAA Tournament Appearances: 19

1946, 57, 58, 59, 60, 90, 93, 94, 96, 97, 2001,

02, 03, 06, 09, 10, 12, 13, 16

**Best NCAA Tournament Showing:** Champions ('59) **Best NIT Tournament Showing:** Champions ('99)

#### **2016-17 IN REVIEW**

**2016-17 Overall Record:** 21-13

Home: 15-4 | Away: 3-6 | Neutral: 3-3 2016-17 Pac-12 Record: 10-8/T5th

2016-17 Pac-12 Tournament Finish: T3rd, Lost in

the semifinals to Oregon (73-65) Postseason: NIT First Round

#### **Athletic Communications**

Mailing Address: 349 Haas Pavilion

Berkeley, CA 94720

**Assistant Athletic Communications Director:** 

Mara Rudolph

Office: (510) 643-5846 Cell: (510) 384-6574 Email: marar@berkeley.edu

### **WE ARE CALIFORNIA**

When referring to any California athletic team, please use either "California" or "Cal" to denote the institution and "Golden Bears" or "Bears" when indicating the mascot. Refrain from using names such as UC Berkeley, California-Berkeley, Cal-Berkeley, or Cal State Berkeley.

## BEAR NECESSITIES: CAL'S STORYLINES

#### SCOUTING THE CARDINAL

Last Meeting: The Bears took their first win at Maples since 2014, topping Stanford 77-74 on Dec. 30, 2017

- Four Cal players scored in double figures, led by Marcus Lee (19) plus Justice Sueing (18), Don Coleman (15) and Darius McNeill (13).
- The Bears outscored the Cardinal 53-37 in the second half, coming back from a 17-point deficit. Series Record: Cal leads, 149-122

Stanford's 2017-18 Record: 13-13, 7-6 Pac-12 Stanford's Last Game: Colorado protected home court with a 64-56 victory over the Cardinal on Feb. 11.

- · Reid Travis, Dorian Pickens, Daejon Davis and Michael Humphrey have started every Pac-12 game for the Cardinal. KZ Okpala has started 12
- · Travis leads Stanford in conference play with 16.6 points per game.
- Pickens (15.8 points) and Davis (12.0) are also averaging double figures.
- Travis is tops in the Pac-12 in free throw attempts (183) and field goal attempts (343).
- Stanford leads the Pac-12 in rebounding with 982 rebounds.
- · Both of Stanford's Pac-12 road wins came in the series against the Washington schools, defeating Washington State (79-70) on Jan. 11 and Washington (73-64) on Jan. 13.

#### CAL RECORDS AGAINST STANFORD

Points: 41, Ray Murry, March 5, 1977 Rebounds: 22, Ansley Truitt, Feb. 4, 1972 FG: 17, Dick Tamberg, Feb. 26, 1954 3P: 7. Jabari Bird. Feb. 17. 2017 FT: 16, Jackie Ridgle, Jan. 17, 1969

#### **SERIES NOTES**

Record at Cal: 58-46 Last 10 meetings: 4-6 Most points. Cal: 101. 1976-77 Most points, Stanford: 101, 1999-00 Largest margin, Cal: 40, 1946-47 Largest margin, Stanford: 51, 1999-00

Longest Cal win streak: 14, 1924-25 to 1929-30 Longest Stanford win streak: 9, 1996-97 to 2000-01 Current Streak: 1, Cal

#### LAST TIME OUT

Cal ended its Mountain Schools road trip with a 77-43 loss at Utah

- · Darius McNeill was the lone Bear to score in double figures, recording 10 points.
- · For the second consecutive game, Justice Sueing failed to score in double figures. Until the Colorado game, Sueing had scored in double figures in every game of Pac-12 play.
- Cal shot just 30.2 percent (16-53) from the field, while Utah went 28-51 for a 54.9 percent clip.
- It was only the sixth time this season that Cal was outscored in the paint, with the Utes taking a 30-22 advantage inside.
- Utah held Cal to a season-low 43 points. Cal's previous low was 53 against Oregon (Feb. 1) and also at Washington (Jan. 13).

#### IN THE NATIONAL RANKINGS

As a team, Cal ranks in the nation's top 25 for:

• Offensive Rebounds per Game - 15th, 13.42

Individually, Cal student-athletes rank in the Top 50 for:

- Blocked Shots Per Game Kingsley Okoroh (42nd,
- Field Goal Percentage -- Marcus Lee (42nd, 56.8)
- Free Throw Attempts -- Don Coleman (34th, 170)
- Free Throws Made Don Coleman (45th, 127)
- Offensive Rebounds Per Game Marcus Lee (24th,
- Total Blocks -- Kingsley Okoroh (37th, 53)

#### **MADE OF STEAL**

California men's basketball is on pace to finish with its best steals per game mark in more than a decade, with the Bears currently 93rd in the country with 7.0 spg. The Bears are also 90th in the country in total steals (181), while Justice Sueing is Top 100 in total steals (92nd, 43).

Cal last finished a season averaging 6.0 or more steals per game in 2003-04 (6.2), capping off the year with 173 steals. The Bears haven't racked up more than 200 steals in a single season since 2003-04, when Cal tallied 203. Prior to the currently running 15-season drought, Cal tallied 200 or more steals for 12 consecutive seasons, a span which included three head coaches - Lou Campanelli, Todd Bozeman and Ben Braun.

#### **ROOKIES IN THE RECORD BOOK**

California's rookies are fast approaching some of the program's freshman-record totals. Among them:

62

### **THREE-POINT FG MADE**

Allen Crabbe (2011)	62
• •	
Charlie Moore (2017)	
JUSTICE SUEING	34
EALS	
	110
, ,	
, , ,	
, ,	
FF THROWS MADE	
	170
2 (2000)	
Tremaine Fowlkes (1995)	94
.Jason Kidd (1993)	
	Shantay Legans (2000) Charlie Moore (2017)  JUSTICE SUEING  Jason Kidd (1993) Shareef Abdur-Rahim (1996) Shantay Legans (2000) JUSTICE SUEING (2018) Butch Hays (1981) Michael Chavez (1980)  EE THROWS MADE Shareef Abdur-Rahim (1996) Jaylen Brown (2016) Brian Hendrick (1990)

#### **POINTS**

1.	Shareef Abdur-Rahim (1996)	.590
2.	Ryan Anderson (2007)	.539

JUSTICE SUEING (2018).....77

#### **NEXT UP**

The Golden Bears wrap up a three-game homestand with their final home series of the regular season, hosting Washington State and Washington next week. The Bears open the weekend against the Cougars at 8 p.m. on Thursday, Feb. 22, then host the Huskies on Senior Day on Saturday, Feb. 24 at 1:30 p.m. Both games air live on the Pac-12 Networks.

## MORE STORYLINES ON THE BEARS

#### **BEARS AMONG YOUNGEST IN NATION**

After a busy offseason, the Golden Bears boast among one of the youngest squads in the country, ranking among the Top 10 fewest returning starts from 2016-17 (7th, 45), fewest returning letterwinners (1st, 2), fewest minutes played by returnees in 2016-17 (3rd, 1,167) and most scholarship freshmen (5th, 6).

Fewest Returning	Starts From 2016-17
------------------	---------------------

Rank	Team	Total
1.	Pitt	3
2.	Chattanooga	11
3.	Little Rock	12
	Iowa State	12
5.	Kentucky	23
6.	Austin Peay	42
7.	CALIFORNIA	45

#### Fewest Returning Letterwinners

Rank	Team	Total
1.	CALIFORNIA	2
	James Madison	2
3.	Pitt	3
	Robert Morris	3

#### Fewest Minutes Played in 2016-17 by Returnees

Rank	Team	Total
1.	Pitt	648
2.	Kentucky	890
3.	CALIFORNIA	1,167
4.	Austin Peay	1,392
5.	Dayton	1,596

#### Most Scholarship Freshmen

INIUSE CONT	narsing reconnici	
Rank	Team	Total
1.	Pitt	7
	Mount St. Mary's	7
	Duke	7
	Kentucky	7
5.	CALIFORNIA	6
	Montana	6
	Idaho	6
	Northwestern State	6
	Holy Cross	6

#### **CAL IN THE PAC-12 PRESEASON POLL**

The Golden Bears were projected to finish 11th in the Pac-12 in 2017-18, according to a preseason vote by media who regularly cover the conference.

Arizona is the favorite to win the conference, followed by USC and UCLA in the top 3. Washington State is predicted to finish behind the Bears at 12th.

Cal's worst finish in the last decade came in 2007-08, when the Bears went 17-16 overall and 6-12 in the Pac-10 to earn 9th place.

## MARCUS LEE NAMED SENIOR CLASS AWARD CANDIDATE

Marcus Lee is one of 30 student-athletes from men's basketball programs around the country who was recognized as a candidate for one of the most prestigious awards in college athletics – the Senior CLASS Award. An acronym for Celebrating Loyalty and Achievement for Staying in School ®, the Senior CLASS Award focuses on the total student-athlete and encourages students to use their platform in athletics to make a positive impact as leaders in their communities.

Lee, a social welfare major, is no stranger to acts of community service, earning All-NCAA Community Service, SEC Community Service and Allstate Good Works Team recognition while he was at Kentucky. At Cal, he is a member of the Student Athlete Advisory Committee (SAAC) and Cal's Pac-12 SAAC representative, partnering with 23 Pac-12 student-athletes to change the views on equality empowerment. He has attended numerous community service events in the Bay Area and in Lexington, including serving a pancake breakfast to seniors, spreading holiday cheer at the Children's Hospital Oakland, organizing a blanket drive and visiting children affected by pediatric hospitalization.

## OKOROH ON KAREEM ABDUL JABBAR AWARD WATCH LIST

Kingsley Okoroh is on the shortlist of the best collegiate centers in the nation. The Cal big man was named one of 20 players on the 2018 Kareem Abdul-Jabbar Center of the Year Award.

Okoroh enters his senior season following Pac-12 All-Defensive Honorable Mention laurels last year. He logged 74 blocks to become Cal's single-season blocked shots leader. The Derby, England native started 24 contests in 2016-17 – appearing in all 34 games – en route to averaging a career-best in points (4.6) and rebounds (5.5). During his junior season, Okoroh also averaged 2.2 blocks per a game and recorded four or more blocks in six outings, while also setting single-game careerhighs with five blocks against Wyoming and 13 rebounds against No. 4 UCLA.

The list will be narrowed down to 10 candidates by mid-February, with five finalists announced in March and the winner crowned in April.

### **BEARS SIGN TOP 25 CLASS**

Head coach Wyking Jones first recruiting class is off to a strong start, signing a consensus Top 30 class, with three outlets listing Cal's 2018 signees as a Top 25 group. Top 100 recruits Jacobi Gordon (Houston, Texas) and Matt Bradley (San

## CAL'S RECORD WHEN...

### **OVERALL**

Overall Record	8-18
Pac-12 Conference	2-11
Home	5-9
Away	3-6
Neutral	0-3
Leading at Halftime	6-1
Trailing at Halftime	2-16
Tied at Halftime	0-1
In Overtime Games	1-0
Score 70 points, or more	7-5
Score 80 points, or more	4-2
Hold opponent under 70 points	4-3
Hold opponent under 60 points	1-0
Against Ranked Opponents	0-3
Against Unranked Opponents	
On Television	7-17
On Pac-12 Network	5-13
On ESPN/2/U	0-4
On Fox	
On CBS	1-0
ACAINST ADDONENTS	

## **AGAINST OPPONENTS**

Post Higher Shooting Percentage	6-2
Post Lower Shooting Percentage .	2-16
Same Shooting Percentage	0-0
Post More Rebounds	6-9
Post Fewer Rebounds	2-8
Same Rebounds as Opponent	0-1
Post More Turnovers	3-9
Post Fewer Turnovers	4-8
Same Turnovers as Opponent	1-1
Post More Assists	2-1
Post Fewer Assists	6-17
Same Assists as Opponent	0-0

### **MISCELLANEOUS**

Longest Win Streak	W3
Longest Losing Streak	L9
Current Active Streak	L2
Most Points in 1st Half	48
Fewest Points in 1st Half	20
Most Points in 2nd Half	53
Fewest Points in 2nd Half	19
Most Points in OT	15
Fewest Points in OT	15

## **CAL AGAINST CONFERENCES**

American Athletic	0-1
Atlantic 10	0-1
Big Sky	0-1
Big West	3-1
Mountain West	1-C
Pac-12	1-12
Pac West	0-1
Southern	1-C
Southland	0-1
WAC	1-C
West Coast	0-1

## FAST BREAK

## **Five Fast Facts on: Jacob Orender**

#### **BASKETBALL ROOTS**

Orender's mother, Donna, played basketball professionally and worked in the WNBA. She played in the Women's Pro Basketball League (WBL) for the New York Stars, New Jersey Gems and Chicago Hustle before becoming the second president of the WNBA.

"My mom played professional basketball and she also worked for the WNBA, so she always tried to instill a passion for basketball from a young age," Orender said. "I started playing at 5 or 6 in local YMCA leagues.'

#### SURF'S UP!

His biggest off-the-court hobby is surfing.

"Outside of basketball, I really enjoy surfing and in Jacksonville it's a big thing to do," he said. "I actually did it all throughout middle school and high school".

#### **CP3 ADMIRATION**

Orender is a fan of All-Star point guard Chris Paul's game.

"I watch his highlights all the time, and on-and-off the court he's a great example of how you should conduct yourself," Orender said. "I really like his style of play being a 6-foot guard who's not overly athletic. It's something that I try to emulate."

#### **MAJOR OPTIONS**

Growing up in Florida, it's no surprise that one of Orender's favorite subjects in Marine Biology. Still, with the prestigious Haas School of Business within arm's reach, Orender is exploring his other options.

"My favorite subject of all time is Marine Biology, but now I really like Business and Economics," he said. "I like how there is always a definitive answer, when one thing changes how it affects another. Business is very applicable to everything."

#### THE COLLECTOR

Speaking of marine biology, Orender's fascination with the ocean also extends to his hobby: he's a shark tooth collector

"My mom and I actually have a very extensive shark tooth collection," he said. "That's a pretty cool thing that we do together."

#### **BONUS**

Favorite Movies: The Harry Potter Collection

Favorite TV Show: The Office

Favorite Food: Seafood and fish such as salmon

Favorite Social Media Site: Instagram

Favorite Artists: Drake, 2 Chainz, Jack Johnson and the Red Hot Chili

**Peppers** 

Bernardino, Calif.) and three-star California standout Andre Kelly have signed with the program. 247Sports and Scout gave the Bears the 18th-best class in the country. ESPN ranks the class 22nd. More notes on the class:

- Matt Bradley -- 97th in the ESPN 100, four-star shooting guard
- Jacobi Gordon -- 89th in the ESPN 100, No. 22 small forward in the country
- Andre Kelly -- Stockton Record's reigning All-Area Player of the Year who averaged 24.1 points, 15.2 rpg, 2.7 assists and 1.9 blocks as a junior.

#### **CAL TO OPEN NEXT SEASON IN CHINA**

California men's basketball will open the 2017-18 season against Yale in China in the fourth edition of the Pac-12 China Game presented by Alibaba Group. The flagship event of Pac-12 Global is designed to grow the global popularity of Pac-12 athletic programs and universities, fostering cultural exchange through sport, and creating unique educational experiences for Pac-12 student-athletes. In addition to the game, the trip will include educational and cultural experiences for student-athletes and university delegations. Specific date and location information will be announced at a later date.

#### **HAMILTON NAMED TO NABC HONORS COURT**

Senior guard Nick Hamilton was recognized for his exemplary work in the classroom this summer, earning NABC Honors Court laurels. The Honors Court recognizes student-athletes who excelled in academics during the 2016-17 season, carrying a 3.2 GPA or higher.

Hamilton boasts a 3.74 cumulative GPA as a double major in legal studies and media studies. The Inglewood, Calif. product saw action in 12 games during the Bears' 2016-17 campaign after recovering from a knee injury during the 2015-16 season.

#### OKOROH'S OFFSEASON

In preparation for Wyking Jones' style of press, Kingsley Okoroh spent his summer becoming a leaner, more mobile and more conditioned athlete. From June 19 to Aug. 28, Okoroh dropped 14 lbs. og weight, improving his lean body mass from 245.8 to 252 - a gain of 7 lbs. of muscle. His fat measured at 8.4, down from 18.7 in June, including a nearly four percent drop in body fat from 9 percent to 5.1 percent.

Okoroh worked with men's basketball strength and conditioning coach Jordan Jackson, with a primary area of focus in his mobility -- including the ability to stay into basketball stances and positions for longer periods of times, and opening up his hips to move better. Ankle strength for the 7-footer was also a focus. Okoroh's conditioning to lean out included utilizing the underwater treadmill at Cal's Simpson High Performance Center to put less pressure on his joints, and participating in low-impact cardio such as intervals on the elliptical. Okoroh, Jackson and team nutritionist Elizabeth McNear also met several times throughout the summer to tighten up Okoroh's diet and nutrition plan.

#### **WORKOUT WAYS**

In order to prepare for a new style of offense this year, the Golden Bears were hard at work this offseason adapting to Strength & Conditioning Coach Jordan Jackson's workouts. Along with Olympic style weightlifting and conditioning, the Bears also participated in unique sessions such as hot yoga, conditioning on the campus beach volleyball courts and running the California Memorial Stadium steps.

#### **#PROBEARS**

When Ivan Rabb and Jabari Bird were drafted in the second round of the 2017 NBA Draft, they became the third and fourth draft picks in the last two seasons. The duo are among a number of #ProBears in the NBA, a list that

- Jaylen Brown (Boston Celtics)
- Ryan Anderson (Houston Rockets)
- Jabari Bird (Boston Celtics/Maine Red Claws two-way player)
- Ivan Rabb (Memphis Grizzlies/Hustle)
- Tyrone Wallace (LA Clippers)
- Allen Crabbe (Brooklyn Nets)
- · Sean Marks (Brooklyn Nets General Manager)

#### **NEW-LOOK BEARS**

California's new look extends beyond the nine newcomers on the squad, as the Golden Bears launched a 10-year partnership with global footwear and apparel leader Under Armour on June 1, 2017. The launch included a rebranding of several key athletics marks. The Cal script logo - one of the most iconic and recognizable marks in collegiate athletics - remains a staple, while two classic California symbols in the walking Bear and the block Ccombine to replace the old growling Bear logo. The Bears will also benefit from exclusive use of the custom Sather Stripe design, which pays homage to campus designs, including the Campanile.

#### **NEWELLY-SURFACED**

ROSTER

As part of Cal's transition to Under Armour, the Golden Bears received updated facilities paid for with a bonus from the apparel giant. Along with new signage and decor throughout Haas Pavilion, Pete Newell Court now displays the traditional Cal script logo at center court on the first-grade maple. The old maple wood surface was used for 17 seasons, reaching the end of its functional lifespan. The Sather Stripe makes an appearance on both baselines, as does the new font, again spelling out California and Golden Bears.

#### **GAME-BY-GAME STARTING LINEUPS**

Arizona McNeill Coleman Harris-Dyson Sueing Lee Le Arizona State McNeill Harris-Dyson Sueing Lee Okoroh Lat UCLA McNeill Harris-Dyson Sueing Lee Okoroh Lat USC McNeill Harris-Dyson Sueing Lee Okoroh Loregon McNeill Harris-Dyson Sueing Lee Okoroh Loregon McNeill Harris-Dyson Sueing Lee Okoroh Loregon State McNeill Harris-Dyson Sueing Lee Okoroh Wat Colorado McNeill Harris-Dyson Sueing Lee Okoroh Loregon State McNeill Harris-Dyson Sueing Lee Okoroh Loregon McNeill Harris-Dyson McNeill Harris-Dys	OPPONENT	LINEUP					RESULT
Maui Inv: Wofford McNeill Coleman Sueing Lee Okoroh Maui Inv: Wichita St. McNeill Coleman Sueing Lee Okoroh Le	UC Riverside	Winston	Coleman	Hamilton	Lee	Okoroh	L
Maui Inv: Wichita St. McNeill Coleman Sueing Lee Okoroh L Maui Inv: VCU McNeill Coleman Sueing Lee Okoroh L Maui Inv: Chaminade McNeill Coleman Sueing Lee Okoroh L Sueing Lee Okoroh L Maui Inv: Chaminade McNeill Coleman Sueing Lee Okoroh L Maui Inv: Chaminade McNeill Coleman Sueing Lee Okoroh L Saint Mary's (CA) McNeill Coleman Harris-Dyson Sueing Lee L Central Arkansas McNeill Coleman Harris-Dyson Sueing Lee L Saint Mary's (CA) McNeill Coleman Harris-Dyson Sueing Lee L At San Diego State McNeill Coleman Hamilton Sueing Lee W McNeill Coleman Hamilton Sueing Lee L At Stanford McNeill Coleman Hamilton Sueing Lee W McNeill Coleman Hamilton Sueing Lee W McNeill Coleman Harris-Dyson Sueing Lee L McNeill Coleman Harris-Dyson Sueing Lee L At Washington McNeill Coleman Harris-Dyson Sueing Lee L Arizona McNeill Coleman Harris-Dyson Sueing Lee L Arizona McNeill Harris-Dyson Sueing Lee L Arizona State McNeill Harris-Dyson Sueing Lee Okoroh L McNeil	Cal Poly	Winston	Coleman	Sueing	Lee	Okoroh	W
Maui Inv: VCU         McNeill         Coleman         Sueing         Lee         Okoroh         L           Maui Inv: Chaminade         McNeill         Coleman         Sueing         Lee         Okoroh         L           CSUN         McNeill         Coleman         Harris-Dyson         Sueing         Lee         W           Saint Mary's (CA)         McNeill         Coleman         Harris-Dyson         Sueing         Lee         L           Central Arkansas         McNeill         Coleman         Harris-Dyson         Sueing         Lee         L           at San Diego State         McNeill         Coleman         Hamilton         Sueing         Lee         W           Cal State Fullerton         McNeill         Coleman         Hamilton         Sueing         Lee         W           As Seattle         McNeill         Coleman         Hamilton         Sueing         Lee         W           USC         McNeill         Coleman         Hamilton         Sueing         Lee         U         W           UCLA         McNeill         Coleman         Harris-Dyson         Sueing         Lee         L         L           at Washington         McNeill         Coleman <td< td=""><td>Maui Inv: Wofford</td><td>McNeill</td><td>Coleman</td><td>Sueing</td><td>Lee</td><td>Okoroh</td><td>W</td></td<>	Maui Inv: Wofford	McNeill	Coleman	Sueing	Lee	Okoroh	W
Maui Inv: Chaminade McNeill Coleman Sueing Lee Okoroh L CSUN McNeill Coleman Harris-Dyson Sueing Lee W Saint Mary's (CA) McNeill Coleman Harris-Dyson Sueing Lee Lee L Central Arkansas McNeill Coleman Harris-Dyson Sueing Lee Lee L Can State Fullerton McNeill Coleman Hamilton Sueing Lee W Cal State Fullerton McNeill Coleman Hamilton Sueing Lee W At Seattle McNeill Coleman Hamilton Sueing Lee W Portland State McNeill Coleman Hamilton Sueing Lee W Portland State McNeill Coleman Hamilton Sueing Lee W McNeill Coleman Hamilton Sueing Lee W USC McNeill Coleman Hamilton Sueing Lee W USC McNeill Coleman Hamilton Sueing Lee W At Washington McNeill Coleman Harris-Dyson Sueing Lee Lat Washington McNeill Coleman Harris-Dyson Sueing Lee L Arizona McNeill Coleman Harris-Dyson Sueing Lee L Arizona McNeill Coleman Harris-Dyson Sueing Lee L Arizona McNeill Harris-Dyson Sueing Lee L Arizona McNeill Harris-Dyson Sueing Lee L Arizona State McNeill Harris-Dyson Sueing Lee Okoroh L Arizona McNeill Harris-Dyson Sueing Lee Okoroh L	Maui Inv: Wichita St.	McNeill	Coleman	Sueing	Lee	Okoroh	L
CSUN McNeill Coleman Harris-Dyson Sueing Lee Warnis-Dyson Sueing Lee Lee Lat Stan Diego State McNeill Coleman Harris-Dyson Sueing Lee Lee At San Diego State McNeill Coleman Hamilton Sueing Lee Wat Seattle McNeill Coleman Hamilton Sueing Lee Wat Stan State McNeill Coleman Hamilton Sueing Lee Wat Stanford McNeill Coleman Hamilton Sueing Lee Wat Washington McNeill Coleman Harris-Dyson Sueing Lee Lat Washington McNeill Coleman Harris-Dyson Sueing Lee Lat Washington State McNeill Coleman Harris-Dyson Sueing Lee Lat Washington State McNeill Coleman Harris-Dyson Sueing Lee Lat Washington State McNeill Harris-Dyson Sueing Lee Okoroh Lat UCLA McNeill Harris-Dyson Sueing Lee Okoroh Lat UCLA McNeill Harris-Dyson Sueing Lee Okoroh Lat USC McNeill Harris-Dyson Sueing Lee Okoroh Loregon State McNeill Harris-Dyson S	Maui Inv: VCU	McNeill	Coleman	Sueing	Lee	Okoroh	L
Saint Mary's (CA) McNeill Coleman Harris-Dyson Sueing Lee Leat San Diego State McNeill Coleman Hamilton Sueing Lee Workland State Fullerton McNeill Coleman Hamilton Sueing Lee Workland State McNeill Coleman Hamilton Sueing Lee Workland Workland McNeill Coleman Harris-Dyson Sueing Lee Lat Washington McNeill Coleman Harris-Dyson Sueing Lee Lat Washington State McNeill Coleman Harris-Dyson Sueing Lee Lat Workland McNeill Harris-Dyson Sueing Lee Workland Workland McNeill Harris-Dyson Sueing Lee Okoroh Lat USC McNeill Harris-Dyson Sueing Lee Okoroh Lat USC McNeill Harris-Dyson Sueing Lee Okoroh Loregon McNeill McNeill	Maui Inv: Chaminade	McNeill	Coleman	Sueing	Lee	Okoroh	L
Central Arkansas McNeill Coleman Harris-Dyson Sueing Lee W McNeill Coleman Hamilton Sueing Lee W McNeill Coleman Harris-Dyson Sueing Lee W McNeill Coleman Harris-Dyson Sueing Lee Lat Washington McNeill Coleman Harris-Dyson Sueing Lee Lat Washington State McNeill Coleman Harris-Dyson Sueing Lee Lat Washington State McNeill Harris-Dyson Sueing Lee Lat Washington McNeill Coleman Harris-Dyson Sueing Lee Lat Washington State McNeill Harris-Dyson Sueing Lee Okoroh Lat UCLA McNeill Harris-Dyson Sueing Lee Okoroh Lat USC McNeill Harris-Dyson Sueing Lee Okoroh Lat USC McNeill Harris-Dyson Sueing Lee Okoroh Loregon McNeill Harris-Dyson Sueing Lee Okoroh Lat Utah McNeill Harris-Dyson Sueing Lee Okoroh Lat Utah McNeill Harris-Dyson Sueing Lee Okoroh Lat Utah McNeill Harris-Dyson Sueing Lee Okoroh Lat Washington State Washington State Washington State Washington State Washington State	CSUN	McNeill	Coleman	Harris-Dyson	Sueing	Lee	W
at San Diego State  At San Diego State  McNeill  Coleman Hamilton  Sueing Lee  We at Seattle  McNeill  Coleman Hamilton  Sueing Lee  We at Stanford  McNeill  Coleman Hamilton  Sueing Lee  Lee  We at Stanford  McNeill  Coleman Hamilton  Sueing Lee  We at Stanford  McNeill  Coleman Sueing  Lee  Okoroh  Lee  We Okoroh  Lee  UCLA  McNeill  Coleman Harris-Dyson  Sueing Lee  Lee  Lee  Arizona  McNeill  Coleman Harris-Dyson  Sueing Lee  Lee  Lee  Arizona  McNeill  Coleman Harris-Dyson  Sueing Lee  Lee  Lee  Coleman Harris-Dyson  Sueing Lee  Col	Saint Mary's (CA)	McNeill	Coleman	Harris-Dyson	Sueing	Lee	L
Cal State Fullerton McNeill Coleman Hamilton Sueing Lee W At Seattle McNeill Coleman Hamilton Sueing Lee W Portland State McNeill Coleman Hamilton Sueing Lee Leat Stanford McNeill Coleman Hamilton Sueing Lee W USC McNeill Coleman Hamilton Sueing Lee Okoroh L UCLA McNeill Coleman Harris-Dyson Sueing Lee Lee Lat Washington McNeill Coleman Harris-Dyson Sueing Lee Lee Lat Washington McNeill Coleman Harris-Dyson Sueing Lee Lee Lat Washington State McNeill Coleman Harris-Dyson Sueing Lee Lee Lat Washington State McNeill Coleman Harris-Dyson Sueing Lee Lee Larizona McNeill Coleman Harris-Dyson Sueing Lee Larizona McNeill Harris-Dyson Sueing Lee Okoroh Lat UCLA McNeill Harris-Dyson Sueing Lee Okoroh Lat USC McNeill Harris-Dyson Sueing Lee Okoroh Loregon State McNeill Harris-Dyson Sueing Lee Okoroh Loregon McNeill Harris-Dyson Sueing Lee Okoroh Loregon McNeill Harris-Dyson Sueing Lee Okoroh Loregon State	Central Arkansas	McNeill	Coleman	Harris-Dyson	Sueing	Lee	L
at Seattle McNeill Coleman Hamilton Sueing Lee W Portland State McNeill Coleman Hamilton Sueing Lee Le at Stanford McNeill Coleman Hamilton Sueing Lee W USC McNeill Coleman Sueing Lee Okoroh L UCLA McNeill Coleman Harris-Dyson Sueing Lee Lat Washington McNeill Coleman Harris-Dyson Sueing Lee L at Washington State McNeill Coleman Harris-Dyson Sueing Lee L Arizona State McNeill Harris-Dyson Sueing Lee Okoroh L Arizona State McNeill Harris-Dyson Sueing Lee Okoroh L Oregon McNeill Harris-Dyson Sueing Lee Okoroh L Stanford Washington State Washington at Arizona State	at San Diego State	McNeill	Coleman	Hamilton	Sueing	Lee	W
Portland State McNeill Coleman Hamilton Sueing Lee USC McNeill Coleman Hamilton Sueing Lee WW. USC McNeill Coleman Sueing Lee Okoroh LUCLA McNeill Coleman Harris-Dyson Sueing Lee Lee USC McNeill Coleman Harris-Dyson Sueing Lee Lee LATIONA MCNEIL COLEMAN HARRIS-DYSON SUEING LEE LEE LATIONA MCNEIL COLEMAN HARRIS-DYSON SUEING LEE LEE LATIONA MCNEIL COLEMAN HARRIS-DYSON SUEING LEE LATIONA MCNEIL HARRIS-DYSON SUEING LEE LEE OKOROH LATIONA MCNEIL HARRIS-DYSON SUEING LEE OKOROH LATIONA MCNEIL HARRIS-DYSON MCNEIL HARRIS-DYSON MCNE	Cal State Fullerton	McNeill	Coleman	Hamilton	Sueing	Lee	W
at Stanford McNeill Coleman Hamilton Sueing Lee W USC McNeill Coleman Sueing Lee Okoroh L UCLA McNeill Coleman Harris-Dyson Sueing Lee Leat Washington McNeill Coleman Harris-Dyson Sueing Lee L At Washington State McNeill Coleman Harris-Dyson Sueing Lee L Arizona McNeill Coleman Harris-Dyson Sueing Lee Leat Washington State McNeill Harris-Dyson Sueing Lee Leat Washington State McNeill Harris-Dyson Sueing Lee Okoroh L Arizona State McNeill Harris-Dyson Sueing Lee Okoroh L At UCLA McNeill Harris-Dyson Sueing Lee Okoroh L At USC McNeill Harris-Dyson Sueing Lee Okoroh L Oregon McNeill Harris-Dyson Sueing Lee Okoroh L Oregon McNeill Harris-Dyson Sueing Lee Okoroh L Oregon McNeill Harris-Dyson Sueing Lee Okoroh L Stanford Washington State Washington At Arizona State	at Seattle	McNeill	Coleman	Hamilton	Sueing	Lee	W
USC McNeill Coleman Sueing Lee Okoroh L UCLA McNeill Coleman Harris-Dyson Sueing Lee L at Washington McNeill Coleman Harris-Dyson Sueing Lee L at Washington State McNeill Coleman Harris-Dyson Sueing Lee L Arizona McNeill Coleman Harris-Dyson Sueing Lee L Arizona McNeill Coleman Harris-Dyson Sueing Lee L Arizona State McNeill Harris-Dyson Sueing Lee Okoroh L at UCLA McNeill Harris-Dyson Sueing Lee Okoroh L at USC McNeill Harris-Dyson Sueing Lee Okoroh L Oregon McNeill Harris-Dyson Sueing Lee Okoroh L Oregon McNeill Harris-Dyson Sueing Lee Okoroh L Arizona State McNeill Harris-Dyson Sueing Lee Okoroh L Oregon McNeill Harris-Dyson Sueing Lee Okoroh L Oregon State McNeill Harris-Dyson Sueing Lee Okoroh L At Utah McNeill Harris-Dyson Sueing Lee Okoroh L At Utah McNeill Harris-Dyson Sueing Lee Okoroh L At Utah McNeill Harris-Dyson Sueing Lee Okoroh L Washington State Washington at Arizona State	Portland State	McNeill	Coleman	Hamilton	Sueing	Lee	L
UCLA McNeill Coleman Harris-Dyson Sueing Lee Le At Washington McNeill Coleman Harris-Dyson Sueing Lee Leat Washington State McNeill Coleman Harris-Dyson Sueing Lee Leat Washington State McNeill Coleman Harris-Dyson Sueing Lee Leatizona McNeill Coleman Harris-Dyson Sueing Lee Coleman Harris-Dyson Sueing Lee Okoroh Lat UCLA McNeill Harris-Dyson Sueing Lee Okoroh Lat USC McNeill Harris-Dyson Sueing Lee Okoroh Lat USC McNeill Harris-Dyson Sueing Lee Okoroh Loregon McNeill Harris-Dyson Sueing Lee Okoroh Loregon State McNeill Harris-Dyson Sueing Lee Okoroh Loregon State McNeill Harris-Dyson Sueing Lee Okoroh Wat Colorado McNeill Harris-Dyson Sueing Lee Okoroh Lat Utah McNeill Harris-Dyson Sueing Lee Okoroh Lotat Utah McNeill Harris-Dyson Sueing Lotat Utah McNeill Harris-Dyson Sueing Lotat Utah McNeill Harris-Dyson Sueing Lotat Utah McNeill Harris-Dyson McNeill Harris-Dyson McNeill Harris-Dyson McNeill Harris-Dyson McNeill Harris-Dyson McN	at Stanford	McNeill	Coleman	Hamilton	Sueing	Lee	W
at Washington McNeill Coleman Harris-Dyson Sueing Lee Lea Washington State McNeill Coleman Harris-Dyson Sueing Lee Learizona McNeill Coleman Harris-Dyson Sueing Lee Learizona McNeill Harris-Dyson Sueing Lee Okoroh Lear UCLA McNeill Harris-Dyson Sueing Lee Okoroh Lear UCLA McNeill Harris-Dyson Sueing Lee Okoroh Lear USC McNeill Harris-Dyson Sueing Lee Okoroh Wat Colorado McNeill Harris-Dyson Sueing Lee Okoroh Lear Utah McNeill Harris-Dyson Sueing Lee Okoroh Lear USC Mashington State Washington State	USC	McNeill	Coleman	Sueing	Lee	Okoroh	L
at Washington State McNeill Coleman Harris-Dyson Sueing Lee Le Arizona McNeill Coleman Harris-Dyson Sueing Lee Le Arizona State McNeill Harris-Dyson Sueing Lee Okoroh Leat UCLA McNeill Harris-Dyson Sueing Lee Okoroh Leat USC McNeill Harris-Dyson Sueing Lee Okoroh Leat Ustah McNeill Harris-Dyson McNeill Harris-Dyson McNeill Harris-Dyson McNeill Harris-Dys			Coleman	Harris-Dyson		Lee	
Arizona McNeill Coleman Harris-Dyson Sueing Lee Dkoroh L McNeill Harris-Dyson Sueing Lee Okoroh L L Arizona State McNeill Harris-Dyson Sueing Lee Okoroh L L L L L L L L L L L L L L L L L L L	at Washington	McNeill	Coleman	Harris-Dyson	Sueing	Lee	L
Arizona State McNeill Harris-Dyson Sueing Lee Okoroh Lat UCLA McNeill Harris-Dyson Sueing Lee Okoroh Lat USC McNeill Harris-Dyson Sueing Lee Okoroh Wat Colorado McNeill Harris-Dyson Sueing Lee Okoroh Lat Utah Mshington State Washington State	at Washington State	McNeill	Coleman	Harris-Dyson	Sueing	Lee	
at UCLA McNeill Harris-Dyson Sueing Lee Okoroh L at USC McNeill Harris-Dyson Sueing Lee Okoroh L Oregon McNeill Harris-Dyson Sueing Lee Okoroh L Oregon State McNeill Harris-Dyson Sueing Lee Okoroh W at Colorado McNeill Harris-Dyson Sueing Lee Okoroh L at Utah McNeill Harris-Dyson Sueing Lee Okoroh L Stanford Washington State Washington at Arizona State	Arizona	McNeill	Coleman	Harris-Dyson	Sueing	Lee	L
at USC McNeill Harris-Dyson Sueing Lee Okoroh L Oregon McNeill Harris-Dyson Sueing Lee Okoroh L Oregon State McNeill Harris-Dyson Sueing Lee Okoroh W at Colorado McNeill Harris-Dyson Sueing Lee Okoroh L at Utah McNeill Harris-Dyson Sueing Lee Okoroh L Stanford Washington State Washington at Arizona State	Arizona State	McNeill	Harris-Dysor	n Sueing	Lee	Okoroh	L
Oregon McNeill Harris-Dyson Sueing Lee Okoroh L Oregon State McNeill Harris-Dyson Sueing Lee Okoroh W at Colorado McNeill Harris-Dyson Sueing Lee Okoroh L at Utah McNeill Harris-Dyson Sueing Lee Okoroh L Stanford Washington State Washington at Arizona State	at UCLA	McNeill	Harris-Dysor	n Sueing	Lee	Okoroh	L
Oregon State McNeill Harris-Dyson Sueing Lee Okoroh Wat Colorado McNeill Harris-Dyson Sueing Lee Okoroh Lat Utah McNeill Harris-Dyson Sueing Lee Okoroh Lat Utah McNeill Harris-Dyson Sueing Lee Okoroh Lat Utah Washington State Washington at Arizona State	at USC	McNeill	Harris-Dysor	n Sueing	Lee	Okoroh	L
at Colorado McNeill Harris-Dyson Sueing Lee Okoroh L at Utah McNeill Harris-Dyson Sueing Lee Okoroh L Stanford Washington State Washington at Arizona State	Oregon	McNeill	Harris-Dysor	n Sueing	Lee	Okoroh	
at Utah McNeill Harris-Dyson Sueing Lee Okoroh L Stanford Washington State Washington at Arizona State	Oregon State	McNeill	Harris-Dysor	n Sueing	Lee	Okoroh	W
Stanford Washington State Washington at Arizona State	at Colorado	McNeill			Lee	Okoroh	
Washington State Washington at Arizona State	at Utah	McNeill	Harris-Dysor	n Sueing	Lee	Okoroh	L
Washington at Arizona State							
at Arizona State	Washington State						
	Washington						
at Arizona							
	at Arizona						

#### NO. NAME POS. HT. WT. YR. HOMETOWN/PREV. SCHOOL(S) 0 Jacob Orender G 6-0 175 Jr. Jacksonville Beach, Fla./Fletcher HS/Lafayette 1 Darius McNeill G 6-3 175 Fr. Houston, Texas/Westfield HS 198 2 Juhwan Harris-Dyson G 6-5 Fr. Northridge, Calif./Heritage Christian 175 R-So 3 Paris Austin G 6-0 Oakland, Calif./Bishop O'Dowd/Boise State F 10 Justice Sueing 6-7 209 Fr. Honolulu, Hawai'i/Mater Dei 6-4 12 G 197 Fr. Birmingham, Ala./Portage Central HS Austin McCullough 13 Jules Erving F 6-6 185 Fr. Atlanta, Ga./Holly Innocents' Episcopal 14 G 6-3 193 Augusta, Ga./Butler HS/Lawson State CC Don Coleman Jr. 15 F 204 Carson, Calif./Windward HS Roman Davis 6-7 So. 20 Derek King G 6-3 198 Sr. Shanghai, China/Santa Teresa HS/Foothill College 21 Los Angeles, Calif./Westchester HS Nick Hamilton G 6-3 201 Sr. 22 Kingsley Okoroh С 7-1 267 Sr. Derby, England/Westwind Prep 24 F 225 Antioch, Calif./Deer Valley HS/Kentucky 6-11 Sr. Marcus Lee 25 G 6-2 175 Lake Balboa, Calif./Birmingham HS **Deschon Winston** Fr. 217 34 F 6-8 Fr. Sydney, Australia/Newington College **Grant Anticevich**

230

6-8

## Cole Welle **COACHES AND STAFF**

42

Head Coach: Wyking Jones, 1st season as HC (Loyola Marymount, 1995) Associate Head Coach: Tim O'Toole, 2nd season (Fairfield, 1987)

F

Assistant Coach: Chris Walker (Villanova, 1992)

Assistant Coach: Theo Robertson (California, 2010) Strength & Conditioning Coach: Jordan Jackson

Director of Operations: Keith Brown

Assistant Director of Operations: Christopher Oakes **Assistant Director of Operations:** Stephanie Toovey Director of Scouting & Video: Mitch Elkins

Video Intern: Brandon Brenseke Athletic Trainer: Barry Parsons

## **PRONUNCIATIONS**

Sr.

WYKING Jones	WHY-king
Grant ANTICEVICH	
JUHWAN Harris-Dyson	JAH-won
Austin MCCULLOUGH	mick-CULL-uh
Kingsley OKOROH	oh-CORE-oh
Jacob ORENDER	OR-render
Cole WELLE	WELL-e
DESCHON Winston	duh-shawn

Aptos, Calif./Aptos HS



## **JONES FAST FACTS**

Hometown ...... Inglewood, Calif. College ......Loyola Marymount, 1995 ..... Bachelor's of Arts, Business Administration Family......Wife, Estrella ......Children, Jameel and Zoe

#### PLAYING HISTORY

1991-95 .....Loyola Marymount 1995-2001 ...... Professional (Italy, France, Japan, Lebanon, South Korea)

#### **PLAYING HONORS**

- Two-time All-West Coast Conference Loyola Marymount
- 1,076 career points Loyola Marymount
- 493 rebounds Loyola Marymount

#### **COACHING HISTORY**

2009-11	New Mexico (Assistant Coach)
2011-15	Louisville (Assistant Coach)
2015-17.	California (Assistant Coach)
2017-pre	sentCalifornia (Head Coach)

#### POSTSEASON EXPERIENCE

#### at New Mexico (as a coach)

- 2010 NCAA Tournament (second round)
- 2011 NIT (second round)

#### at Louisville (as a coach)

- 2012 NCAA Tournament (Final Four)
- 2013 NCAA Tournament (Champion)
- 2014 NCAA Tournament (Sweet 16)
- 2015 NCAA Tournament (Elite 8)

#### at California (as a coach)

- 2016 NCAA Tournament (first round)
- 2017 NIT (first round)

#### **CHAMPIONSHIPS**

#### at Louisville (as a coach)

• 2013 NCAA Tournament Champions

#### NBA PLAYER DEVELOPMENT

Jabari Bird, Jaylen Brown, Gorgui Dieng, Montrezl Harrell, Ivan Rabb, Terry Rozier, Peyton Siva, Russ Smith, Tony Snell and Tyrone Wallace.

## **HEAD COACH WYKING JONES**

With more than 15 years of collegiate coaching experience, Wyking Jones was introduced as California's head coach on March 24, 2017.

Prior to his tenure as head coach, Jones served as an assistant coach at Cal for two seasons under Cuonzo Martin in 2015-16 and 2016-17.

Charged with coaching Cal's big men, Jones helped forward Ivan Rabb become a two-time All-Pac-12 performer and Jaylen Brown earn All-Pac-12 and Pac-12 Freshman of the Year honors in 2015-16. In addition, center Kingsley Okoroh set a school record with 74 blocks in 2016-17.

In his first season with the Golden Bears, Jones helped steer Cal to the program's first NCAA Tournament bid since 2013 and the program's highest tournament seeding, a No. 4 seed. Cal's defense earned top marks, leading the Pac-12 with just 67.3 points allowed per game and finishing in the top three for rebounding. The Bears went 23-11 and extended their home winning streak to 19 games, dating back to the 2014-2015 season.

The Bears continued their success in 2016-17 by pushing their home winning streak to a program-record 27 games and once again led the league in defense, limiting opponents to 63.4 ppg and 40.0 percent shooting. Cal finished the season with a 21-13 record and earned the top seed in the National Invitation Tournament.

Throughout his career, Jones has also been instrumental in the development of 11 current and former NBA players, including standout Golden Bear Jaylen Brown, plus Terry Rozier, Gorgui Dieng, Montrezl Harrell, Tony Snell, Russ Smith and Peyton Siva.

Jones, a native of Inglewood, Calif., returned to his home state with 12 years of experience as a coach at the collegiate level and was introduced as Martin's assistant on April 23, 2015. He joined the Golden Bears' staff after serving as an assistant coach at Louisville for four seasons. During his time on the Cardinals' coaching staff, UofL's combined record was 123-30. Louisville captured the 2013 NCAA Championship and reached two Final Fours over the past four seasons. The Cardinals completed the 2014-15 season with a 27-9 record, reaching the NCAA Tournament regional final.

Prior to Louisville, Jones served two seasons on the coaching staff at New Mexico where the Lobos won 52 games in two seasons, including a school-record 30-win campaign in 2010. New Mexico finished the 2010 season ranked eighth in the Associated Press national poll.

Jones served as an assistant coach for five seasons from 2002-06 at Pepperdine, where he was the Waves' recruiting coordinator. He got his start in coaching at his alma mater, Loyola Marymount, during the 1996-97 season.

As an assistant coach, Jones boasts one national championship, two Final Four runs, seven NCAA Tournament appearances, an Elite Eight and Sweet 16 run and 10 NBA Draft selections.

He was a standout at LMU from 1991-95 under head coach John Olive, where his 1,076 career points rank 24th all-time in the program's history. Jones also collected 493 career rebounds during his career with the Lions. He was a two-time All-West Coast Conference selection, highlighted by a 19.7 ppg average as a junior. He earned his bachelor's degree in business administration from Loyola Marymount in 1995.

Jones played professional basketball from 1995-2001 in Italy, France, Japan, Lebanon and South Korea. He also served on the staff at Nike Elite Youth Basketball for three years, where he was the Travel Team Manager for more than 45 programs.

Jones and his wife, Estrella, have a son, Jameel and a daughter, Zoe.

# **JACOB ORENDER**

JR | Guard | 6-0 | 175 | Jacksonville, Fla. | Lafayette College Major: Undeclared

- Made his Cal debut in the seventh game of the season against CSUN, tallying one minute of action
- Two minutes in exhibition over Providence
- Saw action in 12 games at Lafayette College, hitting his first collegiate three-pointer at La Salle
- Three-year starter and two-year captain at Fletcher High School who averaged 22.6 points as a senior.

#### **BEAR BITES**

- Enjoys surfing and collecting shark teeth, with an interest in Marine Biology as a major.
- Mother, Donna, played pro basketball in the WBL for the New York Stars, New Jersey Gems and Chicago Hustle. She later became the second president of the NBA.



## 2017-18 GAME-BY-GAME STATS

OPPONENT	DATE	GS	MIN	FG-A	FG%	3FG-A	3FG%	FT-A	FT%	0	D	R	PF	Α	TO	BLK	STL PT	s
UC RIVERSIDE	11/10/17		DNP															_
CAL POLY	11/12/17		DNP															
WOFFORD	11/16/17		DNP															
WICHITA STATE	11/20/17		DNP															
VCU	11/21/17		DNP															
CHAMINADE	11/22/17		DNP															
CSUN	11/28/17		1	0-0	.000	0-0	.000	0-0	.000	0	0	0	1	0	0	0	0	0
SAINT MARY'S	12/2/17		DNP															
CENTRAL ARKANSAS	12/6/17		DNP															
AT SAN DIEGO STATE	12/9/17		DNP															
CSU FULLERTON	12/16/17		DNP															
AT SEATTLE	12/19/17		DNP															
PORTLAND STATE	12/21/17		DNP															
AT STANFORD	12/30/17		DNP															
USC	1/4/18		DNP															
UCLA	1/6/18		DNP															
AT WASHINGTON	1/11/18		DNP															
AT WASHINGTON ST.	1/13/18		DNP															
ARIZONA	1/17/18		DNP															
ARIZONA ST.	1/20/18		DNP															
AT UCLA	1/25/18		DNP															
AT USC	1/28/18		DNP															
OREGON	2/1/18		DNP															
OREGON STATE	2/3/18		DNP															
AT COLORADO	2/7/18		DNP															
AT UTAH	2/10/18		DNP															

GAME HIGHS	
POINTS	
Season	
Career	
REBOUNDS	
Season	
Career	
ASSISTS	
Season	_
Career	
BLOCKS	
Season	
Career	
STEALS	
Season	
Career	_
Career	

YEAR	GP-GS	MIN	AVG	FG-A	PCT	3FG-A	PCT	FT-A	PCT	REBS	AVG	PF	AST	TO	BLK	STL	PTS	AVG
2017-18	1-0	1	1.0	0-0	.000	0-0	.000	0-0	.000	0	0.0	1	0	0	0	0	0	0.0
TOTAL	1-0	1	1.0	0-0	.000	0-0	.000	0-0	.000	0	0.0	1	0	0	0	0	0	0.0

## DARIUS MCNEILL

# FR | Guard | 6-3 | 175 | Houston, Texas | Westfield HS Major: Undeclared

- Has scored in double figures in 17 games while turning in 17 games with multiple triples
- Owned a career-long 12-game three-pointer streak from Nov. 10 to Dec. 16.
- Averaged 25.0 points over two-game stretch including CSU Fullerton and Seattle
- Logged career-best totals in points (30), rebounds (6), assists (6) and steals (5) against CSU Fullerton
- Scored 22 points against CSUN, including a 6-7 mark from beyond the arc
- · First career blocks came against Cal Poly
- Made his Golden Bear debut off the bench against UC Riverside, tallying 3 points, 2 rebounds and 2 assists

• Saw a game-high 35 minutes in exhibition over Providence with 8 points and 4 assists

#### HIGH SCHOOL

- Four-star recruit according to ESPN who was the No. 21 overall player in the state of Texas
- Averaged 23.4 points and five assists in his senior season at Westfield.

#### **BEAR BITES**

- Originally committed to Iowa State before asking for his release to join the Bears
- Played for Cal assistant coach Chris Walker's Houston Hoops squad



## 2017-18 GAME-BY-GAME STATS

OPPONENT	DATE	GS	MIN	FG-A	FG%	3FG-A	3FG%	FT-A	FT%	0	D	R	PF	Α	TO	BLK	STL	. PTS
UC RIVERSIDE	11/10/17		23	1-6	.167	1-2	.500	0-0	.000	0	2	2	2	2	1	0	0	3
CAL POLY	11/12/17		30	1-5	.200	1-4	.250	2-4	.500	1	2	3	3	4	2	2	0	5
WOFFORD	11/16/17	*	32	7-11	.636	3-7	.429	0-0	.000	0	3	3	1	4	1	0	2	17
VS WICHITA STATE	11/20/17	*	36	4-12	.333	2-4	.500	6-6	1.000	0	4	4	2	4	4	0	2	16
VS VCU	11/21/17	*	23	4-6	.667	2-4	.500	0-0	.000	0	2	2	4	2	3	0	1	10
VS CHAMINADE	11/22/17	*	29	8-13	.615	2-5	.400	0-2	.000	1	2	3	3	1	2	0	0	18
CSUN	11/28/17	*	34	8-11	.727	6-7	.857	0-0	.000	0	4	4	1	3	2	0	0	22
SAINT MARY'S	12/2/17	*	38	1-7	.143	1-5	.200	0-0	.000	0	5	5	1	3	2	0	0	3
CENTRAL ARKANSAS	12/6/17	*	24	3-7	.429	2-5	.400	2-2	1.000	1	5	6	2	2	2	0	0	10
AT SAN DIEGO STATE	12/9/17	*	26	3-5	.600	2-3	.667	2-2	1.000	0	0	0	4	1	1	0	1	10
CSU FULLERTON	12/16/17	*	43	11-17	.647	4-7	.571	4-6	.667	1	5	6	4	6	4	0	5	30
AT SEATTLE	12/19/17	*	29	9-16	.563	2-6	.333	0-0	.000	0	1	1	2	1	1	0	2	20
PORTLAND STATE	12/21/17	*	26	2-7	.286	0-2	.000	6-8	.750	0	3	3	0	1	4	0	2	10
AT STANFORD	12/30/17	*	33	5-11	.455	3-6	.500	0-0	.000	0	2	2	5	1	2	0	3	13
USC	1/4/18	*	31	2-8	.250	2-5	.400	0-0	.000	1	3	4	1	2	4	0	2	6
UCLA	1/6/18	*	26	4-9	.444	3-6	.500	1-2	.500	0	0	0	4	4	1	1	0	12
AT WASHINGTON	1/11/18	*	40	4-11	.364	1-6	.167	0-1	.000	1	0	1	2	1	4	0	0	9
AT WASHINGTON ST.	1/13/18	*	36	3-13	.231	2-9	.222	0-0	.000	1	5	6	1	1	0	0	1	8
ARIZONA	1/17/18	*	31	1-5	.200	1-4	.250	0-0	.000	0	0	0	3	1	3	0	2	3
ARIZONA ST.	1/20/18	*	38	5-13	.385	4-9	.444	2-3	.667	1	3	4	3	1	0	2	0	16
AT UCLA	1/25/18	*	39	2-16	.125	0-6	.000	3-4	.750	0	2	2	3	5	3	0	1	7
AT USC	1/28/18	*	39	4-13	.308	2-7	.286	3-3	1.000	0	5	5	2	3	7	1	1	13
OREGON	2/1/18	*	39	3-16	.188	0-8	.000	0-0	.000	0	1	1	1	5	2	0	2	6
OREGON ST.	2/3/18	*	38	5-11	.455	3-9	.333	3-4	.750	0	1	1	0	3	1	0	0	16
AT COLORADO	2/7/18	*	37	3-11	.273	2-6	.333	4-4	1.000	0	3	3	3	2	1	0	3	12
AT UTAH	2/10/18	*	33	4-14	.286	2-9	.222	0-0	.000	1	5	6	2	1	3	0	0	10

## **GAME HIGHS**

#### **POINTS**

Season 30, vs CSU Fullerton, 12/16/17 Career Same

#### **REBOUNDS**

Season 6, 4x, last at Utah, 2/10/18 Career Same

#### **ASSISTS**

Season 6, vs CSU Fullerton, 12/16/17 Career Same

#### **BLOCKS**

Season 2, 2x, last vs Arizona State, 1/20/18

Career Same

#### **STEALS**

Season 5, vs CSU Fullerton, 12/16/17 Career Same

YEAR	GP-GS	MIN	AVG	FG-A	PCT	3FG-A	PCT	FT-A	PCT	REBS	AVG	PF	AST	TO	BLK	STL	PTS	AVG
2017-18	26-24	853	32.8	107-274	.391	53-151	.351	38-51	.745	77	3.0	59	64	60	6	30	305	11.7
TOTAL	26-24	853	32.8	107-274	.391	53-151	.351	38-51	.745	77	3.0	59	64	60	6	30	305	11.7

## **JUHWAN HARRIS-DYSON**

FR | Guard | 6-5 | 198 | Northridge, Calif. | Heritage Christian Major: Undeclared

- First double-double of his collegiate career came in a 10-point, career-high 11-rebound outing at Washington State
- Recorded a career-high 5 steals at Washington
- Back-to-back games with career-high 10 points against USC and UCLA
- Balanced action at Seattle with 6 points, 6 rebounds and 2 steals
- Earned his first career start against CSUN, logging career-highs in points (10), rebounds (5) and assists (4)
- First assist and block of his career came against No. 6 Wichita State
- Earned his first minutes against Wofford, logging


- 2 points and 3 rebounds in 13 minutes
- Missed first two games and the exhibition game due to illness

#### **HIGH SCHOOL**

- Four-star guard according to ESPN and Scout
- John R. Wooden High School Player of the Year in 2017, scoring more than 500 points as a senior
- Originally committed to the Bears under former head coach Cuonzo Martin

#### **BEAR BITES**

• Nicknamed "Spiderfly" by his father, Jeff Dyson



## 2017-18 GAME-BY-GAME STATS

OPPONENT	DATE	GS	MIN	FG-A	FG%	3FG-A	3FG%	FT-A	FT%	0	D	R	PF	Α	TO	BLK	STL	PTS
UC RIVERSIDE	11/10/17		DNP															
CAL POLY	11/12/17		DNP															
WOFFORD	11/16/17		13	0-1	.000	0-0	.000	2-2	1.000	1	2	3	0	0	0	0	0	2
VS WICHITA STATE	11/20/17		18	1-3	.333	0-0	.000	1-2	.500	3	0	3	2	1	3	1	0	3
VS VCU	11/21/17		13	1-4	.250	0-1	.000	1-2	.500	0	1	1	0	1	1	0	1	3
VS CHAMINADE	11/22/17		11	1-1	1.000	0-0	.000	0-0	.000	1	2	3	1	1	1	0	3	2
CSUN	11/28/17	*	23	3-5	.600	0-1	.000	4-6	.667	3	2	5	4	4	1	0	0	10
SAINT MARY'S	12/2/17	*	10	1-1	1.000	0-0	.000	0-0	.000	0	2	2	2	0	3	1	0	2
CENTRAL ARKANSAS	12/6/17	*	26	4-7	.571	0-1	.000	2-3	.667	5	4	9	3	1	2	1	0	10
AT SAN DIEGO STATE	12/9/17		9	1-1	1.000	0-0	.000	2-2	1.000	1	1	2	0	0	0	0	0	4
CSU FULLERTON	12/16/17		5	0-0	.000	0-0	.000	0-0	.000	0	0	0	3	0	1	0	1	0
AT SEATTLE	12/19/17		21	2-3	.667	0-0	.000	2-3	.667	4	2	6	2	0	0	0	2	6
PORTLAND STATE	12/21/17		20	3-6	.500	0-0	.000	2-4	.500	0	1	1	1	1	3	0	1	8
AT STANFORD	12/30/17		5	0-1	.000	0-0	.000	0-2	.000	0	1	1	0	0	1	0	0	0
USC	1/4/18		20	3-4	.750	0-0	.000	4-5	.800	2	2	4	1	3	2	0	1	10
UCLA	1/6/18	*	20	5-9	.556	0-1	.000	0-2	.000	1	1	2	4	2	2	0	2	10
AT WASHINGTON	1/11/18	*	30	2-10	.200	0-1	.000	2-7	.286	2	5	7	3	3	3	1	5	6
AT WASHINGTON ST.	1/13/18	*	25	4-11	.364	0-2	.000	2-4	.500	7	4	11	1	1	3	0	1	10
ARIZONA	1/17/18	*	21	0-1	.000	0-0	.000	5-6	.833	2	1	3	2	0	3	0	3	5
ARIZONA ST.	1/20/18	*	26	4-6	.667	0-0	.000	2-4	.500	2	2	4	5	2	1	0	1	10
AT UCLA	1/25/18	*	22	3-4	.750	0-0	.000	0-1	.000	3	1	4	3	0	2	0	1	6
AT USC	1/28/18	*	22	0-4	.000	0-1	.000	1-2	.500	0	0	0	2	1	2	0	1	1
OREGON	2/1/18	*	21	2-4	.500	0-0	.000	0-1	.000	1	1	2	1	1	3	0	1	4
OREGON ST.	2/3/18	*	20	3-4	.750	0-0	.000	3-5	.600	1	1	2	3	1	3	1	1	9
AT COLORADO	2/7/18	*	22	4-6	.667	0-1	.000	1-2	.500	0	0	0	5	0	1	0	1	9
AT UTAH	2/10/18	*	24	3-6	.500	0-1	.000	1-4	.250	0	4	4	1	1	1	0	3	7

## **GAME HIGHS**

n	1	П	N	П	Т	7
r	U	Ц	П	Ù	Ц	Ċ

Season 10, 6x, last vs Arizona State, 1/20/18

Career Same

**REBOUNDS** 

Season 11 at Washington St.,

1/13/18 Same

ASSISTS

Career

Season 4, vs CSUN, 11/28/17

Career Same

**BLOCKS** 

Season 1, 5x, last vs Oregon State,

2/3/18 Same

Career STEALS

Season 5, at Washington, 1/11/18 Career Same

YEAR	GP-GS	MIN	AVG	FG-A	PCT	3FG-A	PCT	FT-A	PCT	REBS	AVG	PF	AST	TO	BLK	STL	PTS	AVG
2017-18	24-14	447	18.6	50-102	.490	0-10	.000	37-69	.536	79	3.3	49	24	42	5	29	137	5.7
TOTAL	24-14	447	18.6	50-102	.490	0-10	.000	37-69	.536	79	3.3	49	24	42	5	29	137	5.7

3


# PARIS AUSTIN

# RS JR | Guard | 6-0 | 175 | Oakland, Calif. | Boise State Major: Undeclared

• Will sit out the 2017-18 season due to NCAA transfer rules after transferring from Boise State.

#### **BEAR BITES**

- Best friend is former Cal standout Ivan Rabb, who he played with at Bishop O'Dowd
- Won a state championship in Haas Pavilion during his senior season
- Nicknamed "Chef Boy"
- Considers fellow Oakland native Damian Lillard a mentor
- First in his family to attend college



## **GAME HIGHS**

**POINTS** 

Season -- Career 27, vs. Wyoming, 2/18/17

**REBOUNDS** 

Season -- Career 8, vs. Bradley, 12/20/15

**ASSISTS** 

Season -

Career 9, at Nevada, 2/22/17

**BLOCKS** Season

Career 1, twice , last vs.

San Jose St., 2/25/17

**STEALS** 

Season – Career 3, twice, last vs.

New Mexico, 1/17/17

## **CAREER STATS (AT BOISE STATE)**

YEAR	GP-GS	MIN	AVG	FG-A	PCT	3FG-A	PCT	FT-A	PCT	REBS	ÁVG	PF	AST	TO	BLK	STL	PTS	AVG
2015-16	30-3	369	12.3	41-103	.398	6-23	.261	35-57	.614	46	1.5	25	35	22	0	9	123	4.1
2016-17	32-18	913	28.5	131-267	.491	7-33	.212	126-165	.764	108	3.4	62	90	73	2	20	395	12.3
2017-18	***RED	SHIRT YEA	\R***															
TOTAL	62-21	1,282	20.7	172-370	.465	13-56	.232	161-222	.725	154	2.48	87	125	95	2	29	518	8.4

## **JUSTICE SUEING**

FR | Forward | 6-7 | 209 | Honolulu, Hawai'i | Mater Dei Major: Undeclared -- Intended Pre-Med

- Has scored in double figures in 18 games this season, with five 20-point games
- Scored in double figures in all but two Pac-12 games
- Surged to a career-best 27 points at Washington on 11-16 shooting, including 4-5 from downtown
- · One rebound shy of his first career doubledouble with 15 points, 9 boards vs. USC
- Scored 8 points in the final 3 minutes of the come-from-behind victory at Stanford, including 14 of his 18 in the second half
- Turned in 17 points and 6 boards at Seattle
- Turned in then-career highs of 23 points, 7 rebounds against Chaminade
- · Career-best 4 assists vs. Cal Poly in his first
- Made his Cal debut off the bench against UC Riverside, collecting 14 points, 5 rebounds, 3 steals and 1 assist

• Suffered a stress fracture during Cal's preseason

#### **HIGH SCHOOL**

- · Four-star prospect according to ESPN and three stars by Scout
- · Averaged a team-high 18.2 points as a senior at Mater Dei High School in Santa Ana, Calif

#### **BEAR BITES**

- Moved to Los Angeles to pursue high school basketball from Hawai'i
- Father, Justice, was a standout player at the University of Hawai'i under Riley Wallace from 1994-96 and played professionally in Israel and Luxembourg



## **GAME HIGHS**

## **POINTS**

Season Career

27, at Washington, 1/11/18 Same

#### **REBOUNDS**

Season 9, 2x, last vs Arizona, 1/17/18 Career Same

#### **ASSISTS**

Season 4, vs Cal Poly, 11/12/17 Career

#### **BLOCKS**

Season 2, vs Wichita State, 11/20/17 Career Same

## **STEALS**

Career

4, 2x, last at Washington St., Season 1/13/18

Same

Same

## 2017-18 GAME-BY-GAME STATS

OPPONENT DATE GS MIN FG-A FG%	3FG-A	3FG%	FT-A	FT%	0	D	R	PF	Α	TO	BLK	STL	PTS
UC RIVERSIDE 11/10/17 25 3-8 .375	0-1	.000	8-8	1.000	1	4	5	4	1	1	0	3	14
CAL POLY 11/12/17 * 29 4-6 .667	0-1	.000	4-5	.800	1	3	4	2	4	3	0	1	12
WOFFORD 11/16/17 * 26 3-4 .750	1-1	1.000	1-2	.500	1	3	4	3	0	4	0	1	8
VS WICHITA STATE 11/20/17 * 36 7-12 .583	4-6	.667	2-3	.667	1	5	6	3	0	4	2	1	20
VS VCU 11/21/17 * 25 2-5 .400	1-3	.333	6-8	.750	1	2	3	2	2	0	0	2	11
VS CHAMINADE 11/22/17 * 33 9-18 .500	0-3	.000	5-10	.500	3	4	7	2	1	0	1	2	23
CSUN 11/28/17 * 26 3-8 .375	0-2	.000	1-1	1.000	0	4	4	2	2	0	1	2	7
SAINT MARY'S 12/2/17 * 34 2-5 .400	2-4	.500	1-2	.500	2	2	4	1	2	4	1	2	7
CENTRAL ARKANSAS 12/6/17 * 35 1-5 .200	0-2	.000	0-0	.000	0	4	4	2	1	3	0	0	2
AT SAN DIEGO STATE 12/9/17 * 34 5-10 .500	2-4	.500	0-0	.000	1	5	6	3	0	3	1	4	12
CSU FULLERTON 12/16/17 * 29 2-5 .400	0-1	.000	4-6	.667	2	5	7	3	3	1	1	2	8
AT SEATTLE 12/19/17 * 36 7-12 .583	2-4	.500	1-4	.250	1	5	6	3	0	2	0	2	17
PORTLAND STATE 12/21/17 * 19 0-5 .000	0-1	.000	9-9	1.000	0	5	5	3	0	2	1	1	9
AT STANFORD 12/30/17 * 32 7-14 .500	0-3	.000	4-4	1.000	3	3	6	2	2	0	1	0	18
USC 1/4/18 * 32 6-16 .375	1-4	.250	2-3	.667	4	5	9	3	3	2	1	3	15
UCLA 1/6/18 * 37 8-13 .615	4-8	.500	2-4	.500	1	6	7	1	2	2	0	0	22
AT WASHINGTON 1/11/18 * 37 11-16 .688	4-5	.800	1-2	.500	3	5	8	1	0	4	0	2	27
AT WASHINGTON ST. 1/13/18 * 36 6-16 .375	2-9	.222	0-0	.000	3	5	8	5	2	5	1	4	14
ARIZONA 1/17/18 * 37 6-17 .353	0-6	.000	7-14	.500	3	6	9	1	1	1	1	2	19
ARIZONA ST. 1/20/18 * 28 4-11 .364	1-4	.250	3-3	1.000	0	5	5	3	3	1	0	1	12
AT UCLA 1/25/18 * 39 8-17 .471	4-9	.444	4-7	.571	2	6	8	2	2	4	0	0	24
AT USC 1/28/18 * 36 5-11 .455	2-6	.333	2-2	1.000	2	3	5	1	1	2	1	3	14
OREGON 2/1/18 * 28 4-10 .400	2-6	.333	2-2	1.000	2	1	3	3	2	1	0	0	12
OREGON ST. 2/3/18 * 24 3-8 .375	1-2	.500	4-5	.800	0	4	4	3	0	1	0	1	11
AT COLORADO 2/7/18 * 28 1-15 .067	1-5	.200	3-5	.600	2	0	2	4	0	1	0	2	6
AT UTAH 2/10/18 * 34 3-10 .300	1-5	.200	1-3	.333	1	2	3	2	1	2	0	2	8

YEAR	GP-GS	MIN	AVG	FG-A	PCT	3FG-A	PCT	FT-A	PCT	REBS	AVG	PF	AST	TO	BLK	STL	PTS	AVG
2017-18	26-25	815	31.3	120-277	.433	35-105	.333	77-112	.688	142	5.5	64	35	53	13	43	352	13.5
TOTAL	26-25	815	31.3	120-277	.433	35-105	.333	77-112	.688	142	5.5	64	35	53	13	43	352	13.5

## 15

## **AUSTIN McCULLOUGH**

# FR | Guard | 6-4 | 197 | Birmingham, Ala. | Portage Central Major: Undeclared

- Season-best 2 rebounds vs. Portland State
- First career rebound came against CSUN
- Dished out his first collegiate assist against Wichita State, followed it up with his first steal against VCU the next day
- Collegiate debut came as 7 minutes against UC Riverside
- Three points and two rebounds in exhibition over Providence

#### **HIGH SCHOOL**


• Became Portage Central High School's all-time leading scorer and the first player in school history

to break the 1,000-point mark

 Averaged 17 points, seven rebounds, three assists, two steals and one block and shot 52 percent for the field and 45 percent from beyond the arc as a senior

#### **BEAR BITES**

 Intends to become a nurse. His interest in the medical field started at a young age when he traveled with his Dad, who works for a medical device company, and was able to spend time around doctors and nurses



## 2017-18 GAME-BY-GAME STATS

OPPONENT	DATE	GS MIN	FG-A	FG%	3FG-A	3FG%	FT-A	FT%	0	D	R	PF	Α	TO	BLK	STL	PTS
UC RIVERSIDE	11/10/17	7	0-2	.000	0-2	.000	0-0	.000	0	0	0	2	0	0	0	0	0
CAL POLY	11/12/17	3	0-1	.000	0-0	.000	0-0	.000	0	0	0	0	0	0	0	0	0
WOFFORD	11/16/17	2	0-0	.000	0-0	.000	0-0	.000	0	0	0	1	0	0	0	0	0
VS WICHITA STATE	11/20/17	7	0-1	.000	0-1	.000	0-0	.000	0	0	0	2	1	0	0	0	0
VS VCU	11/21/17	9	0-1	.000	0-1	.000	0-0	.000	0	0	0	0	0	1	0	1	0
VS CHAMINADE	11/22/17	1	0-0	.000	0-0	.000	0-0	.000	0	0	0	1	0	1	0	0	0
CSUN	11/28/17	7	0-1	.000	0-1	.000	0-0	.000	0	1	1	1	0	0	0	0	0
SAINT MARY'S	12/2/17	4	0-0	.000	0-0	.000	0-0	.000	0	0	0	0	0	0	0	0	0
CENTRAL ARKANSAS	12/6/17	14	0-0	.000	0-0	.000	0-0	.000	0	1	1	1	1	0	0	0	0
AT SAN DIEGO STATE	12/9/17	DNP															
CSU FULLERTON	12/16/17	3	0-0	.000	0-0	.000	0-0	.000	0	0	0	0	0	0	0	0	0
AT SEATTLE	12/19/17	2	0-1	.000	0-1	.000	0-0	.000	0	0	0	0	0	0	0	0	0
PORTLAND STATE	12/21/17	9	0-0	.000	0-0	.000	0-0	.000	0	2	2	0	0	0	0	0	0
AT STANFORD	12/30/17	2	0-0	.000	0-0	.000	0-0	.000	0	0	0	0	0	0	0	0	0
USC	1/4/18	1	0-0	.000	0-0	.000	0-0	.000	0	0	0	0	0	1	0	0	0
UCLA	1/6/18	DNP															
AT WASHINGTON	1/11/18	9	0-0	.000	0-0	.000	0-0	.000	0	0	0	1	0	0	0	0	0
AT WASHINGTON ST.	1/13/18	1	0-0	.000	0-0	.000	0-0	.000	0	0	0	1	0	1	0	0	0
ARIZONA	1/17/18	DNP															
ARIZONA ST.	1/20/18	DNP															
AT UCLA	1/25/18	DNP															
AT USC	1/28/18	DNP															
OREGON	2/1/18	DNP															
OREGON STATE	2/3/18	DNP															
AT COLORADO	2/7/18	DNP															
AT UTAH	2/10/18	5	0-2	.000	0-1	.000	0-0	.000	0	0	0	0	0	0	0	0	0

## **GAME HIGHS**

POINTS	
Season	-
Career	-

#### **REBOUNDS**

Season 2 vs Portland State, 12/21/17 Career Same

#### **ASSISTS**

Season 1, 2x, last vs Central Arkansas, 12/6/17

Career Same

### **BLOCKS**

Season -- Career --

#### **STEALS**

Season 1, vs VCU, 11/21/17 Career Same

YEAR	GP-GS	MIN	AVG	FG-A	PCT	3FG-A	PCT	FT-A	PCT	REBS	AVG	PF	AST	TO	BLK	STL	PTS	AVG
2017-18	17-0	86	5.1	0-9	.000	0-7	.000	0-0	.000	4	0.2	10	2	4	0	1	0	0.0
TOTAL	17-0	86	5.1	0-9	.000	0-7	.000	0-0	.000	4	0.2	10	2	4	0	1	0	0.0


# **JULES ERVING**

# FR | Forward | 6-6 | 185 | Atlanta, Ga. | Holy Innocents' Episcopal Major: Undeclared

- Logged one rebound in his Cal debut against CSUN, notching one minute of action
- Has yet to see minutes in regular-season action
- One minute of action in exhibition over Providence
- Captain of his Holy Innocents Episcopal squad
- Averaged more than 16 points in 22 appearances as a senior, also logging 4.5 rebounds, 1.3 assists, and 1.3 blocks per game

#### **BEAR BITES**

 Son of NBA legend Julius Erving. Dr. J won three championships and four MVP awards as an ABA and NBA standout who was inducted into the 1993 Basketball Hall of Fame



## 2017-18 GAME-BY-GAME STATS

OPPONENT	DATE	GS	MIN	FG-A	FG%	3FG-A	3FG%	FT-A	FT%	0	D	R	PF	Α	то	BLK	STL	PTS
UC RIVERSIDE	11/10/17		DNP															
CAL POLY	11/12/17		DNP															
WOFFORD	11/16/17		DNP															
WICHITA STATE	11/20/17		DNP															
VCU	11/21/17		DNP															
CHAMINADE	11/22/17		DNP															
CSUN	11/28/17		1	0-0	.000	0-0	.000	0-0	.000	0	1	1	0	0	0	0	0	0
SAINT MARY'S	12/2/17		DNP															
CENTRAL ARKANSAS	12/6/17		DNP															
AT SAN DIEGO STATE	12/9/17		DNP															
CSU FULLERTON	12/16/17		DNP															
AT SEATTLE	12/19/17		DNP															
PORTLAND STATE	12/21/17		DNP															
AT STANFORD	12/30/17		DNP															
USC	1/4/18		DNP															
UCLA	1/6/18		DNP															
AT WASHINGTON	1/11/18		DNP															
AT WASHINGTON ST.	1/13/18		DNP															
ARIZONA	1/17/18		DNP															
ARIZONA ST.	1/20/18		DNP															
AT UCLA	1/25/18		DNP															
AT USC	1/28/18		DNP															
OREGON	2/1/18		DNP															
OREGON STATE	2/3/18		DNP															
AT COLORADO	2/7/18		DNP															
AT UTAH	2/10/18		DNP															

GAM	E HIGHS
POINTS	
Season	
Career	
REBOUNDS	
Season	1, vs CSUN, 11/28/17
Career	Same
ASSISTS	
Season	_
Career	
BLOCKS	
Season	
Career	
STEALS	
Season	-
Career	

YEAR	GP-GS	MIN	AVG	FG-A	PCT	3FG-A	PCT	FT-A	PCT	REBS	AVG	PF	AST	TO	BLK	STL	PTS	AVG
2017-18	1-0	1	1.0	0-0	.000	0-0	.000	0-0	.000	1	1.0	0	0	0	0	0	0	0.0
TOTAL	1-0	1	1.0	0-0	.000	0-0	.000	0-0	.000	1	1.0	0	0	0	0	0	0	0.0

# **DON COLEMAN**

JR | Guard | 6-3 | 193 | Augusta, Ga. | Lawson State CC Major: Undeclared

- Three 30-point games this season, and six 20-point games
- Career-best 6 assists at Seattle, alongside 16 points and 5 rebounds
- Scored 23 of his 26 points against CSU Fullerton after halftime
- Career-best 7 rebounds at San Diego State
- Turned in a career-high 35 points against No. 6 Wichita State
- Became the first Bear since Ryan Anderson to notch back-to-back 30-point games with 30 points against Cal Poly
- Scored 31 points in his second career start in

the season opener vs. UC Riverside

• Game-high 20 points in exhibition win over Providence

#### **BEAR BITES**

- Finished as Butler High School's all-time leading scorer with more than 2,000 career points
- Born in Brooklyn, N.Y. and was named after New York Knicks' first-round pick Dontae' Jones



## 2017-18 GAME-BY-GAME STATS

OPPONENT	DATE	GS	MIN	FG-A	FG%	3FG-A	3FG%	FT-A	FT%	0	D	R	PF	Α	TO	BLK	STL	PTS
UC RIVERSIDE	11/10/17	*	39	9-28	.321	2-7	.286	11-19	.579	1	2	3	3	1	3	0	1	31
CAL POLY	11/12/17	*	36	8-13	.615	3-6	.500	11-14	.786	0	5	5	3	3	2	0	1	30
WOFFORD	11/16/17	*	35	5-9	.556	1-2	.500	5-6	.833	1	0	1	2	3	1	0	1	16
VS WICHITA STATE	11/20/17	*	37	12-25	.480	4-6	.667	7-8	.875	0	3	3	4	3	4	0	3	35
VS VCU	11/21/17	*	30	8-16	.500	1-4	.250	4-6	.667	0	1	1	1	0	3	0	3	21
VS CHAMINADE	11/22/17	*	32	3-13	.231	1-4	.250	4-5	.800	1	2	3	2	1	2	0	1	11
CSUN	11/28/17	*	35	6-11	.545	0-2	.000	3-4	.750	1	4	5	3	2	1	0	0	15
SAINT MARY'S	12/2/17	*	36	3-16	.188	0-3	.000	2-4	.500	0	1	1	4	4	0	0	0	8
CENTRAL ARKANSAS	12/6/17	*	35	4-14	.286	0-2	.000	12-13	.923	1	2	3	3	2	4	0	1	20
AT SAN DIEGO STATE	12/9/17	*	40	6-15	.400	0-1	.000	7-9	.778	0	7	7	4	5	4	0	3	19
CSU FULLERTON	12/16/17	*	43	5-23	.217	3-10	.300	13-16	.813	3	1	4	0	2	4	0	1	26
AT SEATTLE	12/19/17	*	38	5-11	.455	1-3	.333	5-7	.714	1	4	5	2	6	0	0	1	16
PORTLAND STATE	12/21/17	*	34	7-15	.467	0-2	.000	5-9	.556	3	0	3	2	0	6	0	2	19
AT STANFORD	12/30/17	*	39	5-16	.313	1-3	.333	4-4	1.000	2	4	6	0	3	1	0	2	15
USC	1/4/18	*	30	1-8	.125	1-4	.250	1-2	.500	0	1	1	3	0	2	0	0	4
UCLA	1/6/18	*	33	4-15	.267	1-5	.200	7-7	1.000	2	0	2	4	2	0	0	2	16
AT WASHINGTON	1/11/18	*	14	0-4	.000	0-1	.000	4-7	.571	1	1	2	5	2	1	0	2	4
AT WASHINGTON ST.	1/13/18	*	32	3-8	.375	0-1	.000	4-4	1.000	1	0	1	2	2	2	0	0	10
ARIZONA	1/17/18	*	32	3-13	.231	0-2	.000	5-6	.833	0	0	0	3	1	3	0	3	11
ARIZONA ST.	1/20/18		29	4-11	.364	0-2	.000	2-2	1.000	1	3	4	2	2	2	0	1	10
AT UCLA	1/25/18		DNP															
AT USC	1/28/18		DNP															
OREGON	2/1/18		34	5-11	.455	2-3	.667	4-8	.500	3	2	5	2	1	1	0	2	16
OREGON ST.	2/3/18		30	2-9	.222	0-2	.000	3-6	.500	0	2	2	3	2	2	0	2	7
AT COLORADO	2/7/18		23	3-9	.333	2-4	.500	0-0	.000	1	0	1	2	0	3	0	1	8
AT UTAH	2/10/18		17	1-5	.200	1-4	.250	4-4	1.000	1	1	2	1	0	0	0	1	7

## **GAME HIGHS**

#### **POINTS**

Season 35, vs Wichita State, 11/20/17 Career Same

#### **REBOUNDS**

Season 7, vs San Diego State, 12/9/17 Career Same

#### **ASSISTS**

Season 6, at Seattle, 12/19/17 Career Same

## **BLOCKS**

Season – Career 1, vs Alcorn St., 12/3/16

### **STEALS**

Season 3, 4x, last vs Arizona, 1/17/18 Career Same

YEAR	GP-GS	MIN	AVG	FG-A	PCT	3FG-A	PCT	FT-A	PCT	REBS	AVG	PF	AST	TO	BLK	STL	PTS	AVG
2016-17	27-1	309	11.4	42-112	.375	4-20	.200	35-57	.614	41	1.5	44	15	28	1	4	123	4.6
2017-18	24-19	783	32.6	112-318	.352	24-83	.289	127-170	.747	70	2.9	60	47	51	0	34	375	15.6
TOTAL	51-20	1092	21.4	154-430	.358	28-103	.272	162-227	7 .714	111	2.2	104	62	79	1	38	498	9.8

## **ROMAN DAVIS**

# SO | Forward | 6-7 | 204 | Carson, Calif. | Windward HS Major: Undeclared

- Set career-best point (6) and rebound (5) totals at Colorado
- Four rebounds at UCLA and recorded his first collegiate block
- Connected on his first career three-pointer and tallied a career-best 5 points against USC
- Matched his then-season-high points (3) and career-high rebounds (3) at Stanford
- Turned in season-high point (3) and rebound (2) totals in four minutes of action against VCU
- Recorded his first collegiate assist against UC Riverside
- Two points and four rebounds in exhibition over Providence

• 15 appearances in his first season with the Golden Bears



## 2017-18 GAME-BY-GAME STATS

OPPONENT	DATE	GS	MIN	FG-A	FG%	3FG-A	3FG%	FT-A	FT%	0	D	R	PF	Α	TO	BLK	STL	PTS
UC RIVERSIDE	11/10/17		6	0-0	.000	0-0	.000	0-0	.000	0	1	1	0	1	0	0	0	0
CAL POLY	11/12/17		5	0-1	.000	0-0	.000	0-0	.000	0	1	1	1	0	0	0	0	0
WOFFORD	11/16/17		DNP															
VS WICHITA STATE	11/20/17		2	0-1	.000	0-0	.000	0-0	.000	0	0	0	0	0	0	0	0	0
VS VCU	11/21/17		4	1-2	.500	0-0	.000	1-2	.500	0	2	2	0	0	0	0	0	3
VS CHAMINADE	11/22/17		7	0-0	.000	0-0	.000	0-0	.000	1	0	1	0	1	1	0	0	0
CSUN	11/28/17		4	1-3	.333	0-0	.000	0-1	.000	1	1	2	1	0	1	0	0	2
SAINT MARY'S	12/2/17		DNP															
CENTRAL ARKANSAS	12/6/17		DNP															
AT SAN DIEGO STATE	12/9/17		DNP															
CSU FULLERTON	12/16/17		DNP															
AT SEATTLE	12/19/17		1	0-0	.000	0-0	.000	0-0	.000	0	1	1	0	0	0	0	0	0
PORTLAND STATE	12/21/17		DNP															
AT STANFORD	12/30/17		9	1-3	.333	0-0	.000	1-2	.500	2	1	3	2	1	0	0	0	3
USC	1/4/18		9	2-5	.400	1-2	.500	0-0	.000	1	1	2	1	0	1	0	0	5
UCLA	1/6/18		7	0-2	.000	0-0	.000	1-4	.250	2	1	3	4	1	2	0	0	1
AT WASHINGTON	1/11/18		DNP															
AT WASHINGTON ST.	1/13/18		5	0-0	.000	0-0	.000	0-0	.000	0	1	1	1	0	0	0	0	0
ARIZONA	1/17/18		3	0-0	.000	0-0	.000	0-0	.000	0	1	1	0	0	0	0	0	0
ARIZONA ST.	1/20/18		4	0-1	.000	0-0	.000	0-0	.000	0	1	1	0	0	0	0	0	0
AT UCLA	1/25/18		2	0-1	.000	0-0	.000	0-0	.000	0	1	1	0	1	1	0	0	0
AT USC	1/28/18		10	0-1	.000	0-0	.000	0-0	.000	0	4	4	2	0	0	1	0	0
OREGON	2/1/18		10	1-2	.500	0-0	.000	0-2	.000	0	1	1	1	0	1	0	0	2
OREGON ST.	2/3/18		5	0-2	.000	0-0	.000	0-0	.000	1	0	1	1	0	0	0	0	0
AT COLORADO	2/7/18		15	2-2	1.000	0-0	.000	2-2	1.000	2	3	5	3	0	2	0	0	6
AT UTAH	2/10/18		15	1-4	.250	0-2	.000	0-0	.000	1	2	3	2	1	0	0	1	2

## **GAME HIGHS**

PUINIS	
Season	6, at Colorado, 2/7/18
Career	Same

**REBOUNDS** 

Season 5, at Colorado, 2/7/18 Career Same

**ASSISTS** 

Season 1, 5x, last at Utah, 2/10/18 Career Same

**BLOCKS** 

Season 1, at UCLA, 1/28/18 Career Same

**STEALS** 

Season 1, at Utah, 2/10/18 Career Same

YEAR	GP-GS	MIN	AVG	FG-A	PCT	3FG-A	PCT	FT-A	PCT	REBS	AVG	PF	AST	TO	BLK	STL	PTS	AVG
2015-16	***RED	SHIRT YE	AR***															
2016-17	15-0	49	3.3	7-17	.412	0-1	.000	1-5	.200	11	0.7	8	0	2	0	0	15	1.0
2017-18	19-0	123	6.5	9-30	.300	1-4	.250	5-13	.385	34	1.8	19	6	9	1	1	24	1.3
TOTAL	34-0	172	5.1	16-47	.340	1-5	.200	6-18	.333	45	1.3	27	6	11	1	1	39	1.1

50

# **DEREK KING**

SR | Guard | 6-3 | 198 | Shanghai, China | Foothill CC Major: Undeclared

- Made his season debut against CSUN, logging one minute of action
- Played one minute in exhibition over Providence
- Has appeared in one game for the Golden Bears, on Feb. 24 against Oregon State last season

#### **BEAR BITES**

- After graduation, would like to play basketball professionally in China or Taiwan
- Younger sister, Emily, attends Stanford



## 2017-18 GAME-BY-GAME STATS

OPPONENT	DATE	GS I	MIN	FG-A	FG%	3FG-A	3FG%	FT-A	FT%	0	D	R	PF	Α	TO	BLK	STL	PTS
UC RIVERSIDE	11/10/17		DNP															
CAL POLY	11/12/17	- 1	DNP															
WOFFORD	11/16/17	- 1	DNP															
WICHITA STATE	11/20/17	- 1	DNP															
VCU	11/21/17	- 1	DNP															
CHAMINADE	11/22/17	- 1	DNP															
CSUN	11/28/17		1	0-0	.000	0-0	.000	0-0	.000	0	0	0	0	0	0	0	0	0
SAINT MARY'S	12/2/17	- 1	DNP															
CENTRAL ARKANSAS	12/6/17	- 1	DNP															
AT SAN DIEGO STATE	12/9/17	- 1	DNP															
CSU FULLERTON	12/16/17	- 1	DNP															
AT SEATTLE	12/19/17	- 1	DNP															
PORTLAND STATE	12/21/17	- 1	DNP															
AT STANFORD	12/30/17	- 1	DNP															
USC	1/4/18	- 1	DNP															
UCLA	1/6/18	- 1	DNP															
AT WASHINGTON	1/11/18	- 1	DNP															
AT WASHINGTON ST.	1/13/18	- 1	DNP															
ARIZONA	1/17/18	- 1	DNP															
ARIZONA ST.	1/20/18	- 1	DNP															
AT UCLA	1/25/18	- 1	DNP															
AT USC	1/28/18	- 1	DNP															
OREGON	2/1/18	- 1	DNP															
OREGON STATE	2/3/18		DNP															
AT COLORADO	2/7/18	- 1	DNP															
AT UTAH	2/10/18	١	DNP															

GAME HIGHS	
POINTS	
Season	
Career	N/A
REBOUNDS	
Season	
Career	N/A
ASSISTS	
Season	-
Career	N/A
BLOCKS	
Season	
Career	N/A
STEALS	
Season	-
Career	N/A

YEAR	GP-GS	MIN	AVG	FG-A	PCT	3FG-A	PCT	FT-A	PCT	REBS	AVG	PF	AST	TO	BLK	STL	PTS	AVG
2016-17	1-0	1	1.0	0-1	.000	0-1	.000	0-0	.000	0	0.0	0	0	0	0	0	0	0.0
2017-18	1-0	1	1.0	0-0	.000	0-0	.000	0-0	.000	0	0.0	0	0	0	0	0	0	0.0
TOTAL	2-0	2	1.0	0-1	.000	0-1	.000	0-0	.000	0	0.0	0	0	0	0	0	0	0.0

# **NICK HAMILTON**

SR | Guard | 6-3 | 201 | Inglewood, Calif. | Westchester HS Major: Double Major -- Legal Studies & Media Studies

- Joined Cal as a walk-on but was awarded an athletic scholarship by Wyking Jones on Jan. 19 for his final semester of college
- · Matched his career-high 4 assists at USC
- · Career-best 2 steals at UCLA
- Career-high 4 assists and 5 rebounds against Portland State
- Went a perfect 7-7 from the floor in a career-high 16-point outing against Saint Mary's
- · Recorded a steal and a rebound vs. Cal Poly
- Earned his first career start against UC Riverside, tallying a career-high 2 rebounds
- · Saw 24 minutes of action in exhibition over

Providence

• Saw time in 12 games last season

#### **CAREER HIGHLIGHTS**

• 2017 NABC Honors Court member

#### **BEAR BITES**

• One older brother, Robert, played football at Oregon, while brother Christopher played football at Moorpark College



## 2017-18 GAME-BY-GAME STATS

OPPONENT	DATE	GS	MIN	FG-A	FG%	3FG-A	3FG%	FT-A	FT%	0	D	R	PF	Α	TO	BLK	STL	PTS
UC RIVERSIDE	11/10/17	*	11	0-0	.000	0-0	.000	0-0	.000	1	1	2	1	0	2	0	0	0
CAL POLY	11/12/17		8	0-1	.000	0-0	.000	0-0	.000	0	1	1	2	0	0	0	1	0
WOFFORD	11/16/17		10	2-2	1.000	0-0	.000	1-1	1.000	0	0	0	3	2	1	0	1	5
VS WICHITA STATE	11/20/17		5	0-0	.000	0-0	.000	0-0	.000	1	1	2	1	0	0	0	0	0
VS VCU	11/21/17		16	2-3	.667	0-0	.000	0-0	.000	3	1	4	3	0	0	0	1	4
VS CHAMINADE	11/22/17		21	0-3	.000	0-2	.000	0-0	.000	2	1	3	1	0	0	0	0	0
CSUN	11/28/17		14	0-2	.000	0-1	.000	3-4	.750	0	1	1	2	0	1	0	0	3
SAINT MARY'S	12/2/17		31	7-7	1.000	2-2	1.000	0-2	.000	1	2	3	3	2	0	0	0	16
CENTRAL ARKANSAS	12/6/17		15	1-3	.333	1-1	1.000	2-2	1.000	1	1	2	4	0	3	0	0	5
AT SAN DIEGO STATE	12/9/17	*	12	0-1	.000	0-0	.000	0-0	.000	0	0	0	1	1	1	0	0	0
CSU FULLERTON	12/16/17	*	27	0-1	.000	0-0	.000	2-2	1.000	0	1	1	1	2	0	0	0	2
AT SEATTLE	12/19/17	*	19	0-0	.000	0-0	.000	2-2	1.000	0	3	3	0	0	0	0	0	2
PORTLAND STATE	12/21/17	*	19	1-2	.500	0-0	.000	0-0	.000	3	2	5	4	4	2	0	1	2
AT STANFORD	12/30/17	*	14	0-1	.000	0-1	.000	0-2	.000	0	1	1	1	1	0	0	1	0
USC	1/4/18		6	0-0	.000	0-0	.000	0-0	.000	0	1	1	1	0	3	0	0	0
UCLA	1/6/18		8	0-1	.000	0-0	.000	0-0	.000	1	2	3	4	2	0	0	0	0
AT WASHINGTON	1/11/18		14	0-0	.000	0-0	.000	0-0	.000	0	1	1	1	0	2	0	0	0
AT WASHINGTON ST.	1/13/18		19	2-4	.500	0-1	.000	1-1	1.000	1	2	3	2	0	1	0	1	5
ARIZONA	1/17/18		6	0-0	.000	0-0	.000	0-0	.000	0	0	0	1	0	0	0	0	0
ARIZONA ST.	1/20/18		8	0-1	.000	0-1	.000	0-0	.000	0	0	0	1	1	0	0	0	0
AT UCLA	1/25/18		30	2-6	.333	0-1	.000	0-0	.000	1	2	3	4	1	2	0	2	4
AT USC	1/28/18		23	1-5	.200	0-1	.000	0-0	.000	1	2	3	0	4	1	0	0	2
OREGON	2/1/18		14	0-2	.000	0-0	.000	0-0	.000	1	3	4	1	0	1	0	1	0
OREGON ST.	2/3/18		10	1-1	1.000	1-1	1.000	0-0	.000	1	1	2	4	2	2	1	1	3
AT COLORADO	2/7/18		11	0-2	.000	0-0	.000	1-2	.500	0	2	2	2	0	2	0	1	1
AT UTAH	2/10/18		11	0-0	.000	0-0	.000	1-2	.500	0	0	0	0	0	1	0	1	1

## **GAME HIGHS**

DO	INITC	
20	IN I S	٠
	INTS	4

Season 16, vs Saint Mary's, 12/2/17 Career Same

#### **REBOUNDS**

Season 5, vs Portland State, 12/21/17 Career Same

#### **ASSISTS**

Season 4, 2x, last at USC, 1/28/18 Career Same

### **BLOCKS**

Season 1, vs Oregon State, 2/3/18 Career Same

### **STEALS**

Season 2, at UCLA, 1/25/18 Career Same

YEAR	GP-GS	MIN	AVG	FG-A	PCT	3FG-A	PCT	FT-A	PCT	REBS	AVG	PF	AST	TO	BLK	STL	PTS	AVG
2014-15	5-0	10	2.0	1-4	.250	0-0	.000	0-0	.000	1	0.2	1	0	0	0	1	2	0.4
2015-16	***RED	SHIRT YE	AR***															
2016-17	12-0	36	3.0	1-6	.167	1-5	.200	1-2	.500	4	0.3	4	2	2	0	0	4	0.3
2017-18	26-6	382	14.7	19-48	.396	4-12	.333	13-20	.650	50	1.9	48	22	25	1	12	55	2.1
TOTAL	43-6	428	10.0	21-58	.362	5-17	.294	14-22	.636	55	1.3	53	24	27	1	13	61	1.4

# KINGSLEY OKOROH

SR | Center | 7-1 | 267 | Derby, England | Westwind Prep (AZ) Major: Double Major -- Political Science & Legal Studies

- Currently third all-time among Cal's blocked shots leaders, behind David Kravish (1st, 226) and Michael Stewart (2nd. 207).
- First collegiate double-double with 14 points and 12 rebounds vs Oregon State, plus 5 blocks
- 14 rebounds at UCLA, his third 10+ rebound game of the year
- Tied the school record for single-game blocks for the second time this season against Portland State
- Set a career-high 15 points against Cal Poly
- · Became the 2nd player in Cal history to record
- 7 blocks in a game, tying the school record and setting a career high vs. UC Riverside; Also tallied

- a career-high 18 rebounds
- Triple-double (14 points, 10 rebounds, 10 blocks) in exhibition over Providence
- · Cal's lone returning starter from last season, and one of 2 returning letterwinners
- Averaged 4.6 points and 5.5 rebounds last year
- Third among Cal's career blocked shots leaders (135 career blocks)

#### **CAREER HIGHLIGHTS**

- · Kareem Abdul-Jabbar Center of the Year Watch List candidate
- 2017 Pac-12 All-Defensive Honorable Mention
- Cal's Single-Season Blocked Shots Leader (74 blocks, 2017)



## 2017-18 GAME-BY-GAME STATS

OPPONENT	DATE	GS	MIN	FG-A	FG%	3FG-A	3FG%	FT-A	FT%	0	D	R	PF	Α	TO	BLK	STL	PTS
UC RIVERSIDE	11/10/17	*	30	1-5	.200	0-0	.000	3-7	.429	5	13	18	4	0	2	7	0	5
CAL POLY	11/12/17	*	36	6-8	.750	0-0	.000	3-4	.750	1	1	2	1	0	2	1	0	15
WOFFORD	11/16/17	*	37	4-12	.333	0-0	.000	2-2	1.000	2	6	8	3	2	2	1	0	10
VS WICHITA STATE	11/20/17	*	21	0-3	.000	0-0	.000	2-2	1.000	2	2	4	5	1	1	1	0	2
VS VCU	11/21/17	*	26	3-7	.429	0-0	.000	0-0	.000	0	3	3	1	2	2	2	0	6
VS CHAMINADE	11/22/17	*	17	1-4	.250	0-0	.000	0-2	.000	1	2	3	1	1	2	2	0	2
CSUN	11/28/17		16	3-6	.500	0-0	.000	0-1	.000	1	3	4	1	0	2	6	1	6
SAINT MARY'S	12/2/17		9	2-3	.667	0-0	.000	0-0	.000	0	1	1	1	1	0	2	0	4
CENTRAL ARKANSAS	12/6/17		21	3-5	.600	0-0	.000	3-4	.750	2	1	3	3	0	1	3	1	9
AT SAN DIEGO STATE	12/9/17		33	4-10	.400	0-0	.000	1-2	.500	6	4	10	4	1	4	0	2	9
CSU FULLERTON	12/16/17		23	4-6	.667	0-0	.000	0-0	.000	3	5	8	5	0	0	1	0	8
AT SEATTLE	12/19/17		24	3-9	.333	0-0	.000	1-1	1.000	2	3	5	2	2	1	3	0	7
PORTLAND STATE	12/21/17		27	3-5	.600	0-0	.000	1-2	.500	2	4	6	3	0	2	7	1	7
AT STANFORD	12/30/17		20	2-4	.500	0-0	.000	0-1	.000	2	4	6	4	1	1	2	0	4
USC	1/4/18	*	26	2-6	.333	0-0	.000	0-0	.000	1	3	4	3	1	1	0	0	4
UCLA	1/6/18		23	0-3	.000	0-0	.000	2-2	1.000	1	3	4	1	1	0	0	0	2
AT WASHINGTON	1/11/18		27	1-5	.200	0-0	.000	0-0	.000	0	3	3	3	1	2	1	0	2
AT WASHINGTON ST.	1/13/18		7	0-1	.000	0-0	.000	0-0	.000	0	0	0	0	0	0	0	0	0
ARIZONA	1/17/18		28	3-4	.750	0-0	.000	4-4	1.000	2	1	3	4	2	0	2	1	10
ARIZONA ST.	1/20/18	*	26	1-4	.250	0-0	.000	0-0	.000	0	1	1	4	1	1	2	0	2
AT UCLA	1/25/18	*	34	1-6	.167	0-0	.000	1-3	.333	8	6	14	5	1	1	0	0	3
AT USC	1/28/18	*	24	2-5	.400	0-0	.000	0-0	.000	0	3	3	3	0	1	1	0	4
OREGON	2/1/18	*	21	2-5	.400	0-0	.000	1-1	1.000	2	6	8	5	0	2	2	0	5
OREGON ST.	2/3/18	*	36	1-7	.143	0-0	.000	12-14	.857	7	5	12	5	1	0	5	0	14
AT COLORADO	2/7/18	*	29	5-7	.714	0-0	.000	2-3	.667	4	2	6	3	0	1	0	1	12
AT UTAH	2/10/18	*	18	1-1	1.000	0-0	.000	0-0	.000	1	3	4	3	1	3	2	0	2

## **GAME HIGHS**

### **POINTS**

Season 15, vs Cal Poly, 11/12/17 Career

#### **REBOUNDS**

Season 18, vs UC Riverside, 11/10/17 Career Same

#### **ASSISTS**

Season 2, 3x, last at Seattle, 12/19/17 Career 4, vs La Tech, 11/30/16

### **BLOCKS**

Season 7, 2x, last vs Portland State, 12/21/17

Same Career

#### **STEALS**

2, vs San Diego State, 12/9/17 Season 2, 2x, last vs San Diego State, Career 12/9/17

YEAR	GP-GS	MIN	AVG	FG-A	PCT	3FG-A	PCT	FT-A	PCT	REBS	AVG	PF	AST	TO	BLK	STL	PTS	AVG
2014-15	30-3	394	13.1	24-52	.462	0-0	.000	12-23	.522	66	2.2	59	8	21	28	8	60	2.0
2015-16	31-17	335	10.8	20-33	.606	0-0	.000	6-17	.353	59	1.9	61	6	19	33	4	46	1.5
2016-17	34-24	722	21.2	64-127	.504	0-0	.000	30-56	.536	188	5.5	88	31	42	74	12	158	4.6
2017-18	26-14	639	24.6	58-141	.411	0-0	.000	38-55	.691	143	5.5	77	20	34	53	7	154	5.9
TOTAL	121-58	2090	17.3	166-353	.470	0-0	.000	86-151	.570	456	3.8	285	65	116	188	31	418	3.5

## MARCUS LEE

# SR | Forward | 6-11 | 225 | Antioch, Calif. | Kentucky Major: Social Welfare

- · Seven double-doubles this season
- Double-double at Colorado on 10 points, 12 boards
- Scored 23 points for the second time in three games with a 12-rebound double-double at USC
- Matched his career-best 23 points against Arizona State, going 10-13 from the floor
- Career-high 15 rebounds alongside 19 points in a double-double effort vs. UCLA; Tallied a double-double by halftime with 11 points and 11 rebs
- ble-double by halftime with 11 points and 11 rebs
   Poured in a career-best 23 points vs. Saint Mary's
- Recorded four blocks against CSUN, one shy of his career high
- Tallied a career-high 5 assists on top of a double-double effort vs. Wofford
- 21 points and a double-double (11 rebounds) against Cal Poly
- 8 points and 10 rebounds in his Golden Bear debut against UC Riverside

#### **CAREER HIGHLIGHTS**

- 2017-18 Senior CLASS Award Top 30 Candidate
- 2x SEC Community Service Team member
- Represented the SEC at the 2016 NCAA Leadership Forum
- 2x SEC Academic Honor Roll member

#### **BEAR BITES**

- Also an exceptional volleyball player at Deer Valley High School, where he led the squad to a sectional title
- Aspires to become a two-sport Olympian in Volleyball and Basketball
- Cal's Pac-12 SAAC representative, partnering with 23 Pac-12 student-athletes to change the views on equality empowerment



## 2017-18 GAME-BY-GAME STATS

OPPONENT	DATE	GS	MIN	FG-A	FG%	3FG-A	3FG%	FT-A	FT%	0	D	R	PF	Α	TO	BLK	STL	PTS
UC RIVERSIDE	11/10/17	*	36	3-5	.600	0-0	.000	2-5	.400	4	6	10	4	2	2	2	0	8
CAL POLY	11/12/17	*	39	8-13	.615	0-0	.000	5-6	.833	7	4	11	1	3	4	2	1	21
WOFFORD	11/16/17	*	25	6-9	.667	0-0	.000	5-7	.714	6	5	11	3	5	7	2	0	17
VS WICHITA STATE	11/20/17	*	11	1-1	1.000	0-0	.000	0-0	.000	2	3	5	5	0	0	3	0	2
VS VCU	11/21/17	*	29	5-12	.417	0-0	.000	1-2	.500	3	9	12	2	0	6	3	0	11
VS CHAMINADE	11/22/17	*	14	1-5	.200	0-0	.000	2-4	.500	4	2	6	5	0	1	1	1	4
CSUN	11/28/17	*	23	5-10	.500	0-0	.000	4-5	.800	2	5	7	3	3	2	4	0	14
SAINT MARY'S	12/2/17	*	34	10-14	.714	0-0	.000	3-3	1.000	2	4	6	4	3	3	2	1	23
CENTRAL ARKANSAS	12/6/17	*	21	4-9	.444	0-0	.000	3-5	.600	3	2	5	4	0	6	4	0	11
AT SAN DIEGO STATE	12/9/17	*	25	3-4	.750	0-0	.000	0-0	.000	0	3	3	5	2	2	1	1	6
CSU FULLERTON	12/16/17	*	44	6-10	.600	0-0	.000	7-10	.700	5	7	12	5	2	2	3	1	19
AT SEATTLE	12/19/17	*	22	3-6	.500	0-0	.000	1-2	.500	1	4	5	4	0	2	3	1	7
PORTLAND STATE	12/21/17	*	25	5-8	.625	0-0	.000	5-6	.833	3	6	9	3	0	1	0	0	15
AT STANFORD	12/30/17	*	28	9-11	.818	0-0	.000	1-5	.200	1	6	7	4	1	4	2	0	19
USC	1/4/18	*	27	5-8	.625	0-0	.000	0-0	.000	3	5	8	4	2	5	2	0	10
UCLA	1/6/18	*	34	8-14	.571	0-0	.000	3-5	.600	11	4	15	3	1	3	1	1	19
AT WASHINGTON	1/11/18	*	17	4-5	.800	0-0	.000	0-0	.000	1	1	2	4	1	1	0	2	8
AT WASHINGTON ST.	1/13/18	*	26	3-10	.300	0-0	.000	0-0	.000	4	3	7	2	0	1	0	2	6
ARIZONA	1/17/18	*	31	2-7	.286	0-0	.000	0-0	.000	0	2	2	3	1	2	2	3	4
ARIZONA ST.	1/20/18	*	38	10-13	.769	0-0	.000	3-10	.300	2	6	8	2	3	2	3	0	23
AT UCLA	1/25/18	*	30	6-12	.500	0-0	.000	1-1	1.000	5	3	8	3	1	1	0	0	13
AT USC	1/28/18	*	38	10-14	.714	0-0	.000	3-4	.750	4	8	12	4	1	5	2	1	23
OREGON	2/1/18	*	23	2-7	.286	0-0	.000	1-2	.500	3	2	5	5	0	3	0	0	5
OREGON ST.	2/3/18	*	37	5-10	.500	0-0	.000	4-5	.800	3	4	7	3	1	1	2	1	14
AT COLORADO	2/7/18	*	32	4-8	.500	0-0	.000	2-4	.500	6	6	12	2	1	2	1	0	10
AT UTAH	2/10/18	*	21	2-4	.500	0-0	.000	0-0	.000	1	2	3	4	1	4	0	0	4

## **GAME HIGHS**

#### **POINTS**

Season 23, 3x, last at USC, 1/28/18 Career Same

#### **REBOUNDS**

Season 15, vs UCLA, 1/6/18 Career Same

#### **ASSISTS**

Season 5, vs Wofford, 11/16/17 Career Same

#### **BLOCKS**

Season 4, 2x, last vs Central Arkansas, 12/6/17 Career 5, 2x, last vs. ASU, 12/12/15

STEALS

Season 3, vs Arizona, 1/17/18 Career Same

## **CAREER STATS (AT CAL)**

YEAR	GP-GS	MIN	AVG	FG-A	PCT	3FG-A	PCT	FT-A	PCT	RÉBS	AVG	PF	AST	TO	BLK	STL	PTS	AVG
2017-18	26-26	730	28.1	130-229	.568	0-0	.000	56-91	.615	198	7.6	91	34	72	45	16	316	12.2
TOTAL	26-26	730	28.1	130-229	.568	0-0	.000	56-91	.615	198	7.6	91	34	72	45	16	316	12.2

## 25

OPPONENT

## **DESCHON WINSTON**

# FR | Guard | 6-2 | 175 | Lake Balboa, Calif. | Birmingham HS Major: Undeclared

- Went 2-2 from beyond the arc against USC, and tallied a career-high 2 assists
- Career-high 10 point outing against Portland State
- Recorded his first career steal against Cal Poly
- Earned his first career start in the season opener vs. UC Riverside, tallying 5 points and 1 rebound
- Seven points and three assists in exhibition over Providence
- Led Birmingham High School to its first-ever City Section Open Division Championship, scoring 19 points in the title game to down 13-time champion

DATE

#### Westchester

• Put up 43 points against Cal teammate Juhwan Harris-Dyson's Heritage Christian team on a 17-22 mark from the floor

## **BEAR BITES**

• Was a child actor and model, acting in shows such as ER and modeling for Gerber



## 2017-18 GAME-BY-GAME STATS

GS MIN FG.A FG% 3FG.A 3FG% FT.A

OPPONENT	DAIL	GS	MIN	FG-A	FG%	3FG-A	3FG%	FI-A	FI%	U	U	К	ΡF	Α	10	RLK	SIL	PIS
UC RIVERSIDE	11/10/17	*	17	2-7	.286	1-3	.333	0-0	.000	1	0	1	1	0	0	0	0	5
CAL POLY	11/12/17	*	11	0-1	.000	0-0	.000	0-0	.000	0	0	0	0	0	2	0	1	0
WOFFORD	11/16/17		7	0-2	.000	0-0	.000	0-0	.000	1	1	2	0	0	0	0	1	0
VS WICHITA STATE	11/20/17		3	0-0	.000	0-0	.000	0-0	.000	0	0	0	0	1	2	0	0	0
VS VCU	11/21/17		9	0-3	.000	0-1	.000	0-0	.000	1	0	1	1	0	1	0	2	0
VS CHAMINADE	11/22/17		9	2-3	.667	1-1	1.000	0-0	.000	0	2	2	2	0	1	0	0	5
CSUN	11/28/17		7	1-1	1.000	0-0	.000	0-0	.000	0	0	0	1	0	0	0	0	2
SAINT MARY'S	12/2/17		2	0-0	.000	0-0	.000	0-0	.000	0	0	0	0	0	0	0	0	0
CENTRAL ARKANSAS	12/6/17		5	0-3	.000	0-2	.000	0-0	.000	0	1	1	1	0	1	0	0	0
AT SAN DIEGO STATE	12/9/17		6	0-1	.000	0-1	.000	0-0	.000	0	0	0	0	0	0	0	0	0
CSU FULLERTON	12/16/17		2	0-1	.000	0-1	.000	2-2	1.000	0	0	0	0	0	0	0	0	2
AT SEATTLE	12/19/17		2	0-2	.000	0-0	.000	3-4	.750	0	1	1	0	0	0	0	0	3
PORTLAND STATE	12/21/17		14	4-6	.667	0-2	.000	2-3	.667	0	1	1	2	0	5	0	0	10
AT STANFORD	12/30/17		3	0-0	.000	0-0	.000	0-0	.000	0	0	0	0	0	0	0	0	0
USC	1/4/18		6	2-3	.667	2-2	1.000	0-0	.000	0	0	0	1	2	0	0	0	6
UCLA	1/6/18		9	0-3	.000	0-1	.000	0-0	.000	0	1	1	1	0	0	0	0	0
AT WASHINGTON	1/11/18		8	0-1	.000	0-1	.000	0-0	.000	0	1	1	0	1	0	0	0	0
AT WASHINGTON ST.	1/13/18		6	0-2	.000	0-2	.000	0-0	.000	0	0	0	1	0	0	0	0	0
ARIZONA	1/17/18		11	3-4	.750	0-1	.000	0-0	.000	1	1	2	2	1	1	0	0	6
ARIZONA ST.	1/20/18		3	0-0	.000	0-0	.000	0-0	.000	0	0	0	0	0	1	0	0	0
AT UCLA	1/25/18		2	0-0	.000	0-0	.000	0-0	.000	0	1	1	1	0	1	0	0	0
AT USC	1/28/18		5	0-2	.000	0-2	.000	0-0	.000	0	0	0	0	0	1	0	0	0
OREGON	2/1/18		DNP															
OREGON STATE	2/3/18		DNP															
AT COLORADO	2/7/18		DNP															
AT UTAH	2/10/18		9	1-4	.250	0-2	.000	0-0	.000	1	1	2	1	1	1	0	0	2

## **GAME HIGHS**

#### **POINTS**

Season 10, vs Portland State, 12/21/17 Career Same

#### **REBOUNDS**

Season 2, 3x, last vs Arizona, 1/17/18 Career Same

#### **ASSISTS**

Season 2, vs USC, 1/4/18 Career Same

#### **BLOCKS**

Season -- Career --

### **STEALS**

Season 2, vs VCU, 11/21/17 Career Same

YEAR	GP-GS	MIN	AVG	FG-A	PCT	3FG-A	PCT	FT-A	PCT	REBS	AVG	PF	AST	TO	BLK	STL	PTS	AVG
2017-18	23-2	156	6.8	15-49	.306	4-22	.182	7-9	.778	16	0.7	15	6	17	0	4	41	1.8
TOTAL	23-2	156	6.8	15-49	.306	4-22	.182	7-9	.778	16	0.7	15	6	17	0	4	41	1.8

# **GRANT ANTICEVICH**

FR | Forward | 6-8 | 217 | Sydney, Australia | Newington College Major: Undeclared -- Intended Psychology

- Season-high 4 rebounds against CSUN and at San Diego State
- First points as a Golden Bear came against Cal Poly
- $\bullet$  Cal debut came against UC Riverside, tallying 2 boards and 1 steal
- Eight points, tied for highest among newcomers, in exhibition over Providence, including 4-4

#### **HIGH SCHOOL**

- Graduated from high school in December 2016 before joining the Bears this summer
- Two-time all-conference selection as a junior and

senior after leading Newington to back-to-back conference and state championships in 2015 and 2016

#### **BEAR BITES**

- Can play the guitar, violin and percussion instruments
- · Also played tennis and rugby
- Favorite musicians include Dean Martin and Frank Sinatra



## 2017-18 GAME-BY-GAME STATS

OPPONENT	DATE G	MIN	FG-A	FG%	3FG-A	3FG%	FT-A	FT%	0	D	R	PF	Α	TO	BLK	STL	PTS
UC RIVERSIDE	11/10/17	6	0-1	.000	0-1	.000	0-0	.000	0	2	2	0	0	0	0	1	0
CAL POLY	11/12/17	3	1-1	1.000	0-0	.000	0-0	.000	0	0	0	1	0	1	0	0	2
WOFFORD	11/16/17	13	2-3	.667	0-0	.000	0-0	.000	0	1	1	2	0	3	0	0	4
VS WICHITA STATE	11/20/17	24	1-4	.250	0-2	.000	2-2	1.000	1	2	3	4	1	1	0	0	4
VS VCU	11/21/17	16	0-1	.000	0-1	.000	0-0	.000	0	3	3	1	2	0	1	1	0
VS CHAMINADE	11/22/17	26	3-6	.500	1-3	.333	0-0	.000	0	3	3	2	0	1	1	0	7
CSUN	11/28/17	8	0-0	.000	0-0	.000	2-2	1.000	1	3	4	0	0	1	0	0	2
SAINT MARY'S	12/2/17	2	0-0	.000	0-0	.000	0-0	.000	0	0	0	0	0	0	0	0	0
CENTRAL ARKANSAS	12/6/17	4	1-2	.500	0-0	.000	0-0	.000	0	0	0	1	0	0	0	0	2
AT SAN DIEGO STATE	12/9/17	15	0-2	.000	0-2	.000	3-4	.750	0	4	4	0	0	0	0	0	3
CSU FULLERTON	12/16/17	4	0-1	.000	0-0	.000	0-0	.000	0	1	1	0	0	1	0	0	0
AT SEATTLE	12/19/17	2	0-0	.000	0-0	.000	0-0	.000	0	0	0	0	0	0	0	0	0
PORTLAND STATE	12/21/17	5	0-1	.000	0-1	.000	1-2	.500	1	2	3	1	0	0	0	0	1
AT STANFORD	12/30/17	10	2-4	.500	1-2	.500	0-0	.000	0	1	1	4	0	0	0	0	5
USC	1/4/18	9	0-0	.000	0-0	.000	0-0	.000	0	1	1	0	0	1	0	0	0
UCLA	1/6/18	3	1-4	.250	0-1	.000	0-0	.000	1	0	1	0	0	0	0	0	2
AT WASHINGTON	1/11/18	3	0-0	.000	0-0	.000	0-0	.000	0	1	1	0	0	1	0	0	0
AT WASHINGTON ST.	1/13/18	4	0-1	.000	0-0	.000	0-0	.000	0	0	0	0	0	0	0	0	0
ARIZONA	1/17/18	DNP															
ARIZONA ST.	1/20/18	DNP															
AT UCLA	1/25/18	DNP															
AT USC	1/28/18	1	0-0	.000	0-0	.000	2-3	.667	2	0	2	0	0	0	0	0	2
OREGON	2/1/18	DNP															
OREGON STATE	2/3/18	DNP															
AT COLORADO	2/7/18	DNP															
AT UTAH	2/10/18	7	0-3	.000	0-0	.000	0-0	.000	2	0	2	1	0	0	1	0	0
-	, .,								_	-	_	_	-	-		-	-

## **GAME HIGHS**

D	•	П	П	ī	Т	7
r	U	L	Ц	Ľ	Ц	Č

Season 7, vs Chaminade, 11/22/17 Career Same

#### **REBOUNDS**

Season 4, 2x, last at San Diego State, 12/9/17 Career Same

#### **ASSISTS**

Season 2, vs VCU, 11/21/17 Career Same

#### **BLOCKS**

Season 1, 3x, last at Utah, 2/10/18 Career Same

#### **STEALS**

Season 1, 2x, last vs VCU, 11/21/17 Career Same

YEAR	GP-GS	MIN	AVG	FG-A	PCT	3FG-A	PCT	FT-A	PCT	REBS	AVG	PF	AST	TO	BLK	STL	PTS	AVG
2017-18	20-0	165	8.3	11-34	.324	2-13	.154	10-13	.769	32	1.6	17	3	10	3	2	34	1.7
TOTAL	20-0	165	8.3	11-34	.324	2-13	.154	10-13	.769	32	1.6	17	3	10	3	2	34	1.7

42

## **COLE WELLE**

## SR | Forward | 6-8 | 230 | Aptos, Calif. | Aptos HS Major: Integrative Biology

- Season-high three points and five blocks against Oregon
- Two rebounds and a block at USC
- Returned for the first time this season against CSU Fullerton, logging one rebound in 2 minutes of action.
- Missed 10 games with a broken right thumb, an injury suffered while rebounding in practice
- Surprised with a scholarship by Wyking Jones this season after three years as a walk-on for the Bears
- Saw time in 12 games, averaging 1.8 points and 1.6 rebounds as a junior

#### **BEAR BITES**

- Grandfather, James Black, played for Pete Newell on the 1959 NCAA Championship Team at Cal
- Father, Thomas, was a Division II All-American basketball player at the University of Alaska-Fairbanks



## 2017-18 GAME-BY-GAME STATS

OPPONENT	DATE	GS	MIN	FG-A	FG%	3FG-A	3FG%	FT-A	FT%	0	D	R	PF	Α	TO	BLK	STL	PTS
UC RIVERSIDE	11/10/17		DNP															
CAL POLY	11/12/17		DNP															
WOFFORD	11/16/17		DNP															
WICHITA STATE	11/20/17		DNP															
VCU	11/21/17		DNP															
CHAMINADE	11/22/17		DNP															
CSUN	11/28/17		DNP															
SAINT MARY'S	12/2/17		DNP															
CENTRAL ARKANSAS	12/6/17		DNP															
AT SAN DIEGO STATE	12/9/17		DNP															
CSU FULLERTON	12/16/17		2	0-0	.000	0-0	.000	0-0	.000	0	0	0	1	0	1	0	0	0
AT SEATTLE	12/19/17		4	0-2	.000	0-0	.000	3-4	.750	1	1	2	1	0	0	0	1	3
PORTLAND STATE	12/21/17		2	0-1	.000	0-0	.000	0-0	.000	1	0	1	2	0	0	0	0	0
AT STANFORD	12/30/17		5	0-1	.000	0-0	.000	0-0	.000	0	0	0	2	0	0	0	0	0
USC	1/4/18		3	0-0	.000	0-0	.000	2-2	1.000	0	0	0	1	0	0	0	0	2
UCLA	1/6/18		DNP															
AT WASHINGTON	1/11/18		DNP															
AT WASHINGTON ST.	1/13/18		3	0-0	.000	0-0	.000	0-0	.000	0	0	0	0	0	0	0	0	0
ARIZONA	1/17/18		DNP															
ARIZONA ST.	1/20/18		DNP															
AT UCLA	1/25/18		2	0-0	.000	0-0	.000	0-0	.000	0	0	0	1	0	0	0	0	0
AT USC	1/28/18		2	0-2	.000	0-0	.000	0-0	.000	2	0	2	0	0	0	1	0	0
OREGON	2/1/18		10	1-3	.333	0-0	.000	1-4	.250	5	0	5	3	0	0	0	0	3
OREGON STATE	2/3/18		DNP															
AT COLORADO	2/7/18		3	0-0	.000	0-0	.000	0-0	.000	0	1	1	0	0	0	0	1	0
AT UTAH	2/10/18		6	0-0	.000	0-0	.000	0-0	.000	0	1	1	0	0	0	0	0	0

## **GAME HIGHS**

**POINTS** 

Season 3, 2x, last vs Oregon, 2/1/18 Career 10, vs UC Davis, 12/10/16

**REBOUNDS** 

Season 5, vs Oregon, 2/1/18 Career 7, vs CSU Bakersfield, 3/14/17

**ASSISTS** 

Season -- Career --

**BLOCKS** 

Season 1, at USC, 1/28/18 Career 1, 2x, last at USC, 1/28/18

**STEALS** 

 $\begin{array}{ccc} \text{Season} & \text{1, at Seattle, } 12/19/17 \\ \text{Career} & \text{1, } 4x, \text{ last at Seattle, } 12/19/17 \\ \end{array}$ 

YEAR	GP-GS	MIN	AVG	FG-A	PCT	3FG-A	PCT	FT-A	PCT	REBS	AVG	PF	AST	TO	BLK	STL	PTS	AVG
2014-15	6-0	11	1.8	1-6	.167	0-0	.000	0-0	.000	4	0.7	2	0	0	0	1	2	0.3
2015-16	5-0	13	2.6	1-3	.333	0-0	.000	1-6	.167	3	0.6	1	0	0	0	1	3	0.6
2016-17	12-0	50	4.2	11-20	.550	0-2	.000	0-3	.000	19	1.6	9	0	0	1	1	22	1.8
2017-18	11-0	42	3.8	1-9	.111	0-0	.000	6-10	.600	12	1.1	11	0	1	1	2	8	0.7
TOTAL	34-0	116	3.4	14-38	.368	0-2	.000	7-19	.368	38	1.1	23	0	1	2	5	35	1.0

## 2017-18 OVERALL STATISTICS

RECORD:	OVERALL	HOME	AWAY	NEUTRAL
ALL GAMES	8-18	5-9	3-6	0-3
CONFERENCE	2-11	1-5	1-6	0-0
NON-CONFERENCE	6-7	4-4	2-0	0-3

					Total		3-Poir	nt	F-Thro	W		Rebou	ınds									
##	Player	gp-gs	min	avg	fg-fga	fg%	3fg-fga	3fg%	ft-fta	ft%	off	def	tot	avg	pf	dq	а	to	blk	stl	pts	avg
14	Coleman, Don	24-19	783	32.6	112-318	.352	24-83	.289	127-170	.747	24	46	70	2.9	60	1	47	51	0	34	375	15.6
10	Sueing, Justice	26-25	815	31.3	120-277	.433	35-105	.333	77-112	.688	40	102	142	5.5	64	1	35	53	13	43	352	13.5
24	Lee, Marcus	26-26	730	28.1	130-229	.568	0-0	.000	56-91	.615	86	112	198	7.6	91	5	34	72	45	16	316	12.2
1	McNeill, Darius	26-24	853	32.8	107-274	.391	53-151	.351	38-51	.745	9	68	77	3.0	59	1	64	60	6	30	305	11.7
22	Okoroh, Kingsley	26-14	639	24.6	58-141	.411	0-0	.000	38-55	.691	55	88	143	5.5	77	5	20	34	53	7	154	5.9
2	Harris-Dyson, Juhwan	24-14	447	18.6	50-102	.490	0-10	.000	37-69	.536	39	40	79	3.3	49	2	24	42	5	29	137	5.7
21	Hamilton, Nick	26-6	382	14.7	19-48	.396	4-12	.333	13-20	.650	18	32	50	1.9	48	0	22	25	1	12	55	2.1
25	Winston, Deschon	23-2	156	6.8	15-49	.306	4-22	.182	7-9	.778	5	11	16	0.7	15	0	6	17	0	4	41	1.8
34	Anticevich, Grant	20-0	165	8.3	11-34	.324	2-13	.154	10-13	.769	8	24	32	1.6	17	0	3	10	3	2	34	1.7
15	Davis, Roman	19-0	123	6.5	9-30	.300	1-4	.250	5-13	.385	11	23	34	1.8	19	0	6	9	1	1	24	1.3
42	Welle, Cole	11-0	42	3.8	1-9	.111	0-0	.000	6-10	.600	9	3	12	1.1	11	0	0	1	1	2	8	0.7
12	McCullough, Austin	17-0	86	5.1	0-9	.000	0-7	.000	0-0	.000	0	4	4	0.2	10	0	2	4	0	1	0	0.0
0	Orender, Jacob	1-0	1	1.0	0-0	.000	0-0	.000	0-0	.000	0	0	0	0.0	1	0	0	0	0	0	0	0.0
13	Erving, Jules	1-0	1	1.0	0-0	.000	0-0	.000	0-0	.000	0	1	1	1.0	0	0	0	0	0	0	0	0.0
20	King, Derek	1-0	1	1.0	0-0	.000	0-0	.000	0-0	.000	0	0	0	0.0	0	0	0	0	0	0	0	0.0
	Team										45	30	75					14				
	Total	26	5224		632-1520	.416	123-407	.302	414-613	.675	349	584	933	35.9	521	15	263	392	128	181	1801	69.3
	Opponents	26	5225		705-1485	.475	243-598	.406	381-537	.709	253	631	884	34.0	533	-	437	361	104	164	2034	78.2

TEAM STATISTICS	CAL	OPP
SCORING	1801	2034
Points per game	69.3	78.2
Scoring margin	-9.0	-
FIELD ĞOALŠ-ATT	632-1520	705-1485
Field goal pct	.416	.475
3 POINT FG-ATT	123-407	243-598
3-point FG pct	.302	.406
3-pt FG made per game	4.7	9.3
FREE THROWS-ATT	414-613	381-537
Free throw pct	.675	.709
F-Throws made per game	15.9	14.7
REBOUNDS	933	884
Rebounds per game	35.9	34.0
Rebounding margin	+1.9	-
ASSISTS	263	437
Assists per game	10.1	16.8
TURNOVERS	392	361
Turnovers per game	15.1	13.9
Turnover margin	-1.2	-
Assist/turnover ratio	0.7	1.2
STEALS	181	164
Steals per game	7.0	6.3
BLOCKS	128	104
Blocks per game	4.9	4.0
ATTENDANCE	102501	68989
Home games-Avg/Game	14-7322	9-6888
Neutral site-Avg/Game	-	3-2333

Score by Periods	1st	2nd	OT	Totals
California	822	964	15	1801
Opponents	980	1045	9	2034

	Date	Opponent		Score	Att.
	11/10/17	UC RIVERSIDE	L	66-74	7083
	11/12/17	CAL POLY	W	85-82	6405
	11/16/17	WOFFORD	W	79-65	6102
	11/20/17	vs WICHITA STATE	L	82-92	2200
	11/21/17	vs VCU	L	69-83	2400
	11/22/17	vs CHAMINADE	L	72-96	2400
	11/28/17	CSUN	W	83-63	6177
	12/2/17	SAINT MARY'S	L	63-74	7831
	12/6/17	CENTRAL ARKANSAS	L	69-96	7813
	12/9/17	at SAN DIEGO STATE	W	63-62	11381
	12/16/17	CSU FULLERTON	Wot	95-89	6758
	12/19/17	at Seattle University	W	81-59	2418
	12/21/17	PORTLAND ST.	L	81-106	6589
×	12/30/17	at STANFORD	W	77-74	4293
×	1/4/18	USC	L	62-80	6915
*	1/6/18	UCLA	L	84-107	8888
×	1/11/18	at Washington	L	56-66	5804
*	1/13/18	at Washington State	L	53-78	3178
×	1/17/18	ARIZONA	L	58-79	7721
*	1/20/18	ARIZONA ST.	L	73-81	8107
×	1/25/18	at UCLA	L	57-70	8028
*	1/28/18	at USC	L	59-77	6144
*	2/1/18	OREGON	L	53-66	7531
*	2/3/18	OREGON ST.	W	74-70	8581
*	2/7/18	at Colorado	L	64-68	6385
*	02/10/18	at Utah	L	43-77	14358

<sup>\* -</sup> Conference game

# 2017-18 PAC-12 STATISTICS

RECORD:	OVERALL	HOME	AWAY	NEUTRAL
ALL GAMES	2-11	1-5	1-6	0-0
CONFERENCE	2-11	1-5	1-6	0-0
NON-CONFERENCE	0-0	0-0	0-0	0-0

					Total		3-Poir	nt	F-Thro	W		Rebou	ınds									
##	Player	gp-gs	min	avg	fg-fga	fg%	3fg-fga	3fg%	ft-fta	ft%	off	def	tot	avg	pf	dq	а	to	blk	stl	pts	avg
10	Sueing, Justice	13-13	428	32.9	72-174	.414	23-72	.319	35-54	.648	26	51	77	5.9	31	1	19	26	5	20	202	15.5
24	Lee, Marcus	13-13	382	29.4	70-123	.569	0-0	.000	18-36	.500	44	52	96	7.4	43	1	14	34	15	10	158	12.2
01	McNeill, Darius	13-13	460	35.4	45-151	.298	25-90	.278	16-21	.762	5	30	35	2.7	30	1	30	31	4	15	131	10.1
14	Coleman, Don	11-6	313	28.5	31-109	.284	8-31	.258	38-50	.760	12	14	26	2.4	27	1	15	17	0	16	108	9.8
02	Harris-Dyson, Juhwan	13-11	278	21.4	33-70	.471	0-7	.000	21-45	.467	21	23	44	3.4	31	2	15	27	2	21	87	6.7
22	Okoroh, Kingsley	13-8	319	24.5	21-58	.362	0-0	.000	22-28	.786	28	40	68	5.2	43	3	10	13	17	2	64	4.9
15	Davis, Roman	12-0	94	7.8	7-23	.304	1-4	.250	4-10	.400	9	17	26	2.2	17	0	4	7	1	1	19	1.6
25	Winston, Deschon	10-0	62	6.2	6-19	.316	2-11	.182	0-0	.000	2	5	7	0.7	7	0	5	5	0	0	14	1.4
34	Anticevich, Grant	7-0	37	5.3	3-12	.250	1-3	.333	2-3	.667	5	3	8	1.1	5	0	0	2	1	0	9	1.3
21	Hamilton, Nick	13-1	174	13.4	6-23	.261	1-6	.167	3-7	.429	6	17	23	1.8	22	0	11	15	1	8	16	1.2
42	Welle, Cole	8-0	34	4.3	1-6	.167	0-0	.000	3-6	.500	7	2	9	1.1	7	0	0	0	1	1	5	0.6
12	McCullough, Austin	5-0	18	3.6	0-2	.000	0-1	.000	0-0	.000	0	0	0	0.0	2	0	0	2	0	0	0	0.0
	Team										21	11	32					9				
	Total	13	2599		295-770	.383	61-225	.271	162-260	.623	186	265	451	34.7	265	9	123	188	47	94	813	62.5
	Opponents	13	2600		340-680	.500	119-272	.438	194-284	.683	112	333	445	34.2	241	_	223	184	58	82	993	76.4

TEAM STATISTICS	CAL	OPP
SCORING	813	993
Points per game	62.5	76.4
Scoring margin	-13.8	-
FIELD GOALS-ATT	295-770	340-680
Field goal pct	.383	.500
3 POINT FG-ATT	61-225	119-272
3-point FG pct	.271	.438
3-pt FG made per game	4.7	9.2
FREE THROWS-ATT	162-260	194-284
Free throw pct	.623	.683
F-Throws made per game	12.5	14.9
REBOUNDS	451	445
Rebounds per game	34.7	34.2
Rebounding margin	+0.5	-
ASSISTS	123	223
Assists per game	9.5	17.2
TURNOVERS	188	184
Turnovers per game	14.5	14.2
Turnover margin	-0.3	-
Assist/turnover ratio	0.7	1.2
STEALS	94	82
Steals per game	7.2	6.3
BLOCKS	47	58
Blocks per game	3.6	4.5
ATTENDANCE	47743	48190
Home games-Avg/Game	6-7957	7-6884
Neutral site-Avg/Game	-	0-0

Score by Periods	1st	2nd	Totals
California	356	457	813
Opponents	466	527	993

	Date	Opponent		Score	Att.
*	12/30/17	at STANFORD	W	77-74	4293
*	1/4/18	USC	L	62-80	6915
*	1/6/18	UCLA	L	84-107	8888
*	1/11/18	at Washington	L	56-66	5804
*	1/13/18	at Washington State	L	53-78	3178
*	1/17/18	ARIZONA	L	58-79	7721
*	1/20/18	ARIZONA ST.	L	73-81	8107
*	1/25/18	at UCLA	L	57-70	8028
*	1/28/18	at USC	L	59-77	6144
*	2/1/18	OREGON	L	53-66	7531
*	2/3/18	OREGON ST.	W	74-70	8581
*	2/7/18	at Colorado	L	64-68	6385
*	02/10/18	at Utah	L	43-77	14358

<sup>\* -</sup> Conference game

# 2017-18 RESULTS

RECORD:	<b>OVERALL</b>	HOME	AWAY	NEUTRAL
ALL GAMES	8-18	5-9	3-6	0-3
CONFERENCE	2-11	1-5	1-6	0-0
NON-CONFERENCE	6-7	4-4	2-0	0-3

Date	Opponent		Score		Att.	High Points	High Rebounds
11/10/17	UC RIVERSIDE		66-74	L	7083	(31)Coleman, Don	(18)Okoroh, Kingsley
11/12/17	CAL POLY	W	85-82		6405	(30)Coleman, Don	(11)Lee, Marcus
11/16/17	WOFFORD	W	79-65		6102	(17)McNeill, Darius	(11)Lee, Marcus
						(17)Lee, Marcus	
11/20/17	vs WICHITA STATE		82-92	L	2200	(35)Coleman, Don	(6)Sueing, Justice
11/21/17	vs VCU		69-83	L	2400	(21)Coleman, Don	(12)Lee, Marcus
11/22/17	vs CHAMINADE		72-96	L	2400	(23)Sueing, Justice	(7)Sueing, Justice
11/28/17	CSUN	W	83-63		6177	(22)McNeill, Darius	(7)Lee, Marcus
12/2/17	SAINT MARY'S		63-74	L	7831	(23)Lee, Marcus	(6)Lee, Marcus
12/6/17	CENTRAL ARKANSAS		69-96	L	7813	(20)Coleman, Don	(9)Harris-Dyson, Juhwan
12/9/17	at SAN DIEGO STATE	W	63-62		11381	(19)Coleman, Don	(10)Okoroh, Kingsley
12/16/17	CSU FULLERTON	Wot	95-89		6758	(30)McNeill, Darius	(12)Lee, Marcus
12/19/17	at Seattle University	W	81-59		2418	(20)McNeill, Darius	(6)Sueing, Justice
							(6)Harris-Dyson, Juhwan
12/21/17	PORTLAND ST.		81-106	L	6589	(19)Coleman, Don	(9)Lee, Marcus
12/30/17	*at STANFORD	W	77-74		4293	(19)Lee, Marcus	(7)Lee, Marcus
1/4/18	*USC		62-80	L	6915	(15)Sueing, Justice	(9)Sueing, Justice
1/6/18	*UCLA		84-107	L	8888	(22)Sueing, Justice	(15)Lee, Marcus
1/11/18	*at Washington		56-66	L	5804	(27)Sueing, Justice	(8)Sueing, Justice
1/13/18	*at Washington State		53-78	L	3178	(14)Sueing, Justice	(11)Harris-Dyson, Juhwan
1/17/18	*ARIZONA		58-79	L	7721	(19)Sueing, Justice	(9)Sueing, Justice
1/20/18	*ARIZONA ST.		73-81	L	8107	(23)Lee, Marcus	(8)Lee, Marcus
1/25/18	*at UCLA		57-70	L	8028	(24)Sueing, Justice	(14)Okoroh, Kingsley
1/28/18	*at USC		59-77	L	6144	(23)Lee, Marcus	(12)Lee, Marcus
2/1/18	*OREGON		53-66	L	7531	(16)Coleman, Don	(8)Okoroh, Kingsley
2/3/18	*OREGON ST.	W	74-70		8581	(16)McNeill, Darius	(12)Okoroh, Kingsley
2/7/18	*at Colorado		64-68	L	6385	(12)Okoroh, Kingsley	(12)Lee, Marcus
						(12)McNeill, Darius	•
02/10/18	*at Utah		43-77	L	14358	(10)McNeill, Darius	(6)McNeill, Darius

<sup>\* -</sup> Conference game

<b>Attendance Summary</b>	Games	Attend	Avg/Game
Home	14	102501	7322
Away	9	61989	6888
Neutral	3	7000	2333
Total	26	171490	6596

## CAL GAME-BY-GAME

#### TEAM STATISTICS

				Total		3-Point	ers	Free thr	ows		Rebou	ınds								
Opponent	Date	Score		fg-fga	pct	3fg-fga	pct	ft-fta	pct	off	def	tot	avg	pf	а	t/o	blk	stl	pts	avg
UC RIVERSIDE	11/10/17	66-74	L	19-62	.306	4-16	.250	24-39	.615	14	32	46	46.0	21	7	11	9	5	66	66.0
CAL POLY	11/12/17	85-82	W	28-50	.560	4-11	.364	25-33	.758	12	19	31	38.5	14	14	16	5	5	85	75.5
WOFFORD	11/16/17	79-65	W	29-53	.547	5-10	.500	16-20	.800	14	23	37	38.0	18	16	19	3	6	79	76.7
vs WICHITA STATE	11/20/17	82-92	L	26-62	.419	10-19	.526	20-23	.870	13	24	37	37.8	28	12	19	7	6	82	78.0
vs VCU	11/21/17	69-83	L	26-60	.433	4-15	.267	13-20	.650	10	24	34	37.0	15	9	18	6	12	69	76.2
vs CHAMINADE	11/22/17	72-96	L	28-66	.424	5-18	.278	11-23	.478	15	21	36	36.8	20	6	12	5	7	72	75.5
CSUN	11/28/17	83-63	W	30-58	.517	6-14	.429	17-24	.708	10	30	40	37.3	20	14	11	11	3	83	76.6
SAINT MARY'S	12/2/17	63-74	L	26-53	.491	5-14	.357	6-11	.545	7	19	26	35.9	16	15	12	6	3	63	74.9
CENTRAL ARKANSAS	12/6/17	69-96	L	21-55	.382	3-13	.231	24-29	.828	14	23	37	36.0	24	7	22	8	2	69	74.2
at SAN DIEGO STATE	12/9/17	63-62	W	22-49	.449	4-11	.364	15-19	.789	8	25	33	35.7	21	10	17	2	11	63	73.1
CSU FULLERTON	12/16/17	95-89	Wot	28-64	.438	7-19	.368	32-42	.762	16	26	42	36.3	22	15	15	5	10	95	75.1
at Seattle University	12/19/17	81-59	W	29-62	.468	5-14	.357	18-27	.667	13	26	39	36.5	16	9	6	6	9	81	75.6
PORTLAND ST.	12/21/17	81-106	L	25-56	.446	0-8	.000	31-43	.721	17	27	44	37.1	21	6	26	8	8	81	76.0
at STANFORD	12/30/17	77-74	W	31-66	.470	5-15	.333	10-20	.500	12	24	36	37.0	24	10	10	5	6	77	76.1
USC	1/4/18	62-80	L	23-58	.397	7-17	.412	9-12	.750	12	25	37	37.0	19	13	22	3	6	62	75.1
UCLA	1/6/18	84-107	L	30-73	.411	8-22	.364	16-26	.615	21	19	40	37.2	26	15	11	2	5	84	75.7
at Washington	1/11/18	56-66	L	22-52	.423	5-14	.357	7-17	.412	10	18	28	36.6	20	9	18	2	11	56	74.5
at Washington State	1/13/18	53-78	L	21-66	.318	4-24	.167	7-9	.778	19	21	40	36.8	16	6	14	1	9	53	73.3
ARIZONA	1/17/18	58-79	L	18-51	.353	1-13	.077	21-30	.700	10	12	22	36.1	19	7	14	5	14	58	72.5
ARIZONA ST.	1/20/18	73-81	L	28-60	.467	5-16	.313	12-22	.545	7	23	30	35.8	20	13	9	7	3	73	72.6
at UCLA	1/25/18	57-70	L	22-62	.355	4-16	.250	9-16	.563	19	22	41	36.0	22	11	15	0	4	57	71.8
at USC	1/28/18	59-77	L	22-57	.386	4-17	.235	11-14	.786	14	26	40	36.2	14	10	20	7	6	59	71.2
OREGON	2/1/18	53-66	L	20-60	.333	4-17	.235	9-20	.450	19	17	36	36.2	22	9	16	2	6	53	70.4
OREGON ST.	2/3/18	74-70	W	20-52	.385	5-14	.357	29-39	.744	15	18	33	36.0	22	10	10	9	6	74	70.6
at Colorado	2/7/18	64-68	L	22-60	.367	5-16	.313	15-22	.682	18	18	36	36.0	24	3	13	1	10	64	70.3
at Utah	02/10/18	43-77	L	16-53	.302	4-24	.167	7-13	.538	10	22	32	35.9	17	7	16	3	8	43	69.3
California		1801		632-1520	.416	123-407	.302	414-613	.675	349	584	933	35.9	521	263	392	128	181	1801	69.3
Opponents		2034		705-1485	.475	243-598	.406	381-537	.709	253	631	884	34.0	533	437	361	104	164	2034	78.2

Games played: 26 Points/game: 69.3 FG Pct: 41.6 3FG Pct: 30.2 FT Pct: 67.5 Rebounds/game: 35.9 Assists/game: 10.1 Turnovers/game: 15.1 Assist/turnover ratio: 0.7 Steals/game: 7.0 Blocks/game: 4.9

## OPPONENT GAME-BY-GAME

## OPPONENT STATISTICS

				Total		3-Pointe	ers	Free th	OWS		Rebou	nds								
Opponent	Date	Score		fg-fga	pct	3fg-fga	pct	ft-fta	pct	off	def	tot	avg	pf	а	t/o	blk	stl	pts	avg
UC RIVERSIDE	11/10/17	66-74	L	28-70	.400	6-19	.316	12-24	.500	16	36	52	52.0	29	17	13	2	5	74	74.0
CAL POLY	11/12/17	85-82	W	30-58	.517	16-28	.571	6-6	1.000	7	11	18	35.0	26	19	14	1	6	82	78.0
WOFFORD	11/16/17	79-65	W	22-46	.478	11-25	.440	10-15	.667	2	12	14	28.0	22	18	16	2	4	65	73.7
vs WICHITA STATE	11/20/17	82-92	L	30-73	.411	6-25	.240	26-35	.743	24	24	48	33.0	19	13	13	5	11	92	78.2
vs VCU	11/21/17	69-83	L	31-62	.500	12-29	.414	9-13	.692	10	29	39	34.2	20	14	18	6	7	83	79.2
vs CHAMINADE	11/22/17	72-96	L	35-63	.556	14-25	.560	12-20	.600	11	31	42	35.5	17	22	11	1	8	96	82.0
CSUN	11/28/17	83-63	W	25-67	.373	5-17	.294	8-11	.727	11	22	33	35.1	20	12	11	2	3	63	79.3
SAINT MARY'S	12/2/17	63-74	L	25-51	.490	6-19	.316	18-21	.857	7	23	30	34.5	17	12	9	3	4	74	78.6
CENTRAL ARKANSAS	12/6/17	69-96	L	31-63	.492	12-24	.500	22-24	.917	11	23	34	34.4	24	20	13	4	6	96	80.6
at SAN DIEGO STATE	12/9/17	63-62	W	20-49	.408	6-28	.214	16-19	.842	4	20	24	33.4	19	15	14	3	6	62	78.7
CSU FULLERTON	12/16/17	95-89	Wot	29-60	.483	12-24	.500	19-25	.760	9	26	35	33.5	28	14	19	4	6	89	79.6
at Seattle University	12/19/17	81-59	W	22-66	.333	7-32	.219	8-13	.615	15	23	38	33.9	23	12	16	4	4	59	77.9
PORTLAND ST.	12/21/17	81-106	L	37-77	.481	11-31	.355	21-27	.778	14	18	32	33.8	28	26	10	9	12	106	80.1
at STANFORD	12/30/17	77-74	W	26-59	.441	5-17	.294	17-33	.515	13	26	39	34.1	23	16	12	4	3	74	79.6
USC	1/4/18	62-80	L	30-65	.462	6-21	.286	14-21	.667	11	25	36	34.3	16	20	11	2	11	80	79.7
UCLA	1/6/18	84-107	L	32-55	.582	17-30	.567	26-33	.788	8	27	35	34.3	22	22	12	7	6	107	81.4
at Washington	1/11/18	56-66	L	22-44	.500	9-19	.474	13-19	.684	5	23	28	33.9	17	14	20	5	7	66	80.5
at Washington State	1/13/18	53-78	L	29-51	.569	15-28	.536	5-7	.714	3	26	29	33.7	11	22	15	2	5	78	80.3
ARIZONA	1/17/18	58-79	L	31-50	.620	11-19	.579	6-13	.462	11	25	36	33.8	24	20	21	4	3	79	80.3
ARIZONA ST.	1/20/18	73-81	L	29-61	.475	10-21	.476	13-16	.813	9	30	39	34.0	19	15	12	5	2	81	80.3
at UCLA	1/25/18	57-70	L	20-48	.417	5-20	.250	25-32	.781	9	25	34	34.0	17	16	11	2	7	70	79.8
at USC	1/28/18	59-77	L	28-63	.444	10-21	.476	11-13	.846	11	24	35	34.1	16	17	10	6	10	77	79.7
OREGON	2/1/18	53-66	L	21-38	.553	8-15	.533	16-25	.640	4	27	31	34.0	17	14	17	5	10	66	79.1
OREGON ST.	2/3/18	74-70	W	22-51	.431	5-17	.294	21-28	.750	12	22	34	34.0	29	11	11	6	6	70	78.7
at Colorado	2/7/18	64-68	L	22-44	.500	5-16	.313	19-29	.655	10	22	32	33.9	19	12	19	5	5	68	78.3
at Utah	02/10/18	43-77	L	28-51	.549	13-28	.464	8-15	.533	6	31	37	34.0	11	24	13	5	7	77	78.2
Opponents		2034		705-1485	.475	243-598	.406	381-537	.709	253	631	884	34.0	533	437	361	104	164	2034	78.2
California		1801		632-1520	.416	123-407	.302	414-613	.675	349	584	933	35.9	521	263	392	128	181	1801	69.3

Games played: 26 Points/game: 78.2 FG Pct: 47.5 3FG Pct: 40.6 FT Pct: 70.9 Rebounds/game: 34.0 Assists/game: 16.8 Turnovers/game: 13.9 Assist/turnover ratio: 1.2 Steals/game: 6.3 Blocks/game: 4.0

## 2017-18 SPECIALTY STATS COMPARISON

OPPONENT	PAINT PTS	PTS OFF TO	<b>SECOND CHANCE PTS</b>	<b>FAST BREAK PTS</b>	<b>BENCH PTS</b>
UC Riverside	30/36	12/18	15/11	2/10	17/19
Cal Poly	42/24	20/17	22/14	6/11	7/32
Maui Inv: Wofford	42/8	23/17	15/0	6/7	11/8
Maui Inv: Wichita St.	26/46	22/29	14/28	8/11	7/30
Maui Inv: VCU	40/34	22/16	13/7	10/29	10/23
Maui Inv: Chaminade	36/36	13/9	15/14	4/6	31/14
CSUN	42/32	10/9	14/5	16/11	15/10
Saint Mary's (CA)	40/34	13/17	11/6	2/2	20/7
Central Arkansas	28/16	9/35	15/18	7/9	16/28
at San Diego State	30/24	19/13	8/4	4/5	16/24
CSU Fullerton	36/28	21/20	24/9	11/8	10/22
at Seattle	38/26	14/5	11/17	10/2	19/18
Portland State	46/44	15/40	17/14	12/26	26/30
at Stanford	46/32	16/10	14/17	6/0	12/17
USC	28/44	6/27	13/8	7/10	23/31
UCLA	42/28	13/17	22/17	4/17	5/27
at Washington	32/16	21/21	10/13	6/5	2/18
at Washington State	30/22	14/21	8/2	8/6	5/8
Arizona	30/28	17/10	12/9	6/5	16/6
Arizona State	44/32	9/10	7/9	15/7	10/41
at UCLA	32/24	15/18	20/6	4/4	4/13
at USC	37/34	13/24	11/4	7/16	4/31
Oregon	28/22	14/11	7/6	8/6	21/14
Oregon State	22/30	16/9	12/14	6/8	10/2
at Colorado	30/24	14/12	18/9	4/6	15/26
at Utah	22/30	9/19	7/6	8/6	12/17
Stanford				·	<u> </u>
Washington State					
Washington					
at Arizona State					
at Arizona					
SEASON AVERAGE	34.6/29.0	14.8/17.6	13.6/10.3	7.3/8.9	12.6/20.5

## 2017-18 TEAM HIGH/LOW

CALIFORNIA HIGH	CALIFORNIA LOW	CATEGORY	OPPONENT LOW	OPPONENT HIGH
95, vs CSU Fullerton, 12/16/17	43, at Utah, 2/10/18	Points	59, Seattle, 12/19/17	107, UCLA, 1/6/18
53, at Stanford, 12/30/17	19, at Utah, 2/10/18	Points in a Half	28, 6x, last Colorado, 2/7/18	56, Portland State, 12/21/17 56, Chaminade, 11/22/17
15, vs CSU Fullerton, 12/16/17	15, vs CSU Fullerton, 12/16/17	Points in OT	9, CSU Fullerton, 12/16/17	9, CSU Fullerton, 12/16/17
31, at Stanford, 12/30/17	16, at Utah, 2/10/18	FG Made	20, UCLA, 1/25/18 20, San Diego State, 12/9/17	37, Portland State, 12/21/17
73, vs UCLA, 1/6/18	49, at San Diego State, 12/9/17	FG Attempts	38, Oregon, 2/1/18	77, Portland State, 12/21/17
56.0 (28-50), vs Cal Poly, 11/12/17	30.2 (16-53), at Utah, 2/10/18	FG Percentage	33.3 (22-66), Seattle, 12/19/17	62.0 (31-50), Arizona, 1/17/18
10, vs Wichita State, 11/20/17	0, vs Portland State, 12/21/17	3-pt FG Made	5, 5x, last Colorado, 2/7/18	17, UCLA, 1/6/18
24, at Utah, 2/10/18 24, at Washington State, 1/13/18	8, vs Portland State, 12/21/17	3-pt FG Attempts	15, Oregon, 2/1/18	32, Seattle, 12/19/17
52.6 (10-19), vs Wichita State, 11/20/17	0 (0-8), vs Portland State, 12/21/17	3-pt FG Pct	21.4 (6-28), San Diego State, 12/9/17	57.9 (11-19), Arizona, 1/17/18
32, vs CSU Fullerton, 12/16/17	6, vs Saint Mary's, 12/2/17	Free Throws Made	5, Washington State, 1/13/18	26, UCLA, 1/6/18 26, Wichita State, 11/20/17
43, vs Portland State, 12/21/17	9, at Washington State, 1/13/18	FT Attempts	6, Cal Poly, 11/12/17	35, Wichita State, 11/20/17
87.0 (20-23), vs Wichita State, 11/20/17	41.2 (7-17), at Washington, 1/11/18	FT Percentage	46.2 (6-13), Arizona, 1/17/18	1.000 (6-6), Cal Poly, 11/12/17
46, vs UC Riverside, 11/10/17	22, vs Arizona, 1/17/18	Rebounds	14, Wofford, 11/16/17	52, UC Riverside, 11/10/17
16, vs Wofford, 11/16/17	3, at Colorado, 2/7/18	Assists	11, Oregon State, 2/3/18	26, Portland State, 12/21/17
14, vs Arizona, 1/17/18	2, vs Central Arkansas, 12/6/17	Steals	2, Arizona State, 1/20/18	12, Portland State, 12/21/17
11, vs CSUN, 11/28/17	0, at UCLA, 1/25/18	Blocked Shots	1, Chaminade, 11/22/17 1, Cal Poly, 11/12/17	9, Portland State, 12/21/17
26, vs Portland State, 12/21/17	6, at Seattle, 12/19/17	Turnovers	9, Saint Mary's, 12/2/17	21, Arizona, 1/17/18
28, vs Wichita State, 11/20/17	14, at USC, 1/28/18 14, vs Cal Poly, 11/12/17	Fouls	11, Utah, 2/10/18 11, Washington State, 1/13/18	29, Oregon State, 2/3/18 29, UC Riverside, 11/10/17

## 2017-18 INDIVIDUAL SUPERLATIVES

CALIFORNIA PLAYER	CATEGORY	OPPOSING PLAYER
35, Don Coleman vs Wichita State, 11/20/17	Points in Game	34, Robert Franks (Washington State), 1/13/18
26, Don Coleman vs Wichita State, 11/20/17	Points in a Half	25, Robert Franks (Washington State), 1/13/18
12, Don Coleman vs Wichita State, 11/20/17	FG Made	11, Robert Franks (Washington State), 1/13/18 11, Kyle Allman (CSU Fullerton), 12/16/17 11, De'Riante Jenkins (VCU), 11/21/17
28, Don Coleman vs UC Riverside, 11/10/17	FG Attempts	20, Khalil Ahmad (CSU Fullerton), 12/16/17
100.0 (7-7), Nick Hamilton vs Saint Mary's, 12/2/17	FG Percentage (Min. 5 FG)	100.0 (6-6), Brandon Hollins (Portland State), 12/21/17
6, Darius McNeill vs CSUN, 11/28/17	3-pt FG Made	10, Robert Franks (Washington State), 1/13/18
10, Don Coleman vs CSU Fullerton, 12/16/17	3-pt FG Attempts	13, Robert Franks (Washington State), 1/13/18 13, Khalil Ahmad (CSU Fullerton), 12/16/17
85.7 (6-7), Darius McNeill vs CSUN, 11/28/17	3-pt FG Percentage (Min. 3 3-pt FG)	100.0 (5-5), Marcellus Garrick (Cal Poly), 11/10/17
13, Don Coleman vs CSU Fullerton, 12/16/17	Free Throws Made	11, McKinley Wright (Colorado), 2/7/18
19, Don Coleman vs UC Riverside, 11/10/17	Free Throw Attempts	14, McKinley Wright (Colorado), 2/7/18
100.0 (9-9), Justice Sueing vs Portland State, 12/21/17	FT Percentage (Min. 5 FT)	100.0 (1-0-10), Tres Tinkle (Oregon State), 2/3/18 100.0 (10-10), Mathieu Kamba (Central Arkansas) 12/6/17
18, Kingsley Okoroh vs UC Riverside, 11/10/17	Rebounds	14, Thomas Welsh (UCLA), 1/6/18
6, Don Coleman at Seattle, 12/19/17 6, Darius McNeill vs CSU Fullerton, 12/16/17	Assists	13, Holland Woods (Portland State), 12/21/17
5, Juhwan Harris-Dyson at Washington, 1/11/18 5, Darius McNeill vs CSU Fullerton, 12/16/17	Steals	4, Payton Pritchard (Oregon), 2/1/18 4, Jordan Usher (USC), 1/4/18 4, Zach Brown (Wichita State), 11/20/17
7, Kingsley Okoroh vs Portland State, 12/21/17 7, Kingsley Okoroh vs UC Riverside, 11/10/17	Blocks	7, Ryan Edwards (Portland State), 12/21/17

### **GAME 1: UC RIVERSIDE 74, CALIFORNIA 66** Nov. 10, 2017 - Berkeley, Calif.

#### UC Riverside 74 ● 1-0

		lotal	3-Ptr		Rei	ooun	ıds į							
##	Player	FG-FGA	FG-FGA	FT-FTA	Off	Def	Tot	PF	TP	Α	TO	Blk	Stl	Min
14	Rosser, Brandon f	5-6	2-2	1-2	1	2	3	5	13	1	1	1	0	17
21	Larsson, Alex f	7-14	0-0	1-3	4	9	13	5	15	0	1	0	0	28
15	Martin, Dikymbe g	4-13	1-2	3-4	2	10	12	1	12	7	5	0	1	38
22	Pickett, Dominick g	2-5	1-4	0-0	0	2	2	3	5	2	3	0	1	32
3	Murray, Chance g	4-15	0-4	2-6	1	8	9	2	10	5	1	0	3	38
12	Diallo, Idy	1-2	0-0	2-2	2	3	5	5	4	2	1	1	0	13
25	Jackson, James	0-0	0-0	0-3	0	1	1	2	0	0	0	0	0	4
31	Pierce, Ryker	2-6	2-4	3-4	1	0	1	1	9	0	0	0	0	10
32	Dijkstra, Menno	3-9	0-3	0-0	3	0	3	5	6	0	1	0	0	20
	Team				2	1	3							
	Totals	28-70	6-19	12-24	16	36	52	29	74	17	13	2	5	200

FG % 1st Half: 16-34 47.1% 2nd half: 12-36 33.3% Game: 28-70 40.0% 3FG % 1st Half: 4-10 40.0% 2nd half: 2-9 22.2% Game: 6-19 31.6% FT % 1st Half: 4-7 57.1% 2nd half: 8-17 47.1% Game: 12-24 50.0% Deadball

#### California 66 • 0-1

		TOLAI	3-PU		. Re	Dour	ius .							
##	Player	FG-FGA	FG-FGA	FT-FTA	Off	Def	Tot	PF	TP	Α	TO	Blk	Stl	Min
24	Lee, Marcus f	3-5	0-0	2-5	4	6	10	4	8	2	2	2	0	36
22	Okoroh, Kingsley c	1-5	0-0	3-7	5	13	18	4	5	0	2	7	0	30
14	Coleman, Don g	9-28	2-7	11-19	1	2	3	3	31	1	3	0	1	39
21	Hamilton, Nick g	0-0	0-0	0-0	1	1	2	1	0	0	2	0	0	11
25	Winston, Deschon g	2-7	1-3	0-0	1	0	1	1	5	0	0	0	0	17
1	McNeill, Darius	1-6	1-2	0-0	0	2	2	2	3	2	1	0	0	23
10	Sueing, Justice	3-8	0-1	8-8	1	4	5	4	14	1	1	0	3	25
12	McCullough, Austin	0-2	0-2	0-0	0	0	0	2	0	0	0	0	0	7
15	Davis, Roman	0-0	0-0	0-0	0	1	1	0	0	1	0	0	0	6
34	Anticevich, Grant	0-1	0-1	0-0	0	2	2	0	0	0	0	0	1	6
	Team				1	1	2							
	Totals	19-62	4-16	24-39	14	32	46	21	66	7	11	9	5	200

FG % 1st Half: 6-30 20.0% 2nd half: 13-32 40.6% Game: 19-62 30.6% 3FG % 1st Half: 1-9 11.1% 2nd half: 3-7 42.9% Game: 4-16 25.0% FT % 1st Half: 8-9 88.9% 2nd half: 16-30 53.3% Game: 24-39 61.5%

Officials: David Hall, Daryl Gelinas, Scott Brown Technical fouls: UC Riverside-Larsson, Alex. California-Coleman, Don. Attendance: 7083

Score by periods	1st	2nd	Total
UC Riverside	40	34	74
California	21	45	66
•			

Last FG - UCR 2nd-01:49, CAL 2nd-00:10. Largest lead - UCR by 23 1st-01:38, CAL None. UCR led for 38:55. CAL led for 00:00. Game was tied for 01:05.

## **GAME 2: CALIFORNIA 85, CAL POLY 82** Nov. 12, 2017 - Berkeley, Calif.

#### Cal Poly 82 • 0-2

		lotai	3-Ptr		. Kei	bour	ıas							
##	Player	FG-FGA	FG-FGA	FT-FTA	Off	Def	Tot	PF	TP	Α	TO	Blk	Stl	Min
15	Martin, Josh	2-3	0-0	0-0	0	1	1	2	4	1	2	0	0	6
30	Hollingsworth, Hank	4-4	0-0	0-0	3	0	3	4	8	0	0	1	1	16
5	Crowe, Mark	2-3	1-2	0-0	0	1	1	0	5	1	0	0	1	12
20	Joseph, Victor	4-11	3-5	4-4	0	2	2	5	15	4	4	0	1	36
3	Fields, Donovan	7-15	4-6	0-0	0	2	2	2	18	6	4	0	2	38
1	Abrams, Aleks	0-1	0-0	0-0	0	0	0	2	0	0	1	0	0	10
11	Garrick, Marcellus	6-8	5-5	2-2	1	1	2	0	19	3	1	0	1	21
2	John, Trevor	0-0	0-0	0-0	0	0	0	2	0	1	0	0	0	2
21	Meikle, Luke	2-6	2-6	0-0	1	4	5	5	6	0	0	0	0	22
23	Garoza, Karlis	2-3	0-0	0-0	2	0	2	2	4	2	1	0	0	22
35	Niziol, Jakub	1-4	1-4	0-0	0	0	0	2	3	1	0	0	0	13
4	James, Iziah	0-0	0-0	0-0	0	0	0	0	0	0	0	0	0	2
	Team				0	0	0				1			
	Totals	30-58	16-28	6-6	7	11	18	26	82	19	14	1	6	200

FG % 1st Half: 11-28 39.3% 2nd half: 19-30 63.3% 3FG % 1st Half: 6-14 42.9% 2nd half: 10-14 71.4% FT % 1st Half: 2-2 100.0 2nd half: 4-4 100.0

Rehounds

Total 3-Ptr

#### California 85 • 1-1

Deadball Rebounds

Score tied - 0 times. Lead changed - 0 times.

##	Player		FG-FGA	FG-FGA	FT-FTA	Off	Def	Tot	PF	TP	Α	TO	Blk	Stl	Min
10	Sueing, Justice	f	4-6	0-1	4-5	1	3	4	2	12	4	3	0	1	29
24	Lee, Marcus	f	8-13	0-0	5-6	7	4	11	1	21	3	4	2	1	39
22	Okoroh, Kingsley	С	6-8	0-0	3-4	1	1	2	1	15	0	2	1	0	36
14	Coleman, Don	g	8-13	3-6	11-14	0	5	5	3	30	3	2	0	1	36
25	Winston, Deschon	g	0-1	0-0	0-0	0	0	0	0	0	0	2	0	1	11
1	McNeill, Darius		1-5	1-4	2-4	1	2	3	3	5	4	2	2	0	30
12	McCullough, Austin		0-1	0-0	0-0	0	0	0	0	0	0	0	0	0	3
15	Davis, Roman		0-1	0-0	0-0	0	1	1	1	0	0	0	0	0	5
21	Hamilton, Nick		0-1	0-0	0-0	0	1	1	2	0	0	0	0	1	8
34	Anticevich, Grant		1-1	0-0	0-0	0	0	0	1	2	0	1	0	0	3
	Team					2	2	4							
	Totals		28-50	4-11	25-33	12	19	31	14	85	14	16	- 5	- 5	200

FG % 1st Half: 17-24 70.8% 2nd half: 11-26 42.3% Game: 28-50 56.0% 3FG % 1st Half: 2-3 66.7% 2nd half: 2-8 25.0% Game: 4-11 36.4% FT % 1st Half: 8-10 80.0% 2nd half: 17-23 73.9% Game: 25-33 75.8% Deadball Rebounds 6,1

Officials: Verne Harris, Michael Irving, Juan Corral Technical fouls: Cal Poly-None. California-None. Attendance: 6405

Score by periods	1:	st	2nd	Total
Cal Poly	3	0	52	82
California	4	4	41	85

### **GAME 3: CALIFORNIA 79, WOFFORD 65** Nov. 16, 2017 - Berkeley, Calif.

#### Wofford 65 • 1-2

			Total	3-Ptr		Rel	ooun	ıds							
##	Player		FG-FGA	FG-FGA	FT-FTA	Off	Def	Tot	PF	TP	Α	TO	Blk	Stl	Min
33	Jackson, Cameron	f	1-3	0-0	0-0	0	0	0	5	2	1	1	0	0	12
50	Pegram, Matthew	С	6-10	0-1	1-2	0	3	3	4	13	2	1	0	0	31
10	Hoover, Nathan	g	2-11	2-8	0-0	0	1	1	2	6	7	3	0	1	37
3	Magee, Fletcher	g	10-16	7-12	5-5	0	0	0	1	32	1	3	0	1	39
31	Theme-Love, Donovan	g	0-1	0-1	4-4	0	2	2	0	4	2	3	0	1	21
1	Brooks, Derrick		0-0	0-0	0-0	0	3	3	4	0	2	3	0	0	16
12	Lowery, Dishon		1-1	0-0	0-0	0	1	1	2	2	0	1	1	0	9
21	Hollowell, Tray		0-1	0-1	0-0	0	0	0	0	0	0	0	0	0	1
24	Aluma, Keve		0-1	0-0	0-4	0	2	2	4	0	0	1	1	0	14
5	Murphy, Storm		2-2	2-2	0-0	0	0	0	0	6	3	0	0	1	20
	Team					2	0	2							
	Totals		22-46	11-25	10-15	2	12	14	22	65	18	16	2	4	200

FG % 1st Half: 12-22 54.5% 2nd half: 10-24 41.7% Game: 22-46 47.8% FG % 1st Half: 6-13 46.2% 2nd half: 5-12 41.7% Game: 11-25 44.0% FT % 1st Half: 7-9 71.8% 2nd half: 3-6 50.0% Game: 10-15 66.7%

#### California 79 • 2-1

			Total	3-Ptr		Rel	oour	ıds į							
##	Player		FG-FGA	FG-FGA	FT-FTA	Off	Def	Tot	PF	TP	Α	TO	Blk	Stl	Min
10	Sueing, Justice	f	3-4	1-1	1-2	1	3	4	3	8	0	4	0	1	26
24	Lee, Marcus	f	6-9	0-0	5-7	6	5	11	3	17	5	7	2	0	25
22	Okoroh, Kingsley	С	4-12	0-0	2-2	2	6	8	3	10	2	2	1	0	37
1	McNeill, Darius	g	7-11	3-7	0-0	0	3	3	1	17	4	1	0	2	32
14	Coleman, Don	g	5-9	1-2	5-6	1	0	1	2	16	3	1	0	1	35
12	McCullough, Austin		0-0	0-0	0-0	0	0	0	1	0	0	0	0	0	2
2	Harris-Dyson, Juhwan		0-1	0-0	2-2	1	2	3	0	2	0	0	0	0	13
21	Hamilton, Nick		2-2	0-0	1-1	0	0	0	3	5	2	1	0	1	10
25	Winston, Deschon		0-2	0-0	0-0	1	1	2	0	0	0	0	0	1	7
34	Anticevich, Grant		2-3	0-0	0-0	0	1	1	2	4	0	3	0	0	13
	Team					2	2	4							
	Totals		29-53	5-10	16-20	14	23	37	18	79	16	19	3	6	200

FG % 1st Half: 14-24 58.3% 2nd half: 15-29 51.7% Game: 29-53 54.7% 3FG % 1st Half: 5-6 83.3% 2nd half: 0-4 0.0% Game: 5-10 50.0% FT % 1st Half: 3-4 75.0% 2nd half: 13-16 81.3% Game: 16-20 80.0%

Officials: Chris Rastatter, Steve Olson, Rick Randall Technical fouls: Wofford-None. California-None. Attendance: 6102

Score by periods	1st	2nd	Total
Wofford	37	28	65
California	36	43	79

Last FG - WOF 2nd-01:40, CAL 2nd-02:30. Largest lead - WOF by 2 1st-01:42, CAL by 14 2nd-00:39. WOF led for 02:29. CAL led for 35:53. Game was tied for 01:32.

#### **GAME 4: WICHITA STATE VS. CALIFORNIA** Nov. 20, 2017 - Maui, Hawai'i

### WICHITA STATE 92 • 3-0

			Total	3-Ptr		Reb	oour	ıds							
##	Player		FG-FGA	FG-FGA	FT-FTA	Off	Def	Tot	PF	TP	Α	TO	Blk	Stl	Min
01	Brown, Zach	f	1-7	0-5	4-4	1	3	4	2	6	2	2	0	4	32
21	Willis Jr., Darral	f	1-5	0-1	3-4	3	2	5	1	5	1	1	0	0	14
24	Morris, Shaquille	С	10-16	0-2	5-7	3	4	7	3	25	2	2	4	0	30
11	Shamet, Landry	g	8-10	4-4	3-4	0	2	2	4	23	1	1	0	1	24
33	Frankamp, Conner	g	1-11	1-8	0-0	0	2	2	2	3	1	0	0	3	21
00	Kelly, Rashard		1-3	0-0	4-6	7	3	10	2	6	1	3	1	1	19
04	Haynes-Jones, Samaj.		2-8	0-0	4-6	0	1	1	2	8	1	0	0	1	18
12	Reaves, Austin		1-7	1-5	2-2	2	5	7	1	5	4	1	0	1	22
20	Nurger, Rauno		5-6	0-0	1-2	5	1	6	2	11	0	2	0	0	20
	Team					3	1	4				1			
	Totals		30-73	6-25	26-35	24	24	48	19	92	13	13	5	11	200

FG % 1st Half: 12-30 40.0% 2nd half: 18-43 41.9% Game: 30-73 41.1% 3FG % 1st Half: 5-13 38.5% 2nd half: 1-12 8.3% Game: 6-25 24.0% FT % 1st Half: 9-12 75.0% 2nd half: 17-23 73.9% Game: 26-35 74.3%

#### California 82 • 2-2

							JO 41								
##	Player		FG-FGA	FG-FGA	FT-FTA	Off	Def	Tot	PF	TP	Α	TO	Blk	Stl	Min
10	Sueing, Justice	f	7-12	4-6	2-3	1	5	6	3	20	0	4	2	1	36
24	Lee, Marcus	f	1-1	0-0	0-0	2	3	5	5	2	0	0	3	0	11
22	Okoroh, Kingsley	С	0-3	0-0	2-2	2	2	4	5	2	1	1	1	0	21
01	Mcneill, Darius	9	4-12	2-4	6-6	0	4	4	2	16	4	4	0	2	36
14	Coleman, Don	9	12-25	4-6	7-8	0	3	3	4	35	3	4	0	3	37
02	Harris-Dyson, Juhwan		1-3	0-0	1-2	3	0	3	2	3	1	3	1	0	18
12	McCullough, Austin		0-1	0-1	0-0	0	0	0	2	0	1	0	0	0	7
15	Davis, Roman		0-1	0-0	0-0	0	0	0	0	0	0	0	0	0	2
21	Hamilton, Nick		0-0	0-0	0-0	1	1	2	1	0	0	0	0	0	5
25	Winston, Deschon		0-0	0-0	0-0	0	0	0	0	0	1	2	0	0	3
34	Anticevich, Grant		1-4	0-2	2-2	1	2	3	4	4	1	1	0	0	24
	Team					3	4	7							
	Totals		26-62	10-19	20-23	13	24	37	28	82	12	19	7	6	200

Rebounds

FG % 1st Half: 15-29 51.7% 2nd half: 11-33 33.3% Game: 26-62 41.9% 3FG % 1st Half: 7-10 70.0% 2nd half: 3-9 33.3% Game: 10-19 52.6% FT% 1st Half: 10-12 83.3% 2nd half: 10-11 90.9% Game: 20-23 87.0%

Officials: Verne Harris, Lamont Simpson, Tim Comer Technical fouls: WICHTA STATE-Willis Jr., Darral. California-Lee, Marcus. Attendance: 2200

Score by periods 1st 2nd Total 38 54 **92** 47 35 **82** 

Last FG - WSU 2nd-00:19, CAL 2nd-00:59. Largest lead - WSU by 10 2nd-00:19, CAL by 18 2nd-16:30. WSU led for 03:31. CAL led for 34:57. Game was tied for 01:32.

#### **GAME 5: VCU 83, CALIFORNIA 69** Nov. 21, 2017 - Maui, Hawai'i

#### VCU 83 • 3-2

٧C	U 63 • 3-2														
			Total	3-Ptr		Reb	oour	ıds							
##	Player		FG-FGA	FG-FGA	FT-FTA	Off	Def	Tot	PF	TP	Α	TO	Blk	Stl	Min
04	Tillman,Justin	f	4-10	0-1	1-1	3	5	8	3	9	0	2	2	1	30
21	Lane,Khris	f	2-4	0-1	3-4	1	1	2	2	7	0	2	1	0	11
00	Jenkins,De'Riante	g	11-15	5-8	0-0	3	8	11	1	27	0	0	1	1	32
10	Williams, Jonathan	g	3-6	0-1	3-5	0	1	1	1	9	8	6	0	3	28
13	Crowfield, Malik	g	3-8	2-7	0-0	0	0	0	1	8	3	1	1	1	27
01	Simms,Mike'L		3-7	1-4	0-0	0	0	0	3	7	0	0	0	1	12
05	Mobley,Sean		3-5	3-5	0-0	1	2	3	2	9	1	1	0	0	19
14	Santos-Silva, Marcus		0-1	0-0	0-0	0	7	7	3	0	1	2	1	0	11
15	Jackson,Xavier		0-1	0-0	0-0	0	1	1	0	0	1	1	0	0	9
22	Djonkam,Lewis		0-1	0-0	0-0	1	0	1	1	0	0	0	0	0	10
25	Maye,Tyler		2-4	1-2	2-3	0	0	0	3	7	0	3	0	0	11
	Team					1	4	5							
	Totals		31-62	12-29	9-13	10	29	39	20	83	14	18	6	7	200

FG % 1st Half: 20-35 57.1% 2nd half: 11-27 40.7% Game: 31-62 50.0% 3FG % 1st Half: 10-19 52.6% 2nd half: 2-10 20.0% Game: 12-29 41.4% FT % 1st Half: 5-6 83.3% 2nd half: 4-7 57.1% Game: 9-13 69.2%

Total 3-Ptr

#### California 69 • 2-3

			local	. J-FU		. IVE	Jour	ius .							
##	Player		FG-FGA	FG-FGA	FT-FTA	Off	Def	Tot	PF	TP	Α	TO	Blk	Stl	Min
10	Sueing, Justice	f	2-5	1-3	6-8	1	2	3	2	11	2	0	0	2	25
24	Lee, Marcus	f	5-12	0-0	1-2	3	9	12	2	11	0	6	3	0	29
22	Okoroh, Kingsley	С	3-7	0-0	0-0	0	3	3	1	6	2	2	2	0	26
01	Mcneill,Darius	g	4-6	2-4	0-0	0	2	2	4	10	2	3	0	1	23
14	Coleman, Don	g	8-16	1-4	4-6	0	1	1	1	21	0	3	0	3	30
02	Harris-Dyson,Juhwan		1-4	0-1	1-2	0	1	1	0	3	1	1	0	1	13
12	McCullough, Austin		0-1	0-1	0-0	0	0	0	0	0	0	1	0	1	9
15	Davis, Roman		1-2	0-0	1-2	0	2	2	0	3	0	0	0	0	4
21	Hamilton, Nick		2-3	0-0	0-0	3	1	4	3	4	0	0	0	1	16
25	Winston, Deschon		0-3	0-1	0-0	1	0	1	1	0	0	1	0	2	9
34	Anticevich, Grant		0-1	0-1	0-0	0	3	3	1	0	2	0	1	1	16
	Team					2	0	2				1			
	Totals		26-60	4-15	13-20	10	24	34	15	69	9	18	6	12	200

Rehounds

FG % 1st Half: 12-30 40.0% 2nd half: 14-30 46.7% Game: 26-60 43.3% 3FG % 1st Half: 3-8 37.5% 2nd half: 1-7 14.3% Game: 4-15 26.7% FT % 1st Half: 2-3 66.7% 2nd half: 11-17 64.7% Game: 13-20 65.0%

Officials: Tim Comer, Bill McCarthy, Ron Tyburski Technical fouls: VCU-None. California-None. Attendance: 2400

Score by periods	1st	2nd	Total
VCU	55	28	83
California	29	40	69

Last FG - VCU 2nd-06:50, CAL 2nd-00:22. Largest lead - VCU by 26 1st-00:01, CAL None. VCU led for 38:37. CAL led for 00:00. Game was tied for 01:23.

#### **GAME 6: CHAMINADE 96, CALIFORNIA 72** Nov. 22, 2017 - Maui, Hawai'i

#### California 72 • 2-4

			Total	3-Ptr		Ret	ooun	ds .							
##	Player		FG-FGA	FG-FGA	FT-FTA	Off	Def	Tot	PF	TP	Α	TO	Blk	Stl	Min
10	Sueing, Justice	f	9-18	0-3	5-10	3	4	7	2	23	1	0	1	2	33
24	Lee, Marcus	f	1-5	0-0	2-4	4	2	6	5	4	0	1	1	1	14
22	Okoroh, Kingsley	С	1-4	0-0	0-2	1	2	3	1	2	1	2	2	0	17
01	Mcneill, Darius	g	8-13	2-5	0-2	1	2	3	3	18	1	2	0	0	29
14	Coleman, Don	g	3-13	1-4	4-5	1	2	3	2	11	1	2	0	1	32
02	Harris-Dyson,Juhwan		1-1	0-0	0-0	1	2	3	1	2	1	1	0	3	11
12	McCullough, Austin		0-0	0-0	0-0	0	0	0	1	0	0	1	0	0	1
15	Davis, Roman		0-0	0-0	0-0	1	0	1	0	0	1	1	0	0	7
21	Hamilton, Nick		0-3	0-2	0-0	2	1	3	1	0	0	0	0	0	21
25	Winston, Deschon		2-3	1-1	0-0	0	2	2	2	5	0	1	0	0	9
34	Anticevich, Grant		3-6	1-3	0-0	0	3	3	2	7	0	1	1	0	26
	Team					1	1	2							
	Totals		28-66	5-18	11-23	15	21	36	20	72	6	12	5	7	200

FG % 1st Half: 11-28 39.3% 2nd half: 17-38 44.7% 3FG % 1st Half: 3-7 42.9% 2nd half: 2-11 18.2% FT % 1st Half: 5-7 71.4% 2nd half: 6-16 37.5% Game: 28-66 42.4% Game: 5-18 27.8% Game: 11-23 47.8%

#### CHAMINADE 96 ● 3-2

						JO 411								
##	Player	FG-FGA	FG-FGA	FT-FTA	Off	Def	Tot	PF	TP	Α	TO	Blk	Stl	Min
23	Reed, Brett f	5-8	0-1	2-4	2	4	6	4	12	1	2	1	2	26
33	Koelliker, Braden f	3-7	2-5	0-2	1	10	11	3	8	3	2	0	0	32
00	Pope, Austin g	4-10	0-1	4-8	1	6	7	1	12	9	1	0	0	36
01	Walker, Dantley g	8-11	7-10	0-0	0	2	2	1	23	3	0	0	3	29
12	Dressler, Grant g	4-11	2-4	0-0	0	2	2	3	10	2	0	0	0	23
03	Anderson, Nick	1-3	0-0	5-5	0	1	1	1	7	1	1	0	2	16
10	Donley, Eliet	0-0	0-0	0-0	0	0	0	0	0	0	0	0	0	1
11	Bridges, Justin	4-6	2-3	0-0	1	1	2	1	10	3	0	0	1	22
20	Swain, Masa	0-0	0-0	0-0	0	0	0	0	0	0	0	0	0	1
25	Scheive, Erik	6-7	1-1	1-1	2	2	4	3	14	0	1	0	0	12
32	Southard, Matt	0-0	0-0	0-0	0	0	0	0	0	0	1	0	0	1
45	Pollard, Nate	0-0	0-0	0-0	0	0	0	0	0	0	0	0	0	1
	Team				4	3	7				3			
	Totals	35-63	14-25	12-20	11	31	42	17	96	22	11	1	8	200

FG % 1st Half: 15-33 45.5% 2nd half: 20-30 66.7% Game: 35-63 55.6% 3FG % 1st Half: 7-13 53.8% 2nd half: 7-12 58.3% Game: 14-25 56.0% FT % 1st Half: 3-8 37.5% 2nd half: 9-12 75.0% Game: 12-20 60.0%

Officials: Tony Padilla, Terry Wymer, Verne Harris Technical fouls: California-None. CHAMINADE-None Attendance: 2400

Score by periods California CHAMINADE

Last FG - CAL 2nd-00:01, CUH-MBB 2nd-02:01. Largest lead - CAL None, CUH-MBB by 30 2nd-02:01. CAL led for 00:00. CUH-MBB led for 39:36. Game was tied for 00:24.

Off 2nd T/O Chance 9 14 13 15 Points Paint CAL 36 CUH-MB 36

## **GAME 7: CALIFORNIA 83, CSUN 63** Nov. 28, 2017 - Berkeley, Calif.

#### CSUN 63 • 1-5

			Total	3-Ptr		Rel	ooun	ds							
##	Player		FG-FGA	FG-FGA	FT-FTA	Off	Def	Tot	PF	TP	Α	TO	Blk	Stl	Min
10	Lake, Zeno	f	4-8	0-0	1-1	0	1	1	3	9	0	2	1	0	20
4	Dawson, Tavrion	f	6-15	1-4	4-4	1	5	6	2	17	1	3	0	1	34
1	Warren, Micheal	g	2-9	0-1	0-1	2	5	7	2	4	2	2	0	1	24
2	Gomez, Terrell	g	9-14	2-3	0-0	3	1	4	1	20	5	1	0	1	33
3	Shreiner, Lyrik	g	1-4	1-3	0-0	1	2	3	2	3	2	2	0	0	18
12	Sokol, Alex		0-2	0-1	0-0	0	0	0	0	0	0	0	0	0	4
14	Guevara, Jonathan		0-0	0-0	0-0	0	0	0	1	0	0	0	0	0	7
22	Brown, Carl		1-4	1-3	0-0	0	1	1	3	3	0	0	0	0	14
24	Theus Jr., Reggie		1-6	0-0	3-4	2	1	3	2	5	0	0	0	0	19
30	Swan, Anthony		0-3	0-2	0-0	1	0	1	1	0	1	0	0	0	8
42	Orr, Blair		0-0	0-0	0-0	0	1	1	0	0	0	0	0	0	2
5	Kaba-Camara, Mahamad		1-2	0-0	0-1	0	4	4	3	2	1	1	1	0	17
	Team					1	1	2							
	Totals		25-67	5-17	8-11	11	22	33	20	63	12	11	2	3	200

FG % 1st Half: 12-34 35.3% 2nd half: 13-33 39.4% Game: 25-67 37.3% 3F6 % 1st Half: 2-6 33.3% 2nd half: 3-11 27.3% Game: 5-17 29.4% FT% 1st Half: 4-6 66.7% 2nd half: 4-5 80.0% Game: 8-11 72.7%

Total 3-Ptr

Deadball Rebounds 2,1

#### California 83 • 3-4

		lotai	3-PU		Rei	Journ	us .							
##	Player	FG-FGA	FG-FGA	FT-FTA	Off	Def	Tot	PF	TP	Α	TO	Blk	Stl	Min
10	Sueing, Justice f	3-8	0-2	1-1	0	4	4	2	7	2	0	1	2	26
24	Lee, Marcus f	5-10	0-0	4-5	2	5	7	3	14	3	2	4	0	23
1	McNeill, Darius g	8-11	6-7	0-0	0	4	4	1	22	3	2	0	0	34
14	Coleman, Don g	6-11	0-2	3-4	1	4	5	3	15	2	1	0	0	35
2	Harris-Dyson, Juhwan g	3-5	0-1	4-6	3	2	5	4	10	4	1	0	0	23
0	Orender, Jacob	0-0	0-0	0-0	0	0	0	1	0	0	0	0	0	1
12	McCullough, Austin	0-1	0-1	0-0	0	1	1	1	0	0	0	0	0	7
13	Erving, Jules	0-0	0-0	0-0	0	1	1	0	0	0	0	0	0	1
15	Davis, Roman	1-3	0-0	0-1	1	1	2	1	2	0	1	0	0	4
20	King, Derek	0-0	0-0	0-0	0	0	0	0	0	0	0	0	0	1
21	Hamilton, Nick	0-2	0-1	3-4	0	1	1	2	3	0	1	0	0	14
22	Okoroh, Kingsley	3-6	0-0	0-1	1	3	4	1	6	0	2	6	1	16
25	Winston, Deschon	1-1	0-0	0-0	0	0	0	1	2	0	0	0	0	7
34	Anticevich, Grant	0-0	0-0	2-2	1	3	4	0	2	0	1	0	0	8
	Team				1	1	2							
	Totals	30-58	6-14	17-24	10	30	40	20	83	14	11	11	3	200
3FG	6 % 1st Half: 5-9 55.6% 2n		2-24 50.0 -5 20.0	)% Gan	ne: 3 ne: 1	6-14	42	.7% .9%						Deadball ebounds 2,2
	70 150 Hall 7 10 701070 Ell	aa		70 0011		.,	. , .	.0 /0						

Rehounds

Officials: Kipp Kissinger, Deldre Carr, Brad Ferrie Technical fouls: CSUN-None. California-None. Attendance: 6177

Score by periods	1st	2nd	Total
CSUN	30	33	63
California	48	35	83

Last FG - CSUN 2nd-03:12, CAL 2nd-03:24. Largest lead - CSUN None, CAL by 28 2nd-13:41. CSUN led for 00:00. CAL led for 39:41. Game was tied for 00:19.

### **GAME 8: SAINT MARY'S 74, CALIFORNIA 63** Dec. 2, 2017 - Berkeley, Calif.

## Saint Mary's 74 ● 6-2

		Total	3-Ptr		Re	bour	ds							
##	Player	FG-FGA	FG-FGA	FT-FTA	Off	Def	Tot	PF	TP	Α	TO	Blk	Stl	Min
00	Krebs,Tanner f	0-7	0-4	2-2	1	10	11	2	2	1	0	2	0	37
24	Hermanson, Calvin f	8-13	4-7	2-2	1	1	2	4	22	0	2	1	1	33
34	Landale, Jock	5-8	0-0	3-4	3	3	6	5	13	0	1	0	1	27
3	Naar,Emmett g	2-3	1-2	8-8	0	1	1	2	13	8	4	0	2	38
30	Ford, Jordan g	7-14	1-4	2-3	0	6	6	0	17	2	1	0	0	35
1	Hunter, Jordan	2-2	0-0	1-2	1	0	1	2	5	0	1	0	0	13
10	Thomas, Elijah	0-0	0-0	0-0	0	1	1	0	0	0	0	0	0	2
21	Fitzner,Evan	1-2	0-1	0-0	0	1	1	2	2	1	0	0	0	8
44	Neal,Cullen	0-2	0-1	0-0	0	0	0	0	0	0	0	0	0	7
	Team				1	0	1							
	Totals	25-51	6-19	18-21	7	23	30	17	74	12	9	3	4	200

FG % 1st Half: 17-28 60.7% 2nd half: 8-23 34.8% Game: 25-51 49.0% 3FG % 1st Half: 4-10 40.0% 2nd half: 2-9 22.2% Game: 6-19 31.6% FT% 1st Half: 6-6 10.00 2nd half: 12-15 80.0% Game: 18-21 85.7%

Deadball Rebounds 2,1

## California 63 • 3-5

			lotai	3-PLF		. Kei	Journ	ius ,							
##	Player		FG-FGA	FG-FGA	FT-FTA	Off	Def	Tot	PF	TP	Α	TO	Blk	Stl	Min
10	Sueing, Justice	f	2-5	2-4	1-2	2	2	4	1	7	2	4	1	2	34
24	Lee, Marcus	f	10-14	0-0	3-3	2	4	6	4	23	3	3	2	1	34
1	McNeill, Darius	g	1-7	1-5	0-0	0	5	5	1	3	3	2	0	0	38
14	Coleman, Don	g	3-16	0-3	2-4	0	1	1	4	8	4	0	0	0	36
2	Harris-Dyson, Juhwan	g	1-1	0-0	0-0	0	2	2	2	2	0	3	1	0	10
12	McCullough, Austin		0-0	0-0	0-0	0	0	0	0	0	0	0	0	0	4
21	Hamilton, Nick		7-7	2-2	0-2	1	2	3	3	16	2	0	0	0	31
22	Okoroh, Kingsley		2-3	0-0	0-0	0	1	1	1	4	1	0	2	0	9
25	Winston, Deschon		0-0	0-0	0-0	0	0	0	0	0	0	0	0	0	2
34	Anticevich, Grant		0-0	0-0	0-0	0	0	0	0	0	0	0	0	0	2
	Team					2	2	4							
	Totals		26-53	5-14	6-11	7	19	26	16	63	15	12	6	3	200

FG % 1st Half: 12-24 50.0% 2nd half: 14-29 48.3% Game: 26-53 49.1% 3FG % 1st Half: 3-10 30.0% 2nd half: 2-4 50.0% Game: 5-14 35.7% FT % 1st Half: 3-5 60.0% 2nd half: 3-6 50.0% Game: 6-11 54.5%

Officials: Tommy Nunez, Deron White, D.G. Nelson Technical fouls: Saint Mary's-None. California-None. Attendance: 7831

Score by periods	1st	2nd	Total
Saint Mary's	44	30	74
California	30	33	63

Last FG - SMC 2nd-06:12, CAL 2nd-00:03. Largest lead - SMC by 16 2nd-19:25, CAL None. SMC led for 38:35. CAL led for 00:00. Game was tied for 01:25.

T/O Chance Break Bench 17 6 2 7 13 11 2 20

Score tied - 1 time. Lead changed - 0 times.

#### **GAME 9: CENTRAL ARKANSAS 96, CALIFORNIA 69** Dec. 6, 2017 - Berkeley, Calif.

#### Central Arkansas 96 • 5-5

		Total	3-Ptr		Rel	ooun	ıds							
##	Player	FG-FGA	FG-FGA	FT-FTA	Off	Def	Tot	PF	TP	Α	TO	Blk	Stl	Min
2	Lee, Ethan f	1-2	0-0	1-3	1	0	1	3	3	0	0	0	0	11
4	Schmit, Tanner c	5-8	0-2	0-0	0	1	1	5	10	0	0	0	0	13
1	Howard, Jordan g	9-19	5-10	3-3	0	2	2	2	26	6	3	0	1	29
10	Kamba, Mathieu g	5-10	3-4	10-10	4	3	7	0	23	3	2	1	0	33
25	Unruh, Thatch g	2-3	0-1	2-2	1	2	3	4	6	2	1	0	0	23
12	Parnell, Darraja	2-6	0-0	2-2	0	3	3	3	6	1	3	0	1	17
13	Iyekekpolor, Otas	0-1	0-0	0-0	1	1	2	1	0	0	1	0	0	6
15	Koval, Hayden	2-5	1-2	2-2	1	5	6	5	7	2	1	3	2	24
20	Mondesir, Matthew	1-1	0-0	0-0	0	0	0	0	2	0	0	0	1	12
24	Chatham, Jared	0-1	0-0	0-0	0	0	0	0	0	0	0	0	0	4
3	Simmons, Tyler	0-1	0-1	0-0	0	0	0	0	0	0	0	0	0	1
33	Grant, Jordan	0-0	0-0	0-0	0	0	0	0	0	0	0	0	0	1
55	Jones, DeAndre	4-6	3-4	2-2	0	3	3	1	13	6	0	0	1	26
	Team				3	3	6				2			
	Totals	31-63	12-24	22-24	11	23	34	24	96	20	13	4	6	200

FG % 1st Half: 15-31 48.4% 2nd half: 16-32 50.0% Game: 31-63 49.2% 3FG % 1st Half: 5-10 50.0% 2nd half: 7-14 50.0% Game: 12-24 50.0% FT % 1st Half: 10-11 90.9% 2nd half: 12-13 92.3% Game: 22-24 91.7%

#### California 69 • 3-6

			Total	3-Ptr		Rel	ooun	ds							
##	Player		FG-FGA	FG-FGA	FT-FTA	Off	Def	Tot	PF	TP	Α	TO	Blk	Stl	Min
10	Sueing, Justice	f	1-5	0-2	0-0	0	4	4	2	2	1	3	0	0	35
24	Lee, Marcus	f	4-9	0-0	3-5	3	2	5	4	11	0	6	4	0	21
1	McNeill, Darius	g	3-7	2-5	2-2	1	5	6	2	10	2	2	0	0	24
14	Coleman, Don	g	4-14	0-2	12-13	1	2	3	3	20	2	4	0	1	35
2	Harris-Dyson, Juhwan	g	4-7	0-1	2-3	5	4	9	3	10	1	2	1	0	26
12	McCullough, Austin		0-0	0-0	0-0	0	1	1	1	0	1	0	0	0	14
21	Hamilton, Nick		1-3	1-1	2-2	1	1	2	4	5	0	3	0	0	15
22	Okoroh, Kingsley		3-5	0-0	3-4	2	1	3	3	9	0	1	3	1	21
25	Winston, Deschon		0-3	0-2	0-0	0	1	1	1	0	0	1	0	0	5
34	Anticevich, Grant		1-2	0-0	0-0	0	0	0	1	2	0	0	0	0	4
	Team					1	2	3							
	Totals		21-55	3-13	24-29	14	23	37	24	69	7	22	8	2	200

FG % 1st Half: 8-31 25.8% 2nd half: 13-24 54.2% Game: 21-55 38.2% 3FG % 1st Half: 1-6 16.7% 2nd half: 2-7 28.6% Game: 3-13 23.1% FT % 1st Half: 8-9 8.9% 2nd half: 16-20 80.0% Game: 24-29 8.2.8%

Officials: John Higgins, Jim Schipper, Casey McClellan Technical fouls: Central Arkansas-None. California-None. Attendance: 7813

Score by periods	1st	2nd	Total
Central Arkansas	45	51	96
California	25	44	69

Last FG - UCA 2nd-01:31, CAL 2nd-00:17. Largest lead - UCA by 35 2nd-09:34, CAL by 7 1st-15:26. UCA led for 33:23. CAL led for 05:02. Game was tied for 01:35.

## **GAME 10: CALIFORNIA 63, SAN DIEGO STATE 62** Dec. 9, 2017 - San Diego, Calif.

Dobounde

Total 3-Dtr

#### California 63 • 4-6

			local	3=FU		. Rei	Jour	ius							
##	Player		FG-FGA	FG-FGA	FT-FTA	Off	Def	Tot	PF	TP	Α	TO	Blk	Stl	Min
10	Sueing, Justice	f	5-10	2-4	0-0	1	5	6	3	12	0	3	1	4	34
24	Lee, Marcus	f	3-4	0-0	0-0	0	3	3	5	6	2	2	1	1	25
01	McNeill, Darius	g	3-5	2-3	2-2	0	0	0	4	10	1	1	0	1	26
14	Coleman, Don	g	6-15	0-1	7-9	0	7	7	4	19	5	4	0	3	40
21	Hamilton, Nick	g	0-1	0-0	0-0	0	0	0	1	0	1	1	0	0	12
02	Harris-Dyson, Juhwan		1-1	0-0	2-2	1	1	2	0	4	0	0	0	0	9
22	Okoroh, Kingsley		4-10	0-0	1-2	6	4	10	4	9	1	4	0	2	33
25	Winston, Deschon		0-1	0-1	0-0	0	0	0	0	0	0	0	0	0	6
34	Anticevich, Grant		0-2	0-2	3-4	0	4	4	0	3	0	0	0	0	15
	Team					0	1	1				2			
	Totals		22-49	4-11	15-19	8	25	33	21	63	10	17	2	11	200

FG % 1st Half: 14-26 53.8% 2nd half: 8-23 34.8% Game: 22-49 44.9% 3FG % 1st Half: 3-5 50.0% 2nd half: 1-5 20.0% Game: 4-11 36.4% Game: 15-19 78.9%

#### SAN DIEGO STATE 62 • 7-3

		lotal	3-Ptr		Rei	ooun	ıds							
##	Player	FG-FGA	FG-FGA	FT-FTA	Off	Def	Tot	PF	TP	Α	TO	Blk	Stl	Min
11	MITCHELL, Matt f	5-8	3-6	0-0	1	2	3	4	13	6	1	0	2	35
21	POPE, Malik f	7-11	1-2	5-6	2	6	8	3	20	1	3	2	2	36
45	ROOKS, Kameron c	0-1	0-0	0-0	1	1	2	1	0	1	0	0	0	8
00	WATSON, Devin g	0-6	0-6	2-2	0	4	4	1	2	1	3	0	1	31
03	KELL, Trey	1-6	1-4	0-0	0	0	0	1	3	3	2	1	1	18
05	MCDANIELS, Jalen	3-4	0-0	3-3	0	4	4	3	9	1	0	0	0	23
10	MONTANA, Max	1-7	0-6	0-0	0	3	3	3	2	0	0	0	0	20
20	SCHAKEL, Jordan	0-0	0-0	0-0	0	0	0	0	0	0	0	0	0	2
24	NARAIN, Nolan	0-0	0-0	0-0	0	0	0	1	0	0	0	0	0	1
42	HEMSLEY, Jeremy	3-6	1-4	6-8	0	0	0	2	13	2	5	0	0	26
	Team				0	0	0							
	Totals	20-49	6-28	16-19	4	20	24	19	62	15	14	3	6	200

FG % 1st Half: 10-26 38.5% 2nd half: 10-23 43.5% Game: 20-49 40.8% 3FG % 1st Half: 4-16 25.0% 2nd half: 2-12 16.7% Game: 6-28 21.4% FT% 1st Half: 10-10 100.0 2nd half: 6-9 66.7% Game: 16-19 84.2%

Deadball Rebounds 3,2

Officials: Chris Rastatter, Michael Irving, Keith Kimble Fechnical fouls: California-None. SAN DIEGO STATE-None. Attendance: 11381

1st	2nd	Total
39	24	63
34	28	62
	39 34	1st         2nd           39         24           34         28

.ast FG - CAL 2nd-00:42, SDSU 2nd-02:13. .argest lead - CAL by 14 2nd-16:53, SDSU by 4 2nd-00:50. CAL led for 34:19. SDSU led for 03:28. Game was tied for 02:13.

SDSU

### **GAME 11: CALIFORNIA 95, CSU FULLERTON 89 (OT)** Dec. 16, 2017 - Berkeley, Calif.

#### CSU Fullerton 89 • 6-4

		Total	3-Ptr		Rel	bour	ids į							
##	Player	FG-FGA	FG-FGA	FT-FTA	Off	Def	Tot	PF	TP	Α	TO	Blk	Stl	Min
13	Robertson, Arkim f	2-4	0-0	0-1	2	5	7	4	4	0	0	4	0	29
34	Rowe, Jackson f	0-3	0-0	2-2	4	8	12	4	2	2	4	0	1	40
0	Allman, Kyle g	11-18	4-7	4-6	0	5	5	4	30	0	4	0	2	30
1	Smith, Jamal g	3-4	1-1	3-3	1	4	5	5	10	7	4	0	0	31
14	Ahmad, Khalil g	8-20	5-13	0-0	0	1	1	4	21	0	4	0	2	37
10	Awosika, Austen	1-6	0-1	10-13	1	2	3	2	12	3	2	0	1	33
2	Venzant, Daniel	4-5	2-2	0-0	0	0	0	4	10	2	0	0	0	17
21	Heinzl, Dominik	0-0	0-0	0-0	0	1	1	1	0	0	0	0	0	5
5	Clare, Davon	0-0	0-0	0-0	0	0	0	0	0	0	0	0	0	3
	Team				1	0	1				1			
	Totals	29-60	12-24	19-25	9	26	35	28	89	14	19	4	6	225

FG % 1st Half: 12-21 57.1% 2nd half: 15-31 48.4% OT: 2-8 25.0% Game: 29-60 48.3% Deadball 3FG % 1st Half: 8-11 72.7% 2nd half: 4-10 40.0% OT: 0-3 0.0% Game: 12-24 50.0% Rebounds FT % 1st Half: 5-8 62.5% 2nd half: 9-11 81.8% OT: 5-6 83.3% Game: 19-25 76.0% 2

#### California 95 ● 5-6

			Total	3-Ptr		Rel	ooun	ds							
##	Player		FG-FGA	FG-FGA	FT-FTA	Off	Def	Tot	PF	TP	Α	TO	Blk	Stl	Min
10	Sueing, Justice	f	2-5	0-1	4-6	2	5	7	3	8	3	1	1	2	29
24	Lee, Marcus	f	6-10	0-0	7-10	5	7	12	5	19	2	2	3	1	44
1	McNeill, Darius	g	11-17	4-7	4-6	1	5	6	4	30	6	4	0	5	43
14	Coleman, Don	g	5-23	3-10	13-16	3	1	4	0	26	2	4	0	1	43
21	Hamilton, Nick	g	0-1	0-0	2-2	0	1	1	1	2	2	0	0	0	27
12	McCullough, Austin		0-0	0-0	0-0	0	0	0	0	0	0	0	0	0	3
2	Harris-Dyson, Juhwan		0-0	0-0	0-0	0	0	0	3	0	0	1	0	1	5
22	Okoroh, Kingsley		4-6	0-0	0-0	3	5	8	5	8	0	0	1	0	23
25	Winston, Deschon		0-1	0-1	2-2	0	0	0	0	2	0	0	0	0	2
34	Anticevich, Grant		0-1	0-0	0-0	0	1	1	0	0	0	1	0	0	4
42	Welle, Cole		0-0	0-0	0-0	0	0	0	1	0	0	1	0	0	2
	Team					2	1	3				1			
	Totals		28-64	7-19	32-42	16	26	42	22	95	15	15	- 5	10	225

FG % 1st Half: 16-31 51.6% 2nd half: 9-25 36.0% OT: 3-8 37.5% Game: 28-64 43.8% Deadball 3FG % 1st Half: 5-8 62.5% 2nd half: 2-9 22.2% OT: 0-2 0.0% Game: 7-19 36.8% Rebounds FT % 1st Half: 9-10 90.0% 2nd half: 14-20 70.0% OT: 9-12 75.0% Game: 32-42 76.2% 4

Officials: Kipp Kissinger, Scott Brown, Coban Lopez Technical fouls: CSU Fullerton-None. California-None. Attendance: 6758

Score by periods	1st	2nd	ОТ	Total
CSU Fullerton	37	43	9	89
California	46	34	15	95

Last FG - CSF OT-00:21, CAL OT-00:41. Largest lead - CSF by 6 2nd-03:53, CAL by 15 1st-02:08. CSF led for 03:19. CAL led for 38:42. Game was tied for 02:59.

Points Paint T, CSF 28 2	ff 2nd O Chance 0 9 1 24	Fast Break 8 11	Bench 22 10
-----------------------------	-----------------------------------	--------------------------	-------------------

#### **GAME 12: CALIFORNIA 81, SEATTLE 59** Dec. 19, 2017 - Seattle, Wash.

## California 81 • 6-6

			Total	3-Ptr		. Kei	our	ius .							
##	Player		FG-FGA	FG-FGA	FT-FTA	Off	Def	Tot	PF	TP	Α	TO	Blk	Stl	Min
10	Sueing, Justice	f	7-12	2-4	1-4	1	5	6	3	17	0	2	0	2	36
24	Lee, Marcus	f	3-6	0-0	1-2	1	4	5	4	7	0	2	3	1	22
01	McNeill, Darius	9	9-16	2-6	0-0	0	1	1	2	20	1	1	0	2	29
14	Coleman, Don	9	5-11	1-3	5-7	1	4	5	2	16	6	0	0	1	38
21	Hamilton, Nick	9	0-0	0-0	2-2	0	3	3	0	2	0	0	0	0	19
02	Harris-Dyson, Juhwan		2-3	0-0	2-3	4	2	6	2	6	0	0	0	2	21
12	McCullough, Austin		0-1	0-1	0-0	0	0	0	0	0	0	0	0	0	2
15	Davis, Roman		0-0	0-0	0-0	0	1	1	0	0	0	0	0	0	1
22	Okoroh, Kingsley		3-9	0-0	1-1	2	3	5	2	7	2	1	3	0	24
25	Winston, Deschon		0-2	0-0	3-4	0	1	1	0	3	0	0	0	0	2
34	Anticevich, Grant		0-0	0-0	0-0	0	0	0	0	0	0	0	0	0	2
42	Welle, Cole		0-2	0-0	3-4	1	1	2	1	3	0	0	0	1	4
	Team					3	1	4							
	Totals		29-62	5-14	18-27	13	26	39	16	81	9	6	6	9	200

FG % 1st Half: 14-31 45.2% 2nd half: 15-31 48.4% Game: 29-62 46.8% 3FG % 1st Half: 1-7 14.3% 2nd half: 4-7 57.1% Game: 5-14 35.7% FT % 1st Half: 5-8 6.25.% 2nd half: 13-19 68.4% Game: 18-27 66.7%

### Seattle University 59 • 8-6

		· Iocai	J-FU		. IVE	Jour	ius							
##	Player	FG-FGA	FG-FGA	FT-FTA	Off	Def	Tot	PF	TP	Α	TO	Blk	Stl	Min
13	Hearlihy, Josh f	0-6	0-2	0-0	3	4	7	4	0	5	5	0	0	20
41	Menzies, Aaron c	4-9	0-0	0-3	3	2	5	1	8	1	0	3	0	26
02	Hill, Jordan g	1-8	0-7	0-0	1	1	2	4	2	1	4	1	3	22
05	Kavas, Matej g	7-14	4-9	2-2	1	0	1	4	20	2	3	0	0	37
10	Gittens, Richaud g	3-8	1-4	4-6	3	3	6	5	11	1	0	0	1	38
01	Means, Morgan	4-11	2-5	0-0	0	2	2	0	10	1	4	0	0	26
11	Ulaneo, Scott	2-4	0-0	2-2	1	3	4	2	6	0	0	0	0	11
12	Da Campo, Mattia	0-0	0-0	0-0	0	2	2	1	0	0	0	0	0	3
15	Spurgeon, Jake	1-4	0-3	0-0	0	0	0	0	2	1	0	0	0	8
23	Nettles, Aaron	0-2	0-2	0-0	2	1	3	2	0	0	0	0	0	9
	Team				1	5	6							
	Totals	22-66	7-32	8-13	15	23	38	23	59	12	16	4	4	200

FG % 1st Half: 9-29 31.0% 2nd half: 13-37 35.1% Game: 22-66 33.3% 3FG % 1st Half: 4-16 25.0% 2nd half: 3-16 18.8% Game: 7-32 21.9% FT% 1st Half: 6-11 54.5% 2nd half: 2-2 10.0.0 Game: 8-13 61.5%

Officials: Mike Reed, Kevin Brill, Mike Scyphers Technical fouls: California-None. Seattle University-None. Attendance: 2418

Score by periods	1st	2nd	Total
California	34	47	81
Seattle University	28	31	59

Last FG - CAL 2nd-04:25, SU 2nd-00:16. Largest lead - CAL by 24 2nd-04:09, SU by 4 1st-11:05. CAL led for 32:20. SU led for 04:26. Game was tied for 03:14.

Score tied - 4 times. Lead changed - 7 times.

#### **GAME 13: PORTLAND STATE 106, CALIFORNIA 81** Dec. 21, 2017 - Berkeley, Calif.

#### Portland St. 106 • 10-3

		Total	3-Ptr		Rel	oour	ds .							
##	Player	FG-FGA	FG-FGA	FT-FTA	Off	Def	Tot	PF	TP	Α	TO	Blk	Stl	Min
1	Hollins, Brandon f	6-6	0-0	0-0	1	5	6	4	12	1	1	0	2	22
44	Edwards, Ryan c	4-6	0-1	1-2	2	1	3	5	9	0	0	7	0	14
0	Canda, Bryce g	9-17	3-9	2-2	3	2	5	0	23	4	2	0	3	35
23	Woods, Holland g	3-6	1-2	5-7	0	4	4	3	12	13	1	0	1	35
3	North, Deontae g	5-15	2-6	8-10	2	2	4	4	20	3	3	0	2	30
10	Wilson, Devyn	1-2	0-1	0-0	0	0	0	1	2	0	0	0	0	5
11	Strickland, Deante	0-1	0-0	0-0	0	0	0	0	0	0	0	0	0	2
13	Orme, Jamie	4-9	0-2	4-4	1	2	3	3	12	1	1	2	2	18
15	Tucker, Braxton	0-4	0-0	1-2	1	0	1	3	1	0	0	0	0	11
2	Mayhew, Michael	5-10	5-10	0-0	1	2	3	3	15	3	1	0	1	23
25	Brown, Derek	0-1	0-0	0-0	0	0	0	2	0	1	1	0	1	3
30	Carter, Vonte	0-0	0-0	0-0	0	0	0	0	0	0	0	0	0	2
	Team				3	0	3							
	Totals	37-77	11-31	21-27	14	18	32	28	106	26	10	9	12	200

FG % 1st Half: 20-37 54.1% 2nd half: 17-40 42.5% Game: 37-77 48.1% 3FG % 1st Half: 7-16 43.8% 2nd half: 4-15 26.7% Game: 11-31 35.5% FT % 1st Half: 9-11 81.8% 2nd half: 12-16 75.0% Game: 21-27 7.85.

#### California 81 • 6-7

			Total	3-Ptr		Rel	ooun	ıds							
##	Player		FG-FGA	FG-FGA	FT-FTA	Off	Def	Tot	PF	TP	Α	TO	Blk	Stl	Min
10	Sueing, Justice	f	0-5	0-1	9-9	0	5	5	3	9	0	2	1	1	19
24	Lee, Marcus	f	5-8	0-0	5-6	3	6	9	3	15	0	1	0	0	25
1	McNeill, Darius	g	2-7	0-2	6-8	0	3	3	0	10	1	4	0	2	26
14	Coleman, Don	g	7-15	0-2	5-9	3	0	3	2	19	0	6	0	2	34
21	Hamilton, Nick	g	1-2	0-0	0-0	3	2	5	4	2	4	2	0	1	19
12	McCullough, Austin		0-0	0-0	0-0	0	2	2	0	0	0	0	0	0	9
2	Harris-Dyson, Juhwan		3-6	0-0	2-4	0	1	1	1	8	1	3	0	1	20
22	Okoroh, Kingsley		3-5	0-0	1-2	2	4	6	3	7	0	2	7	1	27
25	Winston, Deschon		4-6	0-2	2-3	0	1	1	2	10	0	5	0	0	14
34	Anticevich, Grant		0-1	0-1	1-2	1	2	3	1	1	0	0	0	0	5
42	Welle, Cole		0-1	0-0	0-0	1	0	1	2	0	0	0	0	0	2
	Team					4	1	5				1			
	Totals		25-56	0-8	31-43	17	27	44	21	81	6	26	8	8	200

FG % 1st Half: 13-28 46.4% 2nd half: 12-28 42.9% Game: 25-56 44.6% 3FG % 1st Half: 0-4 0.0% 2nd half: 0-4 0.0% Game: 0-8 0.0% FT % 1st Half: 11-19 57-9% 2nd half: 20-24 83.3% Game: 31-43 72.1%

Officials: Verne Harris, Deron White, Jeff Wooten Technical fouls: Portland St.-Hollins, Brandon. California-Hamilton, Nick. Attendance: 6589

Score by periods	1st	2nd	Total
Portland St.	56	50	106
California	37	44	81

Last FG - PSU 2nd-00:32, CAL 2nd-00:59. Largest lead - PSU by 28 1st-03:07, CAL None. PSU led for 39:03. CAL led for 00:00. Game was tied for 00:28.

#### **GAME 14: CALIFORNIA 77, STANFORD 74** Dec. 30, 2017 - Stanford, Calif.

#### California 77 • 7-7, 1-0

			Total	3-Ptr		Rel	oour	ıds į							
##	Player		FG-FGA	FG-FGA	FT-FTA	Off	Def	Tot	PF	TP	Α	TO	Blk	Stl	Min
10	Sueing, Justice	f	7-14	0-3	4-4	3	3	6	2	18	2	0	1	0	32
24	Lee, Marcus	f	9-11	0-0	1-5	1	6	7	4	19	1	4	2	0	28
01	McNeill, Darius	g	5-11	3-6	0-0	0	2	2	5	13	1	2	0	3	33
14	Coleman, Don	g	5-16	1-3	4-4	2	4	6	0	15	3	1	0	2	39
21	Hamilton, Nick	g	0-1	0-1	0-2	0	1	1	1	0	1	0	0	1	14
02	Harris-Dyson, Juhwan		0-1	0-0	0-2	0	1	1	0	0	0	1	0	0	5
12	McCullough, Austin		0-0	0-0	0-0	0	0	0	0	0	0	0	0	0	2
15	Davis, Roman		1-3	0-0	1-2	2	1	3	2	3	1	0	0	0	9
22	Okoroh, Kingsley		2-4	0-0	0-1	2	4	6	4	4	1	1	2	0	20
25	Winston, Deschon		0-0	0-0	0-0	0	0	0	0	0	0	0	0	0	3
34	Anticevich, Grant		2-4	1-2	0-0	0	1	1	4	5	0	0	0	0	10
42	Welle, Cole		0-1	0-0	0-0	0	0	0	2	0	0	0	0	0	5
	Team					2	1	3				1			
	Totals		31-66	5-15	10-20	12	24	36	24	77	10	10	5	6	200

FG % 1st Half: 9-30 30.0% 2nd half: 22-36 61.1% Game: 31-66 47.0% 3FG % 1st Half: 1-6 16.7% 2nd half: 4-9 44.4% Game: 5-15 33.3% FT % 1st Half: 5-10 50.0% 2nd half: 5-10 50.0% Game: 10-20 50.0% Cand set 10-20 50.0% Cand

#### STANFORD 74 • 6-8, 0-1

		. I Ottai				Jour	ius ,							
##	Player	FG-FGA	FG-FGA	FT-FTA	Off	Def	Tot	PF	TP	Α	TO	Blk	Stl	Min
00	Okpala, Kezie f	3-9	0-1	5-12	1	2	3	2	11	3	2	1	1	37
10	Humphrey, Michael f	7-10	0-1	1-3	2	11	13	5	15	0	1	1	0	28
22	Travis, Reid f	6-13	0-1	3-6	3	5	8	4	15	1	2	0	0	29
01	Davis, Daejon g	1-1	1-1	0-0	0	0	0	3	3	3	2	0	0	24
11	Pickens, Dorian g	3-11	2-6	5-6	1	1	2	3	13	2	2	1	1	31
02	Cartwright, Robert	1-3	1-2	1-2	0	1	1	0	4	3	1	0	0	17
04	White, Isaac	0-2	0-2	0-0	0	1	1	0	0	0	1	0	0	7
05	Pugh, Kodye	0-0	0-0	0-0	1	0	1	0	0	0	0	0	0	2
13	Da Silva, Oscar	1-3	1-3	1-2	0	2	2	2	4	4	1	0	0	14
20	Sharma, Josh	4-7	0-0	1-2	5	2	7	4	9	0	0	1	1	11
_	Team				0	1	1							
	Totals	26-59	5-17	17-33	13	26	39	23	74	16	12	4	3	200

FG % 1st Half: 13-27 48.1% 2nd half: 13-32 40.6% Game: 26-59 44.1% 3FG % 1st Half: 3-11 27.3% 2nd half: 2-6 33.3% Game: 5-17 29.4% FT% 1st Half: 8-16 50.0% 2nd half: 9-17 52.9% Game: 17-33 51.5%

Officials: Tony Padilla, Keith Kimble, Michael Greenstein Technical fouls: California-McNeill, Darius. STANFORD-None. Attendance: 4293

Score by periods	1st	2nd	Total
California	24	53	77
STANFORD	37	37	74

Last FG - CAL 2nd-00:29, STAN 2nd-01:58. Largest lead - CAL by 4 1st-18:35, STAN by 17 1st-02:07. CAL led for 01:59. STAN led for 37:15. Game was tied for 00:46.

Score tied - 1 time. Lead changed - 2 times.

### **GAME 15: USC 80, CALIFORNIA 62** Jan. 4, 2018- Berkeley, Calif.

#### USC 80 • 11-5 2-1 Pac-12

		Total	3-Ptr		Rel	oour	ıds							
##	Player	FG-FGA	FG-FGA	FT-FTA	Off	Def	Tot	PF	TP	Α	TO	Blk	Stl	Min
25	Boatwright, Bennie	6-15	3-6	0-0	2	5	7	3	15	2	2	1	2	23
31	Rakocevic, Nick	8-11	0-0	3-3	4	3	7	3	19	0	0	1	0	26
11	McLaughlin, Jordan	1-5	0-2	4-5	1	1	2	1	6	8	1	0	1	27
2	Mathews, Jonah	1-6	0-4	1-2	0	0	0	0	3	1	3	0	2	20
30	Stewart, Elijah	3-9	0-3	0-1	2	5	7	0	6	3	0	0	0	26
0	Aaron, Shaqquan	2-5	1-2	0-2	0	3	3	1	5	3	1	0	0	20
1	Usher, Jordan	6-7	2-3	0-1	0	2	2	2	14	1	2	0	4	19
21	Karis, Kurt	0-0	0-0	0-0	0	0	0	0	0	0	0	0	0	2
3	Henderson, Harrison	0-1	0-0	0-0	0	1	1	1	0	0	1	0	0	4
34	Uyaelunmo, Victor	1-1	0-0	0-0	0	0	0	1	2	0	0	0	0	4
4	Metu, Chimezie	2-3	0-0	2-3	1	3	4	2	6	0	1	0	1	11
5	Thornton, Derryck	0-2	0-1	4-4	0	0	0	2	4	2	0	0	1	18
	Team				1	2	3							
	Totals	30-65	6-21	14-21	11	25	36	16	80	20	11	2	11	200

FG % 1st Half: 15-34 44.1% 2nd half: 15-31 48.4% Game: 30-65 46.2% 3FG % 1st Half: 4-13 30.8% 2nd half: 2-8 25.0% Game: 6-21 28.6% FT % 1st Half: 7-8 87.5% 2nd half: 7-13 53.8% Game: 14-21 66.7%

## California 62 • 7-8,1-1 Pac-12

			Total	3-Ptr		Rel	oour	ıds							
**	Player		FG-FGA	FG-FGA	FT-FTA	Off	Def	Tot	PF	TP	Α	TO	Blk	Stl	Min
10	Sueing, Justice	f	6-16	1-4	2-3	4	5	9	3	15	3	2	1	3	32
24	Lee, Marcus	f	5-8	0-0	0-0	3	5	8	4	10	2	5	2	0	27
22	Okoroh, Kingsley	С	2-6	0-0	0-0	1	3	4	3	4	1	1	0	0	26
1	McNeill, Darius	g	2-8	2-5	0-0	1	3	4	1	6	2	4	0	2	31
14	Coleman, Don	g	1-8	1-4	1-2	0	1	1	3	4	0	2	0	0	30
12	McCullough, Austin		0-0	0-0	0-0	0	0	0	0	0	0	1	0	0	1
15	Davis, Roman		2-5	1-2	0-0	1	1	2	1	5	0	1	0	0	9
2	Harris-Dyson, Juhwan		3-4	0-0	4-5	2	2	4	1	10	3	2	0	1	20
21	Hamilton, Nick		0-0	0-0	0-0	0	1	1	1	0	0	3	0	0	6
25	Winston, Deschon		2-3	2-2	0-0	0	0	0	1	6	2	0	0	0	6
34	Anticevich, Grant		0-0	0-0	0-0	0	1	1	0	0	0	1	0	0	9
42	Welle, Cole		0-0	0-0	2-2	0	0	0	1	2	0	0	0	0	3
	Team					0	3	3							
	Totals		23-58	7-17	9-12	12	25	37	19	62	13	22	3	6	200

FG % 1st Half: 8-26 30.8% 2nd half: 15-32 46.9% Game: 23-58 39.7% 37G % 1st Half: 2-8 25.0% 2nd half: 5-9 55.6% Game: 7-17 41.2% FT % 1st Half: 2-2 10.00 2nd half: 7-10 70.0% Game: 9-12 75.0% Deadball Rebounds 1,1

Officials: John Higgins, Tommy Nunez, Nate Harris Technical fouls: USC-None. California-None. Attendance: 6915

Score by periods	1st	2nd	Total
USC	41	39	80
California	20	42	62

Last FG - USC 2nd-00:30, CAL 2nd-00:26. Largest lead - USC by 30 2nd-05:51, CAL by 2 1st-18:12. USC led for 36:55, CAL led for 01:17. Game was tied for 01:48.

#### **GAME 16: UCLA 107, CALIFORNIA 84** Jan. 6, 2018 - Berkeley, Calif.

## UCLA 107 • 12-4,3-1 Pac-12

			Total	3-Ptr		Rel	boun	ids							
##	Player		FG-FGA	FG-FGA	FT-FTA	Off	Def	Tot	PF	TP	Α	TO	Blk	Stl	Min
14	Goloman, Gyorgy	f	2-2	1-1	4-4	0	2	2	5	9	1	0	3	1	16
40	Welsh, Thomas	2	6-9	4-6	3-4	4	10	14	1	19	2	1	1	0	31
13	Wilkes, Kris	9	5-10	4-6	2-4	1	2	3	4	16	4	1	1	0	28
23	Ali, Prince	9	5-10	1-4	4-5	0	1	1	2	15	2	2	0	1	23
3	Holiday, Aaron	9	6-10	3-5	6-8	0	3	3	2	21	5	4	0	1	35
0	Olesinski, Alex		4-5	3-4	3-3	1	5	6	3	14	0	0	2	0	22
21	Wulff, Alec		0-0	0-0	0-0	0	0	0	0	0	0	0	0	0	2
34	Okwarabizie, Ikenna		0-0	0-0	0-0	0	0	0	1	0	0	0	0	0	3
4	Hands, Jaylen		3-6	1-3	4-5	0	2	2	1	11	8	1	0	3	26
5	Smith, Chris		1-3	0-1	0-0	0	2	2	3	2	0	1	0	0	14
	Team					2	0	2				2			
	Totals		32-55	17-30	26-33	8	27	35	22	107	22	12	7	6	200

FG % 1st Half: 18-35 51.4% 2nd half: 14-20 70.0% Game: 32-55 58.2% 3FG % 1st Half: 8-19 42.1% 2nd half: 9-11 81.8% Game: 17-30 55.7% FT % 1st Half: 10-13 76.5% 2nd half: 16-20 80.0% Game: 26-33 78.8%

California 84 • 7-9,1-2 Pac-12

			rotai	3-PLF		. Rei	Jour	ius .							
##	Player		FG-FGA	FG-FGA	FT-FTA	Off	Def	Tot	PF	TP	Α	TO	Blk	Stl	Min
10	Sueing, Justice	f	8-13	4-8	2-4	1	6	7	1	22	2	2	0	0	37
24	Lee, Marcus	f	8-14	0-0	3-5	11	4	15	3	19	1	3	1	1	34
1	McNeill, Darius	g	4-9	3-6	1-2	0	0	0	4	12	4	1	1	0	26
14	Coleman, Don	g	4-15	1-5	7-7	2	0	2	4	16	2	0	0	2	33
2	Harris-Dyson, Juhwan	g	5-9	0-1	0-2	1	1	2	4	10	2	2	0	2	20
15	Davis, Roman		0-2	0-0	1-4	2	1	3	4	1	1	2	0	0	7
21	Hamilton, Nick		0-1	0-0	0-0	1	2	3	4	0	2	0	0	0	8
22	Okoroh, Kingsley		0-3	0-0	2-2	1	3	4	1	2	1	0	0	0	23
25	Winston, Deschon		0-3	0-1	0-0	0	1	1	1	0	0	0	0	0	9
34	Anticevich, Grant		1-4	0-1	0-0	1	0	1	0	2	0	0	0	0	3
	Team					1	1	2				1			
	Totals		30-73	8-22	16-26	21	19	40	26	84	15	11	2	5	200

FG % 1st Half: 11-43 25.6% 2nd half: 19-30 63.3% Game: 30-73 41.1% 3FG % 1st Half: 2-11 18.2% 2nd half: 6-11 54.5% Game: 8-22 36.4% FT % 1st Half: 9-16 56.3% 2nd half: 7-10 70.0% Game: 16-26 61.5%

Officials: Gregory Nixon, Larry Spaulding, Glen Mayberry Technical fouls: UCLA-Okwarabizie, Ikenna. California-Lee, Marcus. Attendance: 8888

Score by periods	1st	2nd	Total
UCLA	54	53	107
California	33	51	84

Last FG - UCLA 2nd-00:35, CAL 2nd-00:12. Largest lead - UCLA by 26 2nd-01:24, CAL by 2 1st-19:06. UCLA led for 38:59. CAL led for 00:07. Game was tied for 00:54.

Off 2nd Fast T/O Chance Break 17 17 17 13 22 4

Score tied - 0 times. Lead changed - 1 time.

## **GAME 17: WASHINGTON 66, CALIFORNIA 56**

Jan. 11, 2018 -- Seattle, Wash.

#### California 56 • 7-10, 1-3

			Lotal	3-Ptr		Rei	ooun	ds							
##	Player		FG-FGA	FG-FGA	FT-FTA	Off	Def	Tot	PF	TP	Α	TO	Blk	Stl	Min
10	Sueing, Justice	f	11-16	4-5	1-2	3	5	8	1	27	0	4	0	2	37
24	Lee, Marcus	f	4-5	0-0	0-0	1	1	2	4	8	1	1	0	2	17
01	McNeill, Darius	g	4-11	1-6	0-1	1	0	1	2	9	1	4	0	0	40
02	Harris-Dyson, Juhwan	g	2-10	0-1	2-7	2	5	7	3	6	3	3	1	5	30
14	Coleman, Don	g	0-4	0-1	4-7	1	1	2	5	4	2	1	0	2	14
12	McCullough, Austin		0-0	0-0	0-0	0	0	0	1	0	0	0	0	0	9
21	Hamilton, Nick		0-0	0-0	0-0	0	1	1	1	0	0	2	0	0	14
22	Okoroh, Kingsley		1-5	0-0	0-0	0	3	3	3	2	1	2	1	0	27
25	Winston, Deschon		0-1	0-1	0-0	0	1	1	0	0	1	0	0	0	8
34	Anticevich, Grant		0-0	0-0	0-0	0	1	1	0	0	0	1	0	0	3
	Team					2	0	2							
	Totals		22-52	5-1/	7-17	10	1 0	28	20	56	٥	1.0	2	11	100

FG % 1st Half: 11-26 42.3% 2nd half: 11-26 42.3% Game: 22-52 42.3% 3FG % 1st Half: 2-7 28.6% 2nd half: 3-7 42.9% Game: 5-14 35.7% FT % 1st Half: 0-2 0.0% 2nd half: 7-15 46.7% Game: 7-17 41.2%

## Washington 66 ● 13-4, 3-1

		Total	3-Ptr		Rel	oour	ıds							
##	Player	FG-FGA	FG-FGA	FT-FTA	Off	Def	Tot	PF	TP	Α	TO	Blk	Stl	Min
15	Dickerson, Noah f	4-7	0-0	4-4	3	3	6	3	12	0	2	0	0	22
33	Timmins, Sam f	0-0	0-0	0-2	1	5	6	2	0	0	2	1	0	25
01	Crisp, David g	3-9	2-4	2-2	1	2	3	2	10	3	3	0	1	34
04	Thybulle, Matisse g	2-5	1-4	1-2	0	2	2	4	6	3	3	2	2	24
05	Nowell, Jaylen g	6-9	2-3	6-8	0	5	5	3	20	2	6	0	2	33
11	Carter, Nahziah	4-6	2-3	0-0	0	1	1	2	10	1	1	0	0	14
13	Wright, Hameir	1-3	0-1	0-1	0	4	4	1	2	4	2	1	1	23
14	Carter III, Michael	1-4	1-3	0-0	0	1	1	0	3	1	1	1	1	16
22	Green, Dominic	1-1	1-1	0-0	0	0	0	0	3	0	0	0	0	6
23	Johnson, Carlos	0-0	0-0	0-0	0	0	0	0	0	0	0	0	0	3
	Team				0	0	0							
	Totals	22-44	9-19	13-19	5	23	28	17	66	14	20	5	7	200

FG % 1st Half: 10-24 41.7% 2nd half: 12-20 60.0% Game: 22-44 50.0% 3F6 % 1st Half: 5-13 38.5% 2nd half: 4-6 66.7% Game: 9-19 47.4% FT% 1st Half: 3-6 50.0% 2nd half: 10-13 76.9% Game: 13-19 68.0% 2nd half: 10-13 76.9% 2nd

Officials: Mike Reed, Deron White, Tom Nally Technical fouls: California-Coleman, Don. Washington-None. Attendance: 5804

Score by periods	1st	2nd	Total
California	24	32	56
Washington	28	38	66

Last FG - CAL 2nd-00:19, UW 2nd-02:03. Largest lead - CAL by 3 1st-17:27, UW by 16 2nd-07:01. CAL led for 05:14. UW led for 29:30. Game was tied for 05:16.

	In	Off	2nd	Fast	
Points	Paint	T/O	Chance	Break	Bench
CAL	32	21	10	6	2
UW	16	21	13	5	18

Score tied - 3 times. Lead changed - 6 times.

## **GAME 18: WASHINGTON STATE 78, CALIFORNIA 53**

Jan. 13, 2018 -- Pullman, Wash.

#### California 53 • 7-11, 1-4

			Total	3-Ptr		Rel	oour	ıds							
##	Player		FG-FGA	FG-FGA	FT-FTA	Off	Def	Tot	PF	TP	Α	TO	Blk	Stl	Min
10	Sueing, Justice	f	6-16	2-9	0-0	3	5	8	5	14	2	5	1	4	36
24	Lee, Marcus	f	3-10	0-0	0-0	4	3	7	2	6	0	1	0	2	26
1	McNeill, Darius	9	3-13	2-9	0-0	1	5	6	1	8	1	0	0	1	36
14	Coleman, Don	9	3-8	0-1	4-4	1	0	1	2	10	2	2	0	0	32
2	Harris-Dyson, Juhwan	9	4-11	0-2	2-4	7	4	11	1	10	1	3	0	1	25
12	McCullough, Austin		0-0	0-0	0-0	0	0	0	1	0	0	1	0	0	1
15	Davis, Roman		0-0	0-0	0-0	0	1	1	1	0	0	0	0	0	5
21	Hamilton, Nick		2-4	0-1	1-1	1	2	3	2	5	0	1	0	1	19
22	Okoroh, Kingsley		0-1	0-0	0-0	0	0	0	0	0	0	0	0	0	7
25	Winston, Deschon		0-2	0-2	0-0	0	0	0	1	0	0	0	0	0	6
34	Anticevich, Grant		0-1	0-0	0-0	0	0	0	0	0	0	0	0	0	4
42	Welle, Cole		0-0	0-0	0-0	0	0	0	0	0	0	0	0	0	3
_	Team	$\perp$				2	1	3				1			
	Totals	T	21-66	4-24	7-9	19	21	40	16	53	6	14	1	9	200

FG % 1st Half: 11-33 33.3% 2nd half: 10-33 30.3% Game: 21-66 31.8% 3F6 % 1st Half: 1-11 9.1% 2nd half: 3-13 23.1% Game: 4-24 16.7% FT% 1st Half: 2-3 66.7% 2nd half: 5-6 83.3% Game: 7-9 77.8%

#### Washington State 78 • 9-8, 1-4

		Total	3-Ptr		Rel	oour	ıds							
**	Player	FG-FGA	FG-FGA	FT-FTA	Off	Def	Tot	PF	TP	Α	TO	Blk	Stl	Min
03	Franks,Robert f	11-17	10-13	2-3	0	5	5	1	34	1	2	0	0	36
40	Hinson,Kwinton f	3-5	1-3	0-0	1	6	7	0	7	6	1	0	0	26
43	Bernstine, Drick	5-9	0-0	0-1	1	5	6	2	10	9	1	2	1	36
04	Daniels, Viont'e	2-5	1-4	0-0	0	0	0	3	5	1	2	0	1	29
22	Flynn, Malachi g	5-11	2-6	2-2	0	3	3	1	14	3	4	0	3	37
01	Ergas,Jamar	0-0	0-0	0-0	0	0	0	0	0	0	0	0	0	1
05	Acquaah,Milan	1-1	0-0	1-1	0	0	0	2	3	1	3	0	0	12
12	Shpreyregin, Steven	0-0	0-0	0-0	0	0	0	0	0	0	0	0	0	2
13	Pollard,Jeff	1-1	0-0	0-0	0	3	3	1	2	0	1	0	0	7
25	Chidom,Arinze	0-0	0-0	0-0	0	1	1	0	0	0	0	0	0	1
32	Cooper, Davante	0-0	0-0	0-0	0	0	0	0	0	0	0	0	0	0+
35	Skaggs,Carter	1-2	1-2	0-0	0	0	0	1	3	1	0	0	0	13
	Team				1	3	4				1			
	Totals	29-51	15-28	5-7	3	26	29	11	78	22	15	2	5	200

FG % 1st Half: 11-26 42.3% 2nd half: 18-25 72.0% Game: 29-51 56.9% 3FG % 1st Half: 5-14 35.7% 2nd half: 10-14 71.4% Game: 15-28 53.6% FT % 1st Half: 3-4 75.0% 2nd half: 2-3 66.7% Game: 5-7 71.4%

Officials: Randy McCall, Tony Padilla, Ken Ditty Technical fouls: California-None. Washington State-None. Attendance: 3178

Score by periods	1st	2nd	Total
California	25	28	53
Washington State	30	48	78

Last FG - CAL 2nd-03:57, WSUC 2nd-00:43. Largest lead - CAL by 6 1st-16:53, WSUC by 25 2nd-00:43. CAL led for 05:49. WSUC led for 32:19. Game was tied for 01:52.

| In Off 2nd F | Points Paint T/O Chance Br | CAL 30 14 8 | WSUC 22 21 2

#### **GAME 19: ARIZONA 79, CALIFORNIA 58**

Jan. 17, 2018 -- Berkeley, Calif.

#### Arizona 79 • 15-4,5-1 Pac-12

			TOLAI	3-PLF		Rei	Jouri	us .							
##	Player		FG-FGA	FG-FGA	FT-FTA	Off	Def	Tot	PF	TP	Α	TO	Blk	Stl	Min
13	Ayton, Deandre	f	9-11	0-0	2-5	2	9	11	3	20	1	2	2	1	31
14	Ristic, Dusan	С	5-9	0-0	0-1	2	3	5	1	10	1	3	0	0	26
0	Jackson-Cartwright,P	g	5-7	4-6	0-1	0	2	2	4	14	6	3	1	0	29
3	Smith, Dylan	g	5-5	4-4	0-0	1	3	4	4	14	3	2	1	1	27
35	Trier, Allonzo	g	5-10	2-6	3-4	0	1	1	0	15	4	3	0	0	33
11	Lee, Ira		0-0	0-0	0-0	2	2	4	5	0	1	1	0	0	9
23	Barcello, Alex		0-1	0-0	0-0	0	0	0	0	0	0	0	0	0	3
24	Akot, Emmanuel		1-2	1-1	0-0	1	0	1	2	3	2	3	0	1	15
25	Pinder, Keanu		1-1	0-0	0-0	1	4	5	4	2	0	1	0	0	11
5	Randolph, Brandon		0-4	0-2	1-2	1	0	1	1	1	2	1	0	0	16
	Team					1	1	2				2			
	Totals		31-50	11-19	6-13	11	25	36	24	79	20	21	4	3	200

FG % 1st Half: 14-20 70.0% 2nd half: 17-30 56.7% Game: 31-50 62.0% FG % 1st Half: 7-10 70.0% 2nd half: 4-9 44.4% Game: 11-9 57.9% FT % 1st Half: 1-5 20.0% 2nd half: 5-8 62.5% Game: 6-13 46.2% Deadba Rebound 3

#### California 58 • 7-12,1-5 Pac-12

			Total	3-Ptr		Rel	boun	ds							
##	Player		FG-FGA	FG-FGA	FT-FTA	Off	Def	Tot	PF	TP	Α	TO	Blk	Stl	Min
10	Sueing, Justice	f	6-17	0-6	7-14	3	6	9	1	19	1	1	1	2	37
24	Lee, Marcus	f	2-7	0-0	0-0	0	2	2	3	4	1	2	2	3	31
1	McNeill, Darius	g	1-5	1-4	0-0	0	0	0	3	3	1	3	0	2	31
14	Coleman, Don	g	3-13	0-2	5-6	0	0	0	3	11	1	3	0	3	32
2	Harris-Dyson, Juhwan	g	0-1	0-0	5-6	2	1	3	2	5	0	3	0	3	21
15	Davis, Roman		0-0	0-0	0-0	0	1	1	0	0	0	0	0	0	3
21	Hamilton, Nick		0-0	0-0	0-0	0	0	0	1	0	0	0	0	0	6
22	Okoroh, Kingsley		3-4	0-0	4-4	2	1	3	4	10	2	0	2	1	28
25	Winston, Deschon		3-4	0-1	0-0	1	1	2	2	6	1	1	0	0	11
	Team					2	0	2				1			
	Totals		18-51	1-13	21-30	10	12	22	19	58	7	14	5	14	200

FG % 1st Half: 10-29 34.5% 2nd half: 8-22 36.4% Game: 18-51 35.3% 3FG % 1st Half: 1-9 11.1% 2nd half: 0-4 0.0% Game: 1-13 7.7% FT % 1st Half: 5-6 83.3% 2nd half: 16-24 66.7% Game: 21-30 70.0%

Officials: Tom O'Neill, Marques Pettigrew, Scott Brown Technical fouls: Arizona-Ayton, Deandre. California-Coleman, Don. Attendance: 7721

Score by periods	1st	2nd	Total
Arizona	36	43	79
California	26	32	58

Last FG - ARIZ 2nd-00:14, CAL 2nd-01:17. Largest lead - ARIZ by 26 2nd-04:05, CAL by 6 1st-18:19. ARIZ led for 30:45. CAL led for 08:42. Game was tied for 00:33.

Points ARIZ CAL	In Paint 28 30	Off T/O 10 17	2nd Chance 9 12	Fast Break 5 6	Bench 6 16
-----------------------	-------------------------	------------------------	--------------------------	-------------------------	------------------

## **GAME 20: ARIZONA STATE 81, CALIFORNIA 73**

Jan. 20, 2018 -- Berkeley, Calif.

#### Arizona St. 81 • 15-4,3-4 Pac-12

		Total	3-PLF		. Kei	oour	ius ,							
##	Player	FG-FGA	FG-FGA	FT-FTA	Off	Def	Tot	PF	TP	Α	TO	Blk	Stl	Min
10	Shibel, Vitaliy f	3-3	2-2	0-0	0	3	3	4	8	0	1	0	1	14
23	White, Romello f	2-5	0-0	2-2	1	3	4	5	6	0	0	1	1	21
0	Holder, Tra g	4-11	1-4	4-5	0	3	3	0	13	4	1	0	0	35
11	Evans II, Shannon g	3-8	2-4	2-2	0	3	3	1	10	5	2	0	0	32
44	Justice, Kodi g	1-6	1-5	0-0	0	1	1	0	3	2	2	0	0	25
1	Martin, Remy	4-7	2-2	3-4	0	1	1	1	13	3	1	0	0	18
14	Lawrence, Kimani	3-4	0-0	1-1	1	1	2	1	7	0	0	0	0	11
3	Mitchell, Mickey	5-9	2-4	0-0	2	9	11	2	12	1	2	2	0	25
35	Lake, De'Quon	4-8	0-0	1-2	3	4	7	5	9	0	2	2	0	19
	Team				2	2	4				1			
	Totals	29-61	10-21	13-16	9	30	39	19	81	15	12	5	2	200

#### California 73 • 7-13,1-6 Pac-12

			lotai	3-Ptr		. Kei	ooun	ias .							
##	Player		FG-FGA	FG-FGA	FT-FTA	Off	Def	Tot	PF	TP	Α	TO	Blk	Stl	Min
10	Sueing, Justice	f	4-11	1-4	3-3	0	5	5	3	12	3	1	0	1	28
24	Lee, Marcus	f	10-13	0-0	3-10	2	6	8	2	23	3	2	3	0	38
22	Okoroh, Kingsley	С	1-4	0-0	0-0	0	1	1	4	2	1	1	2	0	26
1	McNeill, Darius	g	5-13	4-9	2-3	1	3	4	3	16	1	0	2	0	38
2	Harris-Dyson, Juhwan	g	4-6	0-0	2-4	2	2	4	5	10	2	1	0	1	26
14	Coleman, Don		4-11	0-2	2-2	1	3	4	2	10	2	2	0	1	29
15	Davis, Roman		0-1	0-0	0-0	0	1	1	0	0	0	0	0	0	4
21	Hamilton, Nick		0-1	0-1	0-0	0	0	0	1	0	1	0	0	0	8
25	Winston, Deschon		0-0	0-0	0-0	0	0	0	0	0	0	1	0	0	3
	Team					1	2	3				1			
	Totals		28-60	5-16	12-22	7	23	30	20	73	13	9	7	3	200

FG % 1st Half: 12-31 38.7% 2nd half: 16-29 55.2% Game: 28-60 46.7% 3FG % 1st Half: 2-9 22.2% 2nd half: 3-7 42.9% Game: 5-16 31.3% FT % 1st Half: 4-7 57.1% 2nd half: 8-15 53.3% Game: 12-22 54.5%

Officials: Dick Cartmell, Deldre Carr, Kelly Pfeifer Technical fouls: Arizona St.-White, Romello. California-Lee, Marcus. Attendance: 8107

Score by periods	1st	2nd	Total
Arizona St.	41	40	81
California	30	43	73

Last FG - ASU 2nd-01:29, CAL 2nd-00:01. Largest lead - ASU by 16 1st-03:40, CAL by 3 1st-16:57. ASU led for 31:45. CAL led for 05:52. Game was tied for 02:23.

 Off T/O
 2nd Chance
 Fast Break Break 9
 Bench 41

 9
 7
 41

 9
 7
 15

## **GAME 21: UCLA 70, CALIFORNIA 57**

Jan. 25, 2018 -- Los Angeles, Calif.

#### California 57 • 7-14, 1-7

			Total	3-Ptr		Rel	oun	ds .							
##	Player		FG-FGA	FG-FGA	FT-FTA	Off	Def	Tot	PF	TP	Α	TO	Blk	Stl	Min
10	Sueing, Justice	f	8-17	4-9	4-7	2	6	8	2	24	2	4	0	0	39
24	Lee, Marcus	f	6-12	0-0	1-1	5	3	8	3	13	1	1	0	0	30
22	Okoroh, Kingsley	С	1-6	0-0	1-3	8	6	14	5	3	1	1	0	0	34
01	McNeill, Darius	g	2-16	0-6	3-4	0	2	2	3	7	5	3	0	1	39
02	Harris-Dyson, Juhwan	g	3-4	0-0	0-1	3	1	4	3	6	0	2	0	1	22
15	Davis, Roman		0-1	0-0	0-0	0	1	1	0	0	1	1	0	0	2
21	Hamilton, Nick		2-6	0-1	0-0	1	2	3	4	4	1	2	0	2	30
25	Winston, Deschon		0-0	0-0	0-0	0	1	1	1	0	0	1	0	0	2
42	Welle, Cole		0-0	0-0	0-0	0	0	0	1	0	0	0	0	0	2
	Team					0	0	0							
	Totals		22-62	4-16	9-16	19	22	41	22	57	11	15	0	4	200

#### UCLA 70 • 14-7, 5-4

		Total	3-Ptr		Rel	bour	ıds							
##	Player	FG-FGA	FG-FGA	FT-FTA	Off	Def	Tot	PF	TP	Α	TO	Blk	Stl	Min
40	Welsh, Thomas	3-10	1-5	0-0	0	5	5	1	7	1	0	1	1	26
03	Holiday, Aaron	5-8	2-3	9-10	0	4	4	2	21	6	3	0	1	40
04	Hands, Jaylen	4-12	0-3	6-8	4	2	6	3	14	1	1	0	0	32
13	Wilkes, Kris	2-8	1-5	5-6	2	5	7	4	10	2	1	0	0	22
23	Ali, Prince	1-3	1-2	2-2	0	5	5	3	5	2	0	0	1	23
00	Olesinski, Alex	0-0	0-0	2-4	2	1	3	1	2	0	1	0	1	16
05	Smith, Chris	4-5	0-1	1-1	0	0	0	0	9	1	2	0	2	14
14	Goloman, Gyorgy	1-2	0-1	0-1	1	3	4	3	2	3	2	1	1	27
	Team				0	0	0				1			
	Totals	20-48	5-20	25-32	9	25	34	17	70	16	11	2	7	200

FG % 1st Half: 12-25 48.0% 2nd half: 8-23 34.8% Game: 20-48 41.7% 3FG % 1st Half: 2-9 22.2% 2nd half: 3-11 27.3% Game: 5-20 25.0% FT % 1st Half: 12-18 66.7% 2nd half: 13-14 92.9% Game: 25-32 78.1%

Officials: Verne Harris, Larry Spaulding, Jim Schipper Technical fouls: California-None. UCLA-None. Attendance: 8028

Score by periods	1st	2nd	Total
California	31	26	57
UCLA	38	32	70

Last FG - CAL 2nd-00:05, UCLA 2nd-00:11. Largest lead - CAL by 13 1st-09:50, UCLA by 15 2nd-00:11. CAL led for 13:48. UCLA led for 21:36. Game was tied for 04:36.

	In	Off	2nd	Fast	
Points	Paint	T/O	Chance	Break	Bench
CAL	32	15	20	4	4
UCLA	24	18	6	4	13

#### **GAME 22: USC 77, CALIFORNIA 59** Jan. 28, 2018 -- Los Angeles, Calif.

#### California 59 • 7-15, 1-8

			Total	3-Ptr		Rel	oour	ıds							
##	Player		FG-FGA	FG-FGA	FT-FTA	Off	Def	Tot	PF	TP	Α	TO	Blk	StI	Min
10	Sueing, Justice	f	5-11	2-6	2-2	2	3	5	1	14	1	2	1	3	36
24	Lee, Marcus	f	10-14	0-0	3-4	4	8	12	4	23	1	5	2	1	38
22	Okoroh, Kingsley	С	2-5	0-0	0-0	0	3	3	3	4	0	1	1	0	24
01	McNeill, Darius	g	4-13	2-7	3-3	0	5	5	2	13	3	7	1	1	39
02	Harris-Dyson, Juhwan	g	0-4	0-1	1-2	0	0	0	2	1	1	2	0	1	22
15	Davis, Roman		0-1	0-0	0-0	0	4	4	2	0	0	0	1	0	10
21	Hamilton, Nick		1-5	0-1	0-0	1	2	3	0	2	4	1	0	0	23
25	Winston, Deschon		0-2	0-2	0-0	0	0	0	0	0	0	1	0	0	5
34	Anticevich, Grant		0-0	0-0	2-3	2	0	2	0	2	0	0	0	0	1
42	Welle, Cole		0-2	0-0	0-0	2	0	2	0	0	0	0	1	0	2
	Team					3	1	4				1			
	Totals		22-57	4-17	11-14	14	26	40	14	59	10	20	7	6	200

FG % 1st Half: 11-23 47.8% 2nd half: 11-34 32.4% Game: 22-57 38.6% 3FG % 1st Half: 4-9 44.4% 2nd half: 0-8 0.0% Game: 4-17 23.5% FT % 1st Half: 3-4 75.0% 2nd half: 8-10 80.0% Game: 11-14 78.5%

#### USC 77 • 17-6, 8-2

			Total	3-Ptr		Rel	ooun	ds .							
##	Player		FG-FGA	FG-FGA	FT-FTA	Off	Def	Tot	PF	TP	Α	TO	Blk	StI	Min
04	Metu, Chimezie	f	4-13	0-1	1-1	1	7	8	4	9	1	0	1	1	31
31	Rakocevic, Nick	f	3-3	0-0	0-0	1	2	3	3	6	0	1	2	1	23
00	Aaron, Shaqquan	g	3-7	0-2	0-0	0	1	1	1	6	0	4	1	2	19
11	McLaughlin, Jordan	g	3-7	1-2	2-2	2	3	5	0	9	10	4	0	3	32
30	Stewart, Elijah	g	4-9	4-8	4-4	1	2	3	2	16	1	0	1	0	28
01	Usher, Jordan		1-6	1-3	0-0	3	5	8	3	3	3	1	0	1	15
02	Mathews, Jonah		6-8	4-5	0-2	1	1	2	0	16	1	0	0	0	24
03	Henderson, Harrison		0-1	0-0	0-0	0	0	0	2	0	0	0	0	0	2
05	Thornton, Derryck		2-6	0-0	4-4	1	0	1	1	8	1	0	0	2	19
12	Fleming, Devin		1-1	0-0	0-0	0	1	1	0	2	0	0	0	0	1
13	O'Bannon, Charles Jr		0-1	0-0	0-0	0	0	0	0	0	0	0	0	0	3
21	Karis, Kurt		0-0	0-0	0-0	0	0	0	0	0	0	0	0	0	1
34	Uyaelunmo, Victor		1-1	0-0	0-0	0	1	1	0	2	0	0	1	0	2
	Team					1	1	2							
	Totals		28-63	10-21	11-13	11	24	35	16	77	17	10	6	10	200

FG % 1st Half: 11-34 32.4% 2nd half: 17-29 58.6% Game: 28-63 44.4% 3FG % 1st Half: 2-8 25.0% 2nd half: 8-13 61.5% Game: 10-21 47.6% FT% 1st Half: 7-8 87.5% 2nd half: 4-5 80.0% Game: 11-13 84.0%

Officials: John Higgins, Eric Curry, Kelly Pfeifer Technical fouls: California-None. USC-Metu, Chimezie. Attendance: 6144

Score by periods	1st	2nd	Total
California	29	30	59
USC	31	46	77

Last FG - CAL 2nd-01:43, USC 2nd-00:49. Largest lead - CAL by 8 1st-11:28, USC by 22 2nd-02:01. CAL led for 10:14. USC led for 27:17. Game was tied for 02:29.

Off 2nd Fast T/O Chance Break Bench 13 11 7 4 24 4 16 31

Score tied - 2 times. Lead changed - 7 times.

## **GAME 23: OREGON 66, CALIFORNIA 53**

Feb. 1, 2018 -- Berkeley, Calif.

#### Oregon 66 • 15-7,5-4 Pac-12

		Total	3-Ptr		Rel	bour	ıds							
##	Player	FG-FGA	FG-FGA	FT-FTA	Off	Def	Tot	PF	TP	Α	TO	Blk	Stl	Min
0	Brown, Troy f	5-6	2-2	4-8	1	4	5	4	16	3	3	1	3	34
1	Wooten, Kenny f	1-3	0-0	1-4	0	1	1	2	3	0	1	3	0	14
22	McIntosh, Mikyle f	2-7	0-2	9-9	1	10	11	4	13	3	1	0	1	33
3	Pritchard, Payton g	2-7	1-4	0-0	1	5	6	3	5	4	3	0	4	33
5	Brown, Elijah	6-8	3-4	0-0	0	3	3	1	15	1	4	0	1	28
10	Bailey Jr., Victor	3-4	2-3	1-2	0	1	1	0	9	0	2	0	0	20
11	Smith, Keith	0-0	0-0	0-0	1	0	1	0	0	2	1	0	0	7
13	White, Paul	2-3	0-0	1-2	0	1	1	3	5	1	1	1	1	27
24	Kigab, Abu	0-0	0-0	0-0	0	0	0	0	0	0	0	0	0	4
	Team				0	2	2				1			
	Totals	21-38	8-15	16-25	4	27	31	17	66	14	17	5	10	200

FG % 1st Half: 12-19 63.2% 2nd half: 9-19 47.4% Game: 21-38 55.3% 3FG % 1st Half: 5-9 55.6% 2nd half: 3-6 50.0% Game: 8-15 53.3% FT % 1st Half: 5-11 45.5% 2nd half: 11-14 78.6% Game: 16-25 64.0% Deadball Rebounds

#### California 53 • 7-16,1-9 Pac-12

			Total	3-Ptr		Rel	ooun	ıds							
##	Player		FG-FGA	FG-FGA	FT-FTA	Off	Def	Tot	PF	TP	Α	TO	Blk	Stl	Min
10	Sueing, Justice	f	4-10	2-6	2-2	2	1	3	3	12	2	1	0	0	28
24	Lee, Marcus	f	2-7	0-0	1-2	3	2	5	5	5	0	3	0	0	23
22	Okoroh, Kingsley	С	2-5	0-0	1-1	2	6	8	5	5	0	2	2	0	21
1	McNeill, Darius	g	3-16	0-8	0-0	0	1	1	1	6	5	2	0	2	39
2	Harris-Dyson, Juhwan	g	2-4	0-0	0-1	1	1	2	1	4	1	3	0	1	21
14	Coleman, Don		5-11	2-3	4-8	3	2	5	2	16	1	1	0	2	34
15	Davis, Roman		1-2	0-0	0-2	0	1	1	1	2	0	1	0	0	10
21	Hamilton, Nick		0-2	0-0	0-0	1	3	4	1	0	0	1	0	1	14
42	Welle, Cole		1-3	0-0	1-4	5	0	5	3	3	0	0	0	0	10
	Team					2	0	2				2			
	Totals		20-60	4-17	9-20	19	17	36	22	53	9	16	2	6	200

FG % 1st Half: 11-28 39.3% 2nd half: 9-32 28.1% Game: 20-60 33.3% 3FG % 1st Half: 2-7 28.6% 2nd half: 2-10 20.0% Game: 4-17 23.5% FT % 1st Half: 2-8 25.0% 2nd half: 7-12 58.3% Game: 9-20 45.0%

Officials: Chris Rastatter, Deldre Carr, Glen Mayberry Technical fouls: Oregon-None. California-None. Attendance: 7531

Score by periods	1st	2nd	Total
Oregon	34	32	66
California	26	27	53

Last FG - ORE 2nd-00:30, CAL 2nd-01:52. Largest lead - ORE by 15 1st-03:48, CAL None. ORE led for 39:35. CAL led for 00:00. Game was tied for 00:25.

	In	Off	2nd	Fast	
Points	Paint	T/O	Chance	Break	Bench
ORE	22	11	6	6	14
CAL	28	14	7	8	21

Score tied - 0 times. Lead changed - 0 times.

#### **GAME 24: CALIFORNIA 74, OREGON STATE 70** Feb. 3, 2018 -- Berkeley, Calif.

#### Oregon St. 70 • 11-11,3-7 Pac-12

			Total	3-Ptr		Rel	ooun	ıds							
##	Player		FG-FGA	FG-FGA	FT-FTA	Off	Def	Tot	PF	TP	Α	TO	Blk	Stl	Min
12	Eubanks, Drew	f	3-6	0-0	7-10	1	7	8	3	13	0	3	3	0	34
3	Tinkle, Tres	f	4-12	1-5	10-10	0	4	4	4	19	1	1	1	1	34
32	Berger, Seth	f	1-3	0-0	0-0	2	0	2	4	2	1	0	0	2	24
1	Thompson Jr, Stephen	g	9-13	3-5	3-4	1	3	4	4	24	1	2	0	2	39
5	Thompson, Ethan	g	4-11	1-4	1-3	2	1	3	4	10	6	2	0	0	36
11	Reichle, Zach		0-2	0-2	0-0	0	2	2	2	0	2	1	0	1	10
2	Stacy, Ronnie		0-0	0-0	0-0	0	0	0	1	0	0	1	0	0	4
23	Rakocevic, Gligorije		1-1	0-0	0-1	0	1	1	4	2	0	1	1	0	11
24	Manuel, Kendal		0-1	0-1	0-0	0	0	0	0	0	0	0	0	0	2
34	Kone, Ben		0-1	0-0	0-0	0	0	0	0	0	0	0	0	0	2
4	Hollins, Alfred		0-1	0-0	0-0	0	0	0	3	0	0	0	1	0	4
	Team					6	4	10							
	Totals		22-51	5-17	21-28	12	22	34	29	70	11	11	6	6	200

#### California 74 • 8-16,2-9 Pac-12

			Total	3-PLF		Rei	oour	ius							
##	Player		FG-FGA	FG-FGA	FT-FTA	Off	Def	Tot	PF	TP	Α	TO	Blk	StI	Min
10	Sueing, Justice	f	3-8	1-2	4-5	0	4	4	3	11	0	1	0	1	24
24	Lee, Marcus	f	5-10	0-0	4-5	3	4	7	3	14	1	1	2	1	37
22	Okoroh, Kingsley	С	1-7	0-0	12-14	7	5	12	5	14	1	0	5	0	36
1	McNeill, Darius	g	5-11	3-9	3-4	0	1	1	0	16	3	1	0	0	38
2	Harris-Dyson, Juhwan	g	3-4	0-0	3-5	1	1	2	3	9	1	3	1	1	20
14	Coleman, Don		2-9	0-2	3-6	0	2	2	3	7	2	2	0	2	30
15	Davis, Roman		0-2	0-0	0-0	1	0	1	1	0	0	0	0	0	5
21	Hamilton, Nick		1-1	1-1	0-0	1	1	2	4	3	2	2	1	1	10
	Team					2	0	2							
	Totals		20-52	5-14	29-39	15	18	33	22	74	10	10	9	6	200

FG % 1st Half: 11-26 42.3% 2nd half: 9-26 34.6% Game: 20-52 38.5% 3FG % 1st Half: 2-6 33.3% 2nd half: 3-8 37.5% Game: 5-14 35.7% FT % 1st Half: 12-18 66.7% 2nd half: 17-21 81.0% Game: 29-39 74.4%

Officials: Dick Cartmell, D.G. Nelson, Coban Lopez Technical fouls: Oregon St.-None. California-None. Attendance: 8581

 
 1st
 2nd
 Total

 28
 42
 70

 36
 38
 74
 Score by periods Oregon St.

Last FG - OSU 2nd-00:06, CAL 2nd-04:12. Largest lead - OSU by 10 1st-13:38, CAL by 11 2nd-18:26. OSU led for 15:11. CAL led for 23:31. Game was tied for 01:14.

## **GAME 25: COLORADO 68, CALIFORNIA 64**

Feb. 7, 2018 -- Boulder, Colo.

#### California 64 • 8-17, 2-10Pac-12

			Total	3-Ptr		Rel	ooun	ds							
##	Player		FG-FGA	FG-FGA	FT-FTA	Off	Def	Tot	PF	TP	Α	TO	Blk	Stl	Min
10	Sueing, Justice	f	1-15	1-5	3-5	2	0	2	4	6	0	1	0	2	28
24	Lee, Marcus	f	4-8	0-0	2-4	6	6	12	2	10	1	2	1	0	32
22	Okoroh, Kingsley	С	5-7	0-0	2-3	4	2	6	3	12	0	1	0	1	29
01	McNeill, Darius	g	3-11	2-6	4-4	0	3	3	3	12	2	1	0	3	37
02	Harris-Dyson, Juhwan	g	4-6	0-1	1-2	0	0	0	5	9	0	1	0	1	22
14	Coleman, Don		3-9	2-4	0-0	1	0	1	2	8	0	3	0	1	23
15	Davis, Roman		2-2	0-0	2-2	2	3	5	3	6	0	2	0	0	15
21	Hamilton, Nick		0-2	0-0	1-2	0	2	2	2	1	0	2	0	1	11
42	Welle, Cole		0-0	0-0	0-0	0	1	1	0	0	0	0	0	1	3
	Team					3	1	4							
	Totals		22-60	5-16	15-22	18	18	36	24	64	3	13	1	10	200

FG % 1st Half: 9-28 32.1% 2nd half: 13-32 40.6% Game: 22-60 36.7% 3FG % 1st Half: 0-6 0.0% 2nd half: 5-10 50.0% Game: 5-16 31.3% FT% 1st Half: 10-13 76.9% 2nd half: 5-9 55.6% Game: 15-22 68.2%

## Colorado 68 • 14-10,6-6 Pac-12

		lotal	3-Ptr		. Re	ooun	ids							
##	Player	FG-FGA	FG-FGA	FT-FTA	Off	Def	Tot	PF	TP	Α	TO	Blk	Stl	Min
01	Bey, Tyler f	3-4	0-0	0-0	0	2	2	3	6	0	2	0	1	18
35	Walton, Dallas f	4-6	0-0	0-0	2	5	7	2	8	1	3	2	1	25
11	Nikolic, Lazar g	1-3	0-2	2-3	1	0	1	3	4	1	1	0	1	15
24	King, George g	2-4	1-2	2-5	0	5	5	4	7	1	3	0	0	20
25	Wright, McKinley g	3-7	0-1	11-14	3	3	6	0	17	5	3	0	1	34
00	Schwartz, D'Shawn	3-6	1-3	1-1	0	2	2	3	8	0	1	0	0	21
05	Brown, Deleon	1-3	0-2	2-3	1	1	2	2	4	0	2	1	0	19
15	Collier, Dominique	3-7	2-5	0-1	0	2	2	2	8	2	1	0	1	26
23	Siewert, Lucas	2-4	1-1	1-2	1	1	2	0	6	2	3	2	0	22
	Team				2	1	3							
	Totals	22-44	5-16	19-29	10	22	32	19	68	12	19	5	5	200

FG % 1st Half: 9-21 42.9% 2nd half: 13-23 56.5% Game: 22-44 50.0% 3FG % 1st Half: 1-7 14.3% 2nd half: 4-9 44.4% Game: 5-16 31.3% FT % 1st Half: 9-14 64.3% 2nd half: 10-15 66.7% Game: 19-29 65.5%

Officials: Mike Reed, Eric Curry, Larry Spaulding Technical fouls: California-Coleman, Don. Colorado-None. Attendance: 6385

Score by periods	1st	2nd	Total
California	28	36	64
Colorado	28	40	68

Last FG - CAL 2nd-00:11, COLO 2nd-00:05. Largest lead - CAL by 7 1st-05:57, COLO by 7 2nd-16:19. CAL led for 17:35. COLO led for 19:53. Game was tied for 02:30.

Points CAL COLO	In Paint 30 24	Off T/O 14 12	2nd Chance 18 9	Fast Break 4 6	Bench 15 26
-----------------------	-------------------------	------------------------	--------------------------	-------------------------	-------------------

#### **GAME 26: UTAH 77, CALIFORNIA 43** Feb. 10, 2018 -- Salt Lake City, Utah

#### California 43 • 8-18, 2-11

			Total	3-Ptr		Reb	oun	ıds							
##	Player		FG-FGA	FG-FGA	FT-FTA	Off	Def	Tot	PF	TP	Α	TO	Blk	Stl	Min
10	Sueing, Justice	f	3-10	1-5	1-3	1	2	3	2	8	1	2	0	2	34
24	Lee, Marcus	f	2-4	0-0	0-0	1	2	3	4	4	1	4	0	0	21
22	Okoroh, Kingsley	С	1-1	0-0	0-0	1	3	4	3	2	1	3	2	0	18
01	McNeill, Darius	g	4-14	2-9	0-0	1	5	6	2	10	1	3	0	0	33
02	Harris-Dyson, Juhwan	g	3-6	0-1	1-4	0	4	4	1	7	1	1	0	3	24
12	McCullough, Austin		0-2	0-1	0-0	0	0	0	0	0	0	0	0	0	5
14	Coleman, Don		1-5	1-4	4-4	1	1	2	1	7	0	0	0	1	17
15	Davis, Roman		1-4	0-2	0-0	1	2	3	2	2	1	0	0	1	15
21	Hamilton, Nick		0-0	0-0	1-2	0	0	0	0	1	0	1	0	1	11
25	Winston, Deschon		1-4	0-2	0-0	1	1	2	1	2	1	1	0	0	9
34	Anticevich, Grant		0-3	0-0	0-0	2	0	2	1	0	0	0	1	0	7
42	Welle, Cole		0-0	0-0	0-0	0	1	1	0	0	0	0	0	0	6
	Team					1	1	2				1			
	Totals	Т	16-53	4-24	7-13	10	22	32	17	43	7	16	3	8	200

FG % 1st Half: 9-23 93.1% 2nd half: 7-30 23.3% Game: 16-53 30.2% 3FG % 1st Half: 3-11 27.3% 2nd half: 1-13 7.7% Game: 4-24 16.7% FT % 1st Half: 3-4 75.0% 2nd half: 4-9 44.4% Game: 7-13 53.8%

#### Utah 77 • 15-9, 7-6

		Total	3-Ptr		Rel	boun	ıds							
##	Player	FG-FGA	FG-FGA	FT-FTA	Off	Def	Tot	PF	TP	Α	TO	Blk	Stl	Min
13	Collette, David f	9-10	0-0	0-2	0	3	3	2	18	1	1	0	1	19
21	Rawson, Tyler f	2-6	2-5	1-2	0	3	3	2	7	8	1	0	0	25
00	Barefield, Sedrick	5-6	3-4	0-0	0	3	3	1	13	5	5	0	2	28
01	Bibbins, Justin g	5-9	4-7	1-1	1	4	5	1	15	3	0	0	3	29
02	Caldwell, Kolbe	3-6	1-4	0-0	1	2	3	1	7	1	1	0	1	23
03	Tillman, Donnie	1-4	1-2	2-2	1	3	4	1	5	1	3	0	0	12
05	Van Dyke, Parker	2-3	2-3	1-2	0	2	2	1	7	2	0	0	0	20
10	Connor, Jake	0-2	0-2	0-0	0	1	1	0	0	1	0	1	0	10
11	Seeley, Chris	0-2	0-1	0-0	0	2	2	1	0	1	0	2	0	10
34	Johnson, Jayce	1-3	0-0	3-6	3	4	7	1	5	0	2	2	0	21
50	Popoola, Christian	0-0	0-0	0-0	0	1	1	0	0	1	0	0	0	3
	Team				0	3	3							
	Totals	28-51	13-28	8-15	6	31	37	11	77	24	13	5	7	200

FG % 1st Half: 15-26 57.7% 2nd half: 13-25 52.0% Game: 28-51 54.9% 3FG % 1st Half: 6-13 46.2% 2nd half: 7-15 46.7% Game: 13-28 46.4% FT % 1st Half: 4-7 57.1% 2nd half: 4-8 50.0% Game: 8-15 53.4%

Officials: John Higgins, Tommy Nunez, Randy Heimerman Technical fouls: California-None. Utah-None. Attendance: 14358

Score by periods	1st	2nd	Total
California	24	19	43
Utah	40	37	77

| Normal | Points | Paint | T/O | Chance | Break | Bench | CAL | 22 | 9 | 7 | 8 | 12 | UTAH | 30 | 19 | 6 | 6 | 6 | 17 |

Score tied - 2 times. Lead changed - 4 times.

Last FG - CAL 2nd-02:42, UTAH 2nd-00:29. Largest lead - CAL by 4 1st-15:55, UTAH by 34 2nd-00:29. CAL led for 02:06. UTAH led for 36:44. Game was tied for 01:10.

### **GAME 27: CALIFORNIA VS STANFORD** Feb. 18, 2018 -- Berkeley, Calif.

### **GAME 28: CALIFORNIA VS WASHINGTON STATE** Feb. 22, 2018 -- Berkeley, Calif.

## THE LAST TIME...

## **INDIVIDUAL**

#### SCORING

Cal player scored 30 or more points: 30, Darius McNeill vs CSU Fullerton

Dec. 16, 2017

Cal player scored 35 or more points: 35, Don Coleman vs. Wichita State

Nov. 20, 2017

Cal player scored 40 or more points:

41, Leon Powe vs. Oregon March 10, 2006

Cal player made 15 or more field goals:

17, Mark McNamara vs. Seattle Pacific Dec. 22, 1980 (17-18)

Cal player made 5 or more three-pointers:

6, Darius McNeill vs CSUN Nov. 28, 2017 (6-7)

Cal player made 15 or more free throws:

15, Charlie Moore vs. UC Irvine Nov. 16, 2016 (15-17)

Opponent player scored 30 or more points:

34, Robert Franks, Washington State Jan. 13, 2018

Opponent player scored 35 or more points:

39, DaVonte Lacy, Washington State Feb. 12, 2014

Opponent player scored 40 or more points:

61, Eddie House, Arizona State Jan. 8, 2000

Opponent player made 15 or more field goals:

18, Eddie House, Arizona State Jan. 8, 2000 (18-30)

Opponent player made 5 or more three-pointers:

10, Robert Franks, Washington State Jan. 13, 2018

Opponent player made 15 or more free throws:

17, Terry Allen, Richmond Nov. 27, 2015 (17-21)

#### REBOUNDING

Cal player had 15 or more rebounds:

15, Marcus Lee vs. UCLA

Jan. 6, 2018

Cal player had 20 or more rebounds:

20, Ivan Rabb at UCLA Jan. 5, 2017

Opponent player had 15 or more rebounds:

15, Jordan Bell (Oregon) March 10, 2017

#### OTHER STATISTICS

Cal player had 10 or more assists:

10, Tyrone Wallace vs. Oregon State March 10, 2016

Cal player had 5 or more steals:

5, Juhwan Harris-Dyson at Washington Jan. 11, 2018

Cal player had 4 or more blocked shots:

5, Kingsley Okoroh vs Oregon State Feb. 3, 2018

Opponent player had 10 or more assists:

10, Jordan McLaughlin, USC Jan. 28, 2018

Opponent player had 5 or more steals:

5, Jordan Adams, UCLA Feb. 19, 2014

Opponent player had 4 or more blocked shots:

7, Ryan Edwards, Portland State Dec. 21, 2017

#### **TEAM**

#### **SCORING**

Cal scored 90 or more points:

95 vs CSU Fullerton (89, OT), Dec. 16, 2017

Cal scored 100 or more points:

105 vs. Arizona (107), Feb. 5, 2011 Cal scored under 50 points: 43 vs Utah (77), Feb. 10, 2018

Cal scored under 40 points:

37 vs. Washington State (59), Jan. 14, 1988 Cal scored under 30 points:

24 vs. San Francisco (33), Jan. 28, 1956 Cal made 40 or more field goals:

40 vs. Texas Southern, Nov. 30, 1997

Cal made 45 or more field goals: 45 vs. UC Davis, Jan. 13, 1983

Cal made 10 or more three-pointers:

10, vs. Wichita State, Nov. 20, 2017 Cal made 15 or more three-pointers:

16 at Arizona, March 5, 2009 Cal made 30 or more free throws:

31 vs Portland State, Dec. 21, 2017

Cal made 35 or more free throws: 39 vs. Stanford, Jan. 19, 1985

Cal attempted 50 or more free throws:

50 vs. Cal State Northridge, Nov. 16, 2010 Opponent scored 90 or more points:

106, Portland State, Dec. 21, 2017 Opponent scored 100 or more points:

107, UCLA, Jan. 6, 2018

Opponent scored under 50 points:

46, Cal (76) vs Oregon State, Feb. 24, 2017 Opponent scored under 40 points:

36, San Jose State at Cal (81), Dec. 7, 2011

Opponent scored under 30 points: 27, Eastern Washington at Cal (56), Nov. 16, 2002

**Opponent made 40 or more field goals:** 43, at Washington, Feb. 10, 2011

Opponent made 45 or more field goals: 45, at Washington, Feb. 12, 1981

Opponent made 10 or more three-pointers:

13, Utah, Feb. 10, 2018 Opponent made 15 or more three-pointers:

15, Washington State, Jan. 13, 2018 **Opponent made 30 or more free throws:** 

30, Stanford, Jan. 14, 2016 Opponent made 35 or more free throws:

35, at Arizona, Feb. 7, 1993

## REBOUNDING

Cal had 50 or more rebounds:

50, vs. San Diego State, Nov. 21, 2016 Cal had 60 or more rebounds:

73 vs. Portland, Nov. 27, 1976 Opponent had 50 or more rebounds:

53, vs. USC, March 12, 2009

### OTHER STATISTICS

Cal had 20 or more assists:

20 vs. Arizona State, Jan. 1, 2017 Cal had 25 or more assists:

26 vs. Alcorn State, Nov. 14, 2014 Cal had 10 or more steals:

10 at Colorado, Feb. 8, 2018

Cal had 15 or more steals: 16 at Colorado, Jan. 27, 2013

Cal had 5 or more blocked shots:

9 vs Oregon State, Feb. 3, 2018

Cal had 7 or more blocked shots: 9 vs Oregon State, Feb. 3, 2018 Opponent had 20 or more assists: 24, Utah, Feb. 10, 2018 Opponent had 25 or more assists: 26, Portland State, Dec. 21, 2017 Opponent had 10 or more steals: 10, Oregon, Feb. 1, 2018 Opponent had 15 or more steals: 16, Wisconsin, Dec. 2, 2012 Opponent had 5 or more blocked shots: 5, Utah, Feb. 10, 2018

#### **MISCELLANEOUS**

Opponent had 7 or more blocked shots:

7, UCLA, Jan. 6, 2018

Cal had a 5 or more game winning streak: 5, Jan. 21, 2017 to Feb. 11, 2017 Cal had a 10 or more game winning streak: 19, Jan. 4, 1960 to March 18, 1960 Cal had a 15 or more game winning streak: 19, Jan. 4, 1960 to March 18, 1960 Cal had a 20 or more game winning streak: 25, Jan. 7, 1959 to Dec. 30, 1959 Cal played an overtime game: Cal 95, Cal State Fullerton 89 (OT) on Dec. 16, 2017

## **NATIONAL RANKINGS**

Cal beat a Top 25 team at home:

Cal 83, No. 11 Oregon 63, Feb. 11, 2016 Cal beat a Top 10 team at home:

Cal 60, No. 1 Arizona 58, Feb. 1, 2014 Cal beat a Top 5 team at home:

Cal 60, No. 1 Arizona 58, Feb. 1, 2014 Cal beat a No. 1 team at home:

Cal 60, No. 1 Arizona 58, Feb. 1, 2014 Cal beat a Top 25 team on the road:

Cal 74, No. 25 USC 73, Jan. 8, 2017 Cal beat a Top 10 team on the road:

Cal 77, No. 7 Arizona 69, Feb. 10, 2013 Cal beat a Top 5 team on the road:

Cal 76, No. 4 UCLA 69 OT, March 8, 2007 (Pac-10 Tournament, Los Angeles, CA) Cal beat a No. 1 team on the road:

No. 2 Cal 77. No. 1 Cincinnati 69. March 17. 1960

(NCAA Final Four, San Francisco, CA) Cal was ranked in the AP Top 25:

No. 25 on Nov. 14, 2016 Cal was ranked in the AP Top 20:

No. 14 on Nov. 23, 2015

Cal was ranked in the AP Top 15: No. 14 on Nov. 23, 2015

Cal was ranked in the AP Top 10: No. 6 on Nov. 19, 1993

Cal was ranked in the AP Top 5: No. 2 on March 18, 1960 Cal was ranked No. 1 by AP:

Never

## **BROADCAST ROSTER**



**JACOB ORENDER** Guard, 6-0, 175, Jr., TR Jacksonville Beach, Fla. Lafayette College



**DARIUS MCNEILL** Guard, 6-3, 175, Fr., HS Houston, Texas Westfield HS



**JUHWAN HARRIS-DYSON** Guard, 6-5, 198, Fr., HS Northridge, Calif. Heritage Christian



**PARIS AUSTIN** Guard, 6-0, 175, Jr., TR Oakland, Calif. **Boise State** 



JUSTICE SUEING Forward, 6-7, 209, Fr., HS Honolulu, Hawai'i Mater Dei



**AUSTIN MCCULLOUGH** Guard, 6-4, 197, Fr., HS Birmingham, Ala. Portage HS



Forward, 6-6, 185, Fr., HS Atlanta, Ga. Holy Innocents Episcopal



DON COLEMAN Forward, 6-3, 193, Jr., 1V Augusta, Ga. Lawson State CC



**ROMAN DAVIS** Forward, 6-7, 204, So., 1V Carson, Calif. Windward HS



**DEREK KING** Guard, 6-3, 200, Sr., 1V Shanghai, China Foothill CC



**NICK HAMILTON** Guard, 6-3, 201, Sr., 3V Los Angeles, Calif. Westchester HS



KINGSLEY OKOROH Center, 7-1, 267, Sr., 3V Derby, England Westwind Prep (Phoenix, Ariz.)



**MARCUS LEE** Forward, 6-11, 225, Sr., TR Antioch, Calif. Kentucky



**DESCHON WINSTON** Guard, 6-2, 175, Fr., HS Lake Balboa, Calif. Birmingham HS



Forward, 6-8, 217, Fr., HS Sydney, Australia Newington College



**COLE WELLE** Forward, 6-8, 230, Sr., 3V Aptos, Calif. Aptos HS



**WYKING JONES Head Coach** First Year



TIM O'TOOLE Associate Head Coach Second Year



**CHRIS WALKER Assistant Coach** First Year



**THEO ROBERTSON Assistant Coach** First Year