STANFORD

MEN'S BASKETBALL

Stanford Athletic Communications Doug Drabik • Assistant Director Cell: 650.683.5528 ddrabik@stanford.edu

Denver • Dec. 15 • Maples Pavilion • Stanford, Calif. • 7:00 p.m. PT • Pac-12 Network

SCHEDULE

•••		
Date	Opponent	Time
N10	Cal Poly	
N12	Pacific	W, 89-80
N14	Eastern Washington	L, 67-61
N17	Northeastern	W, 73-59
N20	#9 North Carolina	L, 96-72
N23	vs. #7 Florida (1)	L, 108-87
N24	vs. Ohio State (1)	L, 79-71
N 26	vs. Portland State (1)	L, 87-78
N29	Montana	W, 70-54
D3	at Long Beach State	L, 76-68
D15	Denver	7:00 p.m.
D17	San Francisco	3:00 p.m.
D21	vs. Kansas (2)	8:00 p.m.
D30	California	7:00 p.m.
J4	• UCLA	7:00 p.m.
J7	• USC	7:00 p.m.
J11	• at Washington State	6:00 p.m.
J13	• at Washington	5:00 p.m.
J17	Arizona State	8:00 p.m.
J20	• Arizona	1:00 p.m.
J24	• at USC	6:00 p.m.
J27	• at UCLA	7:30 p.m.
F1	Oregon State	8:00 p.m.
F3	• Oregon	2:00 p.m.
F8	• at Utah	5:00 p.m.
F11	• at Colorado	1:00 p.m.
F18	• at California	5:00 p.m.
F22	Washington	
F24	• Washington State	4:00 p.m.
M1	• at Arizona	7:00 p.m.
М3	• at Arizona State	12/2/4:00 p.m.
M7-10	Pac-12 Tournament (3)	TBD

- (1) PK80 Invitational Portland, Ore.
- (2) Golden1 Credit Union Center Sacramento, Calif.
- (3) T-Mobile Arena Las Vegas, Nev.

Home games in **BOLD** | • Pac-12 Conference game



Denver	5-6
Stanford	4-6
Series Record	Stanford leads, 10-2
Television Pac-12 Network [Ro	oxy Bernstein, Don MacLean]
Radio Cardinal Sports Netw	ork [Scott, Reiss, John Platz]



FRIDAY NIGHT HOOPS AT MAPLES

After 11 days off for final exams, Stanford returns to the court on Friday, as the Cardinal hosts Denver at 7 p.m. PT at Maples Pavilion. It will be Stanford's first home game in more than two weeks, since defeating Montana Nov. 29. Five of the Cardinal's next six games are at home.

HOW TO FOLLOW

Friday's game is televised on Pac-12 Network with Roxy Bernstein and Don MacLean on the call. The Stanford Cardinal Sports Network will have live audio coverage of the game as Scott Reiss and John Platz have the call courtside at Maples Pavilion. Fans can access the broadcast on GoStanford.com, SiriusXM channel 84, or on a mobile device via the TuneIn app.

AGAINST DENVER

Stanford and Denver have met 12 times previously, with the Cardinal winning 10 of those contests. The Cardinal has won the last six meetings, most recently defeating the Pioneers, 49-43, during the 2014-15 season. Stanford is 6-0 against Denver at home.

THE LAST MEETING BETWEEN THE CARDINAL AND PIONEERS

Stanford defeated Denver, 49-43, on Dec. 13, 2014, in the last meeting between the two schools. The Cardinal won the game despite scoring under 50 points for the first time since a 39-37 victory over Washington State on Feb. 25, 2006. Since the 2014 meeting between the Cardinal and Pioneers, Stanford has scored less than 50 points just twice, falling to Villanova (59-45) in 2015 and SMU (72-49) in 2016.

POST-FINALS SUCCESS

Stanford has won its last 10 games following its extended break for final exams. The Cardinal has not lost a "post-finals" game since Dec. 16, 2006, a 62-46 defeat to Santa Clara. Last season, Stanford defeated Cal State East Bay (79-55) following a 12-day break for final exams.

AGAINST THE SUMMIT LEAGUE

Stanford is 12-3 against current members of the Summit League. The Cardinal has played four teams (Denver, South Dakota, South Dakota St., Oral Roberts) most recently facing Denver.

PROJECTED LINEUP

I IVOSECTED ETITEST								
No.	Name	Pos.	Yr.	Ht.	Wt.	PPG.	RPG.	Notes
1	Daejon Davis	G	Fr.	6-3	175	9.4	4.4	Started all eight games he's played, career-high 17 pts. his last game vs. Montana
2	Robert Cartwright	G	So.	6-2	180	9.8	1.9	Has started last two games, 9.8 scoring average is career-best avg. for season
13	Oscar da Silva	F	Fr.	6-9	210	6.3	5.6	Started last eight games, posted a career-high 14 points against Ohio State
22	Reid Travis	F	Jr.	6-8	245	21.7	7.8	3-year captain, ranks second in the Pac-12 in scoring, 38 points shy of 1,000
10	Michael Humphrey	/ F	Sr.	6-9	245	11.1	8.6	Leading rebounder, ranks fifth in the Pac-12 in rebounding and FT percentage

OFF THE RENCH

U	T THE BENCH							
4	Isaac White	G	Fr.	6-1	185	11.1	1.8	Leads team with 24 three-pointers, first among freshmen in the Pac-12
11	Dorian Pickens	F	Sr.	6-5	215	10.5	4.5	Has missed last eight games (foot), had 63 straight games played streak snapped
20	Josh Sharma	С	So.	7-0	220	4.1	3.4	Matched career-high with seven rebounds vs. Montana
33	Trevor Stanback	F	Fr.	6-11	220	0.8	0.4	One of four California natives on the roster, has played in five games so far
25	Blake Pagon	G	So.	6-4	190	0.0	1.3	Has played 51 min. in last three games, after totaling 21 min. in first seven games
5	Kodye Pugh	F	Fr.	6-8	205	1.0	0.6	Redshirt freshman, has missed five games with an ankle injury
<u>14</u>	Marcus Sheffield	G	Jr.	6-5	180	-	-	Projected starter, has missed first 10 games of the season with a left foot injury



QUICK FACTS

Location	Stanford, Calif.
Founded	1891
Enrollment	16,770 (6,999 undergraduate)
Nickname	Cardinal
Colors	Cardinal and White
Conference	Pac-12
President	Marc Tessier-Lavigne
Director of Athletics	Bernard Muir
Faculty Representative	Pat Jones
Ticket Office Phone	1-800-STANFORD
Home Arena (Capacity)	Maples Pavilion (7,233)
Web Site	www.gostanford.com

HISTORY

First Year	1913-14 (103 seasons)
All-Time Record	1,492-1,124 (.570)
NCAA National Championships	1 (1942)
NCAA Tournament Appearance	s17
NCAA Final Four Appearances	1998
Last NCAA Tournament App	earance2014

TEAM INFORMATION

2016-17 Record	14-17
Home: 10-5	Away: 1-10 Neutral: 3-2
2016-17 Conference Record	6-12
Conference Finish	9th
Starters Returning/Lost	4/1
Letterwinners Returning/Lost	

COACHING STAFF

Anne and Tony Joseph Director of Men's Basketball
Jerod Haase
Seasons Second at Stanford, Sixth overall
Alma MaterKansas '97
Stanford Record18-23 (Second Season)
Career Record98-76 (Sixth Season)
James C. Gaither Assistant Coach of Men's Basketball.
Jeff Wulbrun (Second Season)
Alma Mater Cal State Fullerton '84
Assistant CoachAdam Cohen (Second Season)
Alma Mater Arizona '08
Assistant CoachJesse Pruitt (Second Season)
Alma Mater UC Davis '05

SUPPORT STAFF

Assistant to the Head Coach	Tom Orlich
Director of Operations	John Janovsky
Director of Basketball Development	Brandon Dunson
Athletic Trainer	Dominic Vincentini
Sports Performance Coach	Cory Schlesinger

COMMUNICATIONS

Assistant AD/Communications	Brian Risso
Asst. Dir. [MBB Contact]	Doug Drabik
${\sf Asst.Dir.[SecondaryMBBContact]}\;$. Regina Verlengiere

PRONUNCIATIONS —

Jerod HAASE	(rhymes with class)
DORIAN Pickens	(DOOR-E-N)
DAEJON Davis	(DAY-jon)
KEZIE Okpala	(KZ)
KODYE Pugh	(Cody)
ISAAC White	(EYE-ZACK)
Blake PAGON	(PAY-gen)

POST PRESENCE

Stanford's starting post players, Reid Travis and Michael Humphrey, have combined to average 32.8 points and 16.4 rebounds per game. The duo ranks second in the conference among starting post players in both combined scoring and combined rebounding. Travis is second in the Pac-12 in scoring at 21.7 ppg and 10th in rebounding at 7.8 rpg through Wednesday's games. The junior has posted eight 20-point games in 10 contests this season. Humphrey is nearly averaging a double-double with 11.1 ppg and 8.6 rpg. His rebounding average is fifth-best in the Pac-12 through Wednesday's games.

Pac-12's Post Players combined scoring and rebounding (Through Wednesday's games)

School	Players	Scoring	Rebounding
Oregon St.	Tinkle/Eubanks	33.0	13.7
Stanford	Travis/Humphrey	32.8	16.4
USC	Boatwright/Metu	30.2	16.0
Arizona	Ayton/Ristic	29.9	17.4
Washington St.	Franks/Bernstine	25.6	13.1
Utah	Collette/Rawson	23.5	11.2
California	Lee/Sueing	23.3	12.3
Washington	Timmins/Dickerson	21.7	14.0
UCLA	Welsh/Goloman	21.0	15.3
Oregon	McIntosh/White	20.5	9.4
Arizona St.	White/Shibel	19.7	11.4
Colorado	King/Walton	17.8	11.9

YOUTH MOVEMENT


Stanford's roster has played 584 combined games. The Cardinal entered the season with the fifth-most veteran roster (games played) in the nation. While fourth-year players Reid Travis and Michael Humphrey anchor the post, injuries have limited several veteran perimeter players. This has given one of the nation's top recruiting classes a chance to play important minutes as freshmen this season. Stanford has started three freshmen - Daejon Davis, Oscar da Silva and Isaac White - together in six games this season. All three average more than 27 minutes per game. Davis leads the Cardinal in assists (4.5 apg), White leads all freshmen in the Pac-12 in three-pointers per game (2.4) and da Silva ranks third on the roster in rebounding (5.6 rpg).

Prior to this season, Stanford last started three freshmen on January 27, 1983 (at Washington) with Keith Ramee, Andy Fischer and Earl Koberlein earned the starting nod in that contest.

2017-18 ROSTER

NO.	NAME	POS.	HT.	WT.	YR.	HOMETOWN (HIGH SCHOOL)
0	Kezie Okpala	F	6-8	195	Fr.	Los Angeles, Calif. (Esperanza HS)
1	Daejon Davis	G	6-3	175	Fr.	Seattle, Wash. (Garfield HS)
2	Robert Cartwright	G	6-2	180	Jr.	Pasadena, Calif. (Flintridge Prep)
4	Isaac White	G	6-1	185	Fr. A	delaide, Australia (Sacred Heart College)
5	Kodye Pugh	F	6-8	205	Fr. E	Baltimore, Md. (Blair Academy (New Jersey))
10	Michael Humphrey	F	6-9	245	Sr.	Phoenix, Ariz. (Sunnyslope HS)
11	Dorian Pickens	G	6-5	215	Sr.	Phoenix, Ariz. (Pinnacle HS)
13	Oscar da silva	F	6-9	210	Fr. N	Munich, Germany (Ludwig Gymnasium)
14	Marcus Sheffield	G	6-5	180	Jr.	Alpharetta, Ga. (Chattahoochee HS)
15	Rodney Herenton	G	6-1	155	So.	Chicago, Ill. (Stevenson HS)
20	Josh Sharma	С	7-0	220	Jr.	Lexington, Mass. (N. Mount Hermon School)
21	Cameron Walker	F	6-7	200	Jr.	Santa Maria, Calif. (Righetti HS)
22	Reid Travis	F	6-8	245	Jr.	Minneapolis, Minn. (DeLaSalle HS)
25	Blake Pagon	G	6-4	190	So.	Haymarket, Va. (Battlefield HS)
33	Trevor Stanback	F	6-11	220	So.	Pasadena, Calif (Maranatha HS)





0 Kezie Okpala

F•6-8•195•Fr. Los Angeles, Calif. Esperanza HS



1 Daejon Davis

G•6-3•175•Fr. Seattle, Wash. Garfield HS



2 Robert Cartwright

G•6-2•180•R-Jr. Pasadena, Calif. Flintridge Prep



4 Isaac White

G•6-1•185•Fr. Adelaide, Australia Sacred Heart College HS




Kodye Pugh

F•6-8•205•R-Fr. Baltimore, Md. Blair Academy (N.J.)



10 Michael Humphrey

F•6-9•245•Sr. Phoenix, Ariz. Sunnyslope HS



11 Dorian Pickens

G • 6-5 • 215 • Sr. Phoenix, Ariz. Pinnacle HS



Oscar da Silva

F•6-9•210•Fr. Munich, Germany Ludwig Gymnasium




Marcus Sheffield

F•6-5•180•Jr. Alpharetta, Ga. Chattahoochee HS



15 Rodney Herenton

G•6-1•155•So. Chicago, Ill. Stevenson HS



20 Josh Sharma

C • 7-0 • 220 • Jr. Lexington, Mass. Northfield Mount Hermon School



21 Cameron Walker

F•6-7•200•Jr. Santa Maria, Calif. Righetti HS



Reid Travis

F•6-8•245•R-Jr. Minneapolis, Minn. DeLaSalle HS



25 Blake Pagon

G•6-4•190•So. Haymarket, Va. Battlefield HS



Trevor Stanback

F•6-11•220•So. Pasadena, Calif Maranatha HS



Jerod Haase

Anne and Tony Joseph Director of Men's Basketball



Jeff Wulbrun

James C. Gaither Assistant Coach of Men's Basketball



Adam Cohen

Assistant Coach



Jesse Pruitt

Assistant Coach



Tom Orlich

Assistant to the Head Coach



John Janovsky

Director of Operations



Brandon Dunson

Director of Basketball Development



Cory Schlesinger

Sports Performance Coach



Dominic Vincentini

Athletic Trainer

Freshman Production

Name	Starts	Minutes (avg.)	Points (avg.)	Rebounds (avg.)
Isaac White	9	28.2	11.0	1.8
Daejon Davis	8	29.8	9.4	4.5 (assists)
Oscar da Silva	8	27.4	6.3	5.6

R2T2

Junior preseason All-American Reid Travis is living up to his preseason accolades. The forward, who entered the year as the Pac-12's leading returning scorer and rebounder, ranks 23rd nationally in points per game, eighth nationally in free throw attempts and 13th nationally in free throws made as of Thursday. He ranks in the top-10 in the Pac-12 seven categories.

Category	Conference Rank	National Rank	Total
Scoring Average	2	23	21.7
Total Points	2	23	217
Free Throws Made	2	13	64
Free Throws Attempted	1	8	89
Total Field Goals Made	2	23	75
Total Rebounds	6	114	78
Rebounding Average	10	130	7.8

APPROACHING 1K

Reid Travis enters Friday's game against Denver 38 points shy of becoming the 45th player in school history with 1,000 career points. Of the 44 who have already achieved the milestone, only eight have done so in less than 80 career games. Travis has played in 73 games.

TRAVIS AGAINST TOP-10 FOES

Reid Travis is averaging 25.2 points and 9.0 rebounds in five games he has played against top-10 opponents over the past two seasons. He posted a career-best 29-point performance at No. 4 Kansas last season.

Team	Rank	Date	Points	Rebounds
Florida	7	Nov. 23, 2017	23	5
North Carolina	9	Nov. 20, 2017	21	6
Oregon	6	Feb. 25, 2017	27	14
Arizona	9	Feb. 8, 2017	26	11
Kansas	4	Dec. 3, 2016	29	9

PRESEASON HONORS FOR REID TRAVIS

Reid Travis, the Pac-12 Conference's leading returning scorer (17.4 ppg) and rebounder (8.9 rpg), entered the year with several preseason accolades.

- Naismith Trophy (National Player of the Year) preseason watch list
- Lute Olson Award (Player of the Year who played two seasons) watch list
- Oscar Robertson Trophy (National Player of the Year) preseason watch list
- Karl Malone Award (Power Forward of the Year) preseason watch list
- Preseason All-America selection by ESPN's Jeff Goodman
- Voted 29th best player in the nation by ESPN's college basketball analysts
- Voted 30th best player in the nation by CBS Sports' basketball analysts
- Consensus preseason First Team All-Pac-12 selection

GAME-BY-GAME STARTERS

Opponent	G	G	F	F	<u>c</u>
Cal Poly	Cartwright	White	Pickens	Travis	Humphrey
Pacific	Davis	White	Pickens	Travis	Humphrey
E. Washington	Davis	White	da Silva	Travis	Humphrey
Northeastern	Davis	White	da Silva	Travis	Humphrey
North Carolina	Davis	White	da Silva	Travis	Humphrey
vs. Florida	Davis	White	da Silva	Travis	Humphrey
vs. Ohio State	Davis	White	da Silva	Travis	Humphrey
vs. Portland State	Davis	White	da Silva	Travis	Humphrey
Montana	Davis	Cartwright	da Silva	Travis	Humphrey
at Long Beach State	Cartwright	White	da Silva	Travis	Humphrey
Denver					
USF					
vs. Kansas					
California					
UCLA					
USC					
at WSU					
at Washington					
Arizona State					
Arizona					
at USC					
at UCLA					
Oregon State					
Oregon					
at Utah					
at Colorado					
at California					
Washington					
WSU					
at Arizona					
at Arizona State					

CAREER STARTS

Name	Career	2017-18
Michael Humphrey	68	10
Dorian Pickens	53	2
Reid Travis	57	10
Robert Cartwright	16	3
Marcus Sheffield	9	
Isaac White	9	9
<u>Daejon Davis</u>	8	8
Oscar da Silva	8	8
Cameron Walker	1	<u>-</u>



Stanford's Record When

C . F	2.2
Scoring First	3-2
Opponent Scores First	1-4
Lead at Half	4-2
Trail at Half	0-3
Tied at Half	0-1
Overtime	0-0
vs. Top 25	0-2
Decided by 1-4 Points	0-0
Decided by 5-9 Points	1-4
Decided by 10+ Points	3-2
Scoring 100+	0-0
Scoring 90-99	0-0
Scoring 80-89	1-1
Scoring 70-79	3-4
Scoring 60-69	0-2
Scoring 50-59	0-0
Scoring 40-49	0-0
Opp. Scoring 100+	0-1
Opp. Scoring 90-99	0-1
Opp. Scoring 80-89	1-1
Opp. Scoring 70-79	0-1
Opp. Scoring 60-69	1-1
Opp. Scoring 50-59	2-0
Opp. 49 or Fewer	0-0
Shoot 50% or better	1-2
Opp. shoots 50% or better	0-3
Better FG% than Opp.	3-1
FG% is Equal	0-0
Opp. Better FG%	1-5
Outrebounding Opp.	3-4
Rebounds are Equal	1-0
Outrebounded by Opp.	0-2
Fewer TO than Opp.	1-1
Turnovers are Equal	0-0
More TO than Opp.	3-5
6 in Double Figures	0-0
5 in Double Figures	0-0
4 in Double Figures	3-1
Bench Scores More	0-0
Opp. Bench Scores More	4-6
Bench scoring tied	0-0
Wearing Black	0-0
Wearing White	4-2
	0-3
Wearing Cardinal	
Wearing Gray	0-1
On ESPN/2/U	0-4
On Pac-12 Networks	4-1
On FS1	0-0
On FOX	0-0
On CBS	0-0

LAST TIME OUT

Reid Travis posted his third double-double of the season with 26 points and 11 rebounds for Stanford, but the Cardinal came up short in a 76-68 setback to Long Beach State on the road Dec. 3. The Cardinal were up by as many as five in the middle of the second half, before the 49ers made a run to take the lead with eight minutes remaining. Travis topped the 20-point mark for the eighth time this season, scoring 18 of his game-high 26 in the second half. It's his third double-digit rebound game of the year.

LIMITED ROSTER

Stanford has been without several members of its roster in its first 10 games, playing only seven players in its last contest at Long Beach State on Dec. 3. Among the group of unavailable players for the Cardinal has been senior tri-captain and second-year starter Dorian Pickens and junior second-year starter Marcus Sheffield. Pickens (12.6 ppg last year) has missed the last eight games with a left foot injury and Sheffield (6.7 ppg last year) has missed all 10 games this season with a left foot injury. Freshman Daejon Davis (missed two games), redshirt freshman Kodye Pugh (missed five games) have also been limited this season. All four are perimeter players for the Cardinal.

DAVIS TAKING CONTROL OF THE POINT

Freshman Daejon Davis has started all eight career games he has played in. After averaging 3.0 ppg in his first two career games, he is averaging 11.5 points in his last six contests. The freshman posted a career-best 17-point performance in his last game against Montana on Nov. 29.

CARDINAL OFFENSE IMPROVED FROM LAST SEASON

Stanford, which returned 78.4 percent of its scoring from last season, is averaging 74.7 points per game this season. The average is up nearly 6.0 ppg from its 69.1 scoring average last season. The Cardinal has topped the 70-point mark in a game eight times in 10 games. Last season, it had only reached the 70-point mark four times in its first 10 games.

PAGON EARNING IMPORTANT MINUTES

Sophomore Blake Pagon, a walk-on, has earned valuable minutes for the Cardinal recently. After playing 10 minutes over five games last season, Pagon has totaled 72 minutes playing in eight of the first 10 games this year. He played a career-long 19 minutes against Montana with a career-best four rebounds and two assists. Pagon, who has two career points on a pair of free throws last season, is in search of his first career field goal. He has two field goal attempts this season.

Pagon, one of five sons for parents Garrett and Amanda, is following in his parents' footsteps. Both also studied at Stanford. His mother, Amanda, was a standout runner and swimmer at Stanford. She was a member of three Pac-10 cross country championship teams in 1993, 1994 and 1996. She was a member of Stanford's first NCAA champion women's cross country team in 1996.

HUMPHREY CONTROLLING THE GLASS

Michael Humphrey, who was among the Pac-12 leaders in rebounding last season, ranks fifth in the Pac-12 in rebounding this season with an average of 8.6 rpg. He posted a career-high 18 rebounds against Pacific on Nov. 12. The senior, who is averaging 11.1 ppg, has three double-doubles this year.

CARTWRIGHT WITH CAREER-BEST NUMBERS

After averaging 4.1 ppg over the first two seasons (67 games) of his career, junior Robert Cartwright is averaging 9.8 ppg in 10 games this season. He had a season-high 19 points against Portland State three games ago. He ranks sixth in the Pac-12 in assist/turnover ratio (2.3). Cartwright has started each of the last two games after coming off the bench the previous seven contests.

FLOOR BURNS STAT COMES TO THE FARM

During his standout collegiate career at Kansas, Jerod Haase was known for his energy and passion on the court, diving for loose balls and taking charges, whatever he could do to help his team win. During his time with the Jayhawks, the "floor burns" stat was created in his honor and is still tracked by the program. Haase totaled 167 in the 1996-97 season. For the second season, Stanford is tracking floor burns as an official stat throughout the year.

FLOOR BURNS

Daejon Davis20	Oscar da Silva10	Dorian Pickens3
Josh Sharma11	Robert Cartwright8	Kodye Pugh3
Michael Humphrey10	Isaac White5	
Reid Travis10	Blake Pagon3	TOTAL83



CONRAD RAY TO SERVE AS HONORARY CAPTAIN

Stanford celebrates the accomplishments of several individuals throughout the season, naming an honorary captain for each of its home games. The honorary captain is with the team throughout gameday and sits on the Stanford bench during the game. Stanford's Knowles Family Director of Men's Golf, Conrad Ray, will serve as the honorary captain for Friday's game against Denver. Ray, in his 13th season with the Cardinal men's golf program, was enshrined into the Golf Coaches Association of America earlier this week in Las Vegas. He has led the Cardinal to three Pac-12 championships 11 NCAA Championship appearances, and the 2007 NCAA title.

THE FOURTH-YEAR CLASS

The four members of Stanford's fourth-year class - Reid Travis, Dorian Pickens Michael Humphrey and Robert Cartwright - accounted for 62.6 percent of the team's scoring and 55.4 percent of the team's rebounding last season. Pickens and Humphrey are true seniors, while Travis and Cartwright have each had their medical hardship waivers granted and are redshirt juniors with another year of eligibility remaining after this season. Cartwright missed the entire 2015-16 season with a compound fracture of his right forearm sustained in preseason practice on Nov. 2, 2015. Travis was forced to miss the final 22 games of the 2015-16 season with a right leg injury. Pickens has missed the last eight games with a left foot injury.

PETER SAUER CAPTAINSHIP

Head coach Jerod Haase announced the establishment of the Peter Sauer Captainship in September, naming Reid Travis, Dorian Pickens and Michael Humphrey captains. The three will wear patches on their uniforms honoring the legacy of the late Peter Sauer, a team captain and leader of Stanford's 1998 Final Four team. Stanford will celebrate the 20-year anniversary of the 1998 Final Four team during the regular-season home finale against Washington State on Feb. 24, 2018.

TOP-TIER RECRUITING CLASS

After signing a consensus top-25 national recruiting class last season, the Cardinal once again inked one of the nation's top classes for 2018. On Nov. 8, Stanford announced the signing of 6-5 guard Cormac Ryan from New York, New York, and 7-0 forward Keenan Fitzmorris of Overland Park, Kansas, Fitzmorris is the younger brother of Stanford women's volleyball All-American Audriana Fitzmorris.

FIFTH IN PAC-12 PRESEASON POLL

Stanford was selected fifth in the Pac-12 Conference media preseason poll. The Cardinal totaled 182 points to place fifth in a vote of the media members that regularly cover the conference.

FACING THE NATION'S BEST

Stanford completed a season-opening stretch of eight games in 17 days. The stretch included games against No. 7 Florida, No. 9 North Carolina and Ohio State in a seven-day span. The games against the Tar Heels and Gators marked the first time in nearly 19 years Stanford faced back-to-back top-10 opponents in the Associated Press poll. On Nov. 27, 1998, Stanford played No. 9 North Carolina in the preseason NIT in Madison Square Garden. The Cardinal's next game was against No. 2 Maryland on Dec. 6, 1998 in the BB&T Classic in Washington, D.C. Stanford, ranked fifth in the Associated Press poll themselves, dropped a 57-49 decision to the Tar Heels and a 62-60 decision to the Terrapins.

MOST POWER FIVE OPPONENTS IN FIVE YEARS

Stanford's challenging nonconference schedule includes five opponents from power five conferences. The Cardinal has already faced North Carolina (ACC), Florida (SEC) and Ohio State (Big Ten), and will play Kansas (Big 12) in Sacramento next week. It's the most power five conference opponents in five years, since the Cardinal faced Missouri (SEC), Minnesota (Big Ten), NC State (ACC) and Northwestern (Big Ten) during its 2012 nonconference slate. Stanford went 1-3 in those games, defeating Northwestern (70-68) on the road.

WHITE POSTS BEST DEBUT MARK SINCE 1977

Freshman Isaac White's 17-point performance against Cal Poly in the season opener on Nov. 10 was the second-most points by a true freshman in his collegiate debut in the 103-year history of the program. White currently ranks fourth on the team in scoring at 10.3 ppg.

Top scoring totals by a freshman in their collegiate debut

Name	Points	Date	Opponent
Mark Pitchford	28	Nov. 25, 1977	Cal Poly
Isaac White	17	Nov. 10, 2017	Cal Poly
Todd Lichti	15	Nov. 26, 1985	George Washington
Chasson Randle	15	Nov. 11, 2011	Central Arkansas

SEEING DOUBLE

Stanford individuals have totaled seven double-doubles in the first 10 games, with three each from forwards Reid Travis and Michael Humphrey and one from Oscar da Silva.

Player	Opponent	Minutes	Points	Rebounds
Reid Travis	Cal Poly	35	26	12
Michael Humphrey	Pacific	31	26	18
Oscar da Silva	Eastern Washingtor	n 38	12	17
Michael Humphrey	Northeastern	31	17	11
Reid Travis	Portland State	34	28	14
Michael Humphrey	Montana	27	12	12
Reid Travis	Long Beach State	39	26	11

CARD UNDERWAY IN SECOND YEAR OF JEROD HAASE ERA

Head coach Jerod Haase, who has appeared in the NCAA Tournament 19 times as either a player or coach in his career, looks to lead the Cardinal back to the NCAA Tournament for the first time since Stanford's 2014 NCAA Sweet Sixteen run. Haase owns a 98-76 career record in his sixth season (four at UAB and two at Stanford) as a head coach.

PICKENS' OUTSIDE TOUCH

Dorian Pickens, the only player to start all 31 games last season, posted at least one three-pointer in all but four games, with multiple three-pointers in 19 contests during his junior season. He ranked ninth in the Pac-12 in three-point field goals made in conference play (39, 2.2) and 11th overall (67, 2.2) last year. Pickens was Stanford's leading three-point shooter (67-of-169, 39.6 percent). The forward registered a career-high seven three-pointers (7-of-10) against Idaho last season. Pickens' 0-for-5 performance from three-point range in the season opener was only the second time in his last 11 games he did not post at least one three-point field goal in a game. He had his consecutive games played streak of 63 snapped in the third game of this season, missing the last eight games with a left foot injury.





The Anne and Tony Joseph **Director of Men's Basketball** Jerod Haase

Overall: 98-76 (Sixth Season) Stanford: 18-23 (Second Season)

After being introduced as the Anne and Tony Joseph Director of Men's Basketball by Jaquish & Kenninger Director of Athletics Bernard Muir on March 25, 2016, Jerod Haase developed a strong relationship with his program and instilled an invested, tough and selfless attitude among his student-athletes.

In his first year at the helm of the Cardinal program, Stanford posted 14 wins against one of the toughest schedules in the nation. Redshirt sophomore Reid Travis earned First Team All-Pac-12 and NABC All-District honors, developing into one of the top players in the conference on both ends of the court. His program finished in the top-10 percent among men's basketball programs nationally in the classroom as well.

Haase and his staff signed a top-tier recruiting class that is rated as high as No. 10 nationally in the 2017 rankings, welcoming the four-member class to The Farm for the 2017-18 season.

Haase arrived on The Farm prior to the 2016-17 season after completing his fourth season as the head coach at UAB, where he led the Blazers to a regular-season Conference USA championship in 2016 and the program's 15th all-time NCAA Tournament appearance in 2015. Haase compiled an 80-53 overall record while improving the Blazers' win total every year.

Tabbed the 2016 Gene Bartow Conference USA Coach of the Year, Haase led the Blazers to a 26-5 overall record and a 16-2 conference mark while capturing their first regular-season title since 2011. Along the way, UAB established school records for overall victories (26), conference wins (16), road wins (10) and consecutive victories (14). Also named the 2016 National Association of Basketball Coaches (NABC) All-District Coach, Haase directed the Blazers to an NIT berth for the 12th time in school history. UAB also finished 16-0 at home in his final season at the helf of the Blazers, extending the nation's fifth-longest home winning streak to 25, while ranking among the nation's best in field goal percentage (.478 - 24th), assists per game (18.4 - 4th) and blocks per game (4th - 6.1).

Under Haase's guidance, UAB returned to the NCAA Tournament in 2015, shocking No. 3 seed Iowa State, 60-59, in the second round for the Blazers' first NCAA victory since 2005. UAB reached the Big Dance after claiming the program's first Conference USA Tournament title despite being seeded No. 4. The triumph marked UAB's first league tournament title since 1987, when the

HAASE'S HEAD COACHING CAREER

Year	School	Overall	Postseason
2012-13	UAB	16-17	
2013-14	UAB	18-13	
2014-15	UAB	20-16	NCAA Third Round
2015-16	UAB	26-7	NIT First Round
2016-17	Stanford	14-16	
2017-18	Stanford	4-6	
Sixth Season		98-76	2 Appearances

COACHING CAREER

2016-Present: Head Coach (Stanford)

2012-16: Head Coach (UAB)

2004-05, 2006-07, 2008-09: Director of Operations (North Carolina) **2003-04, 2005-06, 2007-08, 2009-12:** Assistant Coach (North Carolina)

1999-2003: Administrative Assistant (Kansas)

COLLEGE CAREER/HONORS

1992-93: California

1994-97: Kansas Big Eight Newcomer of the Year (1995)

Second Team All-Big Eight (1995)

Big Eight All-Defensive Team (1996)

Third Team All-Big XII (1996)

GTE Second Team Academic All-American (1996) GTE First Team Academic All-American (1997) Kansas Male Scholar Athlete of the Year (1997)

PERSONAL

Birthdate: April 1, 1974

Age: 42

Hometown: South Lake Tahoe, Calif.

Education: Kansas (B.S., Business Administration, 1997), Kansas (M.S., Business, 2000)

Wife: Mindv

Children: Gavin (11), Garrett (7) and Gabrielle (4)

Blazers won the Sun Belt Conference Tournament. More impressively, Haase successfully developed a roster comprised of 10 underclassmen – all players recruited by Haase and his staff - and finished 20-16 overall while guiding the third-youngest team in NCAA Division I.

The Blazers made impressive strides under Haase's leadership during the 2013-14 campaign, finishing 18-13 overall while notching three victories against teams that qualified for the NCAA Tournament. Of UAB's 18 victories, perhaps none were more impressive than the Blazers' 63-59 home win against No. 16 North Carolina. UAB was ranked in the top five nationally in rebounding throughout the season and finished the year ranked second in the country at 44.5 boards per game.

During Haase's first year with the Blazers in 2012-13, UAB won six of its final nine regular-season Conference USA games and collected a victory in the conference tournament.

Prior to arriving at UAB, Haase played for Roy Williams at Kansas and spent 13 years on Williams' staff with the Jayhawks and Tar Heels. A 1997 graduate of Kansas with a degree in business administration, Haase got his start as Kansas' Director of Operations from 1999-2003. During that time, the Jayhawks reached the 2002 Final Four and the national championship game in 2003.

When Williams was named head coach at North Carolina prior to the 2003-04 season, he brought Haase with him as an assistant coach and director of operations, a title Haase held from 2003-09. Haase then served exclusively as an assistant coach during his final three seasons with the Tar Heels.

A native of South Lake Tahoe, Haase attended California in 1992-93 before transferring to Kansas. He helped lead the Jayhawks to three consecutive conference titles and finished his career ranked in the school's top 10 in assists, three-point field goals and steals. Haase started 99 of 101 games at Kansas and scored 1,264 points, averaging 12.5 per game and reaching double figures 74 times. While at Kansas, Haase was a candidate for the Naismith and Wooden Awards.

As a senior in 1996-97, Haase started alongside Jacque Vaughn, Scot Pollard, Paul Pierce and Raef LaFrentz as Kansas finished with a 34-2 record while averaging 12.0 points per game despite playing with a broken wrist. As a sophomore in 1994-95, Haase averaged 15.0 points and was named the Big Eight Conference Newcomer of the Year and also tabbed a second-team all-conference selection.

Haase was a first-team GTE Academic All-American as a senior, a second-team Academic All-American as a junior and a three-time academic all-conference pick. The Jayhawks' Male Scholar-Athlete of the Year in 1997, Haase later earned a master's degree in business at Kansas in 2000.

Haase started 23 games in 1992-93 as a freshman at California, teaming with Jason Kidd in the backcourt.

In 2017, Haase joined the National Advisory Board of the Positive Coaching Alliance, the organization that uses the power of positive reinforcement to pursue winning and the more important goal of teaching life lessons through sports.

Haase, 42, and his wife, the former Mindy Meidinger, have three children: Gavin (11), Garrett (7) and Gabrielle (4).



0 • F • KEZIE OKPALA• FR • 6-8 • 195 • LOS ANGELES, CALIF. • ESPERANZA HS • UNDECLARED



CAREER HIGHS

Points	
Rebounds	
Assists	
Steals	
Minutes	

SEASON HIGHS

Points	
Rebounds	
Assists	
Steals	
Minutes	

2017-18 (Career)

0 (0)

0 (0)

0 (0)

0 (0)

Category

Double-doubles

Double-figure pts.

Double-figure reb.

20-point games

30-point games

- Has not seen action yet this season
- 2017 graduate of Esperanza High School in Anaheim
- Ranked No. 27 by Scout, No. 30 by Rivals and No. 42 by ESPN
- · Orange County Register Boys Basketball Player of the Year
- Ball Is Life All-American
- Ranked as the top small forward in the state of California
- · Guided Esperanza HS to its first CIF State Division II championship in school history
- · Set Esperanza High School's single-season record for scoring average
- Scored 22 points in the state championship win over
- Averaged 30 points, 11 rebounds and two blocks per game as a senior in 2017
- · Posted 974 points during his senior campaign, one of the highest totals in Orange County history
- Established a school single-game record 46 pts (breaking own record) in a win over Crossroads
- Two-time Crestview League Player of the Year (junior and senior season)
- Two-time First Team All-Orange County selection by the Orange County Register
- · Averaged 23 pts. per game as a junior guiding Esperanza to its first conference title in four years
- Growth spurt transformed the 5-10 freshman in 2014 to a 6-8 senior in 2016
- Played for the So-Cal All-Stars AAU program

CAREER STATISTICS

Year	G-Gs	Min	Fg-Fga	Pct	3р-3ра	Pct	Ft-Fta	Pct	Reb	Avg	Pf	Ast	То	Blk	St	Тр	Avg
2017-18	0-0	0	0-0	.000	0-0	.000	0-0	.000	0	0	0.0	0	0	0	0	0	0.0

2017-18 GAME-BY-GAME

Opponent	Min. FG	3FG FT	0 D	R P	F A	TO B S Pts
Cal Poly		DNP				
Pacific		DNP				
EWU		DNP				
Northeastern		DNP				
N. Carolina		DNP				
Florida		DNP				
Ohio St.		DNP				
Portland St.		DNP				
Montana		DNP				
Long Beach St		DNP				
Denver						
San Francisco						
Kansas						
California						
UCLA						
USC						
Wash. St.						-
Washington						
Arizona St.						
Arizona						
USC						
UCLA						
Oregon St.						
Oregon						
Utah						
Colorado						
Washington						
Wash. St.						
Arizona						
Arizona St.						

1 • G • DAEJON DAVIS • FR • 6-3 • 175 • SEATTLE, WASH. • GARFIELD HS • UNDECLARED

CAREER HIGHS

Points	17, vs. Montana (11/29/17)
Rebounds	8, vs. North Carolina (11/20/17)
Assists	7, Florida (11/23/17)
Steals	2, Pacific (11/12/17)
Minutes	38, vs. Montana (11/29/17)

SEASON HIGHS

Points	17, vs. Montana (11/29/17)
Rebounds	8, vs. North Carolina (11/20/17)
Assists	7, Florida (11/23/17)
Steals	2, Pacific (11/12/17)
Minutes	38. vs. Montana (11/29/17)

Double-doubles

20-point games

30-point games

Double-figure pts.

Double-figure asts.

Category 2017-18 (Career)

0(0)

4 (4)

0 (0)

0(0)

0 (0)

- Has started all eight games he has played in
- Averaging 13.3 points, 4.3 rebounds and 4.0 assists in 32.0 minutes in his last three games. Averaged 3.0 ppg in first two games
- · Served as the starting point guard in his collegiate debut against Pacific. Missed season opener due to injury.
- Career-high 17 points in career-long 38 minutes in his last game, against Montana
- Posted 15 points in 26 minutes against Ohio State in the PK80
- 2017 graduate of Garfield High School in Seattle
- . Consensus top-50 prospect in 2017 class, ranked 39th by Scout, 58th by ESPN and 47th by Rivals
- Consensus top-15 national prospect at his position
- Selected to the 2015-16 USA Basketball Men's Junior National Team
- One of 18 finalists for the 2016 USA Basketball men's Under-17 World Championship Team
- Led the Garfield HS to Washington's Class 3A state championship game as a senior in 2017
- Averaged 18.8 points, 6.8 rebounds and 4.5 assists per game his senior season
- Associated Press Washington All-State selection
- Member of the Seattle Times' Star Times Team

CAREER STATISTICS

Year	G-Gs	Min	Fg-Fga	Pct	3р-3ра	Pct	Ft-Fta	Pct	Reb	Avg	Pf	Ast	То	Blk	St	Тр	Avg
2017-18	8-8	238	24-51	.471	2-8	.250	25-39	.641	35	4.4	22	36	42	2	4	75	9.4

Opponent	Min.	FG	3FG	FT	0	D	R	PF	A	то	В	S	Pts
Cal Poly				DNP									
Pacific*	26	1-2	0-0	2-2	0	1	1	4	5	3	0	2	4
EWU*	32	0-5	0-0	2-4	3	3	6	1	3	4	0	0	2
Northeastern*	27	4-10	0-1	2-4	0	4	4	4	6	5	0	1	10
N. Carolina*	28	3-5	0-0	4-6	0	8	8	3	3	5	0	1	10
Florida*	29	4-5	0-0	1-1	1	2	3	3	7	6	0	0	9
Ohio St.*	26	5-11	0-2	5-10	0	4	4	5	3	3	1	0	15
Portland St.*	32	2-5	1-2	3-6	1	3	4	1	5	11	1	0	8
Montana*	38	5-8	1-3	6-6	1	4	5	1	4	5	0	0	17
Long Beach St.				DNP									
Denver													
San Francisco													
Kansas													
California													
UCLA													
USC													
Wash. St.													
Washington													
Arizona St.													
Arizona													
USC													
UCLA													
Oregon St.													
Oregon													
Utah													
Colorado													
Washington													
Wash. St.													
Arizona													
Arizona St.													

2 • G • ROBERT CARTWRIGHT • JR • 6-2 • 180 • PASADENA, CALIF. • FLINTRIDGE PREPARATORY • SCIENCE, TECHNOLOGY & SOCIETY

Category


Double-doubles

20-point games

30-point games

Double-figure pts.

Double-figure asts.



CAREER HIGHS

oints	21, vs. Washington State (1/12/17)
Rebounds	5, at UCLA (1/8/17)
ssists	9, at UCLA (1/8/17)
Steals	3, 3x, last vs. Florida (11/23/17)
/linutes	40, at Long Beach State (12/3/17)

SEASON HIGHS

Points	19, vs. Portland St. (11/26/17)
Rebounds	4, 2x, last North Carolina (11/20/17)
Assists	6, at Long Beach State (12/3/17)
Steals	3, vs. Florida (11/23/17)
Minutes	40, at Long Beach State (12/3/17)

2017-18 (Career)

5 (14)

0(0)

0(1)

0(0)

Arizona Arizona St.

2017-18 GAME-BY-GAME

Opponent	Min.	FG	3FG	FT	0	D	R	PF	A	TO	В	S	Pts
Cal Poly*	32	4-9	2-4	0-0	0	2	2	0	4	3	0	1	10
Pacific	23	2-5	1-3	4-4	0	0	0	3	5	1	0	1	9
EWU	20	4-8	1-3	3-6	0	2	2	3	1	0	0	1	12
Northeastern	28	2-7	0-3	0-0	0	4	4	2	4	1	0	2	4
N. Carolina	26	0-5	0-1	2-4	0	4	4	1	4	1	0	2	2
Florida	23	6-10	2-4	3-3	0	2	2	2	4	2	0	3	17
Ohio St.	24	3-10	2-7	0-0	0	1	1	2	1	1	0	0	8
Portland St.	25	7-10	3-4	2-2	0	0	0	4	2	2	1	1	19
Montana*	33	3-7	1-2	4-4	1	1	2	0	5	1	0	1	11
Long Beach St.*	40	3-10	0-3	0-0	0	2	2	2	6	4	0	0	6
Denver													
San Francisco													
Kansas													
California													
UCLA													
USC													
Wash. St.													
Washington													
Arizona St.													
Arizona													
USC													
UCLA													
Oregon St.													
Oregon													
Utah													
Colorado													
Washington													
Wash. St.													

- · Has played in all 10 games, has started the last two contests
- 9.8 scoring average is 3.1 more ppg than his average last year
- · Averaging 27.4 minutes per game this season
- Played a career-long 40 minutes last time out at Long Beach St.
- · Season-high 19 points in 25 minutes vs. Portland St.
- · Played in all 31 games with 12 starts last season
- Averaged 24.7 minutes, played 20+ minutes in 26 contests
- Ranks eighth in the Pac-12 in assist/turnover ratio (2.3)
- · Finished last season ranked seventh in the conference in assists (4.2) in conference play
- Ranked fourth in Pac-12 in assist/turnover ratio (2.6) in conference play and sixth overall (2.3)
- Career-high 21 points to go along with seven assists against Washington State last year
- Career-highs in assists (9) and rebounds (5) to along with 18 points at UCLA last season
- Entered 2015-16 season as the starting point guard before he suffered a compound fracture of his right forearm in preseason practice, which required season-ending surgery

CAREER STATISTICS

Year	G-Gs	Min	Fg-Fga	Pct	3р-3ра	Pct	Ft-Fta	Pct	Reb	Avg	Pf	Ast	То	Blk	St	Тр	Avg
2014-15	36-1	399	23-64	.359	12-36	.333	11-17	.647	34	0.9	38	24	13	1	9	69	1.9
2015-16	-	-	-	-	-	-	-	-	-	-	-	-	-	-	-	-	
2016-17	31-12	765	74-209	.354	28-104	.269	32-42	.762	56	1.8	50	110	48	1	30	208	6.7
2017-18	10-3	274	34-81	.420	12-34	.353	18-23	.783	19	1.9	19	36	16	1	12	98	9.8
Totals	77-16	1438	131-354	.370	52-174	.299	61-82	.744	109	1.4	107	170	77	3	51	375	4.9

4 • G • ISAAC WHITE • FR • 6-1 • 185 • ADELAIDE, AUSTRALIA • SACRED HEARD COLLEGE HS • UNDECLARED

CAREER HIGHS

Points 20, vs. North Carolina (11/20/17)
Rebounds4, 2x, last vs. Portland St. (11/26/17)
Assists 3, vs. Eastern Washington (11/14/17)
Steals2, vs. Portland St. (11/26/17)
Minutes38, at Long Beach State (12/3/17)

SEASON HIGHS

Points	20, vs. North Carolina (11/20/17)
Rebounds	4, 2x, last vs. Portland St. (11/26/17)
Assists	. 3, vs. Eastern Washington (11/14/17)
Steals	
Minutes	38, at Long Beach State (12/3/17)

Double-figure pts.

Double-figure asts.

20-point games

30-point games

Category Double-doubles

2017-18 (Career)

0(0)

5 (5)

0(0)

1(1)

- · Has played in all 10 games with nine starts
- Ranks third on the team in scoring at 11.0 ppg
- · Posted a career-high 20 points against No. 9 North Carolina
- Played a career-long 38 minutes last time out at Long Beach St.
- Leads all Pac-12 freshmen in three-point FGs (2.4) per game
- · Has recorded five three-pointers in a game twice this season
- · Connected on a three-pointer in every game this season, with multiple threes in five contests
- 17 points in his collegiate debut was most in nearly 40 years
- · One of Australia's top prospects
- · Led South Australia to the 2017 national title
- Averaged 20.9 points, while also leading national team in assists, free throws (80)
- Posted a 53.6 shooting percentage from three-point range in high school
- Led South Australia team in scoring each of the his two years at the U20 Junior Championships
- Led U18 Australian team to a 50-3 record
- · Named the Premier League's top Under 21 player playing for the Sturt Sabres
- Averaged 15.0 points his first season and nearly 30.0 points last season
- · Posted a 65-point performance (10 three-pointers) against West Adelaide

CAREER STATISTICS

Year	G-Gs	Min	Fg-Fga	Pct	3р-3ра	Pct	Ft-Fta	Pct	Reb	Avg	Pf	Ast	То	Blk	St	Тр	Avg
2017-18	10-9	282	34-85	.400	24-61	.393	18-23	.783	18	1.8	12	10	15	0	2	110	11.0

Opponent	Min.	FG	3FG	FT	0	D	R	PF	A	ΤO	В	S	Pts
Cal Poly*	26	5-9	5-5	2-4	0	2	2	1	1	2	0	0	17
Pacific*	23	2-7	1-6	0-0	0	0	0	1	2	2	0	0	5
EWU*	36	2-10	1-7	0-0	0	2	2	3	3	0	0	0	5
Northeastern*	35	5-7	3-3	4-4	0	4	4	0	1	1	0	0	17
N. Carolina*	34	7-12	3-7	3-4	0	1	1	1	0	2	0	0	20
Florida*	24	1-7	1-5	2-2	0	2	2	0	1	0	0	0	5
Ohio St.*	33	2-8	1-6	4-4	0	1	1	2	0	4	0	0	9
Portland St.*	22	3-8	3-7	2-2	0	4	4	2	1	2	0	2	11
Montana	11	1-6	1-5	1-1	0	1	1	1	0	1	0	0	4
Long Beach St.*	38	6-11	5-10	0-2	0	1	1	1	1	1	0	0	17
Denver													
San Francisco													
Kansas													
California													
UCLA													
USC													
Wash. St.													
Washington													
Arizona St.													
Arizona													
USC													
UCLA													
Oregon St.													
Oregon													
Utah													
Colorado													
Washington													
Wash. St.													
Arizona													
Arizona St.													

5 • F • KODYE PUGH • R-FR • 6-8 • 205 • BALTIMORE, MD. • BLAIR ACADEMY (N.J.) • UNDECLARED



CAREER HIGHS

Points	
Rebounds	1, 3x, last vs. Ohio St. (11/24/17)
Assists	
Steals	
Minutes 14, 2	x, last vs. North Carolina (11/20/17)

SEASON HIGHS

Points	3, vs. Florida (11/23/17)
Rebounds1, 3	x, last vs. Ohio St. (11/24/17)
Assists	3, vs. Ohio St. (11/24/17)
Steals	1, vs. Cal Poly (11/10/17)
Minutes 14, 2x, last	vs. North Carolina (11/20/17)

2017-18 (Career)

0(0)

0(0)

0 (0)

0 (0)

0(0)

Category

Double-doubles

Double-figure pts.

Double-figure reb.

20-point games

30-point games

Made debut in season opener after redshirting last year

- Has missed five total games with ankle injury suffered in second game. Returned for three games, before re-aggravating injury.
- . Three assists in six minutes of action in his last game vs. Ohio St.
- · 2016 graduate of Blair Academy in Blairstown, New Jersey
- · Member of the Rivals100 team
- Top-100 prospect by both Scout.com and 247Sports.com
- · Ranked No. 11 at his position by 247Sports.com and No. 21 by ESPN.com
- Averaged 14 points and six rebounds during senior season for the Buccaneers
- 2015-16 All-Mid-Atlantic Prep League
- · Played two seasons at Boys' Latin School of Maryland
- Two-time MVP and two-time all-conference selection at Boys' Latin School of Maryland
- Averaged 20.2 points and 10.1 rebounds with 14 double-doubles as a junior
- Second-team All-USA Maryland Boys Basketball pick and a DMVelite All-Maryland first-team pick his junior season of high school

CAREER STATISTICS

Year	G-Gs	Min	Fg-Fga	Pct	3р-3ра	Pct	Ft-Fta	Pct	Reb	Avg	Pf	Ast	То	Blk	St	Тр	Avg
2017-18	5-0	47	1-7	.143	0-4	.000	3-5	.600	3	0.6	7	5	5	0	1	5	1.0

2017-18 GAME-BY-GAME

Opponent	Min.	EC.	3FG	ET	^	D	R	DE	٨	τn	D	c	Pts
Cal Poly	14	0-1	0-1	2-2	0	1	1	4	0	1	0	1	2
Pacific	2	0-0	0-0	0-0	0	0	0	0	0	0	0	0	
EWU		0 0	0 0	DNP	-	•				•		_	
Northeastern				DNP									
N. Carolina	14	0-4	0-3	0-0	0	0	0	2	2	3	0	0	0
Florida	11	1-1	0-0	1-2	0	1	1	0	0	1	-	0	3
Ohio St.	6	0-1	0-0	0-1	1	0	1	1	3	0	Ť	0	0
Portland St.	0	U-1	0-0	DNP		U		-	J	U	U	U	
Montana SI.				DNP									
Long Beach St				DNP							_	_	
Denver											_	_	
San Francisco													
Kansas													
California													
UCLA													
USC													
Wash. St.													
Washington													
Arizona St.													
Arizona													
USC													
UCLA													
Oregon St.													
Oregon													
Utah													
Colorado													
Washington													
Wash. St.													
Arizona													
Arizona St.													

10 • F • MICHAEL HUMPHREY • SR • 6-9 • 245 • PHOENIX, ARIZ. • SUNNYSLOPE HS • SCIENCE, TECHNOLOGY & SOCIETY



CAREER HIGHS

Points	27, at UCLA (1/8/17)
Rebounds	18, vs. Pacific (11/12/17)
Assists	4, at USC (1/5/17)
Blocks	. 7, vs. Green Bay (11/13/15)
Minutes37, at	t Washington State (2/18/16)

SEASON HIGHS

Points	26, vs. Pacific (11/12/17)
Rebounds	18, vs. Pacific (11/12/17)
Assists	2, vs. North Carolina (11/20/17)
Blocks 2	, Eastern Washington (11/14/17)
Minutes35	, Eastern Washington (11/14/17)

2017-18 (Career)

3 (11)

6 (33)

4 (16)

1 (6)

0(0)

Category

Double-doubles

Double-figure pts.

Double-figure reb.

20-point games

30-point games

· Third-year starting center and first-year team captain

- Fifth in the Pac-12 in free-throw percentage (86.1), 31-for-36
- Leads team and ranks fifth in Pac-12 in rebounding (8.6 rpg)
- · Active career rebounding leader with 545 rebounds
- Active career games leader (100), six more than Dorian Pickens
- Three double-doubles on the year and 11 in his career
- Career-high 18 rebounds with season-high 26 points vs. Pacific
- Started 24 games last season, including 16 of the last 17 contests (did not start on Senior Day)
- Played in 30 of 31 games last season
- Started 25 games overall, coming off the bench in five contests in 2016-17
- Ranked 13th in the Pac-12 in rebounding (7.4 rpg) in conference play and 15th overall (6.2 rpg)
- Ranked fifth in the Pac-12 in off. rebs. (2.8 orpg) in conference play and 10th overall (2.2 orpg)
- Grabbed 94 rebounds (9.4 rpg) over a 10-game stretch in Pac-12 play
- Career-high 27 points and 14 rebounds in 34 minutes at UCLA

CAREER STATISTICS

Year	G-Gs	Min	Fg-Fga	Pct	3р-3ра	Pct	Ft-Fta	Pct	Reb	Avg	Pf	Ast	То	Blk	St	Тр	Avg
2014-15	30-6	338	41-74	.554	0-2	.000	11-22	.500	81	2.7	76	13	15	23	11	93	3.1
2015-16	30-27	726	128-260	.492	9-28	.321	45-70	.643	191	6.4	95	23	45	38	30	310	10.3
2016-17	30-25	721	113-248	.456	6-27	.222	51-70	.729	187	6.2	104	28	48	18	27	283	9.4
2017-18	10-10	267	36-84	.429	8-16	.500	31-36	.861	86	8.6	33	5	15	7	6	111	11.1
Totals	100-68	2052	318-666	.477	23-73	.315	138-198	.697	545	5.5	308	69	123	86	74	797	8.0

_					_	_	_		_		_	_	_
Opponent	Min.	_	3FG		Ť	_	R			_		_	Pts
Cal Poly*	28	0-2	0-0	0-0	1	8	9	1	1	1	1	0	0
Pacific*	31	6-12	2-3	12-14	3		18	_	0	3	2	0	26
EWU*	35	3-13	0-4	2-3	1		11	_	0	1	2	1	8
Northeastern*		6-11	2-2	3-3	5	6	11	2	1	1	0	1	17
N. Carolina*	24	3-8	2-2	2-2	1	3	4	3	2	1	0	1	10
Florida*	18	3-4	0-0	4-4	0	1	1	4	0	2	1	0	10
Ohio St.*	31	3-11	1-2	2-2	1	8	9	5	0	1	0	3	9
Portland St.*	20	3-6	0-0	0-0	1	4	5	4	1	4	0	0	6
Montana*	27	3-6	0-0	6-8	3	9	12	2	0	0	1	0	12
Long Beach St.*	22	6-11	1-3	0-0	1	5	6	4	0	1	0	0	13
Denver													
San Francisco													
Kansas													
California													
UCLA													
USC													
Wash. St.													
Washington													
Arizona St.													
Arizona													
USC													
UCLA													
Oregon St.													
Oregon													
Utah													
Colorado													
Washington													
Wash. St.													
Arizona													
Arizona St.													

11 • G • DORIAN PICKENS• SR • 6-5 • 215 • PHOENIX, ARIZ. • PINNACLE HS • COMMUNICATION



CAREER HIGHS

Points	25, 2x, last vs. Idaho (12/22/16)
Rebounds	
Assists	8, vs. Charleston So. (11/15/15)
Steals	. 4, 3x, last vs. Oregon State (2/22/17)
Minutes	. 37, 3x, last vs. SetonHall (11/27/16)

SEASON HIGHS

Points	11, vs. Pacific (11/12/17)
Assists	4, vs. Pacific (11/12/17)
	1, 2x, last vs. Pacific (11/12/17)
Minutes	31, vs. Pacific (11/12/17)

2017-18 (Career)

0(1)

1 (41)

0(1)

0 (8)

0(0)

Category

Double-doubles

Double-figure pts.

Double-figure reb.

20-point games

30-point games

2017-18 GAME-BY-GAME

Opponent	Min.	FG	3FG	FT	0	D	R	PF	Α	ΤO	В	S	Pts
Cal Poly*	28	3-9		4-5	0	3	3	1	1	1	0	1	10
Pacific*	31	3-10	2-8	3-3	1	5	6	2	4	3	0	1	11
EWU				DNP									
Northeastern				DNP									
N. Carolina				DNP									
Florida				DNP									
Ohio St.				DNP									
Portland St.				DNP									
Montana				DNP									
Long Beach St				DNP									
Denver													
San Francisco													
Kansas													
California													
UCLA													
USC													
Wash. St.													
Washington													
Arizona St.													
Arizona													
USC													
UCLA													
Oregon St.													
Oregon													
Utah													
Colorado													
Washington													
Wash. St.													
Arizona													
Arizona St.													

- Second-year starting forward and first-year team captain
- · Has missed last eight games with a foot injury suffered vs. Pacific
- Had his streak of 63 consecutive games played snapped in Eastern Washington game earlier this year
- Named to the 2017 National Association of Basketball Coaches Honors Court, recognizing juniors & seniors with at least 3.2 GPA
- Only player to start all 31 games last season
- Registered at least one three-point field goal in all but four games, with multiple three-point field goals in 19 contests last season
- Led the team in minutes played with 29.9 mpg, ranked second in scoring with 12.6 ppg
- Ranked 23rd in the Pac-12 in scoring (12.6 ppg) in conf. games and 24th overall (12.3 ppg)
- Ranked ninth in the Pac-12 in three-point field goals made in conference play with 39 (2.2) and 11th overall with 67 (2.2)
- · Currently owns more than 150 pairs of shoes

CAREER STATISTICS

Year	G-Gs	Min	Fg-Fga	Pct	3р-3ра	Pct	Ft-Fta	Pct	Reb	Avg	Pf	Ast	То	Blk	St	Тр	Avg
2014-15	31-1	267	17-48	.354	9-25	.360	18-26	.692	31	1.0	20	17	14	1	6	61	2.0
2015-16	30-19	880	117-280	.418	52-144	.361	84-114	.737	109	3.6	65	56	33	4	31	370	12.3
2016-17	31-31	927	123-287	.429	67-169	.396	79-107	.738	109	3.5	57	38	43	3	32	392	12.6
2017-18	2-2	59	6-19	.316	2-13	.154	7-8	.875	9	4.5	3	5	4	0	2	21	10.5
Totals	94-53	2133	263-634	.415	130-351	1 .370	188-255	.737	258	2.7	145	116	94	8	71	844	9.0

13 • F • OSCAR DA SILVA • FR • 6-9 • 210 • MUNICH, GERMANY • LUDWIG GYMNASIUM • UNDECLARED

Category 201 Double-doubles

Double-figure pts.

Double-figure reb.

20-point games

30-point games

CAREER HIGHS

Points	14, vs. Ohio St. (11/24/17)
Rebounds	17, vs. Eastern Washington (11/14/17)
Assists	2, vs. Ohio St. (11/24/17)
Blocks 2	2, 3x, last vs. North Carolina (11/20/17)
Minutes	38 vs. Eastern Washington (11/14/17)

SEASON HIGHS

Points	14, vs. Ohio State (11/24/17)
Rebounds 17, vs.	Eastern Washington (11/14/17)
Assists	2, vs. Ohio State (11/24/17)
Blocks 2, 3x, la	st vs. North Carolina (11/20/17)
Minutes 38 vs.	Eastern Washington (11/14/17)

2017-18 (Career)

1(1)

2 (2)

1(1)

0(0)

0(0)

- One of three freshmen starters, has started last eight games
- Has averaged 27.4 minutes per game
- Posted his first career double-double with 12 points and 17 rebounds against Eastern Washington
- Second among Pac-12 freshmen in blocks with 10
- Season-best 14 points against Ohio State in the PK80
- Native of Munich, regarded as one of Germany's top prospects
- Played for Germany's Under 19 National Team that competed in the 2017 FIBA U19 World Cup in Cairo, Egypt, leading Germany to fifth place in the tournament
- Started all seven games for Germany in the tournament and averaged 10.3 points, 4.0 rebounds, 1.7 steals and 1.4 blocks in 25.7 minutes per game
- Competed for Germany in the Under 18 European Championship in 2016, leading Germany to a fourth-place finish with an average of 9.5 points and 6.0 rebounds per game
- Also played for Germany's Under 18 National Team in the prestigious Albert Schweitzer Tournament in April of 2016, averaging 7.0 points, 5.4 rebounds and 1.7 blocks.
- Member of the Nachwuchs & Jugend Basketball Bundesliga's (NBBL) MTSV Schwabing
- · Speaks six languages fluently

CAREER STATISTICS

Year	G-Gs	Min	Fg-Fga	Pct	3р-3ра	Pct	Ft-Fta	Pct	Reb	Avg	Pf	Ast	То	Blk	St	Тр	Avg
2017-18	10-8	274	23-46	.500	6-10	.600	11-15	.733	56	5.6	31	8	24	10	9	63	6.3

Opponent	Min.	FG	3FG	FT	0	D	R	PF	Α	TO	В	S	Pts
Cal Poly	21	3-4	1-1	0-0	2	2	4	0	1	4	2	2	7
Pacific	21	1-3	0-0	5-6	3	3	6	3	0	0	2	1	7
EWU*	38	5-9	0-0	2-2	6	11	17	5	0	2	0	1	12
Northeastern*	26	2-5	1-2	0-0	2	2	4	3	0	0	1	0	5
N. Carolina*	21	2-4	1-2	0-0	0	2	2	5	1	4	2	0	5
Florida*	28	2-5	1-3	2-2	1	4	5	4	1	2	1	1	7
Ohio St.*	37	5-7	2-2	2-2	2	1	3	3	2	1	1	2	14
Portland St.*	33	2-5	0-0	0-1	2	6	8	5	1	3	1	0	4
Montana*	20	0-3	0-0	0-0	1	1	2	2	1	4	0	0	0
Long Beach St.*	29	1-1	0-0	0-1	2	3	5	1	1	4	0	2	2
Denver													
San Francisco													
Kansas													
California													
UCLA													
USC													
Wash. St.													
Washington													
Arizona St.													
Arizona													
USC													
UCLA													
Oregon St.													
Oregon													
Utah													
Colorado													
Washington													
Wash. St.													
Arizona													
Arizona St.													

14 • F • MARCUS SHEFFIELD • JR • 6-5 • 180 • ALPHARETTA, GA. • CHATTAHOOCHEE HS • COMPUTER SCIENCE



CAREER HIGHS

SEASON HIGHS

Points
Rebounds
Assists
Steals
Minutes

Double-doubles

Double-figure pts.

Double-figure reb.

20-point games

30-point games

Category 2017-18 (Career)

0(0)

0 (12)

0(0)

0 (1)

0 (1)

Projected starting forward, who has missed the first 10 games with a foot injury

- Played in all 31 games with five starts last season
- Averaged 18.9 minutes, played 20+ min.in 14 contests last year
- Career-high 35 points (tied for 19th-most in a game in school history) in a career-long 32 min. in the Pac-12 opener vs. ASU
- Averaged 6.7 ppg, recording double figures in the scoring column in six games
- Led team with 19 points (8-of-9 FT) off the bench in first meeting with Colorado
- · Matched his career-high with six rebounds at home against Washington State
- Poured in 17 points against Cal State Northridge
- Career-best three steals on three occasions, against Arizona State (at ASU and in the Pac-12 Tournament) and Colorado State
- Played at least 20 minutes in nine of his final 14 games last season
- First Team All-State selection in Georgia as a senior, averaging 28.0 ppg
- Father, Marcus, played basketball at Morgan State and in Puerto Rico

CAREER STATISTICS

Year	G-Gs	Min	Fg-Fga	Pct	3р-3ра	Pct	Ft-Fta	Pct	Reb	Avg	Pf	Ast	То	Blk	St	Тр	Avg
2015-16	28-4	467	56-144	.389	17-45	.378	40-57	.702	63	2.3	40	28	32	2	13	169	6.0
2016-17	31-5	587	66-182	.363	23-71	.324	52-64	.813	48	1.5	39	48	38	2	26	207	6.7
2017-18	0-0	000	0-0	.000	0-0	.000	0-0	.000	0	0.0	0	0	0	0	0	0	0.0
Totals	58-9	1033	119-318	.374	38-112	.339	92-121	.760	109	1.9	79	72	70	4	36	368	6.3

2017-18 GAME-BY-GAME

Opponent	Min. FG	3FG FT	0 D R	PF A	TO B S	Pts
Cal Poly		DNP				
Pacific		DNP				
EWU		DNP				
Northeastern		DNP				
N. Carolina		DNP				
Florida		DNP				
Ohio St.		DNP				
Portland St.		DNP				
Montana		DNP				
Long Beach St.		DNP				
Denver						
San Francisco						
Kansas						
California						
UCLA						
USC						
Wash. St.						
Washington						
Arizona St.						
Arizona						
USC						
UCLA						
Oregon St.						
Oregon						
Utah						
Colorado						
Washington						
Wash. St.						
Arizona						
Arizona St.						

20 • C • JOSH SHARMA • JR • 7-0 • 220 • LEXINGTON, MASS. • NORTHFIELD MT. HERMON HS • SCIENCE, TECHNOLOGY & SOCIETY



CAREER HIGHS

Points	15, vs. CSUN (11/15/16)
Rebounds	7, 3x, last vs. Montana (11/29/17)
Assists	.1, 4x, last vs. Cal Poly (11/10/17)
Blocks	4, 2x, last vs. Montana (11/29/17)
Minutes	26, at USC (1/5/17)

SEASON HIGHS

Points	9, vs. Florida (11/23/17)
Rebounds	7, vs. Montana (11/29/17)
Assists	1, vs. Cal Poly (11/10/17)
Blocks	4, vs. Montana (11/29/17)
Minutes	20, vs. Florida (11/23/17)

Double-doubles
Double-figure pts.

Double-figure reb.

20-point games

30-point games

Category 2017-18 (Career)

0 (1)

0 (0)

0 (0)

0 (0)

· Has appeared in each of the first 10 games

- Season-high nine points and six rebounds in season-long 20 minutes against No. 7 Florida in the PK80
- Matched career-highs in blocks (4) and rebounds (7) vs. Montana
- · Has posted nine blocks over the last four games
- Ranks 10th in the Pac-12 in blocks per game (1.3)
- · Saw action in all 31 games last season
- Averaged 13.4 minutes per contest in 2016-17
- Recorded a team-best 34 blocks on the year, including 21 blocks in Pac-12 play
- Ranked eighth in the Pac-12 in blocks (1.2 bpg) in conference action and 13th overall (1.1 bpg)
- Recorded multiple blocks in 11 games last year
- · Posted career-high 15 points to go along with five rebs in 19 minutes against Cal State Northridge
- · Registered career-best seven rebounds at USC and against Washington
- Grabbed at least five rebounds in nine games this season

CAREER STATISTICS

Year	G-Gs	Min	Fg-Fga	Pct	3р-3ра	Pct	Ft-Fta	Pct	Reb	Avg	Pf	Ast	То	Blk	St	Тр	Avg
2015-16	26-0	205	22-46	.478	1-6	.167	5-13	.385	40	1.5	43	3	6	23	5	50	1.9
2016-17	31-0	416	41-105	.390	6-22	.273	13-29	.448	89	2.9	80	4	22	34	8	101	3.3
2017-18	10-0	125	14-27	.519	2-6	.333	11-18	.611	34	3.4	20	2	10	13	4	41	4.1
Totals	67-0	746	77-178	.433	9-34	.265	29-60	.483	163	2.4	143	9	38	70	17	192	2.9

Pacific EWU Northeastern*	13	1-2 2-4 1-3 2-2	0-1 0-2 0-0 0-0	2-2 0-0 0-2	0	2	2	2	1	1	1	0	4
EWU Northeastern*	7 11 13	1-3 2-2	0-0		0	1	1				_		
Northeastern*	11	2-2		0-2		-	1	3	0	1	0	0	4
	13		0-0	0 2	0	0	0	0	0	1	0	0	2
N Carolina				0-0	1	2	3	0	0	1	1	0	4
ii. caronna		1-4	0-1	2-2	1	1	2	0	0	0	2	0	4
Florida	20	3-5	2-2	1-4	1	5	6	4	0	0	0	0	9
Ohio St.	9	0-0	0-0	2-2	1	2	3	2	0	0	2	0	2
Portland St.	15	1-1	0-0	0-0	1	3	4	5	0	2	2	0	2
Montana	13	1-2	0-0	4-6	2	5	7	2	0	2	4	2	6
Long Beach St.	18	2-4	0-0	0-0	2	4	6	2	1	2	1	2	4
Denver													
San Francisco													
Kansas													
California													
UCLA													
USC													
Wash. St.													
Washington													
Arizona St.													
Arizona													
USC													
UCLA													
Oregon St.													
Oregon													
Utah													
Colorado													
Washington													
Wash. St.													
Arizona													
Arizona St.													

22 • F • REID TRAVIS • JR • 6-8 • 245 • MINNEAPOLIS, MINN. • DELASALLE HS • SCIENCE, TECHNOLOGY, AND SOCIETY



CAREER HIGHS

Points	
Rebounds	17, vs. Harvard (11/11/16)
Assists	4, 2x, last vs. Cal Poly (11/10/17)
Steals	3, 2x, last vs. North Carolina (11/20/17)
Minutes	40, vs. Northeastern (11/17/17)

SEASON HIGHS

Points	28, vs. Portland St. (11/26/17)
Rebounds	14, vs. Portland St. (11/26/17)
Assists	4, vs. Cal Poly (11/10/17)
Steals 3, 2x,	last vs. North Carolina (11/20/17)
Minutes	40, vs. Northeastern (11/17/17)

Double-doubles Double-figure pts.

Double-figure reb.

20-point games

30-point games

Category 2017-18 (Career)

10 (45)

3 (18)

8 (17)

0 (0)

Arizona St.

2017-18 GAME-BY-GAME

- 1														
)	Opponent	Min.	FG	3FG	FT	0	D	R	PF	Α	TO	В	S	Pts
)	Cal Poly*	35	9-16	1-2	7-10	6	6	12	0	4	3	0	1	26
)	Pacific*	34	7-12	0-2	9-10	1	5	6	3	3	1	0	1	23
)	EWU*	32	6-14	0-2	8-10	1	4	5	3	1	0	0	0	20
)	Northeastern*	40	7-14	0-0	2-4	0	4	4	2	2	1	0	3	16
i۱	N. Carolina*	34	8-13	1-3	4-9	1	5	6	3	2	3	0	3	21
Ш	Florida*	30	6-12	1-3	10-11	0	5	5	3	1	5	0	1	23
Ш	Ohio St.*	31	4-13	0-2	6-9	2	4	6	5	2	3	0	1	14
Ш	Portland St.*	34	10-18	0-0	8-11	6	8	14	3	1	4	0	0	28
Ш	Montana*	39	8-16	0-1	4-8	1	8	9	3	0	3	0	1	20
Ш	Long Beach St.*	39	10-19	0-2	6-7	6	5	11	3	2	3	0	1	26
Ш	Denver													
1	San Francisco													
١	Kansas													
١	California													
١	UCLA													
١	USC													
١	Wash. St.													
١	Washington													
١	Arizona St.													
١	Arizona													
١	USC													
١	UCLA													
١	Oregon St.													
١	Oregon													
١	Utah													
١	Colorado													
١	Washington													
	Wash. St.													
١	Arizona													

- Third-year starter and third-year captain
- Member of the Naismith Trophy, Oscar Robertson Trophy, Karl Malone Award and Lute Olson Award and preseason watch list
- Second in the Pac-12 in scoring and 10th in conf. in rebounding
- · Three double-doubles this season and 13 in his career
- Has averaged 24.7 pts. and 11.3 rebs. in his last three games
- Collected 28 points and a season-high 14 rebounds against Portland State
- · Has attempted 17 threes in first 10 games this year after attempting one in first 63 games
- Has recorded 18 assists already this season after totaling 14 assists in 27 games last season
- 2017 First Team All-Pac-12 selection by the coaches
- 2017 National Association of Basketball Coaches Second Team All-District selection
- Only player in the Pac-12 and one of only five individuals in the top six conferences to finish last season ranked in the top five of his conference in both scoring and rebounding
- Led the team in nine categories last season
- Career-high 29 points and nine rebounds at No. 4 Kansas

CAREER STATISTICS

Year	G-Gs	Min	Fg-Fga	Pct	3р-3ра	Pct	Ft-Fta	Pct	Reb	Avg	Pf	Ast	То	Blk	St	Тр	Avg
2014-15	28-12	646	67-137	.489	0-0	.000	39-85	.459	156	5.6	60	12	27	7	24	173	6.2
2015-16	8-8	262	39-70	.557	0-0	.000	24-50	.480	57	7.1	19	6	17	5	6	102	12.8
2016-17	27-27	813	176-304	.579	0-1	.000	118-181	.652	239	8.9	64	14	56	5	14	470	17.4
2017-18	10-10	348	75-147	.510	3-17	.176	64-89	.719	78	7.8	28	18	26	0	12	217	21.7
Totals	73-57	2069	357-658	.543	3-18	.167	245-405	.605	530	7.3	171	50	126	17	56	962	13.2

25 • G • BLAKE PAGON • SO • 6-4 • 190 • HAYMARKET, VA. • BATTLEFIELD HS • UNDECLARED



CAREER HIGHS

Points	2, Cal State East Bay (12/16/16)
	4, vs. Montana (11/29/17)
Assists	2, vs. Montana (11/29/17)
Steals	1, 2x, last vs. Montana (11/29/17)
Minutes	19, vs. Montana (11/29/17)

SEASON HIGHS

Points	
Rebounds4,	vs. Montana (11/29/17)
Assists2,	vs. Montana (11/29/17)
Steals1,	vs. Montana (11/29/17)
Minutes19,	vs. Montana (11/29/17)

2017-18 (Career)

0(0)

0(0)

0(0)

0 (0)

0 (0)

Category

Double-doubles

Double-figure pts.

Double-figure reb.

20-point games

30-point games

- Has played in eight games overall, including each of the last seven
- Has played 51 total minutes over the last three games, after totaling 21 minutes in Stanford's first seven games
- Played a career-long 19 minutes with a career-best four rebounds and two assists against Montana
- Collected two rebounds in 18 minutes against Portland State
- Saw action in five games last season, scoring lone career points on free throws against CSUEB
- One of three individuals in Battlefield HS history to score 1,000 pts.
- Interested in computer science, interned at In-Q-Tel in Silicon Valley last summer where he learned advanced coding and helped develop defenses to cyber threats
- Parents are Garrett and Amanda, both also studied at Stanford
- Has four brothers, Chase (15), Max (11), Reese (8) and Colt (4)
- Mother, Amanda, was a standout track and field competitor and swimmer at Stanford

CAREER STATISTICS

Year	G-Gs	Min	Fg-Fga	Pct	3р-3ра	Pct	Ft-Fta	Pct	Reb	Avg	Pf	Ast	То	Blk	St	Тр	Avg
2016-17	5-0	10	0-2	.000	0-1	.000	2-2	1.000	2	0.4	0	0	1	0	1	2	0.4
2017-18	8-0	72	0-2	.000	0-2	.000	0-1	.000	10	1.3	8	5	3	0	1	0	0.0
Totals	13-0	82	0-4	.000	0-3	.000	2-3	.667	12	0.9	8	5	4	0	2	2	0.2

Opponent	Min.	FG	3FG	FT	0	D	R	PF	A	TO	В	S	Pts
Cal Poly	1	0-0	0-0	0-0	0	1	1	0	0	0	0	0	0
Pacific				DNP									
EWU				DNP									
Northeastern	2	0-0	0-0	0-0	0	0	0	0	0	0	0	0	0
N. Carolina	2	0-0	0-0	0-0	0	0	0	0	0	0	0	0	0
Florida	13	0-0	0-0	0-1	0	1	1	2	1	0	0	0	0
Ohio St.	3	0-0	0-0	0-0	0	0	0	0	0	0	0	0	0
Portland St.	18	0-1	0-1	0-0	0	2	2	1	1	0	0	0	0
Montana	19	0-0	0-0	0-0	0	4	4	3	2	2	0	1	0
Long Beach St.	14	0-1	0-1	0-0	0	2	2	2	1	1	0	0	0
Denver													
San Francisco													
Kansas													
California													
UCLA													
USC													
Wash. St.													
Washington													
Arizona St.													
Arizona													
USC													
UCLA													
Oregon St.													
Oregon													
Utah													
Colorado													
Washington													
Wash. St.													
Arizona													
Arizona St.													

33 • F • TREVOR STANBACK • SO • 6-11 • 220 • PASADENA, CALIF. • MARANATHA HS • UNDECLARED



CAREER HIGHS

Points	5, at Oregon (1/21/17)
Rebounds	2, 5x, last vs. N. Carolina (11/20/17)
Assists	1, 6x, last at Oregon (1/21/17)
Blocks	2, at Colorado (3/2/17)
Minutes	12, vs. CSUEB (12/16/16)

SEASON HIGHS

Points	2, 2x, last vs. Florida (11/23/17)
Rebounds	2, vs. North Carolina (11/20/17)
Assists	
Blocks	
Minutes 4, 2x	, last vs. North Carolina (11/20/17)

2017-18 (Career)

0 (0)

0 (0)

0(0)

0 (0)

0 (0)

Category

Double-doubles

Double-figure pts.

Double-figure reb.

20-point games

30-point games

- Has played in five games, with a season-long four minutes
- Saw action in 16 games, including 10 Pac-12 contests last season
- Averaged 5.7 minutes per contest last season
- Season-long 12 minutes of action against Cal State East Bay
- Scored season-best five points and collected two rebs. in 11 minutes of action at Oregon
- Posted a season-best two blocks in 11 minutes of action at Colorado
- · Made collegiate debut against Harvard in the season opener
- Scored first career points on a pair of free throws against Cal State Northridge
- 2016 graduate of Maranatha High School in Pasadena, California
- Consensus four-star prospect in 2016 class by the major recruiting services
- Ranked as 13th-best power forward in the nation by Scout.com and 68th-best prospect overall
- Member of the Rivals100 for the Class of 2016; group ranks him as the 88th-best prospect

CAREER STATISTICS

Year	G-Gs	Min	Fg-Fga	Pct	3р-3ра	Pct	Ft-Fta	Pct	Reb	Avg	Pf	Ast	То	Blk	St	Тр	Avg
2016-17	16-0	91	3-17	.176	0-0	.000	4-14	.286	11	0.7	8	6	5	3	3	10	0.6
2017-18	5-0	10	2-3	.667	0-0	.000	0-0	.000	2	0.4	1	0	0	0	2	4	0.8
Totals	21-0	101	5-20	.250	0-0	.000	4-14	.286	13	0.6	9	6	5	3	5	14	0.7

Opponent	Min.	FG	3FG	FT	0	D	R	PF	A	TO	В	S	Pts
Cal Poly	4	1-1	0-0	0-0	0	0	0	1	0	0	0	0	2
Pacific	1	0-0	0-0	0-0	0	0	0	0	0	0	0	0	0
EWU				DNP									
Northeastern				DNP									
N. Carolina	4	0-1	0-0	0-0	1	1	2	0	0	0	0	1	0
Florida	2	1-1	0-0	0-0	0	0	0	0	0	0	0	1	2
Ohio St.				DNP									
Portland St.	1	0-0	0-0	0-0	0	0	0	0	0	0	0	0	0
Montana				DNP									
Long Beach St				DNP									
Denver													
San Francisco													
Kansas													
California													
UCLA													
USC													
Wash. St.													
Washington													
Arizona St.													
Arizona													
USC													
UCLA													
Oregon St.													
Oregon													
Utah													
Colorado													
Washington													
Wash. St.													
Arizona													
Arizona St.													

THE LAST TIME

INCLA	31 IIIVIE
TEAM	INDIVIDUAL
Scored 100 points	Player recorded a double-double
Stanford 103, vs. BYU (11-11-13) Opponent 108, Florida (11-23-17)	StanfordReid Travis (26 pts/11 rebs), at Long Beach State (12-3-17) OpponentIvan Rabb (16 pts/13 rebs), vs. California (2-17-17)
Scored less than 50 points	Two players recorded a double-double
Stanford	Stanford Travis (17 pts/11 rebs)/Humphrey (16 pts/13 rebs), at ASU (2-11-17)
Opponent	OpponentKevon Looney/Tony Parker, at UCLA (1-8-15)
Scored less than 40 points	Player recorded a triple-double
Stanford	StanfordBrook Lopez (18 pts/11 reb/12 blk), vs. USC (1-25-07)
Opponent38, vs. Carroll College (12-27-15)	OpponentKyle Weaver (14 pts/13 reb/10 ast), vs. Wash. St. (1-13-07)
Overtime game	Game decided by buzzer-beater
Stanford winvs. Utah (70-68 on 1-1-16)	Stanford win Lawrence Hill, at Virginia (1-7-07)
Stanford lossat UCLA (86-61 in 2OT on 1-8-15)	Stanford lossLamont Jones, vs. Arizona (2-27-10)
Double Overtime game	30 points
Stanford winat Oregon State (103-101 in 4OT on 1-7-12)	Stanford Marcus Sheffield (35), vs. Arizona State (12-30-16)
Stanford lossat UCLA (86-61 in 2OT on 1-8-15)	OpponentMarkelle Fultz (34), vs.Washington (1-14-17)
40-point win	40 points
Stanford Stanford 83, Carroll College 38 (12-27-15)	Stanford
OpponentOregon State 81, Stanford 38 (1-11-82)	OpponentDamon Stoudamire (45), vs. Arizona (1-14-95)
50-point win	Two players with 20 or more points
Stanford 111, Harvard 56 (11-9-07)	Stanford Humphrey (26)/Travis (23), vs. Pacific (11-12-17)
Opponentnever	Opponent Berry II (29)/Williams (20), North Carolina (11-20-17)
60 points in a half	Three players with 20 or more points
Stanford	Stanford Brown (21)/Randle (21)/Nastic (20), vs. Arizona St. (1-24-15)
Opponent	OpponentMoore (25)/Brown (23)/Carmichael (21), vs. Illinois St. (3-19-12)
Between 16-20 points in a half	No double digit scorer
Stanford	Stanford
Opponent	Opponentvs. Carroll College (12-27-15)
15 points or less in a half	12 field goals
Stanford	StanfordMichael Humphrey (12), vs. UCLA (2-27-16)
Opponent14 (1st half), vs. Arkansas-Pine Bluff (12-29-14)	OpponentMarkelle Fultz (12), vs. Washington (1-14-17)
50 rebounds by a team	7 three-pointers
Stanford	Stanford
Opponent	OpponentJabari Bird (7), vs. California (2-17-17)
12 or more three-pointers in a game	15 free throws
Stanford	Stanford
Opponent	Opponent Jared Cunningham (15), vs. Oregon State (3-9-11)
10 or more steals in a game	15 rebounds
Stanford	Stanford Oscar da Silva (17), vs. Eastern Washington (11-14-17)
Opponent	OpponentKevon Looney (19), at UCLA (1-8-15)
25 turnovers in a game	20 rebounds
Stanford	Stanford
Opponent25, vs. Arkansas-Pine Bluff (12-29-14)	OpponentAndre Roberson (20), at Colorado (1-24-13)
Five players scoring in double digits	Three players with 10 or more rebounds
Stanford	StanfordTravis (12)/R. Allen (10)/Pickens (10), vs. Villanova (11-26-15)
Opponent	Opponent Johnson (13)/Scott (10), at Colorado (2-15-15)
More than five players scoring in double digits	10 assists
Stanford	Stanford Christian Sanders (10), vs. Oregon (2-13-16)
Opponent	Opponent

INDIVIDUAL
Player recorded a double-double StanfordReid Travis (26 pts/11 rebs), at Long Beach State (12-3-17) OpponentIvan Rabb (16 pts/13 rebs), vs. California (2-17-17)
Two players recorded a double-double Stanford Travis (17 pts/11 rebs)/Humphrey (16 pts/13 rebs), at ASU (2-11-17) Opponent
Player recorded a triple-double StanfordBrook Lopez (18 pts/11 reb/12 blk), vs. USC (1-25-07) OpponentKyle Weaver (14 pts/13 reb/10 ast), vs. Wash. St. (1-13-07)
Game decided by buzzer-beater Stanford win
30 points Stanford Marcus Sheffield (35), vs. Arizona State (12-30-16) Opponent Markelle Fultz (34), vs.Washington (1-14-17)
40 points Stanford Casey Jacobsen (41), vs. Oregon (2-7-02) Opponent Damon Stoudamire (45), vs. Arizona (1-14-95)
Two players with 20 or more points Stanford
Three players with 20 or more points Stanford
No double digit scorer Stanford
12 field goals StanfordMichael Humphrey (12), vs. UCLA (2-27-16) OpponentMarkelle Fultz (12), vs. Washington (1-14-17)
7 three-pointers Stanford
15 free throws Stanford
15 rebounds Stanford Oscar da Silva (17), vs. Eastern Washington (11-14-17) Opponent Kevon Looney (19), at UCLA (1-8-15)
20 rebounds Stanford
Three players with 10 or more rebounds StanfordTravis (12)/R. Allen (10)/Pickens (10), vs. Villanova (11-26-15) Opponent
1



2017-18 Stanford Basketball STANFORD Combined Team Statistics (as of Dec 12, 2017) All games

RECORD:	OVERALL	HOME	AWAY	NEUTRAL
ALL GAMES	4-6	4-2	0-1	0-3
CONFERENCE	0-0	0-0	0-0	0-0
NON-CONFERENCE	4-6	4-2	0-1	0-3

					Total		3-Poi	nt	F-Throw		Rebounds											
##	Player	gp-gs	min	avg	fg-fga	fg%	3fg-fga	3fg%	ft-fta	ft%	off	def	tot	avg	pf	dq	а	to	blk	stl	pts	avg
22	Travis, Reid	10-10	348	34.8	75-147	.510	3-17	.176	64-89	.719	24	54	78	7.8	28	1	18	26	0	12	217	21.7
10	Humphrey, Michael	10-10	267	26.7	36-84	.429	8-16	.500	31-36	.861	17	69	86	8.6	33	1	5	15	7	6	111	11.1
04	White, Isaac	10-9	282	28.2	34-85	.400	24-61	.393	18-23	.783	0	18	18	1.8	12	0	10	15	0	2	110	11.0
11	Pickens, Dorian	2-2	59	29.5	6-19	.316	2-13	.154	7-8	.875	1	8	9	4.5	3	0	5	4	0	2	21	10.5
02	Cartwright, Robert	10-3	274	27.4	34-81	.420	12-34	.353	18-23	.783	1	18	19	1.9	19	0	36	16	1	12	98	9.8
01	Davis, Daejon	8-8	238	29.8	24-51	.471	2-8	.250	25-39	.641	6	29	35	4.4	22	1	36	42	2	4	75	9.4
13	Da Silva, Oscar	10-8	274	27.4	23-46	.500	6-10	.600	11-15	.733	21	35	56	5.6	31	3	8	24	10	9	63	6.3
20	Sharma, Josh	10-0	125	12.5	14-27	.519	2-6	.333	11-18	.611	9	25	34	3.4	20	1	2	10	13	4	41	4.1
05	Pugh, Kodye	5-0	47	9.4	1-7	.143	0-4	.000	3-5	.600	1	2	3	0.6	7	0	5	5	0	1	5	1.0
33	Stanback, Trevor	5-0	10	2.0	2-3	.667	0-0	.000	0-0	.000	1	1	2	0.4	1	0	0	0	0	2	4	0.8
15	Herenton, Rodney	3-0	4	1.3	0-0	.000	0-0	.000	2-2	1.000	0	0	0	0.0	0	0	0	0	0	0	2	0.7
25	Pagon, Blake	8-0	72	9.0	0-2	.000	0-2	.000	0-1	.000	0	10	10	1.3	8	0	5	3	0	1	0	0.0
	Team										21	16	37					3				
	Total	10	2000		249-552	.451	59-171	.345	190-259	.734	102	285	387	38.7	184	7	130	163	33	55	747	74.7
	Opponents	10	2000		272-635	.428	91-236	.386	133-186	.715	103	236	339	33.9	223	9	121	119	41	75	768	76.8

TEAM STATISTICS	STAN	OPP
SCORING	747	768
Points per game	74.7	76.8
Scoring margin	-2.1	-
FIELD GOALS-ATT	249-552	272-635
Field goal pct	.451	.428
3 POINT FG-ATT	59-171	91-236
3-point FG pct	.345	.386
3-pt FG made per game	5.9	9.1
FREE THROWS-ATT	190-259	133-186
Free throw pct	.734	.715
F-Throws made per game	19.0	13.3
REBOUNDS	387	339
Rebounds per game	38.7	33.9
Rebounding margin	+4.8	-
ASSISTS	130	121
Assists per game	13.0	12.1
TURNOVERS	163	119
Turnovers per game	16.3	11.9
Turnover margin	-4.4	-
Assist/turnover ratio	0.8	1.0
STEALS	55	75
Steals per game	5.5	7.5
BLOCKS	33	41
Blocks per game	3.3	4.1
ATTENDANCE	25554	27487
Home games-Avg/Game	6-4259	1-2564
Neutral site-Avg/Game	-	3-8308

Score by Periods	1st	2nd	Totals
STANFORD	361	386	747
Opponents	339	429	768

Date	Opponent		Score	Att.
11/10/17	CAL POLY	W	78-62	6276
11/12/17	PACIFIC	W	89-80	3103
11/14/17	EASTERN WASHINGTON	L	61-67	2799
11/17/17	NORTHEASTERN	W	73-59	2998
11/20/17	#9 NORTH CAROLINA	L	72-96	7233
11/23/17	vs #7 Florida	L	87-108	7878
11/24/17	vs Ohio State	L	71-79	14274
11/26/17	vs Portland State	L	78-87	2771
11/29/17	MONTANA	W	70-54	3145
12/3/17	at Long Beach State	L	68-76	2564

^{* -} Conference game



STANFORD Team Game-by-Game (as of Dec 12, 2017) All games

TEAM STATISTICS

				Total		3-Pointers		Free thr	ows	Rebounds										
Opponent	Date	Score		fg-fga	pct	3fg-fga	pct	ft-fta	pct	off	def	tot	avg	pf	а	t/o	blk	stl	pts	avg
CAL POLY	11/10/17	78-62	W	26-53	.491	9-19	.474	17-23	.739	11	30	41	41.0	10	13	16	4	6	78	78.0
PACIFIC	11/12/17	89-80	W	24-55	.436	6-24	.250	35-39	.897	8	32	40	40.5	23	19	14	4	6	89	83.5
EASTERN WASHINGTON	11/14/17	61-67	L	21-62	.339	2-16	.125	17-27	.630	12	33	45	42.0	19	8	8	2	3	61	76.0
NORTHEASTERN	11/17/17	73-59	W	28-56	.500	6-11	.545	11-15	.733	9	27	36	40.5	13	14	12	2	7	73	75.2
#9 NORTH CAROLINA	11/20/17	72-96	L	24-56	.429	7-19	.368	17-28	.607	7	25	32	38.8	18	14	19	4	8	72	74.6
vs #7 Florida	11/23/17	87-108	L	27-50	.540	7-17	.412	26-32	.813	5	23	28	37.0	22	15	18	2	6	87	76.7
vs Ohio State	11/24/17	71-79	L	22-61	.361	6-21	.286	21-30	.700	13	25	38	37.1	25	11	13	4	6	71	75.9
vs Portland State	11/26/17	78-87	L	28-54	.519	7-14	.500	15-22	.682	13	30	43	37.9	25	12	28	5	3	78	76.1
MONTANA	11/29/17	70-54	W	21-48	.438	3-11	.273	25-33	.758	11	36	47	38.9	14	12	18	5	5	70	75.4
at Long Beach State	12/3/17	68-76	L	28-57	.491	6-19	.316	6-10	.600	13	24	37	38.7	15	12	17	1	5	68	74.7
STANFORD		747		249-552	.451	59-171	.345	190-259	.734	102	285	387	38.7	184	130	163	33	55	747	74.7
Opponents		768		272-635	.428	91-236	.386	133-186	.715	103	236	339	33.9	223	121	119	41	75	768	76.8

Games played: 10 Points/game: 74.7 FG Pct: 45.1 3FG Pct: 34.5 FT Pct: 73.4 Rebounds/game: 38.7 Assists/game: 13.0 Turnovers/game: 16.3 Assist/turnover ratio: 0.8 Steals/game: 5.5 Blocks/game: 3.3

STANFORD Opponent Game-by-Game (as of Dec 12, 2017) All games

OPPONENT STATISTICS

				Total		3-Pointers		Free throws		Rebounds										
Opponent	Date	Score		fg-fga	pct	3fg-fga	pct	ft-fta	pct	off	def	tot	avg	pf	а	t/o	blk	stl	pts	avg
CAL POLY	11/10/17	78-62	W	23-60	.383	10-25	.400	6-9	.667	5	19	24	24.0	24	11	11	4	8	62	62.0
PACIFIC	11/12/17	89-80	W	31-68	.456	4-14	.286	14-21	.667	10	25	35	29.5	27	11	12	3	9	80	71.0
EASTERN WASHINGTON	11/14/17	61-67	L	22-57	.386	11-25	.440	12-20	.600	7	34	41	33.3	24	8	11	4	3	67	69.7
NORTHEASTERN	11/17/17	73-59	W	23-61	.377	9-32	.281	4-9	.444	14	22	36	34.0	15	11	15	4	3	59	67.0
#9 NORTH CAROLINA	11/20/17	72-96	L	37-73	.507	11-26	.423	11-15	.733	10	32	42	35.6	22	15	14	1	4	96	72.8
vs #7 Florida	11/23/17	87-108	L	38-65	.585	15-22	.682	17-21	.810	6	21	27	34.2	25	23	11	4	13	108	78.7
vs Ohio State	11/24/17	71-79	L	25-61	.410	9-21	.429	20-25	.800	13	30	43	35.4	25	13	14	3	3	79	78.7
vs Portland State	11/26/17	78-87	L	26-70	.371	8-24	.333	27-33	.818	17	16	33	35.1	22	6	10	7	18	87	79.8
MONTANA	11/29/17	70-54	W	19-65	.292	4-25	.160	12-17	.706	14	20	34	35.0	27	7	11	5	6	54	76.9
at Long Beach State	12/3/17	68-76	L	28-55	.509	10-22	.455	10-16	.625	7	17	24	33.9	12	16	10	6	8	76	76.8
Opponents		768		272-635	.428	91-236	.386	133-186	.715	103	236	339	33.9	223	121	119	41	75	768	76.8
STANFORD		747		249-552	.451	59-171	.345	190-259	.734	102	285	387	38.7	184	130	163	33	55	747	74.7

Games played: 10 Points/game: 76.8 FG Pct: 42.8 3FG Pct: 38.6 FT Pct: 71.5 Rebounds/game: 33.9 Assists/game: 12.1 Turnovers/game: 11.9 Assist/turnover ratio: 1.0 Steals/game: 7.5 Blocks/game: 4.1



2017-18 Stanford Basketball STANFORD Team High/Low Analysis (as of Dec 12, 2017) All games

STANFORD - TEAM GAME HIGHS

POINTS	89		PACIFIC (11/12/17)
	87		vs #7 Florida (11/23/17)
	78		vs Portland State (11/26/17)
	78		CAL POLY (11/10/17)
	73		NORTHEASTERN (11/17/17)
FIELD GOALS MADE	28		at Long Beach State (12/3/17)
	28		vs Portland State (11/26/17)
	28		NORTHEASTERN (11/17/17)
FIELD GOAL ATTEMPTS	62		EASTERN WASHINGTON (11/14/17)
	61		vs Ohio State (11/24/17)
FIELD GOAL PERCENTAGE	.540	(27-50)	vs #7 Florida (11/23/17)
	.519	(28-54)	vs Portland State (11/26/17)
3 PT FIELD GOALS MADE	9		CAL POLY (11/10/17)
	7		vs Portland State (11/26/17)
	7		vs #7 Florida (11/23/17)
	7		#9 NORTH CAROLINA (11/20/17)
3 PT FG ATTEMPTS	24		PACIFIC (11/12/17)
	21		vs Ohio State (11/24/17)
3 PT FG PERCENTAGE	.545	(6-11)	NORTHEASTERN (11/17/17)
	.500	(7-14)	vs Portland State (11/26/17)
FREE THROWS MADE	35		PACIFIC (11/12/17)
	26		vs #7 Florida (11/23/17)
FREE THROW ATTEMPTS	39		PACIFIC (11/12/17)
	33		MONTANA (11/29/17)
FREE THROW PERCENTAGE	.897	(35-39)	PACIFIC (11/12/17)
	.813	(26-32)	vs #7 Florida (11/23/17)
REBOUNDS	47		MONTANA (11/29/17)
	45		EASTERN WASHINGTON (11/14/17)
ASSISTS	19		PACIFIC (11/12/17)
	15		vs #7 Florida (11/23/17)
STEALS	8		#9 NORTH CAROLINA (11/20/17)
	7		NORTHEASTERN (11/17/17)
BLOCKED SHOTS	5		MONTANA (11/29/17)
	5		vs Portland State (11/26/17)
TURNOVERS	28		vs Portland State (11/26/17)
	19		#9 NORTH CAROLINA (11/20/17)
FOULS	25		vs Portland State (11/26/17)
	25		vs Ohio State (11/24/17)



2017-18 Stanford Basketball STANFORD High/Low Analysis (as of Dec 12, 2017) All games

Opponent - GAME HIGHS

POINTS	108		vs #7 Florida (11/23/17)
	96		#9 NORTH CAROLINA (11/20/17)
	87		vs Portland State (11/26/17)
	80		PACIFIC (11/12/17)
	79		vs Ohio State (11/24/17)
FIELD GOALS MADE	38		vs #7 Florida (11/23/17)
	37		#9 NORTH CAROLINA (11/20/17)
FIELD GOAL ATTEMPTS	73		#9 NORTH CAROLINA (11/20/17)
	70		vs Portland State (11/26/17)
FIELD GOAL PERCENTAGE	.585	(38-65)	vs #7 Florida (11/23/17)
	.509	(28-55)	at Long Beach State (12/3/17)
3 PT FIELD GOALS MADE	15		vs #7 Florida (11/23/17)
	11		#9 NORTH CAROLINA (11/20/17)
	11		EASTERN WASHINGTON (11/14/17)
3 PT FG ATTEMPTS	32		NORTHEASTERN (11/17/17)
	26		#9 NORTH CAROLINA (11/20/17)
3 PT FG PERCENTAGE	.682	(15-22)	vs #7 Florida (11/23/17)
	.455	(10-22)	at Long Beach State (12/3/17)
FREE THROWS MADE	27		vs Portland State (11/26/17)
	20		vs Ohio State (11/24/17)
FREE THROW ATTEMPTS	33		vs Portland State (11/26/17)
	25		vs Ohio State (11/24/17)
FREE THROW PERCENTAGE	.818	(27-33)	vs Portland State (11/26/17)
	.810	(17-21)	vs #7 Florida (11/23/17)
REBOUNDS	43		vs Ohio State (11/24/17)
	42		#9 NORTH CAROLINA (11/20/17)
ASSISTS	23		vs #7 Florida (11/23/17)
	16		at Long Beach State (12/3/17)
STEALS	18		vs Portland State (11/26/17)
	13		vs #7 Florida (11/23/17)
BLOCKED SHOTS	7		vs Portland State (11/26/17)
	6		at Long Beach State (12/3/17)
TURNOVERS	15		NORTHEASTERN (11/17/17)
	14		vs Ohio State (11/24/17)
	14		#9 NORTH CAROLINA (11/20/17)
FOULS	27		MONTANA (11/29/17)
	27		PACIFIC (11/12/17)



2017-18 Stanford Basketball STANFORD Player High/Low Analysis (as of Dec 12, 2017) All games

STANFORD - INDIVIDUAL GAME HIGHS

Points	28		Travis, Reid vs Portland State (11/26/17)
Tollits	26		Travis, Reid at Long Beach State (11/20/17)
	26		Humphrey, Michael vs PACIFIC (11/12/17)
	26		Travis, Reid vs CAL POLY (11/10/17)
	23		Travis, Reid vs #7 Florida (11/23/17)
	23		Travis, Reid vs #7 Horida (11/25/17) Travis, Reid vs PACIFIC (11/12/17)
Field Goals Made	10		Travis, Reid at Long Beach State (12/3/17)
Tield Godis Flade	10		Travis, Reid vs Portland State (11/26/17)
Field Goal Att.	19		Travis, Reid at Long Beach State (12/3/17)
Tield Godi Att.	18		Travis, Reid vs Portland State (11/26/17)
FG Pct (min 5 made)	.714	(5-7)	Da Silva, Oscar vs Ohio State (11/24/17)
r o r ee (mm o maae)	.714	(5-7)	White, Isaac vs NORTHEASTERN (11/17/17)
3-Point FG Made	5	(3,)	White, Isaac at Long Beach State (12/3/17)
5 Tome To Tidde	5		White, Isaac vs CAL POLY (11/10/17)
3-Point FG Att.	10		White, Isaac at Long Beach State (12/3/17)
	8		Pickens, Dorian vs PACIFIC (11/12/17)
3-Pt FG Pct (min 2 made)	1.000	(5-5)	White, Isaac vs CAL POLY (11/10/17)
	1.000	(3-3)	White, Isaac vs NORTHEASTERN (11/17/17)
	1.000	(2-2)	Da Silva, Oscar vs Ohio State (11/24/17)
	1.000	(2-2)	Sharma, Josh vs #7 Florida (11/23/17)
	1.000	(2-2)	Humphrey, Michael vs #9 NORTH CAROLINA (11/20/17)
	1.000	(2-2)	Humphrey, Michael vs NORTHEASTERN (11/17/17)
Free Throws Made	12	()	Humphrey, Michael vs PACIFIC (11/12/17)
	10		Travis, Reid vs #7 Florida (11/23/17)
Free Throw Att.	14		Humphrey, Michael vs PACIFIC (11/12/17)
	11		Travis, Reid vs Portland State (11/26/17)
	11		Travis, Reid vs #7 Florida (11/23/17)
FT Pct (min 3 made)	1.000	(6-6)	Davis, Daejon vs MONTANA (11/29/17)
,	1.000	(4-4)	Cartwright, Robert vs MONTANA (11/29/17)
	1.000	(4-4)	White, Isaac vs Ohio State (11/24/17)
	1.000	(4-4)	Humphrey, Michael vs #7 Florida (11/23/17)
	1.000	(4-4)	White, Isaac vs NORTHEASTERN (11/17/17)
	1.000	(4-4)	Cartwright, Robert vs PACIFIC (11/12/17)
	1.000	(3-3)	Cartwright, Robert vs #7 Florida (11/23/17)
	1.000	(3-3)	Humphrey, Michael vs NORTHEASTERN (11/17/17)
	1.000	(3-3)	Pickens, Dorian vs PACIFIC (11/12/17)
Rebounds	18		Humphrey, Michael vs PACIFIC (11/12/17)
	17		Da Silva, Oscar vs EASTERN WASHINGTON (11/14/17)
Assists	7		Davis, Daejon vs #7 Florida (11/23/17)
	6		Cartwright, Robert at Long Beach State (12/3/17)
	6		Davis, Daejon vs NORTHEASTERN (11/17/17)
Steals	3		Humphrey, Michael vs Ohio State (11/24/17)
	3		Cartwright, Robert vs #7 Florida (11/23/17)
	3		Travis, Reid vs #9 NORTH CAROLINA (11/20/17)
	3		Travis, Reid vs NORTHEASTERN (11/17/17)
Blocked Shots	4		Sharma, Josh vs MONTANA (11/29/17)
	2		Sharma, Josh vs Portland State (11/26/17)
	2		Sharma, Josh vs Ohio State (11/24/17)
	2		Da Silva, Oscar vs #9 NORTH CAROLINA (11/20/17)
	2		Sharma, Josh vs #9 NORTH CAROLINA (11/20/17)



STANFORD 78, CAL POLY 62

NOVEMBER 10, 2017 • MAPLES PAVILION • STANFORD, CALIF.

STANFORD 89, PACIFIC 80 NOVEMBER 12, 2017 • MAPLES PAVILION • STANFORD, CALIF.

Official Basketball Box Score -- Game Totals -- Final Statistics CAL POLY vs STANFORD 11/10/17 4:00 p.m. at Stanford, Calif. (Maples Pavilion)

CAL POLY 62 • 0-1

			Total	3-Ptr		Ret	oun	ıds							
##	Player		FG-FGA	FG-FGA	FT-FTA	Off	Def	Tot	PF	TP	Α	TO	Blk	Stl	Min
15	Martin, Josh	f	2-3	1-1	0-0	0	2	2	5	5	1	3	0	1	17
30	Hollingsworth, Hank	f	1-1	0-0	0-0	1	3	4	4	2	0	1	3	1	24
03	Fields, Donovan	g	9-16	2-4	1-1	0	6	6	3	21	5	2	0	4	38
05	Crowe, Mark	g	0-3	0-2	0-0	0	1	1	5	0	1	1	0	0	14
20	Joseph, Victor	g	6-19	4-10	1-3	0	0	0	3	17	1	1	1	2	34
01	Abrams, Aleks		0-0	0-0	0-0	0	1	1	1	0	0	0	0	0	3
04	James, Iziah		0-1	0-0	0-0	0	1	1	0	0	0	0	0	0	1
11	Garrick, Marcellus		2-3	2-2	0-0	0	0	0	1	6	0	1	0	0	23
21	Meikle, Luke		3-9	1-3	2-3	1	4	5	0	9	1	0	0	0	26
23	Garoza, Karlis		0-1	0-0	0-0	0	0	0	2	0	0	1	0	0	7
35	Niziol, Jakub		0-4	0-3	2-2	0	0	0	0	2	2	0	0	0	13
	Team					3	1	4				1			
	Totals		23-60	10-25	6-9	5	19	24	24	62	11	11	4	8	200

FG % 1st Half: 9-29 31.0% 2nd half: 14-31 45.2% Game: 23-60 38.3% 3FG % 1st Half: 4-14 28.6% 2nd half: 6-11 54.5% Game: 10-25 40.0% FT % 1st Half: 2-4 50.0% 2nd half: 4-5 80.0% Game: 6-9 66.7%

Deadball Rebounds

STANFORD 78 • 1-0

		Total	3-PtF		Ret	oun	ias .							
##	Player	FG-FGA	FG-FGA	FT-FTA	Off	Def	Tot	PF	TP	Α	TO	Blk	StI	Min
10	Humphrey, Michael f	0-2	0-0	0-0	1	8	9	1	0	1	1	1	0	28
22	Travis, Reid f	9-16	1-2	7-10	6	6	12	0	26	4	3	0	1	35
02	Cartwright, Robert g	4-9	2-4	0-0	0	2	2	0	10	4	3	0	1	32
04	White, Isaac g	5-9	5-5	2-4	0	2	2	1	17	1	2	0	0	26
11	Pickens, Dorian g	3-9	0-5	4-5	0	3	3	1	10	1	1	0	1	28
05	Pugh, Kodye	0-1	0-1	2-2	0	1	1	4	2	0	1	0	1	14
13	Da Silva, Oscar	3-4	1-1	0-0	2	2	4	0	7	1	4	2	2	21
15	Herenton, Rodney	0-0	0-0	0-0	0	0	0	0	0	0	0	0	0	1
20	Sharma, Josh	1-2	0-1	2-2	0	2	2	2	4	1	1	1	0	10
25	Pagon, Blake	0-0	0-0	0-0	0	1	1	0	0	0	0	0	0	1
33	Stanback, Trevor	1-1	0-0	0-0	0	0	0	1	2	0	0	0	0	4
	Team				2	3	5							
	Totals	26-53	9-19	17-23	11	30	41	10	78	13	16	4	6	200

FG % 1st Half: 13-25 52.0% 2nd half: 13-28 46.4% Game: 26-53 49.1% 3FG % 1st Half: 5-8 62.5% 2nd half: 4-11 36.4% Game: 9-19 47.4% FT % 1st Half: 7-11 63.6% 2nd half: 10-12 83.3% Game: 17-23 73.9%

Deadball Rebounds

Officials: Mike Scyphers, Tony Padilla, Mike Reed Technical fouls: CAL POLY-None. STANFORD-None. Attendance: 6276

Score by periods	1st	2nd	Total
CAL POLY	24	38	62
STANFORD	38	40	78

Last FG - CP 2nd-01:04, STAN 2nd-00:48. Largest lead - CP None, STAN by 22 2nd-16:42. CP led for 00:00. STAN led for 36:28. Game was tied for 03:12.

Points	In Paint	Off T/O	2nd Chance	Fast Break	Bench
CP	14	8	2	6	17
STAN	30	20	17	2	15

Score tied - 2 times. Lead changed - 0 times. Official Basketball Box Score -- Game Totals -- Final Statistics PACIFIC vs STANFORD 11/12/17 7:00 p.m. at Stanford, Calif. (Maples Pavilion)

PACIFIC 80 • 0-1

		Total	3-Ptr		Rel	ooun	ds							
##	Player	FG-FGA	FG-FGA	FT-FTA	Off	Def	Tot	PF	TP	Α	TO	Blk	Stl	Min
00	TRIPP, Jahlil f	2-7	0-1	2-2	2	4	6	4	6	1	1	0	1	27
05	TOWNES, Anthony f	4-5	0-0	1-3	4	6	10	5	9	0	3	0	1	19
32	WILLIAMS, Jack f	2-3	1-2	0-0	0	3	3	5	5	1	1	2	0	23
04	GALLINAT, Roberto g	6-14	2-6	1-2	0	4	4	3	15	2	2	0	1	37
25	SMALL, Kendall g	4-8	0-0	0-2	1	1	2	5	8	2	3	0	3	22
01	DORSEY, Lafayette	2-10	1-4	2-2	0	3	3	0	7	1	1	0	2	23
03	REYNOLDS, Miles	6-15	0-1	8-9	0	3	3	0	20	3	1	0	1	30
14	TINSLEY, Max	0-0	0-0	0-0	0	0	0	0	0	0	0	0	0	0+
24	OKONKWO, Namdi	5-6	0-0	0-1	2	1	3	5	10	1	0	1	0	19
	Team				1	0	1							
	Totals	31-68	4-14	14-21	10	25	35	27	80	11	12	3	9	200

FG % 1st Half: 14-39 35.9% 2nd half: 17-29 58.6% Game: 31-68 45.6% 3FG % 1st Half: 1-9 11.1% 2nd half: 3-5 60.0% Game: 4-14 28.6% Game: 14-66.7% Game: 4-16.67% Game: 4-17 66.7%

Deadball Rebounds

STANFORD 89 • 2-0

			Total	3-Ptr		Rel	ooun	ds							
##	Player		FG-FGA	FG-FGA	FT-FTA	Off	Def	Tot	PF	TP	Α	TO	Blk	Stl	Min
10	Humphrey, Michael	f	6-12	2-3	12-14	3	15	18	4	26	0	3	2	0	31
22	Travis, Reid	f	7-12	0-2	9-10	1	5	6	3	23	3	1	0	1	34
01	Davis, Daejon	g	1-2	0-0	2-2	0	1	1	4	4	5	3	0	2	26
04	White, Isaac	g	2-7	1-6	0-0	0	0	0	1	5	2	2	0	0	23
11	Pickens, Dorian	g	3-10	2-8	3-3	1	5	6	2	11	4	3	0	1	31
02	Cartwright, Robert		2-5	1-3	4-4	0	0	0	3	9	5	1	0	1	23
05	Pugh, Kodye		0-0	0-0	0-0	0	0	0	0	0	0	0	0	0	2
13	Da Silva, Oscar		1-3	0-0	5-6	3	3	6	3	7	0	0	2	1	21
20	Sharma, Josh		2-4	0-2	0-0	0	1	1	3	4	0	1	0	0	9
33	Stanback, Trevor		0-0	0-0	0-0	0	0	0	0	0	0	0	0	0	0+
	Team					0	2	2							
	Totals		24-55	6-24	35-39	8	32	40	23	89	19	14	4	6	200

FG % 1st Half: 15-32 46.9% 2nd half: 9-23 39.1% Game: 24-55 43.6% 3FG % 1st Half: 4-12 33.3% 2nd half: 2-12 16.7% Game: 6-24 25.0% FT % 1st Half: 19-19 10.00. 2nd half: 16-20 80.0% Game: 35-39 89.7%

Deadball Rebounds

Officials: David Hall, Kevin Brill, Jim Schipper Technical fouls: PACIFIC-None. STANFORD-None. Attendance: 3103

Score by periods	1st	2nd	Total
PACIFIC	31	49	80
STANFORD	53	36	89

Last FG - PAC 2nd-02:04, STAN 2nd-02:48. Largest lead - PAC by 4 1st-17:05, STAN by 25 1st-01:42. PAC led for 02:46. STAN led for 35:09. Game was tied for 01:49. In Off 2nd Fast
oints Paint T/O Chance Break Bench
AC 42 10 15 2 37
ACN 36 14 8 2 2 20

Score tied - 2 times. Lead changed - 1 time.

EASTERN WASHINGTON 67, STANFORD 61 NOVEMBER 14, 2017 • MAPLES PAVILION • STANFORD, CALIF.

Rehounds

Official Basketball Box Score -- Game Totals -- Final Statistics EASTERN WASHINGTON vs STANFORD 11/14/17 8:00 p.m. at Stanford, Calif. (Maples Pavilion)

3-Ptr

EASTERN WASHINGTON 67 • 2-1

##	Player		FG-FGA	FG-FGA	FT-FTA	Off	Def	Tot	PF	TP	Α	TO	Blk	StI	Min
14	PEATLING, Mason	f	0-2	0-0	1-2	2	0	2	3	1	0	0	0	1	12
15	GRICIUNAS, Benas	С	2-8	1-5	1-2	1	9	10	3	6	0	3	0	0	27
04	WASHINGTON, Sir	g	1-5	1-2	0-2	1	1	2	2	3	2	1	0	0	22
13	VULIKIC, Luka	g	3-7	0-0	0-0	1	3	4	2	6	1	1	1	1	28
32	BLIZNYUK, Bogdan	g	6-12	2-3	9-10	0	5	5	3	23	2	4	1	1	36
02	GIBSON, Ty		4-7	3-6	0-1	0	3	3	4	11	1	1	0	0	27
05	POLANCO, Richard		0-1	0-1	0-0	0	0	0	1	0	0	0	1	0	2
10	DAVISON, Jacob		0-3	0-1	0-0	1	0	1	2	0	0	0	0	0	4
11	PERRY, Jack		2-5	2-5	1-3	0	2	2	1	7	1	0	0	0	14
34	HUNT, Jesse		4-7	2-2	0-0	1	7	8	3	10	1	1	1	0	28
	Team					0	4	4							
	Totals		22-57	11-25	12-20	7	34	41	24	67	8	11	4	3	200
3FG	6 % 1st Half: 7-14 50.0%	2nd	I half: 10 I half: 4- I half: 10	11 36.4	% Gan	ne: 2 ne: 1 ne: 1	1-25	5 44	.6% .0% .0%						eadbal ebound 3

STANFORD 61 • 2-1

			Total	3-Ptr		Rel	oour	ds .							
##	Player		FG-FGA	FG-FGA	FT-FTA	Off	Def	Tot	PF	TP	Α	TO	Blk	Stl	Min
10	Humphrey, Michael	f	3-13	0-4	2-3	1	10	11	4	8	0	1	2	1	35
13	Da Silva, Oscar	f	5-9	0-0	2-2	6	11	17	5	12	0	2	0	1	38
22	Travis, Reid	f	6-14	0-2	8-10	1	4	5	3	20	1	0	0	0	32
01	Davis, Daejon	g	0-5	0-0	2-4	3	3	6	1	2	3	4	0	0	32
04	White, Isaac	g	2-10	1-7	0-0	0	2	2	3	5	3	0	0	0	36
02	Cartwright, Robert		4-8	1-3	3-6	0	2	2	3	12	1	0	0	1	20
20	Sharma, Josh		1-3	0-0	0-2	0	0	0	0	2	0	1	0	0	7
	Team					1	1	2							
	Totals		21-62	2-16	17-27	12	33	45	19	61	8	8	2	3	200

FG % 1st Half: 10-30 33.3% 2nd half: 11-32 34.4% Game: 21-62 33.9% Deadbal 3FG % 1st Half: 1-7 14.3% 2nd half: 11-9 11.1% Game: 21-6 12.5% Rebound FT% 1st Half: 6-11 54.5% 2nd half: 11-16 68.8% Game: 17-27 63.0% 5

Officials: Dick Cartmell, Verne Harris, John Paul Guerrero Technical fouls: EASTERN WASHINGTON-None. STANFORD-None. Attendance: 2799

Score by periods	1st	2nd	Total
EASTERN WASHINGTON	33	34	67
STANFORD	27	34	61

Last FG - EWU 2nd-03:52, STAN 2nd-00:02. Largest lead - EWU by 11 2nd-17:35, STAN by 7 1st-16:13. EWU led for 29:52. STAN led for 08:17. Game was tied for 01:51. | In Off 2nd Fast | Points | Paint | T/O | Chance Break | Bench | EWU | 20 | 11 | 1 | 0 | 28 | STAN | 38 | 17 | 12 | 2 | 14 |

Score tied - 2 times. Lead changed - 1 time.

STANFORD 73, NORTHEASTERN 59 NOVEMBER 17, 2017 • MAPLES PAVILION • STANFORD, CALIF.

Rebounds

Official Basketball Box Score -- Game Totals -- Final Statistics NORTHEASTERN vs STANFORD 11/17/17 3:00 p.m. at Stanford, Calif. (Maples Pavilion)

Total 3-Ptr

NORTHEASTERN 59 • 2-1

			1 Ottal			1100	Journ	us .							
##	Player		FG-FGA	FG-FGA	FT-FTA	Off	Def	Tot	PF	TP	Α	TO	Blk	Stl	Min
14	Boursiquot, Maxime	f	3-7	0-2	0-0	1	3	4	2	6	1	0	0	0	27
30	Green, Anthony	с	2-2	0-0	0-2	4	2	6	2	4	0	2	1	0	16
02	Brace, Bolden	g	5-10	3-7	0-0	3	5	8	2	13	3	1	1	0	30
04	Pusica, Vasa	9	2-7	1-4	0-0	0	4	4	1	5	0	1	0	1	28
20	Begley, Devon	g	2-11	1-6	3-6	1	1	2	2	8	4	2	1	0	26
00	Cook, Derrick		0-0	0-0	0-0	0	0	0	0	0	0	0	0	0	4
01	Occeus, Shawn		2-5	0-2	0-0	0	0	0	2	4	0	2	0	1	12
03	Strong, Jason		0-1	0-0	0-0	0	0	0	0	0	0	0	0	0	1
11	Miller, Jeremy		0-2	0-2	0-0	1	3	4	1	0	1	1	0	0	11
13	Franklin, Myles		0-0	0-0	0-0	0	0	0	0	0	0	0	0	0	2
22	Gresham, Donnell		5-8	4-6	1-1	0	0	0	1	15	0	0	1	1	21
33	Murphy, Tomas		2-8	0-3	0-0	3	2	5	2	4	2	5	0	0	22
	Team					1	2	3				1			
	Totals	1	23-61	9-32	4-9	14	22	36	15	59	11	15	4	3	200

FG % 1st Half: 10-31 32.3% 2nd half: 13-30 43.3% Game: 23-61 37.7% 3FG % 1st Half: 4-18 22.2% 2nd half: 5-14 35.7% Game: 9-32 28.1% FT % 1st Half: 0-4 0.0% 2nd half: 4-5 80.0% Game 4-9 44.7%

Deadbal Rebound 2

STANFORD 73 ● 3-1

		· IOtal				Jour	ius							
##	Player	FG-FGA	FG-FGA	FT-FTA	Off	Def	Tot	PF	TP	Α	TO	Blk	StI	Min
10	Humphrey, Michael f	6-11	2-2	3-3	5	6	11	2	17	1	1	0	1	31
13	Da Silva, Oscar f	2-5	1-2	0-0	2	2	4	3	5	0	0	1	0	26
22	Travis, Reid f	7-14	0-0	2-4	0	4	4	2	16	2	1	0	3	40
01	Davis, Daejon g	4-10	0-1	2-4	0	4	4	4	10	6	5	0	1	27
04	White, Isaac g	5-7	3-3	4-4	0	4	4	0	17	1	1	0	0	35
02	Cartwright, Robert	2-7	0-3	0-0	0	4	4	2	4	4	1	0	2	28
20	Sharma, Josh	2-2	0-0	0-0	1	2	3	0	4	0	1	1	0	11
25	Pagon, Blake	0-0	0-0	0-0	0	0	0	0	0	0	0	0	0	2
	Team				1	1	2				2			
	Totals	28-56	6-11	11-15	9	27	36	13	73	14	12	2	7	200

FG % 1st Half: 14-30 46.7% 2nd half: 14-26 53.8% Game: 28-56 50.0% 3FG % 1st Half: 3-5 60.0% 2nd half: 3-6 50.0% Game: 6-11 54.5% FT % 1st Half: 2-3 66.7% 2nd half: 9-12 75.0% Game: 11-15 73.3%

Officials: Eric Curry, Steve Olson, Glen Mayberry Technical fouls: NORTHEASTERN-None. STANFORD-None. Attendance: 2998

Score by periods	1st	2nd	Total
NORTHEASTERN	24	35	59
STANFORD	33	40	73

Last FG - NU 2nd-04:15, STAN 2nd-01:10. Largest lead - NU by 1 1st-14:26, STAN by 19 2nd-10:43. NU led for 00:34. STAN led for 38:49. Game was tied for 00:37. | In Off | 2nd | Fast | Points | Paint | T/O | Chance | Break | Bench | NU | 28 | 18 | 8 | 2 | 23 | STAN | 38 | 11 | 12 | 0 | 8

Score tied - 0 times.

#9 NORTH CAROLINA 96, STANFORD 72 NOVEMBER 20, 2017 • MAPLES PAVILION • STANFORD, CALIF.

#7 FLORIDA 108, STANFORD 87

NOVEMBER 23, 2017 • VETERANS MEMORIAL COLISEUM • PORTLAND, ORE.

Official Basketball Box Score -- Game Totals -- Final Statistics #9 NORTH CAROLINA vs STANFORD 11/20/17 8:30 p.m. at Stanford, Calif. (Maples Pavilion)

#9 NORTH CAROLINA 96 • 3-0 Total 3-Ptr

			IULai	J-FU		. rei	Jour	ius							
	Player		FG-FGA	FG-FGA	FT-FTA	Off	Def	Tot	PF	TP	Α	TO	Blk	Stl	Min
15	Garrison Brooks	f	0-1	0-0	0-0	0	3	3	4	0	0	2	0	0	12
32	Luke Maye	f	6-15	0-2	0-2	2	7	9	3	12	5	1	0	0	31
01	Theo Pinson	g	4-8	0-1	1-2	1	4	5	1	9	2	2	0	0	29
02	Joel Berry II	g	10-19	5-11	4-4	1	0	1	2	29	3	2	0	0	30
24	Kenny Williams	g	7-11	6-8	0-0	1	3	4	1	20	3	1	0	1	31
00	Seventh Woods		1-4	0-1	0-0	0	2	2	0	2	1	1	0	1	12
03	Andrew Platek		1-3	0-1	0-0	1	0	1	1	2	0	1	1	1	14
05	Jalek Felton		2-5	0-2	1-2	0	2	2	2	5	1	1	0	1	14
11	Shea Rush		0-0	0-0	0-0	0	1	1	0	0	0	0	0	0	2
21	Sterling Manley		3-4	0-0	1-1	2	3	5	4	7	0	3	0	0	12
22	Walker Miller		0-0	0-0	0-0	0	1	1	0	0	0	0	0	0	2
25	Aaron Rohlman		1-1	0-0	0-0	0	0	0	0	2	0	0	0	0	2
42	Brandon Huffman		2-2	0-0	4-4	1	4	5	4	8	0	0	0	0	9
	Team					1	2	3							
	Totals		37-73	11-26	11-15	10	32	42	22	96	15	14	1	4	200

FG % 1st Half: 18-37 48.6% 2nd half: 19-36 52.8% Game: 37-73 50.7% 3FG % 1st Half: 8-18 44.4% 2nd half: 3-8 37.5% Game: 11-26 42.3% FT % 1st Half: 6-8 75.0% 2nd half: 5-7 71.4% Game: 11-15 73.3%

Total 2-Dtr

STANFORD 72 • 3-2

		IULai	3-PU		Rei	Jour	ius .							
0.0	Player	FG-FGA	FG-FGA	FT-FTA	Off	Def	Tot	PF	TP	Α	TO	Blk	Stl	Min
10	Humphrey, Michael f	3-8	2-2	2-2	1	3	4	3	10	2	1	0	1	24
13	Da Silva, Oscar f	2-4	1-2	0-1	0	2	2	5	5	1	4	2	0	21
22	Travis, Reid f	8-13	1-3	4-9	1	5	6	3	21	2	3	0	3	34
01	Davis, Daejon g	3-5	0-0	4-6	0	8	8	3	10	3	5	0	1	28
04	White, Isaac g	7-12	3-7	3-4	0	1	1	1	20	0	2	0	0	34
02	Cartwright, Robert	0-5	0-1	2-4	0	4	4	1	2	4	1	0	2	26
05	Pugh, Kodye	0-4	0-3	0-0	0	0	0	2	0	2	3	0	0	14
20	Sharma, Josh	1-4	0-1	2-2	1	1	2	0	4	0	0	2	0	13
25	Pagon, Blake	0-0	0-0	0-0	0	0	0	0	0	0	0	0	0	2
33	Stanback, Trevor	0-1	0-0	0-0	1	1	2	0	0	0	0	0	1	4
	Team				3	0	3							
	Totals	24-56	7-19	17-28	7	25	32	18	72	14	19	4	8	200

FG % 1st Half: 13-28 46.4% 2nd half: 11-28 39.3% Game: 24-56 42.9% 3FG % 1st Half: 4-10 40.0% 2nd half: 31-9 33.3% Game: 7-19 36.8% FT % 1st Half: 6-13 46.2% 2nd half: 11-15 73.3% Game: 7-28 60.7%

Deadball Rebounds 4,3

Officials: David Hall, Randy McCall, Keith Kimble Technical fouls: #9 NORTH CAROLINA-None. STANFORD-Travis, Reid. Attendance: 7233

Score by periods 1st 2nd Total

#9 NORTH CAROLINA 50 46 **96**STANFORD 36 36 **72** Last FG - NC 2nd-00:11, STAN 2nd-03:00. Largest lead - NC by 24 2nd-00:11, STAN by 5 1st-15:49. NC led for 34:57, STAN led for 02:18, Game was tied for 02:35. | In Off 2nd Fast | Points | Paint T/O | Chance Break | Bench | NC | 40 | 25 | 18 | 8 | 26 | 25 | TAN | 28 | 9 | 5 | 8 | 6 |

Score tied - 2 times. Lead changed - 2 times.

Official Basketball Box Score -- Game Totals -- Final Statistics #7 Florida vs STANFORD 11/23/17 at Veterans Memorial Coliseum, Portland, OR

#7 Florida 108 • 4-0

		1013	1 3-Ptr		ĸe	Dour	ıas							
**	Player	FG-F0	A FG-FGA	FT-FTA	Off	Def	Tot	PF	TP	Α	TO	Blk	Stl	Min
25	Stone, Keith	1-7	1-1	2-3	0	3	3	1	5	1	0	0	2	20
03	Hudson, Jalen	5-9	4-7	3-3	0	2	2	2	17	1	1	1	1	25
04	Koulechov, Egor	10-1		1-1	0	2	2	2	26	2	0	0	1	23
05	Allen, KeVaughn	2-4	1-2	4-4	1	3	4	3	9	4	1	1	3	24
11	Chiozza, Chris	5-6	2-3	2-2	1	2	3	1	14	11	2	0	4	24
00	Okauru, Mike	6-7	2-3	1-2	0	2	2	2	15	2	1	1	0	20
01	Johnson, Chase	1-4	0-0	2-2	1	1	2	0	4	0	0	1	1	12
12	Gak, Gorjok	0-1	0-0	0-0	0	2	2	4	0	0	1	0	0	14
14	Krause, Mak	1-2	0-0	1-2	0	0	0	0	3	0	0	0	0	5
21	Bassett, Dontay	1-1	0-0	0-0	1	1	2	5	2	1	1	0	1	10
22	Fava, Andrew	0-0	0-0	0-0	0	0	0	1	0	0	1	0	0	4
24	Ballard, Deaundrae	6-1	0-1	1-2	0	0	0	4	13	1	2	0	0	19
	Team				2	3	5				1			
	Totals	38-6	5 15-22	17-21	6	21	27	25	108	23	11	4	13	200

FG % 1st Half: 20-32 62.5% 2nd half: 18-33 54.5% Game: 38-65 58.5% 3FG % 1st Half: 13-18 72.2% 2nd half: 2-4 50.0% Game: 15-22 68.2% FT % 1st Half: 5-6 83.3% 2nd half: 12-15 80.0% Game: 17-21 81.0%

STANFORD 87 • 3-3

31	ANI OKD 67 4 3-3														
			Total	3-Ptr		Rel	boun	ds							
##	Player		FG-FGA	FG-FGA	FT-FTA	Off	Def	Tot	PF	TP	Α	TO	Blk	Stl	Min
10	Humphrey, Michael	f	3-4	0-0	4-4	0	1	1	4	10	0	2	1	0	18
13	Da Silva, Oscar	f	2-5	1-3	2-2	1	4	5	4	7	1	2	1	1	28
22	Travis, Reid	f	6-12	1-3	10-11	0	5	5	3	23	1	5	0	1	30
01	Davis, Daejon	g	4-5	0-0	1-1	1	2	3	3	9	7	6	0	0	29
04	White, Isaac	g	1-7	1-5	2-2	0	2	2	0	5	1	0	0	0	24
02	Cartwright, Robert		6-10	2-4	3-3	0	2	2	2	17	4	2	0	3	23
05	Pugh, Kodye		1-1	0-0	1-2	0	1	1	0	3	0	1	0	0	11
15	Herenton, Rodney		0-0	0-0	2-2	0	0	0	0	2	0	0	0	0	2
20	Sharma, Josh		3-5	2-2	1-4	1	5	6	4	9	0	0	0	0	20
25	Pagon, Blake		0-0	0-0	0-1	0	1	1	2	0	1	0	0	0	13
33	Stanback, Trevor		1-1	0-0	0-0	0	0	0	0	2	0	0	0	1	2
	Team					2	0	2							
	Totals		27-50	7-17	26-32	5	23	28	22	87	15	18	2	6	200

FG % 1st Half: 15-28 53.6% 2nd half: 12-22 54.5% Game: 27-50 54.0% 3FG % 1st Half: 2-7 28.6% 2nd half: 5-10 50.0% Game: 7-17 41.2% FT% 1st Half: 7-9 77.8% 2nd half: 19-23 82.6% Game: 26-32 81.36

Officials: Tony Padillia, Joe Lindsay, Tony Chiazza Technical fouls: #7 Florida-None. STANFORD-None. Attendance: 7878
Dontay Bassett fouls out with 5:00 left in the 2nd half

 Score by periods
 1st
 2nd
 Total

 #7 Florida
 58
 50
 108

 STANFORD
 39
 48
 87

Last FG - UF 2nd-01:16, STAN 2nd-01:48. Largest lead - UF by 38 2nd-08:28, STAN None. UF led for 39:41. STAN led for 00:00. Game was tied for 00:19.

OHIO STATE 79, STANFORD 71 NOVEMBER 24, 2017 • MODA CENTER • PORTLAND, ORE.

Official Basketball Box Score -- Game Totals -- Final Statistics

Total 3-Ptr

STANFORD vs Ohio State 11/24/17 6:10 p.m. at Moda Center, Portland, Ore.

STANFORD 71 • 3-4

							J U U								
##	Player		FG-FGA	FG-FGA	FT-FTA	Off	Def	Tot	PF	TP	Α	TO	Blk	Stl	Min
10	Humphrey, Michael	f	3-11	1-2	2-2	1	8	9	5	9	0	1	0	3	31
13	Da Silva, Oscar	f	5-7	2-2	2-2	2	1	3	3	14	2	1	1	2	37
22	Travis, Reid	f	4-13	0-2	6-9	2	4	6	5	14	2	3	0	1	31
01	Davis, Daejon	g	5-11	0-2	5-10	0	4	4	5	15	3	3	1	0	26
03	White, Isaac	g	2-8	1-6	4-4	0	1	1	2	9	0	4	0	0	33
02	Cartwright, Robert		3-10	2-7	0-0	0	1	1	2	8	1	1	0	0	24
05	Pugh, Kodye		0-1	0-0	0-1	1	0	1	1	0	3	0	0	0	6
20	Sharma, Josh		0-0	0-0	2-2	1	2	3	2	2	0	0	2	0	9
25	Pagon, Blake		0-0	0-0	0-0	0	0	0	0	0	0	0	0	0	3
	Team					6	4	10							
	Totals		22-61	6-21	21-30	13	25	38	25	71	11	13	4	6	200
3FG	6 % 1st Half: 5-11 45.5%	2nd	i half: 12 i half: 1- i half: 14	10 10.0	% Gan	ne: 2 ne: 1	6-21	28	.1% .6% .0%						Deadba eboun 5

Ohio State 79 • 5-1

##	Player		FG-FGA	FG-FGA	FT-FTA	Off	Def	Tot	PF	TP	Α	TO	Blk	Stl	Min
01	Tate, Jae'Sean	f	5-12	0-1	4-5	3	7	10	5	14	3	2	0	0	34
33	Bates-Diop, Keita	f	6-13	4-7	2-2	1	10	11	3	18	0	2	2	2	37
34	Wesson, Kaleb	f	3-7	0-1	4-6	1	2	3	5	10	1	1	0	0	21
02	Jallow, Musa	g	1-7	0-1	0-0	0	0	0	4	2	2	4	0	0	24
03	Jackson, C.J.	g	7-14	4-6	5-6	2	4	6	4	23	3	1	1	1	36
00	Potter, Micah		1-1	0-0	0-0	2	0	2	0	2	1	1	0	0	6
13	Dakich, Andrew		1-1	0-0	4-4	1	3	4	0	6	2	2	0	0	20
15	Williams, Kam		0-4	0-3	0-0	0	0	0	1	0	1	0	0	0	12
24	Wesson, Andre		1-2	1-2	1-2	1	0	1	3	4	0	1	0	0	10
	Team					2	4	6							
	Totals		25-61	9-21	20-25	13	30	43	25	79	13	14	3	3	200
Totals 25-61 9-21 20-25 13 30 43 25 79 13 14 3 3 200 FG % 1st Half: 13-32 40.6% 2nd half: 12-29 41.4% Game: 25-61 41.0% Beadba: 3FG % 1st Half: 6-10 60.0% 2nd half: 3-11 27.3% Game: 9-21 42.9% Reboun FT % 1st Half: 0-0 0.0% 2nd half: 20-25 80.0% Game: 20-25 80.0%													eboun		

Rebounds

Officials: Brian Dorsey, Ted Valentine, Deldre Carr Technical fouls: STANFORD-None. Ohio State-None. Attendance: 14274 PK80 Session 7

Score by periods	1st	2nd	Total
STANFORD	32	39	71
Ohio State	32	47	79

Last FG - STAN 2nd-00:06, OSU 2nd-04:13. Largest lead - STAN by 10 1st-02:51, OSU by 10 2nd-14:00. STAN led for 12:57. OSU led for 23:32. Game was tied for 03:27.

Off 2nd Fast T/O Chance Break Bench 8 16 4 10 14 14 4 12

PORTLAND STATE 87, STANFORD 78

NOVEMBER 26, 2017 • VETERANS MEMORIAL COLISEUM • PORTLAND, ORE.

Official Basketball Box Score -- Game Totals -- Final Statistics Portland State vs STANFORD L1/26/17 6:30 PM at Portland, Ore. (Memorial Coliseum)

Total 3-Ptr

Portland State 87 • 5-2

##	Player		FG-FGA	FG-FGA	FT-FTA	Off	Def	Tot	PF	TP	Α	TO	Blk	Stl	Min
01	HOLLINS, Brandon	f	0-2	0-0	0-0	2	0	2	1	0	0	1	0	0	13
14	EDWARDS, Ryan	С	1-6	0-1	2-2	0	3	3	2	4	1	1	4	0	21
00	CANDA, Bryce	g	6-15	1-6	4-6	1	3	4	2	17	1	1	1	4	39
03	NORTH, Deontae	g	6-19	1-6	9-10	3	4	7	2	22	1	2	1	3	36
11	STRICKLAND, Deante	g	2-3	2-3	0-0	0	2	2	1	6	1	1	0	1	15
02	MAYHEW, Michael		3-6	2-4	4-4	1	1	2	4	12	0	2	0	5	20
04	RUMEL, Brendan		0-1	0-0	3-4	2	0	2	0	3	0	0	0	1	2
05	FARRIS, Traylin		3-9	0-0	2-4	4	1	5	4	8	0	0	1	1	17
13	ORME, Jamie		1-1	0-0	0-0	2	1	3	4	2	1	0	0	0	6
23	WOODS, Holland		4-8	2-4	3-3	1	0	1	2	13	1	2	0	3	31
	Team					1	1	2							
	Totals		26-70	8-24	27-33	17	16	33	22	87	6	10	7	18	200

Rebounds

FG % 1st Half: 12-39 30.8% 2nd half: 14-31 45.2% Game: 26-70 37.1% 3FG % 1st Half: 1-9 11.1% 2nd half: 7-15 46.7% Game: 8-24 33.3% FT % 1st Half: 10-12 83.3% 2nd half: 7-21 81.0% Game: 27-33 81.3%

STANFORD 78 • 3-5

			rotai	3-Ptr		Kei	ooun	ıas .							
##	Player		FG-FGA	FG-FGA	FT-FTA	Off	Def	Tot	PF	TP	Α	TO	Blk	Stl	Min
10	Humphrey, Michael	f	3-6	0-0	0-0	1	4	5	4	6	1	4	0	0	20
13	Da Silva, Oscar	f	2-5	0-0	0-1	2	6	8	5	4	1	3	1	0	33
22	Travis, Reid	f	10-18	0-0	8-11	6	8	14	3	28	1	4	0	0	34
01	Davis, Daejon	g	2-5	1-2	3-6	1	3	4	1	8	5	11	1	0	32
03	White, Isaac	g	3-8	3-7	2-2	0	4	4	2	11	1	2	0	2	22
02	Cartwright, Robert		7-10	3-4	2-2	0	0	0	4	19	2	2	1	1	25
15	Herenton, Rodney		0-0	0-0	0-0	0	0	0	0	0	0	0	0	0	1
20	Sharma, Josh		1-1	0-0	0-0	1	3	4	5	2	0	2	2	0	15
25	Pagon, Blake		0-1	0-1	0-0	0	2	2	1	0	1	0	0	0	18
33	Stanback, Trevor		0-0	0-0	0-0	0	0	0	0	0	0	0	0	0	0+
	Team					2	0	2							
	Totals		28-54	7-14	15-22	13	30	43	25	78	12	28	5	3	200

FG % 1st Half: 18-33 54.5% 2nd half: 10-21 47.6% Game: 28-54 51.9% 3FG % 1st Half: 3-6 50.0% 2nd half: 4-8 50.0% Game: 7-14 50.0% FT % 1st Half: 5-7 71.4% 2nd half: 10-15 66.7% Game: 15-22 68.2% Deadball Rebounds 2,1

Officials: Anthony Jordan, Joe Lindsay, Byron Jarrett echnical fouls: Portland State-None. STANFORD-None. httendance: 2771

Score by periods	1st	2nd	Total
Portland State	35	52	87
STANFORD	44	34	78

ast FG - PSU 2nd-01:48, STAN 2nd-00:17. argest lead - PSU by 17 2nd-01:48, STAN by 14 1st-02:47. 'SU led for 12:13. STAN led for 23:59. Game was tied for 03:26.

T/O Chance Break Bench 40 13 6 38 19 19 0 21

Score tied - 2 times. Lead changed - 4 times.

STANFORD 70, MONTANA 54 NOVEMBER 29, 2017 • MAPLES PAVILION • STANFORD, CALIF.

LONG BEACH STATE 76, STANFORD 68 DECEMBER 3, 2017 • WALTER PYRAMID • LONG BEACH, CALIF.

Official Basketball Box Score -- Game Totals -- Final Statistics MONTANA vs STANFORD

11/29/17 7:00 p.m. at Stanford, Calif. (Maples Pavilion)

MONTANA 54 • 4-3

			Total 3-Ptr				Rebounds								
##	Player		FG-FGA	FG-FGA	FT-FTA	Off	Def	Tot	PF	TP	Α	TO	Blk	Stl	Min
15	AKOH, Jamar	f	3-6	0-0	0-1	3	4	7	4	6	1	1	0	0	21
20	KRSLOVIC, Fabijan	f	0-3	0-0	0-0	2	4	6	4	0	1	0	2	2	27
00	OGUINE, Michael	g	6-15	1-5	6-6	4	2	6	4	19	1	4	2	1	33
14	RORIE, Ahmaad	g	1-12	0-7	2-2	0	4	4	3	4	3	1	0	0	31
24	MOOREHEAD, Bobby	g	6-17	3-10	1-1	3	2	5	2	16	1	2	0	3	35
01	FALLS, Timmy		0-2	0-2	1-2	0	0	0	0	1	0	0	0	0	11
04	PRIDGETT, Sayeed		2-8	0-1	2-5	0	2	2	4	6	0	0	1	0	25
05	NICHOLAS, Karl		1-2	0-0	0-0	1	2	3	3	2	0	1	0	0	12
40	BESOVIC, Admir		0-0	0-0	0-0	1	0	1	3	0	0	1	0	0	5
	Team					0	0	0				1			
	Totals		19-65	4-25	12-17	14	20	34	27	54	7	11	5	6	200

FG % 1st Half: 9-30 30.0% 2nd half: 10-35 28.6% Game: 19-65 29.2% Deadball 3FG % 1st Half: 2-9 22.2% 2nd half: 2-16 12.5% Game: 4-25 16.0% Rebounds FT% 1st Half: 5-6 83.3% 2nd half: 7-11 6.3.6% Game: 12-17 70.6% 0,1

STANFORD 70 • 4-5

		Total 3-Ptr Re			Rel	Rebounds								
##	Player	FG-FGA	FG-FGA	FT-FTA	Off	Def	Tot	PF	TP	Α	TO	Blk	Stl	Min
10	Humphrey, Michael f	3-6	0-0	6-8	3	9	12	2	12	0	0	1	0	27
13	Da Silva, Oscar f	0-3	0-0	0-0	1	1	2	2	0	1	4	0	0	20
22	Travis, Reid f	8-16	0-1	4-8	1	8	9	3	20	0	3	0	1	39
01	Davis, Daejon g	5-8	1-3	6-6	1	4	5	1	17	4	5	0	0	38
02	Cartwright, Robert g	3-7	1-2	4-4	1	1	2	0	11	5	1	0	1	33
04	White, Isaac	1-6	1-5	1-1	0	1	1	1	4	0	1	0	0	11
20	Sharma, Josh	1-2	0-0	4-6	2	5	7	2	6	0	2	4	2	13
25	Pagon, Blake	0-0	0-0	0-0	0	4	4	3	0	2	2	0	1	19
	Team				2	3	5							
	Totals	21-48	3-11	25-33	11	36	47	14	70	12	18	5	5	200

FG % 1st Half: 11-26 42.3% 2nd half: 10-22 45.5% Game: 21-48 43.8% Deadball 3FG % 1st Half: 0-4 0.0% 2nd half: 3-7 42.9% Game: 3-11 27.3% Rebounds FT % 1st Half: 8-13 61.5% 2nd half: 17-20 85.0% Game: 25-33 75.8% 3,1

Officials: Michael Greenstein, Michael Irving, Deron White Technical fouls: MONTANA-None. STANFORD-None. Attendance: 3145

Score by periods	1st	2nd	Total
MONTANA	25	29	54
STANFORD	30	40	70

Last FG - UM 2nd-03:46, STAN 2nd-00:10. Largest lead - UM by 6 2nd-09:56, STAN by 16 2nd-00:10. UM led for 07:50. STAN led for 25:04. Game was tied for 07:05. | In Off 2nd Fast | Points | Points | Points | T/O | Chance Break | Bench | UM | 26 | 21 | 14 | 0 | 9 | STAN | 32 | 6 | 9 | 0 | 10 |

Score tied - 9 times. Lead changed - 8 times. Official Basketball Box Score -- Game Totals -- Final Statistics STANFORD vs Long Beach State 12/3/17 2:00 p.m. at Long Beach, Calif. (Walter Pyramid)

STANFORD 68 • 4-6

51.	ANFORD 68 • 4-6														
			Total	3-Ptr		Rel	boun	ds .							
##	Player		FG-FGA	FG-FGA	FT-FTA	Off	Def	Tot	PF	TP	Α	TO	Blk	Stl	Min
10	Humphrey, Michael	f	6-11	1-3	0-0	1	5	6	4	13	0	1	0	0	22
13	Da Silva, Oscar	f	1-1	0-0	0-1	2	3	5	1	2	1	4	0	2	29
22	Travis, Reid	f	10-19	0-2	6-7	6	5	11	3	26	2	3	0	1	39
02	Cartwright, Robert	g	3-10	0-3	0-0	0	2	2	2	6	6	4	0	0	40
04	White, Isaac	g	6-11	5-10	0-2	0	1	1	1	17	1	1	0	0	38
20	Sharma, Josh		2-4	0-0	0-0	2	4	6	2	4	1	2	1	2	18
25	Pagon, Blake		0-1	0-1	0-0	0	2	2	2	0	1	1	0	0	14
	Team					2	2	4				1			
	Totals		28-57	6-19	6-10	13	24	37	15	68	12	17	1	5	200

Debounds

Long Beach State 76 • 4-6

		TOTAL 3-PLF R			. Rei	Rebourius .								
##	Player	FG-FGA	FG-FGA	FT-FTA	Off	Def	Tot	PF	TP	Α	TO	Blk	Stl	Min
00	Levin, Gabe f	3-5	0-1	7-9	1	3	4	2	13	4	1	0	1	27
05	Riggins, Mason f	4-5	0-0	0-1	0	4	4	2	8	0	0	4	0	23
10	Alberts, Bryan g	6-15	3-8	0-0	1	0	1	0	15	1	0	1	1	37
11	Griffin, Jordan g	8-15	5-9	0-0	0	3	3	0	21	1	1	0	0	34
15	Booker, Deishuan g	4-5	2-3	3-4	0	5	5	4	13	8	2	0	1	38
03	Roberts, Jordan	1-1	0-0	0-0	0	0	0	0	2	0	1	0	1	3
04	Yussuf, Temidayo	1-5	0-0	0-0	2	2	4	3	2	2	2	1	3	17
14	Byers, KJ	1-2	0-1	0-2	2	0	2	0	2	0	2	0	1	11
23	Maxhuni, Edon	0-2	0-0	0-0	0	0	0	1	0	0	1	0	0	10
	Team				1	0	1							
	Totals	28-55	10-22	10-16	7	17	24	12	76	16	10	6	8	200

Total 3-Dtr

Officials: Randall McCall, Tony Padilla, Robert Lehigh Technical fouls: STANFORD-None. Long Beach State-Booker, Deishuan. Attendance: 2564

Score by periods	1st	2nd	Total		In	Off	2nd	Fast	
STANFORD	29	39	68	Points	Paint	T/O	Chance	Break	Bench
Long Beach State	27	49	76	STAN LBSU	38 28	0 17	14 8	3	4 6

Last FG - STAN 2nd-00:09, LBSU 2nd-01:13. Largest lead - STAN by 5 1st-06:32, LBSU by 11 2nd-00:20. STAN led for 19:42. LBSU led for 12:04. Game was tied for 08:14. Score tied - 12 times. Lead changed - 12 times.