# STANFORD

MEN'S BASKETBALL

Stanford Athletic Communications Doug Drabik • Assistant Director Cell: 650.683.5528 ddrabik@stanford.edu

Oregon State • Feb. 1 • Maples Pavilion • Stanford, Calif. • 8:00 p.m. PT • FS1

# **SCHEDULE**

Date	Opponent	Time
N10	Cal Poly	
N12	Pacific	W, 89-80
N14	Eastern Washington	L, 67-61
N17	Northeastern	
N20	#9 North Carolina	L, 96-72
N23	vs. #7 Florida (1)	L, 108-87
N24	vs. Ohio State (1)	L, 79-71
N 26	vs. Portland State (1)	
N29	Montana	W, 70-54
D3	at Long Beach State	L, 76-68
D15	Denver	
D17	San Francisco	
D21	vs. #14 Kansas (2)	L, 75-54
D30	California	L, 77-74
J4	• UCLAW	, 107-99 (2OT)
J7	• USC	
J11	<ul> <li>at Washington State</li> </ul>	
J13	• at Washington	
J17	• #16 Arizona State	W, 86-77
J20	• #14 Arizona	L, 75-73
J24	• at USC	
J27	at UCLA	L, 89-73
F1	Oregon State	8:00 p.m.
F3	• Oregon	2:00 p.m.
F8	at Utah	5:00 p.m.
F11	<ul><li>at Colorado</li></ul>	1:00 p.m.
F18	<ul> <li>at California</li> </ul>	5:00 p.m.
F22	Washington	
F24	<ul> <li>Washington State</li> </ul>	4:00 p.m.
M1	• at Arizona	
М3	• at Arizona State	
M7-10	Pac-12 Tournament (3)	TBD

- (1) PK80 Invitational Portland, Ore.
- (2) Golden1 Credit Union Center Sacramento, Calif.
- (3) T-Mobile Arena Las Vegas, Nev.

Home games in  $\textbf{BOLD} \mid \bullet$  Pac-12 Conference game



Oregon State	11-9, 3-5
Stanford	11-11, 5-4
Series Record	Oregon State leads, 75-70
Television	FS1 [Aaron Goldsmith, Casey Jacobsen]
Radio Cardina	al Sports Network [Scott Reiss, John Platz]



#### BEAVERS VISIT MAPLES IN LONE MEETING OF THE SEASON

Stanford hosts Oregon State Thursday at Maples Pavilion in the lone meeting between the two schools this season. Due to Pac-12 scheduling, the Cardinal will not make the trip to Corvallis this season. Thursday's game is Stanford's first in four contests against an opponent outside of the top-four in the conference standings. The Cardinal's last game at fourth-place UCLA concluded a three-game stretch that included Pac-12 leader Arizona and second-place USC.

#### AT THE TURN

At 5-4, Stanford is fifth in the Pac-12 standings at the midway point of the conference slate. The Cardinal has won at least five of its first nine conference games in five of the past seven seasons. Stanford opened the league slate with a 5-1 mark for just the second time in the last 14 seasons. In January, the Cardinal won five consecutive conference games for the first time in 10 seasons and posted its first conference road sweep in eight seasons.

# TRAVIS AMONG NATION'S BEST POST PLAYERS

Junior Reid Travis, a preseason All-American and candidate for several national player of the year awards, is second in the Pac-12 in scoring at 19.4 ppg. The forward ranks in the top-five in the Pac-12 in eight categories overall. He matched his career-high with 29 points in wins over USC and San Francisco this season. The junior became the 45th member of Stanford's 1,000-point club earlier this year and enters the Oregon State game with 1,172 points and 620 rebounds in his 85-game career so far. He ranks eighth in the Pac-12 in rebounding (7.6 rpg).

Category	Conference Rank	National Rank	Total
Free Throws Attempted	1	14	163
Total Field Goals Attempte	d 1	86	295
Total Field Goals Made	2	31	154
Scoring Average	3	56	19.4
Total Points	3	46	427
Double Doubles	3	64	7
Field Goal Percentage	4	79	52.2
Free Throws Made	5	47	108

# PROJECTED LINEUP

No.	Name	Pos.	Yr.	Ht.	Wt.	PPG.	RPG.	Notes
1	Daejon Davis	G	Fr.	6-3	175	10.4	4.1	Started all 20 games he's played, averaging 13.3 points & 5.5 assists last 8 games
0	KZ Okpala	F	Fr.	6-8	195	9.0	3.3	Has played in last 10 games, started eight, averaging 9.3 ppg in Pac-12 play
11	Dorian Pickens	F	Sr.	6-5	215	14.6	3.8	1st-year captain, 157 career threes ranks 12th in school history (25 in last 8 games)
22	Reid Travis	F	Jr.	6-8	245	19.4	7.6	3-year captain, 3rd in Pac-12 in scoring, 8th in rebounding, 7 double-doubles
10	Michael Humphre	y F	Sr.	6-9	245	11.4	7.9	1st-year captain, ranks 4th in the Pac-12 in rebounding, 632 career rebounds
OFF THE BENCH								
2	Robert Cartwright	G	So.	6-2	180	6.6	2.1	Has seen action in 18 games, fifth in the Pac-12 in assist/turnover ratio (2.4)

2	Robert Cartwright	G	So.	6-2	180	6.6	2.1	Has seen action in 18 games, fifth in the Pac-12 in assist/turnover ratio (2.4)
13	Oscar da Silva	F	Fr.	6-9	210	6.0	5.4	Candidate for the Pac-12 Sixth Man Award, leads Cardinal with 21 blocks
20	Josh Sharma	С	So.	7-0	220	4.0	2.7	Career-high 14 points on 7-for-7 from floor in win over Arizona State
4	Isaac White	G	Fr.	6-1	185	7.4	1.7	Leads team with 33 three pointers, posted five threes in a game twice this season
5	Kodye Pugh	F	Fr.	6-8	205	1.1	0.4	Has seen action in 12 games, missed several contests earlier with an ankle injury
25	Blake Pagon	G	So.	6-4	190	0.0	1.0	Has played in 10 games overall, averaging 7.7 minutes
33	Trevor Stanback	F	Fr.	6-11	220	0.8	0.4	Has played in five games, one of three southern California natives on the roster



# **QUICK FACTS**

Location	Stanford, Calif.
Founded	1891
Enrollment	16,770 (6,999 undergraduate)
Nickname	Cardinal
Colors	Cardinal and White
Conference	Pac-12
President	Marc Tessier-Lavigne
Director of Athletics	Bernard Muir
Faculty Representative	Pat Jones
Ticket Office Phone	1-800-STANFORD
Home Arena (Capacity)	Maples Pavilion (7,233)
Web Site	www.gostanford.com

# **HISTORY**

First Year	. 1913-14 (103 seasons)
All-Time Record	1,499-1,127 (.571)
NCAA National Championships	1 (1942)
NCAA Tournament Appearance	s17
NCAA Final Four Appearances	1998
Last NCAA Tournament App	earance2014

# **TEAM INFORMATION**

2016-17 Record	14-17
Home: 10-5	Away: 1-10 Neutral: 3-2
2016-17 Conference Record	6-12
Conference Finish	9th
Starters Returning/Lost	4/1
Letterwinners Returning/Lost.	10/4

# **COACHING STAFF**

Anne and Tony Joseph Director of Men's Basketball
Jerod Haase
Seasons Second at Stanford, Sixth overall
Alma MaterKansas '97
Stanford Record25-27 (Second Season)
Career Record105-80 (Sixth Season)
James C. Gaither Assistant Coach of Men's Basketball.
Jeff Wulbrun (Second Season)
Alma Mater Cal State Fullerton '84
Assistant CoachAdam Cohen (Second Season)
Alma Mater Arizona '08
Assistant CoachJesse Pruitt (Second Season)
Alma MaterUC Davis '05

# SUPPORT STAFF =

Assistant to the Head Coach	Tom Orlich
Director of Operations	John Janovsky
Director of Basketball Development.	Brandon Dunson
Athletic Trainer	Dominic Vincentini
Sports Performance Coach	Cory Schlesinger

# **COMMUNICATIONS**

Assistant AD/Communications	Brian Risso
Asst. Dir. [MBB Contact]	Doug Drabik
Asst. Dir. [Secondary MBB Contact]	Regina Verlengiere

# **PRONUNCIATIONS**

Jerod HAASE	(rhymes with class)
DORIAN Pickens	(DOOR-E-N)
DAEJON Davis	(DAY-jon)
KEZIE Okpala	(KZ)
KODYE Pugh	(Cody)
ISAAC White	
Blake PAGON	(PAY-gen)

# THE CAPTAINS IMPACT

Reid Travis, Dorian Pickens and Michael Humphrey were each voted captains this season. The three take on the role of the Peter Sauer Captainship, honoring the legacy of the late Peter Sauer, a team captain and leader of Stanford's 1998 Final Four team. The Cardinal's three captains account for 60.5 percent of Stanford's scoring average (45.4 out of 75.0 ppg) and 50.2 percent (19.3 out of 38.4 rpg) of the Cardinal's rebounding average.

### **POST PLAY**

Reid Travis and Michael Humphrey have helped Stanford win the rebounding battle in 17 of 22 games this year, including 13 of the last 15 contests. The Cardinal is second in the conference in rebounding at 38.4 rpg. Last week, USC's Chimezie Metu (12 pts, 10 rebs.) became the first Cardinal opponent to record a double-double since Cal's Ivan Rabb on Feb. 17 of last season.

#### **AGAINST OREGON STATE**

Thursday marks the 146th all-time meeting between Stanford and Oregon State. The Beavers lead the series, 75-70, but the Cardinal has won eight of the last 10 meetings. Stanford has won 21 of the last 23 games against Oregon State at Maples Pavilion. The Cardinal swept its two games against the Beavers last season, with a 62-46 win in Corvallis and a 79-66 victory at home. The two schools will meet just once each this year and next year due to Pac-12 scheduling. Stanford will not travel to Corvallis this season.

# **CARDINAL PLAYERS AGAINST OREGON STATE**

Six active Stanford players have played against Oregon State. Seniors Michael Humphrey and Dorian Pickens are averaging 10.6 ppg and 9.2 ppg, respectively, in five games against the Beavers. With Reid Travis missing the 2015-16 season and one of the two meetings with Oregon State last season, the fourth-year junior has faced the Beavers just twice in his Cardinal career.

Player vs. Oregon St.	Games	Minutes	Points	Rebounds
Dorian Pickens	5	124	46	15
Michael Humphrey	5	121	53	35
Robert Cartwright	3	52	10	8 (assists)
Josh Sharma	3	36	14	9
Reid Travis	2	57	26	12
Trevor Stanback	1	2	0	2

# THE LAST MEETING WITH THE BEAVERS

Reid Travis had 17 points and eight rebounds to lead four players in double figures and Stanford beat Oregon State 79-66 on Feb. 22, 2017. Marcus Allen also scored 17, Dorian Pickens added 15 and Robert Cartwright had 10 as the Cardinal beat the Beavers for the 21st time in the last 23 games between the two teams at Maples Pavilion. Stanford led by as many as 25 in the contest.

# **2017-18 ROSTER**

		-			
NO.	NAME	POS.	HT.	WT.	YR. HOMETOWN (HIGH SCHOOL)
0	KZ Okpala	F	6-8	195	Fr. Los Angeles, Calif. (Esperanza HS)
1	Daejon Davis	G	6-3	175	Fr. Seattle, Wash. (Garfield HS)
2	Robert Cartwright	G	6-2	180	Jr. Pasadena, Calif. (Flintridge Prep)
4	Isaac White	G	6-1	185	Fr. Adelaide, Australia (Sacred Heart College)
5	Kodye Pugh	F	6-8	205	Fr. Baltimore, Md. (Blair Academy (New Jersey))
10	Michael Humphrey	F	6-9	245	Sr. Phoenix, Ariz. (Sunnyslope HS)
11	Dorian Pickens	G	6-5	215	Sr. Phoenix, Ariz. (Pinnacle HS)
13	Oscar da silva	F	6-9	210	Fr. Munich, Germany (Ludwig Gymnasium)
14	Marcus Sheffield	G	6-5	180	Jr. Alpharetta, Ga. (Chattahoochee HS)
15	Rodney Herenton	G	6-1	155	So. Chicago, Ill. (Stevenson HS)
20	Josh Sharma	С	7-0	220	Jr. Lexington, Mass. (N. Mount Hermon School)
21	Cameron Walker	F	6-7	200	Jr. Santa Maria, Calif. (Righetti HS)
22	Reid Travis	F	6-8	245	Jr. Minneapolis, Minn. (DeLaSalle HS)
25	Blake Pagon	G	6-4	190	So. Haymarket, Va. (Battlefield HS)
33	Trevor Stanback	F	6-11	220	So. Pasadena, Calif (Maranatha HS)



#### **PICKENS CLOSES IN ON 1K**

Since returning from injury nine games ago at the beginning of Pac-12 play, Dorian Pickens leads the team in three pointers (27) and is second on the team in scoring during conference games (15.6). He ranks 12th in the Pac-12 in scoring during conference action and is third in the league in three pointers per game (3.0). The senior matched his career-high with seven threes (7-for-10) in the win at Washington State. Pickens owns 157 career three pointers, which ranks 12th in school history. With 984 career points, the senior is about to become Stanford's 46th member of the 1,000-point club.

### **Career Three Point Field Goals**

Nar	ne	Years	Total
1.	Chasson Randle	2011-15	304
2.	Dion Cross	1992-96	241
<u>2.</u> 3.	Jeremy Green	2008-11	228
<u>4.</u> 5.	Casey Jacobsen	1999-02	222
5.	Anthony Brown	2010-15	218
6.	Anthony Goods	2005-09	206
7.	Kris Weems	1995-99	201
8.	Chris Hernandez	2001-06	188
9.	Ryan Mendez	1996-01	178
10.	David Moseley	1996-00	169
	Matt Lottich	2000-04	169
12.	Dorian Pickens	2014-present	157

### YOUTH MOVEMENT

One of the top recruiting classes in school history has played a big role in its first season on The Farm. Each of the Cardinal's four freshmen have started at least one game and three - Daejon Davis, Oscar da Silva and Isaac White - started together in six games. At least two freshmen have started in 20 of Stanford's 22 contests. At least one freshman has started in all 22 games.

All four average more than 21 minutes per game. Davis leads the Cardinal in assists (4.6 apg), White leads the Cardinal in three pointers (33) and da Silva leads the Cardinal in blocks (21). KZ Okpala, who made his collegiate debut 10 games ago, is averaging 9.0 ppg in 28.1 mpg.

In the win over Arizona State, Stanford's final 16 points were scored by freshmen. In the victory at Washington State, Stanford's four freshmen scored the first 23 points of the second half during the Cardinal's 21-3 run to erase its deficit en route to the road win.

Prior to this season, Stanford last started three freshmen on January 27, 1983 (at Washington) with Keith Ramee, Andy Fischer and Earl Koberlein earned the starting nod in that contest.

Name	G-S	Minutes (avg.)	Points (avg.)	Rebounds (avg.)
Daejon Davis	20-20	29.8	10.4	4.6 (assists)
Oscar da Silva	22-11	26.0	6.0	5.4
KZ Okpala	10-8	28.1	9.0	3.3
Isaac White	21-9	21.8	7.4	1.7

# DAVIS CONTROLS THE POINT

Freshman Daejon Davis has started all 20 games he has played in. He averaged 15.0 points, 6.0 assists and 5.4 rebounds during Stanford's recent five-game winning streak. After averaging 7.0 ppg in his first five games, he is averaging 11.5 points in his last 15 contests.

Highlighting his play during conference action is the 50-foot heave to win the game at the buzzer against USC. The freshman registered career-highs in points (23) and assists (10) last time out against UCLA. He has totaled 45 points and 17 assists in the two games against the Bruins this season. Davis has posted two double-doubles this season with 16 points and 10 rebounds in the win at Washington and the 23-point, 10-assist performance last time out against UCLA.

# **GAME-BY-GAME STARTERS**

Opponent	G	G	F	F	c
Cal Poly	Cartwright	White	Pickens	Travis	Humphrey
<u>Pacific</u>	Davis	White	Pickens	Travis	Humphrey
E. Washington	Davis	White	da Silva	Travis	Humphrey
Northeastern	Davis	White	da Silva	Travis	Humphrey
North Carolina	Davis	White	da Silva	Travis	Humphrey
vs. Florida	Davis	White	da Silva	Travis	Humphrey
vs. Ohio State	Davis	White	da Silva	Travis	Humphrey
vs. Portland State	Davis	White	da Silva	Travis	Humphrey
Montana	Davis	Cartwright	da Silva	Travis	Humphrey
at Long Beach State	Cartwright	White	da Silva	Travis	Humphrey
Denver	Davis	Cartwright	Pugh	Travis	Humphrey
San Francisco	Davis	Cartwright	da Silva	Travis	Humphrey
vs. Kansas	Davis	Cartwright	da Silva	Travis	Humphrey
California	Davis	Okpala	Pickens	Travis	Humphrey
UCLA	Davis	Okpala	Pickens	Travis	Humphrey
USC	Davis	Okpala	Pickens	Travis	Humphrey
at WSU	Davis	da Silva	Pickens	Travis	Humphrey
at Washington	Davis	Okpala	Pickens	Travis	Humphrey
Arizona State	Davis	Okpala	Pickens	Travis	Humphrey
Arizona	Davis	Okpala	Pickens	Travis	Humphrey
at USC	Davis	Okpala	Pickens	Travis	Humphrey
at UCLA	Davis	Okpala	Pickens	Travis	Humphrey
Oregon State					
Oregon					
at Utah					
at Colorado					
at California					
Washington					
WSU					
at Arizona					
at Arizona State					

# **CAREER STARTS**

Name	Career	2017-18
Michael Humphrey	80	22
Dorian Pickens	62	11
Reid Travis	69	22
Robert Cartwright	19	6
Marcus Sheffield	9	
Isaac White	9	9
Daejon Davis	20	20
Oscar da Silva	11	11
KZ Okpala	8	8
Kodye Pugh	1	1
Cameron Walker	1	

# Stanford's Record When

Scoring First	8-3
Opponent Scores First	3-8
Lead at Half	8-3
Trail at Half	3-7
Tied at Half	0-1
Overtime	1-0
vs. Top 25	1-4
Decided by 1-4 Points	1-2
Decided by 5-9 Points	5-5
Decided by 10+ Points	5-4
Scoring 100+	1-0
Scoring 90-99	0-0
Scoring 80-89	2-1
Scoring 70-79	8-7
Scoring 60-69	0-3
Scoring 50-59	0-1
Scoring 40-49	0-0
Opp. Scoring 100+	0-1
Opp. Scoring 90-99	1-1
Opp. Scoring 80-89	1-2
Opp. Scoring 70-79	3-4
Opp. Scoring 60-69	3-2
Opp. Scoring 50-59	3-0
Opp. 49 or Fewer	0-0
Shoot 50% or better	6-2
Opp. shoots 50% or better	0-5
Better FG% than Opp.	10-1
FG% is Equal	0-0
Opp. Better FG%	1-10
Outrebounding Opp.	9-8
Rebounds are Equal	1-0
Outrebounded by Opp.	1-3
Fewer TO than Opp.	3-1
Turnovers are Equal	0-2
More TO than Opp.	8-8
6 in Double Figures	0-0
5 in Double Figures	2-0
4 in Double Figures	5-5
Bench Scores More	4-3
Opp. Bench Scores More	7-8
Bench scoring tied	0-0
Wearing Black	1-1
Wearing White	6-4
Wearing Cardinal	1-4
Wearing Gray	3-2
On ESPN/2/U	2-6
On Pac-12 Networks	7-2
On FS1	2-1
On FOX	0-0
On CBS	0-1

## DAVIS FOURTH FRESHMAN ALL-TIME TO WIN PLAYER OF THE WEEK

Freshman Daejon Davis, who averaged 15.5 points, 6.0 rebounds and 4.5 assists to lead Stanford to road wins at Washington State and Washington, was voted the Pac-12 Player of the Week Jan. 15. Davis was the fourth Stanford freshman to win conference Player of the Week honors in school history and the first since Jan. 29, 2007, joining Brook Lopez, Jason Collins and Howard Wright. Davis posted his first career double-double with 16 points and a career-high 10 rebounds at Washington. Against WSU, Davis scored 11 of his 15 points in the second half, including eight during a pivotal 24-5 Cardinal run that turned a nine-point second-half deficit into a 10-point lead.

### **POST PRESENCE**

Stanford's starting post players, Reid Travis and Michael Humphrey, have combined to average 30.8 points and 15.5 rebounds per game. The duo is second in the conference among starting post players in both combined scoring and rebounding. Stanford and Arizona represent the only starting post duo to rank in the top-four in both categories. Travis is third in the Pac-12 in scoring at 19.4 ppg and is eighth in rebounding at 7.6 rpg. Humphrey is fourth in the conference in rebounding at 7.9 rpg.

Pac-12's Post Players scoring and rebounding (Entering Wednesday's games)

School	Players	Pts.	Reb.
USC	Boatwright/Metu	31.1	14.0
Stanford	Travis/Humphrey	30.8	15.5
Arizona	Ayton/Ristic	30.8	17.3
Oregon St.	Tinkle/Eubanks	30.2	13.9
California	Lee/Sueing	27.2	13.7
Washington St.	Franks/Bernstine	24.7	14.8
UCLA	Welsh/Hands	23.8	14.5
Utah	Collette/Rawson	23.7	11.1
Oregon	Brown/White	21.7	10.3
Colorado	King/Bey	20.1	13.1
Washington	Timmins/Dickerson	19.2	13.4
Arizona St.	White/Mitchell	18.3	13.9

### **HUMPHREY CONTROLLING THE GLASS**

Michael Humphrey, who was among the Pac-12 leaders in rebounding last season, ranks fourth in the Pac-12 in rebounding with an average of 7.9 rpg. The forward ranks fourth in the conference in defensive rebounds per game (6.1 drpg). He posted a career-high 18 rebounds against Pacific on Nov. 12. The senior, who is averaging 11.4 ppg, has four double-doubles this year.

### **LAST TIME OUT**

Despite a career-high 23 points from freshman Daejon Davis, Stanford could not overcome a hot-shooting UCLA team in an 89-73 defeat to the Bruins Saturday night at Pauley Pavilion. UCLA shot 52.8 percent from the floor for the game, including 52.6 percent from beyond the arc. The Bruins connected on seven of 11 three pointers in the first half. The Cardinal fell behind early, before using a 9-0 run to take a 15-14 lead midway through the first half. The Bruins responded with a 14-0 run to surge ahead, 38-27. They took a 49-36 advantage into the half. UCLA has won 12 consecutive home games against Stanford.

### **OKPALA MAKING IMMEDIATE IMPACT**

Freshman KZ Okpala made his collegiate debut 10 games ago and has made an immediate impact. The forward is fifth on the team in scoring at 9.0 ppg. He is also averaging 3.3 rebounds in 28.1 minutes per game. Okpala, who has started eight of the 10 games he has played in, scored a career-best 21 points at Washington State.

# FLOOR BURNS STAT COMES TO THE FARM

During his standout collegiate career at Kansas, Jerod Haase was known for his energy and passion on the court, diving for loose balls and taking charges, whatever he could do to help his team win. During his time with the Jayhawks, the "floor burns" stat was created in his honor and is still tracked by the program. Haase totaled 167 in the 1996-97 season. For the second season, Stanford is tracking floor burns as an official stat throughout the year.

# FLOOR BURNS

Isaac White 13	Reid Travis20	Daeion Davis 50
	Dorian Pickens19	,
Blake Pagon3	Kezie Okpala18	Oscar da Silva25
TOTAL221	Robert Cartwright14	Josh Sharma20



### **DAVIS' BUZZER-BEATER WAS FIRST IN 14 SEASONS**

Daejon Davis' 50-foot shot to defeat USC at the buzzer Jan. 7 was the first game-winning buzzer-beater for the Cardinal in 14 seasons. On March 3, 2004, Matt Lottich hit a desperation three-pointer as time expired to give No. 1 and undefeated Stanford a 63-61 victory over Washington State at Beasley Coliseum. Davis' buzzer-beater was the first for the Cardinal at Maples Pavilion since Nick Robinson connected on a 35-foot running jumper at the buzzer to give No. 2 Stanford an 80-77 victory over No. 12 Arizona on Feb. 7, 2004.

### PRESEASON HONORS FOR REID TRAVIS

Reid Travis, the Pac-12 Conference's leading returning scorer (17.4 ppg) and rebounder (8.9 rpg), entered the year with several preseason accolades.

- Naismith Trophy (National Player of the Year) preseason watch list
- Lute Olson Award (Player of the Year who played two years) watch list
- Oscar Robertson Trophy (Player of the Year) preseason watch list
- Karl Malone Award (Power Forward of the Year) preseason watch list
- Preseason All-America selection by ESPN's Jeff Goodman
- 29th best player in the nation by ESPN's college basketball analysts
- 30th best player in the nation by CBS Sports' basketball analysts
- Consensus preseason First Team All-Pac-12 selection

### MOST POWER FIVE OPPONENTS IN FIVE YEARS

Stanford's challenging nonconference schedule included four opponents from power five conferences. The Cardinal played North Carolina (ACC), Florida (SEC), Ohio State (Big Ten) and Kansas (Big 12), with all but the UNC contest taking place away from Maples Pavilion. It's the most power five conference opponents in five years, since the Cardinal faced Missouri (SEC), Minnesota (Big Ten), NC State (ACC) and Northwestern (Big Ten) during its 2012 slate. Stanford went 1-3 in those games, defeating Northwestern (70-68) on the road.

# **WIN NO. 100 FOR HAASE**

The Dec. 17 victory over San Francisco was head coach Jerod Haase's 100th career coaching victory. He is in his sixth season as a head coach and second with Stanford, following four successful seasons at UAB. He is 25-26 in his second season as head coach of the Cardinal.

# WHITE POSTS BEST DEBUT MARK SINCE 1977

Freshman Isaac White's 17-point performance against Cal Poly in the season opener on Nov. 10 was the second-most points by a true freshman in his collegiate debut in the 103-year history of the program. White ranks sixth on the team in scoring at 7.4 ppg.

# PETER SAUER CAPTAINSHIP

Jerod Haase announced the establishment of the Peter Sauer Captainship this season, naming Reid Travis, Dorian Pickens and Michael Humphrey captains. The three wear patches on their uniforms honoring the legacy of the late Peter Sauer, a team captain and leader of Stanford's 1998 Final Four team. Stanford will celebrate the 20-year anniversary of the 1998 Final Four team Feb. 24 vs. Washington State.

### THE FOURTH-YEAR CLASS

The four members of Stanford's fourth-year class - Reid Travis, Dorian Pickens, Michael Humphrey and Robert Cartwright - accounted for 62.6 percent of the team's scoring and 55.4 percent of the team's rebounding last season. Pickens and Humphrey are true seniors, while Travis and Cartwright have each had their medical hardship waivers granted and are redshirt juniors with another year of eligibility remaining after this season. Cartwright missed the entire 2015-16 season with a compound fracture of his right forearm sustained in preseason practice on Nov. 2, 2015. Travis was forced to miss the final 22 games of the 2015-16 season with a right leg injury.

# **TOP-TIER RECRUITING CLASS**

After signing a consensus top-25 national recruiting class last season, the Cardinal once again inked one of the nation's top classes for 2018. On Nov. 8, Stanford announced the signing of 6-5 guard Cormac Ryan from New York, New York, and 7-0 forward Keenan Fitzmorris of Overland Park, Kansas, Fitzmorris is the younger brother of Stanford women's volleyball All-American Audriana Fitzmorris.

### **SEEING DOUBLE**

Stanford individuals have totaled 15 double-doubles in the first 22 games, with seven from Reid Travis, four Michael Humphrey, two from Daejon Davis and one each from Dorian Pickens and Oscar da Silva.

Player	Opponent	Minutes	Points	Rebounds
Reid Travis	Cal Poly	35	26	12
Michael Humphrey	Pacific	31	26	18
Oscar da Silva	Eastern Washingto	n 38	12	17
Michael Humphrey	Northeastern	31	17	11
Reid Travis	Portland State	34	28	14
Michael Humphrey	Montana	27	12	12
Reid Travis	Long Beach State	39	26	11
Michael Humphrey	California	28	15	13
Dorian Pickens	UCLA	44	26	10
Reid Travis	UCLA	26	18	11
Reid Travis	USC	35	29	10
Daejon Davis	Washington	39	16	10
Reid Travis	Arizona State	36	18	10
Reid Travis	Arizona	36	20	10
Daejon Davis	UCLA	36	23	10 (assists)

### FIFTH IN PAC-12 PRESEASON POLL

Stanford was selected fifth in the Pac-12 Conference media preseason poll. The Cardinal totaled 182 points to place fifth in a vote of the media members. Stanford was also picked fifth in the 2014-15 preseason poll. The Cardinal finished ninth in the conference last season.






0 KZ Okpala

F•6-8•195•Fr. Los Angeles, Calif. Esperanza HS



1 Daejon Davis

G•6-3•175•Fr. Seattle, Wash. Garfield HS




Robert Cartwright

G•6-2•180•R-Jr. Pasadena, Calif. Flintridge Prep



4 Isaac White

G•6-1•185•Fr. Adelaide, Australia Sacred Heart College HS



5 Kodye Pugh

F•6-8•205•R-Fr. Baltimore, Md. Blair Academy (N.J.)



10 Michael Humphrey

F•6-9•245•Sr. Phoenix, Ariz. Sunnyslope HS



11 Dorian Pickens

G • 6-5 • 215 • Sr. Phoenix, Ariz. Pinnacle HS



13 Oscar da Silva

F•6-9•210•Fr. Munich, Germany Ludwig Gymnasium




14 Marcus Sheffield

F•6-5•180•Jr. Alpharetta, Ga. Chattahoochee HS



Rodney Herenton

G•6-1•155•So. Chicago, Ill. Stevenson HS



20 Josh Sharma

C • 7-0 • 220 • Jr. Lexington, Mass. Northfield Mount Hermon School



21 Cameron Walker

F•6-7•200•Jr. Santa Maria, Calif. Righetti HS



Reid Travis

F•6-8•245•R-Jr. Minneapolis, Minn. DeLaSalle HS



25 Blake Pagon

G•6-4•190•So. Haymarket, Va. Battlefield HS



Trevor Stanback

F•6-11•220•So. Pasadena, Calif Maranatha HS



Jerod Haase

Anne and Tony Joseph Director of Men's Basketball



Jeff Wulbrun

James C. Gaither Assistant Coach of Men's Basketball



Adam Cohen

Assistant Coach



Jesse Pruitt

Assistant Coach



Tom Orlich

Assistant to the Head Coach



John Janovsky

Director of Operations



Brandon Dunson

Director of Basketball Development



Cory Schlesinger

Sports Performance Coach



Dominic Vincentini

Athletic Trainer



# The Anne and Tony Joseph Director of Men's Basketball Jerod Haase

**Overall:** 105-81 (Sixth Season) **Stanford:** 25-28 (Second Season)

After being introduced as the Anne and Tony Joseph Director of Men's Basketball by Jaquish & Kenninger Director of Athletics Bernard Muir on March 25, 2016, Jerod Haase developed a strong relationship with his program and instilled an invested, tough and selfless attitude among his student-athletes.

In his first year at the helm of the Cardinal program, Stanford posted 14 wins against one of the toughest schedules in the nation. Redshirt sophomore Reid Travis earned First Team All-Pac-12 and NABC All-District honors, developing into one of the top players in the conference on both ends of the court. His program finished in the top-10 percent among men's basketball programs nationally in the classroom as well.

Haase and his staff signed a top-tier recruiting class that is rated as high as No. 10 nationally in the 2017 rankings, welcoming the four-member class to The Farm for the 2017-18 season.

Haase arrived on The Farm prior to the 2016-17 season after completing his fourth season as the head coach at UAB, where he led the Blazers to a regular-season Conference USA championship in 2016 and the program's 15th all-time NCAA Tournament appearance in 2015. Haase compiled an 80-53 overall record while improving the Blazers' win total every year.

Tabbed the 2016 Gene Bartow Conference USA Coach of the Year, Haase led the Blazers to a 26-5 overall record and a 16-2 conference mark while capturing their first regular-season title since 2011. Along the way, UAB established school records for overall victories (26), conference wins (16), road wins (10) and consecutive victories (14). Also named the 2016 National Association of Basketball Coaches (NABC) All-District Coach, Haase directed the Blazers to an NIT berth for the 12th time in school history. UAB also finished 16-0 at home in his final season at the helf of the Blazers, extending the nation's fifth-longest home winning streak to 25, while ranking among the nation's best in field goal percentage (.478 – 24th), assists per game (18.4 – 4th) and blocks per game (4th – 6.1).

Under Haase's guidance, UAB returned to the NCAA Tournament in 2015, shocking No. 3 seed lowa State, 60-59, in the second round for the Blazers' first NCAA victory since 2005. UAB reached the Big Dance after claiming the program's first Conference USA Tournament title despite being seeded No. 4. The triumph marked UAB's first league tournament title since 1987, when the

# HAASE'S HEAD COACHING CAREER

Year	School	Overall	Postseason
2012-13	UAB	16-17	
2013-14	UAB	18-13	
2014-15	UAB	20-16	NCAA Third Round
2015-16	UAB	26-7	NIT First Round
2016-17	Stanford	14-17	
2017-18	Stanford	11-11	
Sixth Season		105-81	2 Appearances

#### **COACHING CAREER**

2016-Present: Head Coach (Stanford)

**2012-16:** Head Coach (UAB)

**2004-05, 2006-07, 2008-09:** Director of Operations (North Carolina) **2003-04, 2005-06, 2007-08, 2009-12:** Assistant Coach (North Carolina)

1999-2003: Administrative Assistant (Kansas)

### **COLLEGE CAREER/HONORS**

**1992-93:** California **1994-97:** Kansas

Big Eight Newcomer of the Year (1995)

Second Team All-Big Eight (1995)

Big Eight All-Defensive Team (1996)

Third Team All-Big XII (1996)

GTE Second Team Academic All-American (1996) GTE First Team Academic All-American (1997) Kansas Male Scholar Athlete of the Year (1997)

#### **PERSONAL**

Birthdate: April 1, 1974

Age: 42

Hometown: South Lake Tahoe, Calif.

Education: Kansas (B.S., Business Administration, 1997), Kansas (M.S., Business, 2000)

Wife: Mindy

Children: Gavin (11), Garrett (7) and Gabrielle (4)

Blazers won the Sun Belt Conference Tournament. More impressively, Haase successfully developed a roster comprised of 10 underclassmen – all players recruited by Haase and his staff – and finished 20-16 overall while guiding the third-youngest team in NCAA Division I.

The Blazers made impressive strides under Haase's leadership during the 2013-14 campaign, finishing 18-13 overall while notching three victories against teams that qualified for the NCAA Tournament. Of UAB's 18 victories, perhaps none were more impressive than the Blazers' 63-59 home win against No. 16 North Carolina. UAB was ranked in the top five nationally in rebounding throughout the season and finished the year ranked second in the country at 44.5 boards per game.

During Haase's first year with the Blazers in 2012-13, UAB won six of its final nine regular-season Conference USA games and collected a victory in the conference tournament.

Prior to arriving at UAB, Haase played for Roy Williams at Kansas and spent 13 years on Williams' staff with the Jayhawks and Tar Heels. A 1997 graduate of Kansas with a degree in business administration, Haase got his start as Kansas' Director of Operations from 1999-2003. During that time, the Jayhawks reached the 2002 Final Four and the national championship game in 2003.

When Williams was named head coach at North Carolina prior to the 2003-04 season, he brought Haase with him as an assistant coach and director of operations, a title Haase held from 2003-09. Haase then served exclusively as an assistant coach during his final three seasons with the Tar Heels.

A native of South Lake Tahoe, Haase attended California in 1992-93 before transferring to Kansas. He helped lead the Jayhawks to three consecutive conference titles and finished his career ranked in the school's top 10 in assists, three-point field goals and steals. Haase started 99 of 101 games at Kansas and scored 1,264 points, averaging 12.5 per game and reaching double figures 74 times. While at Kansas, Haase was a candidate for the Naismith and Wooden Awards.

As a senior in 1996-97, Haase started alongside Jacque Vaughn, Scot Pollard, Paul Pierce and Raef LaFrentz as Kansas finished with a 34-2 record while averaging 12.0 points per game despite playing with a broken wrist. As a sophomore in 1994-95, Haase averaged 15.0 points and was named the Big Eight Conference Newcomer of the Year and also tabbed a second-team all-conference selection.

Haase was a first-team GTE Academic All-American as a senior, a second-team Academic All-American as a junior and a three-time academic all-conference pick. The Jayhawks' Male Scholar-Athlete of the Year in 1997, Haase later earned a master's degree in business at Kansas in 2000.

Haase started 23 games in 1992-93 as a freshman at California, teaming with Jason Kidd in the backcourt.

In 2017, Haase joined the National Advisory Board of the Positive Coaching Alliance, the organization that uses the power of positive reinforcement to pursue winning and the more important goal of teaching life lessons through sports.

Haase, 42, and his wife, the former Mindy Meidinger, have three children: Gavin (11), Garrett (7) and Gabrielle (4).



# 0 • F • KZ OKPALA • FR • 6-8 • 195 • LOS ANGELES, CALIF. • ESPERANZA HS • UNDECLARED



# **CAREER HIGHS**

21, at Washington State (1/11/18)
7, vs. Arizona (1/20/18)
5, vs. Arizona State (1/17/18)
37, vs. California (12/30/17)

### **SEASON HIGHS**

Points	21, at Washington State (1/11/18)
Rebounds	21, at Washington State (1/11/18) 
Assists	
Steals	3, vs. USC (1/7/18)
Minutes	37, vs. California (12/30/17)

2017-18 (Career)

6 (6)

0 (0)

1(1)

0(0)

Arizona St

Category

Double-doubles

Double-figure pts.

Double-figure reb.

20-point games

30-point games

# **2017-18 GAME-BY-GAME**

Opponent	Min.	FG	3F6	FT	0	D	R	PF	A	TO	В	S	Pts
Cal Poly				DNP									
Pacific				DNP									_
EWU				DNP									
Northeastern				DNP									
N. Carolina				DNP									
Florida				DNP									
Ohio St.				DNP									
Portland St.				DNP									
Montana				DNP									
Long Beach St				DNP									
Denver				DNP									
San Francisco				DNP									
Kansas	28	2-8	1-2	1-2	0	2	2	3	0	0	1	2	6
California*	37	3-9	0-1	5-12	1	2	3	2	3	2	1	1	11
UCLA*	34	5-16	0-2	3-6	2	2	4	5	1	0	0	0	13
USC*	25	5-11	0-2	1-2	1	2	3	4	0	0	0	3	-11
Wash. St.	29	6-11	1-2	8-9	1	2	3	3	0	3	0	0	21
Washington*	30	3-8	0-1	4-9	1	2	3	2	1	3	0	0	10
Arizona St.*	34	1-8	0-1	2-4	1	3	4	3	5	2	1	0	4
Arizona*	30	3-10	0-1	4-4	3	4	7	2	0	2	0	0	10
USC*	19	1-4	0-0	1-2	1	2	3	0	1	4	0	0	3
UCLA*	15	0-2	0-1	1-2	1	0	1	3	1	2	0	0	1
Oregon St.													
Oregon													
Utah													
Colorado													
Washington													
Wash. St.													
Arizona													

- Made collegiate debut 10 games ago, has started eight games
- Is averaging 28.1 minutes and 9.0 points in his 10 games
- · Season-best 21 points in 29 minutes at Washington State
- Played most minutes on roster (37) against Cal, posting 11 pts.
- · Made collegiate debut vs. Kansas with six points in 28 minutes
- · 2017 graduate of Esperanza High School in Anaheim
- Ranked No. 27 by Scout, No. 30 by Rivals and No. 42 by ESPN
- · Orange County Register Boys Basketball Player of the Year
- · Ball Is Life All-American
- · Ranked as the top small forward in the state of California
- · Guided Esperanza HS to its first CIF State Division II championship in school history
- · Set Esperanza High School's single-season record for scoring average
- Averaged 30 points, 11 rebounds and two blocks per game as a senior in 2017
- Posted 974 points during his senior campaign, one of the highest totals in Orange County history
- · Established a school single-game record 46 pts (breaking own record) in a win over Crossroads
- Two-time Crestview League Player of the Year (junior and senior season)
- · Averaged 23 pts. per game as a junior guiding Esperanza to its first conference title in four years
- Growth spurt transformed the 5-10 freshman in 2014 to a 6-8 senior in 2016

### **CAREER STATISTICS**

Year	G-Gs	Min	Fg-Fga	Pct	3р-3ра	Pct	Ft-Fta	Pct	Rel	Avg	Pf	Ast	То	Blk	St	Тр	Avg
2017-18	10-8	281	29-87	.333	2-13	.154	30-52	.577	33	3.3	27	12	18	3	6	90	9.0

# 1 • G • DAEJON DAVIS • FR • 6-3 • 175 • SEATTLE, WASH. • GARFIELD HS • UNDECLARED

Category

Double-doubles

20-point games

30-point games

Double-figure pts.

Double-figure rebs.

# **CAREER HIGHS**

Points	23, at UCLA (1/27/18)
Rebounds	. 10, at Washington (1/13/18)
Assists	10, at UCLA (1/27/18)
Steals	5, Denver (12/15/17)
Minutes	45, vs. UCLA (1/4/18)

# **SEASON HIGHS**

FUIILS	23, at UCLA (1/21/10)
Rebounds	10, at Washington (1/13/18)
Assists	10, at UCLA (1/27/18)
Steals	5, Denver (12/15/17)
Minutes	45, vs. UCLA (1/4/18)

2017-18 (Career)

2 (2)

1(1)

3 (3)

0(0)

10 (10)

- Has started all 20 games he has played in
- Became fourth freshman in school history to be named Pac-12
   Player of the Week, first career double-double at Washington
- Hit 50-foot buzzer-beater to give Stanford the win over USC
- Averaging 11.5 points in his last 15 contests after averaging 7.0 ppg in his first five career games
- · Has totaled 44 assists in the last eight games
- Coming off career-high 23-point, 10-rebound performance at UCLA
- Posted 22 points and seven rebounds in a career-long 45 minutes in win over UCLA at home
- 37 points, 10 rebounds, 9 assists and 5 steals in two-game span against Montana and Denver
- Finished with 17 points in 38 minutes against Montana
- · Served as the starting point guard in his collegiate debut against Pacific. Missed season opener
- · Posted 15 points in 26 minutes against Ohio State in the PK80
- Consensus top-50 prospect in 2017 class, ranked 39th by Scout, 58th by ESPN and 47th by Rivals
- Consensus top-15 national prospect at his position
- Selected to the 2015-16 USA Basketball Men's Junior National Team
- One of 18 finalists for the 2016 USA Basketball men's Under-17 World Championship Team
- Led the Garfield HS to Washington's Class 3A state championship game as a senior in 2017

#### **CAREER STATISTICS**

Year	G-Gs	Min	Fg-Fga	Pct	3р-3ра	Pct	Ft-Fta	Pct	Reb	Avg	Pf	Ast	То	Blk	St	Тр	Avg
2017-18	20-20	596	73-150	.487	13-35	.371	49-72	.681	82	4.1	47	92	85	5	18	208	10.4

Opponent	Min.	FG	3FG	FT	0	D	R	PF	A	TO	В	S	Pts
Cal Poly				DNP									
Pacific*	26	1-2	0-0	2-2	0	1	1	4	5	3	0	2	4
EWU*	32	0-5	0-0	2-4	3	3	6	1	3	4	0	0	2
Northeastern*	27	4-10	0-1	2-4	0	4	4	4	6	5	0	1	10
N. Carolina*	28	3-5	0-0	4-6	0	8	8	3	3	5	0	1	10
Florida*	29	4-5	0-0	1-1	1	2	3	3	7	6	0	0	9
Ohio St.*	26	5-11	0-2	5-10	0	4	4	5	3	3	1	0	15
Portland St.*	32	2-5	1-2	3-6	1	3	4	1	5	11	1	0	8
Montana*	38	5-8	1-3	6-6	1	4	5	1	4	5	0	0	17
Long Beach St.				DNP									
Denver*	37	7-10	3-5	3-5	1	4	5	2	5	4	0	5	20
San Francisco*	15	1-3	0-1	0-0	0	2	2	4	2	8	0	0	2
Kansas*	20	1-6	0-0	0-0	3	1	4	1	2	4	0	0	2
California*	24	1-1	1-1	0-0	0	0	0	3	3	2	0	0	3
UCLA*	45	8-11	1-2	5-8	1	4	5	3	7	2	1	0	22
USC*	37	4-9	1-3	0-0	0	5	5	0	6	5	1	2	9
Wash. St.*	17	6-7	2-3	1-2	0	2	2	4	4	0	0	0	15
Washington*	39	6-13	1-2	3-4	2	8	10	1	5	7	1	1	16
Arizona St.*	40	4-10	0-1	5-5	0	5	5	1	8	4	0	3	13
Arizona*	15	1-4	0-0	0-0	0	2	2	1	2	2	0	1	2
USC*	33	1-6	1-4	3-4	0	3	3	1	2	3	0	0	6
UCLA*	36	9-19	1-5	4-5	1	3	4	4	10	2	0	2	23
Oregon St.													
Oregon													
Utah													
Colorado													
Washington													
Wash. St.													
Arizona													
Arizona St.													

# 2 • G • ROBERT CARTWRIGHT • JR • 6-2 • 180 • PASADENA, CALIF. • FLINTRIDGE PREPARATORY • SCIENCE, TECHNOLOGY & SOCIETY

Category


Double-doubles

20-point games

30-point games

Double-figure pts.

Double-figure asts.



#### **CAREER HIGHS**

Points	21, vs. Washington State (1/12/17)
Rebounds	6, vs. Kansas (12/21/17)
Assists	
Steals	3, 3x, last vs. Florida (11/23/17)
Minutes	40, at Long Beach State (12/3/17)

#### **SEASON HIGHS**

Points	19, vs. Portland St. (11/26/17)
Rebounds	6, vs. Kansas (12/21/17)
Assists	6, at Long Beach State (12/3/17)
Steals	
Minutes	.40, at Long Beach State (12/3/17)

2017-18 (Career)

5 (14)

0(0)

0(1)

0 (0)

#### **2017-18 GAME-BY-GAME**

Opponent	Min.	FG	3FG	FT	0	D	R	PF	Α	T0	В	S	Pts
Cal Poly*	32	4-9	2-4	0-0	0	2	2	0	4	3	0	1	10
Pacific	23	2-5	1-3	4-4	0	0	0	3	5	1	0	1	9
EWU	20	4-8	1-3	3-6	0	2	2	3	1	0	0	1	12
Northeastern	28	2-7	0-3	0-0	0	4	4	2	4	1	0	2	4
N. Carolina	26	0-5	0-1	2-4	0	4	4	1	4	1	0	2	2
Florida	23	6-10	2-4	3-3	0	2	2	2	4	2	0	3	17
Ohio St.	24	3-10	2-7	0-0	0	1	1	2	1	1	0	0	8
Portland St.	25	7-10	3-4	2-2	0	0	0	4	2	2	1	1	19
Montana*	33	3-7	1-2	4-4	1	1	2	0	5	1	0	1	11
Long Beach St.*	40	3-10	0-3	0-0	0	2	2	2	6	4	0	0	6
Denver*	24	1-6	1-5	0-0	0	5	5	1	5	0	0	0	3
San Francisco*	36	0-5	0-4	3-4	1	3	4	2	4	2	0	0	3
Kansas*	33	3-7	1-3	0-0	3	3	6	2	4	5	0	1	7
California	17	1-3	1-2	1-2	0	1	1	0	3	1	0	0	4
UCLA				DNP									
USC				DNP									
Wash. St.	8	0-0	0-0	0-0	0	1	1	1	3	0	0	0	0
Washington	1	0-0	0-0	0-0	0	0	0	0	0	0	0	0	0
Arizona St.				DNP									
Arizona				DNP									
USC	6	0-1	0-1	0-0	0	0	0	0	2	0	0	0	0
UCLA	19	1-3	1-1	0-0	0	2	2	2	3	1	0	2	3
Oregon St.													
Oregon													
Utah													
Colorado													
Washington													
Wash. St.													
Arizona													

- Has played 18 games with six starts
- Fifth in the Pac-12 in assist/turnover ratio (2.4)
- Averaging 23.2 minutes per game this season
- Played most minutes (19) last time at UCLA since 33 vs, Kansas
- Played a career-long 40 minutes at Long Beach State
- · Season-high 19 points in 25 minutes vs. Portland State
- Played in all 31 games with 12 starts last season
- Averaged 24.7 minutes, played 20+ minutes in 26 contests
- · Finished last season ranked seventh in the conference in assists (4.2) in conference play
- Ranked fourth in Pac-12 in assist/turnover ratio (2.6) in conference play and sixth overall (2.3)
- · Career-high 21 points to go along with seven assists against Washington State last year
- · Career-highs in assists (9) and rebounds (5) to along with 18 points at UCLA last season
- Entered 2015-16 season as the starting point guard before he suffered a compound fracture
  of his right forearm in preseason practice, which required season-ending surgery

### **CAREER STATISTICS**

Year	G-Gs	Min	Fg-Fga	Pct	3р-3ра	Pct	Ft-Fta	Pct	Reb	Avg	Pf	Ast	То	Blk	St	Тр	Avg
2014-15	36-1	399	23-64	.359	12-36	.333	11-17	.647	34	0.9	38	24	13	1	9	69	1.9
2015-16	-	-	-	-	-	-	-	-	-	-	-	-	-	-	-	-	
2016-17	31-12	765	74-209	.354	28-104	.269	32-42	.762	56	1.8	50	110	48	1	30	208	6.7
2017-18	18-6	418	40-106	.377	16-50	.320	22-29	.759	38	2.1	27	60	25	1	15	118	6.6
Totals	85-19	1582	137-379	.361	56-190	.295	65-88	.739	128	1.5	115	194	86	3	54	395	4.6

# 4 • G • ISAAC WHITE • FR • 6-1 • 185 • ADELAIDE, AUSTRALIA • SACRED HEARD COLLEGE HS • UNDECLARED

### **CAREER HIGHS**

Points	20, vs. North Carolina (11/20/17)
Rebounds	5, vs. San Francisco (12/17/17)
Assists	3, vs. Eastern Washington (11/14/17)
Steals	2, vs. Portland St. (11/26/17)
Minutes	38. at Long Beach State (12/3/17)

# **SEASON HIGHS**

Points	20, vs. North Carolina (11/20/17)
Rebounds	5, vs. San Francisco (12/17/17)
Assists	3, vs. Eastern Washington (11/14/17)
Steals	2, vs. Portland St. (11/26/17)
Minutes	38, at Long Beach State (12/3/17)

Double-figure pts.

Double-figure asts.

20-point games

30-point games

Category 201 Double-doubles

2017-18 (Career)

0(0)

6 (6)

0(0)

1(1)

0 (0)

- Has played in 21 games with nine starts, missed ASU game
- · Leads the Cardinal with 33 three pointers
- Posted a career-high 20 points against No. 9 North Carolina
- · Played a career-long 38 minutes at Long Beach State
- Has recorded five three pointers in a game twice this season
- · Connected on a three-pointer in first 11 games and 16 overall
- 17 points in his collegiate debut was most in nearly 40 years
- · One of Australia's top prospects
- Led South Australia to the 2017 national title
- Averaged 20.9 points, while also leading national team in assists, free throws (80)
- Posted a 53.6 shooting percentage from three-point range in high school
- Led South Australia team in scoring each of the his two years at the U20 Junior Championships
- Led U18 Australian team to a 50-3 record
- Named the Premier League's top Under 21 player playing for the Sturt Sabres
- Averaged 15.0 points his first season and nearly 30.0 points last season
- Posted a 65-point performance (10 three-pointers) against West Adelaide

#### CAREER STATISTICS

Year	G-Gs	Min	Fg-Fga	Pct	3р-3ра	Pct	Ft-Fta	Pct	Reb	Avg	Pf	Ast	То	Blk	St	Тр	Avg
2017-18																	

#### **2017-18 GAME-BY-GAME**

Arizona St.

Opponent	Min.	FG	3FG	FT	0	D	R	PF	A	TO	В	S	Pts
Cal Poly*	26	5-9	5-5	2-4	0	2	2	1	1	2	0	0	17
Pacific*	23	2-7	1-6	0-0	0	0	0	1	2	2	0	0	5
EWU*	36	2-10	1-7	0-0	0	2	2	3	3	0	0	0	5
Northeastern*	35	5-7	3-3	4-4	0	4	4	0	1	1	0	0	17
N. Carolina*	34	7-12	3-7	3-4	0	1	1	1	0	2	0	0	20
Florida*	24	1-7	1-5	2-2	0	2	2	0	1	0	0	0	5
Ohio St.*	33	2-8	1-6	4-4	0	1	1	2	0	4	0	0	9
Portland St.*	22	3-8	3-7	2-2	0	4	4	2	1	2	0	2	11
Montana	11	1-6	1-5	1-1	0	1	1	1	0	1	0	0	4
Long Beach St.*	38	6-11	5-10	0-2	0	1	1	1	1	1	0	0	17
Denver	29	6-14	4-12	1-2	0	0	0	3	1	3	0	1	17
San Francisco	28	2-6	0-3	0-0	0	5	5	2	1	2	0	1	4
Kansas	19	1-6	1-5	2-2	0	2	2	0	2	1	0	0	5
California	7	0-2	0-2	0-0	0	1	1	0	0	1	0	0	0
UCLA	16	0-1	0-1	2-4	1	1	2	1	1	0	0	0	2
USC	13	1-2	1-2	0-0	0	2	2	0	1	0	0	0	3 5
Wash. St.	22	2-8	1-6	0-0	0	0	0	0	0	0	0	0	5
Washington	12	1-4	1-4	0-0	0	0	0	0	0	0	0	1	3
Arizona St.				DNP									
Arizona	17	2-3	1-1	2-3	0	2	2	1	1	0	0	0	7
USC	5	0-1	0-1	0-0	0	1	1	0	0	0	0	0	0
UCLA	7	0-2	0-2	0-0	0	2	2	0	0	0	0	0	0
Oregon St.													
Oregon													
Utah													
Colorado													
Washington													
Wash. St.													
Arizona													
Arizona St.													

# 5 • F • KODYE PUGH • R-FR • 6-8 • 205 • BALTIMORE, MD. • BLAIR ACADEMY (N.J.) • UNDECLARED



### **CAREER HIGHS**

Points	
Rebounds	1, 3x, last vs. Ohio St. (11/24/17)
Assists	3, vs. Ohio St. (11/24/17)
Steals	
Minutes	16, vs. Denver (12/15/17)

# **SEASON HIGHS**

Points	4, San Francisco (12/17/17)
Rebounds	1, 3x, last vs. Ohio St. (11/24/17)
Assists	3, vs. Ohio St. (11/24/17)
Steals	1, 2x, last at UCLA (1/27/18)
	16, vs. Denver (12/15/17)

Double-doubles

Double-figure pts.

Double-figure reb.

20-point games

30-point games

Category 2017-18 (Career)

0(0)

0(0)

0 (0)

0(0)

0(0)

# 2017-18 GAME-BY-GAME

Opponent	Min.	FG	3FG	FT	0	D	R	PF	A	TO	В	S	Pts
Cal Poly	14	0-1	0-1	2-2	0	1	1	4	0	1	0	1	2
Pacific	2	0-0	0-0	0-0	0	0	0	0	0	0	0	0	0
EWU				DNP									
Northeastern				DNP									
N. Carolina	14	0-4	0-3	0-0	0	0	0	2	2	3	0	0	0
Florida	11	1-1	0-0	1-2	0	1	1	0	0	1	0	0	3
Ohio St.	6	0-1	0-0	0-1	1	0	1	1	3	0	0	0	0
Portland St.				DNP									
Montana				DNP									
Long Beach St				DNP									
Denver*	16	0-4	1-2	0-2	0	0	0	1	0	0	0	0	1
San Francisco	15	2-3	0-1	0-0	0	0	0	1	0	2	0	0	4
Kansas				DNP									
California	2	0-0	0-0	0-0	1	0	1	0	0	0	0	0	0
UCLA	1	0-0	0-0	0-0	0	1	1	0	0	0	0	0	0
USC	2	0-0	0-0	0-0	0	0	0	0	0	1	0	0	0
Wash. St.	2	0-0	0-0	0-1	0	0	0	1	0	1	0	0	0
Washington				DNP									
Arizona St.				DNP									
Arizona				DNP									
USC				DNP									
UCLA	5	1-1	0-0	0-0	0	0	0	0	0	1	0	1	3
Oregon St.													
Oregon													
Utah													
Colorado													
Washington													
Wash. St.													
Arizona													

- Made debut in season opener after redshirting last year
- Missed five games with ankle injury suffered in second game. Returned for three games, before re-aggravating injury.
- Returned to action 12 games ago, totaling five points in 31 minutes against Denver and San Francisco
- · Saw first action five games with three points in five min. at UCLA
- . Three assists in six minutes of action against Ohio State
- · 2016 graduate of Blair Academy in Blairstown, New Jersey
- Member of the Rivals100 team
- Top-100 prospect by both Scout.com and 247Sports.com
- · Ranked No. 11 at his position by 247Sports.com and No. 21 by ESPN.com
- · Averaged 14 points and six rebounds during senior season for the Buccaneers
- 2015-16 All-Mid-Atlantic Prep League
- · Played two seasons at Boys' Latin School of Maryland
- Two-time MVP and two-time all-conference selection at Boys' Latin School of Maryland
- · Averaged 20.2 points and 10.1 rebounds with 14 double-doubles as a junior
- Second-team All-USA Maryland Boys Basketball pick and a DMVelite All-Maryland first-team pick his junior season of high school

# **CAREER STATISTICS**

Year	G-Gs	Min	Fg-Fga	Pct	3р-3ра	Pct	Ft-Fta	Pct	Reb	Avg	Pf	Ast	То	BIk	St	Тр	Avg
2017-18	12-1	89	4-15	.267	1-8	.125	4-8	.500	5	0.4	10	5	10	0	2	13	1.1

# 10 • F • MICHAEL HUMPHREY • SR • 6-9 • 245 • PHOENIX, ARIZ. • SUNNYSLOPE HS • SCIENCE, TECHNOLOGY & SOCIETY



# **CAREER HIGHS**

Points	27, at UCLA (1/8/17)
Rebounds	18, vs. Pacific (11/12/17)
Assists	4, at USC (1/5/17)
Blocks	7, vs. Green Bay (11/13/15)
Minutes37, 2x, la:	st 37, vs. Arizona (1/20/18)

# **SEASON HIGHS**

Points	26, vs. Pacific (11/12/17)
Rebounds	18, vs. Pacific (11/12/17)
Assists	3, vs. San Francisco (12/17/17)
Blocks	3, vs. UCLA (1/4/18)
Minutes	37. vs. Arizona (1/20/18)

2017-18 (Career)

5 (13)

15 (42)

6 (18)

2 (7)

0(0)

Category

Double-doubles

Double-figure pts.

Double-figure reb.

20-point games

30-point games

- · Third-year starting center and first-year team captain
- Leads team and ranks fourth in Pac-12 in rebounding (7.9 rpg)
- · Active career rebounding leader with 632 rebounds
- Active career games leader (112), nine more than Dorian Pickens
- Fourth in the conference in defensive rebounds (6.1)
- · Second 20-point game of the season with 20 against Kansas
- · Posted 15 points and 13 rebounds in 28 minutes against California
- Five double-doubles on the year and 13 in his career
- Career-high 18 rebounds with season-high 26 points vs. Pacific
- Started 24 games last season, including 16 of the final 17 contests (did not start on Senior Day)
- Started 25 games overall, coming off the bench in five contests in 2016-17
- Ranked 13th in the Pac-12 in rebounding (7.4 rpg) in conference play and 15th overall (6.2 rpg)
- Ranked fifth in the Pac-12 in off. rebs. (2.8 orpg) in conference play and 10th overall (2.2 orpg)
- Career-high 27 points and 14 rebounds in 34 minutes at UCLA last season

# **CAREER STATISTICS**

Year	G-Gs	Min	Fg-Fga	Pct	3р-3ра	Pct	Ft-Fta	Pct	Reb	Avg	Pf	Ast	То	Blk	St	Тр	Avg
2014-15	30-6	338	41-74	.554	0-2	.000	11-22	.500	81	2.7	76	13	15	23	11	93	3.1
2015-16	30-27	726	128-260	.492	9-28	.321	45-70	.643	191	6.4	95	23	45	38	30	310	10.3
2016-17	30-25	721	113-248	.456	6-27	.222	51-70	.729	187	6.2	104	28	48	18	27	283	9.4
2017-18	22-22	596	94-190	.495	17-42	.405	46-62	.742	173	7.9	75	13	39	19	14	251	11.4
Totals	112-80	2381	376-772	.487	32-99	.323	153-224	.683	632	5.6	350	77	147	98	82	937	8.4

# **2017-18 GAME-BY-GAME**

Arizona St.

Opponent	Min.	FG	3FG	FT	0	D	R	PF	A	T0	В	S	Pts
Cal Poly*	28	0-2	0-0	0-0	1	8	9	1	1	1	1	0	0
Pacific*	31	6-12	2-3	12-14	13	15	18	4	0	3	2	0	26
EWU*	35	3-13	0-4	2-3	1	10	11	4	0	1	2	1	8
Northeastern*	31	6-11	2-2	3-3	5	6	11	2	1	1	0	1	17
N. Carolina*	24	3-8	2-2	2-2	1	3	4	3	2	1	0	1	10
Florida*	18	3-4	0-0	4-4	0	1	1	4	0	2	1	0	10
Ohio St.*	31	3-11	1-2	2-2	1	8	9	5	0	1	0	3	9
Portland St.*	20	3-6	0-0	0-0	1	4	5	4	1	4	0	0	6
Montana*	27	3-6	0-0	6-8	3	9	12	2	0	0	1	0	12
Long Beach St.*	22	6-11	1-3	0-0	1	5	6	4	0	1	0	0	13
Denver*	32	3-3	3-3	2-5	1	8	9	3	0	3	1	1	11
San Francisco*	26	3-5	0-1	3-3	2	7	9	3	3	3	2	0	9
Kansas*	31	9-17	2-6	0-0	2	5	7	2	0	2	1	1	20
California*	28	7-10	0-1	1-3	2	11	13	5	0	1	1	0	15
UCLA*	33	5-9	1-3	3-3	2	5	7	5	0	1	3	0	14
USC*	21	7-13	1-4	0-0	1	3	4	1	1	1	0	0	15
Wash. St.*	20	0-1	0-1	0-0	0	2	2	4	0	3	1	1	0
Washington*	27	6-11	0-0	1-2	2	7	9	5	0	1	0	1	13
Arizona St.*	14	2-4	0-2	0-3	1	4	5	3	1	1	0	0	4
Arizona*	37	5-15	1-4	2-2	5	7	12	4	2	1	1	2	13
USC*	27	6-8	0-0	2-4	1	5	6	4	0	3	1	0	14
UCLA*	33	5-10	1-1	1-1	2	2	4	3	1	4	1	2	12
Oregon St.													
Oregon													_
Utah													
Colorado													
Washington													
Wash. St.													
Arizona													
Arizona St.													

# 11 • G • DORIAN PICKENS• SR • 6-5 • 215 • PHOENIX, ARIZ. • PINNACLE HS • COMMUNICATION



### **CAREER HIGHS**

Points	28, at Washington State (1/11/18)
Rebounds	10, 2x, last vs. UCLA (1/4/18)
Assists	8, vs. Charleston So. (11/15/15)
Steals	. 4, 3x, last vs. Oregon State (2/22/17)
Minutes	

#### **SEASON HIGHS**

Points	. 28, at Washington State (1/11/18)
Rebounds	. 28, at Washington State (1/11/18) 10, vs. UCLA (1/4/18)
Assists	
Steals	2, 2x, last vs. Arizona (1/20/18)
Minutes	44, vs. UCLA (1/4/18)

2017-18 (Career)

1(2)

9 (49)

1(2)

0(0)

Arizona St.

2(10)

Category

Double-doubles

Double-figure pts.

Double-figure reb.

20-point games

30-point games

# 2017-18 GAME-BY-GAME

Opponent	Min.	FG	3FG	FT	0	D	R	PF	A	TO	В	S	Pts
Cal Poly*	28	3-9	0-5	4-5	0	3	3	1	1	1	0	1	10
Pacific*	31	3-10	2-8	3-3	1	5	6	2	4	3	0	1	11
EWU				DNP									
Northeastern				DNP									
N. Carolina				DNP									
Florida				DNP									
Ohio St.				DNP									
Portland St.				DNP									
Montana				DNP									
Long Beach St				DNP									
Denver				DNP									
San Francisco				DNP									
Kansas				DNP									
California*	31	3-11	2-6	5-6	1	1	2	3	2	2	1	1	13
UCLA*	44	8-18	6-11	4-5	0	10	10	1	2	3	0	2	26
USC*	32	1-8	0-5	0-2	1	4	5	1	3	2	0	0	2
Wash. St.*	35	10-14	7-10	1-2	0	1	1	1	2	3	0	1	28
Washington*	23	3-5	1-3	0-0	0	4	4	5	3	2	0	0	7
Arizona St.*	40	7-14	3-7	2-2	1	4	5	1	3	2	0	0	19
Arizona*	37	4-10	2-5	5-6	0	1	1	0	2	1	0	2	15
USC*	38	3-11	2-9	6-6	0	2	2	1	3	1	0	1	14
UCLA*	38	6-12	4-8	0-0	0	3	3	2	2	2	0	1	16
Oregon St.													
Oregon													
Utah													
Colorado													
Washington													
Wash. St.													
Arizona													

- Second-year starting forward and first-year team captain
- Missed 11 games with left foot injury, returned nine games ago
- Second on the roster in scoring (15.6 ppg) during conference games. Third in the league in threes (3.0 per game)
- · Has totaled 19 three pointers in last six games
- 12th in school history with 157 career three pointers
- Career-best 28-point performance, matching career-high for threes in a game with seven (7-10) in win at Washington State
- 26 points (six threes), career-high 11 rebounds, career-long 44 minutes in win over UCLA
- Had streak of 63 consecutive games played snapped vs. Eastern Washington earlier this year
- Named to 2017 NABC Honors Court, recognizing juniors & seniors with at least 3.2 GPA
- Only player to start all 31 games last season
- · Registered at least one three in all but four games, with multiple threes in 19 contests last year
- Currently owns more than 150 pairs of shoes

# **CAREER STATISTICS**

Year	G-Gs	Min	Fg-Fga	Pct	3р-3ра	Pct	Ft-Fta	Pct	Reb	Avg	Pf	Ast	То	Blk	St	Тр	Avg
2014-15	31-1	267	17-48	.354	9-25	.360	18-26	.692	31	1.0	20	17	14	1	6	61	2.0
2015-16	30-19	880	117-280	.418	52-144	.361	84-114	.737	109	3.6	65	56	33	4	31	370	12.3
2016-17	31-31	927	123-287	.429	67-169	.396	79-107	.738	109	3.5	57	38	43	3	32	392	12.6
2017-18	11-11	377	51-122	.418	29-77	.377	30-37	.811	42	3.8	18	27	22	1	10	161	14.6
Totals	103-62	2451	308-737	.418	157-415	.378	211-284	.743	291	2.8	160	138	112	9	79	984	9.6

# 13 • F • OSCAR DA SILVA • FR • 6-9 • 210 • MUNICH, GERMANY • LUDWIG GYMNASIUM • UNDECLARED

Category

Double-doubles

Double-figure pts.

Double-figure reb.

20-point games

30-point games

# **CAREER HIGHS**

Points	14, 2x, last vs. Arizona State (1/17/18)
Rebounds	17, vs. Eastern Washington (11/14/17)
Assists	6, vs. UCLA (1/4/18)
Blocks	2, 5x, last at Washington (1/13/18)
Minutes	38 vs. Eastern Washington (11/14/17)

# **SEASON HIGHS**

2017-18 (Career)

1(1)

4(4)

2(2)

0 (0)

0(0)

- · Has played in all 22 games with 11 starts on the year
- Has averaged 26.0 minutes per game, played more than 30 minutes five of the last eight games
- Leads team with 21 blocks, posted eight in the last eight games
- Matched his career-high with 14 points in 18 minutes vs. ASU
- · Career-best 14 points against Ohio State in the PK80
- Recorded first career double-double with 12 points and 17 rebounds against Eastern Washington
- · Speaks six languages fluently
- · Native of Munich, regarded as one of Germany's top prospects
- Played for Germany's Under 19 National Team that competed in the 2017 FIBA U19 World Cup in Cairo, Egypt, leading Germany to fifth place in the tournament
- Started all seven games for Germany in the tournament and averaged 10.3 points, 4.0 rebounds, 1.7 steals and 1.4 blocks in 25.7 minutes per game
- Competed for Germany in the Under 18 European Championship in 2016, leading Germany to a fourth-place finish with an average of 9.5 points and 6.0 rebounds per game
- Also played for Germany's Under 18 National Team in the prestigious Albert Schweitzer Tournament in April of 2016, averaging 7.0 points, 5.4 rebounds and 1.7 blocks.

# **CAREER STATISTICS**

Year	G-Gs	Min	Fg-Fga	Pct	3р-3ра	Pct	Ft-Fta	Pct	Reb Avg	Pf	Ast	То	Blk	St	Тр	Avg
2017-18	22-11	573	47-90	.522	17-29	.586	21-29	.724	118 5.4	61	31	38	21	14	132	6.0

Opponent	Min.	FG	3FG	FT	0	D	R	PF	A	TO	В	S	Pts
Cal Poly	21	3-4	1-1	0-0	2	2	4	0	1	4	2	2	7
Pacific	21	1-3	0-0	5-6	3	3	6	3	0	0	2	1	7
EWU*	38	5-9	0-0	2-2	6	11	17	5	0	2	0	1	12
Northeastern*	26	2-5	1-2	0-0	2	2	4	3	0	0	1	0	5
N. Carolina*	21	2-4	1-2	0-0	0	2	2	5	1	4	2	0	5
Florida*	28	2-5	1-3	2-2	1	4	5	4	1	2	1	1	7
Ohio St.*	37	5-7	2-2	2-2	2	1	3	3	2	1	1	2	14
Portland St.*	33	2-5	0-0	0-1	2	6	8	5	1	3	1	0	4
Montana*	20	0-3	0-0	0-0	1	1	2	2	1	4	0	0	0
Long Beach St.*	29	1-1	0-0	0-1	2	3	5	1	1	4	0	2	2
Denver	22	1-2	1-1	0-0	3	3	6	2	2	1	1	1	3
San Francisco*	29	2-4	1-2	2-2	2	4	6	2	1	1	1	0	7
Kansas*	23	0-3	0-0	1-2	1	6	7	2	2	0	1	1	1
California	14	1-3	1-3	1-2	0	2	2	2	4	1	0	0	4
UCLA	36	4-5	0-1	0-0	0	5	5	2	6	2	1	0	8
USC	30	2-4	2-3	0-0	0	4	4	2	2	1	2	0	6
Wash. St.*	31	2-5	0-2	0-0	1	5	6	2	1	0	1	0	4
Washington	30	1-2	1-1	2-2	1	10	11	2	1	3	2	1	5
Arizona St.	18	4-4	2-2	4-6	1	6	7	4	1	0	1	0	14
Arizona	25	2-4	0-0	0-0	0	0	0	4	1	2	0	0	4
USC	32	4-7	3-4	0-0	3	5	8	3	2	2	1	2	11
UCLA	9	1-1	0-0	0-0	0	0	0	3	0	1	0	0	2
Oregon St.													
Oregon													
Utah													
Colorado													
Washington													
Wash. St.													
Arizona													
Arizona St.													

# 14 • F • MARCUS SHEFFIELD • JR • 6-5 • 180 • ALPHARETTA, GA. • CHATTAHOOCHEE HS • COMPUTER SCIENCE



## **CAREER HIGHS**

# 

## **SEASON HIGHS**

Points
Rebounds
Assists
Steals
Minutes

Category

Double-doubles
Double-figure pts.

20-point games

30-point games

Double-figure reb.

2017-18 (Career)

0(12)

0 (0)

0 (1)

0(1)

### · Redshirting the 2017-18 season

- Played in all 31 games with five starts last season
- Averaged 18.9 minutes, played 20+ min.in 14 contests last year
- Career-high 35 points (tied for 19th-most in a game in school history) in a career-long 32 min. in the Pac-12 opener vs. ASU
- Averaged 6.7 ppg, recording double figures in six games
- Led team with 19 points (8-of-9 FT) off the bench in first meeting with Colorado
- Matched his career-high with six rebounds at home against Washington State
- Poured in 17 points against Cal State Northridge
- Career-best three steals on three occasions, against Arizona State (at ASU and in the Pac-12 Tournament) and Colorado State
- Played at least 20 minutes in nine of his final 14 games last season
- First Team All-State selection in Georgia as a senior, averaging 28.0 ppg
- Father, Marcus, played basketball at Morgan State and in Puerto Rico

# **CAREER STATISTICS**

Year	G-Gs	Min	Fg-Fga	Pct	3р-3ра	Pct	Ft-Fta	Pct	Reb	Avg	Pf	Ast	То	Blk	St	Тр	Avg
2015-16	28-4	467	56-144	.389	17-45	.378	40-57	.702	63	2.3	40	28	32	2	13	169	6.0
2016-17	31-5	587	66-182	.363	23-71	.324	52-64	.813	48	1.5	39	48	38	2	26	207	6.7
2017-18	0-0	000	0-0	.000	0-0	.000	0-0	.000	0	0.0	0	0	0	0	0	0	0.0
Totals	58-9	1033	119-318	.374	38-112	.339	92-121	.760	109	1.9	79	72	70	4	36	368	6.3

### **2017-18 GAME-BY-GAME**

Opponent	Min. FG	3FG FT	0 D	R	PF	A	TO	В 9	Pts
Cal Poly		DNP							
Pacific		DNP							
EWU		DNP							
Northeastern		DNP							
N. Carolina		DNP							
Florida		DNP							
Ohio St.		DNP							
Portland St.		DNP							
Montana		DNP							
Long Beach St.		DNP							
Denver		DNP							
San Francisco		DNP							
Kansas		DNP							
California		DNP							
UCLA		DNP							
USC		DNP							
Wash. St.		DNP							
Washington		DNP							
Arizona St.		DNP							
Arizona		DNP							
USC		DNP							
UCLA		DNP							
Oregon St.									
Oregon									
Utah									
Colorado									
Washington									
Wash. St.									
Arizona									
Arizona St.									

# 20 • C • JOSH SHARMA • JR • 7-0 • 220 • LEXINGTON, MASS. • NORTHFIELD MT. HERMON HS • SCIENCE, TECHNOLOGY & SOCIETY

Category

Double-doubles

Double-figure pts.

Double-figure reb.

20-point games

30-point games



# **CAREER HIGHS**

Points	15, vs. CSUN (11/15/16)
Rebounds	. 7, 4x, last vs. California (12-30-17)
Assists	1, 4x, last vs. Cal Poly (11/10/17)
Blocks	. 4, 2x, last vs. Montana (11/29/17)
Minutes	26, at USC (1/5/17)

## **SEASON HIGHS**

Points	14, vs. Arizona State (1/17/18)
Rebounds	. 7, 2x, last vs. California (12-30-17)
Assists	1, vs. Cal Poly (11/10/17)
Blocks	4, vs. Montana (11/29/17)
Minutes	20, vs. Florida (11/23/17)

2017-18 (Career)

2 (3)

0 (0)

0 (0)

0 (0)

# • Has played in every game, season-long 20 minutes vs. Florida

- Owns 18 blocks on the season
- Season-high 14 points (7-of-7 from the field) in 18 min. vs. ASU
- 13 points, shooting 5-of-6 from the floor overall and 2-of-3 from three with five rebounds in 16 minutes vs. San Francisco
- · Nine points and six rebounds against Florida in the PK80
- Matched career-highs in blocks (4) and rebounds (7) vs. Montana
- Saw action in all 31 games last season, averaged 13.4 minutes per contest in 2016-17
- Recorded a team-best 34 blocks on the year, including 21 blocks in Pac-12 play
- Ranked eighth in the Pac-12 in blocks (1.2 bpg) in conference action and 13th overall (1.1 bpg)
- Recorded multiple blocks in 11 games last year
- · Posted career-high 15 points to go along with five rebs in 19 minutes against Cal State Northridge
- Grabbed at least five rebounds in nine games last season

# **CAREER STATISTICS**

Year	G-Gs	Min	Fg-Fga	Pct	3р-3ра	Pct	Ft-Fta	Pct	Reb	Avg	Pf	Ast	То	Blk	St	Тр	Avg
2015-16	26-0	205	22-46	.478	1-6	.167	5-13	.385	40	1.5	43	3	6	23	5	50	1.9
2016-17	31-0	416	41-105	.390	6-22	.273	13-29	.448	89	2.9	80	4	22	34	8	101	3.3
2017-18	22-0	225	35-61	.574	4-11	.364	15-25	.600	59	2.7	47	2	18	19	6	89	4.0
Totals	79-0	846	98-212	.462	11-39	.282	33-67	.493	188	2.4	170	9	46	76	19	240	3.0

Opponent	Min.	EC	3FG	ET	0	D	R	DE	٨	τo	P	c	Pts
Cal Poly	10	1-7	0-1	2-2	0	2	7	7	1	1	1	0	4
Pacific	9	2-4	0-2	0-0	0	1	1	3	0	<u>.</u>	0	0	
EWU	7	1-3	0-0	0-2	0	0	0	0	0	<u>.</u>	0	0	
Northeastern*	<u>,                                     </u>	2-2	0-0	0-0	1	2	3	0	0	<u>.</u>	1	0	4
N. Carolina	13	1-4	0-1	2-2	1	1	2	0	0	0	2	0	4
Florida	20	3-5	2-2	1-4	<u>.</u>	5	6	4	0	0	0	0	<u>.</u>
Ohio St.	9	0-0	0-0	2-2	i	2	3	2	0	0	2	0	
Portland St.	15	1-1	0-0	0-0	1	3	4	5	0	2	2	0	
Montana	13	1-2	0-0	4-6	2	5	7	2	0	2	4	2	6
Long Beach St.	18	2-4	0-0	0-0	2	4	6	2	1	2	1	2	4
Denver	8	0-1	0-0	0-0	0	1	1	1	0	1	1	0	0
San Francisco	16	5-6	2-3	1-1	1	4	5	4	0	1	0	1	13
Kansas	7	0-2	0-1	1-2	2	1	3	0	0	0	0	0	1
California	11	4-7	0-0	1-2	5	2	7	4	0	0	1	1	9
UCLA	16	2-4	0-0	0-1	2	1	3	4	0	2	1	0	4
USC	5	1-2	0-1	0-0	1	0	1	0	0	0	0	0	2
Wash. St.	3	0-0	0-0	0-0	0	1	1	1	0	1	0	0	0
Washington	7	1-2	0-0	1-1	0	0	0	4	0	0	0	0	3
Arizona St.	18	7-7	0-0	0-0	3	1	4	3	0	2	2	0	14
Arizona	3	0-1	0-0	0-0	0	0	0	3	0	0	0	0	0
USC	2	0-0	0-0	0-0	0	0	0	2	0	1	0	0	0
UCLA	4	1-2	0-0	0-0	0	0	0	1	0	0	1	0	2
Oregon St.													
Oregon													
Utah													
Colorado													
Washington													
Wash. St.													
Arizona													
Arizona St.													

# 22 • F • REID TRAVIS • JR • 6-8 • 245 • MINNEAPOLIS, MINN. • DELASALLE HS • SCIENCE, TECHNOLOGY, AND SOCIETY



# **CAREER HIGHS**

Points	29, 3x, last vs. USC (1/7/18)
Rebounds	s 17, vs. Harvard (11/11/16)
Assists	4, 2x, last vs. Cal Poly (11/10/17)
Steals	3, 2x, last vs. North Carolina (11/20/17)
Minutes	40, vs. Northeastern (11/17/17)

### **SEASON HIGHS**

Points	29, 2x, last vs. USC (1/7/18)
Rebounds	14, vs. Portland St. (11/26/17)
Assists	4, vs. Cal Poly (11/10/17)
Steals 3, 2x,	last vs. North Carolina (11/20/17)
Minutes	40, vs. Northeastern (11/17/17)

Double-doubles

Double-figure pts.

Double-figure reb.

20-point games

30-point games

Category 2017-18 (Career)

21 (56)

7 (22)

12 (21)

0(0)

# **2017-18 GAME-BY-GAME**

Opponent	Min.	FG	3FG	FT	0	D	R	PF	A	TO	В	S	Pts
Cal Poly*	35	9-16	1-2	7-10	6	6	12	0	4	3	0	1	26
Pacific*	34	7-12	0-2	9-10	1	5	6	3	3	1	0	1	23
EWU*	32	6-14	0-2	8-10	1	4	5	3	1	0	0	0	20
Northeastern*	40	7-14	0-0	2-4	0	4	4	2	2	1	0	3	16
N. Carolina*	34	8-13	1-3	4-9	1	5	6	3	2	3	0	3	21
Florida*	30	6-12	1-3	10-11	0	5	5	3	1	5	0	1	23
Ohio St.*	31	4-13	0-2	6-9	2	4	6	5	2	3	0	1	14
Portland St.*	34	10-18	0-0	8-11	6	8	14	3	1	4	0	0	28
Montana*	39	8-16	0-1	4-8	1	8	9	3	0	3	0	1	20
Long Beach St.*	39	10-19	0-2	6-7	6	5	11	3	2	3	0	1	26
Denver*	29	8-11	1-4	3-6	1	1	2	3	2	2	0	1	20
San Francisco*	33	11-18	2-3	5-6	1	7	8	1	0	1	0	0	29
Kansas*	39	5-12	1-3	1-3	1	3	4	4	1	2	0	0	12
California*	29	6-13	0-1	3-6	3	5	8	4	1	2	0	0	15
UCLA*	26	6-10	1-1	5-5	3	8	11	5	0	3	0	0	18
USC*	35	10-14	0-2	9-11	7	3	10	2	1	1	0	1	29
Wash. St.*	33	1-6	0-1	4-7	2	4	6	2	2	2	1	2	6
Washington*	31	6-13	0-0	4-10	2	3	5	2	2	2	0	0	16
Arizona St.*	36	7-16	3-6	1-5	4	6	10	2	3	0	1	0	18
Arizona*	36	8-14	0-1	4-8	3	7	10	1	1	2	0	0	20
USC*	38	7-12	0-0	2-3	2	7	9	2	1	2	0	1	16
UCLA*	34	4-9	0-1	3-4	2	5	7	3	2	0	0	0	11
Oregon St.													
Oregon													
Utah													
Colorado													
Washington													
Wash. St.													
Arizona													
Arizona St.													

- Third-year starter and third-year captain
- Third in the Pac-12 and is 56th nationally in scoring
- · Seven double-doubles this season, four in the last eight games
- One of 45 members of Stanford's 1,000-point club
- Matched his career-high of 29 points twice this season, most recently against USC. Also had 10 rebounds against the Trojans
- Eighth in Pac-12 in rebounding, third in the conference in rebounding in league action (8.4 rpg)
- · Six points at WSU was first non-double-digit point total in 18 games
- · Naismith, Oscar Robertson, Karl Malone and Lute Olson Player of the Year preseason watch lists
- · Collected 28 points and a season-high 14 rebounds against Portland State
- · Has 11 threes in first 22 games this season, after playing first 63 games without a three
- Has recorded 34 assists already this season after totaling 14 assists in 27 games last season
- 2017 First Team All-Pac-12 selection by the coaches, NABC Second Team All-District selection
- Only player in the Pac-12 and one of only five individuals in the top six conferences to finish last season ranked in the top five of his conference in both scoring and rebounding
- · Led the team in nine categories last season

# **CAREER STATISTICS**

Year	G-Gs	Min	Fg-Fga	Pct	3р-3ра	Pct	Ft-Fta	Pct	Reb	Avg	Pf	Ast	То	Blk	St	Тр	Avg
2014-15	28-12	646	67-137	.489	0-0	.000	39-85	.459	156	5.6	60	12	27	7	24	173	6.2
2015-16	8-8	262	39-70	.557	0-0	.000	24-50	.480	57	7.1	19	6	17	5	6	102	12.8
2016-17	27-27	813	176-304	.579	0-1	.000	118-181	.652	239	8.9	64	14	56	5	14	470	17.4
2017-18	22-22	747	154-295	.522	11-40	.275	108-163	.663	168	7.6	59	34	45	2	17	427	19.4
Totals	85-69	2468	436-806	.541	11-41	.268	289-479	.603	620	7.3	202	66	145	19	61	1,172	13.8

# 25 • G • BLAKE PAGON • SO • 6-4 • 190 • HAYMARKET, VA. • BATTLEFIELD HS • UNDECLARED

Dointo

# **CAREER HIGHS**

Points	2, Cal State East Bay (12/16/16)
Rebounds	4, vs. Montana (11/29/17)
Assists	2, vs. Montana (11/29/17)
Steals	.1, 2x, last vs. Montana (11/29/17)
Minutes	19, vs. Montana (11/29/17)

# **SEASON HIGHS**

Points	
Rebounds	4, vs. Montana (11/29/17)
Assists	2, vs. Montana (11/29/17)
Steals	1, vs. Montana (11/29/17)
Minutes	19, vs. Montana (11/29/17)

2017-18 (Career)

0(0)

0(0)

0(0)

0 (0)

0 (0)

Category

Double-doubles

Double-figure pts.

Double-figure reb.

20-point games

30-point games

- · Has played in 10 games overall
- Has played 56 total minutes over five of the last 12 games, after totaling 21 minutes in Stanford's first seven games
- Played a career-long 19 minutes with a career-best four rebounds and two assists against Montana
- · Collected two rebounds in 18 minutes against Portland State
- Saw action in five games last season, scoring lone career points on free throws against CSUEB
- One of three individuals in Battlefield HS history to score 1,000 pts.
- Interested in computer science, interned at In-Q-Tel in Silicon Valley last summer where he learned advanced coding and helped develop defenses to cyber threats
- · Parents are Garrett and Amanda, both also studied at Stanford
- Has four brothers, Chase (15), Max (11), Reese (8) and Colt (4)
- Mother, Amanda, was a standout track and field competitor and swimmer at Stanford

# **CAREER STATISTICS**

Year	G-Gs	Min	Fg-Fga	Pct	3р-3ра	Pct	Ft-Fta	Pct	Reb	Avg	Pf	Ast	То	BIk	St	Тр	Avg
2016-17	5-0	10	0-2	.000	0-1	.000	2-2	1.000	2	0.4	0	0	1	0	1	2	0.4
2017-18	10-0	77	0-2	.000	0-2	.000	0-1	.000	10	1.0	8	6	4	0	1	0	0.0
Totals	15-0	87	0-4	.000	0-3	.000	2-3	.667	12	0.8	8	6	5	0	2	2	0.1

Opponent	Min.	FG	3FG	FT	0	D	R	PF	Α	TO	В	S	Pts
Cal Poly	1	0-0	0-0	0-0	0	1	1	0	0	0	0	0	0
Pacific				DNP									
EWU				DNP									
Northeastern	2	0-0	0-0	0-0	0	0	0	0	0	0	0	0	0
N. Carolina	2	0-0	0-0	0-0	0	0	0	0	0	0	0	0	0
Florida	13	0-0	0-0	0-1	0	1	1	2	1	0	0	0	0
Ohio St.	3	0-0	0-0	0-0	0	0	0	0	0	0	0	0	0
Portland St.	18	0-1	0-1	0-0	0	2	2	1	1	0	0	0	0
Montana	19	0-0	0-0	0-0	0	4	4	3	2	2	0	1	0
Long Beach St.	14	0-1	0-1	0-0	0	2	2	2	1	1	0	0	0
Denver	3	0-0	0-0	0-0	0	0	0	0	1	1	0	0	0
San Francisco	2	0-0	0-0	0-0	0	0	0	0	0	0	0	0	0
Kansas				DNP									
California				DNP									
UCLA				DNP									
USC				DNP									
Wash. St.				DNP									
Washington				DNP									
Arizona St.				DNP									
Arizona				DNP									
USC				DNP									
UCLA				DNP									
Oregon St.													
Oregon													
Utah													
Colorado													
Washington													
Wash. St.													
Arizona													
Arizona St.													

# 33 • F • TREVOR STANBACK • SO • 6-11 • 220 • PASADENA, CALIF. • MARANATHA HS • UNDECLARED



# **CAREER HIGHS**

Points	5, at Oregon (1/21/17)
Rebounds	2, 5x, last vs. N. Carolina (11/20/17)
Assists	1, 6x, last at Oregon (1/21/17)
Blocks	2, at Colorado (3/2/17)
Minutes	12, vs. CSUEB (12/16/16)

# **SEASON HIGHS**

Points	2, 2x, last vs. Florida (11/23/17)
Rebounds	2, vs. North Carolina (11/20/17)
Assists	
Blocks	
Minutes 4, 2	x, last vs. North Carolina (11/20/17)

2017-18 (Career)

0 (0)

0 (0)

0(0)

0 (0)

0 (0)

Category

Double-doubles

Double-figure pts.

Double-figure reb.

20-point games

30-point games

- · Has played in five games, with a season-long four minutes
- Saw action in 16 games, including 10 Pac-12 contests last season
- Averaged 5.7 minutes per contest last season
- Season-long 12 minutes of action against Cal State East Bay
- Scored season-best five points and collected two rebs. in 11 minutes of action at Oregon
- Posted a season-best two blocks in 11 minutes of action at Colorado
- · Made collegiate debut against Harvard in the season opener
- Scored first career points on a pair of free throws against Cal State Northridge
- 2016 graduate of Maranatha High School in Pasadena, California
- Consensus four-star prospect in 2016 class by the major recruiting services
- Ranked as 13th-best power forward in the nation by Scout.com and 68th-best prospect overall
- Member of the Rivals100 for the Class of 2016; group ranks him as the 88th-best prospect

# **CAREER STATISTICS**

Year	G-Gs	Min	Fg-Fga	Pct	3р-3ра	Pct	Ft-Fta	Pct	Reb	Avg	Pf	Ast	То	Blk	St	Тр	Avg
2016-17	16-0	91	3-17	.176	0-0	.000	4-14	.286	11	0.7	8	6	5	3	3	10	0.6
2017-18	5-0	10	2-3	.667	0-0	.000	0-0	.000	2	0.4	1	0	0	0	2	4	0.8
Totals	21-0	101	5-20	.250	0-0	.000	4-14	.286	13	0.6	9	6	5	3	5	14	0.7

Opponent	Min.	FG	3FG	FT	0	D	R	PF	A	TO	В	S	Pts
Cal Poly	4	1-1	0-0	0-0	0	0	0	1	0	0	0	0	2
Pacific	1	0-0	0-0	0-0	0	0	0	0	0	0	0	0	0
EWU				DNP									
Northeastern				DNP									
N. Carolina	4	0-1	0-0	0-0	1	1	2	0	0	0	0	1	0
Florida	2	1-1	0-0	0-0	0	0	0	0	0	0	0	1	2
Ohio St.				DNP									
Portland St.	1	0-0	0-0	0-0	0	0	0	0	0	0	0	0	0
Montana				DNP									
Long Beach St.				DNP									
Denver				DNP									
San Francisco				DNP									
Kansas				DNP									
California				DNP									
UCLA				DNP									
USC				DNP									
Wash. St.				DNP									
Washington				DNP									
Arizona St.				DNP									
Arizona				DNP									
USC				DNP									
UCLA				DNP									
Oregon St.													
Oregon													
Utah													
Colorado													
Washington													
Wash. St.													
Arizona													
Arizona St.													

# THE LAST TIME

|--|

# Scored 100 points Opponent......108, Florida (11-23-17) Scored less than 50 points Opponent......46, at Oregon State (1-19-17) Scored less than 40 points Opponent......38, vs. Carroll College (12-27-15) Overtime game Stanford win ......vs. UCLA (107-99 on 1-4-18) Stanford loss......vs. Arizona State (98-88 on 3-8-17) **Double Overtime game** Stanford win ....... vs. UCLA (107-99 in 20T on 1-4-18) Stanford loss......at UCLA (86-61 in 20T on 1-8-15) 40-point win Stanford ..... Stanford 83, Carroll College 38 (12-27-15) Opponent......Oregon State 81, Stanford 38 (1-11-82) 50-point win Stanford ..... Stanford 111, Harvard 56 (11-9-07) Opponent.....never 60 points in a half Opponent...... 60 (2nd half), at USC (1-26-02) Between 16-20 points in a half 15 points or less in a half Opponent......14 (1st half), vs. Arkansas-Pine Bluff (12-29-14) 50 rebounds by a team Stanford ...... 53, vs. UCLA (1-4-18) Opponent.....51, at UCLA (1-8-15) 12 or more three-pointers in a game 10 or more steals in a game 25 turnovers in a game Opponent......25, vs. Arkansas-Pine Bluff (12-29-14) Five players scoring in double digits More than five players scoring in double digits

INDIVIDUAL
Player recorded a double-double Stanford Daejon Davis (23 points/10 assists), at UCLA (1-27-18) Opponent Chimezie Metu (12 pts/10 rebs), USC (1-24-18)
<b>Two players recorded a double-double</b> StanfordTravis (20 pts/10 rebs)/Humphrey (13 pts/12 rebs), vs. Arizona (1-20-18) OpponentKevon Looney/Tony Parker, at UCLA (1-8-15)
Player recorded a triple-double StanfordBrook Lopez (18 pts/11 reb/12 blk), vs. USC (1-25-07) OpponentKyle Weaver (14 pts/13 reb/10 ast), vs. Wash. St. (1-13-07)
Game decided by buzzer-beater Stanford win
<b>30 points</b> Stanford Marcus Sheffield (35), vs. Arizona State (12-30-16) Opponent
40 points Stanford Casey Jacobsen (41), vs. Oregon (2-7-02) Opponent Damon Stoudamire (45), Arizona (1-14-95)
Two players with 20 or more points Stanford
Three players with 20 or more points Stanford
No double digit scorer Stanford
12 field goals StanfordMichael Humphrey (12), vs. UCLA (2-27-16) OpponentMarkelle Fultz (12), vs. Washington (1-14-17)
7 three-pointers Stanford
15 free throws Stanford
15 rebounds Stanford Oscar da Silva (17), vs. Eastern Washington (11-14-17) Opponent Kevon Looney (19), at UCLA (1-8-15)
20 rebounds Stanford
Three players with 10 or more rebounds StanfordTravis (12)/R. Allen (10)/Pickens (10), vs. Villanova (11-26-15) Opponent Johnson (13)/Scott (10), at Colorado (2-15-15)

Opponent...... Chris Chiozza (11), Florida (11-23-17)



10 assists

# 2017-18 Stanford Basketball STANFORD Combined Team Statistics (as of Jan 27, 2018) All games

RECORD:	OVERALL	HOME	AWAY	NEUTRAL
ALL GAMES	11-11	9-4	2-3	0-4
CONFERENCE	5-4	3-2	2-2	0-0
NON-CONFERENCE	6-7	6-2	0-1	0-4

					Total		3-Poir	nt	F-Thro	W		Rebou	ınds									
##	Player	gp-gs	min	avg	fg-fga	fg%	3fg-fga	3fg%	ft-fta	ft%	off	def	tot	avg	pf	dq	а	to	blk	stl	pts	avg
22	Travis, Reid	22-22	747	34.0	154-295	.522	11-40	.275	108-163	.663	55	113	168	7.6	59	2	34	45	2	17	427	19.4
11	Pickens, Dorian	11-11	377	34.3	51-122	.418	29-77	.377	30-37	.811	4	38	42	3.8	18	1	27	22	1	10	161	14.6
10	Humphrey, Michael	22-22	596	27.1	94-190	.495	17-42	.405	46-62	.742	38	135	173	7.9	75	4	13	39	19	14	251	11.4
01	Davis, Daejon	20-20	596	29.8	73-150	.487	13-35	.371	49-72	.681	14	68	82	4.1	47	1	92	85	5	18	208	10.4
00	Okpala, KZ	10-8	281	28.1	29-87	.333	2-13	.154	30-52	.577	12	21	33	3.3	27	1	12	18	3	6	90	9.0
04	White, Isaac	21-9	457	21.8	49-134	.366	33-100	.330	25-34	.735	1	34	35	1.7	19	0	17	22	0	5	156	7.4
02	Cartwright, Robert	18-6	418	23.2	40-106	.377	16-50	.320	22-29	.759	5	33	38	2.1	27	0	60	25	1	15	118	6.6
13	Da Silva, Oscar	22-11	573	26.0	47-90	.522	17-29	.586	21-29	.724	33	85	118	5.4	61	3	31	38	21	14	132	6.0
20	Sharma, Josh	22-0	225	10.2	35-61	.574	4-11	.364	15-25	.600	23	36	59	2.7	47	1	2	18	19	6	89	4.0
05	Pugh, Kodye	12-1	89	7.4	4-15	.267	1-8	.125	4-8	.500	2	3	5	0.4	10	0	5	10	0	2	13	1.1
33	Stanback, Trevor	5-0	10	2.0	2-3	.667	0-0	.000	0-0	.000	1	1	2	0.4	1	0	0	0	0	2	4	8.0
15	Herenton, Rodney	3-0	4	1.3	0-0	.000	0-0	.000	2-2	1.000	0	0	0	0.0	0	0	0	0	0	0	2	0.7
25	Pagon, Blake	10-0	77	7.7	0-2	.000	0-2	.000	0-1	.000	0	10	10	1.0	8	0	6	4	0	1	0	0.0
	Team										45	34	79					6				
	Total	22	4450		578-1255	.461	143-407	.351	352-514	.685	233	611	844	38.4	399	13	299	332	71	110	1651	75.0
	Opponents	22	4450		598-1373	.436	183-511	.358	279-406	.687	219	518	737	33.5	446	18	288	259	97	152	1658	75.4

TEAM STATISTICS	STAN	OPP
SCORING	1651	1658
Points per game	75.0	75.4
Scoring margin	-0.3	-
FIELD GOALS-ATT	578-1255	598-1373
Field goal pct	.461	.436
3 POINT FG-ATT	143-407	183-511
3-point FG pct	.351	.358
3-pt FG made per game	6.5	8.3
FREE THROWS-ATT	352-514	279-406
Free throw pct	.685	.687
F-Throws made per game	16.0	12.7
REBOUNDS	844	737
Rebounds per game	38.4	33.5
Rebounding margin	+4.9	-
ASSISTS	299	288
Assists per game	13.6	13.1
TURNOVERS	332	259
Turnovers per game	15.1	11.8
Turnover margin	-3.3	-
Assist/turnover ratio	0.9	1.1
STEALS	110	152
Steals per game	5.0	6.9
BLOCKS	71	97
Blocks per game	3.2	4.4
ATTENDANCE	55858	60798
Home games-Avg/Game	13-4297	5-5599
Neutral site-Avg/Game	-	4-8201

Score by Periods	1st	2nd	OT	OT2	Totals
STANFORD	775	854	9	13	1651
Opponents	781	863	9	5	1658

	Date	Opponent		Score	Att.
	11/10/17	CAL POLY	W	78-62	6276
	11/12/17	PACIFIC	W	89-80	3103
	11/14/17	EASTERN WASHINGTON	L	61-67	2799
	11/17/17	NORTHEASTERN	W	73-59	2998
	11/20/17	#9 NORTH CAROLINA	L	72-96	7233
	11/23/17	vs #7 Florida	L	87-108	7878
	11/24/17	vs Ohio State	L	71-79	14274
	11/26/17	vs Portland State	L	78-87	2771
	11/29/17	MONTANA	W	70-54	3145
	12/3/17	at Long Beach State	L	68-76	2564
	12/15/17	DENVER	W	75-62	3303
	12/17/17	SAN FRANCISCO	W	71-59	4031
	12/21/17	vs #14 Kansas	L	54-75	7880
*	12/30/17	CALIFORNIA	L	74-77	4293
*	1/4/18	UCLA	Wo2	107-99	4497
*	1/7/18	USC	W	77-76	4087
*	1/11/18	at Washington State	W	79-70	2540
*	01/13/18	at Washington	W	73-64	8256
*	1/17/18	#16 ARIZONA STATE	W	86-77	4014
*	1/20/18	#14 ARIZONA	L	71-73	6079
*	01/24/18	at USC	L	64-69	4116
*	01/27/18	at UCLA	L	73-89	10519

<sup>\* =</sup> Conference game



# 2017-18 Stanford Basketball STANFORD Combined Team Statistics (as of Jan 27, 2018) Conference games

RECORD:	OVERALL	HOME	AWAY	NEUTRAL
ALL GAMES	5-4	3-2	2-2	0-0
CONFERENCE	5-4	3-2	2-2	0-0
NON-CONFERENCE	0-0	0-0	0-0	0-0

					Total		3-Poi	nt	F-Thro	W		Rebou	ınds									
##	Player	gp-gs	min	avg	fg-fga	fg%	3fg-fga	3fg%	ft-fta	ft%	off	def	tot	avg	pf	dq	а	to	blk	stl	pts	avg
22	Travis, Reid	9-9	298	33.1	55-107	.514	4-13	.308	35-59	.593	28	48	76	8.4	23	1	13	14	2	4	149	16.6
11	Pickens, Dorian	9-9	318	35.3	45-103	.437	27-64	.422	23-29	.793	3	30	33	3.7	15	1	22	18	1	8	140	15.6
01	Davis, Daejon	9-9	286	31.8	40-80	.500	8-21	.381	21-28	.750	4	32	36	4.0	18	0	47	27	3	9	109	12.1
10	Humphrey, Michael	9-9	240	26.7	43-81	.531	4-16	.250	10-18	.556	16	46	62	6.9	34	3	5	16	8	6	100	11.1
00	Okpala, KZ	9-8	253	28.1	27-79	.342	1-11	.091	29-50	.580	12	19	31	3.4	24	1	12	18	2	4	84	9.3
13	Da Silva, Oscar	9-1	225	25.0	21-35	.600	9-16	.563	7-10	.700	6	37	43	4.8	24	0	18	12	8	3	58	6.4
20	Sharma, Josh	9-0	69	7.7	16-25	.640	0-1	.000	2-4	.500	11	5	16	1.8	22	0	0	6	5	1	34	3.8
04	White, Isaac	8-0	99	12.4	6-23	.261	4-19	.211	4-7	.571	1	9	10	1.3	2	0	3	1	0	1	20	2.5
02	Cartwright, Robert	5-0	51	10.2	2-7	.286	2-4	.500	1-2	.500	0	4	4	8.0	3	0	11	2	0	2	7	1.4
05	Pugh, Kodye	5-0	11	2.2	1-1	1.000	1-1	1.000	0-1	.000	1	1	2	0.4	1	0	0	3	0	1	3	0.6
	Team										17	17	34					3				
	Total	9	1850		256-541	.473	60-166	.361	132-208	.635	99	248	347	38.6	166	6	131	120	29	39	704	78.2
	Opponents	9	1850		255-566	.451	69-207	.333	115-174	.661	86	219	305	33.9	170	8	125	100	48	57	694	77.1

TEAM STATISTICS	STAN	OPP
SCORING	704	694
Points per game	78.2	77.1
Scoring margin	+1.1	-
FIELD GOALS-ATT	256-541	255-566
Field goal pct	.473	.451
3 POINT FG-ATT	60-166	69-207
3-point FG pct	.361	.333
3-pt FG made per game	6.7	7.7
FREE THROWS-ATT	132-208	115-174
Free throw pct	.635	.661
F-Throws made per game	14.7	12.8
REBOUNDS	347	305
Rebounds per game	38.6	33.9
Rebounding margin	+4.7	-
ASSISTS	131	125
Assists per game	14.6	13.9
TURNOVERŠ	120	100
Turnovers per game	13.3	11.1
Turnover margin	-2.2	-
Assist/turnover ratio	1.1	1.3
STEALS	39	57
Steals per game	4.3	6.3
BLOCKS	29	48
Blocks per game	3.2	5.3
ATTENDANČE	22970	25431
Home games-Avg/Game	5-4594	4-6358
Neutral site-Avg/Game	-	0-0

Score by Periods	1st	2nd	OT	OT2	Totals
STANFORD	310	372	9	13	704
Opponents	346	334	9	5	694

	Date	Opponent		Score	Att.
*	12/30/17	CALIFORNIA	L	74-77	4293
*	1/4/18	UCLA	Wo2	107-99	4497
*	1/7/18	USC	W	77-76	4087
*	1/11/18	at Washington State	W	79-70	2540
*	01/13/18	at Washington	W	73-64	8256
*	1/17/18	#16 ARIZONA STATE	W	86-77	4014
*	1/20/18	#14 ARIZONA	L	71-73	6079
*	01/24/18	at USC	L	64-69	4116
*	01/27/18	at UCLA	L	73-89	10519

<sup>\* =</sup> Conference game



# STANFORD Team Game-by-Game (as of Jan 29, 2018) All games

#### **TEAM STATISTICS**

				Total				Free throws Rebound			nds									
Opponent	Date	Score		fg-fga	pct	3fg-fga	pct	ft-fta	pct	off	def	tot	avg	pf	а	t/o	blk	stl	pts	avg
CAL POLY	11/10/17	78-62	W	26-53	.491	9-19	.474	17-23	.739	11	30	41	41.0	10	13	16	4	6	78	78.0
PACIFIC	11/12/17	89-80	W	24-55	.436	6-24	.250	35-39	.897	8	32	40	40.5	23	19	14	4	6	89	83.5
EASTERN WASHINGTON	11/14/17	61-67	L	21-62	.339	2-16	.125	17-27	.630	12	33	45	42.0	19	8	8	2	3	61	76.0
NORTHEASTERN	11/17/17	73-59	W	28-56	.500	6-11	.545	11-15	.733	9	27	36	40.5	13	14	12	2	7	73	75.2
#9 NORTH CAROLINA	11/20/17	72-96	L	24-56	.429	7-19	.368	17-28	.607	7	25	32	38.8	18	14	19	4	8	72	74.6
vs #7 Florida	11/23/17	87-108	L	27-50	.540	7-17	.412	26-32	.813	5	23	28	37.0	22	15	18	2	6	87	76.7
vs Ohio State	11/24/17	71-79	L	22-61	.361	6-21	.286	21-30	.700	13	25	38	37.1	25	11	13	4	6	71	75.9
vs Portland State	11/26/17	78-87	L	28-54	.519	7-14	.500	15-22	.682	13	30	43	37.9	25	12	28	5	3	78	76.1
MONTANA	11/29/17	70-54	W	21-48	.438	3-11	.273	25-33	.758	11	36	47	38.9	14	12	18	5	5	70	75.4
at Long Beach State	12/3/17	68-76	L	28-57	.491	6-19	.316	6-10	.600	13	24	37	38.7	15	12	17	1	5	68	74.7
DENVER	12/15/17	75-62	W	26-51	.510	13-32	.406	10-20	.500	8	22	30	37.9	16	16	15	3	9	75	74.7
SAN FRANCISCO	12/17/17	71-59	W	26-50	.520	5-18	.278	14-16	.875	9	32	41	38.2	19	11	20	3	2	71	74.4
vs #14 Kansas	12/21/17	54-75	L	21-61	.344	6-20	.300	6-11	.545	15	24	39	38.2	14	11	14	3	5	54	72.8
CALIFORNIA	12/30/17	74-77	L	26-59	.441	5-17	.294	17-33	.515	13	26	39	38.3	23	16	12	4	3	74	72.9
UCLA	1/4/18	107-99	Wot	38-74	.514	9-21	.429	22-32	.688	11	42	53	39.3	26	17	13	6	2	107	75.2
USC	1/7/18	77-76	W	31-63	.492	5-22	.227	10-15	.667	13	24	37	39.1	10	14	11	3	6	77	75.3
at Washington State	1/11/18	79-70	W	27-52	.519	11-25	.440	14-21	.667	5	20	25	38.3	19	12	13	3	4	79	75.5
at Washington	01/13/18	73-64	W	27-58	.466	4-11	.364	15-28	.536	14	34	48	38.8	21	12	18	3	4	73	75.4
#16 ARIZONA STATE	1/17/18	86-77	W	32-63	.508	8-19	.421	14-25	.560	13	31	44	39.1	17	21	13	5	3	86	75.9
#14 ARIZONA	1/20/18	71-73	L	25-61	.410	4-12	.333	17-23	.739	13	25	38	39.0	16	9	11	1	5	71	75.7
at USC	01/24/18	64-69	L	22-50	.440	6-19	.316	14-19	.737	8	27	35	38.9	13	11	16	2	4	64	75.1
at UCLA	01/27/18	73-89	L	28-61	.459	8-20	.400	9-12	.750	9	19	28	38.4	21	19	13	2	8	73	75.0
STANFORD		1651		578-1255	.461	143-407	.351	352-514	.685	233	611	844	38.4	399	299	332	71	110	1651	75.0
Opponents		1658		598-1373	.436	183-511	.358	279-406	.687	219	518	737	33.5	446	288	259	97	152	1658	75.4

Games played: 22 Points/game: 75.0 FG Pct: 46.1 3FG Pct: 35.1 FT Pct: 68.5 Rebounds/game: 38.4 Assists/game: 13.6 Turnovers/game: 15.1 Assist/turnover ratio: 0.9 Steals/game: 5.0 Blocks/game: 3.2

# STANFORD Opponent Game-by-Game (as of Jan 27, 2018) All games

# OPPONENT STATISTICS

				Total		3-Point	ers	Free thr	ows		Rebou	nds								
Opponent	Date	Score		fg-fga	pct	3fg-fga	pct	ft-fta	pct	off	def	tot	avg	pf	а	t/o	blk	stl	pts	avg
CAL POLY	11/10/17	78-62	W	23-60	.383	10-25	.400	6-9	.667	5	19	24	24.0	24	11	11	4	8	62	62.0
PACIFIC	11/12/17	89-80	W	31-68	.456	4-14	.286	14-21	.667	10	25	35	29.5	27	11	12	3	9	80	71.0
EASTERN WASHINGTON	11/14/17	61-67	L	22-57	.386	11-25	.440	12-20	.600	7	34	41	33.3	24	8	11	4	3	67	69.7
NORTHEASTERN	11/17/17	73-59	W	23-61	.377	9-32	.281	4-9	.444	14	22	36	34.0	15	11	15	4	3	59	67.0
#9 NORTH CAROLINA	11/20/17	72-96	L	37-73	.507	11-26	.423	11-15	.733	10	32	42	35.6	22	15	14	1	4	96	72.8
vs #7 Florida	11/23/17	87-108	L	38-65	.585	15-22	.682	17-21	.810	6	21	27	34.2	25	23	11	4	13	108	78.7
vs Ohio State	11/24/17	71-79	L	25-61	.410	9-21	.429	20-25	.800	13	30	43	35.4	25	13	14	3	3	79	78.7
vs Portland State	11/26/17	78-87	L	26-70	.371	8-24	.333	27-33	.818	17	16	33	35.1	22	6	10	7	18	87	79.8
MONTANA	11/29/17	70-54	W	19-65	.292	4-25	.160	12-17	.706	14	20	34	35.0	27	7	11	5	6	54	76.9
at Long Beach State	12/3/17	68-76	L	28-55	.509	10-22	.455	10-16	.625	7	17	24	33.9	12	16	10	6	8	76	76.8
DENVER	12/15/17	75-62	W	23-52	.442	9-20	.450	7-14	.500	10	19	29	33.5	19	15	20	1	5	62	75.5
SAN FRANCISCO	12/17/17	71-59	W	16-59	.271	8-30	.267	19-22	.864	11	16	27	32.9	16	12	9	3	7	59	74.1
vs #14 Kansas	12/21/17	54-75	L	32-61	.525	6-18	.333	5-10	.500	9	28	37	33.2	18	15	11	4	8	75	74.2
CALIFORNIA	12/30/17	74-77	L	31-66	.470	5-15	.333	10-20	.500	12	24	36	33.4	24	10	10	5	6	77	74.4
UCLA	1/4/18	107-99	Wot	35-77	.455	10-33	.303	19-35	.543	11	31	42	34.0	29	10	9	3	7	99	76.0
USC	1/7/18	77-76	W	32-69	.464	8-21	.381	4-6	.667	13	19	32	33.9	13	13	10	3	7	76	76.0
at Washington State	1/11/18	79-70	W	25-58	.431	10-29	.345	10-16	.625	16	23	39	34.2	21	12	22	1	2	70	75.6
at Washington	01/13/18	73-64	W	21-56	.375	5-22	.227	17-26	.654	3	25	28	33.8	20	8	10	12	10	64	75.0
#16 ARIZONA STATE	1/17/18	86-77	W	26-61	.426	8-21	.381	17-25	.680	7	23	30	33.6	21	14	8	4	5	77	75.1
#14 ARIZONA	1/20/18	71-73	L	27-61	.443	8-27	.296	11-13	.846	8	26	34	33.7	16	19	11	9	4	73	75.0
at USC	01/24/18	64-69	L	30-65	.462	5-20	.250	4-8	.500	9	22	31	33.5	14	20	7	5	9	69	74.7
at UCLA	01/27/18	73-89	L	28-53	.528	10-19	.526	23-25	.920	7	26	33	33.5	12	19	13	6	7	89	75.4
Opponents		1658		598-1373	.436	183-511	.358	279-406	.687	219	518	737	33.5	446	288	259	97	152	1658	75.4
STANFORD		1651		578-1255	.461	143-407	.351	352-514	.685	233	611	844	38.4	399	299	332	71	110	1651	75.0

Games played: 22 Points/game: 75.4 FG Pct: 43.6 3FG Pct: 35.8 FT Pct: 68.7 Rebounds/game: 33.5 Assists/game: 13.1 Turnovers/game: 11.8 Assist/turnover ratio: 1.1 Steals/game: 6.9 Blocks/game: 4.4



# 2017-18 Stanford Basketball STANFORD Team High/Low Analysis (as of Jan 29, 2018) All games

# **STANFORD - TEAM GAME HIGHS**

POINTS	107		UCLA (1/4/18)
	89		PACIFIC (11/12/17)
	87		vs #7 Florida (11/23/17)
	86		#16 ARIZONA STATE (1/17/18)
	79		at Washington State (1/11/18)
FIELD GOALS MADE	38		UCLA (1/4/18)
11225 00, 120 1 1, 132	32		#16 ARIZONA STATE (1/17/18)
FIELD GOAL ATTEMPTS	74		UCLA (1/4/18)
	63		#16 ARIZONA STATE (1/17/18)
	63		USC (1/7/18)
FIELD GOAL PERCENTAGE	.540	(27-50)	vs #7 Florida (11/23/17)
	.520	(26-50)	SAN FRANCISCO (12/17/17)
3 PT FIELD GOALS MADE	13	(=0 00)	DENVER (12/15/17)
	11		at Washington State (1/11/18)
3 PT FG ATTEMPTS	32		DENVER (12/15/17)
	25		at Washington State (1/11/18)
3 PT FG PERCENTAGE	.545	(6-11)	NORTHEASTERN (11/17/17)
	.500	(7-14)	vs Portland State (11/26/17)
FREE THROWS MADE	35	(, = .)	PACIFIC (11/12/17)
	26		vs #7 Florida (11/23/17)
FREE THROW ATTEMPTS	39		PACIFIC (11/12/17)
	33		CALIFORNIA (12/30/17)
	33		MONTANA (11/29/17)
FREE THROW PERCENTAGE	.897	(35-39)	PACIFIC (11/12/17)
	.875	(14-16)	SAN FRANCISCO (12/17/17)
REBOUNDS	53		UCLA (1/4/18)
	48		at Washington (01/13/18)
ASSISTS	21		#16 ARIZONA STATE (1/17/18)
	19		at UCLA (01/27/18)
	19		PACIFIC (11/12/17)
STEALS	9		DENVER (12/15/17)
	8		at UCLA (01/27/18)
	8		#9 NORTH CAROLINA (11/20/17)
BLOCKED SHOTS	6		UCLA (1/4/18)
	5		#16 ARIZONA STATE (1/17/18)
	5		MONTANA (11/29/17)
	5		vs Portland State (11/26/17)
TURNOVERS	28		vs Portland State (11/26/17)
	20		SAN FRANCISCO (12/17/17)
FOULS	26		UCLA (1/4/18)
	25		vs Portland State (11/26/17)
	25		vs Ohio State (11/24/17)
			\



# 2017-18 Stanford Basketball STANFORD High/Low Analysis (as of Jan 29, 2018) All games

# **Opponent - GAME HIGHS**

POINTS	108		vs #7 Florida (11/23/17)
	99		UCLA (1/4/18)
	96		#9 NORTH CAROLINA (11/20/17)
	89		at UCLA (01/27/18)
	87		vs Portland State (11/26/17)
FIELD GOALS MADE	38		vs #7 Florida (11/23/17)
	37		#9 NORTH CAROLINA (11/20/17)
FIELD GOAL ATTEMPTS	77		UCLA (1/4/18)
	73		#9 NORTH CAROLINA (11/20/17)
FIELD GOAL PERCENTAGE	.585	(38-65)	vs #7 Florida (11/23/17)
	.528		at UCLA (01/27/18)
3 PT FIELD GOALS MADE	15	,	vs #7 Florida (11/23/17)
	11		#9 NORTH CAROLINA (11/20/17)
	11		EASTERN WASHINGTON (11/14/17)
3 PT FG ATTEMPTS	33		UCLA (1/4/18)
	32		NORTHEASTERN (11/17/17)
3 PT FG PERCENTAGE	.682	(15-22)	vs #7 Florida (11/23/17)
	.526	(10-19)	at UCLA (01/27/18)
FREE THROWS MADE	27	,	vs Portland State (11/26/17)
	23		at UCLA (01/27/18)
FREE THROW ATTEMPTS	35		UCLA (1/4/18)
	33		vs Portland State (11/26/17)
FREE THROW PERCENTAGE	.920	(23-25)	at UCLA (01/27/18)
	.864	(19-22)	SAN FRANCISCO (12/17/17)
REBOUNDS	43	,	vs Ohio State (11/24/17)
	42		UCLA (1/4/18)
	42		#9 NORTH CAROLINA (11/20/17)
ASSISTS	23		vs #7 Florida (11/23/17)
	20		at USC (01/24/18)
STEALS	18		vs Portland State (11/26/17)
	13		vs #7 Florida (11/23/17)
BLOCKED SHOTS	12		at Washington (01/13/18)
	9		#14 ARIZONA (1/20/18)
TURNOVERS	22		at Washington State (1/11/18)
	20		DENVER (12/15/17)
FOULS	29		UCLA (1/4/18)
	27		MONTÀNA (11/29/17)
	27		PACIFIC (11/12/17)
			· · · · /



# 2017-18 Stanford Basketball STANFORD Player High/Low Analysis (as of Jan 29, 2018) All games

# **STANFORD - INDIVIDUAL GAME HIGHS**

Points	29		Travis, Reid vs USC (1/7/18)
	29		Travis, Reid vs SAN FRANCISCO (12/17/17)
	28		Pickens, Dorian at Washington State (1/11/18)
	28		Travis, Reid vs Portland State (11/26/17)
	26		Pickens, Dorian vs UCLA (1/4/18)
	26		Travis, Reid at Long Beach State (12/3/17)
	26		Humphrey, Michael vs PACIFIC (11/12/17)
	26		Travis, Reid vs CAL POLY (11/10/17)
Field Goals Made	11		Travis, Reid vs SAN FRANCISCO (12/17/17)
	10		Pickens, Dorian at Washington State (1/11/18)
	10		Travis, Reid vs USC (1/7/18)
	10		Travis, Reid at Long Beach State (12/3/17)
	10		Travis, Reid vs Portland State (11/26/17)
Field Goal Att.	19		Davis, Daejon at UCLA (01/27/18)
	19		Travis, Reid at Long Beach State (12/3/17)
FG Pct (min 5 made)	1.000	(7-7)	Sharma, Josh vs #16 ARIZONA STATE (1/17/18)
	.857	(6-7)	Davis, Daejon at Washington State (1/11/18)
3-Point FG Made	7	` '	Pickens, Dorian at Washington State (1/11/18)
	6		Pickens, Dorian vs UCLA (1/4/18)
3-Point FG Att.	12		White, Isaac vs DENVER (12/15/17)
	11		Pickens, Dorian vs UCLA (1/4/18)
3-Pt FG Pct (min 2 made)	1.000	(5-5)	White, Isaac vs CAL POLY (11/10/17)
	1.000	(3-3)	Humphrey, Michael vs DENVER (12/15/17)
	1.000	(3-3)	White, Isaac vs NORTHEASTERN (11/17/17)
	1.000	(2-2)	Da Silva, Oscar vs #16 ARIZONA STATE (1/17/18)
	1.000	(2-2)	Da Silva, Oscar vs Ohio State (11/24/17)
	1.000	(2-2)	Sharma, Josh vs #7 Florida (11/23/17)
	1.000	(2-2)	Humphrey, Michael vs #9 NORTH CAROLINA (11/20/17)
	1.000	(2-2)	Humphrey, Michael vs NORTHEASTERN (11/17/17)
Free Throws Made	12		Humphrey, Michael vs PACIFIC (11/12/17)
	10		Travis, Reid vs #7 Florida (11/23/17)
Free Throw Att.	14		Humphrey, Michael vs PACIFIC (11/12/17)
	12		Okpala, KZ vs CALIFORNIA (12/30/17)
FT Pct (min 3 made)	1.000	(6-6)	Pickens, Dorian at USC (01/24/18)
	1.000	(6-6)	Davis, Daejon vs MONTANA (11/29/17)
	1.000	(5-5)	Davis, Daejon vs #16 ARIZONA STATE (1/17/18)
	1.000	(5-5)	Travis, Reid vs UCLA (1/4/18)
	1.000	(4-4)	Okpala, KZ vs #14 ARIZONA (1/20/18)
	1.000	(4-4)	Cartwright, Robert vs MONTANA (11/29/17)
	1.000	(4-4)	White, Isaac vs Ohio State (11/24/17)
	1.000	(4-4)	Humphrey, Michael vs #7 Florida (11/23/17)
	1.000	(4-4)	White, Isaac vs NORTHEASTERN (11/17/17)
	1.000	(4-4)	Cartwright, Robert vs PACIFIC (11/12/17)
	1.000	(3-3)	Humphrey, Michael vs UCLA (1/4/18)
	1.000	(3-3)	Humphrey, Michael vs SAN FRANCISCO (12/17/17)
	1.000	(3-3)	Cartwright, Robert vs #7 Florida (11/23/17)
	1.000	(3-3)	Humphrey, Michael vs NORTHEASTERN (11/17/17)
	1.000	(3-3)	Pickens, Dorian vs PACIFIC (11/12/17)
Rebounds	18		Humphrey, Michael vs PACIFIC (11/12/17)
	17		Da Silva, Oscar vs EASTERN WASHINGTON (11/14/17)



# STANFORD 78, CAL POLY 62

NOVEMBER 10, 2017 • MAPLES PAVILION • STANFORD, CALIF.

# STANFORD 89, PACIFIC 80 NOVEMBER 12, 2017 • MAPLES PAVILION • STANFORD, CALIF.

Official Basketball Box Score -- Game Totals -- Final Statistics CAL POLY vs STANFORD 11/10/17 4:00 p.m. at Stanford, Calif. (Maples Pavilion)

CAL POLY 62 • 0-1

			Total	3-Ptr		Ret	oun	ıds							
##	Player		FG-FGA	FG-FGA	FT-FTA	Off	Def	Tot	PF	TP	Α	TO	Blk	StI	Min
15	Martin, Josh	f	2-3	1-1	0-0	0	2	2	5	5	1	3	0	1	17
30	Hollingsworth, Hank	f	1-1	0-0	0-0	1	3	4	4	2	0	1	3	1	24
03	Fields, Donovan	g	9-16	2-4	1-1	0	6	6	3	21	5	2	0	4	38
05	Crowe, Mark	g	0-3	0-2	0-0	0	1	1	5	0	1	1	0	0	14
20	Joseph, Victor	g	6-19	4-10	1-3	0	0	0	3	17	1	1	1	2	34
01	Abrams, Aleks		0-0	0-0	0-0	0	1	1	1	0	0	0	0	0	3
04	James, Iziah		0-1	0-0	0-0	0	1	1	0	0	0	0	0	0	1
11	Garrick, Marcellus		2-3	2-2	0-0	0	0	0	1	6	0	1	0	0	23
21	Meikle, Luke		3-9	1-3	2-3	1	4	5	0	9	1	0	0	0	26
23	Garoza, Karlis		0-1	0-0	0-0	0	0	0	2	0	0	1	0	0	7
35	Niziol, Jakub		0-4	0-3	2-2	0	0	0	0	2	2	0	0	0	13
	Team					3	1	4				1			
	Totals		23-60	10-25	6-9	5	19	24	24	62	11	11	4	8	200

FG % 1st Half: 9-29 31.0% 2nd half: 14-31 45.2% Game: 23-60 38.3% 3FG % 1st Half: 4-14 28.6% 2nd half: 6-11 54.5% Game: 10-25 40.0% FT % 1st Half: 2-4 50.0% 2nd half: 4-5 80.0% Game: 6-9 66.7%

Deadball Rebounds

#### STANFORD 78 • 1-0

		Total	3-PtF		Ret	oun	ias .							
##	Player	FG-FGA	FG-FGA	FT-FTA	Off	Def	Tot	PF	TP	Α	TO	Blk	StI	Min
10	Humphrey, Michael f	0-2	0-0	0-0	1	8	9	1	0	1	1	1	0	28
22	Travis, Reid f	9-16	1-2	7-10	6	6	12	0	26	4	3	0	1	35
02	Cartwright, Robert g	4-9	2-4	0-0	0	2	2	0	10	4	3	0	1	32
04	White, Isaac g	5-9	5-5	2-4	0	2	2	1	17	1	2	0	0	26
11	Pickens, Dorian g	3-9	0-5	4-5	0	3	3	1	10	1	1	0	1	28
05	Pugh, Kodye	0-1	0-1	2-2	0	1	1	4	2	0	1	0	1	14
13	Da Silva, Oscar	3-4	1-1	0-0	2	2	4	0	7	1	4	2	2	21
15	Herenton, Rodney	0-0	0-0	0-0	0	0	0	0	0	0	0	0	0	1
20	Sharma, Josh	1-2	0-1	2-2	0	2	2	2	4	1	1	1	0	10
25	Pagon, Blake	0-0	0-0	0-0	0	1	1	0	0	0	0	0	0	1
33	Stanback, Trevor	1-1	0-0	0-0	0	0	0	1	2	0	0	0	0	4
	Team				2	3	5							
	Totals	26-53	9-19	17-23	11	30	41	10	78	13	16	4	6	200

FG % 1st Half: 13-25 52.0% 2nd half: 13-28 46.4% Game: 26-53 49.1% 3FG % 1st Half: 5-8 62.5% 2nd half: 4-11 36.4% Game: 9-19 47.4% FT % 1st Half: 7-11 63.6% 2nd half: 10-12 83.3% Game: 17-23 73.9%

Deadball Rebounds

Officials: Mike Scyphers, Tony Padilla, Mike Reed Technical fouls: CAL POLY-None. STANFORD-None. Attendance: 6276

Score by periods	1st	2nd	Total
CAL POLY	24	38	62
STANFORD	38	40	78

Last FG - CP 2nd-01:04, STAN 2nd-00:48. Largest lead - CP None, STAN by 22 2nd-16:42. CP led for 00:00. STAN led for 36:28. Game was tied for 03:12.

Points	In Paint	Off T/O	2nd Chance	Fast Break	Bench
CP	14	8	2	6	17
STAN	30	20	17	2	15

Score tied - 2 times. Lead changed - 0 times. Official Basketball Box Score -- Game Totals -- Final Statistics PACIFIC vs STANFORD 11/12/17 7:00 p.m. at Stanford, Calif. (Maples Pavilion)

PACIFIC 80 • 0-1

		Total	3-Ptr		Rel	ooun	ds							
##	Player	FG-FGA	FG-FGA	FT-FTA	Off	Def	Tot	PF	TP	Α	TO	Blk	Stl	Min
00	TRIPP, Jahlil f	2-7	0-1	2-2	2	4	6	4	6	1	1	0	1	27
05	TOWNES, Anthony f	4-5	0-0	1-3	4	6	10	5	9	0	3	0	1	19
32	WILLIAMS, Jack f	2-3	1-2	0-0	0	3	3	5	5	1	1	2	0	23
04	GALLINAT, Roberto g	6-14	2-6	1-2	0	4	4	3	15	2	2	0	1	37
25	SMALL, Kendall g	4-8	0-0	0-2	1	1	2	5	8	2	3	0	3	22
01	DORSEY, Lafayette	2-10	1-4	2-2	0	3	3	0	7	1	1	0	2	23
03	REYNOLDS, Miles	6-15	0-1	8-9	0	3	3	0	20	3	1	0	1	30
14	TINSLEY, Max	0-0	0-0	0-0	0	0	0	0	0	0	0	0	0	0+
24	OKONKWO, Namdi	5-6	0-0	0-1	2	1	3	5	10	1	0	1	0	19
	Team				1	0	1							
	Totals	31-68	4-14	14-21	10	25	35	27	80	11	12	3	9	200

FG % 1st Half: 14-39 35.9% 2nd half: 17-29 58.6% Game: 31-68 45.6% 3FG % 1st Half: 1-9 11.1% 2nd half: 3-5 60.0% Game: 4-14 28.6% Game: 14-66.7% Game: 4-16.67% Game: 4-17 66.7%

Deadball Rebounds

#### STANFORD 89 • 2-0

			Total	3-Ptr		Rel	ooun	ds							
##	Player		FG-FGA	FG-FGA	FT-FTA	Off	Def	Tot	PF	TP	Α	TO	Blk	Stl	Min
10	Humphrey, Michael	f	6-12	2-3	12-14	3	15	18	4	26	0	3	2	0	31
22	Travis, Reid	f	7-12	0-2	9-10	1	5	6	3	23	3	1	0	1	34
01	Davis, Daejon	g	1-2	0-0	2-2	0	1	1	4	4	5	3	0	2	26
04	White, Isaac	g	2-7	1-6	0-0	0	0	0	1	5	2	2	0	0	23
11	Pickens, Dorian	g	3-10	2-8	3-3	1	5	6	2	11	4	3	0	1	31
02	Cartwright, Robert		2-5	1-3	4-4	0	0	0	3	9	5	1	0	1	23
05	Pugh, Kodye		0-0	0-0	0-0	0	0	0	0	0	0	0	0	0	2
13	Da Silva, Oscar		1-3	0-0	5-6	3	3	6	3	7	0	0	2	1	21
20	Sharma, Josh		2-4	0-2	0-0	0	1	1	3	4	0	1	0	0	9
33	Stanback, Trevor		0-0	0-0	0-0	0	0	0	0	0	0	0	0	0	0+
	Team					0	2	2							
	Totals		24-55	6-24	35-39	8	32	40	23	89	19	14	4	6	200

FG % 1st Half: 15-32 46.9% 2nd half: 9-23 39.1% Game: 24-55 43.6% 3FG % 1st Half: 4-12 33.3% 2nd half: 2-12 16.7% Game: 6-24 25.0% FT % 1st Half: 19-19 10.00. 2nd half: 16-20 80.0% Game: 35-39 89.7%

Deadball Rebounds

Officials: David Hall, Kevin Brill, Jim Schipper Technical fouls: PACIFIC-None. STANFORD-None. Attendance: 3103

Score by periods	1st	2nd	Total
PACIFIC	31	49	80
STANFORD	53	36	89

Last FG - PAC 2nd-02:04, STAN 2nd-02:48. Largest lead - PAC by 4 1st-17:05, STAN by 25 1st-01:42. PAC led for 02:46. STAN led for 35:09. Game was tied for 01:49. In Off 2nd Fast oints Paint T/O Chance Break Bench AC 42 10 15 2 37

> Score tied - 2 times. Lead changed - 1 time.

# EASTERN WASHINGTON 67, STANFORD 61 NOVEMBER 14, 2017 • MAPLES PAVILION • STANFORD, CALIF.

Rehounds

Official Basketball Box Score -- Game Totals -- Final Statistics EASTERN WASHINGTON vs STANFORD 11/14/17 8:00 p.m. at Stanford, Calif. (Maples Pavilion)

3-Ptr

#### EASTERN WASHINGTON 67 • 2-1

##	Player		FG-FGA	FG-FGA	FT-FTA	Off	Def	Tot	PF	TP	Α	TO	Blk	StI	Min
14	PEATLING, Mason	f	0-2	0-0	1-2	2	0	2	3	1	0	0	0	1	12
15	GRICIUNAS, Benas	С	2-8	1-5	1-2	1	9	10	3	6	0	3	0	0	27
04	WASHINGTON, Sir	g	1-5	1-2	0-2	1	1	2	2	3	2	1	0	0	22
13	VULIKIC, Luka	g	3-7	0-0	0-0	1	3	4	2	6	1	1	1	1	28
32	BLIZNYUK, Bogdan	g	6-12	2-3	9-10	0	5	5	3	23	2	4	1	1	36
02	GIBSON, Ty		4-7	3-6	0-1	0	3	3	4	11	1	1	0	0	27
05	POLANCO, Richard		0-1	0-1	0-0	0	0	0	1	0	0	0	1	0	2
10	DAVISON, Jacob		0-3	0-1	0-0	1	0	1	2	0	0	0	0	0	4
11	PERRY, Jack		2-5	2-5	1-3	0	2	2	1	7	1	0	0	0	14
34	HUNT, Jesse		4-7	2-2	0-0	1	7	8	3	10	1	1	1	0	28
	Team					0	4	4							
	Totals		22-57	11-25	12-20	7	34	41	24	67	8	11	4	3	200
3FG % 1st Half: 7-14 50.0% 2nd half: 4-11 36.4% Game: 11-25 44.0% Rebo										eadbal ebound 3					

# STANFORD 61 • 2-1

			Total	3-Ptr		Rel	oour	ds .							
##	Player		FG-FGA	FG-FGA	FT-FTA	Off	Def	Tot	PF	TP	Α	TO	Blk	Stl	Min
10	Humphrey, Michael	f	3-13	0-4	2-3	1	10	11	4	8	0	1	2	1	35
13	Da Silva, Oscar	f	5-9	0-0	2-2	6	11	17	5	12	0	2	0	1	38
22	Travis, Reid	f	6-14	0-2	8-10	1	4	5	3	20	1	0	0	0	32
01	Davis, Daejon	g	0-5	0-0	2-4	3	3	6	1	2	3	4	0	0	32
04	White, Isaac	g	2-10	1-7	0-0	0	2	2	3	5	3	0	0	0	36
02	Cartwright, Robert		4-8	1-3	3-6	0	2	2	3	12	1	0	0	1	20
20	Sharma, Josh		1-3	0-0	0-2	0	0	0	0	2	0	1	0	0	7
	Team					1	1	2							
	Totals		21-62	2-16	17-27	12	33	45	19	61	8	8	2	3	200

FG % 1st Half: 10-30 33.3% 2nd half: 11-32 34.4% Game: 21-62 33.9% Deadbal 3FG % 1st Half: 1-7 14.3% 2nd half: 11-9 11.1% Game: 21-6 12.5% Rebound FT% 1st Half: 6-11 54.5% 2nd half: 11-16 68.8% Game: 17-27 63.0% 5

Officials: Dick Cartmell, Verne Harris, John Paul Guerrero Technical fouls: EASTERN WASHINGTON-None. STANFORD-None. Attendance: 2799

Score by periods	1st	2nd	Total
EASTERN WASHINGTON	33	34	67
STANFORD	27	34	61

Last FG - EWU 2nd-03:52, STAN 2nd-00:02. Largest lead - EWU by 11 2nd-17:35, STAN by 7 1st-16:13. EWU led for 29:52. STAN led for 08:17. Game was tied for 01:51. | In Off 2nd Fast | Points | Paint | T/O | Chance Break | Bench | EWU | 20 | 11 | 1 | 0 | 28 | STAN | 38 | 17 | 12 | 2 | 14 |

Score tied - 2 times. Lead changed - 1 time.

# STANFORD 73, NORTHEASTERN 59 NOVEMBER 17, 2017 • MAPLES PAVILION • STANFORD, CALIF.

Official Basketball Box Score -- Game Totals -- Final Statistics NORTHEASTERN vs STANFORD 11/17/17 3:00 p.m. at Stanford, Calif. (Maples Pavilion)

## NORTHEASTERN 59 • 2-1

NO	NORTHEASTERN 59 • 2-1														
			Total	3-Ptr											
##	Player		FG-FGA	FG-FGA	FT-FTA	Off	Def	Tot	PF	TP	Α	TO	Blk	Stl	Min
14	Boursiquot, Maxime	f	3-7	0-2	0-0	1	3	4	2	6	1	0	0	0	27
30	Green, Anthony	С	2-2	0-0	0-2	4	2	6	2	4	0	2	1	0	16
02	Brace, Bolden	g	5-10	3-7	0-0	3	5	8	2	13	3	1	1	0	30
04	Pusica, Vasa	g	2-7	1-4	0-0	0	4	4	1	5	0	1	0	1	28
20	Begley, Devon	g	2-11	1-6	3-6	1	1	2	2	8	4	2	1	0	26
00	Cook, Derrick		0-0	0-0	0-0	0	0	0	0	0	0	0	0	0	4
01	Occeus, Shawn		2-5	0-2	0-0	0	0	0	2	4	0	2	0	1	12
03	Strong, Jason		0-1	0-0	0-0	0	0	0	0	0	0	0	0	0	1
11	Miller, Jeremy		0-2	0-2	0-0	1	3	4	1	0	1	1	0	0	11
13	Franklin, Myles		0-0	0-0	0-0	0	0	0	0	0	0	0	0	0	2
22	Gresham, Donnell		5-8	4-6	1-1	0	0	0	1	15	0	0	1	1	21
33	Murphy, Tomas		2-8	0-3	0-0	3	2	5	2	4	2	5	0	0	22
	Team					1	2	3				1			
	Totals		23-61	9-32	4-9	14	22	36	15	59	11	15	4	3	200

FG % 1st Half: 10-31 32.3% 2nd half: 13-30 43.3% Game: 23-61 37.7% 3FG % 1st Half: 4-18 22.2% 2nd half: 5-14 35.7% Game: 9-32 28.1% FT % 1st Half: 0-4 0.0% 2nd half: 4-5 80.0% Game 4-9 44.7%

Deadbal Rebound 2

# **STANFORD 73 ● 3-1**

		· IOtal				Jour	ius							
##	Player	FG-FGA	FG-FGA	FT-FTA	Off	Def	Tot	PF	TP	Α	TO	Blk	Stl	Min
10	Humphrey, Michael f	6-11	2-2	3-3	5	6	11	2	17	1	1	0	1	31
13	Da Silva, Oscar f	2-5	1-2	0-0	2	2	4	3	5	0	0	1	0	26
22	Travis, Reid f	7-14	0-0	2-4	0	4	4	2	16	2	1	0	3	40
01	Davis, Daejon g	4-10	0-1	2-4	0	4	4	4	10	6	5	0	1	27
04	White, Isaac g	5-7	3-3	4-4	0	4	4	0	17	1	1	0	0	35
02	Cartwright, Robert	2-7	0-3	0-0	0	4	4	2	4	4	1	0	2	28
20	Sharma, Josh	2-2	0-0	0-0	1	2	3	0	4	0	1	1	0	11
25	Pagon, Blake	0-0	0-0	0-0	0	0	0	0	0	0	0	0	0	2
	Team				1	1	2				2			
	Totals	28-56	6-11	11-15	9	27	36	13	73	14	12	2	7	200

FG % 1st Half: 14-30 46.7% 2nd half: 14-26 53.8% Game: 28-56 50.0% 3FG % 1st Half: 3-5 60.0% 2nd half: 3-6 50.0% Game: 6-11 54.5% FT % 1st Half: 2-3 66.7% 2nd half: 9-12 75.0% Game: 11-15 73.3%

Officials: Eric Curry, Steve Olson, Glen Mayberry Technical fouls: NORTHEASTERN-None. STANFORD-None. Attendance: 2998

Score by periods	1st	2nd	Total
NORTHEASTERN	24	35	59
STANFORD	33	40	73

Last FG - NU 2nd-04:15, STAN 2nd-01:10. Largest lead - NU by 1 1st-14:26, STAN by 19 2nd-10:43. NU led for 00:34. STAN led for 38:49. Game was tied for 00:37. | In Off | 2nd | Fast | Points | Paint | T/O | Chance | Break | Bench | NU | 28 | 18 | 8 | 2 | 23 | STAN | 38 | 11 | 12 | 0 | 8

Score tied - 0 times.

# #9 NORTH CAROLINA 96, STANFORD 72 NOVEMBER 20, 2017 • MAPLES PAVILION • STANFORD, CALIF.

# #7 FLORIDA 108, STANFORD 87

NOVEMBER 23, 2017 • VETERANS MEMORIAL COLISEUM • PORTLAND, ORE.

Official Basketball Box Score -- Game Totals -- Final Statistics #9 NORTH CAROLINA vs STANFORD 11/20/17 8:30 p.m. at Stanford, Calif. (Maples Pavilion)

#### #9 NORTH CAROLINA 96 • 3-0 Total 3-Ptr

			IULai	J-FU		. rei	Jour	ius							
	Player		FG-FGA	FG-FGA	FT-FTA	Off	Def	Tot	PF	TP	Α	TO	Blk	Stl	Min
15	Garrison Brooks	f	0-1	0-0	0-0	0	3	3	4	0	0	2	0	0	12
32	Luke Maye	f	6-15	0-2	0-2	2	7	9	3	12	5	1	0	0	31
01	Theo Pinson	g	4-8	0-1	1-2	1	4	5	1	9	2	2	0	0	29
02	Joel Berry II	g	10-19	5-11	4-4	1	0	1	2	29	3	2	0	0	30
24	Kenny Williams	g	7-11	6-8	0-0	1	3	4	1	20	3	1	0	1	31
00	Seventh Woods		1-4	0-1	0-0	0	2	2	0	2	1	1	0	1	12
03	Andrew Platek		1-3	0-1	0-0	1	0	1	1	2	0	1	1	1	14
05	Jalek Felton		2-5	0-2	1-2	0	2	2	2	5	1	1	0	1	14
11	Shea Rush		0-0	0-0	0-0	0	1	1	0	0	0	0	0	0	2
21	Sterling Manley		3-4	0-0	1-1	2	3	5	4	7	0	3	0	0	12
22	Walker Miller		0-0	0-0	0-0	0	1	1	0	0	0	0	0	0	2
25	Aaron Rohlman		1-1	0-0	0-0	0	0	0	0	2	0	0	0	0	2
42	Brandon Huffman		2-2	0-0	4-4	1	4	5	4	8	0	0	0	0	9
	Team					1	2	3							
	Totals		37-73	11-26	11-15	10	32	42	22	96	15	14	1	4	200

FG % 1st Half: 18-37 48.6% 2nd half: 19-36 52.8% Game: 37-73 50.7% 3FG % 1st Half: 8-18 44.4% 2nd half: 3-8 37.5% Game: 11-26 42.3% FT % 1st Half: 6-8 75.0% 2nd half: 5-7 71.4% Game: 11-15 73.3%

Total 2-Dtr

#### **STANFORD 72 • 3-2**

		IULai	3-PU		Rei	Jour	ius .							
0.0	Player	FG-FGA	FG-FGA	FT-FTA	Off	Def	Tot	PF	TP	Α	TO	Blk	Stl	Min
10	Humphrey, Michael f	3-8	2-2	2-2	1	3	4	3	10	2	1	0	1	24
13	Da Silva, Oscar f	2-4	1-2	0-1	0	2	2	5	5	1	4	2	0	21
22	Travis, Reid f	8-13	1-3	4-9	1	5	6	3	21	2	3	0	3	34
01	Davis, Daejon g	3-5	0-0	4-6	0	8	8	3	10	3	5	0	1	28
04	White, Isaac g	7-12	3-7	3-4	0	1	1	1	20	0	2	0	0	34
02	Cartwright, Robert	0-5	0-1	2-4	0	4	4	1	2	4	1	0	2	26
05	Pugh, Kodye	0-4	0-3	0-0	0	0	0	2	0	2	3	0	0	14
20	Sharma, Josh	1-4	0-1	2-2	1	1	2	0	4	0	0	2	0	13
25	Pagon, Blake	0-0	0-0	0-0	0	0	0	0	0	0	0	0	0	2
33	Stanback, Trevor	0-1	0-0	0-0	1	1	2	0	0	0	0	0	1	4
	Team				3	0	3							
	Totals	24-56	7-19	17-28	7	25	32	18	72	14	19	4	8	200

FG % 1st Half: 13-28 46.4% 2nd half: 11-28 39.3% Game: 24-56 42.9% 3FG % 1st Half: 4-10 40.0% 2nd half: 31-9 33.3% Game: 7-19 36.8% FT % 1st Half: 6-13 46.2% 2nd half: 11-15 73.3% Game: 7-28 60.7%

Deadball Rebounds 4,3

Officials: David Hall, Randy McCall, Keith Kimble Technical fouls: #9 NORTH CAROLINA-None. STANFORD-Travis, Reid. Attendance: 7233

Score by periods 1st 2nd Total

#9 NORTH CAROLINA 50 46 **96**STANFORD 36 36 **72** Last FG - NC 2nd-00:11, STAN 2nd-03:00. Largest lead - NC by 24 2nd-00:11, STAN by 5 1st-15:49. NC led for 34:57, STAN led for 02:18, Game was tied for 02:35. | In Off 2nd Fast | Points | Paint T/O | Chance Break | Bench | NC | 40 | 25 | 18 | 8 | 26 | 25 | TAN | 28 | 9 | 5 | 8 | 6 |

Score tied - 2 times. Lead changed - 2 times.

Official Basketball Box Score -- Game Totals -- Final Statistics #7 Florida vs STANFORD

11/23/17 at Veterans Memorial Coliseum, Portland, OR

#### #7 Florida 108 • 4-0

		10	tai	3-Ptr		ĸe	Dour	ıas							
**	Player	FG-	FGA	FG-FGA	FT-FTA	Off	Def	Tot	PF	TP	Α	TO	Blk	Stl	Min
25	Stone, Keith	1.	-7	1-1	2-3	0	3	3	1	5	1	0	0	2	20
03	Hudson, Jalen	5	-9	4-7	3-3	0	2	2	2	17	1	1	1	1	25
04	Koulechov, Egor	10	-14	5-5	1-1	0	2	2	2	26	2	0	0	1	23
05	Allen, KeVaughn	2	-4	1-2	4-4	1	3	4	3	9	4	1	1	3	24
11	Chiozza, Chris		-6	2-3	2-2	1	2	3	1	14	11	2	0	4	24
00	Okauru, Mike	6	-7	2-3	1-2	0	2	2	2	15	2	1	1	0	20
01	Johnson, Chase	1.	-4	0-0	2-2	1	1	2	0	4	0	0	1	1	12
12	Gak, Gorjok	0.	-1	0-0	0-0	0	2	2	4	0	0	1	0	0	14
14	Krause, Mak	1.	-2	0-0	1-2	0	0	0	0	3	0	0	0	0	5
21	Bassett, Dontay	1.	-1	0-0	0-0	1	1	2	5	2	1	1	0	1	10
22	Fava, Andrew	0.	-0	0-0	0-0	0	0	0	1	0	0	1	0	0	4
24	Ballard, Deaundrae	6-	10	0-1	1-2	0	0	0	4	13	1	2	0	0	19
	Team					2	3	5				1			
	Totals	38	-65	15-22	17-21	6	21	27	25	108	23	11	4	13	200

FG % 1st Half: 20-32 62.5% 2nd half: 18-33 54.5% Game: 38-65 58.5% 3FG % 1st Half: 13-18 72.2% 2nd half: 2-4 50.0% Game: 15-22 68.2% FT % 1st Half: 5-6 83.3% 2nd half: 12-15 80.0% Game: 17-21 81.0%

STANFORD 87 • 3-3

			To	tal	3-Ptr											
	r gr	Player	FG-	-GA	FG-FGA	FT-FTA	Off	Def	Tot	PF	TP	Α	TO	Blk	Stl	Min
1	.0	Humphrey, Michael f	3-	4	0-0	4-4	0	1	1	4	10	0	2	1	0	18
1	3	Da Silva, Oscar f	2-	5	1-3	2-2	1	4	5	4	7	1	2	1	1	28
2	2	Travis, Reid f	6-	12	1-3	10-11	0	5	5	3	23	1	5	0	1	30
0	1	Davis, Daejon g	4-	5	0-0	1-1	1	2	3	3	9	7	6	0	0	29
0	)4	White, Isaac g	1-	7	1-5	2-2	0	2	2	0	5	1	0	0	0	24
0	12	Cartwright, Robert	6-	10	2-4	3-3	0	2	2	2	17	4	2	0	3	23
0	)5	Pugh, Kodye	1-	1	0-0	1-2	0	1	1	0	3	0	1	0	0	11
1	.5	Herenton, Rodney	0-	0	0-0	2-2	0	0	0	0	2	0	0	0	0	2
2	0.9	Sharma, Josh	3-	5	2-2	1-4	1	5	6	4	9	0	0	0	0	20
2	25	Pagon, Blake	0-	0	0-0	0-1	0	1	1	2	0	1	0	0	0	13
3	3	Stanback, Trevor	1.	1	0-0	0-0	0	0	0	0	2	0	0	0	1	2
		Team					2	0	2							
		Totals	27-	50	7-17	26-32	5	23	28	22	87	15	18	2	6	200

FG % 1st Half: 15-28 53.6% 2nd half: 12-22 54.5% Game: 27-50 54.0% 3FG % 1st Half: 2-7 28.6% 2nd half: 5-10 50.0% Game: 7-17 41.2% FT % 1st Half: 7-9 77.8% 2nd half: 19-23 82.6% Game: 26-32 81.3%

Officials: Tony Padillia, Joe Lindsay, Tony Chiazza Technical fouls: #7 Florida-None. STANFORD-None. Attendance: 7878
Dontay Bassett fouls out with 5:00 left in the 2nd half

Score by periods	1st	2nd	Total
#7 Florida	58	50	108
STANFORD	39	48	87

Last FG - UF 2nd-01:16, STAN 2nd-01:48. Largest lead - UF by 38 2nd-08:28, STAN None. UF led for 39:41. STAN led for 00:00. Game was tied for 00:19.

Points UF STAN

# **OHIO STATE 79, STANFORD 71**

# NOVEMBER 24, 2017 • MODA CENTER • PORTLAND, ORE.

Official Basketball Box Score -- Game Totals -- Final Statistics STANFORD vs Ohio State 11/24/17 6:10 p.m. at Moda Center, Portland, Ore.

#### STANFORD 71 • 3-4

			Total	3-Ptr		Re	boun	ds							
##	Player		FG-FGA	FG-FGA	FT-FTA	Off	Def	Tot	PF	TP	Α	TO	Blk	Stl	Min
10	Humphrey, Michael	f	3-11	1-2	2-2	1	8	9	5	9	0	1	0	3	31
13	Da Silva, Oscar	f	5-7	2-2	2-2	2	1	3	3	14	2	1	1	2	37
22	Travis, Reid	f	4-13	0-2	6-9	2	4	6	5	14	2	3	0	1	31
01	Davis, Daejon	g	5-11	0-2	5-10	0	4	4	5	15	3	3	1	0	26
03	White, Isaac	g	2-8	1-6	4-4	0	1	1	2	9	0	4	0	0	33
02	Cartwright, Robert		3-10	2-7	0-0	0	1	1	2	8	1	1	0	0	24
05	Pugh, Kodye		0-1	0-0	0-1	1	0	1	1	0	3	0	0	0	6
20	Sharma, Josh		0-0	0-0	2-2	1	2	3	2	2	0	0	2	0	9
25	Pagon, Blake		0-0	0-0	0-0	0	0	0	0	0	0	0	0	0	3
	Team					6	4	10							
	Totals		22-61	6-21	21-30	13	25	38	25	71	11	13	4	6	200
3FG	6 % 1st Half: 10-27 37.0% 6 % 1st Half: 5-11 45.5% 7 % 1st Half: 7-9 77.8%	2nc	I half: 12 I half: 1- I half: 14	10 10.0	% Gan	ne:	22-61 6-21 21-30	28	.1% .6% .0%						Deadba eboun 5

# Ohio State 79 • 5-1

##	Player	FG-FGA	FG-FGA	FT-FTA	Off	Def	Tot	PF	TP	Α	то	Blk	Stl	Min
01	Tate, Jae'Sean f	5-12	0-1	4-5	3	7	10	5	14	3	2	0	0	34
33	Bates-Diop, Keita f	6-13	4-7	2-2	1	10	11	3	18	0	2	2	2	37
34	Wesson, Kaleb f	3-7	0-1	4-6	1	2	3	5	10	1	1	0	0	21
02	Jallow, Musa g	1-7	0-1	0-0	0	0	0	4	2	2	4	0	0	24
03	Jackson, C.J. g	7-14	4-6	5-6	2	4	6	4	23	3	1	1	1	36
00	Potter, Micah	1-1	0-0	0-0	2	0	2	0	2	1	1	0	0	6
13	Dakich, Andrew	1-1	0-0	4-4	1	3	4	0	6	2	2	0	0	20
15	Williams, Kam	0-4	0-3	0-0	0	0	0	1	0	1	0	0	0	12
24	Wesson, Andre	1-2	1-2	1-2	1	0	1	3	4	0	1	0	0	10
	Team				2	4	6							
	Totals	25-61	9-21	20-25	13	30	43	25	79	13	14	3	3	200

Rebounds

Total 3-Ptr

Officials: Brian Dorsey, Ted Valentine, Deldre Carr Technical fouls: STANFORD-None. Ohio State-None. Attendance: 14274 PK80 Session 7

Score by periods	1st	2nd	Total
STANFORD	32	39	71
Ohio State	32	47	79

Last FG - STAN 2nd-00:06, OSU 2nd-04:13. Largest lead - STAN by 10 1st-02:51, OSU by 10 2nd-14:00. STAN led for 12:57. OSU led for 23:32. Game was tied for 03:27.

Off 2nd Fast T/O Chance Break Bench 8 16 4 10 14 14 4 12

# PORTLAND STATE 87, STANFORD 78

Rebounds

Rebounds

NOVEMBER 26, 2017 • VETERANS MEMORIAL COLISEUM • PORTLAND, ORE.

Official Basketball Box Score -- Game Totals -- Final Statistics Portland State vs STANFORD L1/26/17 6:30 PM at Portland, Ore. (Memorial Coliseum)

Total 3-Ptr

Total 3-Ptr

## Portland State 87 • 5-2

##	Player		FG-FGA	FG-FGA	FT-FTA	Off	Def	Tot	PF	TP	Α	TO	Blk	Stl	Min
01	HOLLINS, Brandon	f	0-2	0-0	0-0	2	0	2	1	0	0	1	0	0	13
14	EDWARDS, Ryan	С	1-6	0-1	2-2	0	3	3	2	4	1	1	4	0	21
00	CANDA, Bryce	g	6-15	1-6	4-6	1	3	4	2	17	1	1	1	4	39
03	NORTH, Deontae	g	6-19	1-6	9-10	3	4	7	2	22	1	2	1	3	36
11	STRICKLAND, Deante	g	2-3	2-3	0-0	0	2	2	1	6	1	1	0	1	15
02	MAYHEW, Michael		3-6	2-4	4-4	1	1	2	4	12	0	2	0	5	20
04	RUMEL, Brendan		0-1	0-0	3-4	2	0	2	0	3	0	0	0	1	2
05	FARRIS, Traylin		3-9	0-0	2-4	4	1	5	4	8	0	0	1	1	17
13	ORME, Jamie		1-1	0-0	0-0	2	1	3	4	2	1	0	0	0	6
23	WOODS, Holland		4-8	2-4	3-3	1	0	1	2	13	1	2	0	3	31
	Team					1	1	2							
	Totals		26-70	8-24	27-33	17	16	33	22	87	6	10	7	18	200

FG % 1st Half: 12-39 30.8% 2nd half: 14-31 45.2% 3FG % 1st Half: 1-9 11.1% 2nd half: 7-15 46.7% FT % 1st Half: 10-12 83.3% 2nd half: 17-21 81.0% Game: 26-70 37.1% Game: 8-24 33.3% Game: 27-33 81.8%

# STANFORD 78 • 3-5

##	Player		FG-FGA	FG-FGA	FT-FTA	Off	Def	Tot	PF	TP	Α	TO	Blk	Stl	Min
10	Humphrey, Michael	f	3-6	0-0	0-0	1	4	5	4	6	1	4	0	0	20
13	Da Silva, Oscar	f	2-5	0-0	0-1	2	6	8	5	4	1	3	1	0	33
22	Travis, Reid	f	10-18	0-0	8-11	6	8	14	3	28	1	4	0	0	34
01	Davis, Daejon	g	2-5	1-2	3-6	1	3	4	1	8	5	11	1	0	32
03	White, Isaac	g	3-8	3-7	2-2	0	4	4	2	11	1	2	0	2	22
02	Cartwright, Robert		7-10	3-4	2-2	0	0	0	4	19	2	2	1	1	25
15	Herenton, Rodney		0-0	0-0	0-0	0	0	0	0	0	0	0	0	0	1
20	Sharma, Josh		1-1	0-0	0-0	1	3	4	5	2	0	2	2	0	15
25	Pagon, Blake		0-1	0-1	0-0	0	2	2	1	0	1	0	0	0	18
33	Stanback, Trevor		0-0	0-0	0-0	0	0	0	0	0	0	0	0	0	0+
	Team					2	0	2							
	Totals		28-54	7-14	15-22	13	30	43	25	78	12	28	5	3	200

Deadball Rebounds 2,1

Officials: Anthony Jordan, Joe Lindsay, Byron Jarrett echnical fouls: Portland State-None. STANFORD-None. httendance: 2771

Score by periods	1st	2nd	Total
Portland State	35	52	87
STANFORD	44	34	78

ast FG - PSU 2nd-01:48, STAN 2nd-00:17. argest lead - PSU by 17 2nd-01:48, STAN by 14 1st-02:47. 'SU led for 12:13. STAN led for 23:59. Game was tied for 03:26.

T/O Chance Break Bench 40 13 6 38 19 19 0 21

Score tied - 2 times. Lead changed - 4 times.

# STANFORD 70, MONTANA 54 NOVEMBER 29, 2017 • MAPLES PAVILION • STANFORD, CALIF.

# LONG BEACH STATE 76, STANFORD 68 DECEMBER 3, 2017 • WALTER PYRAMID • LONG BEACH, CALIF.

Official Baskethall Box Score -- Game Totals -- Final Statistics MONTANA vs STANFORD

11/29/17 7:00 p.m. at Stanford, Calif. (Maples Pavilion)

#### MONTANA 54 • 4-3

			Total	3-Ptr		Ret	oun	ds							
##	Player		FG-FGA	FG-FGA	FT-FTA	Off	Def	Tot	PF	TP	Α	TO	Blk	Stl	Min
15	AKOH, Jamar	f	3-6	0-0	0-1	3	4	7	4	6	1	1	0	0	21
20	KRSLOVIC, Fabijan	f	0-3	0-0	0-0	2	4	6	4	0	1	0	2	2	27
00	OGUINE, Michael	g	6-15	1-5	6-6	4	2	6	4	19	1	4	2	1	33
14	RORIE, Ahmaad	g	1-12	0-7	2-2	0	4	4	3	4	3	1	0	0	31
24	MOOREHEAD, Bobby	g	6-17	3-10	1-1	3	2	5	2	16	1	2	0	3	35
01	FALLS, Timmy		0-2	0-2	1-2	0	0	0	0	1	0	0	0	0	11
04	PRIDGETT, Sayeed		2-8	0-1	2-5	0	2	2	4	6	0	0	1	0	25
05	NICHOLAS, Karl		1-2	0-0	0-0	1	2	3	3	2	0	1	0	0	12
40	BESOVIC, Admir		0-0	0-0	0-0	1	0	1	3	0	0	1	0	0	5
	Team					0	0	0				1			
	Totals		19-65	4-25	12-17	14	20	34	27	54	7	11	5	6	200

FG % 1st Half: 9-30 30.0% 2nd half: 10-35 28.6% 3FG % 1st Half: 2-9 22.2% 2nd half: 2-16 12.5% FT % 1st Half: 5-6 83.3% 2nd half: 7-11 63.6% Game: 19-65 29.2% Deadball Rebounds Game: 4-25 16.0% Game: 12-17 70.6% 0,1

Rebounds

#### STANFORD 70 • 4-5

		· IOCUI				Jour	us.							
##	Player	FG-FGA	FG-FGA	FT-FTA	Off	Def	Tot	PF	TP	Α	TO	Blk	Stl	Min
10	Humphrey, Michael f	3-6	0-0	6-8	3	9	12	2	12	0	0	1	0	27
13	Da Silva, Oscar f	0-3	0-0	0-0	1	1	2	2	0	1	4	0	0	20
22	Travis, Reid f	8-16	0-1	4-8	1	8	9	3	20	0	3	0	1	39
01	Davis, Daejon g	5-8	1-3	6-6	1	4	5	1	17	4	5	0	0	38
02	Cartwright, Robert g	3-7	1-2	4-4	1	1	2	0	11	5	1	0	1	33
04	White, Isaac	1-6	1-5	1-1	0	1	1	1	4	0	1	0	0	11
20	Sharma, Josh	1-2	0-0	4-6	2	5	7	2	6	0	2	4	2	13
25	Pagon, Blake	0-0	0-0	0-0	0	4	4	3	0	2	2	0	1	19
	Team				2	3	5							
	Totals	21-48	3-11	25-33	11	36	47	14	70	12	18	5	5	200

FG % 1st Half: 11-26 42.3% 2nd half: 10-22 45.5% Game: 21-48 43.8% 3FG % 1st Half: 0-4 0.0% 2nd half: 3-7 42.9% Game: 3-11 27.3% FT % 1st Half: 8-13 61.5% 2nd half: 17-20 85.0% Game: 25-33 75.8%

Total 3-Ptr

Officials: Michael Greenstein, Michael Irving, Deron White Technical fouls: MONTANA-None. STANFORD-None. Attendance: 3145

Score by periods	1st	2nd	Total
MONTANA	25	29	54
STANFORD	30	40	70

Last FG - UM 2nd-03:46, STAN 2nd-00:10. Largest lead - UM by 6 2nd-09:56, STAN by 16 2nd-00:10. UM led for 07:50. STAN led for 25:04. Game was tied for 07:05.

Points T/O Chance Break Bench 21 14 0 9 6 9 0 10 UM STAN

Deadball Rebounds 3,1

Official Basketball Box Score -- Game Totals -- Final Statistics STANFORD vs Long Beach State 12/3/17 2:00 p.m. at Long Beach, Calif. (Walter Pyramid)

#### STANFORD 68 • 4-6

		. I ULAI	3=PU		. Rei	Douil	ius							
##	Player	FG-FGA	FG-FGA	FT-FTA	Off	Def	Tot	PF	TP	Α	TO	Blk	Stl	Min
10	Humphrey, Michael f	6-11	1-3	0-0	1	5	6	4	13	0	1	0	0	22
13	Da Silva, Oscar f	1-1	0-0	0-1	2	3	5	1	2	1	4	0	2	29
22	Travis, Reid f	10-19	0-2	6-7	6	5	11	3	26	2	3	0	1	39
02	Cartwright, Robert g	3-10	0-3	0-0	0	2	2	2	6	6	4	0	0	40
04	White, Isaac g	6-11	5-10	0-2	0	1	1	1	17	1	1	0	0	38
20	Sharma, Josh	2-4	0-0	0-0	2	4	6	2	4	1	2	1	2	18
25	Pagon, Blake	0-1	0-1	0-0	0	2	2	2	0	1	1	0	0	14
	Team				2	2	4				1			
	Totals	28-57	6-19	6-10	13	24	37	15	68	12	17	1	5	200

FG % 1st Half: 12-29 41.4% 2nd half: 16-28 57.1% 3FG % 1st Half: 3-13 23.1% 2nd half: 3-6 50.0% FT % 1st Half: 2-3 66.7% 2nd half: 4-7 57.1% Game: 28-57 49.1% Game: 6-19 31.6% Game: 6-10 60.0% Deadball Rebounds

Rehounds

#### Long Beach State 76 • 4-6

l .		. I Otal	J-F CI			Journ	us .							
##	Player	FG-FGA	FG-FGA	FT-FTA	Off	Def	Tot	PF	TP	Α	TO	Blk	Stl	Min
00	Levin, Gabe f	3-5	0-1	7-9	1	3	4	2	13	4	1	0	1	27
05	Riggins, Mason f	4-5	0-0	0-1	0	4	4	2	8	0	0	4	0	23
10	Alberts, Bryan g	6-15	3-8	0-0	1	0	1	0	15	1	0	1	1	37
11	Griffin, Jordan g	8-15	5-9	0-0	0	3	3	0	21	1	1	0	0	34
15	Booker, Deishuan g	4-5	2-3	3-4	0	5	5	4	13	8	2	0	1	38
03	Roberts, Jordan	1-1	0-0	0-0	0	0	0	0	2	0	1	0	1	3
04	Yussuf, Temidayo	1-5	0-0	0-0	2	2	4	3	2	2	2	1	3	17
14	Byers, KJ	1-2	0-1	0-2	2	0	2	0	2	0	2	0	1	11
23	Maxhuni, Edon	0-2	0-0	0-0	0	0	0	1	0	0	1	0	0	10
	Team				1	0	1							
	Totals	28-55	10-22	10-16	7	17	24	12	76	16	10	6	8	200

Total 3-Ptr

FG % 1st Half: 11-27 40.7% 2nd half: 17-28 60.7% 3FG % 1st Half: 3-11 27.3% 2nd half: 7-11 63.6% FT % 1st Half: 2-4 50.0% 2nd half: 8-12 66.7%

Officials: Randall McCall, Tony Padilla, Robert Lehigh Technical fouls: STANFORD-None. Long Beach State-Booker, Deishuan. Attendance: 2564

Score by periods	1st	2nd	Total
STANFORD	29	39	68
Long Beach State	27	49	76

Last FG - STAN 2nd-00:09, LBSU 2nd-01:13. Largest lead - STAN by 5 1st-06:32, LBSU by 11 2nd-00:20. STAN led for 19:42. LBSU led for 12:04. Game was tied for 08:14.

Score tied - 12 times. Lead changed - 12 times.

# STANFORD 75, DENVER 62 DECEMBER 15, 2017 • MAPLES PAVILION • STANFORD, CALIF.

Rebounds

Official Basketball Box Score -- Game Totals -- Final Statistics DENVER vs STANFORD 12/15/17 7:00 p.m. at Stanford, Calif. (Maples Pavilion)

Total 3-Ptr

### **DENVER 62 • 5-7**

##	Player		FG-FGA	FG-FGA	FT-FTA	Off	Def	Tot	PF	TP	Α	то	Blk	Stl	Min
11	Jake Krafka	f	1-4	1-2	0-0	0	1	1	5	3	0	1	1	0	15
44	Daniel Amigo	С	7-11	3-3	1-2	2	2	4	4	18	1	6	0	0	27
00	Ade Murkey	g	0-2	0-0	0-0	0	0	0	1	0	0	1	0	0	8
02	Joe Rosga	g	3-9	2-6	4-5	0	5	5	2	12	5	4	0	0	37
05	Jake Pemberton	g	5-13	2-5	1-3	0	6	6	2	13	3	1	0	3	38
10	Jake Holtzmann		0-2	0-1	0-0	1	1	2	0	0	1	1	0	1	16
12	Luke Neff		0-1	0-1	0-0	0	0	0	0	0	0	0	0	0	3
15	Thomas Neff		3-5	1-2	0-0	0	2	2	0	7	4	0	0	1	19
24	Christian Mackey		3-3	0-0	1-2	4	1	5	3	7	1	3	0	0	11
30	Donoven Carlisle		1-2	0-0	0-0	2	0	2	2	2	0	2	0	0	18
32	Abiola Akintola		0-0	0-0	0-2	0	1	1	0	0	0	0	0	0	8
	Team					1	0	1				1			
	Totals		23-52	9-20	7-14	10	19	29	19	62	15	20	1	5	200
												Deadball ebounds 4,3			

# **STANFORD 75 • 5-6**

			Total	3-Ptr											
##	Player		FG-FGA	FG-FGA	FT-FTA	Off	Def	Tot	PF	TP	Α	TO	Blk	Stl	Min
05	Pugh, Kodye	f	0-4	0-2	1-2	0	0	0	1	1	0	0	0	0	16
10	Humphrey, Michael	f	3-3	3-3	2-5	1	8	9	3	11	0	3	1	1	32
22	Travis, Reid	f	8-11	1-4	3-6	1	1	2	3	20	2	2	0	1	29
01	Davis, Daejon	g	7-10	3-5	3-5	1	4	5	2	20	5	4	0	5	37
02	Cartwright, Robert	9	1-6	1-5	0-0	0	5	5	1	3	5	0	0	0	24
04	White, Isaac		6-14	4-12	1-2	0	0	0	3	17	1	3	0	1	29
13	Da Silva, Oscar		1-2	1-1	0-0	3	3	6	2	3	2	1	1	1	22
20	Sharma, Josh		0-1	0-0	0-0	0	1	1	1	0	0	1	1	0	8
25	Pagon, Blake		0-0	0-0	0-0	0	0	0	0	0	1	1	0	0	3
	Team					2	0	2							
	Totals	T	26-51	13-32	10-20	8	22	30	16	75	16	15	3	9	200

FG % 1st Half: 13-27 48.1% 2nd half: 13-24 54.2% Game: 26-51 51.0% 3FG % 1st Half: 9-19 47.4% 2nd half: 4-13 30.8% Game: 13-32 40.6% FT % 1st Half: 2-3 66.7% 2nd half: 8-17 47.1% Game: 10-20 50.0%

Officials: Bob Staffen, Eric Curry, Kipp Kissinger Technical fouls: DENVER-None. STANFORD-None. Attendance: 3303

Score by periods	1st	2nd	Total
DENVER	28	34	62
STANFORD	37	38	75

Last FG - DENMBB 2nd-00:41, STAN 2nd-01:59. Largest lead - DENMBB None, STAN by 16 1st-11:46. DENMBB led for 00:00. STAN led for 39:41. Game was tied for 00:19.

Off T/O 15 25 2nd Chance 10 10

Score tied - 0 times. Lead changed - 0 times.

# STANFORD 71, SAN FRANCISCO 59 DECEMBER 17, 2017 • MAPLES PAVILION • STANFORD, CALIF.

Official Basketball Box Score -- Game Totals -- Final Statistics SAN FRANCISCO vs STANFORD 12/17/17 3:00 p.m. at Stanford, Calif. (Maples Pavilion)

#### SAN FRANCISCO 59 • 6-4

			Total	3-F LI		IVE	Jour	ius .							
##	Player		FG-FGA	FG-FGA	FT-FTA	Off	Def	Tot	PF	TP	Α	TO	Blk	Stl	Min
10	McCARTHY, Matt	f	2-4	1-1	3-4	1	1	2	4	8	1	2	0	0	16
11	RAITANEN, Remu	f	3-6	1-3	1-2	0	1	1	1	8	1	0	0	1	17
22	FOSTER, Chase	f	5-14	4-9	0-0	5	2	7	3	14	2	1	0	1	34
01	BOUYEA, Jamaree	g	0-1	0-0	0-0	0	2	2	0	0	1	1	1	0	16
25	RATINHO, Jordan	g	1-12	0-9	4-4	1	1	2	1	6	0	1	0	1	26
00	BOUM, Souley		2-6	2-2	8-8	1	3	4	1	14	1	2	0	3	18
02	FERRARI, Frankie		0-6	0-5	2-2	0	2	2	0	2	3	0	0	0	21
05	LULL, Jimbo		1-1	0-0	0-0	0	0	0	0	2	0	1	1	0	5
15	RENFRO, Nate		0-1	0-0	0-0	0	1	1	0	0	0	0	0	1	7
31	POULSEN, Erik		1-4	0-0	1-2	1	0	1	1	3	0	0	0	0	9
34	JURKATAMM, Taavi		1-3	0-1	0-0	1	1	2	4	2	3	0	1	0	26
44	LOEW, Nick		0-0	0-0	0-0	0	0	0	1	0	0	0	0	0	2
45	DJORDJEVIC, Mladen		0-1	0-0	0-0	0	0	0	0	0	0	0	0	0	3
	Team					1	2	3				1			
	Totals		16-59	8-30	19-22	11	16	27	16	59	12	9	3	7	200

FG % 1st Half: 5-26 19.2% 2nd half: 11-33 33.3% Game: 16-59 27.1% 3FG % 1st Half: 1-10 10.0% 2nd half: 7-20 35.0% Game: 8-30 26.7% FT % 1st Half: 10-12 83.3% 2nd half: 9-10 90.0% Game: 19-22 86.4%

#### STANFORD 71 • 6-6

		lotal	tal 3-Ptr Rebounds											
##	Player	FG-FGA	FG-FGA	FT-FTA	Off	Def	Tot	PF	TP	Α	TO	Blk	Stl	Min
10	Humphrey, Michael f	3-5	0-1	3-3	2	7	9	3	9	3	3	2	0	26
13	Da Silva, Oscar f	2-4	1-2	2-2	2	4	6	2	7	1	1	1	0	29
22	Travis, Reid f	11-18	2-3	5-6	1	7	8	1	29	0	1	0	0	33
01	Davis, Daejon g	1-3	0-1	0-0	0	2	2	4	2	2	8	0	0	15
02	Cartwright, Robert g	0-5	0-4	3-4	1	3	4	2	3	4	2	0	0	36
04	White, Isaac	2-6	0-3	0-0	0	5	5	2	4	1	2	0	1	28
05	Pugh, Kodye	2-3	0-1	0-0	0	0	0	1	4	0	2	0	0	15
20	Sharma, Josh	5-6	2-3	1-1	1	4	5	4	13	0	1	0	1	16
25	Pagon, Blake	0-0	0-0	0-0	0	0	0	0	0	0	0	0	0	2
	Team				2	0	2							
	Totals	26-50	5-18	14-16	9	32	41	19	71	11	20	3	2	200

FG % 1st Half: 16-31 51.6% 2nd half: 10-19 52.6% Game: 26-50 52.0% FG % 1st Half: 3-11 27.3% 2nd half: 2-7 28.6% Game: 5-18 27.8% FT % 1st Half: 3-4 75.0% 2nd half: 11-12 91.7% Game: 14-16 87.5%

Officials: Mike Scyphers, Gregory Nixon, Kelly Pfeifer Technical fouls: SAN FRANCISCO-None. STANFORD-None. Attendance: 4031

Score by periods	1st	2nd	Total
SAN FRANCISCO	21	38	59
STANFORD	38	33	71

Last FG - USF 2nd-01:07, STAN 2nd-02:40. Largest lead - USF by 3 1st-13:34, STAN by 25 2nd-15:08. USF led for 06:00. STAN led for 32:27. Game was tied for 01:33.

Score tied - 4 times. Lead changed - 12 times.

1,2

# NO. 14 KANSAS 75, STANFORD 54 DECEMBER 21, 2017 • GOLDEN 1 CENTER • SACRAMENTO, CALIF.

# CALIFORNIA 77, STANFORD 74 DECEMBER 30, 2017 • MAPLES PAVILION • STANFORD, CALIF.

Official Basketball Box Score -- Game Totals -- Final Statistics Kansas vs STANFORD 12/21/17 8:00 p.m. at Sacramento, Calif. (Golden 1 Center)

#### Kansas 75 • 10-2

		TOLAI	3-Ptr	Ret	Jouri	ius .								
##	Player	FG-FGA	FG-FGA	FT-FTA	Off	Def	Tot	PF	TP	Α	TO	Blk	StI	Min
35	Azubuike, Udoka	12-15	0-0	0-2	4	3	7	3	24	1	2	2	0	26
02	Vick, Lagerald	5-7	2-2	1-1	0	4	4	4	13	2	0	0	1	24
04	Graham, Devonte'	4-12	3-6	3-4	0	3	3	1	14	6	2	0	2	36
10	Mykhailiuk, Svi	7-16	0-5	0-0	1	6	7	0	14	2	1	1	1	37
14	Newman, Malik	3-7	1-3	0-0	1	6	7	1	7	2	0	0	1	32
00	Garrett, Marcus	0-1	0-1	1-3	0	2	2	3	1	1	1	0	2	23
03	Cunliffe, Sam	1-2	0-0	0-0	0	1	1	2	2	1	1	0	0	9
44	Lightfoot, Mitch	0-1	0-1	0-0	2	0	2	4	0	0	3	1	1	13
	Team				1	3	4				1			
	Totals	32-61	6-18	5-10	9	28	37	18	75	15	11	4	8	200

FG % 1st Half: 20-32 62.5% 2nd half: 12-29 41.4% Game: 32-61 52.5% 3FG % 1st Half: 6-13 46.2% 2nd half: 0-5 0.0% Game: 6-18 33.3% FT % 1st Half: 1-1 100.0 2nd half: 4-9 44.4% Game: 5-10 50.0% Deadball Rebounds

#### STANFORD 54 • 6-7

		To	otal	3-Ptr		Rel	boun	ds							
##	Player	FG-	FGA	FG-FGA	FT-FTA	Off	Def	Tot	PF	TP	Α	TO	Blk	StI	Min
10	Humphrey, Michael f	9-	-17	2-6	0-0	2	5	7	2	20	0	2	1	1	31
13	Da Silva, Oscar	0	-3	0-0	1-2	1	6	7	2	1	2	0	1	1	23
22	Travis, Reid	5-	-12	1-3	1-3	1	3	4	4	12	1	2	0	0	39
01	Davis, Daejon	1	-6	0-0	0-0	3	1	4	1	2	2	4	0	0	20
02	Cartwright, Robert	3	-7	1-3	0-0	3	3	6	2	7	4	5	0	1	33
00	Okpala, Kezie	2	-8	1-2	1-2	0	2	2	3	6	0	0	1	2	28
04	White, Isaac	1	-6	1-5	2-2	0	2	2	0	5	2	1	0	0	19
20	Sharma, Josh	0	-2	0-1	1-2	2	1	3	0	1	0	0	0	0	7
	Team					3	1	4							
	Totals	21	-61	6-20	6-11	15	24	39	14	54	11	14	3	5	200

FG % 1st Half: 12-31 38.7% 2nd half: 9-30 30.0% Game: 21-61 34.4% 3FG % 1st Half: 4-12 33.3% 2nd half: 2-8 25.0% Game: 6-20 30.0% FT% 1st Half: 1-3 33.3% 2nd half: 5-8 62.5% Game: 6-11 54.5%

Officials: Tony Padilla, John Higgins, Mike Greenstein Technical fouls: Kansas-None. STANFORD-Humphrey, Michael. Attendance: 7880

Score by periods	1st	2nd	Total
Kansas	47	28	75
STANFORD	29	25	54

Last FG - KU 2nd-00:46, STAN 2nd-01:10. Largest lead - KU by 21 2nd-01:50, STAN by 2 1st-16:57. KU led for 37:55. STAN led for 00:59. Game was tied for 01:06.

	In	Off	2nd	Fast	
Points	Paint	T/O	Chance	Break	Bench
KU	48	15	6	8	3
STAN	20	9	5	6	12

Score tied - 2 times. Lead changed - 6 times.

Deadball

Official Basketball Box Score -- Game Totals -- Final Statistics CALIFORNIA vs STANFORD
12/30/17 7:00 p.m. at Stanford, Calif. (Maples Pavilion)

# CALIFORNIA 77 • 7-7, 1-0

			Total	3-Ptr		Ret	ooun	ds							
**	Player		FG-FGA	FG-FGA	FT-FTA	Off	Def	Tot	PF	TP	Α	TO	Blk	Stl	Min
10	Sueing, Justice	f	7-14	0-3	4-4	3	3	6	2	18	2	0	1	0	32
24	Lee, Marcus	f	9-11	0-0	1-5	1	6	7	4	19	1	4	2	0	28
01	McNeill, Darius	g	5-11	3-6	0-0	0	2	2	5	13	1	2	0	3	33
14	Coleman, Don	g	5-16	1-3	4-4	2	4	6	0	15	3	1	0	2	39
21	Hamilton, Nick	g	0-1	0-1	0-2	0	1	1	1	0	1	0	0	1	14
02	Harris-Dyson, Juhwan		0-1	0-0	0-2	0	1	1	0	0	0	1	0	0	5
12	McCullough, Austin		0-0	0-0	0-0	0	0	0	0	0	0	0	0	0	2
15	Davis, Roman		1-3	0-0	1-2	2	1	3	2	3	1	0	0	0	9
22	Okoroh, Kingsley		2-4	0-0	0-1	2	4	6	4	4	1	1	2	0	20
25	Winston, Deschon		0-0	0-0	0-0	0	0	0	0	0	0	0	0	0	3
34	Anticevich, Grant		2-4	1-2	0-0	0	1	1	4	5	0	0	0	0	10
42	Welle, Cole		0-1	0-0	0-0	0	0	0	2	0	0	0	0	0	5
	Team					2	1	3				1			
	Totals		31-66	5-15	10-20	12	24	36	24	77	10	10	5	6	200

FG % 1st Half: 9-30 30.0% 2nd half: 22-36 61.1% Game: 31-66 47.0% 3FG % 1st Half: 1-6 16.7% 2nd half: 4-9 44.4% Game: 5-15 33.3% FT % 1st Half: 5-10 50.0% Cand half: 5-10 50.0% Game: 10-20 50.0%

#### STANFORD 74 • 6-8, 0-1

		TOLAI	J-Ft1		I/C	Journ	ius							
##	Player	FG-FGA	FG-FGA	FT-FTA	Off	Def	Tot	PF	TP	Α	TO	Blk	Stl	Min
00	Okpala, Kezie f	3-9	0-1	5-12	1	2	3	2	11	3	2	1	1	37
10	Humphrey, Michael f	7-10	0-1	1-3	2	11	13	5	15	0	1	1	0	28
22	Travis, Reid f	6-13	0-1	3-6	3	5	8	4	15	1	2	0	0	29
01	Davis, Daejon g	1-1	1-1	0-0	0	0	0	3	3	3	2	0	0	24
11	Pickens, Dorian g	3-11	2-6	5-6	1	1	2	3	13	2	2	1	1	31
02	Cartwright, Robert	1-3	1-2	1-2	0	1	1	0	4	3	1	0	0	17
04	White, Isaac	0-2	0-2	0-0	0	1	1	0	0	0	1	0	0	7
05	Pugh, Kodye	0-0	0-0	0-0	1	0	1	0	0	0	0	0	0	2
13	Da Silva, Oscar	1-3	1-3	1-2	0	2	2	2	4	4	1	0	0	14
20	Sharma, Josh	4-7	0-0	1-2	5	2	7	4	9	0	0	1	1	11
	Team				0	1	1							
	Totals	26-59	5-17	17-33	13	26	39	23	74	16	12	4	3	200

FG % 1st Half: 13-27 48.1% 2nd half: 13-32 40.6% Game: 26-59 44.1% 3FG % 1st Half: 3-11 27.3% 2nd half: 2-6 33.3% Game: 5-17 29.4% FT% 1st Half: 8-16 50.0% 2nd half: 9-17 5:29% Game: 17-33 51.5%

Deadball Rebounds 8,2

Officials: Tony Padilla, Keith Kimble, Michael Greenstein Technical fouls: CALIFORNIA-McNeill, Darius. STANFORD-None. Attendance: 4293

Score by periods	1st	2nd	Total
CALIFORNIA	24	53	77
STANFORD	37	37	74

Last FG - CAL 2nd-00:29, STAN 2nd-01:58. Largest lead - CAL by 4 1st-18:35, STAN by 17 1st-02:07. CAL led for 01:59. STAN led for 37:15. Game was tied for 00:46.

Off 2nd Fast T/O Chance Break Bench 16 14 6 12 10 17 0 17

Score tied - 1 time. Lead changed - 2 times

# STANFORD 107, UCLA 99 (2OT) JANUARY 4, 2018 • MAPLES PAVILION • STANFORD, CALIF.

### Official Basketball Box Score -- Game Totals -- Final Statistics UCLA vs STANFORD

1/4/18 7:15 p.m. at Stanford, Calif. (Maples Pavilion)

#### UCI A 99 ● 11-4, 2-1

			Total	3-Ptr		Rel	oour	ıds .							
##	Player		FG-FGA	FG-FGA	FT-FTA	Off	Def	Tot	PF	TP	Α	TO	Blk	Stl	Min
14	Goloman, Gyorgy	f	4-7	2-4	4-7	1	1	2	5	14	0	1	1	2	27
40	Welsh, Thomas	С	3-7	1-4	1-3	1	9	10	5	8	1	2	1	2	23
03	Holiday, Aaron	g	10-21	3-7	8-11	1	0	1	3	31	3	1	0	3	48
13	Wilkes, Kris	g	8-15	2-5	0-0	0	3	3	5	18	2	1	0	0	34
23	Ali, Prince	g	5-9	2-3	4-8	3	1	4	4	16	0	0	0	0	34
00	Olesinski, Alex		1-5	0-3	1-2	3	5	8	3	3	1	0	1	0	31
04	Hands, Jaylen		3-10	0-5	1-4	0	4	4	3	7	3	2	0	0	34
05	Smith, Chris		1-3	0-2	0-0	1	3	4	1	2	0	1	0	0	15
34	Okwarabizie, Ikenna		0-0	0-0	0-0	0	2	2	0	0	0	1	0	0	4
	Team					1	3	4							
	Totals		35-77	10-33	19-35	11	31	42	29	99	10	9	3	7	250

FG % 1st Half: 16-35 45.7% 2nd half: 16-29 55.2% OT: 3-13 23.1% Game: 35-77 45.5% Deadball 3FG % 1st Half: 3-12 25.0% 2nd half: 6-13 46.2% OT: 1-8 12.5% Game: 10-33 30.3% Rebounds FT % 1st Half: 6-8 75.0% 2nd half: 6-16 37.5% OT: 7-11 63.6% Game: 19-35 54.3% 5

## STANFORD 107 • 7-8, 1-1

		lotal	3-Ptr		Ret	ooun	ıds į							
##	Player	FG-FGA	FG-FGA	FT-FTA	Off	Def	Tot	PF	TP	Α	TO	Blk	Stl	Min
00	Okpala, Kezie f	5-16	0-2	3-6	2	2	4	5	13	1	0	0	0	34
10	Humphrey, Michael f	5-9	1-3	3-3	2	5	7	5	14	0	1	3	0	33
22	Travis, Reid f	6-10	1-1	5-5	3	8	11	5	18	0	3	0	0	26
01	Davis, Daejon g	8-11	1-2	5-8	1	4	5	3	22	7	2	1	0	45
11	Pickens, Dorian g	8-18	6-11	4-5	0	10	10	1	26	2	3	0	2	44
04	White, Isaac	0-1	0-1	2-4	1	1	2	1	2	1	0	0	0	16
05	Pugh, Kodye	0-0	0-0	0-0	0	1	1	0	0	0	0	0	0	0+
13	Da Silva, Oscar	4-5	0-1	0-0	0	5	5	2	8	6	2	1	0	36
20	Sharma, Josh	2-4	0-0	0-1	2	1	3	4	4	0	2	1	0	16
	Team				0	5	5							
	Totals	38-74	9-21	22-32	11	42	53	26	107	17	13	6	2	250

FG % 1st Half: 14-33 42.4% 2nd half: 18-30 60.0% OT: 6-11 54.5% Game: 38-74 51.4% Deadball 3FG % 1st Half: 3-10 30.0% 2nd half: 5-9 55.6% OT: 1-2 50.0% Game: 9-21 42.9% Rebounds FT % 1st Half: 5-7 71.4% 2nd half: 8-13 61.5% OT: 9-12 75.0% Game: 22-32 68.8% 4

Officials: David Hall, Bert Smith, Bob Staffen Technical fouls: UCLA-None. STANFORD-None. Attendance: 4497

Score by periods	1st	2nd	ОТ	OT2	Total
UCLA	41	44	9	5	99
STANFORD	36	49	9	13	107

Last FG - UCLA OT-00:00, STAN OT2-00:34. Largest lead - UCLA by 13 2nd-09:12, STAN by 8 OT2-00:16. UCLA led for 35:15. STAN led for 07:29. Game was tied for 07:16.

Off 2nd Fast T/O Chance Break Bench 19 10 2 12 9 15 4 14

Score tied - 13 times. Lead changed - 13 times.

# STANFORD 77, USC 76 JANUARY 7, 2018 • MAPLES PAVILION • STANFORD, CALIF.

# Official Basketball Box Score -- Game Totals -- Final Statistics USC vs STANFORD 1/7/18 7:00 p.m. at Stanford, Calif. (Maples Pavilion)

# USC 76 • 11-6, 2-2

US	C /0 • 11-0, 2-2														
			Total	3-Ptr		Ret	ooun	ds							
##	Player		FG-FGA	FG-FGA	FT-FTA	Off	Def	Tot	PF	TP	Α	TO	Blk	Stl	Min
04	Metu, Chimezie	f	10-16	0-2	0-0	2	3	5	4	20	3	3	3	1	35
25	Boatwright, Bennie	f	5-12	3-6	0-0	3	8	11	3	13	0	1	0	0	33
02	Mathews, Jonah	g	0-6	0-2	2-2	0	0	0	1	2	1	0	0	0	22
11	McLaughlin, Jordan	g	6-12	3-6	1-2	0	4	4	0	16	7	2	0	4	36
30	Stewart, Elijah	g	1-4	1-3	0-0	1	1	2	0	3	1	2	0	0	26
00	Aaron, Shaqquan		0-0	0-0	0-0	0	0	0	0	0	0	1	0	0	3
01	Usher, Jordan		1-4	1-2	0-0	0	2	2	0	3	1	0	0	0	13
05	Thornton, Derryck		1-3	0-0	0-0	0	0	0	1	2	0	0	0	1	11
31	Rakocevic, Nick		8-12	0-0	1-2	6	1	7	4	17	0	1	0	1	21
	Team					1	0	1							
	Totals		32-69	8-21	4-6	13	19	32	13	76	13	10	3	7	200

FG % 1st Half: 19-39 48.7% 2nd half: 13-30 43.3% Game: 32-69 46.4% 3FG % 1st Half: 2-12 58.3% 2nd half: 1-9 11.1% Game: 8-21 38.1% FT% 1st Half: 2-4 50.0% 2nd half: 2-2 10.0.0 Game 4-6 66.7%

Deadball Rebounds 2,2

## STANFORD 77 • 8-8, 2-1

		Total	3-Ptr		Ket	ooun	as .							
##	Player	FG-FGA	FG-FGA	FT-FTA	Off	Def	Tot	PF	TP	Α	TO	Blk	Stl	Min
00	Okpala, Kezie f	5-11	0-2	1-2	1	2	3	4	11	0	0	0	3	25
10	Humphrey, Michael f	7-13	1-4	0-0	1	3	4	1	15	1	1	0	0	21
22	Travis, Reid f	10-14	0-2	9-11	7	3	10	2	29	1	1	0	1	35
01	Davis, Daejon g	4-9	1-3	0-0	0	5	5	0	9	6	5	1	2	37
11	Pickens, Dorian g	1-8	0-5	0-2	1	4	5	1	2	3	2	0	0	32
04	White, Isaac	1-2	1-2	0-0	0	2	2	0	3	1	0	0	0	13
05	Pugh, Kodye	0-0	0-0	0-0	0	0	0	0	0	0	1	0	0	2
13	Da Silva, Oscar	2-4	2-3	0-0	0	4	4	2	6	2	1	2	0	30
20	Sharma, Josh	1-2	0-1	0-0	1	0	1	0	2	0	0	0	0	5
	Team				2	1	3							
	Totals	31-63	5-22	10-15	13	24	37	10	77	14	11	3	6	200

FG % 1st Half: 14-32 43.8% 2nd half: 17-31 54.8% Game: 31-63 49.2% 3FG % 1st Half: 3-10 30.0% 2nd half: 2-12 16.7% Game: 5-22 22.7% FT% 1st Half: 5-6 8.33% 2nd half: 5-9 55.6% Game: 10-15 66.7%

Deadball Rebounds

Officials: Mike Reed, Randy McCall, Keith Kimble Technical fouls: USC-None. STANFORD-None. Attendance: 4087

Score by periods	1st	2nd	Total
USC	47	29	76
STANFORD	36	41	77

Last FG - USC 2nd-00:03, STAN 2nd-00:01. Largest lead - USC by 15 2nd-10:40, STAN by 9 1st-15:19. USC led for 30:21. STAN led for 06:50. Game was tied for 02:49.

# STANFORD 79, WASHINGTON STATE 70 JANUARY 11, 2018 • BEASLEY COLISEUM • PULLMAN, WASH.

# STANFORD 73, WASHINGTON 64 JANUARY 13, 2018 • ALASKA AIRLINES ARENA • SEATTLE, WASH.

Official Basketball Box Score -- Game Totals -- Final Statistics STANFORD vs Washington State 1/11/18 6:00 PM at Pullman, Wash.

#### STANFORD 79 • 9-8, 3-1

		lotal	3-Ptr		Ret	ooun	ıds							
##	Player	FG-FGA	FG-FGA	FT-FTA	Off	Def	Tot	PF	TP	Α	TO	Blk	Stl	Min
13	Da Silva, Oscar f	2-5	0-2	0-0	1	5	6	2	4	1	0	1	0	31
22	Travis, Reid f	1-6	0-1	4-7	2	4	6	2	6	2	2	1	2	33
10	Humphrey, Michael c	0-1	0-1	0-0	0	2	2	4	0	0	3	1	1	20
01	Davis, Daejon g	6-7	2-3	1-2	0	2	2	4	15	4	0	0	0	17
11	Pickens, Dorian g	10-14	7-10	1-2	0	1	1	1	28	2	3	0	1	35
00	Okpala, KZ	6-11	1-2	8-9	1	2	3	3	21	0	3	0	0	29
02	Cartwright, Robert	0-0	0-0	0-0	0	1	1	1	0	3	0	0	0	8
03	White,Isaac	2-8	1-6	0-0	0	0	0	0	5	0	0	0	0	22
05	Pugh, Kodye	0-0	0-0	0-1	0	0	0	1	0	0	1	0	0	2
20	Sharma, Josh	0-0	0-0	0-0	0	1	1	1	0	0	1	0	0	3
	Team				1	2	3							
	Totals	27-52	11-25	14-21	5	20	25	19	79	12	13	3	4	200

FG % 1st Half: 15-27 55.6% 2nd half: 12-25 48.0% Game: 27-52 51.9% 3FG % 1st Half: 6-13 46.2% 2nd half: 5-12 41.7% Game: 11-25 44.0% FT % 1st Half: 2-4 50.0% 2nd half: 12-17 70.6% Game: 14-21 65.7%

Deadball Rebounds

#### Washington State 70 • 8-8, 0-4

		Total	3-Ptr		Rel	oour	ıds							
##	Player	FG-FG/	FG-FGA	FT-FTA	Off	Def	Tot	PF	TP	Α	TO	Blk	Stl	Min
40	Hinson,Kwinton	2-4	1-3	0-0	0	3	3	4	5	0	1	0	0	17
43	Bernstine, Drick	4-5	0-0	0-2	4	8	12	3	8	2	7	1	0	34
03	Franks,Robert g	3-7	1-3	1-1	2	3	5	4	8	3	6	0	1	29
04	Daniels, Viont'e	1-2	0-1	4-4	1	2	3	0	6	0	0	0	0	17
22	Flynn, Malachi	7-21	7-15	3-5	2	5	7	2	24	4	2	0	0	37
05	Acquaah,Milan	4-9	1-2	1-2	1	0	1	4	10	3	0	0	1	19
12	Shpreyregin, Steven	0-0	0-0	0-0	0	0	0	1	0	0	0	0	0	7
13	Pollard,Jeff	4-5	0-0	1-2	4	2	6	0	9	0	4	0	0	19
25	Chidom, Arinze	0-1	0-1	0-0	0	0	0	1	0	0	1	0	0	2
35	Skaggs,Carter	0-4	0-4	0-0	1	0	1	2	0	0	0	0	0	19
	Team				1	0	1				1			
	Totals	25-58	10-29	10-16	16	23	39	21	70	12	22	1	2	200

FG % 1st Half: 17-31 54.8% 2nd half: 8-27 29.6% Game: 25-58 43.1% 3FG % 1st Half: 7-15 46.7% 2nd half: 3-14 21.4% Game: 10-29 34.5% FT % 1st Half: 4-7 57.1% 2nd half: 6-9 66.7% Game: 10-16 62.7%

Deadball Rebounds 3,1

Officials: Dick Cartmell, Frank Harvey III, Rodrick Dixon Technical fouls: STANFORD-None. Washington State-None. Attendance: 2540

Score by periods	1st	2nd	Total
STANFORD	38	41	79
Washington State	45	25	70

Last FG - STAN 2nd-00:37, WSU 2nd-02:06. Largest lead - STAN by 10 2nd-06:26, WSU by 9 1st-14:37. STAN led for 15:37. WSU led for 23:45. Game was tied for 00:38.

Points	In Paint	Off T/O	2nd Chance	Fast Break	Bench	
STAN	26	24	6	8	26	
WSII	24	12	10	n	19	

Score tied - 0 times. Lead changed - 3 times.

Official Basketball Box Score -- Game Totals -- Final Statistics STANFORD vs Washington

01/13/18 5:06 p.m. at Seattle, Wash. - Alaska Airlines Arena

#### STANFORD 73 • 10-8, 4-1

		Total	3-Ptr		Ret	ooun	ds							
##	Player	FG-FGA	FG-FGA	FT-FTA	Off	Def	Tot	PF	TP	Α	TO	Blk	Stl	Min
00	Okpala, KZ f	3-8	0-1	4-9	1	2	3	2	10	1	3	0	0	30
10	Humphrey, Michael f	6-11	0-0	1-2	2	7	9	5	13	0	1	0	1	27
11	Pickens, Dorian f	3-5	1-3	0-0	0	4	4	5	7	3	2	0	0	23
22	Travis, Reid f	6-13	0-0	4-10	2	3	5	2	16	2	2	0	0	31
01	Davis, Daejon g	6-13	1-2	3-4	2	8	10	1	16	5	7	1	1	39
02	Cartwright, Robert	0-0	0-0	0-0	0	0	0	0	0	0	0	0	0	1
04	White, Isaac	1-4	1-4	0-0	0	0	0	0	3	0	0	0	1	12
13	Da Silva, Oscar	1-2	1-1	2-2	1	10	11	2	5	1	3	2	1	30
20	Sharma, Josh	1-2	0-0	1-1	0	0	0	4	3	0	0	0	0	7
	Team				6	0	6							
	Totals	27-58	4-11	15-28	14	34	48	21	73	12	18	3	4	200

FG % 1st Half: 14-32 43.8% 2nd half: 13-26 50.0% Game: 27-58 46.6% 3FG % 1st Half: 1-6 16.7% 2nd half: 3-5 60.0% Game: 4-11 36.4% FT % 1st Half: 6-10 60.0% 2nd half: 9-18 50.0% Game: 15-28 53.6%

Deadball Rebounds 5

# Washington 64 ● 13-5, 3-2 Total 3-Ptr

	1311111gcon 0 + 0 13 3, 3	_													
			Total	3-Ptr		Rel	ooun	ds							
##	Player		FG-FGA	FG-FGA	FT-FTA	Off	Def	Tot	PF	TP	Α	TO	Blk	Stl	Min
15	Dickerson, Noah	f	2-7	0-0	4-6	1	6	7	3	8	1	1	1	0	19
33	Timmins, Sam	f	0-3	0-0	2-2	1	4	5	4	2	1	0	2	3	23
01	Crisp, David	g	5-14	1-7	0-4	0	0	0	2	11	3	0	0	3	34
04	Thybulle, Matisse	g	3-8	0-4	2-3	0	4	4	1	8	2	4	3	2	31
05	Nowell, Jaylen	g	5-13	1-5	9-10	0	3	3	3	20	1	1	2	0	35
11	Carter, Nahziah		0-1	0-0	0-0	0	0	0	2	0	0	3	0	1	10
13	Wright, Hameir		2-3	0-1	0-1	0	6	6	5	4	0	1	2	1	24
14	Carter III, Michael		2-4	1-3	0-0	0	1	1	0	5	0	0	1	0	13
22	Green, Dominic		2-3	2-2	0-0	0	1	1	0	6	0	0	1	0	11
	Team					1	0	1							
	Totals		21-56	5-22	17-26	3	25	28	20	64	8	10	12	10	200

FG % 1st Half: 12-29 41.4% 2nd half: 9-27 33.3% Game: 21-56 37.5% 3FG % 1st Half: 3-10 30.0% 2nd half: 2-12 16.7% Game: 5-22 22.7% FT % 1st Half: 6-9 66.7% 2nd half: 11-17 64.7% Game: 17-26 65.4%

Deadball

Officials: Bob Staffen, Daryl Gelinas, Steve Olson Technical fouls: STANFORD-None. Washington-None. Attendance: 8256

Score by periods	1st	2nd	Total
STANFORD	35	38	73
Washington	33	31	64

Last FG - STAN 2nd-00:53, UW 2nd-02:17. Largest lead - STAN by 13 2nd-08:43, UW by 2 1st-01:12. STAN led for 35:29. UW led for 02:21. Game was tied for 02:02.

# STANFORD 86, NO. 16 ARIZONA STATE 77 JANUARY 17, 2018 • MAPLES PAVILION • STANFORD, CALIF.

#### Official Basketball Box Score -- Game Totals -- Final Statistics #16 ARIZONA STATE vs STANFORD 1/17/18 8:00 p.m. at Stanford, Calif. (Maples Pavilion)

#### #16 ARIZONA STATE 77 • 14-4, 2-4

			lotai	3-Ptr		Kei	ooun	as							
	##	Player	FG-FGA	FG-FGA	FT-FTA	Off	Def	Tot	PF	TP	Α	TO	Blk	Stl	Min
-	00	Holder, Tra	3-14	1-6	2-2	0	2	2	4	9	3	0	0	0	33
	01	Martin, Remy	4-8	1-2	2-4	0	3	3	0	11	5	0	0	1	26
	03	Mitchell, Mickey	3-8	2-3	1-2	3	4	7	0	9	2	1	1	0	33
	10	Shibel, Vitaliy	0-1	0-1	0-0	0	0	0	1	0	1	0	0	0	4
	11	Evans II, Shannon	5-12	2-7	1-3	0	1	1	5	13	2	3	1	1	26
	14	Lawrence, Kimani	0-2	0-0	0-0	1	2	3	0	0	0	1	0	0	8
	23	White, Romello	4-6	0-0	11-14	1	4	5	3	19	0	2	1	1	30
	35	Lake, De'Quon	1-1	0-0	0-0	0	3	3	5	2	0	0	1	0	11
	44	Justice, Kodi	6-9	2-2	0-0	0	2	2	3	14	1	1	0	2	29
		Team				2	2	4							
		Totals	26-61	8-21	17-25	7	23	30	21	77	14	8	4	5	200

FG % 1st Half: 13-31 41.9% 2nd half: 13-30 43.3% Game: 26-61 42.6% 3FG % 1st Half: 3-8 37.5% 2nd half: 5-13 38.5% Game: 8-21 38.1% FT % 1st Half: 6-10 60.0% 2nd half: 11-15 73.3% Game: 17-25 68.0%

Total 3-Ptr

Deadball Rebounds 5

# STANFORD 86 • 11-8, 5-1

#	# Player		FG-FGA	FG-FGA	FT-FTA	Off	Def	Tot	PF	TP	Α	TO	Blk	Stl	Min
00	Okpala, KZ	f	1-8	0-1	2-4	1	3	4	3	4	5	2	1	0	34
10	Humphrey, Michael	f	2-4	0-2	0-3	1	4	5	3	4	1	1	0	0	14
22	Travis, Reid	f	7-16	3-6	1-5	4	6	10	2	18	3	0	1	0	36
0:	Davis, Daejon	g	4-10	0-1	5-5	0	5	5	1	13	8	4	0	3	40
1:	Pickens, Dorian	g	7-14	3-7	2-2	1	4	5	1	19	3	2	0	0	40
13	Da Silva, Oscar		4-4	2-2	4-6	1	6	7	4	14	1	0	1	0	18
20	Sharma, Josh		7-7	0-0	0-0	3	1	4	3	14	0	2	2	0	18
	Team					2	2	4				2			
	Totals		32-63	8-19	14-25	13	31	44	17	86	21	13	- 5	3	200

Rebounds

FG % 1st Half: 15-32 46.9% 2nd half: 17-31 54.8% Game: 32-63 50.8% 3FG % 1st Half: 6-11 54.5% 2nd half: 2-8 25.0% Game: 8-19 42.1% FT % 1st Half: 1-3 33.3% 2nd half: 13-22 59.1% Game: 14-25 56.0% Officials: Gerry Pollard, Bert Smith, Rick Batsell Technical fouls: #16 ARIZONA STATE-None. STANFORD-None. Attendance: 4014

Score by periods	1st	2nd	Total
#16 ARIZONA STATE	35	42	77
STANFORD	37	49	86

Last FG - ASU 2nd-00:55, STAN 2nd-00:49. Largest lead - ASU by 1 1st-14:14, STAN by 15 2nd-11:51. ASU led for 00:16. STAN led for 36:39. Game was tied for 03:05.

STAN 46 13 12 6 28	Points ASU STAN	In Paint 30 46	Off T/O 9 13	2nd Chance 6 12	Fast Break 6 6	Bench 77 28
--------------------	-----------------------	-------------------------	-----------------------	--------------------------	-------------------------	-------------------

Score tied - 4 times. Lead changed - 2 times.

# NO. 14 ARIZONA 75, STANFORD 73 JANUARY 20, 2018 • MAPLES PAVILION • STANFORD, CALIF.

# Official Basketball Box Score -- Game Totals -- Final Statistics #14 ARIZONA vs STANFORD 1/20/18 1:00 p.m. at Stanford, Calif. (Maples Pavilion)

#### #14 ARIZONA 73 • 16-4, 6-1 Total 3-Ptr

				l I	l			_ 1		1				1	
##	Player		FG-FGA	FG-FGA	FT-FTA	Off	Def	Tot	PF	TP	Α	TO	Blk	Stl	Min
13	Ayton, Deandre	С	4-10	0-1	1-1	2	6	8	5	9	3	3	6	0	28
14	Ristic, Dusan	С	9-13	0-0	0-0	3	6	9	3	18	1	2	0	0	32
00	Jackson-Cartwright,P	g	3-10	1-6	0-0	0	4	4	2	7	5	0	0	2	35
01	Alkins, Rawle	g	4-11	2-6	3-4	2	5	7	1	13	5	1	1	1	34
35	Trier, Allonzo	g	5-10	4-9	7-8	0	3	3	0	21	3	1	0	1	36
03	Smith, Dylan		2-5	1-4	0-0	1	1	2	3	5	2	1	0	0	16
05	Randolph, Brandon		0-2	0-1	0-0	0	0	0	0	0	0	1	0	0	4
11	Lee, Ira		0-0	0-0	0-0	0	0	0	1	0	0	0	2	0	4
24	Akot, Emmanuel		0-0	0-0	0-0	0	0	0	0	0	0	0	0	0	2
25	Pinder, Keanu		0-0	0-0	0-0	0	1	1	1	0	0	1	0	0	9
	Team					0	0	0				1			
	Totals		27-61	8-27	11-13	8	26	34	16	73	19	11	9	4	200

Rebounds

FG % 1st Half: 13-31 41.9% 2nd half: 14-30 46.7% Game: 27-61 44.3% 3FG % 1st Half: 4-15 26.7% 2nd half: 4-12 33.3% Game: 8-27 29.6% FT % 1st Half: 1-1 10.00 2nd half: 10-12 83.3% Game: 11-13 84.6%

Deadball 2,1

#### STANFORD 71 • 11-9, 5-2

			TOLAI	. 3=PU		Rei	Journ	ius .							
##	Player		FG-FGA	FG-FGA	FT-FTA	Off	Def	Tot	PF	TP	Α	TO	Blk	Stl	Min
00	Okpala, KZ	f	3-10	0-1	4-4	3	4	7	2	10	0	2	0	0	30
10	Humphrey, Michael	f	5-15	1-4	2-2	5	7	12	4	13	2	1	1	2	37
22	Travis, Reid	f	8-14	0-1	4-8	3	7	10	1	20	1	2	0	0	36
01	Davis, Daejon	g	1-4	0-0	0-0	0	2	2	1	2	2	2	0	1	15
11	Pickens, Dorian	g	4-10	2-5	5-6	0	1	1	0	15	2	1	0	2	37
04	White, Isaac		2-3	1-1	2-3	0	2	2	1	7	1	0	0	0	17
13	Da Silva, Oscar		2-4	0-0	0-0	0	0	0	4	4	1	2	0	0	25
20	Sharma, Josh		0-1	0-0	0-0	0	0	0	3	0	0	0	0	0	3
	Team					2	2	4				1			
	Totals		25-61	4-12	17-23	13	25	38	16	71	9	11	1	5	200

FG % 1st Half: 12-34 35.3% 2nd half: 13-27 48.1% Game: 25-61 41.0% 3FG % 1st Half: 1-6 16.7% 2nd half: 3-6 50.0% Game: 4-12 33.3% FT % 1st Half: 4-6 66.7% 2nd half: 13-17 76.5% Game: 17-23 73.9%

Officials: Tony Padilla, Nate Harris, Gregory Nixon Technical fouls: #14 ARIZONA-TEAM. STANFORD-None. Attendance: 6079

Score by periods	1st	2nd	Total
#14 ARIZONA	31	42	73
STANFORD	29	42	71

Last FG - ARIZ 2nd-00:38, STAN 2nd-00:59. Largest lead - ARIZ by 12 1st-10:28, STAN by 11 2nd-09:29. ARIZ led for 22:55. STAN led for 11:43. Game was tied for 04:56.

Off 2nd Fast T/O Chance Break Bench 14 9 4 5 17 13 2 11 Paint 28 32

Lead changed - 5 times.

# USC 69, STANFORD 64 JANUARY 24, 2018 • GALEN CENTER • LOS ANGELES, CALIF.

# UCLA 89, STANFORD 73 JANUARY 27, 2018 • PAULEY PAVILION • LOS ANGELES, CALIF.

Official Basketball Box Score -- Game Totals -- Final Statistics STANFORD vs USC 01/24/18 6:05 p.m. at Los Angeles, Calif. (Galen Center)

# STANFORD 64 • 11-10, 5-3

	•		Total	3-Ptr		Rel	ooun	ds .							
##	Player		FG-FGA	FG-FGA	FT-FTA	Off	Def	Tot	PF	TP	Α	TO	Blk	Stl	Min
00	Okpala, KZ	f	1-4	0-0	1-2	1	2	3	0	3	1	4	0	0	19
10	Humphrey, Michael	f	6-8	0-0	2-4	1	5	6	4	14	0	3	1	0	27
11	Pickens, Dorian	f	3-11	2-9	6-6	0	2	2	1	14	3	1	0	1	38
22	Travis, Reid	f	7-12	0-0	2-3	2	7	9	2	16	1	2	0	1	38
01	Davis, Daejon	g	1-6	1-4	3-4	0	3	3	1	6	2	3	0	0	33
02	Cartwright, Robert		0-1	0-1	0-0	0	0	0	0	0	2	0	0	0	6
04	White, Isaac		0-1	0-1	0-0	0	1	1	0	0	0	0	0	0	5
13	Da Silva, Oscar		4-7	3-4	0-0	3	5	8	3	11	2	2	1	2	32
20	Sharma, Josh		0-0	0-0	0-0	0	0	0	2	0	0	1	0	0	2
	Team					1	2	3							
	Totals		22-50	6-19	14-19	8	27	35	13	64	11	16	2	4	200

FG % 1st Half: 10-28 55.7% 2nd half: 12-22 54.5% Game: 22-50 44.0% 3FG % 1st Half: 2-9 22.2% 2nd half: 4-10 40.0% Game: 6-19 31.6% FT % 1st Half: 4-9 44.4% 2nd half: 10-10 100.0 Game: 14-19 73.7%

### USC 69 • 16-6, 7-2

		Lotal	3-Ptr		Rei	ooun	ıds							
##	Player	FG-FGA	FG-FGA	FT-FTA	Off	Def	Tot	PF	TP	Α	TO	Blk	Stl	Min
04	Metu, Chimezie f	5-11	0-2	2-2	3	7	10	2	12	5	3	2	2	33
31	Rakocevic, Nick f	4-8	0-0	1-2	3	5	8	0	9	0	0	1	2	29
00	Aaron, Shaqquan g	1-4	0-2	0-0	0	1	1	2	2	1	0	0	0	12
11	McLaughlin, Jordan g	3-11	1-6	1-4	0	3	3	1	8	9	3	1	3	36
30	Stewart, Elijah g	5-10	0-3	0-0	1	3	4	3	10	2	0	0	0	25
01	Usher, Jordan	3-5	0-1	0-0	0	1	1	2	6	2	0	0	1	18
02	Mathews, Jonah	7-12	4-6	0-0	0	0	0	2	18	0	1	1	1	31
05	Thornton, Derryck	2-4	0-0	0-0	1	1	2	2	4	1	0	0	0	16
	Team				1	1	2							
	Totals	30-65	5-20	4-8	9	22	31	14	69	20	7	5	9	200

FG % 1st Half: 18-31 58.1% 2nd half: 12-34 35.3% Game: 30-65 46.2% 3FG % 1st Half: 2-8 25.0% 2nd half: 3-12 25.0% Game: 5-20 25.0% FT% 1st Half: 3-4 75.0% 2nd half: 1-4 25.0% Game: 4-8 50.0% Deadball Rebounds 2,1

Officials: Mike Scyphers, Deron White, Larry Spaulding Technical fouls: STANFORD-None. USC-None. Attendance: 4116

Score by periods	1st	2nd	Total
STANFORD	26	38	64
USC	41	28	69

Last FG - STAN 2nd-01:29, USC 2nd-00:01. Largest lead - STAN None, USC by 17 2nd-19:29. STAN led for 00:00. USC led for 38:44. Game was tied for 01:16.

	In	Off	2nd	Fast	
Points	Paint	T/O	Chance	Break	Bench
STAN	28	5	10	2	11
USC	48	13	10	8	28

Official Basketball Box Score -- Game Totals -- Final Statistics STANFORD vs UCLA 01/27/18 7:30 p.m. at Los Angeles, Calif. (Pauley Pavilion)

01, 17, 10 7 100 p at 100 7getes, ca (1 au.e, 1 ave)															
STANFORD 73 • 11-11, 5-4															
			Total	3-Ptr	Rebounds										
##	Player		FG-FGA	FG-FGA	FT-FTA	Off	Def	Tot	PF	TP	Α	TO	Blk	Stl	Min
00	Okpala, KZ	f	0-2	0-1	1-2	1	0	1	3	1	1	2	0	0	15
10	Humphrey, Michael	f	5-10	1-1	1-1	2	2	4	3	12	1	4	1	2	33
11	Pickens, Dorian	f	6-12	4-8	0-0	0	3	3	2	16	2	2	0	1	38
22	Travis, Reid	f	4-9	0-1	3-4	2	5	7	3	11	2	0	0	0	34
01	Davis, Daejon	9	9-19	1-5	4-5	1	3	4	4	23	10	2	0	2	36
02	Cartwright, Robert		1-3	1-1	0-0	0	2	2	2	3	3	1	0	2	19
04	White, Isaac		0-2	0-2	0-0	0	2	2	0	0	0	0	0	0	7
05	Pugh, Kodye		1-1	1-1	0-0	0	0	0	0	3	0	1	0	1	5
13	Da Silva, Oscar		1-1	0-0	0-0	0	0	0	3	2	0	1	0	0	9
20	Sharma, Josh		1-2	0-0	0-0	0	0	0	1	2	0	0	1	0	4
	Team					3	2	5							
	Totals		28-61	8-20	9-12	9	19	28	21	73	19	13	2	8	200

FG % 1st Half: 13-32 40.6% 2nd half: 15-29 51.7% Game: 28-61 45.9% 3FG % 1st Half: 3-10 30.0% 2nd half: 5-10 50.0% Game: 8-20 40.0% FT% 1st Half: 7-9 75.8% 2nd half: 2-3 66.7% Game: 9-12 75.0% Deadball Rebounds 1

#### UCLA 89 • 15-7, 6-4

Deadball Rebounds 2,1

			Total	3-Ptr		Rebounds									
#:	# Player		FG-FGA	FG-FGA	FT-FTA	Off	Def	Tot	PF	TP	Α	TO	Blk	Stl	Min
40	Welsh, Thomas	С	6-10	1-3	0-2	1	9	10	3	13	0	2	2	3	31
03	Holiday, Aaron	g	5-11	2-4	9-9	0	2	2	2	21	8	6	0	1	39
04	Hands, Jaylen	g	2-7	1-3	4-4	0	3	3	0	9	10	1	0	1	29
13	Wilkes, Kris	g	6-7	2-2	4-4	1	4	5	2	18	0	0	1	1	28
23	Ali, Prince	g	5-11	3-4	3-3	0	3	3	1	16	0	0	0	0	29
00	Olesinski, Alex		2-4	1-2	0-0	0	2	2	1	5	0	0	0	0	18
05	Smith, Chris		1-1	0-0	0-0	1	1	2	2	2	1	2	1	1	13
14	Goloman, Gyorgy		1-2	0-1	3-3	2	1	3	1	5	0	2	2	0	13
	Team					2	1	3							
	Totals		28-53	10-19	23-25	7	26	33	12	89	19	13	6	7	200

FG % 1st Half: 16-27 59.3% 2nd half: 12-26 46.2% Game: 28-53 52.8% 3FG % 1st Half: 7-11 63.6% 2nd half: 3-8 37.5% Game: 10-19 52.6% FT % 1st Half: 10-12 83.3% 2nd half: 13-13 100.0 Game: 23-25 92.0%

Officials: John Higgins, Eric Curry, D.G. Nelson Technical fouls: STANFORD-None. UCLA-None. Attendance: 10519

 Score by periods
 1st
 2nd
 Total

 STANFORD
 36
 37
 73

 UCLA
 49
 40
 89

Last FG - STAN 2nd-00:07, UCLA 2nd-02:41. Largest lead - STAN by 3 1st-09:01, UCLA by 22 2nd-11:40. STAN led for 03:38. UCLA led for 33:02. Game was tied for 03:03.

| In Off 2nd Fast | Points | Paint | T/O | Chance Break | Bench | STAN | 34 | 14 | 10 | 4 | 10 | UCLA | 28 | 11 | 8 | 7 | 12 |

Score tied - 3 times. Lead changed - 8 times.