
## CAL MEN'S BASKETBALL



California

### SCHEDULE

Overall: 8-23 • Pac-12: 2-16 Home: 5-12 • Away: 3-8 • Neutral: 0-3

DATE	<b>OPPONENT (TV)</b>	TIME
NOV. 6	EXH: PROVIDENCE	W, 81-52
NOV. 10	UC RIVERSIDE	L, 74-66
NOV. 12	CAL POLY	W, 85-82
NOV. 16	MAUI INV: WOFFORD	W, 79-65
Nov. 20	Maui Inv: #6 Wichita St.%	L, 92-82
Nov. 21	Maui Inv: VCU	L, 83-69
Nov. 22	Maui Inv: Chaminade	L, 96-72
NOV. 28	CSUN	W, 83-63
DEC. 2	SAINT MARY'S (CA)	L, 74-63
DEC. 6	CENTRAL ARKANSAS	L, 96-69
Dec. 9	at San Diego State	W, 63-62
DEC. 16	CAL STATE FULLERTON	W, 95-89 (OT)
Dec. 19	at Seattle	W, 81-59
DEC. 21	PORTLAND STATE	L, 106-81
Dec. 30	at Stanford*	W, 77-74
JAN. 4	USC*	L, 80-62
JAN. 6	UCLA*	L, 107-84
Jan. 11	at Washington*	L, 66-56
Jan. 13	at Washington State*	L, 78-53
JAN. 17	#14 ARIZONA*	L, 79-58
JAN. 20	<b>#16 ARIZONA STATE*</b>	L, 81-73
Jan. 25	at UCLA*	L, 70-57
Jan. 28	at USC*	L, 77-59
FEB. 1	OREGON*	L, 66-53
FEB. 3	OREGON STATE*	W, 74-70
Feb. 7	at Colorado*	L, 68-64
Feb. 10	at Utah*	L, 77-43
FEB. 18	STANFORD*	L, 77-73
FEB. 22	WASHINGTON STATE*	L, 78-76
FEB. 24	WASHINGTON*	L, 68-51
March 1	at Arizona State*	L, 84-53
March 3	at #19 Arizona* (P12N)	3:30 PM
Mar 7	vs. #5 Seed^	2:30 PM
Mar8-10	Pac-12 Tournament^	TBD

% at Maui Jim Maui Invitational (Maui, Hawai'i) ^ Pac-12 Tournament (Las Vegas, Nev.) \* Pac-12 Conference game Home games in BOLD All times listed PT and subject to change

### **TEAM INFORMATION**

### **COACHING STAFF**

Head Coach	Wyking Jones (LMU '95)
Record at Cal/Career	Record: 8-23 (1st season)
Associate Head Coach	Tim O'Toole (2nd season)
Assistant Coach	Chris Walker (1st season)
Assistant Coach Th	eo Robertson (1st season)
Starters Returning/Lost	
Letterwinners Returning/L	ost

### NEED TO KNOW

California men's basketball is set for a rare matchup with Bay Area rival Stanford at the Pac-12 Tournament when the No. 12 seed Golden Bears meet the No. 5 seed Cardinal in the first round Wednesday at 2:30 p.m. PT. All of this week's action takes place at T-Mobile Arena in Las Vegas, Nev., with Wednesday's game airing live on the Pac-12 Networks and KGO 810 AM.

The Bears and Cardinal have met just twice in the conference tournament, splitting those games 1-1, Cal is the series' most recent victor, taking a 77-70 win in 2012. Stanford won the inaugural meeting, 77-61, in 1990.

The Bay Area battle comes after a pair of exciting regular-season games between the two foes in which both games were decided by four points or fewer. Cal took the first victory of the season, 77-74, down at the Farm, but the Cardinal avoided a sweep with a 77-73 win in Berkeley.

Senior Marcus Lee led the Bears in the regular-season series with Stanford, averaging 17.0 points and 8.0 rebounds. Justice Sueing averaged 16.5 points and Don Coleman averaged 16.0. All three finished the regular season averaging double-figure scoring totals alongside Darius McNeill's 11.1 ppg.

### HOW TO FOLLOW THE ACTION:

Roxy Bernstein and Don MacLean will have play-by-play and commentary from Wednesday afternoon's game, with Jill Savage on the sideline. The game airs live on Pac-12 Networks and is also available to stream on www.Pac-12.com/live and via the Pac-12 Now App. The California Golden Bears Sports Network will offer play-by-play and analysis, as well as post-game interviews, from Todd McKim and Jay John live on KGO 810 AM. Live stats, full broadcast details and more can be accessed via the Cal men's basketball schedule page on CalBears.com, and fans can follow the Bears on social media via @ CalMBball on Twitter and Instagram, and at Facebook.com/CalMBball.

### BY THE NUMBERS



Cal's last meeting with Stanford in the Pac-12 Tournament was a March 8, 2012 matchup. The No. 2-seed Bears defeated the No. 7-seed Cardinal 77-70.



Both of Cal's meetings with Stanford in the regular season were decided by four points or fewer. The teams split the series, with the Bears taking a 77-74 victory at Stanford and the Cardinal taking a 77-73 victory at Cal.

Darius McNeill is one three-pointer away from setting a Cal freshman record for three-pointers made. With 62 this season, he is currently tied with Brooklyn Nets standout Allen Crabbe's 2011 freshman record.



Feeling lucky? In Cal and Stanford's previous two meetings in the conference tournament, the winner scored 77 points. In both of Cal and Stanford's meetings in the 2018 regular season, the winner scored 77 points.

Cal has won its opening game at the Pac-12 Tournament each of the past three seasons. The Bears started both the 2015 and 2017 Tournaments in the first round, and earned a bye to open in the quarterfinals in 2016.

### QUICK FACTS

### **GENERAL INFORMATION**

Location: Berkeley, CA Founded: 1868 Enrollment: 40,173 Colors: Blue (282) & Gold (116) Nickname: Golden Bears Mascot: Oski

### **UNIVERSITY PERSONNEL**

Chancellor: Carol Christ Director of Athletics: H. Michael Williams Senior Women's Administrator: Jenny Simon-O'Neill Conference: Pac-12

### **COACHING STAFF**

Head Coach: Wyking Jones (1st season as HC) Loyola Marymount, 1995 Assoc. Head Coach: Tim O'Toole (2nd season) Fairfield, 1987 Assistant Coach: Chris Walker (1st season) Villanova, 1992 Assistant Coach: Theo Robertson (1st season) California, 2010

### TEAM INFORMATION

**Starters Returning/Lost:** 1/4 **Letterwinners Returning/Lost:** 2/8 **Facility:** Walter A. Haas, Jr. Pavilion (11,858) **NCAA Tournament Appearances:** 19 1946, 57, 58, 59, 60, 90, 93, 94, 96, 97, 2001, 02, 03, 06, 09, 10, 12, 13, 16 **Best NCAA Tournament Showing:** Champions ('59) **Best NIT Tournament Showing:** Champions ('99)

### 2016-17 IN REVIEW

2016-17 Overall Record: 21-13 Home: 15-4 | Away: 3-6 | Neutral: 3-3 2016-17 Pac-12 Record: 10-8/T5th 2016-17 Pac-12 Tournament Finish: T3rd, Lost in the semifinals to Oregon (73-65) Postseason: NIT First Round

### **Athletic Communications**

Mailing Address: 349 Haas Pavilion Berkeley, CA 94720

Assistant Athletic Communications Director: Mara Rudolph

**Office:** (510) 643-5846 **Cell:** (510) 384-6574 **Email:** marar@berkeley.edu

### **WE ARE CALIFORNIA**

When referring to any California athletic team, please use either "California" or "Cal" to denote the institution and "Golden Bears" or "Bears" when indicating the mascot. Refrain from using names such as UC Berkeley, California-Berkeley, Cal-Berkeley, or Cal State Berkeley.

## **BEAR NECESSITIES: CAL'S STORYLINES**

### **CAL IN THE PAC-12 TOURNAMENT**

California owns a 16-20 all-time record in the Pac-12 Tournament, including two trips to the championship game in 2006 and 2010.

Cal won its opening-round games each of the last three seasons, defeating Washington State, 84-59, in 2015's first round and topping Oregon State, 76-68, in the quarterfinals in 2016. In 2017, Cal opened against Oregon State and pulled past the Beavers, 67-62. The Bears have never failed to reach the tournament quarterfinals, and own a 9-10 record in the Pac-12 Tournament quarterfinals.

### **SCOUTING THE CARDINAL**

Last Meeting: L, 77-73, in Berkeley on Feb. 18 • Four Golden Bears scored in double figures – Don Coleman (17 points), Justice Sueing (15), Marcus Lee (15) and Juhwan Harris-Dyson (13) • Harris-Dyson scored a career-high 13 points, 10

of which came in the first half. • Cal scored 21 points off 16 Stanford turnovers. The Bears had only 9 turnovers, their lowest since also recording 9 vs. Arizona State on Jan. 20. • The game featured 12 lead changes and 7 ties Series Record: X Cal leads, 149-123

Stanford's 2017-18 Record: 17-14, 11-7 Pac-12
Stanford's Last Game: Pulled past Arizona State in the final second, 84-83, in Tempe on March 3
Reid Travis, who was voted First Team All-Pac-12, led the Cardinal in league play with 18.3 points and 9.0 rebounds per game.

• Dorian Pickens (15.9 ppg) was also named to the All-Pac-12 team with an honorable mention selection, and Daejon Davis, who averaged 11.6 points in Pac-12 action, was named Pac-12 AllFreshman.

• KZ okpala also averaged double figures in conference play with 10.1 points.

• Stanford leads the Pac-12 in total rebounds (1,178), and ranks second for free throw attempts (737) and free throws made (507).

• The Cardinal are 0-4 in neutral-site games this season.

### CAL RECORDS AGAINST STANFORD

Points: 41, Ray Murry, March 5, 1977 Rebounds: 22, Ansley Truitt, Feb. 4, 1972 FG: 17, Dick Tamberg, Feb. 26, 1954 **3P**: 7, Jabari Bird, Feb. 17, 2017 FT: 16, Jackie Ridgle, Jan. 17, 1969

### SERIES NOTES

Neutral-Site Record: 15-3 Last 10 meetings: 4-6 Most points, Cal: 101, 1976-77 Most points, Stanford: 101, 1999-00 Largest margin, Cal: 40, 1946-47 Largest margin, Stanford: 51, 1999-00 Longest Cal win streak: 14, 1924-25 to 1929-30 Longest Stanford win streak: 9, 1996-97 to 2000-01 Current Streak: 1, Stanford

### LAST TIME OUT

California fought to the finish but fell to No. 19 Arizona, 66-54

Justice Sueing led the way for the Bears with 17 points, the lone Cal player in double figures.
Darius McNeill hit two three-pointers to tie Allen

Crabbe with a Cal freshman record 62 threepointers on the season.

• The Bears outshot Arizona 38.9 percent (21-54) to 38.8 percent (19-49). Cal's 19 field goals allowed to the Wildcats were the Bears' fewest allowed this season.

• Tied at 53-53 with 5:49 to play, Arizona used a 13-1 run in the last 5:38 to pull away from the Bears.

• Cal held Arizona's second-leading scorer, Allonzo Trier, to just 2 points. Entering the game, Trier was averaging 18.1 points in league action.

### IN THE NATIONAL RANKINGS

As a team, Cal ranks in the nation's top 30 for:

- Blocked Shots per Game 30th, 4.8
- Offensive Rebounds per Game 13th, 13.16
- Total Blocks -- 27th, 149

### Individually, Cal student-athletes rank in the Top 50 for:

• Blocked Shots Per Game – Kingsley Okoroh (46th, 1.97)

- Free Throw Attempts -- Don Coleman (46th, 195)
- Offensive Rebounds Per Game -- Marcus Lee (42nd, 3.03)
- Total Blocks -- Kingsley Okoroh (42nd, 61)

### **KING OF THE BLOCK**

With two blocks against Washington, Kingsley Okoroh reached a new career milestone, moving into the top 10 among the Pac-12's career leaders for blocked shots. Okoroh is in sole possession of 9th on the conference's all-time list with 196 career blocks. He also ranks 9th among the NCAA's active career leaders.

The 7-1 Okoroh has tied the Cal single-game record for blocked shots twice this season, recording 7 blocks against UC Riverside and against Portland State. He tied the number set by Michael Stewart (1994-97), which Stewart recorded thrice in his Golden Bear career. Okoroh is currently ranked third among Cal's career leaders. Stewart ranks second with 207 blocks, and David Kravish (2012-15) leads with 226 career blocked shots.

### **STEAL CITY**

With 214 steals this season, California will finish the year with its highest steal total in more than a decade. Cal is 87th in the country in steals per game (6.9) and 96th for total steals. The Bears have 200 takeaways for the first time since the 2002-03 season. Cal last finished a season averaging 6.0 or more steals per game in 2003-04 (6.2), capping off the year with 173 steals. Prior to the 15-season drought, which ended on Mach 1 when Cal logged nine steals against Arizona State to reach 208 total, the Bears had tallied 200 or more steals for 12 consecutive seasons, a span which included three head coaches – Lou Campanelli, Todd Bozeman and Ben Braun.

### **ROOKIES IN THE RECORD BOOK**

California's rookies are fast approaching some of the program's freshman-record totals. Among them:

## THREE-POINT FG MADE1. DARIUS MCNEILL (2018) ......62

### 3 GAME 32: PAC-12 TOURNAMENT -

	JUSTICE SUEING	41
6.	Charlie Moore (2017)	45
5.	Shantay Legans (2000)	47
4.	Ryan Anderson (2007)	58
3.	Ryan Drew (1968)	60
	Allen Crabbe (2011)	62

#### POINTS

10		
1.	Shareef Abdur-Rahim (1996)	
2.	Ryan Anderson (2007)	
3.	Jaylen Brown (2016)	
4.	Brian Hendrick (1990)	
5.	JUSTICE SUEING (2018)	
6.	Ivan Rabb (2016)	

#### FIELD GOALS MADE

1.	Shareef Abdur-Rahim (1996)	206
2.	Ryan Anderson (2007)	189
3.	Brian Hendrick (1990)	175
4.	Jaylen Brown (2016)	163
5.	Ivan Rabb (2016)	161
6.	JUSTICE SUEING (2018)	154

7. Lamond Murray (1992) ......152

### STEALS

1 Jacob Kidd (1002)	110
1. Jason Kidd (1993)	
2. Shareef Abdur-Rahim (1996)	52
3. Shantay Legans (2000)	51
4. JUSTICE SUEING (2018)	
5. Butch Hays (1981)	
Michael Chavez (1980)	
DARIUS MCNEILL	36
JUHWAN HARRIS-DYSON	34
FREE THROWS MADE	
1. Shareef Abdur-Rahim (1996)	
2. Jaylen Brown (2016)	
3. Brian Hendrick (1990)	
9. Tremaine Fowlkes (1995)	94
10. Jason Kidd (1993)	

### JUSTICE SUEING (2018)......85

### **SNEAKING UP THE SEASON RECORDS**

Along with setting freshman records, the Cal squad is also making its way up several categories in the single-season records:

#### THREE-POINT FG MADE

1. Jerome Randle (2010)
2. Jordan Mathews (2016)
3. Allen Crabbe (2012)
8. Jabari Bird (2017)65
T9. Allen Crabbe (2013)64
Ryan Anderson (2008)64
Bill Elleby (1992)
2
DARIUS MCNEILL (2018)62
DARIOS MONELLE (2010)
STEALS
1. Jason Kidd (1993)110
1. Jason Kidd (1993)         110           2. Jason Kidd (1994)         94
1. Jason Kidd (1993)110
1. Jason Kidd (1993)         110           2. Jason Kidd (1994)         94           3. Gene Ransom (1978)         63
1. Jason Kidd (1993)       110         2. Jason Kidd (1994)       94         3. Gene Ransom (1978)       63          8. Jorge Gutierrez (2011)
1. Jason Kidd (1993)       110         2. Jason Kidd (1994)       94         3. Gene Ransom (1978)       63          8. Jorge Gutierrez (2011)       54         T9. Anwar McQueen (1997)       52
1. Jason Kidd (1993)       110         2. Jason Kidd (1994)       94         3. Gene Ransom (1978)       63          8. Jorge Gutierrez (2011)

### DON COLEMAN (2018) ......42

#### **BLOCKED SHOTS**

1.	Kingsley Okoroh (2017)	74
2.	David Kravish (2014)	73
З.	David Kravish (2013)	63
4.	Kingsley Okoroh	61
	Michael Stewart (1994)	59
6.	Michael Stewart (1997)	56
7.	Jamal Sampson (2002)	54
8.	Marcus Lee	52
Т9	. David Kravish (2015)	49
	Michael Stewart (1995)	49

#### NEXT UP

With a win over Stanford, California would advance to play No. 4 seed UCLA on Thursday at 2:30 p.m. PT

### MORE STORYLINES ON THE BEARS

### **BEARS AMONG YOUNGEST IN NATION**

After a busy offseason, the Golden Bears boast among one of the youngest squads in the country, ranking among the Top 10 fewest returning starts from 2016-17 (7th, 45), fewest returning letterwinners (1st, 2), fewest minutes played by returnees in 2016-17 (3rd, 1,167) and most scholarship freshmen (5th, 6).

Fewest Return	ing Starts From 2016-17	
Rank	Team	Total
1.	Pitt	3
2.	Chattanooga	11
3.	Little Rock	12
	Iowa State	12
5.	Kentucky	23
6.	Austin Peay	42
7.	CALIFORNIA	45
Fewest Return	ing Letterwinners	
Rank	Team	Total
1.	CALIFORNIA	2
	James Madison	2
3.	Pitt	3
	Robert Morris	3
Fewest Minute	es Played in 2016-17 by Returnees	
Rank	Team	Total
1.	Pitt	648
2.	Kentucky	890
3.	CALIFORNIA	1,167
4.	Austin Peay	1,392
5.	Dayton	1,596
Most Scholars	ship Freshmen	
Rank	Team	Total
1.	Pitt	7
	Mount St. Mary's	7
	Duke	7
	Kentucky	7

(	Team	Total	
	Pitt	648	
	Kentucky	890	
	CALIFORNIA	1,167	
	Austin Peay	1,392	
	Dayton	1,596	

<u>ost Scho</u>	larship Freshmen	
ank	Team	Total
	Pitt	7
	Mount St. Mary's	7
	Duke	7
	Kentucky	7
	CALIFORNIA	6
	Montana	6
	Idaho	6
	Northwestern State	6
	Holy Cross	6

5.

#### MARCUS LEE NAMED SENIOR CLASS AWARD CANDIDATE

Marcus Lee is one of 30 student-athletes from men's basketball programs around the country

### CAL'S RECORD WHEN...

### **OVERALL**

• • • • • • • • • • • • • • • • • • • •	
Overall Record	8-23
Pac-12 Conference	2-16
Home	
Away	3-8
Neutral	0-3
Leading at Halftime	6-1
Trailing at Halftime	2-20
Tied at Halftime	0-2
In Overtime Games	1-0
Score 70 points, or more	
Score 80 points, or more	4-2
Hold opponent under 70 points	4-5
Hold opponent under 60 points	1-0
Against Ranked Opponents	0-4
Against Unranked Opponents	8-19
On Television	7-22
On Pac-12 Network	5-16
On ESPN/2/U	
On Fox	1-1
On CBS	1-0

### AGAINST OPPONENTS

Post Higher Shooting Percentage	-3
Post Lower Shooting Percentage2-2	20
Same Shooting Percentage0-	-0
Post More Rebounds6-1	0
Post Fewer Rebounds2-1	2
Same Rebounds as Opponent0-	-1
Post More Turnovers3-1	1
Post Fewer Turnovers4	-9
Same Turnovers as Opponent1-	-3
Post More Assists2-	-3
Post Fewer Assists6-2	20
Same Assists as Opponent0-	-0

### **MISCELLANEOUS**

Longest Win Streak	W3
Longest Losing Streak	L9
Current Active Streak	L7
Most Points in 1st Half	
Fewest Points in 1st Half	
Most Points in 2nd Half	
Fewest Points in 2nd Half	
Most Points in OT	
Fewest Points in OT	

### **CAL AGAINST CONFERENCES**

American Athletic0-1
Atlantic 100-1
Big Sky 0-1
Big West3-1
Mountain West 1-0
Pac-122-16
Pac West 0-1
Southern 1-0
Southland0-1
WAC 1-0
West Coast0-1

### FAST BREAK Five Fast Facts on: Grant Anticevich

### **FEELS LIKE HOME**

Adjusting to life in Berkeley has been a seamless adjustment for Anticevich because he views his new locale as similar to his hometown of Sydney, Australia.

"Of all the places that I've visited in America, the Bay Area, and Berkeley in particular is the most similar to Sydney," Anticevich explained. "San Francisco isn't too dissimilar to Sydney. Geographically it's a bit different, but lifestyle wise, and demographically it's similar to Sydney, so it's been an easy transition."

### **PICTURE THIS**

Starting at a young age, Anticevich grew passionate about photography, and it is a hobby he still enjoys to this day because of his grandfather's influence.

"My grandfather really enjoys photography. He loves it, and is passionate about it," Anticevich discussed. "He's been doing that all his life pretty much, and he kind of just introduced me to it. He loves it as a hobby, and that's his passion, so I kind of just started doing it with him, it grew on me, and now I love it too."

### ZDRAVO!

Something unique about Anticevich is that along with English he is fluent in Croatian. His family is originally from Croatia, so he uses the language to communicate with immediate and extended family members.

### **GOLDEN OLDIES**

Anticevich has a deep appreciation for previous eras' music and enjoys listening to artists such as Dean Martin and Frank Sinatra.

"I really listen to any type of music, but Dean Martin is probably one of my favorite singers," Anticevich said. "Even Frank Sinatra, I would have to put him in there too. Dean Martin is my guy though.

Anticevich also enjoys listening to AC/DC ("the Australian band"), the Drifters and the Beatles.

### **PSYCHED UP**

Anticevich has his sights set on potentially majoring in Psychology because of the variety of job opportunities it presents.

"It's a major that's applicable in a lot of areas," Anticevich explained. "I'm not sure what area of psychology I would be interested in going into yet, but I figured that psychology is a great major to have. You can use it in a lot of areas, and a lot of different fields. You don't pigeonhole yourself by doing psychology, so I feel like it's a great option for me."

### **BONUS:**

Favorite Athletes: Rafael Nadal and Roger Federer Favorite TV Shows: Modern Family and The Office Favorite Movies: The Longest Yard and Space Jam Favorite Food: Seafood Favorite Superhero: Spiderman who was recognized as a candidate for one of the most prestigious awards in college athletics – the Senior CLASS Award. An acronym for Celebrating Loyalty and Achievement for Staying in School  $\ensuremath{\mathbb{B}}$ , the Senior CLASS Award focuses on the total student-athlete and encourages students to use their platform in athletics to make a positive impact as leaders in their communities.

Lee, a social welfare major, is no stranger to acts of community service, earning All-NCAA Community Service, SEC Community Service and Allstate Good Works Team recognition while he was at Kentucky. At Cal, he is a member of the Student Athlete Advisory Committee (SAAC) and Cal's Pac-12 SAAC representative, partnering with 23 Pac-12 student-athletes to change the views on equality empowerment. He has attended numerous community service events in the Bay Area and in Lexington, including serving a pancake breakfast to seniors, spreading holiday cheer at the Children's Hospital Oakland, organizing a blanket drive and visiting children affected by pediatric hospitalization.

### **OKOROH ON KAREEM ABDUL JABBAR AWARD WATCH LIST**

Kingsley Okoroh is on the shortlist of the best collegiate centers in the nation. The Cal big man was named one of 20 players on the 2018 Kareem Abdul-Jabbar Center of the Year Award.

Okoroh enters his senior season following Pac-12 All-Defensive Honorable Mention laurels last year. He logged 74 blocks to become Cal's single-season blocked shots leader. The Derby, England native started 24 contests in 2016-17 – appearing in all 34 games – en route to averaging a career-best in points (4.6) and rebounds (5.5). During his junior season, Okoroh also averaged 2.2 blocks per a game and recorded four or more blocks in six outings, while also setting single-game career-highs with five blocks against Wyoming and 13 rebounds against No. 4 UCLA.

The list will be narrowed down to 10 candidates by mid-February, with five finalists announced in March and the winner crowned in April.

### **BEARS SIGN TOP 25 CLASS**

Head coach Wyking Jones first recruiting class is off to a strong start, signing a consensus Top 30 class, with three outlets listing Cal's 2018 signees as a Top 25 group. Top 100 recruits Jacobi Gordon (Houston, Texas) and Matt Bradley (San Bernardino, Calif.) and three-star California standout Andre Kelly have signed with the program. 247Sports and Scout gave the Bears the 18th-best class in the country. ESPN ranks the class 22nd. More notes on the class:

- Matt Bradley -- 97th in the ESPN 100, four-star shooting guard
- Jacobi Gordon -- 89th in the ESPN 100, No. 22 small forward in the country
- Andre Kelly Stockton Record's reigning All-Area Player of the Year who averaged 24.1 points, 15.2 rpg, 2.7 assists and 1.9 blocks as a junior.

### CAL TO OPEN NEXT SEASON IN CHINA

California men's basketball will open the 2017-18 season against Yale in China in the fourth edition of the Pac-12 China Game presented by Alibaba Group. The flagship event of Pac-12 Global is designed to grow the global popularity of Pac-12 athletic programs and universities, fostering cultural exchange through sport, and creating unique educational experiences for Pac-12 student-athletes. In addition to the game, the trip will include educational and cultural experiences for student-athletes and university delegations. Specific date and location information will be announced at a later date.

### HAMILTON NAMED TO NABC HONORS COURT

Senior guard Nick Hamilton was recognized for his exemplary work in the classroom this summer, earning NABC Honors Court laurels. The Honors Court recognizes student-athletes who excelled in academics during the 2016-17 season, carrying a 3.2 GPA or higher.

Hamilton boasts a 3.74 cumulative GPA as a double major in legal studies and media studies. The Inglewood, Calif. product saw action in 12 games during the Bears' 2016-17 campaign after recovering from a knee injury during the 2015-16 season.

### **#PROBEARS**

When Ivan Rabb and Jabari Bird were drafted in the second round of the 2017 NBA Draft, they became the third and fourth draft picks in the last two seasons. The duo are among a number of #ProBears in the NBA, a list that

### 5 GAME 32: PAC-12 TOURNAMENT

#### includes:

- Jaylen Brown (Boston Celtics)
- Ryan Anderson (Houston Rockets)
- · Jabari Bird (Boston Celtics/Maine Red Claws two-way player)
- Ivan Rabb (Memphis Grizzlies/Hustle)
- Tyrone Wallace (LA Clippers)
- Allen Crabbe (Brooklyn Nets)
- Sean Marks (Brooklyn Nets General Manager)

### **NEW-LOOK BEARS**

California's new look extends beyond the nine newcomers on the squad, as the Golden Bears launched a 10-year partnership with global footwear and apparel leader Under Armour on June 1, 2017. The launch included a rebranding of several key athletics marks. The Cal script logo – one of the most iconic and recognizable marks in collegiate athletics – remains a staple, while two classic California symbols in the walking Bear and the block Ccombine to replace the old growling Bear logo. The Bears will also benefit from exclusive use of the custom Sather Stripe design, which pays homage to campus designs, including the Campanile.

### **NEWELLY-SURFACED**

As part of Cal's transition to Under Armour, the Golden Bears received updated facilities paid for with a bonus from the apparel giant. Along with new signage and decor throughout Haas Pavilion, Pete Newell Court now displays the traditional Cal script logo at center court on the first-grade maple. The old maple wood surface was used for 17 seasons, reaching the end of its functional lifespan. The Sather Stripe makes an appearance on both baselines, as does the new font, again spelling out California and Golden Bears.

### GAME-BY-GAME STARTING LINEUPS

OPPONENT	LINEUP					RESULT
UC Riverside	Winston	Coleman	Hamilton	Lee	Okoroh	L
Cal Poly	Winston	Coleman	Sueing	Lee	Okoroh	W
Maui Inv: Wofford	McNeill	Coleman	Sueing	Lee	Okoroh	W
Maui Inv: Wichita St.	McNeill	Coleman	Sueing	Lee	Okoroh	L
Maui Inv: VCU	McNeill	Coleman	Sueing	Lee	Okoroh	L
Maui Inv: Chaminade	McNeill	Coleman	Sueing	Lee	Okoroh	L
CSUN	McNeill	Coleman	Harris-Dyson	Sueing	Lee	W
Saint Mary's (CA)	McNeill	Coleman	Harris-Dyson	Sueing	Lee	L
Central Arkansas	McNeill	Coleman	Harris-Dyson	Sueing	Lee	L
at San Diego State	McNeill	Coleman	Hamilton	Sueing	Lee	W
Cal State Fullerton	McNeill	Coleman	Hamilton	Sueing	Lee	W
at Seattle	McNeill	Coleman	Hamilton	Sueing	Lee	W
Portland State	McNeill	Coleman	Hamilton	Sueing	Lee	L
at Stanford	McNeill	Coleman	Hamilton	Sueing	Lee	W
USC	McNeill	Coleman	Sueing	Lee	Okoroh	L
UCLA	McNeill	Coleman	Harris-Dyson	Sueing	Lee	L
at Washington	McNeill	Coleman	Harris-Dyson	Sueing	Lee	L
at Washington State	McNeill	Coleman	Harris-Dyson	Sueing	Lee	L
Arizona	McNeill	Coleman	Harris-Dyson	Sueing	Lee	L
Arizona State	McNeill	Harris-Dyson	Sueing	Lee	Okoroh	L
at UCLA	McNeill	Harris-Dyson	Sueing	Lee	Okoroh	L
at USC	McNeill	Harris-Dyson	Sueing	Lee	Okoroh	L
Oregon	McNeill	Harris-Dyson	Sueing	Lee	Okoroh	L
Oregon State	McNeill	Harris-Dyson	Sueing	Lee	Okoroh	W
at Colorado	McNeill	Harris-Dyson	Sueing	Lee	Okoroh	L
at Utah	McNeill	Harris-Dyson	Sueing	Lee	Okoroh	L
Stanford	McNeill	Harris-Dyson	Sueing	Lee	Okoroh	L
Washington State	McNeill	Harris-Dyson	Sueing	Lee	Okoroh	L
Washington	McNeill	Hamilton	Sueing	Lee	Okoroh	L
at Arizona State	McNeill	Coleman	Harris-Dyson	Sueing	Lee	L
at Arizona	McNeill	Coleman	Harris-Dyson	Sueing	Lee	L
vs Stanford						

### ROSTER

NO.	NAME	POS.	HT.	WT.	YR.	HOMETOWN/PREV. SCHOOL(S)
0	Jacob Orender	G	6-0	175	Jr.	Jacksonville Beach, Fla./Fletcher HS/Lafayette
1	Darius McNeill	G	6-3	175	Fr.	Houston, Texas/Westfield HS
2	Juhwan Harris-Dyson	G	6-5	198	Fr.	Northridge, Calif./Heritage Christian
3	Paris Austin	G	6-0	175	R-So.	Oakland, Calif./Bishop O'Dowd/Boise State
10	Justice Sueing	F	6-7	209	Fr.	Honolulu, Hawai'i/Mater Dei
12	Austin McCullough	G	6-4	197	Fr.	Birmingham, Ala./Portage Central HS
13	Jules Erving	F	6-6	185	Fr.	Atlanta, Ga./Holly Innocents' Episcopal
14	Don Coleman	G	6-3	193	Jr.	Augusta, Ga./Butler HS/Lawson State CC
15	Roman Davis	F	6-7	204	So.	Carson, Calif./Windward HS
20	Derek King	G	6-3	198	Sr.	Shanghai, China/Santa Teresa HS/Foothill College
21	Nick Hamilton	G	6-3	201	Sr.	Los Angeles, Calif./Westchester HS
22	Kingsley Okoroh	С	7-1	267	Sr.	Derby, England/Westwind Prep
24	Marcus Lee	F	6-11	225	Sr.	Antioch, Calif./Deer Valley HS/Kentucky
25	Deschon Winston	G	6-2	175	Fr.	Lake Balboa, Calif./Birmingham HS
34	Grant Anticevich	F	6-8	217	Fr.	Sydney, Australia/Newington College
42	Cole Welle	F	6-8	230	Sr.	Aptos, Calif./Aptos HS

### **COACHES AND STAFF**

Head Coach: Wyking Jones, 1st season as HC (Loyola Marymount, 1995) Associate Head Coach: Tim O'Toole, 2nd season (Fairfield, 1987) Assistant Coach: Chris Walker (Villanova, 1992) Assistant Coach: Theo Robertson (California, 2010) Strength & Conditioning Coach: Jordan Jackson Director of Operations: Keith Brown Assistant Director of Operations: Christopher Oakes Assistant Director of Operations: Stephanie Toovey Director of Scouting & Video: Mitch Elkins Video Intern: Brandon Brenseke Athletic Trainer: Barry Parsons

### **PRONUNCIATIONS**

WHY-king
ann-TEE-sev-itch
JAH-won
mick-CULL-uh
oh-CORE-oh
OR-render
WELL-e
duh-shawn

## **CAL IN THE PAC-12 TOURNAMENT**

### **PAC-12 TOURNAMENT RECORDS**

INDIVIDUAL	
Points	41, Leon Powe vs. Oregon, 2006
Field Goals	14, Leon Powe vs. Oregon, 2006
FG Attempted	21, Keith Smith, Stanford, 1990
FG Percentage	.875, Jon Wheeler vs. Oregon State, 1987 (7-8)
	.875, Keith Smith vs. USC, 1988 (7-8)
<b>3-Point Field Goals</b>	6, Ryan Drew vs. USC, 1988
	6, Ryan Forehan-Kelly vs. UCLA, 2002
	6, Ryan Anderson vs. Oregon State, 2007
3-Point FG Attempted	
	10, Ryan Anderson vs. Oregon State, 2007
	10, Allen Crabbe vs. Colorado, 2012
3-Point FG Pct.	1.000, Theo Robertson vs. Oregon, 2006 (3-3)
Free Throws	13, Leon Powe vs. Oregon, 2006
FT Attempted	18, Leon Powe vs. Oregon, 2006
FT Percentage Rebounds	1.000, Jerome Randle vs. UCLA, 2010 (9-9)
Assists	20, Leon Powe vs. USC, 2006
Blocks	10, Tyrone Wallace vs. Oregon State, 2016
DIUCKS	4, Ivan Rabb vs. Oregon State, 2016 4, David Kravish vs. Colorado, 2014
Steals	5, Jorge Gutierrez vs. Washington, 2010
Stears	5, Jorge Gutierrez vs. Washington, 2010
TEAM	
Points	91 vs. Oregon, 2006
Field Goals	33 vs. Oregon, 2010
FG Attempted	68 vs. Utah, 2016
FG Percentage	.683 vs. USC 1988 (28-41)
<b>3-Point Field Goals</b>	12 vs. Oregon State, 2007
3-Point FG Attempted	6
3-Point FG Percentag	8 , (, ,
Free Throws	33 vs. Oregon, 2006
FT Attempted	43 vs. Oregon, 2006

.905 vs. UCLA, 2010 (19-21)

44 vs. Oregon State, 2007

6 vs. Oregon State, 2016

20 vs. UCLA, 2002

6 vs. Colorado, 2014

6 vs. Oregon, 2010

10 vs. UCLA, 2002

3-Point FG Percentage Free Throws FT Attempted FT Percentage Rebounds Assists Blocks

Steals

### **YEAR-BY-YEAR RESULTS**

**2017 - 5TH SEED** 1R: W, Oregon State, 67-62 QF: W, Utah, 78-75 SF: L, Oregon, 73-65

**2016 - 3RD SEED** QF: W, Oregon State, 76-68 SF: L, Utah, 82-78 (OT)

**2015 - 8TH SEED** 1R: W, Washington State, 84-59 QF: L, UCLA, 96-70

**2014 – 4TH SEED** QF: L, Colorado, 59-56

**2013 – 2ND SEED** QF: L, Utah, 79-69 (OT)

**2012 - 2ND SEED** QF: W, Stanford, 77-71 SF: L, Colorado, 70-59

**2011 – 5TH SEED** QF: L, USC, 70-56

**2010 - 1ST SEED** QF: W, Oregon, 90-74 SF: W, UCLA, 85-72 F: L, Washington, 79-75

**2009 - 3RD SEED** QF: L, USC, 79-75

**2008 - 8TH SEED** 1R: W, Washington, 84-81 QF: L, UCLA, 88-66 **2007 - 8TH SEED** 1R: W, Oregon State, 70-51

QF: W, UCLA, 76-69 (OT) SF: L, Oregon, 81-63 **2006 - 3RD SEED** 

QF: W, USC, 82-67 SF: W, Oregon, 91-87 (20T) F: L, UCLA, 71-52

**2005 - 8TH SEED** QF: L, Arizona, 88-63

**2004 - 4TH SEED** QF: L, Oregon, 87-82

**2003 - 3RD SEED** QF: W, Oregon State, 69-46 SF: L, USC, 79-62

**2002 - 3RD SEED** QF: W, UCLA 67-61 SF: L, Arizona, 90-78

**1990 - 3RD SEED** QF: L, Stanford, 77-61

**1989 – 5TH SEED** QF: L, Oregon State, 79-66

**1988 - 9TH SEED** OR: W, USC, 75-59 QF: L, Arizona, 88-64

**1987 - 4TH SEED** QF: W, Oregon State, 64-57 SF: L, UCLA, 75-68

## **ALL-TOURNAMENT PLAYERS**

2006 (2): Leon Powe (MVP), Ayinde Ubaka
2007 (1): Ryan Anderson
2010 (3): Jerome Randle, Theo Robertson, Jamal Boykin
2016 (1): Ivan Rabb



### JONES FAST FACTS

Hometown	Inglewood, Calif.
College	Loyola Marymount, 1995
Bachelor's of A	Arts, Business Administration
Family	Wife, Estrella
	Children, Jameel and Zoe

### PLAYING HISTORY

**1991-95** ......Doyola Marymount **1995-2001** ...... Professional (Italy, France, Japan, Lebanon, South Korea)

#### **PLAYING HONORS**

Two-time All-West Coast Conference - Loyola
Marymount

- 1,076 career points Loyola Marymount
- 493 rebounds Loyola Marymount

#### **COACHING HISTORY**

2009-11 ...... New Mexico (Assistant Coach) 2011-15 .....Louisville (Assistant Coach) 2015-17 .....California (Assistant Coach) 2017-present .....California (Head Coach)

### POSTSEASON EXPERIENCE

#### at New Mexico (as a coach)

• 2010 NCAA Tournament (second round)

• 2011 NIT (second round)

### at Louisville (as a coach)

- 2012 NCAA Tournament (Final Four)
- 2013 NCAA Tournament (Champion)
- 2014 NCAA Tournament (Sweet 16)
- 2015 NCAA Tournament (Elite 8)

#### at California (as a coach)

- 2016 NCAA Tournament (first round)
- 2017 NIT (first round)

### **CHAMPIONSHIPS**

#### at Louisville (as a coach)

2013 NCAA Tournament Champions

### NBA PLAYER DEVELOPMENT

Jabari Bird, Jaylen Brown, Gorgui Dieng, Montrezl Harrell, Ivan Rabb, Terry Rozier, Peyton Siva, Russ Smith, Tony Snell and Tyrone Wallace.

### HEAD COACH WYKING JONES

With more than 15 years of collegiate coaching experience, Wyking Jones was introduced as California's head coach on March 24, 2017.

Prior to his tenure as head coach, Jones served as an assistant coach at Cal for two seasons under Cuonzo Martin in 2015-16 and 2016-17.

Charged with coaching Cal's big men, Jones helped forward Ivan Rabb become a two-time All-Pac-12 performer and Jaylen Brown earn All-Pac-12 and Pac-12 Freshman of the Year honors in 2015-16. In addition, center Kingsley Okoroh set a school record with 74 blocks in 2016-17.

In his first season with the Golden Bears, Jones helped steer Cal to the program's first NCAA Tournament bid since 2013 and the program's highest tournament seeding, a No. 4 seed. Cal's defense earned top marks, leading the Pac-12 with just 67.3 points allowed per game and finishing in the top three for rebounding. The Bears went 23-11 and extended their home winning streak to 19 games, dating back to the 2014-2015 season.

The Bears continued their success in 2016-17 by pushing their home winning streak to a program-record 27 games and once again led the league in defense, limiting opponents to 63.4 ppg and 40.0 percent shooting. Cal finished the season with a 21-13 record and earned the top seed in the National Invitation Tournament.

Throughout his career, Jones has also been instrumental in the development of 11 current and former NBA players, including standout Golden Bear Jaylen Brown, plus Terry Rozier, Gorgui Dieng, Montrezl Harrell, Tony Snell, Russ Smith and Peyton Siva.

Jones, a native of Inglewood, Calif., returned to his home state with 12 years of experience as a coach at the collegiate level and was introduced as Martin's assistant on April 23, 2015. He joined the Golden Bears' staff after serving as an assistant coach at Louisville for four seasons. During his time on the Cardinals' coaching staff, UofL's combined record was 123-30. Louisville captured the 2013 NCAA Championship and reached two Final Fours over the past four seasons. The Cardinals completed the 2014-15 season with a 27-9 record, reaching the NCAA Tournament regional final.

Prior to Louisville, Jones served two seasons on the coaching staff at New Mexico where the Lobos won 52 games in two seasons, including a school-record 30-win campaign in 2010. New Mexico finished the 2010 season ranked eighth in the Associated Press national poll.

Jones served as an assistant coach for five seasons from 2002-06 at Pepperdine, where he was the Waves' recruiting coordinator. He got his start in coaching at his alma mater, Loyola Marymount, during the 1996-97 season.

As an assistant coach, Jones boasts one national championship, two Final Four runs, seven NCAA Tournament appearances, an Elite Eight and Sweet 16 run and 10 NBA Draft selections.

He was a standout at LMU from 1991-95 under head coach John Olive, where his 1,076 career points rank 24th all-time in the program's history. Jones also collected 493 career rebounds during his career with the Lions. He was a two-time All-West Coast Conference selection, highlighted by a 19.7 ppg average as a junior. He earned his bachelor's degree in business administration from Loyola Marymount in 1995.

Jones played professional basketball from 1995-2001 in Italy, France, Japan, Lebanon and South Korea. He also served on the staff at Nike Elite Youth Basketball for three years, where he was the Travel Team Manager for more than 45 programs.

Jones and his wife, Estrella, have a son, Jameel and a daughter, Zoe.

# **JACOB ORENDER**

### JR | Guard | 6-0 | 175 | Jacksonville, Fla. | Lafayette College Major: Undeclared

• Saw one minute of action at ASU

- Made his Cal debut in the seventh game of the
- season against CSUN, tallying one minute of action
- Two minutes in exhibition over Providence
- Saw action in 12 games at Lafayette College,
- hitting his first collegiate three-pointer at La Salle
- Three-year starter and two-year captain at

Fletcher High School who averaged 22.6 points as a senior.

### **BEAR BITES**

• Enjoys surfing and collecting shark teeth, with an interest in Marine Biology as a major.

 Mother, Donna, played pro basketball in the WBL for the New York Stars, New Jersey Gems and Chicago Hustle. She later became the second president of the NBA.

## 2017-18 GAME-BY-GAME STATS

OPPONENT	DATE (	GS MIN	FG-A	FG%	3FG-A	3FG%	FT-A	FT%	0	D	R	PF	Α	<b>TO</b>	BLK	STL	PTS
UC RIVERSIDE	11/10/17	DNP															
CAL POLY	11/12/17	DNP															
WOFFORD	11/16/17	DNP															
WICHITA STATE	11/20/17	DNP															
VCU	11/21/17	DNP															
CHAMINADE	11/22/17	DNP															
CSUN	11/28/17	1	0-0	.000	0-0	.000	0-0	.000	0	0	0	1	0	0	0	0	0
SAINT MARY'S	12/2/17	DNP															
CENTRAL ARKANSAS	12/6/17	DNP															
AT SAN DIEGO STATE	12/9/17	DNP															
CSU FULLERTON	12/16/17	DNP															
AT SEATTLE	12/19/17	DNP															
PORTLAND STATE	12/21/17	DNP															
AT STANFORD	12/30/17	DNP															
USC	1/4/18	DNP															
UCLA	1/6/18	DNP															
AT WASHINGTON	1/11/18	DNP															
AT WASHINGTON ST.	1/13/18	DNP															
ARIZONA	1/17/18	DNP															
ARIZONA ST.	1/20/18	DNP															
AT UCLA	1/25/18	DNP															
AT USC	1/28/18	DNP															
OREGON	2/1/18	DNP															
OREGON STATE	2/3/18	DNP															
AT COLORADO	2/7/18	DNP															
AT UTAH	2/10/18	DNP															
STANFORD	2/18/18	DNP															
WASHINGTON ST.	2/22/18	DNP															
WASHINGTON	2/24/18	DNP															
AT ARIZONA ST.	3/1/18	1	0-0	.000	0-0	.000	0-0	.000	0	0	0	0	0	0	0	0	0
AT ARIZONA	3/3/18	DNP															



### **GAME HIGHS**

POINTS	
Season	
Career	
REBOUNDS	
Season	
Career	
ASSISTS	
Season	_
Career	
00.001	
BLOCKS	
Season	
Career	
STEALS	
Season	-
Career	

	VANLEN JIAIJ																	
YEAR	GP-GS	MIN	AVG	FG-A	PCT	3FG-A	PCT	FT-A	PCT	REBS	AVG	PF	AST	<b>TO</b>	BLK	STL	PTS	AVG
2017-18	2-0	2	1.0	0-0	.000	0-0	.000	0-0	.000	0	0.0	1	0	0	0	0	0	0.0
TOTAL	2-0	2	1.0	0-0	.000	0-0	.000	0-0	.000	0	0.0	1	0	0	0	0	0	0.0

# **DARIUS MCNEILL**

### FR | Guard | 6-3 | 175 | Houston, Texas | Westfield HS Major: Undeclared

• Has scored in double figures in 18 games while

- turning in 19 games with multiple triples · Owned a career-long 12-game three-pointer
- streak from Nov. 10 to Dec. 16.
- Averaged 25.0 points over two-game stretch
- including CSU Fullerton and Seattle
- Logged career-best totals in points (30),
- rebounds (6), assists (6) and steals (5) against **CSU** Fullerton
- Scored 22 points against CSUN, including a 6-7 mark from beyond the arc
- · First career blocks came against Cal Poly

 Made his Golden Bear debut off the bench against UC Riverside, tallying 3 points, 2 rebounds and 2 assists

• Saw a game-high 35 minutes in exhibition over Providence with 8 points and 4 assists

#### **HIGH SCHOOL**

· Four-star recruit according to ESPN who was the No. 21 overall player in the state of Texas Averaged 23.4 points and five assists in his senior season at Westfield.

### **BEAR BITES**

 Originally committed to Iowa State before asking for his release to join the Bears

· Played for Cal assistant coach Chris Walker's Houston Hoops squad

### 2017-18 GAME-BY-GAME STATS

OPPONENT	DATE	GS	MIN	FG-A	FG%	3FG-A	3FG%	FT-A	FT%	0	D	R	PF	A	т0	BLK	STL	PTS
UC RIVERSIDE	11/10/17		23	1-6	.167	1-2	.500	0-0	.000	0	2	2	2	2	1	0	0	3
CAL POLY	11/12/17		30	1-5	.200	1-4	.250	2-4	.500	1	2	3	3	4	2	2	0	5
WOFFORD	11/16/17	*	32	7-11	.636	3-7	.429	0-0	.000	0	3	3	1	4	1	0	2	17
VS WICHITA STATE	11/20/17	*	36	4-12	.333	2-4	.500	6-6	1.000	0	4	4	2	4	4	0	2	16
VS VCU	11/21/17	*	23	4-6	.667	2-4	.500	0-0	.000	0	2	2	4	2	3	0	1	10
VS CHAMINADE	11/22/17	*	29	8-13	.615	2-5	.400	0-2	.000	1	2	3	3	1	2	0	0	18
CSUN	11/28/17	*	34	8-11	.727	6-7	.857	0-0	.000	0	4	4	1	3	2	0	0	22
SAINT MARY'S	12/2/17	*	38	1-7	.143	1-5	.200	0-0	.000	0	5	5	1	3	2	0	0	3
CENTRAL ARKANSAS	12/6/17	*	24	3-7	.429	2-5	.400	2-2	1.000	1	5	6	2	2	2	0	0	10
AT SAN DIEGO STATE	12/9/17	*	26	3-5	.600	2-3	.667	2-2	1.000	0	0	0	4	1	1	0	1	10
CSU FULLERTON	12/16/17	*	43	11-17	.647	4-7	.571	4-6	.667	1	5	6	4	6	4	0	5	30
AT SEATTLE	12/19/17	*	29	9-16	.563	2-6	.333	0-0	.000	0	1	1	2	1	1	0	2	20
PORTLAND STATE	12/21/17	*	26	2-7	.286	0-2	.000	6-8	.750	0	3	3	0	1	4	0	2	10
AT STANFORD	12/30/17	*	33	5-11	.455	3-6	.500	0-0	.000	0	2	2	5	1	2	0	3	13
USC	1/4/18	*	31	2-8	.250	2-5	.400	0-0	.000	1	3	4	1	2	4	0	2	6
UCLA	1/6/18	*	26	4-9	.444	3-6	.500	1-2	.500	0	0	0	4	4	1	1	0	12
AT WASHINGTON	1/11/18	*	40	4-11	.364	1-6	.167	0-1	.000	1	0	1	2	1	4	0	0	9
AT WASHINGTON ST.	1/13/18	*	36	3-13	.231	2-9	.222	0-0	.000	1	5	6	1	1	0	0	1	8
ARIZONA	1/17/18	*	31	1-5	.200	1-4	.250	0-0	.000	0	0	0	3	1	3	0	2	3
ARIZONA ST.	1/20/18	*	38	5-13	.385	4-9	.444	2-3	.667	1	3	4	3	1	0	2	0	16
AT UCLA	1/25/18	*	39	2-16	.125	0-6	.000	3-4	.750	0	2	2	3	5	3	0	1	7
ATUSC	1/28/18	*	39	4-13	.308	2-7	.286	3-3	1.000	0	5	5	2	3	7	1	1	13
OREGON	2/1/18	*	39	3-16	.188	0-8	.000	0-0	.000	0	1	1	1	5	2	0	2	6
OREGON ST.	2/3/18	*	38	5-11	.455	3-9	.333	3-4	.750	0	1	1	0	3	1	0	0	16
AT COLORADO	2/7/18	*	37	3-11	.273	2-6	.333	4-4	1.000	0	3	3	3	2	1	0	3	12
AT UTAH	2/10/18	*	33	4-14	.286	2-9	.222	0-0	.000	1	5	6	2	1	3	0	0	10
STANFORD	2/18/18	*	23	2-7	.286	1-4	.250	0-0	.000	0	0	0	5	1	2	0	3	5
WASHINGTON ST.	2/22/18	*	35	3-11	.273	3-8	.375	0-0	.000	0	3	3	4	3	1	0	0	9
WASHINGTON	2/24/18	*	32	6-12	.500	3-7	.429	2-3	.667	0	4	4	4	0	3	0	0	17
AT ARIZONA ST.	3/1/18	*	34	1-5	.200	0-3	.000	0-0	.000	0	5	5	2	1	3	0	2	2
AT ARIZONA	3/3/18	*	38	2-10	.200	2-7	.286	0-0	.000	0	3	3	1	1	0	0	1	6



### **GAME HIGHS**

### **POINTS**

Season	30, vs CSU Fullerton, 12/16/17
Career	Same

#### **REBOUNDS**

Season	6, 4x, last at Utah, 2/10/18
Career	Same

### ASSISTS

Season 6, vs CSU Fullerton, 12/16/17 Career

Same

Same

### **BLOCKS**

Season	2, 2x, last vs Arizona State,
	1/20/18
Career	Same

#### **STEALS**

5, vs CSU Fullerton, 12/16/17 Season Career

YEAR	GP-GS	MIN	AVG	FG-A	PCT	3FG-A	PCT	FT-A	PCT	REBS	AVG	PF	AST	<b>TO</b>	BLK	STL	PTS	AVG
2017-18	31-29	1015	32.7	121-319	.379	62-180	.344	40-54	.741	92	3.0	75	70	69	6	36	344	11.1
TOTAL	31-29	1015	32.7	121-319	.379	62-180	.344	40-54	.741	92	3.0	75	70	69	6	36	344	11.1

# JUHWAN HARRIS-DYSON

### FR | Guard | 6-5 | 198 | Northridge, Calif. | Heritage Christian Major: Undeclared

· Nearly tallied Cal's first triple-double in more than 30 years with a 10-point, 9-rebound and 7-assist effort vs. Washington State

Career-high 13 points against Stanford

· First double-double of his collegiate career came in a 10-point, career-high 11-rebound outing at Washington State

- Recorded a career-high 5 steals at Washington
- Back-to-back games with career-high 10 points

2

- against USC and UCLA · Balanced action at Seattle with 6 points, 6
- rebounds and 2 steals • Earned his first career start against CSUN,
- logging career-highs in points (10), rebounds (5) and assists (4)
- · First assist and block of his career came against No. 6 Wichita State

· Earned his first minutes against Wofford, logging

2 points and 3 rebounds in 13 minutes · Missed first two games and the exhibition game due to illness


### **HIGH SCHOOL**

- Four-star guard according to ESPN and Scout
- John R. Wooden High School Player of the Year

in 2017, scoring more than 500 points as a senior • Originally committed to the Bears under former head coach Cuonzo Martin

#### **BEAR BITES**

· Nicknamed "Spiderfly" by his father, Jeff Dyson



### **GAME HIGHS**

							POINTS	
							Season	13, vs Stanford, 2/18/18
R	ы	A	то	BLK	сті	DTC	Career	Same
n	P	A	10	DLK	311	P13	Garoor	Canto
3	0	0	0	0	0	2	REBOUNI	DS
3		1	3	1	0	3	Season	11 at Washington St.,
1	0	1	1	0	1	3	0000011	1/13/18
3	1	1	1	0	3	2		
5		4	1	0	0	10	Career	Same
2		0	3	1	0	2		
9		1	2	1	0	10	4001070	
2		0	0	0	0	4	ASSISTS	
0		0	1	0	1	0	Season	7 vs Washington St., 2/22/18
6		0	0	0	2	6	Career	Same
1		1	3	0	1	8		
1		0	1	0	0	0		
4		3 2	2 2	0 0	1 2	10 10	BLOCKS	
7		2	2	1	2 5	6	Season	1, 7x, last at Arizona, 3/3/18
	5 1 1	3 1	3 3	0	5 1	10		
3		0	3	0	3	5	Career	Same
4		2	1	0	1	10		
4		0	2	Õ	1	6	CTEALC	
0		1	2	0	1	1	STEALS	
2		1	3	0	1	4	Season	5, at Washington, 1/11/18
2	3	1	3	1	1	9	Career	Same
0	5	0	1	0	1	9		
4	1	1	1	0	3	7		
3		0	2	1	1	13		
9		7	4	0	1	10		
2		0	0	0	0	2		
2		0	2	0	2	5		
3	5	0	2	1	1	9		

### 2017-18 GAME-BY-GAME STATS

OPPONENT	DATE	GS	MIN	FG-A	FG%	3FG-A	3FG%	FT-A	FT%	0	D	R	PF	Α	то	BLK	STL	PTS
UC RIVERSIDE	11/10/17		DNP															
CAL POLY	11/12/17		DNP															
WOFFORD	11/16/17		13	0-1	.000	0-0	.000	2-2	1.000	1	2	3	0	0	0	0	0	2
VS WICHITA STATE	11/20/17		18	1-3	.333	0-0	.000	1-2	.500	3	0	3	2	1	3	1	0	3
VS VCU	11/21/17		13	1-4	.250	0-1	.000	1-2	.500	0	1	1	0	1	1	0	1	3
VS CHAMINADE	11/22/17		11	1-1	1.000	0-0	.000	0-0	.000	1	2	3	1	1	1	0	3	2
CSUN	11/28/17	*	23	3-5	.600	0-1	.000	4-6	.667	3	2	5	4	4	1	0	0	10
SAINT MARY'S	12/2/17	*	10	1-1	1.000	0-0	.000	0-0	.000	0	2	2	2	0	3	1	0	2
CENTRAL ARKANSAS	12/6/17	*	26	4-7	.571	0-1	.000	2-3	.667	5	4	9	3	1	2	1	0	10
AT SAN DIEGO STATE	12/9/17		9	1-1	1.000	0-0	.000	2-2	1.000	1	1	2	0	0	0	0	0	4
CSU FULLERTON	12/16/17		5	0-0	.000	0-0	.000	0-0	.000	0	0	0	3	0	1	0	1	0
AT SEATTLE	12/19/17		21	2-3	.667	0-0	.000	2-3	.667	4	2	6	2	0	0	0	2	6
PORTLAND STATE	12/21/17		20	3-6	.500	0-0	.000	2-4	.500	0	1	1	1	1	3	0	1	8
AT STANFORD	12/30/17		5	0-1	.000	0-0	.000	0-2	.000	0	1	1	0	0	1	0	0	0
USC	1/4/18		20	3-4	.750	0-0	.000	4-5	.800	2	2	4	1	3	2	0	1	10
UCLA	1/6/18	*	20	5-9	.556	0-1	.000	0-2	.000	1	1	2	4	2	2	0	2	10
AT WASHINGTON	1/11/18	*	30	2-10	.200	0-1	.000	2-7	.286	2	5	7	3	3	3	1	5	6
AT WASHINGTON ST.	1/13/18	*	25	4-11	.364	0-2	.000	2-4	.500	7	4	11	1	1	3	0	1	10
ARIZONA	1/17/18	*	21	0-1	.000	0-0	.000	5-6	.833	2	1	3	2	0	3	0	3	5
ARIZONA ST.	1/20/18	*	26	4-6	.667	0-0	.000	2-4	.500	2	2	4	5	2	1	0	1	10
AT UCLA	1/25/18	*	22	3-4	.750	0-0	.000	0-1	.000	3	1	4	3	0	2	0	1	6
AT USC	1/28/18	*	22	0-4	.000	0-1	.000	1-2	.500	0	0	0	2	1	2	0	1	1
OREGON	2/1/18	*	21	2-4	.500	0-0	.000	0-1	.000	1	1	2	1	1	3	0	1	4
OREGON ST.	2/3/18	*	20	3-4	.750	0-0	.000	3-5	.600	1	1	2	3	1	3	1	1	9
AT COLORADO	2/7/18	*	22	4-6	.667	0-1	.000	1-2	.500	0	0	0	5	0	1	0	1	9
AT UTAH	2/10/18	*	24	3-6	.500	0-1	.000	1-4	.250	0	4	4	1	1	1	0	3	7
STANFORD	2/18/18	*	29	4-9	.444	0-1	.000	5-5	1.000	0	3	3	5	0	2	1	1	13
WASHINGTON ST.	2/22/18	*	33	4-9	.444	0-1	.000	2-2	1.000	2	7	9	4	7	4	0	1	10
WASHINGTON	2/24/18		10	1-3	.333	0-0	.000	0-0	.000	1	1	2	3	0	0	0	0	2
AT ARIZONA ST.	3/1/18	*	18	2-3	.667	0-0	.000	1-2	.500	1	1	2	2	0	2	0	2	5
AT ARIZONA	3/3/18	*	25	4-7	.571	0-0	.000	1-2	.500	1	2	3	5	0	2	1	1	9

	CAREER STATS																	
YEAR	GP-GS	MIN	AVG	FG-A	PCT	3FG-A	PCT	FT-A	PCT	REBS	AVG	PF	AST	TO	BLK	STL	PTS	AVG
2017-18	29-18	562	19.4	65-133	.489	0-12	.000	46-80	.575	98	3.4	68	31	52	7	34	176	6.1
TOTAL	29-18	562	19.4	65-133	.489	0-12	.000	46-80	.575	98	3.4	68	31	52	7	34	176	6.1

## PARIS AUSTIN

RS JR | Guard | 6-0 | 175 | Oakland, Calif. | Boise State Major: Undeclared

• Will sit out the 2017-18 season due to NCAA transfer rules after transferring from Boise State.

### **BEAR BITES**

3

- Best friend is former Cal standout Ivan Rabb, who he played with at Bishop O'Dowd
- Won a state championship in Haas Pavilion during his senior season
- Nicknamed "Chef Boy"
- Considers fellow Oakland native Damian Lillard
   a mentor
- First in his family to attend college



### **GAME HIGHS**

**POINTS** Season Career

27, vs. Wyoming, 2/18/17

### **REBOUNDS**

Season Career

--8, vs. Bradley, 12/20/15

### ASSISTS

Season Career

-9, at Nevada, 2/22/17

### BLOCKS

Season Career

1, twice , last vs. San Jose St., 2/25/17

### **STEALS**

Season Career

3, twice, last vs. New Mexico, 1/17/17

### **CAREER STATS (AT BOISE STATE)**

YEAR	GP-GS	MIN	AVG	FG-A	PCT	3FG-A	PCT	FT-A	PCT	REBS	ÂVG	PF	AST	<b>TO</b>	BLK	STL	PTS	AVG
2015-16	30-3	369	12.3	41-103	.398	6-23	.261	35-57	.614	46	1.5	25	35	22	0	9	123	4.1
2016-17	32-18	913	28.5	131-267	.491	7-33	.212	126-165	.764	108	3.4	62	90	73	2	20	395	12.3
2017-18	***RED	SHIRT YEA	\R***															
TOTAL	62-21	1,282	20.7	172-370	.465	13-56	.232	161-222	.725	154	2.48	87	125	95	2	29	518	8.4

# **JUSTICE SUEING**

FR | Forward | 6-7 | 209 | Honolulu, Hawai'i | Mater Dei Major: Undeclared -- Intended Pre-Med

• Has scored in double figures in 23 games this season, with six 20-point games

• Scored in double figures in all but two Pac-12 games

• 25 points against Washington State in Haas

• Surged to a career-best 27 points at Washington on 11-16 shooting, including 4-5 from downtown

• One rebound shy of his first career double-

double with 15 points, 9 boards vs. USCScored 8 points in the final 3 minutes of the

come-from-behind victory at Stanford, including 14 of his 18 in the second half

- Turned in 17 points and 6 boards at Seattle
- Turned in then-career highs of 23 points, 7
- rebounds against Chaminade
- Career-best 4 assists vs. Cal Poly in his first career start
- Made his Cal debut off the bench against UC Riverside, collecting 14 points, 5 rebounds, 3

### steals and 1 assist

• Suffered a stress fracture during Cal's preseason

### **HIGH SCHOOL**

Four-star prospect according to ESPN and three stars by Scout

• Averaged a team-high 18.2 points as a senior at Mater Dei High School in Santa Ana, Calif

### **BEAR BITES**

 Moved to Los Angeles to pursue high school basketball from Hawai'i

• Father, Justice, was a standout player at the University of Hawai'i under Riley Wallace from 1994-96 and played professionally in Israel and Luxembourg

### 2017-18 GAME-BY-GAME STATS

OPPONENT	DATE	GS	MIN	FG-A	FG%	3FG-A	3FG%	FT-A	FT%	0	D	R	PF	A	то	BLK	STL	PTS
UC RIVERSIDE	11/10/17		25	3-8	.375	0-1	.000	8-8	1.000	1	4	5	4	1	1	0	3	14
CAL POLY	11/12/17	*	29	4-6	.667	0-1	.000	4-5	.800	1	3	4	2	4	3	0	1	12
WOFFORD	11/16/17	*	26	3-4	.750	1-1	1.000	1-2	.500	1	3	4	3	0	4	0	1	8
VS WICHITA STATE	11/20/17	*	36	7-12	.583	4-6	.667	2-3	.667	1	5	6	3	0	4	2	1	20
VS VCU	11/21/17	*	25	2-5	.400	1-3	.333	6-8	.750	1	2	3	2	2	0	0	2	11
VS CHAMINADE	11/22/17	*	33	9-18	.500	0-3	.000	5-10	.500	3	4	7	2	1	0	1	2	23
CSUN	11/28/17	*	26	3-8	.375	0-2	.000	1-1	1.000	0	4	4	2	2	0	1	2	7
SAINT MARY'S	12/2/17	*	34	2-5	.400	2-4	.500	1-2	.500	2	2	4	1	2	4	1	2	7
CENTRAL ARKANSAS	12/6/17	*	35	1-5	.200	0-2	.000	0-0	.000	0	4	4	2	1	3	0	0	2
AT SAN DIEGO STATE	12/9/17	*	34	5-10	.500	2-4	.500	0-0	.000	1	5	6	3	0	3	1	4	12
CSU FULLERTON	12/16/17	*	29	2-5	.400	0-1	.000	4-6	.667	2	5	7	3	3	1	1	2	8
AT SEATTLE	12/19/17	*	36	7-12	.583	2-4	.500	1-4	.250	1	5	6	3	0	2	0	2	17
PORTLAND STATE	12/21/17	*	19	0-5	.000	0-1	.000	9-9	1.000	0	5	5	3	0	2	1	1	9
AT STANFORD	12/30/17	*	32	7-14	.500	0-3	.000	4-4	1.000	3	3	6	2	2	0	1	0	18
USC	1/4/18	*	32	6-16	.375	1-4	.250	2-3	.667	4	5	9	3	3	2	1	3	15
UCLA	1/6/18	*	37	8-13	.615	4-8	.500	2-4	.500	1	6	7	1	2	2	0	0	22
AT WASHINGTON	1/11/18	*	37	11-16	.688	4-5	.800	1-2	.500	3	5	8	1	0	4	0	2	27
AT WASHINGTON ST.	1/13/18	*	36	6-16	.375	2-9	.222	0-0	.000	3	5	8	5	2	5	1	4	14
ARIZONA	1/17/18	*	37	6-17	.353	0-6	.000	7-14	.500	3	6	9	1	1	1	1	2	19
ARIZONA ST.	1/20/18	*	28	4-11	.364	1-4	.250	3-3	1.000	0	5	5	3	3	1	0	1	12
AT UCLA	1/25/18	*	39	8-17	.471	4-9	.444	4-7	.571	2	6	8	2	2	4	0	0	24
AT USC	1/28/18	*	36	5-11	.455	2-6	.333	2-2	1.000	2	3	5	1	1	2	1	3	14
OREGON	2/1/18	*	28	4-10	.400	2-6	.333	2-2	1.000	2	1	3	3	2	1	0	0	12
OREGON ST.	2/3/18	*	24	3-8	.375	1-2	.500	4-5	.800	0	4	4	3	0	1	0	1	11
AT COLORADO	2/7/18	*	28	1-15	.067	1-5	.200	3-5	.600	2	0	2	4	0	1	0	2	6
AT UTAH	2/10/18	*	34	3-10	.300	1-5	.200	1-3	.333	1	2	3	2	1	2	0	2	8
STANFORD	2/18/18	*	36	7-19	.368	1-6	.167	0-0	.000	2	4	6	3	2	1	0	0	15
WASHINGTON ST.	2/22/18	*	38	9-17	.529	4-6	.667	3-4	.750	1	3	4	0	3	2	0	0	25
WASHINGTON	2/24/18	*	38	5-12	.417	1-5	.200	1-3	.333	2	3	5	1	1	4	1	1	12
AT ARIZONA ST.	3/1/18	*	31	5-14	.357	0-5	.000	3-3	1.000	2	3	5	3	0	4	0	3	13
AT ARIZONA	3/3/18	*	36	8-13	.615	0-3	.000	1-2	.500	0	5	5	4	1	2	1	0	17



### **GAME HIGHS**

POINTS Season 27, Career

27, at Washington, 1/11/18 Same

### REBOUNDS

Season 9, 2x, last vs Arizona, 1/17/18 Career Same

### ASSISTS

Season 4, vs Cal Poly, 11/12/17 Career Same

### **BLOCKS**

Season 2, vs Wichita State, 11/20/17 Career Same

### STEALS

Season 4, 2x, last at Washington St., 1/13/18 Career Same

	VAREER VIAIO																	
YEAR	GP-GS	MIN	AVG	FG-A	PCT	3FG-A	PCT	FT-A	PCT	REBS	AVG	PF	AST	TO	BLK	STL	PTS	AVG
2017-18	31-30	994	32.1	154-352	.438	41-130	.315	85-124	.685	167	5.4	75	42	66	15	47	434	14.0
TOTAL	31-30	994	32.1	154-352	.438	41-130	.315	85-124	.685	167	5.4	75	42	66	15	47	434	14.0

# **AUSTIN MCCULLOUGH**

### FR | Guard | 6-4 | 197 | Birmingham, Ala. | Portage Central **Major: Undeclared**

3FG-A 3FG%

.000

.000

.000

.000

.000

.000

.000

.000

.000

.000

.000

.000

.000

.000

.000

.000

.000

.000 2-2

· Scored his first career points as a Golden Bear by going 2-2 at the free throw line at ASU

- · Season-best 2 rebounds vs. Portland State
- First career rebound came against CSUN

 Dished out his first collegiate assist against Wichita State, followed it up with his first steal against VCU the next day

· Collegiate debut came as 7 minutes against UC Riverside

· Three points and two rebounds in exhibition over Providence

### **HIGH SCHOOL**

OPPONENT

CAL POLY

WOFFORD

VS VCU

CSUN

UC RIVERSIDE

VS WICHITA STATE

VS CHAMINADE

SAINT MARY'S

**CENTRAL ARKANSAS** 

AT SAN DIEGO STATE

CSU FULLERTON

PORTLAND STATE

AT WASHINGTON

AT WASHINGTON ST.

AT SEATTLE

AT STANFORD

USC

UCLA

**ARIZONA** 

AT UCLA

AT USC

OREGON

AT UTAH

STANFORD

**OREGON STATE** 

AT COLORADO

WASHINGTON ST.

WASHINGTON

AT ARIZONA ST.

AT ARIZONA

ARIZONA ST.

12

Became Portage Central High School's all-time

GS MIN FG-A FG%

3

2

7

9

1

7

4 0-0

14 0-0

3 0-0

2 0-1

9

2 0-0

1 0-0

9 0-0

1 0-0

DNP

3 0-3

5 0-2

DNP

DNP

0-2 .000 0-2

0-1

0-0

0-1

0-1

0-0

0-1

0-0

.000 0-0

.000 0-0

.000 0-1

.000 0-1

.000 0-0

.000 0-1

.000 0-0

.000 0-0

.000 0-0

.000 0-1

.000 0-0

.000 0-0

.000

.000 0-0

.000 0-0

.000 0-1

.000 0-3

0-0

DATE

11/10/17

11/12/17

11/16/17

11/20/17

11/21/17

11/22/17

11/28/17

12/2/17

12/6/17

12/9/17

12/16/17

12/19/17

12/21/17

12/30/17

1/4/18

1/6/18

1/11/18

1/13/18

1/17/18

1/20/18

1/25/18

1/28/18

2/1/18

2/3/18

2/7/18

2/10/18

2/18/18

2/22/18

2/24/18

3/1/18

3/3/18

leading scorer and the first player in school history to break the 1,000-point mark

· Averaged 17 points, seven rebounds, three assists, two steals and one block and shot 52 percent for the field and 45 percent from beyond the arc as a senior

### **BEAR BITES**

FT-A

0-0

0-0

0-0

0-0

0-0

0-0

0-0

0-0

0-0

0-0

0-0

0-0

0-0

0-0

0-0

0-0

0-0

FT%

.000 0 0 0 2 0 0

.000 0 0 0 0 0 0 0 0

.000 0 0 0 1 0 0 0 0 0

.000 0 0 0 2

.000 0 0 0 0 0 1 0 1 0

.000 0 0 0 1 0

.000

.000 0 0 0 0 0 0 0 0 0

.000 0 1 1 1 1 0 0 0 0

.000 0 0 0 0 0 0 0 0 0

.000 0 0

.000 0 2 2 0 0 0 0 0 0

.000 0 0 0 0 0 0 0 0 0

.000 0

.000 0 0 0

.000

.000 0 0 0 0 0 0 0 0 0

1.000 0 0 0

0 D R

0

1 1 1

0 0 0 0

0 0 0 1 0 1 0 0

0 0

· Intends to become a nurse. His interest in the medical field started at a young age when he traveled with his Dad, who works for a medical device company, and was able to spend time around doctors and nurses

## 2017-18 GAME-BY-GAME STATS PF A TO BLK STL PTS

0 0

0

0

0

0 0 0

0 0

0 0

0

0 0

0

1

0 0

0 0

1 0

0 0 0 0 0

0 0 0

0 0 2

1

1

0

0

0

0

### **POINTS**

Career	Same
<b>REBOUN</b>	<b>DS</b>
Season	2 vs Portland State, 12/21/17
Career	Same

**GAME HIGHS** 

2, at Arizona State, 3/1/18

### ASSISTS

Season

Season 1. 2x. last vs Central Arkansas. 12/6/17 Career Same

**BLOCKS** 

Season Career

### **STEALS**

Season Career

1, vs VCU, 11/21/17 Same

### CADEED STATS

	CARLER STATS																	
YEAR	GP-GS	MIN	AVG	FG-A	PCT	3FG-A	PCT	FT-A	PCT	REBS	AVG	PF	AST	<b>TO</b>	BLK	STL	PTS	AVG
2017-18	18-0	89	4.9	0-12	.000	0-10	.000	2-2	1.000	4	0.2	10	2	4	0	1	2	0.1
TOTAL	18-0	89	4.9	0-12	.000	0-10	.000	2-2	1.000	4	0.2	10	2	4	0	1	2	0.1

# **JULES ERVING**

### FR | Forward | 6-6 | 185 | Atlanta, Ga. | Holy Innocents' Episcopal Major: Undeclared

- Logged one rebound in his Cal debut against CSUN, notching one minute of action
- Has yet to see minutes in regular-season action
- One minute of action in exhibition over
- Providence

ODDONENT

13

- Captain of his Holy Innocents Episcopal squad
- Averaged more than 16 points in 22

appearances as a senior, also logging 4.5 rebounds, 1.3 assists, and 1.3 blocks per game

### **BEAR BITES**

• Son of NBA legend Julius Erving. Dr. J won three championships and four MVP awards as an ABA and NBA standout who was inducted into the 1993 Basketball Hall of Fame

DE A TO DIK STI DTS

## 2017-18 GAME-BY-GAME STATS

OPPONENT	DATE	GS	MIN	FG-A	FG%	3FG-A	3FG%	FT-A	FT%	0	D	R	PF	Α	10	BLK	SIL	PTS
UC RIVERSIDE	11/10/17		DNP															
CAL POLY	11/12/17		DNP															
WOFFORD	11/16/17		DNP															
WICHITA STATE	11/20/17		DNP															
VCU	11/21/17		DNP															
CHAMINADE	11/22/17		DNP															
CSUN	11/28/17		1	0-0	.000	0-0	.000	0-0	.000	0	1	1	0	0	0	0	0	0
SAINT MARY'S	12/2/17		DNP															
CENTRAL ARKANSAS	12/6/17		DNP															
AT SAN DIEGO STATE	12/9/17		DNP															
CSU FULLERTON	12/16/17		DNP															
AT SEATTLE	12/19/17		DNP															
PORTLAND STATE	12/21/17		DNP															
AT STANFORD	12/30/17		DNP															
USC	1/4/18		DNP															
UCLA	1/6/18		DNP															
AT WASHINGTON	1/11/18		DNP															
AT WASHINGTON ST.	1/13/18		DNP															
ARIZONA	1/17/18		DNP															
ARIZONA ST.	1/20/18		DNP															
AT UCLA	1/25/18		DNP															
AT USC	1/28/18		DNP															
OREGON	2/1/18		DNP															
OREGON STATE	2/3/18		DNP															
AT COLORADO	2/7/18		DNP															
AT UTAH	2/10/18		DNP															
STANFORD	2/18/18		DNP															
WASHINGTON ST.	2/22/18		DNP															
WASHINGTON	2/24/18		DNP															
AT ARIZONA ST.	3/1/18		DNP															
	3/3/18		DNP															
	CAL POLY WOFFORD WICHITA STATE VCU CHAMINADE CSUN SAINT MARY'S CENTRAL ARKANSAS AT SAN DIEGO STATE CSU FULLERTON AT SEATTLE PORTLAND STATE AT STANFORD USC UCLA AT WASHINGTON ST. ARIZONA AT WASHINGTON ST. ARIZONA AT UCLA AT	CAL POLY         11/12/17           WOFFORD         11/16/17           WICHITA STATE         11/20/17           VCU         11/21/17           CHAMINADE         11/22/17           CUU         11/21/17           CHAMINADE         11/22/17           CSUN         11/28/17           SAINT MARY'S         12/2/17           CENTRAL ARKANSAS         12/6/17           AT SAN DIEGO STATE         12/16/17           AT SEATTLE         12/16/17           PORTLAND STATE         12/16/17           AT STANFORD         12/30/17           USC         1/4/18           UCLA         1/6/18           AT WASHINGTON ST.         1/13/18           ARIZONA         1/17/18           ARIZONA         1/25/18           AT UCLA         1/25/18           AT USC         1/28/18           OREGON         2/1/18           OREGON STATE         2/3/18           AT UTAH         2/10/18           STANFORD         2/18/18           WASHINGTON ST.         2/22/18	CAL POLY         11/12/17           WOFFORD         11/16/17           WICHITA STATE         11/20/17           VCU         11/21/17           CHAMINADE         11/22/17           CSUN         11/28/17           SAINT MARY'S         12/2/17           CENTRAL ARKANSAS         12/6/17           AT SAN DIEGO STATE         12/9/17           CSU FULLERTON         12/16/17           AT SEATTLE         12/19/17           PORTLAND STATE         12/21/17           AT STANFORD         12/30/17           USC         1/4/18           UCLA         1/6/18           AT WASHINGTON ST.         1/13/18           ARIZONA         1/17/18           ARIZONA ST.         1/25/18           AT UCLA         1/25/18           AT UCLA         1/25/18           AT USC         1/28/18           OREGON         2/1/18           OREGON STATE         2/3/18           AT UTAH         2/10/18           STANFORD         2/18/18           WASHINGTON ST.         2/22/18	CAL POLY         11/12/17         DNP           WOFFORD         11/16/17         DNP           WOFFORD         11/16/17         DNP           VCU         11/21/17         DNP           VCU         11/21/17         DNP           CHAMINADE         11/22/17         DNP           CSUN         11/28/17         1           SAINT MARY'S         12/2/17         DNP           CENTRAL ARKANSAS         12/6/17         DNP           CSU FULLERTON         12/16/17         DNP           CSU FULLERTON         12/16/17         DNP           PORTLAND STATE         12/21/17         DNP           AT STANFORD         12/30/17         DNP           VCLA         1/6/18         DNP           AT WASHINGTON ST.         1/13/18         DNP           AT WASHINGTON ST.         1/25/18         DNP           AT UCLA         1/25/18         DNP           AT UCLA         1/25/18         DNP           AT USC         1/28/18         DNP           OREGON         2/1/18         DNP           AT UTAH         2/10/18         DNP           STANFORD         2/18/18         DNP	CAL POLY         11/12/17         DNP           WOFFORD         11/16/17         DNP           WOFFORD         11/16/17         DNP           VCU         11/20/17         DNP           VCU         11/21/17         DNP           CHAMINADE         11/22/17         DNP           CSUN         11/28/17         1         0-0           SAINT MARY'S         12/2/17         DNP           CENTRAL ARKANSAS         12/6/17         DNP           CENTRAL ARKANSAS         12/6/17         DNP           CSU FULLERTON         12/16/17         DNP           AT SAAN DIEGO STATE         12/19/17         DNP           CSU FULLERTON         12/16/17         DNP           AT STANFORD         12/30/17         DNP           VCLA         1/6/18         DNP           AT WASHINGTON ST.         1/13/18         DNP           AT WASHINGTON ST.         1/25/18         DNP           AT UCLA         1/25/18	CAL POLY         11/12/17         DNP           WOFFORD         11/16/17         DNP           WOFFORD         11/16/17         DNP           WICHITA STATE         11/20/17         DNP           VCU         11/21/17         DNP           CHAMINADE         11/22/17         DNP           CSUN         11/28/17         1         0-0         .000           SAINT MARY'S         12/2/17         DNP         .000         .001           SAINT MARY'S         12/2/17         DNP         .000         .000           AT SATTLE         12/19/17         DNP         .000         .000           STATFORD         12/30/17         DNP         .000         .000           UCLA         1/6/18         DNP         .000         .000         .000           AT WASHINGTON ST.         1/13/18         DNP         .00	CAL POLY       11/12/17       DNP         WOFFORD       11/16/17       DNP         WICHITA STATE       11/20/17       DNP         VCU       11/21/17       DNP         CHAMINADE       11/22/17       DNP         CSUN       11/22/17       DNP         CSUN       11/22/17       DNP         CENTRAL ARKANSAS       12/2/17       DNP         CENTRAL ARKANSAS       12/6/17       DNP         CSUFULLERTON       12/16/17       DNP         AT SAAN DIEGO STATE       12/9/17       DNP         CSU FULLERTON       12/16/17       DNP         AT STANFORD       12/30/17       DNP         AT STANFORD       12/30/17       DNP         AT WASHINGTON       1/11/18       DNP         AT WASHINGTON ST.       1/13/18       DNP         AT WASHINGTON ST.       1/25/18       DNP         AT UCLA       1/25/18       DNP         AT UCLA       1/25/18       DNP         AT USC       1/28/18       DNP         AT UCLA       1/25/18       DNP         AT UCLA       1/25/18       DNP         AT UCLA       1/25/18       DNP <td< td=""><td>CAL POLY       11/12/17       DNP         WOFFORD       11/16/17       DNP         WUCHITA STATE       11/20/17       DNP         VCU       11/21/17       DNP         CHAMINADE       11/22/17       DNP         CSUN       11/28/17       1       0-0       .000       0-0       .000         SAINT MARY'S       12/2/17       DNP       CENTRAL ARKANSAS       12/6/17       DNP         CENTRAL ARKANSAS       12/6/17       DNP       AT SAN DIEGO STATE       12/9/17       DNP         CSU FULLERTON       12/16/17       DNP       AT SEATTLE       12/19/17       DNP         PORTLAND STATE       12/20/17       DNP       AT STANFORD       12/30/17       DNP         AT STANFORD       12/30/17       DNP       AT STANFORD       12/30/17       DNP         AT WASHINGTON ST.       1/13/18       DNP       AT WASHINGTON ST.       1/13/18       DNP         AT UCLA       1/25/18       DNP       AT UCLA       1/25/18       DNP         AT UCLA       1/25/18       DNP       AT UCLA       1/25/18       DNP         AT UCLA       1/25/18       DNP       AT UCLA       1/25/18       DNP         <t< td=""><td>CAL POLY       11/12/17       DNP         WOFFORD       11/16/17       DNP         WUCHITA STATE       11/20/17       DNP         VCU       11/21/17       DNP         CHAMINADE       11/22/17       DNP         CSUN       11/28/17       1       0-0       .000       0-0         SAINT MARY'S       12/2/17       DNP       CENTRAL ARKANSAS       12/6/17       DNP         CENTRAL ARKANSAS       12/6/17       DNP       AT SAN DIEGO STATE       12/9/17       DNP         AT SAN DIEGO STATE       12/16/17       DNP       AT SEATTLE       12/16/17       DNP         PORTLAND STATE       12/19/17       DNP       AT STANFORD       12/30/17       DNP         AT STANFORD       12/30/17       DNP       AT WASHINGTON ST.       1/13/18       DNP         AT WASHINGTON ST.       1/13/18       DNP       AT WASHINGTON ST.       1/25/18       DNP         AT UCLA       1/25/18       DNP       AT UCLA       1/25/18       DNP         AT UCLA       1/25/18       DNP       AT UCLA       1/25/18       DNP         AT UCLA       1/25/18       DNP       AT UCLA       1/25/18       DNP         OREGON<!--</td--><td>CAL POLY       11/12/17       DNP         WOFFORD       11/16/17       DNP         WUCHITA STATE       11/20/17       DNP         VCU       11/21/17       DNP         CCSUN       11/22/17       DNP         CSUN       11/22/17       DNP         CENTRAL ARKANSAS       12/2/17       DNP         CENTRAL ARKANSAS       12/6/17       DNP         CSU FULLERTON       12/16/17       DNP         CSU FULLERTON       12/16/17       DNP         AT SAN DIEGO STATE       12/9/17       DNP         CSU FULLERTON       12/16/17       DNP         AT STANFORD       12/30/17       DNP         AT STANFORD       12/30/17       DNP         AT WASHINGTON ST.       1/13/18       DNP         AT WASHINGTON ST.       1/13/18       DNP         ARIZONA       1/17/18       DNP         AT UCLA       1/25/18       DNP         AT UCLA       2/3/18       DNP</td><td>CAL POLY       11/12/17       DNP         WOFFORD       11/16/17       DNP         WICHITA STATE       11/20/17       DNP         VCU       11/21/17       DNP         CCSUN       11/21/17       DNP         CSUN       11/28/17       1       0-0       .000       0-0       .000       0         SAINT MARY'S       12/2/17       DNP       CENTRAL ARKANSAS       12/6/17       DNP      </td><td>CAL POLY       11/12/17       DNP         WOFFORD       11/16/17       DNP         WICHITA STATE       11/20/17       DNP         VCU       11/21/17       DNP         CHAMINADE       11/22/17       DNP         CSUN       11/28/17       1       0-0       .000       0-0       .000       0       1         SAINT MARY'S       12/2/17       DNP       CENTRAL ARKANSAS       12/6/17       DNP       -</td><td>CAL POLY       1/12/17       DNP         WOFFORD       11/16/17       DNP         WICHITA STATE       11/20/17       DNP         VCU       11/21/17       DNP         CHAMINADE       11/22/17       DNP         CSUN       11/28/17       1       0-0       .000       0-0       .000       0       1       1         SAINT MARY'S       12/2/17       DNP       CENTRAL ARKANSAS       12/6/17       DNP         CENTRAL ARKANSAS       12/6/17       DNP       AT SAN DIEGO STATE       12/9/17       DNP         CSU FULLERTON       12/16/17       DNP       AT SEATTLE       12/19/17       DNP         AT SATTE       12/21/17       DNP       AT STANFORD       12/30/17       DNP         VCLA       1/6/18       DNP       AT WASHINGTON       1/11/18       DNP         AT WASHINGTON ST.       1/13/18       DNP       ARIZONA       1/17/18       DNP         AT UCLA       1/25/18       DNP       AT UCLA       1/25/18       DNP         AT UCLA       1/25/18       DNP       AT UCLA       1/28/18       DNP         OREGON       2/1/18       DNP       AT UCLA       1/25/18       DNP</td><td>CAL POLY       11/12/17       DNP         WOFFORD       11/16/17       DNP         WUCHITA STATE       11/20/17       DNP         VCU       11/21/17       DNP         CHAMINADE       11/22/17       DNP         CSUN       11/28/17       1       0-0       .000       0-0       .000       0       1       1       0         SAINT MARY'S       12/2/17       DNP       CENTRAL ARKANSAS       12/6/17       DNP       1       0       0       0       1       1       0         SAINT MARY'S       12/2/17       DNP       DNP       1       0       0       0       0       1       1       0         CSUN       11/28/17       DNP       DNP       1       0       0       0       0       1       1       0         CSU FULLERTON       12/16/17       DNP       AT SATTLE       12/19/17       DNP       1       1       0       1       1       0       1       1       0       1       1       0       1       1       0       1       1       0       1       1       0       1       1       0       1       1       0       &lt;</td><td>CAL POLY       11/12/17       DNP         WOFFORD       11/16/17       DNP         WUCHITA STATE       11/20/17       DNP         VCU       11/21/17       DNP         CHAMINADE       11/22/17       DNP         CSUN       11/28/17       1       0-0       .000       0-0       .000       0       1       1       0       0         SAINT MARY'S       12/2/17       DNP       CENTRAL ARKANSAS       12/6/17       DNP       7       7       7       0         CENTRAL ARKANSAS       12/6/17       DNP       7       7       0       7       7       7       0         CSU FULLERTON       12/16/17       DNP       7       7       0       7</td><td>CAL POLY       11/12/17       DNP         WOFFORD       11/16/17       DNP         WUCHITA STATE       11/20/17       DNP         VCU       11/21/17       DNP         CHAMINADE       11/22/17       DNP         CSUN       11/28/17       1       0-0       .000       0-0       .000       0       1       1       0       0       0         SAINT MARY'S       12/2/17       DNP       CENTRAL ARKANSAS       12/6/17       DNP       -       -       -       -       -       -       0       0       0       1       1       0       0       0       SAINT MARY'S       12/2/17       DNP       -</td><td>CAL POLY       1/12/17       DNP         WOFFORD       11/16/17       DNP         WICHITA STATE       11/20/17       DNP         CHAMINADE       11/22/17       DNP         CSUN       11/28/17       1       0-0       .000       0-0       .000       0       1       1       0       0       0       0         SAINT MARY'S       12/2/17       DNP       CENTRAL ARKANSAS       12/6/17       DNP      </td><td>CAL POLY       11/12/17       DNP         WOFFORD       11/16/17       DNP         WICHITA STATE       11/20/17       DNP         VCU       11/21/17       DNP         CHAMINADE       11/22/17       DNP         CSUN       11/28/17       1       0-0       .000       0-0       .000       0       1       1       0       0       0       0       0       SAINT MARY'S       12/2/17       DNP         CSUN       11/28/17       1       0-0       .000       0-0       .000       0       1       1       0       0       0       0       0       SAINT MARY'S       12/2/17       DNP         CENTRAL ARKANSAS       12/6/17       DNP       ATSAN DIEGO STATE       12/19/17       DNP       SAINT MARY'S       I       <td< td=""></td<></td></td></t<></td></td<>	CAL POLY       11/12/17       DNP         WOFFORD       11/16/17       DNP         WUCHITA STATE       11/20/17       DNP         VCU       11/21/17       DNP         CHAMINADE       11/22/17       DNP         CSUN       11/28/17       1       0-0       .000       0-0       .000         SAINT MARY'S       12/2/17       DNP       CENTRAL ARKANSAS       12/6/17       DNP         CENTRAL ARKANSAS       12/6/17       DNP       AT SAN DIEGO STATE       12/9/17       DNP         CSU FULLERTON       12/16/17       DNP       AT SEATTLE       12/19/17       DNP         PORTLAND STATE       12/20/17       DNP       AT STANFORD       12/30/17       DNP         AT STANFORD       12/30/17       DNP       AT STANFORD       12/30/17       DNP         AT WASHINGTON ST.       1/13/18       DNP       AT WASHINGTON ST.       1/13/18       DNP         AT UCLA       1/25/18       DNP       AT UCLA       1/25/18       DNP         AT UCLA       1/25/18       DNP       AT UCLA       1/25/18       DNP         AT UCLA       1/25/18       DNP       AT UCLA       1/25/18       DNP <t< td=""><td>CAL POLY       11/12/17       DNP         WOFFORD       11/16/17       DNP         WUCHITA STATE       11/20/17       DNP         VCU       11/21/17       DNP         CHAMINADE       11/22/17       DNP         CSUN       11/28/17       1       0-0       .000       0-0         SAINT MARY'S       12/2/17       DNP       CENTRAL ARKANSAS       12/6/17       DNP         CENTRAL ARKANSAS       12/6/17       DNP       AT SAN DIEGO STATE       12/9/17       DNP         AT SAN DIEGO STATE       12/16/17       DNP       AT SEATTLE       12/16/17       DNP         PORTLAND STATE       12/19/17       DNP       AT STANFORD       12/30/17       DNP         AT STANFORD       12/30/17       DNP       AT WASHINGTON ST.       1/13/18       DNP         AT WASHINGTON ST.       1/13/18       DNP       AT WASHINGTON ST.       1/25/18       DNP         AT UCLA       1/25/18       DNP       AT UCLA       1/25/18       DNP         AT UCLA       1/25/18       DNP       AT UCLA       1/25/18       DNP         AT UCLA       1/25/18       DNP       AT UCLA       1/25/18       DNP         OREGON<!--</td--><td>CAL POLY       11/12/17       DNP         WOFFORD       11/16/17       DNP         WUCHITA STATE       11/20/17       DNP         VCU       11/21/17       DNP         CCSUN       11/22/17       DNP         CSUN       11/22/17       DNP         CENTRAL ARKANSAS       12/2/17       DNP         CENTRAL ARKANSAS       12/6/17       DNP         CSU FULLERTON       12/16/17       DNP         CSU FULLERTON       12/16/17       DNP         AT SAN DIEGO STATE       12/9/17       DNP         CSU FULLERTON       12/16/17       DNP         AT STANFORD       12/30/17       DNP         AT STANFORD       12/30/17       DNP         AT WASHINGTON ST.       1/13/18       DNP         AT WASHINGTON ST.       1/13/18       DNP         ARIZONA       1/17/18       DNP         AT UCLA       1/25/18       DNP         AT UCLA       2/3/18       DNP</td><td>CAL POLY       11/12/17       DNP         WOFFORD       11/16/17       DNP         WICHITA STATE       11/20/17       DNP         VCU       11/21/17       DNP         CCSUN       11/21/17       DNP         CSUN       11/28/17       1       0-0       .000       0-0       .000       0         SAINT MARY'S       12/2/17       DNP       CENTRAL ARKANSAS       12/6/17       DNP      </td><td>CAL POLY       11/12/17       DNP         WOFFORD       11/16/17       DNP         WICHITA STATE       11/20/17       DNP         VCU       11/21/17       DNP         CHAMINADE       11/22/17       DNP         CSUN       11/28/17       1       0-0       .000       0-0       .000       0       1         SAINT MARY'S       12/2/17       DNP       CENTRAL ARKANSAS       12/6/17       DNP       -</td><td>CAL POLY       1/12/17       DNP         WOFFORD       11/16/17       DNP         WICHITA STATE       11/20/17       DNP         VCU       11/21/17       DNP         CHAMINADE       11/22/17       DNP         CSUN       11/28/17       1       0-0       .000       0-0       .000       0       1       1         SAINT MARY'S       12/2/17       DNP       CENTRAL ARKANSAS       12/6/17       DNP         CENTRAL ARKANSAS       12/6/17       DNP       AT SAN DIEGO STATE       12/9/17       DNP         CSU FULLERTON       12/16/17       DNP       AT SEATTLE       12/19/17       DNP         AT SATTE       12/21/17       DNP       AT STANFORD       12/30/17       DNP         VCLA       1/6/18       DNP       AT WASHINGTON       1/11/18       DNP         AT WASHINGTON ST.       1/13/18       DNP       ARIZONA       1/17/18       DNP         AT UCLA       1/25/18       DNP       AT UCLA       1/25/18       DNP         AT UCLA       1/25/18       DNP       AT UCLA       1/28/18       DNP         OREGON       2/1/18       DNP       AT UCLA       1/25/18       DNP</td><td>CAL POLY       11/12/17       DNP         WOFFORD       11/16/17       DNP         WUCHITA STATE       11/20/17       DNP         VCU       11/21/17       DNP         CHAMINADE       11/22/17       DNP         CSUN       11/28/17       1       0-0       .000       0-0       .000       0       1       1       0         SAINT MARY'S       12/2/17       DNP       CENTRAL ARKANSAS       12/6/17       DNP       1       0       0       0       1       1       0         SAINT MARY'S       12/2/17       DNP       DNP       1       0       0       0       0       1       1       0         CSUN       11/28/17       DNP       DNP       1       0       0       0       0       1       1       0         CSU FULLERTON       12/16/17       DNP       AT SATTLE       12/19/17       DNP       1       1       0       1       1       0       1       1       0       1       1       0       1       1       0       1       1       0       1       1       0       1       1       0       1       1       0       &lt;</td><td>CAL POLY       11/12/17       DNP         WOFFORD       11/16/17       DNP         WUCHITA STATE       11/20/17       DNP         VCU       11/21/17       DNP         CHAMINADE       11/22/17       DNP         CSUN       11/28/17       1       0-0       .000       0-0       .000       0       1       1       0       0         SAINT MARY'S       12/2/17       DNP       CENTRAL ARKANSAS       12/6/17       DNP       7       7       7       0         CENTRAL ARKANSAS       12/6/17       DNP       7       7       0       7       7       7       0         CSU FULLERTON       12/16/17       DNP       7       7       0       7</td><td>CAL POLY       11/12/17       DNP         WOFFORD       11/16/17       DNP         WUCHITA STATE       11/20/17       DNP         VCU       11/21/17       DNP         CHAMINADE       11/22/17       DNP         CSUN       11/28/17       1       0-0       .000       0-0       .000       0       1       1       0       0       0         SAINT MARY'S       12/2/17       DNP       CENTRAL ARKANSAS       12/6/17       DNP       -       -       -       -       -       -       0       0       0       1       1       0       0       0       SAINT MARY'S       12/2/17       DNP       -</td><td>CAL POLY       1/12/17       DNP         WOFFORD       11/16/17       DNP         WICHITA STATE       11/20/17       DNP         CHAMINADE       11/22/17       DNP         CSUN       11/28/17       1       0-0       .000       0-0       .000       0       1       1       0       0       0       0         SAINT MARY'S       12/2/17       DNP       CENTRAL ARKANSAS       12/6/17       DNP      </td><td>CAL POLY       11/12/17       DNP         WOFFORD       11/16/17       DNP         WICHITA STATE       11/20/17       DNP         VCU       11/21/17       DNP         CHAMINADE       11/22/17       DNP         CSUN       11/28/17       1       0-0       .000       0-0       .000       0       1       1       0       0       0       0       0       SAINT MARY'S       12/2/17       DNP         CSUN       11/28/17       1       0-0       .000       0-0       .000       0       1       1       0       0       0       0       0       SAINT MARY'S       12/2/17       DNP         CENTRAL ARKANSAS       12/6/17       DNP       ATSAN DIEGO STATE       12/19/17       DNP       SAINT MARY'S       I       <td< td=""></td<></td></td></t<>	CAL POLY       11/12/17       DNP         WOFFORD       11/16/17       DNP         WUCHITA STATE       11/20/17       DNP         VCU       11/21/17       DNP         CHAMINADE       11/22/17       DNP         CSUN       11/28/17       1       0-0       .000       0-0         SAINT MARY'S       12/2/17       DNP       CENTRAL ARKANSAS       12/6/17       DNP         CENTRAL ARKANSAS       12/6/17       DNP       AT SAN DIEGO STATE       12/9/17       DNP         AT SAN DIEGO STATE       12/16/17       DNP       AT SEATTLE       12/16/17       DNP         PORTLAND STATE       12/19/17       DNP       AT STANFORD       12/30/17       DNP         AT STANFORD       12/30/17       DNP       AT WASHINGTON ST.       1/13/18       DNP         AT WASHINGTON ST.       1/13/18       DNP       AT WASHINGTON ST.       1/25/18       DNP         AT UCLA       1/25/18       DNP       AT UCLA       1/25/18       DNP         AT UCLA       1/25/18       DNP       AT UCLA       1/25/18       DNP         AT UCLA       1/25/18       DNP       AT UCLA       1/25/18       DNP         OREGON </td <td>CAL POLY       11/12/17       DNP         WOFFORD       11/16/17       DNP         WUCHITA STATE       11/20/17       DNP         VCU       11/21/17       DNP         CCSUN       11/22/17       DNP         CSUN       11/22/17       DNP         CENTRAL ARKANSAS       12/2/17       DNP         CENTRAL ARKANSAS       12/6/17       DNP         CSU FULLERTON       12/16/17       DNP         CSU FULLERTON       12/16/17       DNP         AT SAN DIEGO STATE       12/9/17       DNP         CSU FULLERTON       12/16/17       DNP         AT STANFORD       12/30/17       DNP         AT STANFORD       12/30/17       DNP         AT WASHINGTON ST.       1/13/18       DNP         AT WASHINGTON ST.       1/13/18       DNP         ARIZONA       1/17/18       DNP         AT UCLA       1/25/18       DNP         AT UCLA       2/3/18       DNP</td> <td>CAL POLY       11/12/17       DNP         WOFFORD       11/16/17       DNP         WICHITA STATE       11/20/17       DNP         VCU       11/21/17       DNP         CCSUN       11/21/17       DNP         CSUN       11/28/17       1       0-0       .000       0-0       .000       0         SAINT MARY'S       12/2/17       DNP       CENTRAL ARKANSAS       12/6/17       DNP      </td> <td>CAL POLY       11/12/17       DNP         WOFFORD       11/16/17       DNP         WICHITA STATE       11/20/17       DNP         VCU       11/21/17       DNP         CHAMINADE       11/22/17       DNP         CSUN       11/28/17       1       0-0       .000       0-0       .000       0       1         SAINT MARY'S       12/2/17       DNP       CENTRAL ARKANSAS       12/6/17       DNP       -</td> <td>CAL POLY       1/12/17       DNP         WOFFORD       11/16/17       DNP         WICHITA STATE       11/20/17       DNP         VCU       11/21/17       DNP         CHAMINADE       11/22/17       DNP         CSUN       11/28/17       1       0-0       .000       0-0       .000       0       1       1         SAINT MARY'S       12/2/17       DNP       CENTRAL ARKANSAS       12/6/17       DNP         CENTRAL ARKANSAS       12/6/17       DNP       AT SAN DIEGO STATE       12/9/17       DNP         CSU FULLERTON       12/16/17       DNP       AT SEATTLE       12/19/17       DNP         AT SATTE       12/21/17       DNP       AT STANFORD       12/30/17       DNP         VCLA       1/6/18       DNP       AT WASHINGTON       1/11/18       DNP         AT WASHINGTON ST.       1/13/18       DNP       ARIZONA       1/17/18       DNP         AT UCLA       1/25/18       DNP       AT UCLA       1/25/18       DNP         AT UCLA       1/25/18       DNP       AT UCLA       1/28/18       DNP         OREGON       2/1/18       DNP       AT UCLA       1/25/18       DNP</td> <td>CAL POLY       11/12/17       DNP         WOFFORD       11/16/17       DNP         WUCHITA STATE       11/20/17       DNP         VCU       11/21/17       DNP         CHAMINADE       11/22/17       DNP         CSUN       11/28/17       1       0-0       .000       0-0       .000       0       1       1       0         SAINT MARY'S       12/2/17       DNP       CENTRAL ARKANSAS       12/6/17       DNP       1       0       0       0       1       1       0         SAINT MARY'S       12/2/17       DNP       DNP       1       0       0       0       0       1       1       0         CSUN       11/28/17       DNP       DNP       1       0       0       0       0       1       1       0         CSU FULLERTON       12/16/17       DNP       AT SATTLE       12/19/17       DNP       1       1       0       1       1       0       1       1       0       1       1       0       1       1       0       1       1       0       1       1       0       1       1       0       1       1       0       &lt;</td> <td>CAL POLY       11/12/17       DNP         WOFFORD       11/16/17       DNP         WUCHITA STATE       11/20/17       DNP         VCU       11/21/17       DNP         CHAMINADE       11/22/17       DNP         CSUN       11/28/17       1       0-0       .000       0-0       .000       0       1       1       0       0         SAINT MARY'S       12/2/17       DNP       CENTRAL ARKANSAS       12/6/17       DNP       7       7       7       0         CENTRAL ARKANSAS       12/6/17       DNP       7       7       0       7       7       7       0         CSU FULLERTON       12/16/17       DNP       7       7       0       7</td> <td>CAL POLY       11/12/17       DNP         WOFFORD       11/16/17       DNP         WUCHITA STATE       11/20/17       DNP         VCU       11/21/17       DNP         CHAMINADE       11/22/17       DNP         CSUN       11/28/17       1       0-0       .000       0-0       .000       0       1       1       0       0       0         SAINT MARY'S       12/2/17       DNP       CENTRAL ARKANSAS       12/6/17       DNP       -       -       -       -       -       -       0       0       0       1       1       0       0       0       SAINT MARY'S       12/2/17       DNP       -</td> <td>CAL POLY       1/12/17       DNP         WOFFORD       11/16/17       DNP         WICHITA STATE       11/20/17       DNP         CHAMINADE       11/22/17       DNP         CSUN       11/28/17       1       0-0       .000       0-0       .000       0       1       1       0       0       0       0         SAINT MARY'S       12/2/17       DNP       CENTRAL ARKANSAS       12/6/17       DNP      </td> <td>CAL POLY       11/12/17       DNP         WOFFORD       11/16/17       DNP         WICHITA STATE       11/20/17       DNP         VCU       11/21/17       DNP         CHAMINADE       11/22/17       DNP         CSUN       11/28/17       1       0-0       .000       0-0       .000       0       1       1       0       0       0       0       0       SAINT MARY'S       12/2/17       DNP         CSUN       11/28/17       1       0-0       .000       0-0       .000       0       1       1       0       0       0       0       0       SAINT MARY'S       12/2/17       DNP         CENTRAL ARKANSAS       12/6/17       DNP       ATSAN DIEGO STATE       12/19/17       DNP       SAINT MARY'S       I       <td< td=""></td<></td>	CAL POLY       11/12/17       DNP         WOFFORD       11/16/17       DNP         WUCHITA STATE       11/20/17       DNP         VCU       11/21/17       DNP         CCSUN       11/22/17       DNP         CSUN       11/22/17       DNP         CENTRAL ARKANSAS       12/2/17       DNP         CENTRAL ARKANSAS       12/6/17       DNP         CSU FULLERTON       12/16/17       DNP         CSU FULLERTON       12/16/17       DNP         AT SAN DIEGO STATE       12/9/17       DNP         CSU FULLERTON       12/16/17       DNP         AT STANFORD       12/30/17       DNP         AT STANFORD       12/30/17       DNP         AT WASHINGTON ST.       1/13/18       DNP         AT WASHINGTON ST.       1/13/18       DNP         ARIZONA       1/17/18       DNP         AT UCLA       1/25/18       DNP         AT UCLA       2/3/18       DNP	CAL POLY       11/12/17       DNP         WOFFORD       11/16/17       DNP         WICHITA STATE       11/20/17       DNP         VCU       11/21/17       DNP         CCSUN       11/21/17       DNP         CSUN       11/28/17       1       0-0       .000       0-0       .000       0         SAINT MARY'S       12/2/17       DNP       CENTRAL ARKANSAS       12/6/17       DNP	CAL POLY       11/12/17       DNP         WOFFORD       11/16/17       DNP         WICHITA STATE       11/20/17       DNP         VCU       11/21/17       DNP         CHAMINADE       11/22/17       DNP         CSUN       11/28/17       1       0-0       .000       0-0       .000       0       1         SAINT MARY'S       12/2/17       DNP       CENTRAL ARKANSAS       12/6/17       DNP       -	CAL POLY       1/12/17       DNP         WOFFORD       11/16/17       DNP         WICHITA STATE       11/20/17       DNP         VCU       11/21/17       DNP         CHAMINADE       11/22/17       DNP         CSUN       11/28/17       1       0-0       .000       0-0       .000       0       1       1         SAINT MARY'S       12/2/17       DNP       CENTRAL ARKANSAS       12/6/17       DNP         CENTRAL ARKANSAS       12/6/17       DNP       AT SAN DIEGO STATE       12/9/17       DNP         CSU FULLERTON       12/16/17       DNP       AT SEATTLE       12/19/17       DNP         AT SATTE       12/21/17       DNP       AT STANFORD       12/30/17       DNP         VCLA       1/6/18       DNP       AT WASHINGTON       1/11/18       DNP         AT WASHINGTON ST.       1/13/18       DNP       ARIZONA       1/17/18       DNP         AT UCLA       1/25/18       DNP       AT UCLA       1/25/18       DNP         AT UCLA       1/25/18       DNP       AT UCLA       1/28/18       DNP         OREGON       2/1/18       DNP       AT UCLA       1/25/18       DNP	CAL POLY       11/12/17       DNP         WOFFORD       11/16/17       DNP         WUCHITA STATE       11/20/17       DNP         VCU       11/21/17       DNP         CHAMINADE       11/22/17       DNP         CSUN       11/28/17       1       0-0       .000       0-0       .000       0       1       1       0         SAINT MARY'S       12/2/17       DNP       CENTRAL ARKANSAS       12/6/17       DNP       1       0       0       0       1       1       0         SAINT MARY'S       12/2/17       DNP       DNP       1       0       0       0       0       1       1       0         CSUN       11/28/17       DNP       DNP       1       0       0       0       0       1       1       0         CSU FULLERTON       12/16/17       DNP       AT SATTLE       12/19/17       DNP       1       1       0       1       1       0       1       1       0       1       1       0       1       1       0       1       1       0       1       1       0       1       1       0       1       1       0       <	CAL POLY       11/12/17       DNP         WOFFORD       11/16/17       DNP         WUCHITA STATE       11/20/17       DNP         VCU       11/21/17       DNP         CHAMINADE       11/22/17       DNP         CSUN       11/28/17       1       0-0       .000       0-0       .000       0       1       1       0       0         SAINT MARY'S       12/2/17       DNP       CENTRAL ARKANSAS       12/6/17       DNP       7       7       7       0         CENTRAL ARKANSAS       12/6/17       DNP       7       7       0       7       7       7       0         CSU FULLERTON       12/16/17       DNP       7       7       0       7	CAL POLY       11/12/17       DNP         WOFFORD       11/16/17       DNP         WUCHITA STATE       11/20/17       DNP         VCU       11/21/17       DNP         CHAMINADE       11/22/17       DNP         CSUN       11/28/17       1       0-0       .000       0-0       .000       0       1       1       0       0       0         SAINT MARY'S       12/2/17       DNP       CENTRAL ARKANSAS       12/6/17       DNP       -       -       -       -       -       -       0       0       0       1       1       0       0       0       SAINT MARY'S       12/2/17       DNP       -	CAL POLY       1/12/17       DNP         WOFFORD       11/16/17       DNP         WICHITA STATE       11/20/17       DNP         CHAMINADE       11/22/17       DNP         CSUN       11/28/17       1       0-0       .000       0-0       .000       0       1       1       0       0       0       0         SAINT MARY'S       12/2/17       DNP       CENTRAL ARKANSAS       12/6/17       DNP	CAL POLY       11/12/17       DNP         WOFFORD       11/16/17       DNP         WICHITA STATE       11/20/17       DNP         VCU       11/21/17       DNP         CHAMINADE       11/22/17       DNP         CSUN       11/28/17       1       0-0       .000       0-0       .000       0       1       1       0       0       0       0       0       SAINT MARY'S       12/2/17       DNP         CSUN       11/28/17       1       0-0       .000       0-0       .000       0       1       1       0       0       0       0       0       SAINT MARY'S       12/2/17       DNP         CENTRAL ARKANSAS       12/6/17       DNP       ATSAN DIEGO STATE       12/19/17       DNP       SAINT MARY'S       I <td< td=""></td<>



GA	ME HIGHS
POINTS	
Season	
Career	
ourcer	
REBOUNDS	
Season	1, vs CSUN, 11/28/17
Career	Same
Caroon	Califo
ASSISTS	
Season	_
Career	
Caroon	
BLOCKS	
Season	
Career	
ourcer	
STEALS	
Season	_
Career	
Caroon	

									JIAIJ									
YEAR	GP-GS	MIN	AVG	FG-A	PCT	3FG-A	PCT	FT-A	PCT	REBS	AVG	PF	AST	<b>TO</b>	BLK	STL	PTS	AVG
2017-18	1-0	1	1.0	0-0	.000	0-0	.000	0-0	.000	1	1.0	0	0	0	0	0	0	0.0
TOTAL	1-0	1	1.0	0-0	.000	0-0	.000	0-0	.000	1	1.0	0	0	0	0	0	0	0.0

# DON COLEMAN

### JR | Guard | 6-3 | 193 | Augusta, Ga. | Lawson State CC Major: Undeclared

 $\ensuremath{\bullet}$  Three 30-point games this season, and six

20-point games

14

- Career-high six steals against Washington
- Career-best 6 assists at Seattle, alongside 16 points and 5 rebounds
- Scored 23 of his 26 points against CSU Fullerton after halftime
- Career-best 7 rebounds at San Diego State
- Turned in a career-high 35 points against No. 6 Wichita State

• Became the first Bear since Ryan Anderson to notch back-to-back 30-point games with 30 points against Cal Poly

• Scored 31 points in his second career start in the season opener vs. UC Riverside

 Game-high 20 points in exhibition win over Providence

### **BEAR BITES**

- Finished as Butler High School's all-time leading scorer with more than 2,000 career points
- Born in Brooklyn, N.Y. and was named after New York Knicks' first-round pick Dontae' Jones

## 2017-18 GAME-BY-GAME STATS

OPPONENT	DATE	GS	MIN	FG-A	FG%	3FG-A	3FG%	FT-A	FT%	0	D	R	PF	Α	то	BLK	STL	PTS
UC RIVERSIDE	11/10/17	*	39	9-28	.321	2-7	.286	11-19	.579	1	2	3	3	1	3	0	1	31
CAL POLY	11/12/17	*	36	8-13	.615	3-6	.500	11-14	.786	0	5	5	3	3	2	0	1	30
WOFFORD	11/16/17	*	35	5-9	.556	1-2	.500	5-6	.833	1	0	1	2	3	1	0	1	16
VS WICHITA STATE	11/20/17	*	37	12-25	.480	4-6	.667	7-8	.875	0	3	3	4	3	4	0	3	35
VS VCU	11/21/17	*	30	8-16	.500	1-4	.250	4-6	.667	0	1	1	1	0	3	0	3	21
VS CHAMINADE	11/22/17	*	32	3-13	.231	1-4	.250	4-5	.800	1	2	3	2	1	2	0	1	11
CSUN	11/28/17	*	35	6-11	.545	0-2	.000	3-4	.750	1	4	5	3	2	1	0	0	15
SAINT MARY'S	12/2/17	*	36	3-16	.188	0-3	.000	2-4	.500	0	1	1	4	4	0	0	0	8
CENTRAL ARKANSAS	12/6/17	*	35	4-14	.286	0-2	.000	12-13	.923	1	2	3	3	2	4	0	1	20
AT SAN DIEGO STATE	12/9/17	*	40	6-15	.400	0-1	.000	7-9	.778	0	7	7	4	5	4	0	3	19
CSU FULLERTON	12/16/17	*	43	5-23	.217	3-10	.300	13-16	.813	3	1	4	0	2	4	0	1	26
AT SEATTLE	12/19/17	*	38	5-11	.455	1-3	.333	5-7	.714	1	4	5	2	6	0	0	1	16
PORTLAND STATE	12/21/17	*	34	7-15	.467	0-2	.000	5-9	.556	3	0	3	2	0	6	0	2	19
AT STANFORD	12/30/17	*	39	5-16	.313	1-3	.333	4-4	1.000	2	4	6	0	3	1	0	2	15
USC	1/4/18	*	30	1-8	.125	1-4	.250	1-2	.500	0	1	1	3	0	2	0	0	4
UCLA	1/6/18	*	33	4-15	.267	1-5	.200	7-7	1.000	2	0	2	4	2	0	0	2	16
AT WASHINGTON	1/11/18	*	14	0-4	.000	0-1	.000	4-7	.571	1	1	2	5	2	1	0	2	4
AT WASHINGTON ST.	1/13/18	*	32	3-8	.375	0-1	.000	4-4	1.000	1	0	1	2	2	2	0	0	10
ARIZONA	1/17/18	*	32	3-13	.231	0-2	.000	5-6	.833	0	0	0	3	1	3	0	3	11
ARIZONA ST.	1/20/18		29	4-11	.364	0-2	.000	2-2	1.000	1	3	4	2	2	2	0	1	10
AT UCLA	1/25/18		DNP															
AT USC	1/28/18		DNP															
OREGON	2/1/18		34	5-11	.455	2-3	.667	4-8	.500	3	2	5	2	1	1	0	2	16
OREGON ST.	2/3/18		30	2-9	.222	0-2	.000	3-6	.500	0	2	2	3	2	2	0	2	7
AT COLORADO	2/7/18		23	3-9	.333	2-4	.500	0-0	.000	1	0	1	2	0	3	0	1	8
AT UTAH	2/10/18		17	1-5	.200	1-4	.250	4-4	1.000	1	1	2	1	0	0	0	1	7
STANFORD	2/18/18		31	6-19	.316	1-6	.167	4-5	.800	1	3	4	2	4	1	0	1	17
WASHINGTON ST.	2/22/18		8	0-2	.000	0-1	.000	2-4	.500	0	0	0	1	0	2	1	0	2
WASHINGTON	2/24/18		32	1-9	.111	0-3	.000	6-6	1.000	0	2	2	2	4	1	0	6	8
AT ARIZONA ST.	3/1/18	*	33	7-19	.368	0-5	.000	2-3	.667	2	1	3	1	1	2	0	0	16
AT ARIZONA	3/3/18	*	35	1-12	.083	1-6	.167	5-7	.714	0	1	1	2	1	2	0	1	8



## **GAME HIGHS**

### POINTS

Season	35, vs Wichita State, 11/20/17
Career	Same

### REBOUNDS

Season	7, vs San Diego State, 12/9/17
Career	Same

### ASSISTS

Season Career

### 6, at Seattle, 12/19/17 Same

### **BLOCKS**

Season 1, vs Washington St., 2/22/18 Career 1, 2x, last vs Washington St., 2/22/18

### STEALS

Season Career

#### 6, vs Washington, 2/24/18 Same

YEAR	GP-GS	MIN	AVG	FG-A	PCT	3FG-A	PCT	FT-A	PCT	REBS	AVG	PF	AST	TO	BLK	STL	PTS	AVG
2016-17	27-1	309	11.4	42-112	.375	4-20	.200	35-57	.614	41	1.5	44	15	28	1	4	123	4.6
2017-18	29-21	922	31.8	127-379	.335	26-104	.250	146-195	.749	80	2.8	68	57	59	1	42	426	14.7
TOTAL	56-22	1231	22.0	169-491	.344	30-124	.242	181-252	.718	121	2.2	112	72	87	2	46	549	9.8

## **ROMAN DAVIS**

### SO | Forward | 6-7 | 204 | Carson, Calif. | Windward HS Major: Undeclared

• Career-high 15 point, 6 rebound performance against Washington State

- 6 points and 5 rebounds at Colorado
- Four rebounds at UCLA and recorded his first collegiate block
- Connected on his first career three-pointer and tallied a career-best 5 points against USC
- Matched his then-season-high points (3) and
- career-high rebounds (3) at Stanford
- Turned in season-high point (3) and rebound (2) totals in four minutes of action against VCU
- Recorded his first collegiate assist against UC
  Riverside

• Two points and four rebounds in exhibition over Providence

• 15 appearances in his first season with the Golden Bears

## 2017-18 GAME-BY-GAME STATS

OPPONENT	DATE C	S MIN	FG-A	FG%	3FG-A	3FG%	FT-A	FT%	0	D	R	PF	Α	T0	BLK	STL	PTS
UC RIVERSIDE	11/10/17	6	0-0	.000	0-0	.000	0-0	.000	0	1	1	0	1	0	0	0	0
CAL POLY	11/12/17	5	0-1	.000	0-0	.000	0-0	.000	0	1	1	1	0	0	0	0	0
WOFFORD	11/16/17	DNP															
VS WICHITA STATE	11/20/17	2	0-1	.000	0-0	.000	0-0	.000	0	0	0	0	0	0	0	0	0
VS VCU	11/21/17	4	1-2	.500	0-0	.000	1-2	.500	0	2	2	0	0	0	0	0	3
VS CHAMINADE	11/22/17	7	0-0	.000	0-0	.000	0-0	.000	1	0	1	0	1	1	0	0	0
CSUN	11/28/17	4	1-3	.333	0-0	.000	0-1	.000	1	1	2	1	0	1	0	0	2
SAINT MARY'S	12/2/17	DNP															
CENTRAL ARKANSAS	12/6/17	DNP															
AT SAN DIEGO STATE	12/9/17	DNP															
CSU FULLERTON	12/16/17	DNP															
AT SEATTLE	12/19/17	1	0-0	.000	0-0	.000	0-0	.000	0	1	1	0	0	0	0	0	0
PORTLAND STATE	12/21/17	DNP															
AT STANFORD	12/30/17	9	1-3	.333	0-0	.000	1-2	.500	2	1	3	2	1	0	0	0	3
USC	1/4/18	9	2-5	.400	1-2	.500	0-0	.000	1	1	2	1	0	1	0	0	5
UCLA	1/6/18	7	0-2	.000	0-0	.000	1-4	.250	2	1	3	4	1	2	0	0	1
AT WASHINGTON	1/11/18	DNP															
AT WASHINGTON ST.	1/13/18	5	0-0	.000	0-0	.000	0-0	.000	0	1	1	1	0	0	0	0	0
ARIZONA	1/17/18	3	0-0	.000	0-0	.000	0-0	.000	0	1	1	0	0	0	0	0	0
ARIZONA ST.	1/20/18	4	0-1	.000	0-0	.000	0-0	.000	0	1	1	0	0	0	0	0	0
AT UCLA	1/25/18	2	0-1	.000	0-0	.000	0-0	.000	0	1	1	0	1	1	0	0	0
AT USC	1/28/18	10	0-1	.000	0-0	.000	0-0	.000	0	4	4	2	0	0	1	0	0
OREGON	2/1/18	10	1-2	.500	0-0	.000	0-2	.000	0	1	1	1	0	1	0	0	2
OREGON ST.	2/3/18	5	0-2	.000	0-0	.000	0-0	.000	1	0	1	1	0	0	0	0	0
AT COLORADO	2/7/18	15	2-2	1.000	0-0	.000	2-2	1.000	2	3	5	3	0	2	0	0	6
AT UTAH	2/10/18	15	1-4	.250	0-2	.000	0-0	.000	1	2	3	2	1	0	0	1	2
STANFORD	2/18/18	5	1-3	.333	0-1	.000	0-0	.000	1	0	1	2	0	0	0	0	2
WASHINGTON ST.	2/22/18	20	6-9	.667	1-1	1.000	2-2	1.000	2	4	6	3	1	0	0	1	15
WASHINGTON	2/24/18	22	1-4	.250	0-1	.000	2-2	1.000	1	4	5	1	1	2	0	1	4
AT ARIZONA ST.	3/1/18	12	0-0	.000	0-0	.000	1-3	.333	0	3	3	3	0	2	0	0	1
AT ARIZONA	3/3/18	5	0-1	.000	0-0	.000	0-0	.000	0	1	1	0	0	0	0	0	0



## **GAME HIGHS**

POINTS	
Season	15 vs Washington St., 2/22/18
Career	Same
REBOUND	S
Season	6 vs Washington St., 2/22/18
Career	Same
ASSISTS	
Season	1, 7x, last vs Washington,
	2/24/18
Career	Same
BLOCKS	
Season	1, at UCLA, 1/28/18
Career	Same
STEALS	
Season	1, 3x, last vs Washington, 2/24/18
Career	Same

YEAR	GP-GS	MIN	AVG	FG-A	PCT	3FG-A	PCT	FT-A	PCT	REBS	AVG	PF	AST	<b>TO</b>	BLK	STL	PTS	AVG
2015-16	* * * RED	SHIRT YE	AR***															
2016-17	15-0	49	3.3	7-17	.412	0-1	.000	1-5	.200	11	0.7	8	0	2	0	0	15	1.0
2017-18	24-0	187	7.8	17-47	.362	2-7	.286	10-20	.500	50	2.1	28	8	13	1	3	46	1.9
TOTAL	39-0	236	6.1	24-64	.375	2-8	.250	11-25	.440	61	1.6	36	8	15	1	3	61	1.6

## **DEREK KING**

SR | Guard | 6-3 | 198 | Shanghai, China | Foothill CC Major: Undeclared

• Also saw action at home against Washington for Senior Day, tallying his first career rebound in one minute of play

- $\bullet\,$  Made his season debut against CSUN, logging one minute of action
- Played one minute in exhibition over Providence

• Has appeared in one game for the Golden

Bears, on Feb. 24 against Oregon State last season

### **BEAR BITES**

• After graduation, would like to play basketball professionally in China or Taiwan

• Younger sister, Emily, attends Stanford



### **GAME HIGHS POINTS** Season Career N/A **REBOUNDS** Season 1, vs Washington, 2/24/18 Career N/A **ASSISTS** Season N/A Career **BLOCKS** Season N/A Career **STEALS** Season N/A Career

# 2017-18 GAME-BY-GAME STATS

OPPONENT	DATE	GS	MIN	FG-A	FG%	3FG-A	3FG%	FT-A	FT%	0	D	R	PF	Α	TO	BLK	STL	PTS
UC RIVERSIDE	11/10/17		DNP															
CAL POLY	11/12/17		DNP															
WOFFORD	11/16/17		DNP															
WICHITA STATE	11/20/17		DNP															
VCU	11/21/17		DNP															
CHAMINADE	11/22/17		DNP															
CSUN	11/28/17		1	0-0	.000	0-0	.000	0-0	.000	0	0	0	0	0	0	0	0	0
SAINT MARY'S	12/2/17		DNP															
CENTRAL ARKANSAS	12/6/17		DNP															
AT SAN DIEGO STATE	12/9/17		DNP															
CSU FULLERTON	12/16/17		DNP															
AT SEATTLE	12/19/17		DNP															
PORTLAND STATE	12/21/17		DNP															
AT STANFORD	12/30/17		DNP															
USC	1/4/18		DNP															
UCLA	1/6/18		DNP															
AT WASHINGTON	1/11/18		DNP															
AT WASHINGTON ST.	1/13/18		DNP															
ARIZONA	1/17/18		DNP															
ARIZONA ST.	1/20/18		DNP															
AT UCLA	1/25/18		DNP															
AT USC	1/28/18		DNP															
OREGON	2/1/18		DNP															
OREGON STATE	2/3/18		DNP															
AT COLORADO	2/7/18		DNP															
AT UTAH	2/10/18		DNP															
STANFORD	2/18/18		DNP															
WASHINGTON ST.	2/22/18		DNP															
WASHINGTON	2/24/18		1	0-0	.000	0-0	.000	0-0	.000	0	1	1	0	0	1	0	0	0
AT ARIZONA ST.	3/1/18		DNP															
AT ARIZONA	3/3/18		DNP															

YEAR	GP-GS	MIN	AVG	FG-A	PCT	3FG-A	PCT	FT-A	PCT	REBS	AVG	PF	AST	<b>TO</b>	BLK	STL	PTS	AVG
2016-17	1-0	1	1.0	0-1	.000	0-1	.000	0-0	.000	0	0.0	0	0	0	0	0	0	0.0
2017-18	2-0	2	1.0	0-0	.000	0-0	.000	0-0	.000	1	0.5	0	0	1	0	0	0	0.0
TOTAL	3-0	3	1.0	0-1	.000	0-1	.000	0-0	.000	1	0.3	0	0	1	0	0	0	0.0

OPPONENT

CAL POLY

WOFFORD

VS VCU

CSUN

UC RIVERSIDE

VS WICHITA STATE

VS CHAMINADE

SAINT MARY'S

CENTRAL ARKANSAS

AT SAN DIEGO STATE

CSU FULLERTON

PORTLAND STATE

AT WASHINGTON

AT WASHINGTON ST.

AT SEATTLE

AT STANFORD

USC

UCLA

**ARIZONA** 

AT UCLA

AT USC

OREGON

AT UTAH

STANFORD

OREGON ST.

AT COLORADO

WASHINGTON ST.

WASHINGTON

AT ARIZONA ST.

AT ARIZONA

ARIZONA ST.

# NICK HAMILTON

SR | Guard | 6-3 | 201 | Inglewood, Calif. | Westchester HS Major: Double Major -- Legal Studies & Media Studies

2017-18 GAME-BY-GAME STATS

3FG-A 3FG%

0-0

.000

.000

.000

.000

.000

.000

.000

1.000 0-2

1.000 2-2

.000

.000

.000

.000

.000

.000

.000

.000

.000

.000

.000

.000

.000

.000

1.000

.000

.000

.000

.000

.000

.000

 Joined Cal as a walk-on but was awarded an athletic scholarship by Wyking Jones on Jan. 19 for his final semester of college

- · Missed Washington State game with sprained ankle
- · Matched his career-high 4 assists at USC
- · Career-best 2 steals at UCLA · Career-high 4 assists and 5 rebounds against

Portland State

• Went a perfect 7-7 from the floor in a career-high 16-point outing against Saint Mary's

GS MIN FG-A

0-1

0-0

0-2

11 0-0

8

10 2-2

5

16 2-3

21 0-3

14

31 7-7

15 1-3

12 0-1

27 0-1

19 0-0

19 1-2

14 0-1

6 0-0

8 0-1

14 0-0

19 2-4

6 0-0

8 0-1

30 2-6

23 1-5

14

10 1-1

11 0-2

11 0-0

11 0-2

DNP

10 0-2

13 0-1

12 0-0

0-2

FG%

.000 0-0

.000

1.000 0-0

.000 0-0

.667 0-0

.000 0-2

.000 0-1

1.000 2-2

.333 1-1

.000 0-0

.000 0-0

.000 0-0

.500 0-0

.000 0-1

.000 0-0

.000 0-0

.000 0-0

.500

.000 0-0

.000 0-1

.333 0-1

.200 0-1

.000 0-0

1.000

.000 0-0

.000 0-0

.000 0-0

.000 0-0

.000 0-1

.000 0-0

0-1

1-1

- · Recorded a steal and a rebound vs. Cal Poly
- · Earned his first career start against UC

DATE

11/10/17

11/12/17

11/16/17

11/20/17

11/21/17

11/22/17

11/28/17

12/2/17

12/6/17

12/9/17

12/16/17

12/19/17

12/21/17

12/30/17

1/4/18

1/6/18

1/11/18

1/13/18

1/17/18

1/20/18

1/25/18

1/28/18

2/1/18

2/3/18

2/7/18

2/10/18

2/18/18

2/22/18

2/24/18

3/1/18

3/3/18

Riverside, tallying a career-high 2 rebounds · Saw 24 minutes of action in exhibition over

- Providence
- · Saw time in 12 games last season

### CAREER HIGHLIGHTS

2017 NABC Honors Court member

### **BEAR BITES**

FT-A

0-0

0-0

1-1

0-0

0-0

0-0

3-4

0-0

2-2

2-2

0-0

0-2

0-0

0-0

0-0

1-1

0-0

0-0

0-0

0-0

0-0

0-0

1-2

1-2

0-0

0-0

2-3

0-0

FT%

.000

.000 0

1.000 0 0 0 3 2 1 0 1 5

.000

.000 3 1 4 3 0 0 0 1 4

.000 2 1 3

.750 0

.000 1 2 3 3 2 0 0 0 16

1.000 1 1 2 4 0 3 0 0 5

.000 0 0 0 1 1 1 0 0 0

1.000 0 1 1 1 2 0 0 0 2

1.000 0 3

.000 3 2 5 4 4 2 0 1 2

.000 0 1 1 1 1 0 0 1 0

.000 0 1

.000 1 2 3 4 2 0 0 0 0

.000 0 1

1.000

.000 0 0 0 1 0 0 0 0 0

.000 0 0 0 1

.000 1

.000 1

.000

.000

.500 0 2 2 2 0 2 0 1 1

.500 0 0 0 0 0 1 0 1 1

.000 2 1 3 2 0 1 0 0 0

.000

.667 1 1 2 2 0 0 0 0 2

.000 0 0 0 2 0 2 0

0 D R

1 1

1 1

• One older brother, Robert, played football at Oregon, while brother Christopher played football at Moorpark College

> 2 1 0 2

1 2 0 0 0

2 1 0 0 0 0 0

3 0

1 1

3

3 4 1 2 0 2 4

3 0 4 1 0 0

2 0 0

2

2

2

3 4

1

1

1 1 2 4 2 2 1 1 3

1 1 0 0 0 0 0

0

0

0

0 2 0 0 0

1

0

1 1

> 2 0

1

1 0 0 3

0 0

3

1

0 0 0 0

1

1

0 0 0

0

0

0 0 0

1

1

1 1 2

PF A TO BLK STL PTS

0 0 0

1

0 2

1 5

1

2

0

0 2

0



## **GAME HIGHS**

### POINTS

Season	16, vs Saint Mary's, 12/2/17
Career	Same

### REBOUNDS

Season	5, vs Portland State, 12/21/17
Career	Same

### ASSISTS

Season Career

4. 2x. last at USC. 1/28/18 Same

### **BLOCKS**

Season 1, vs Oregon State, 2/3/18 Same Career

### **STEALS**

Seaso Caree

n	2, 2x, last at Arizona, 3/3/18
r	Same

	CAREER STATS																	
YEAR	GP-GS	MIN	AVG	FG-A	PCT	3FG-A	PCT	FT-A	PCT	REBS	AVG	PF	AST	<b>TO</b>	BLK	STL	PTS	AVG
2014-15	5-0	10	2.0	1-4	.250	0-0	.000	0-0	.000	1	0.2	1	0	0	0	1	2	0.4
2015-16	***RED	SHIRT YE	AR***															
2016-17	12-0	36	3.0	1-6	.167	1-5	.200	1-2	.500	4	0.3	4	2	2	0	0	4	0.3
2017-18	30-7	428	14.3	19-53	.358	4-13	.308	15-23	.652	57	1.9	54	22	29	1	14	57	1.9
TOTAL	47-7	474	10.1	21-63	.333	5-18	.278	16-25	.640	62	1.3	59	24	31	1	15	63	1.3

# **KINGSLEY OKOROH**

SR | Center | 7-1 | 267 | Derby, England | Westwind Prep (AZ) Major: Double Major -- Political Science & Legal Studies

• Currently third all-time among Cal's blocked shots leaders, behind David Kravish (1st, 226) and Michael Stewart (2nd, 207).

- First collegiate double-double with 14 points and 12 rebounds vs Oregon State, plus 5 blocks
- 14 rebounds at UCLA, his third 10+ rebound game of the year

• Tied the school record for single-game blocks for the second time this season against Portland State

Set a career-high 15 points against Cal Poly

• Became the 2nd player in Cal history to record 7 blocks in a game, tying the school record and setting a career high vs. UC Riverside; Also tallied

a career-high 18 rebounds

- Triple-double (14 points, 10 rebounds, 10
- blocks) in exhibition over Providence
- Cal's lone returning starter from last season, and one of 2 returning letterwinners

Averaged 4.6 points and 5.5 rebounds last year
Third among Cal's career blocked shots

leaders (135 career blocks)

### CAREER HIGHLIGHTS

- Kareem Abdul-Jabbar Center of the Year Watch List candidate
- 2017 Pac-12 All-Defensive Honorable Mention

• Cal's Single-Season Blocked Shots Leader (74 blocks, 2017)

## 2017-18 GAME-BY-GAME STATS

OPPONENT	DATE	GS	MIN	FG-A	FG%	3FG-A	3FG%	FT-A	FT%	0	D	R	PF	Α	TO	BLK	STL	PTS
UC RIVERSIDE	11/10/17	*	30	1-5	.200	0-0	.000	3-7	.429	5	13	18	4	0	2	7	0	5
CAL POLY	11/12/17	*	36	6-8	.750	0-0	.000	3-4	.750	1	1	2	1	0	2	1	0	15
WOFFORD	11/16/17	*	37	4-12	.333	0-0	.000	2-2	1.000	2	6	8	3	2	2	1	0	10
VS WICHITA STATE	11/20/17	*	21	0-3	.000	0-0	.000	2-2	1.000	2	2	4	5	1	1	1	0	2
VS VCU	11/21/17	*	26	3-7	.429	0-0	.000	0-0	.000	0	3	3	1	2	2	2	0	6
VS CHAMINADE	11/22/17	*	17	1-4	.250	0-0	.000	0-2	.000	1	2	3	1	1	2	2	0	2
CSUN	11/28/17		16	3-6	.500	0-0	.000	0-1	.000	1	3	4	1	0	2	6	1	6
SAINT MARY'S	12/2/17		9	2-3	.667	0-0	.000	0-0	.000	0	1	1	1	1	0	2	0	4
CENTRAL ARKANSAS	12/6/17		21	3-5	.600	0-0	.000	3-4	.750	2	1	3	3	0	1	3	1	9
AT SAN DIEGO STATE	12/9/17		33	4-10	.400	0-0	.000	1-2	.500	6	4	10	4	1	4	0	2	9
CSU FULLERTON	12/16/17		23	4-6	.667	0-0	.000	0-0	.000	3	5	8	5	0	0	1	0	8
AT SEATTLE	12/19/17		24	3-9	.333	0-0	.000	1-1	1.000	2	3	5	2	2	1	3	0	7
PORTLAND STATE	12/21/17		27	3-5	.600	0-0	.000	1-2	.500	2	4	6	3	0	2	7	1	7
AT STANFORD	12/30/17		20	2-4	.500	0-0	.000	0-1	.000	2	4	6	4	1	1	2	0	4
USC	1/4/18	*	26	2-6	.333	0-0	.000	0-0	.000	1	3	4	3	1	1	0	0	4
UCLA	1/6/18		23	0-3	.000	0-0	.000	2-2	1.000	1	3	4	1	1	0	0	0	2
AT WASHINGTON	1/11/18		27	1-5	.200	0-0	.000	0-0	.000	0	3	3	3	1	2	1	0	2
AT WASHINGTON ST.	1/13/18		7	0-1	.000	0-0	.000	0-0	.000	0	0	0	0	0	0	0	0	0
ARIZONA	1/17/18		28	3-4	.750	0-0	.000	4-4	1.000	2	1	3	4	2	0	2	1	10
ARIZONA ST.	1/20/18	*	26	1-4	.250	0-0	.000	0-0	.000	0	1	1	4	1	1	2	0	2
AT UCLA	1/25/18	*	34	1-6	.167	0-0	.000	1-3	.333	8	6	14	5	1	1	0	0	3
AT USC	1/28/18	*	24	2-5	.400	0-0	.000	0-0	.000	0	3	3	3	0	1	1	0	4
OREGON	2/1/18	*	21	2-5	.400	0-0	.000	1-1	1.000	2	6	8	5	0	2	2	0	5
OREGON ST.	2/3/18	*	36	1-7	.143	0-0	.000	12-14	.857	7	5	12	5	1	0	5	0	14
AT COLORADO	2/7/18	*	29	5-7	.714	0-0	.000	2-3	.667	4	2	6	3	0	1	0	1	12
AT UTAH	2/10/18	*	18	1-1	1.000	0-0	.000	0-0	.000	1	3	4	3	1	3	2	0	2
STANFORD	2/18/18	*	29	2-2	1.000	0-0	.000	2-3	.667	2	4	6	2	0	0	2	0	6
WASHINGTON ST.	2/22/18	*	26	0-3	.000	0-0	.000	1-2	.500	2	2	4	1	1	2	1	0	1
WASHINGTON	2/24/18	*	23	1-6	.167	0-0	.000	0-1	.000	1	3	4	4	1	0	2	0	2
AT ARIZONA ST.	3/1/18		30	2-6	.333	0-0	.000	0-1	.000	0	1	1	3	2	1	1	1	4
AT ARIZONA	3/3/18		24	3-5	.600	0-0	.000	2-2	1.000	4	5	9	4	2	2	2	0	8



### **GAME HIGHS**

15, vs Cal Poly, 11/12/17
Same

### **REBOUNDS**

Season 18, vs UC Riverside, 11/10/17 Career Same

### ASSISTS

Season2, 5x, last at Arizona, 3/3/18Career4, vs La Tech, 11/30/16

BLOCKS

Season 7, 2x, last vs Portland State, 12/21/17 Career Same

### STEALS

Season Career 2, vs San Diego State, 12/9/17 2, 2x, last vs San Diego State, 12/9/17

LK STL PTS AVG
8 8 60 2.0
3 4 46 1.5
1 12 158 4.6
1 8 175 5.6
96 32 439 3.5
2 3 4

## MARCUS LEE

### SR | Forward | 6-11 | 225 | Antioch, Calif. | Kentucky Major: Social Welfare

· Seven double-doubles this season

74

- Perfect 7-7 from the field against WSU
- Double-double at Colorado on 10 points, 12 boards

• Scored 23 points for the second time in three games with a 12-rebound double-double at USC

• Matched his career-best 23 points against Arizona State, going 10-13 from the floor

• Career-high 15 rebounds alongside 19 points in a double-double effort vs. UCLA; Tallied a double-double by halftime with 11 points and 11 rebs

- Poured in a career-best 23 points vs. Saint Mary's
  Recorded four blocks against CSUN, one shy of
- his career high

Tallied a career-high 5 assists on top of a double-double effort vs. Wofford

- 21 points and a double-double (11 rebounds) against Cal Poly
- 8 points and 10 rebounds in his Golden Bear

debut against UC Riverside

### **CAREER HIGHLIGHTS**

- 2017-18 Senior CLASS Award Top 30 Candidate
- 2x SEC Community Service Team member
  Represented the SEC at the 2016 NCAA
- Leadership Forum
- 2x SEC Academic Honor Roll member

#### **BEAR BITES**

 Also an exceptional volleyball player at Deer Valley High School, where he led the squad to a sectional title

• Aspires to become a two-sport Olympian in Volleyball and Basketball

• Cal's Pac-12 SAAC representative, partnering with 23 Pac-12 student-athletes to change the views on equality empowerment

2017-18 GAME-BY-GAME STATS

OPPONENT	DATE	GS	MIN	FG-A	FG%	3FG-A	3FG%	FT-A	FT%	0	D	R	PF	Α	то	BLK	STL	PTS
UC RIVERSIDE	11/10/17	*	36	3-5	.600	0-0	.000	2-5	.400	4	6	10	4	2	2	2	0	8
CAL POLY	11/12/17	*	39	8-13	.615	0-0	.000	5-6	.833	7	4	11	1	3	4	2	1	21
WOFFORD	11/16/17	*	25	6-9	.667	0-0	.000	5-7	.714	6	5	11	3	5	7	2	0	17
VS WICHITA STATE	11/20/17	*	11	1-1	1.000	0-0	.000	0-0	.000	2	3	5	5	0	0	3	0	2
VS VCU	11/21/17	*	29	5-12	.417	0-0	.000	1-2	.500	3	9	12	2	0	6	3	0	11
VS CHAMINADE	11/22/17	*	14	1-5	.200	0-0	.000	2-4	.500	4	2	6	5	0	1	1	1	4
CSUN	11/28/17	*	23	5-10	.500	0-0	.000	4-5	.800	2	5	7	3	3	2	4	0	14
SAINT MARY'S	12/2/17	*	34	10-14	.714	0-0	.000	3-3	1.000	2	4	6	4	3	3	2	1	23
CENTRAL ARKANSAS	12/6/17	*	21	4-9	.444	0-0	.000	3-5	.600	3	2	5	4	0	6	4	0	11
AT SAN DIEGO STATE	12/9/17	*	25	3-4	.750	0-0	.000	0-0	.000	0	3	3	5	2	2	1	1	6
CSU FULLERTON	12/16/17	*	44	6-10	.600	0-0	.000	7-10	.700	5	7	12	5	2	2	3	1	19
AT SEATTLE	12/19/17	*	22	3-6	.500	0-0	.000	1-2	.500	1	4	5	4	0	2	3	1	7
PORTLAND STATE	12/21/17	*	25	5-8	.625	0-0	.000	5-6	.833	3	6	9	3	0	1	0	0	15
AT STANFORD	12/30/17	*	28	9-11	.818	0-0	.000	1-5	.200	1	6	7	4	1	4	2	0	19
USC	1/4/18	*	27	5-8	.625	0-0	.000	0-0	.000	3	5	8	4	2	5	2	0	10
UCLA	1/6/18	*	34	8-14	.571	0-0	.000	3-5	.600	11	4	15	3	1	3	1	1	19
AT WASHINGTON	1/11/18	*	17	4-5	.800	0-0	.000	0-0	.000	1	1	2	4	1	1	0	2	8
AT WASHINGTON ST.	1/13/18	*	26	3-10	.300	0-0	.000	0-0	.000	4	3	7	2	0	1	0	2	6
ARIZONA	1/17/18	*	31	2-7	.286	0-0	.000	0-0	.000	0	2	2	3	1	2	2	3	4
ARIZONA ST.	1/20/18	*	38	10-13	.769	0-0	.000	3-10	.300	2	6	8	2	3	2	3	0	23
AT UCLA	1/25/18	*	30	6-12	.500	0-0	.000	1-1	1.000	5	3	8	3	1	1	0	0	13
AT USC	1/28/18	*	38	10-14		0-0	.000	3-4	.750	4	8	12	4	1	5	2	1	23
OREGON	2/1/18	*	23	2-7	.286	0-0	.000	1-2	.500	3	2	5	5	0	3	0	0	5
OREGON ST.	2/3/18	*	37	5-10	.500	0-0	.000	4-5	.800	3	4	7	3	1	1	2	1	14
AT COLORADO	2/7/18	*	32	4-8	.500	0-0	.000	2-4	.500	6	6	12	2	1	2	1	0	10
AT UTAH	2/10/18	*	21	2-4	.500	0-0	.000	0-0	.000	1	2	3	4	1	4	0	0	4
STANFORD	2/18/18	*	36	4-9	.444	0-0	.000	7-9	.778	5	4	9	3	3	2	3	1	15
WASHINGTON ST.	2/22/18	*	35	7-7	1.000	0-0	.000	0-1	.000	1	5	6	1	1	0	1	0	14
WASHINGTON	2/24/18	*	26	3-4	.750	0-0	.000	0-0	.000	1	1	2	5	0	4	2	2	6
AT ARIZONA ST.	3/1/18	*	20	3-5	.600	0-0	.000	0-0	.000	0	4	4	5	2	3	1	1	6
AT ARIZONA	3/3/18	*	24	3-6	.500	0-0	.000	0-2	.000	1	4	5	5	2	2	0	1	6

### **GAME HIGHS**

### POINTS

Season	23, 3x, last at USC, 1/28/18
Career	Same

#### REBOUNDS

Season Career 15, vs UCLA, 1/6/18 Same

### ASSISTS

Season Career 5, vs Wofford, 11/16/17 Same

### BLOCKS

Season 4, 2x, last vs Central Arkansas, 12/6/17 Career 5, 2x, last vs. ASU, 12/12/15

### **STEALS**

Season Career 3, vs Arizona, 1/17/18 Same

### **CAREER STATS (AT CAL)**

YEAR	GP-GS	MIN	AVG	FG-A	PCT	3FG-A	PCT	FT-A	PCT	REBS	AVG	PF	AST	TO	BLK	STL	PTS	AVG
2017-18	31-31	871	28.1	150-260	.577	0-0	.000	63-103	.612	224	7.2	110	42	83	52	21	363	11.7
TOTAL	31-31	871	28.1	150-260	.577	0-0	.000	63-103	.612	224	7.2	110	42	83	52	21	363	11.7

# **DESCHON WINSTON**

### FR | Guard | 6-2 | 175 | Lake Balboa, Calif. | Birmingham HS **Major: Undeclared**

2017-18 GAME-BY-GAME STATS

· Missed Arizona State and Arizona road games with a concussion

· Went 2-2 from beyond the arc against USC, and tallied a career-high 2 assists

 Career-high 10 point outing against Portland State

• Recorded his first career steal against Cal Poly

• Earned his first career start in the season opener vs. UC Riverside, tallying 5 points and 1 rebound

· Seven points and three assists in exhibition over Providence


· Led Birmingham High School to its first-ever City

Section Open Division Championship, scoring 19 points in the title game to down 13-time champion Westchester

• Put up 43 points against Cal teammate Juhwan Harris-Dyson's Heritage Christian team on a 17-22 mark from the floor

### **BEAR BITES**

• Was a child actor and model, acting in shows such as ER and modeling for Gerber



### **GAME HIGHS**

POINTS

OPPONENT	DATE	GS	MIN	FG-A	FG%	3FG-A	3FG%	FT-A	FT%	0	D	R	PF	Α	то	BLK	ST	PTS	POINT	<b>IS</b>	
UC RIVERSIDE	11/10/17		17	2-7	.286	1-3	.333	0-0	.000	1	0	1	1	0	0	0	0	5	Seaso	on	10, vs Portland State, 12/21/17
CAL POLY	11/12/17		11	0-1	.000	0-0	.000	0-0	.000	0	Õ	0	0	Õ	2	õ	1	Õ	Caree		Same
WOFFORD	11/16/17		7	0-2	.000	0-0	.000	0-0	.000	1	1	2	0	0	0	0	1	0	Caree	71	Game
VS WICHITA STATE	11/20/17		3	0-0	.000	0-0	.000	0-0	.000	0	0	0	0	1	2	0	0	0			
VS VCU	11/21/17		9	0-3	.000	0-1	.000	0-0	.000	1	0	1	1	0	1	0	2	0	REBO	IIN	ns
VS CHAMINADE	11/22/17		9	2-3	.667	1-1	1.000	0-0	.000	0	2	2	2	0	1	0	0	5			
CSUN	11/28/17		7	1-1	1.000	0-0	.000	0-0	.000	0	0	0	1	0	0	0	0	2	Seaso	on	2, 3x, last vs Arizona, 1/17/18
SAINT MARY'S	12/2/17		2	0-0	.000	0-0	.000	0-0	.000	0	0	0	0	0	0	0	0	0	Caree	er	Same
CENTRAL ARKANSAS	12/6/17		5	0-3	.000	0-2	.000	0-0	.000	0	1	1	1	0	1	0	0	0			
AT SAN DIEGO STATE	12/9/17		6	0-1	.000	0-1	.000	0-0	.000	0	0	0	0	0	0	0	0	0			
CSU FULLERTON	12/16/17		2	0-1	.000	0-1	.000	2-2	1.000	0	0	0	0	0	0	0	0	2	ASSIS	STS	
AT SEATTLE	12/19/17		2	0-2	.000	0-0	.000	3-4	.750	0	1	1	0	0	0	0	0	3	Seaso	n	2, vs USC, 1/4/18
PORTLAND STATE	12/21/17		14	4-6	.667	0-2	.000	2-3	.667	0	1	1	2	0	5	0	0	10			· · · · · ·
AT STANFORD	12/30/17		3	0-0	.000	0-0	.000	0-0	.000	0	0	0	0	0	0	0	0	0	Caree	er	Same
USC	1/4/18		6	2-3	.667	2-2	1.000	0-0	.000	0	0	0	1	2	0	0	0	6			
UCLA	1/6/18		9	0-3	.000	0-1	.000	0-0	.000	0	1	1	1	0	0	0	0	0	DI OO	~	
AT WASHINGTON	1/11/18		8	0-1	.000	0-1	.000	0-0	.000	0	1	1	0	1	0	0	0	0	BLOC	KS	
AT WASHINGTON ST.	1/13/18		6	0-2	.000	0-2	.000	0-0	.000	0	0	0	1	0	0	0	0	0	Seaso	on	
ARIZONA	1/17/18		11	3-4	.750	0-1	.000	0-0	.000	1	1	2	2	1	1	0	0	6	Caree	r	
ARIZONA ST.	1/20/18		3	0-0	.000	0-0	.000	0-0	.000	0	0	0	0	0	1	0	0	0	Caroo		
AT UCLA	1/25/18		2	0-0	.000	0-0	.000	0-0	.000	0	1	1	1	0	1	0	0	0			
AT USC	1/28/18		5	0-2	.000	0-2	.000	0-0	.000	0	0	0	0	0	1	0	0	0	STEAL	S	
OREGON	2/1/18		DNP																-		0
OREGON STATE	2/3/18		DNP																Seaso	on	2, vs VCU, 11/21/17
AT COLORADO	2/7/18		DNP																Caree	er	Same
AT UTAH	2/10/18		9	1-4	.250	0-2	.000	0-0	.000	1	1	2	1	1	1	0	0	2			
STANFORD	2/18/18		DNP																		
WASHINGTON ST.	2/22/18		5	0-1	.000	0-1	.000	0-0	.000	0	0	0	2	1		0	0	0			
WASHINGTON	2/24/18		2	0-0	.000	0-0	.000	0-0	.000	0	0	0	0	0	0	0	0	0			
AT ARIZONA ST.	3/1/18		DNP																		
AT ARIZONA	3/3/18		DNP																		

## Same

### CADEED STATS

YEAR	GP-GS	MIN	AVG	FG-A	PCT	3FG-A	PCT	FT-A	PCT	REBS	AVG	PF	AST	<b>TO</b>	BLK	STL	PTS	AVG
2017-18	25-2	163	6.5	15-50	.300	4-23	.174	7-9	.778	16	0.6	17	7	18	0	4	41	1.6
TOTAL	25-2	163	6.5	15-50	.300	4-23	.174	7-9	.778	16	0.6	17	7	18	0	4	41	1.6

# **GRANT ANTICEVICH**

### FR | Forward | 6-8 | 217 | Sydney, Australia | Newington College Major: Undeclared -- Intended Psychology

· Season-high 4 rebounds against CSUN and at San Diego State

· First points as a Golden Bear came against Cal Poly

• Cal debut came against UC Riverside, tallying 2 boards and 1 steal

• Eight points, tied for highest among newcomers,

in exhibition over Providence, including 4-4

### **HIGH SCHOOL**

34

 Graduated from high school in December 2016 before joining the Bears this summer

• Two-time all-conference selection as a junior and

senior after leading Newington to back-to-back conference and state championships in 2015 and 2016

### **BEAR BITES**

 Can play the guitar, violin and percussion instruments

· Also played tennis and rugby

• Favorite musicians include Dean Martin and Frank Sinatra



### **GAME HIGHS**

7, vs Chaminade, 11/22/17

4, 2x, last at San Diego State,

Same

12/9/17

Same

## 2017-18 GAME-BY-GAME STATS

OPPONENT	DATE G	S MIN	FG-A	FG%	3FG-A	3FG%	FT-A	FT%	0	D	R	PF	Α	<b>TO</b>	BLK	STL	PTS
UC RIVERSIDE	11/10/17	6	0-1	.000	0-1	.000	0-0	.000	0	2	2	0	0	0	0	1	0
CAL POLY	11/12/17	3	1-1	1.000	0-0	.000	0-0	.000	0	0	0	1	0	1	0	0	2
WOFFORD	11/16/17	13	2-3	.667	0-0	.000	0-0	.000	0	1	1	2	0	3	0	0	4
VS WICHITA STATE	11/20/17	24	1-4	.250	0-2	.000	2-2	1.000	1	2	3	4	1	1	0	0	4
VS VCU	11/21/17	16	0-1	.000	0-1	.000	0-0	.000	0	3	3	1	2	0	1	1	0
VS CHAMINADE	11/22/17	26	3-6	.500	1-3	.333	0-0	.000	0	3	3	2	0	1	1	0	7
CSUN	11/28/17	8	0-0	.000	0-0	.000	2-2	1.000	1	3	4	0	0	1	0	0	2
SAINT MARY'S	12/2/17	2	0-0	.000	0-0	.000	0-0	.000	0	0	0	0	0	0	0	0	0
CENTRAL ARKANSAS	12/6/17	4	1-2	.500	0-0	.000	0-0	.000	0	0	0	1	0	0	0	0	2
AT SAN DIEGO STATE	12/9/17	15	0-2	.000	0-2	.000	3-4	.750	0	4	4	0	0	0	0	0	3
CSU FULLERTON	12/16/17	4	0-1	.000	0-0	.000	0-0	.000	0	1	1	0	0	1	0	0	0
AT SEATTLE	12/19/17	2	0-0	.000	0-0	.000	0-0	.000	0	0	0	0	0	0	0	0	0
PORTLAND STATE	12/21/17	5	0-1	.000	0-1	.000	1-2	.500	1	2	3	1	0	0	0	0	1
AT STANFORD	12/30/17	10	2-4	.500	1-2	.500	0-0	.000	0	1	1	4	0	0	0	0	5
USC	1/4/18	9	0-0	.000	0-0	.000	0-0	.000	0	1	1	0	0	1	0	0	0
UCLA	1/6/18	3	1-4	.250	0-1	.000	0-0	.000	1	0	1	0	0	0	0	0	2
AT WASHINGTON	1/11/18	3	0-0	.000	0-0	.000	0-0	.000	0	1	1	0	0	1	0	0	0
AT WASHINGTON ST.	1/13/18	4	0-1	.000	0-0	.000	0-0	.000	0	0	0	0	0	0	0	0	0
ARIZONA	1/17/18	DNP															
ARIZONA ST.	1/20/18	DNP															
AT UCLA	1/25/18	DNP															
AT USC	1/28/18	1	0-0	.000	0-0	.000	2-3	.667	2	0	2	0	0	0	0	0	2
OREGON	2/1/18	DNP															
OREGON STATE	2/3/18	DNP															
AT COLORADO	2/7/18	DNP															
AT UTAH	2/10/18	7	0-3	.000	0-0	.000	0-0	.000	2	0	2	1	0	0	1	0	0
STANFORD	2/18/18	DNP															
WASHINGTON ST.	2/22/18	DNP															
WASHINGTON	2/24/18	2	0-0	.000	0-0	.000	0-0	.000	0	0	0	1	0	0	0	0	0
AT ARIZONA ST.	3/1/18	1	0-1	.000	0-0	.000	0-0	.000	1	0	1	0	0	0	0	0	0
AT ARIZONA	3/3/18	DNP															

Career	
ASSISTS	
Season	
Career	

2, vs VCU, 11/21/17 Same

### **BLOCKS**

POINTS Season

Career

REBOUNDS Season

Season 1, 3x, last at Utah, 2/10/18 Career Same

### **STEALS**

1, 2x, last vs VCU, 11/21/17 Season Career Same

### CADEED STATS

YEAR	GP-GS	MIN	AVG	FG-A	PCT	3FG-A	PCT	FT-A	PCT	REBS	AVG	PF	AST	<b>TO</b>	BLK	STL	PTS	AVG
2017-18	22-0	168	7.6	11-35	.314	2-13	.154	10-13	.769	33	1.5	18	3	10	3	2	34	1.5
TOTAL	22-0	168	7.6	11-35	.314	2-13	.154	10-13	.769	33	1.5	18	3	10	3	2	34	1.5

## COLE WELLE

SR | Forward | 6-8 | 230 | Aptos, Calif. | Aptos HS Major: Integrative Biology

Season-high three points and five blocks against
Oregon

• Two rebounds and a block at USC

• Returned for the first time this season against CSU Fullerton, logging one rebound in 2 minutes of action.

• Missed 10 games with a broken right thumb, an injury suffered while rebounding in practice

• Surprised with a scholarship by Wyking Jones this season after three years as a walk-on for the Bears

• Saw time in 12 games, averaging 1.8 points and

1.6 rebounds as a junior

### **BEAR BITES**

• Grandfather, James Black, played for Pete Newell on the 1959 NCAA Championship Team at Cal

• Father, Thomas, was a Division II All-American basketball player at the University of Alaska-Fairbanks

## 2017-18 GAME-BY-GAME STATS

OPPONENT	DATE	GS N	MIN	FG-A	FG%	3FG-A	3FG%	FT-A	FT%	0	D	R	PF	A	то	BLK	STL	PTS
UC RIVERSIDE	11/10/17	D	ONP															
CAL POLY	11/12/17	D	ONP															
WOFFORD	11/16/17	D	ONP															
WICHITA STATE	11/20/17	D	ONP															
VCU	11/21/17	D	ONP															
CHAMINADE	11/22/17	D	DNP															
CSUN	11/28/17	D	ONP															
SAINT MARY'S	12/2/17	D	DNP															
CENTRAL ARKANSAS	12/6/17	D	ONP															
AT SAN DIEGO STATE	12/9/17	D	ONP															
CSU FULLERTON	12/16/17	2	2	0-0	.000	0-0	.000	0-0	.000	0	0	0	1	0	1	0	0	0
AT SEATTLE	12/19/17	4	1	0-2	.000	0-0	.000	3-4	.750	1	1	2	1	0	0	0	1	3
PORTLAND STATE	12/21/17	2	2	0-1	.000	0-0	.000	0-0	.000	1	0	1	2	0	0	0	0	0
AT STANFORD	12/30/17	5	5	0-1	.000	0-0	.000	0-0	.000	0	0	0	2	0	0	0	0	0
USC	1/4/18	3	3	0-0	.000	0-0	.000	2-2	1.000	0	0	0	1	0	0	0	0	2
UCLA	1/6/18	C	DNP															
AT WASHINGTON	1/11/18	D	DNP															
AT WASHINGTON ST.	1/13/18	3	3	0-0	.000	0-0	.000	0-0	.000	0	0	0	0	0	0	0	0	0
ARIZONA	1/17/18	C	DNP															
ARIZONA ST.	1/20/18	D	DNP															
AT UCLA	1/25/18	2	2	0-0	.000	0-0	.000	0-0	.000	0	0	0	1	0	0	0	0	0
AT USC	1/28/18	2	2	0-2	.000	0-0	.000	0-0	.000	2	0	2	0	0	0	1	0	0
OREGON	2/1/18	1	10	1-3	.333	0-0	.000	1-4	.250	5	0	5	3	0	0	0	0	3
OREGON STATE	2/3/18	D	DNP															
AT COLORADO	2/7/18	3	3	0-0	.000	0-0	.000	0-0	.000	0	1	1	0	0	0	0	1	0
AT UTAH	2/10/18	6	6	0-0	.000	0-0	.000	0-0	.000	0	1	1	0	0	0	0	0	0
STANFORD	2/18/18	C	DNP															
WASHINGTON ST.	2/22/18	D	DNP															
WASHINGTON	2/24/18	2	2	0-0	.000	0-0	.000	0-0	.000	0	0	0	2	0	0	0	0	0
AT ARIZONA ST.	3/1/18	4	4	1-4	.250	0-1	.000	0-0	.000	1	1	2	1	0	0	1	0	2
AT ARIZONA	3/3/18	1	1	0-0	.000	0-0	.000	0-0	.000	0	0	0	0	0	0	0	0	0



## **GAME HIGHS**

L L	
<b>POINTS</b> Season Career	3, 2x, last vs Oregon, 2/1/18 10, vs UC Davis, 12/10/16
REBOUNDS	i
Season Career 7, <sup>•</sup>	5, vs Oregon, 2/1/18 vs CSU Bakersfield, 3/14/17
ASSISTS	
Season	-
Career	-
BLOCKS Season	1, 2x, last at Arizona State,
	3/1/18
Career	1, 3x, last at Arizona State,
	3/1/18
STEALS	
Season	1, at Seattle, 12/19/17
Career 1	, 4x, last at Seattle, 12/19/17

YEAR	GP-GS	MIN	AVG	FG-A	PCT	3FG-A	PCT	FT-A	PCT	REBS	AVG	PF	AST	TO	BLK	STL	PTS	AVG
2014-15	6-0	11	1.8	1-6	.167	0-0	.000	0-0	.000	4	0.7	2	0	0	0	1	2	0.3
2015-16	5-0	13	2.6	1-3	.333	0-0	.000	1-6	.167	3	0.6	1	0	0	0	1	3	0.6
2016-17	12-0	50	4.2	11-20	.550	0-2	.000	0-3	.000	19	1.6	9	0	0	1	1	22	1.8
2017-18	14-0	49	3.5	2-13	.154	0-1	.000	6-10	.600	14	1.0	14	0	1	2	2	10	0.7
TOTAL	37-0	123	3.3	15-42	.357	0-3	.000	7-19	.368	40	1.1	26	0	1	3	5	37	1.0

## 2017-18 OVERALL STATISTICS

	RECO					ERA	LL				Α	WAY	<b>/</b>		NEU		AL	_				
	ALL GA		.E			8-23			5-12			3-8				-3						
	CONFE NON-C			Ē		2-16 6-7			1-8 4-4			1-8 2-0				-0 -3						
	NON C		INLINC	-		0 /						20			0	5						
					Total		3-Poir	nt	F-Thro	W		Rebou	unds									
##	Player	gp-gs	min		fg-fga	fg%	0.0	3fg%		ft%	off	def	tot	avg	pf	dq	а		blk	stl	pts	av
14	Coleman, Don	29-21			127-379	.335	26-104	.250	146-195	.749	27	53	80	2.8	68	1	57	59	1	42	426	14.
10	Sueing, Justice	31-30			154-352	.438	41-130		85-124	.685	47		167	5.4	75	1	42	66			434	14.
24	Lee, Marcus	31-31	871	28.1	150-260	.577	0-0	.000	63-103	.612	94	130	224	7.2	110	8	42	83	52		363	11.
1	McNeill, Darius	31-29	1015	32.7	121-319	.379	62-180	.344	40-54	.741	9	83	92	3.0	75	2	70	69	6	36	344	11.
2	Harris-Dyson, Juhwan	29-18	562	19.4	65-133	.489	0-12	.000	46-80	.575	44	54	98	3.4	68	4	31	52	7	34	176	6.
22	Okoroh, Kingsley	31-17	771	24.9	66-163	.405	0-0	.000	43-64	.672	64	103	167	5.4	91	5	26	39	61	8	175	5.0
15	Davis, Roman	24-0	187	7.8	17-47	.362	2-7	.286	10-20	.500	15	35	50	2.1	28	0	8	13	1	3	46	1.
21	Hamilton, Nick	30-7	428	14.3	19-53	.358	4-13	.308	15-23	.652	22	35	57	1.9	54	0	22	29	1	14	57	1.9
25	Winston, Deschon	25-2	163	6.5	15-50	.300	4-23	.174	7-9	.778	5	11	16	0.6	17	0	7	18	0	4	41	1.0
34	Anticevich, Grant	22-0	168	7.6	11-35	.314	2-13	.154	10-13	.769	9	24	33	1.5	18	0	3	10	3	2	34	1.
42	Welle, Cole	14-0	49	3.5	2-13	.154	0-1	.000	6-10	.600	10	4	14	1.0	14	0	0	1	2	2	10	0.
12	McCullough, Austin	18-0	89		0-12	.000	0-10	.000	2-2	1.000	0	4	4	0.2	10	0	2	4	0	1	2	0.
0	Orender, Jacob	2-0	2		0-0	.000	0-0	.000	0-0	.000	0	0	0	0.0	1	0	0	0	0	0	0	0.0
20	King, Derek	2-0	2		0-0	.000	0-0	.000	0-0	.000	0	1	1	0.5	0	0	0	1	0	0	0	0.0
13	Erving, Jules	1-0	1		0-0	.000	0-0	.000		.000	0	1	1	1.0	0	0	0	0	0	0	0	0.0
10	Team	10	·	1.0	00		00	.000	00	.000	62	33	95	1.0	Ū	Ŭ	Ū	15	Ŭ	Ū	Ű	0.
	Total	31	6224		747-1816	411	141-493	286	473-697	.679	408		1099	35.5	629	21	310		149	214	2108	68.0
	Opponents	31	6225		825-1746		274-685		483-667	.724	299		1065			-		427				77.0
SC	AM STATISTICS ORING oints per game		2	DAL 108 58.0	OF 240 77	)7		_	Date 11/10/17	U		'ERSII	DE				L		Scoi 66-7	'4	7	Att. 083
	coring margin			-9.6		.0			11/12/17								W		85-8			405 102
	ELD GOALS-ATT		747-1		825-174	16			11/16/17 11/20/17				STATE	:			W L		79-6 82-9			200
	ield goal pct			411	.47				11/21/17		s VCU			-			L		69-8			400
3 F	POINT FG-ATT		141-		274-68				11/22/17			MINA	DE				L		72-9			400
	-point FG pct			286	.4(				11/28/17	С	SUN						W		83-6			177
	-pt FG made per game			4.5		.8			12/2/17			MARY					L		63-7			831
	EE THROWS-ATT		473-		483-66				12/6/17				RKANS				L		69-9			813
	ree throw pct -Throws made per game			679 15.3	.72 15				12/9/17			-	O STA	IE			W		63-6			381
	BOUNDS			099	106				12/16/17 12/19/17			JLLEF Ho L Ini	versitv	,			Wo		95-8 81-5			758 418
	ebounds per game			35.5	34				12/21/17			AND S	· · · · · · · · · · · · · · · · · · ·				L		31-10			589
	ebounding margin			+1.1		-		*	12/30/17			NFOR					Ŵ		77-7			293
	SISTS			310	50			*	1/4/18		SC						L		62-8	80		915
	ssists per game			10.0	16			*	1/6/18		CLA						L		34-10			888
	RNOVERS			459	42			*	1/11/18			hingto					L		56-6			804
	urnovers per game urnover margin			14.8 -1.0	13	.8		*	1/13/18				n State	9			L		53-7			178
	ssist/turnover ratio			0.7	1	.2		*	1/17/18		RIZOI						L		58-7			721
	EALS			214		.2 37		*	1/20/18 1/25/18		RIZUI	NA ST	•				L		73-8 57-7			107 028
	teals per game			6.9		.0		*	1/28/18		USC						L		59-7			5144
	оскѕ			149		25		*	2/1/18		REGO						L		53-6			531
	locks per game			4.8		.0		*	2/3/18			ON ST					w		74-7			581
	TENDANCE		125		8072			*	2/7/18		t Coloi	rado					L		64-6			385
	ome games-Avg/Game		17-7		11-670			*	2/10/18		t Utah						L		43-7			358
N	eutral site-Avg/Game			-	3-233	53		*	2/18/18		TANF						L		73-7			482
Sci	ore by Periods 1	st 2n	d O	т та	otals			*	2/22/18				N ST/	ΑIE			L		76-7			552
		<u>93 110</u>		5	2108			*	2/24/18 3/1/18			NGTC na St.					L		51-6 53-8			'851 737
		67 123			2407			*	03/03/18		Arizo						L .		51-6		11	131

\* - Conference game

at Arizona

54-66

L

0

\* 03/03/18

9

2407

1167 1231

Opponents

Steals per game BLOCKS

Blocks per game ATTENDANCE

Score by Periods

California

Opponents

Home games-Avg/Game Neutral site-Avg/Game 7.1

68

3.8

-

70628

9-7848

Totals

1120

1366

1st 2nd

653 713

593

527

5.8

79

4.4 59927

9-6659 0-0

## 2017-18 PAC-12 STATISTICS

	RECO		ov	'ERA	LL	н	OME		A	WAY	,		NEU	TR/	۱L							
	ALL G	AMES				2-16			1-8			1-8			0	-0		_				
		ERENC	-			2-16			1-8			1-8				-0						
	NON-0	CONFE	RENC	E		0-0			0-0			0-0			0	-0						
					Total		3-Poir	ht	F-Thro			Rebou	inde									
##	Player	qp-qs	min	avq	fg-fga	fg%	3fq-fqa	3fg%	ft-fta	ft%	off	def	tot	avq	pf	dq	а	to	blk	ctl	pts	avg
10	Sueing, Justice	<u>99-93</u> 18-18	607		106-249	.426	29-97	.299	43-66	.652	33	69	102	5.7	42	<u>uq</u>	26	39	7	<u>24</u>	284	15.8
24	Lee, Marcus	18-18	523	29.1	90-154	.584	0-0	.000	25-48	.521	52	70	122	6.8	62	4	20	45	22	15	205	11.4
14	Coleman. Don	16-8		28.3	46-170	.271	10-52	.192	57-75	.760	15	21	36	2.3	35	1	25	25	1	24	159	9.9
01	McNeill, Darius	18-18		34.6		.301	34-119	.286	18-24	.750	5	45	50	2.8	46	2	36	40	4	21	170	9.4
02	Harris-Dyson, Juhwan	18-15	393	21.8	48-101	.475	0-9	.000	30-56	.536	26	37	63	3.5	50	4	22	37	4	26	126	7.0
22	Okoroh, Kingsley	18-11	451	25.1	29-80	.363	0-0	.000	27-37	.730	37	55	92	5.1	57	3	16	18	25	3	85	4.7
15	Davis, Roman	17-0	158	9.3	15-40	.375	2-7	.286	9-17	.529	13	29	42	2.5	26	0	6	11	1	3	41	2.4
25	Winston, Deschon	12-0	69	5.8	6-20	.300	2-12	.167	0-0	.000	2	5	7	0.6	9	0	6	6	0	0	14	1.2
21	Hamilton, Nick	17-2	220	12.9	6-28	.214	1-7	.143	5-10	.500	10	20	30	1.8	28	0	11	19	1	10	18	1.1
34	Anticevich, Grant	9-0	40	4.4	3-13	.231	1-3	.333	2-3	.667	6	3	9	1.0	6	0	0	2	1	0	9	1.0
42	Welle, Cole	11-0	41	3.7	2-10	.200	0-1	.000	3-6	.500	8	3	11	1.0	10	0	0	0	2	1	7	0.6
12	McCullough, Austin	6-0	21	3.5	0-5	.000	0-4	.000	2-2	1.000	0	0	0	0.0	2	0	0	2	0	0	2	0.3
20	King, Derek	1-0	1	1.0	0-0	.000	0-0	.000	0-0	.000	0	1	1	1.0	0	0	0	1	0	0	0	0.0
00	Orender, Jacob	1-0	1	1.0	0-0	.000	0-0	.000	0-0	.000	0	0	0	0.0	0	0	0	0	0	0	0	0.0
	Team										38	14	52					10				
	Total	18	3599		410-1066	.385	79-311	.254	221-344	.642	245	372	617	34.3	373	15	170	255	68	127	1120	62.2
	Opponents	18	3600		460-941	.489	150-359	.418	296-414	.715	158	468	626	34.8	323	-	286	250	79	105	1366	75.9

TEAM STATISTICS	CAL	OPP	_	Date	Opponent		Score	Att.
SCORING	1120	1366	*	12/30/17	at STANFORD	W	77-74	4293
Points per game	62.2	75.9	*	1/4/18	USC	L	62-80	6915
Scoring margin	-13.7	-	*	1/6/18	UCLA	L	84-107	8888
FIELD GOALS-ATT	410-1066	460-941	*	1/11/18	at Washington	L	56-66	5804
Field goal pct	.385	.489	*	1/13/18	at Washington State	L	53-78	3178
3 POINT FG-ATT	79-311	150-359	*	1/17/18	ARIZONA	L	58-79	7721
3-point FG pct	.254	.418	*	1/20/18	ARIZONA ST.	L	73-81	8107
3-pt FG made per game	4.4	8.3	*	1/25/18	at UCLA	L	57-70	8028
FREE THROWS-ATT	221-344	296-414	*	1/28/18	at USC	L	59-77	6144
Free throw pct	.642	.715	*	2/1/18	OREGON	L	53-66	7531
F-Throws made per game	12.3	16.4	*	2/3/18	OREGON ST.	W	74-70	8581
REBOUNDS	617	626	*	2/7/18	at Colorado	L	64-68	6385
Rebounds per game	34.3	34.8	*	2/10/18	at Utah	L	43-77	14358
Rebounding margin	-0.5	-	*	2/18/18	STANFORD	L	73-77	8482
ASSISTS	170	286	*	2/22/18	WASHINGTON STATE	L	76-78	6552
Assists per game	9.4	15.9	*	2/24/18	WASHINGTON	L	51-68	7851
TURNOVERS	255	250	*	3/1/18	at Arizona St.	L	53-84	11737
Turnovers per game	14.2	13.9	*	03/03/18	at Arizona	L	54-66	0
Turnover margin	-0.3	-						
Assist/turnover ratio	0.7	1.1	*	- Conference	game			
STEALS	127	105			•			

## 2017-18 RESULTS

<b>RECORD:</b>	OVERALL	НОМЕ		AW	ΑΥ	NEUTRAL	
ALL GAMES	8-23	5-12			-8	0-3	
CONFERENC		1-8			-8	0-0	
NON-CONFE	RENCE 6-7	4-4		2.	-0	0-3	
Date	Opponent		Score		Att.	High Points	High Rebounds
11/10/17	UC RIVERSIDE		66-74	L	7083	(31)Coleman, Don	(18)Okoroh, Kingsley
11/12/17	CAL POLY	W	85-82		6405	(30)Coleman, Don	(11)Lee, Marcus
11/16/17	WOFFORD	W	79-65		6102	(17)McNeill, Darius	(11)Lee, Marcus
						(17)Lee, Marcus	
11/20/17	vs WICHITA STATE		82-92	L	2200	(35)Coleman, Don	(6)Sueing, Justice
11/21/17	vs VCU		69-83	L	2400	(21)Coleman, Don	(12)Lee, Marcus
11/22/17	vs CHAMINADE		72-96	L	2400	(23)Sueing, Justice	(7)Sueing, Justice
11/28/17	CSUN	W	83-63		6177	(22)McNeill, Darius	(7)Lee, Marcus
12/2/17	SAINT MARY'S		63-74	L	7831	(23)Lee, Marcus	(6)Lee, Marcus
12/6/17	CENTRAL ARKANSAS		69-96	L	7813	(20)Coleman, Don	(9)Harris-Dyson, Juhwan
12/9/17	at SAN DIEGO STATE	W	63-62		11381	(19)Coleman, Don	(10)Okoroh, Kingsley
12/16/17	CSU FULLERTON	Wot	95-89		6758	(30)McNeill, Darius	(12)Lee, Marcus
12/19/17	at Seattle University	W	81-59		2418	(20)McNeill, Darius	(6)Sueing, Justice
							(6)Harris-Dyson, Juhwan
12/21/17	PORTLAND ST.		81-106	L	6589	(19)Coleman, Don	(9)Lee, Marcus
12/30/17	*at STANFORD	W	77-74		4293	(19)Lee, Marcus	(7)Lee, Marcus
1/4/18	*USC		62-80	L		(15)Sueing, Justice	(9)Sueing, Justice
1/6/18	*UCLA		84-107	L	8888	(22)Sueing, Justice	(15)Lee, Marcus
1/11/18	*at Washington		56-66	L	5804	(27)Sueing, Justice	(8)Sueing, Justice
1/13/18	*at Washington State		53-78	L	3178	(14)Sueing, Justice	(11)Harris-Dyson, Juhwar
1/17/18	*ARIZONA		58-79	L		(19)Sueing, Justice	(9)Sueing, Justice
1/20/18	*ARIZONA ST.		73-81	L	8107	(23)Lee, Marcus	(8)Lee, Marcus
1/25/18	*at UCLA		57-70	L		(24)Sueing, Justice	(14)Okoroh, Kingsley
1/28/18	*at USC		59-77	L	6144	(23)Lee, Marcus	(12)Lee, Marcus
2/1/18	*OREGON		53-66	L		(16)Coleman, Don	(8)Okoroh, Kingsley
2/3/18	*OREGON ST.	W	74-70		8581	(16)McNeill, Darius	(12)Okoroh, Kingsley
2/7/18	*at Colorado		64-68	L	6385	(12)Okoroh, Kingsley	(12)Lee, Marcus
						(12)McNeill, Darius	
2/10/18	*at Utah		43-77	L		(10)McNeill, Darius	(6)McNeill, Darius
2/18/18	*STANFORD		73-77	L	8482	(17)Coleman, Don	(9)Lee, Marcus
2/22/18	*WASHINGTON STATE		76-78	L		(25)Sueing, Justice	(9)Harris-Dyson, Juhwan
2/24/18	*WASHINGTON		51-68	L	7851	(17)McNeill, Darius	(5)Sueing, Justice
							(5)Davis, Roman
3/1/18	*at Arizona St.		53-84	L	11737	(16)Coleman, Don	(5)McNeill, Darius
							(5)Sueing, Justice
03/03/18	*at Arizona		54-66	L		(17)Sueing, Justice	(9)Okoroh, Kingsley

\* - Conference game

Attendance Summary	Games	Attend	Avg/Game
Home	17	125386	7376
Away	11	73726	6702
Neutral	3	7000	2333
Total	31	206112	6649

## CAL GAME-BY-GAME

TEAM STATISTICS

				Total		3-Point	ers	Free thro	SWC		Rebou	unds								
Opponent	Date	Score		fg-fga	pct	3fg-fga	pct	ft-fta	pct	off	def	tot	avg	pf	а	t/o	blk	stl	pts	avg
UC RIVERSIDE	11/10/17	66-74	L	19-62	.306	4-16	.250	24-39	.615	14	32	46	46.0	21	7	11	9	5	66	66.0
CAL POLY	11/12/17	85-82	W	28-50	.560	4-11	.364	25-33	.758	12	19	31	38.5	14	14	16	5	5	85	75.5
WOFFORD	11/16/17	79-65	W	29-53	.547	5-10	.500	16-20	.800	14	23	37	38.0	18	16	19	3	6	79	76.7
vs WICHITA STATE	11/20/17	82-92	L	26-62	.419	10-19	.526	20-23	.870	13	24	37	37.8	28	12	19	7	6	82	78.0
vs VCU	11/21/17	69-83	L	26-60	.433	4-15	.267	13-20	.650	10	24	34	37.0	15	9	18	6	12	69	76.2
vs CHAMINADE	11/22/17	72-96	L	28-66	.424	5-18	.278	11-23	.478	15	21	36	36.8	20	6	12	5	7	72	75.5
CSUN	11/28/17	83-63	W	30-58	.517	6-14	.429	17-24	.708	10	30	40	37.3	20	14	11	11	3	83	76.6
SAINT MARY'S	12/2/17	63-74	L	26-53	.491	5-14	.357	6-11	.545	7	19	26	35.9	16	15	12	6	3	63	74.9
CENTRAL ARKANSAS	12/6/17	69-96	L	21-55	.382	3-13	.231	24-29	.828	14	23	37	36.0	24	7	22	8	2	69	74.2
at SAN DIEGO STATE	12/9/17	63-62	W	22-49	.449	4-11	.364	15-19	.789	8	25	33	35.7	21	10	17	2	11	63	73.1
CSU FULLERTON	12/16/17	95-89	Wot	28-64	.438	7-19	.368	32-42	.762	16	26	42	36.3	22	15	15	5	10	95	75.1
at Seattle University	12/19/17	81-59	W	29-62	.468	5-14	.357	18-27	.667	13	26	39	36.5	16	9	6	6	9	81	75.6
PORTLAND ST.	12/21/17	81-106	L	25-56	.446	0-8	.000	31-43	.721	17	27	44	37.1	21	6	26	8	8	81	76.0
at STANFORD	12/30/17	77-74	W	31-66	.470	5-15	.333	10-20	.500	12	24	36	37.0	24	10	10	5	6	77	76.1
USC	1/4/18	62-80	L	23-58	.397	7-17	.412	9-12	.750	12	25	37	37.0	19	13	22	3	6	62	75.1
UCLA	1/6/18	84-107	L	30-73	.411	8-22	.364	16-26	.615	21	19	40	37.2	26	15	11	2	5	84	75.7
at Washington	1/11/18	56-66	L	22-52	.423	5-14	.357	7-17	.412	10	18	28	36.6	20	9	18	2	11	56	74.5
at Washington State	1/13/18	53-78	L	21-66	.318	4-24	.167	7-9	.778	19	21	40	36.8	16	6	14	1	9	53	73.3
ARIZONA	1/17/18	58-79	L	18-51	.353	1-13	.077	21-30	.700	10	12	22	36.1	19	7	14	5	14	58	72.5
ARIZONA ST.	1/20/18	73-81	L	28-60	.467	5-16	.313	12-22	.545	7	23	30	35.8	20	13	9	7	3	73	72.6
at UCLA	1/25/18	57-70	L	22-62	.355	4-16	.250	9-16	.563	19	22	41	36.0	22	11	15	0	4	57	71.8
at USC	1/28/18	59-77	L	22-57	.386	4-17	.235	11-14	.786	14	26	40	36.2	14	10	20	7	6	59	71.2
OREGON	2/1/18	53-66	L	20-60	.333	4-17	.235	9-20	.450	19	17	36	36.2	22	9	16	2	6	53	70.4
OREGON ST.	2/3/18	74-70	W	20-52	.385	5-14	.357	29-39	.744	15	18	33	36.0	22	10	10	9	6	74	70.6
at Colorado	2/7/18	64-68	L	22-60	.367	5-16	.313	15-22	.682	18	18	36	36.0	24	3	13	1	10	64	70.3
at Utah	2/10/18	43-77	L	16-53	.302	4-24	.167	7-13	.538	10	22	32	35.9	17	7	16	3	8	43	69.3
STANFORD	2/18/18	73-77	L	26-70	.371	3-18	.167	18-22	.818	17	20	37	35.9	24	10	9	6	6	73	69.4
WASHINGTON STATE	2/22/18	76-78	L	29-59	.492	8-18	.444	10-15	.667	10	24	34	35.9	16	17	12	3	2	76	69.6
WASHINGTON	2/24/18	51-68	L	18-52	.346	4-16	.250	11-15	.733	11	20	31	35.7	23	7	17	5	10	51	69.0
at Arizona St.	3/1/18	53-84	L	21-61	.344	0-18	.000	11-17	.647	14	21	35	35.7	22	6	17	3	9	53	68.5
at Arizona	03/03/18	54-66	L	21-54	.389	3-16	.188	9-15	.600	7	22	29	35.5	23	7	12	4	6	54	68.0
California		2108		747-1816	.411	141-493	.286	473-697	.679	408	691	1099	35.5	629	310	459	149	214	2108	68.0
Opponents		2407		825-1746	.473	274-685	.400	483-667	.724	299	766	1065	34.4	615	500	427	125	187	2407	77.6

Games played: 31 Points/game: 68.0 FG Pct: 41.1 3FG Pct: 28.6 FT Pct: 67.9 Rebounds/game: 35.5 Assists/game: 10.0 Turnovers/game: 14.8 Assist/turnover ratio: 0.7 Steals/game: 6.9 Blocks/game: 4.8

## **OPPONENT GAME-BY-GAME**

OPPONENT STATISTICS

				Total		3-Point	ers	Free th	rows		Rebou	inds								
Opponent	Date	Score		fg-fga	pct	3fg-fga	pct	ft-fta	pct	off	def	tot	avg	pf	а	t/o	blk	stl	pts	avg
UC RIVERSIDE	11/10/17	66-74	L	28-70	.400	6-19	.316	12-24	.500	16	36	52	52.0	29	17	13	2	5	74	74.0
CAL POLY	11/12/17	85-82	W	30-58	.517	16-28	.571	6-6	1.000	7	11	18	35.0	26	19	14	1	6	82	78.0
WOFFORD	11/16/17	79-65	W	22-46	.478	11-25	.440	10-15	.667	2	12	14	28.0	22	18	16	2	4	65	73.7
vs WICHITA STATE	11/20/17	82-92	L	30-73	.411	6-25	.240	26-35	.743	24	24	48	33.0	19	13	13	5	11	92	78.2
vs VCU	11/21/17	69-83	L	31-62	.500	12-29	.414	9-13	.692	10	29	39	34.2	20	14	18	6	7	83	79.2
vs CHAMINADE	11/22/17	72-96	L	35-63	.556	14-25	.560	12-20	.600	11	31	42	35.5	17	22	11	1	8	96	82.0
CSUN	11/28/17	83-63	W	25-67	.373	5-17	.294	8-11	.727	11	22	33	35.1	20	12	11	2	3	63	79.3
SAINT MARY'S	12/2/17	63-74	L	25-51	.490	6-19	.316	18-21	.857	7	23	30	34.5	17	12	9	3	4	74	78.6
CENTRAL ARKANSAS	12/6/17	69-96	L	31-63	.492	12-24	.500	22-24	.917	11	23	34	34.4	24	20	13	4	6	96	80.6
at SAN DIEGO STATE	12/9/17	63-62	W	20-49	.408	6-28	.214	16-19	.842	4	20	24	33.4	19	15	14	3	6	62	78.7
CSU FULLERTON	12/16/17	95-89	Wot	29-60	.483	12-24	.500	19-25	.760	9	26	35	33.5	28	14	19	4	6	89	79.6
at Seattle University	12/19/17	81-59	W	22-66	.333	7-32	.219	8-13	.615	15	23	38	33.9	23	12	16	4	4	59	77.9
PORTLAND ST.	12/21/17	81-106	L	37-77	.481	11-31	.355	21-27	.778	14	18	32	33.8	28	26	10	9	12	106	80.1
at STANFORD	12/30/17	77-74	W	26-59	.441	5-17	.294	17-33	.515	13	26	39	34.1	23	16	12	4	3	74	79.6
USC	1/4/18	62-80	L	30-65	.462	6-21	.286	14-21	.667	11	25	36	34.3	16	20	11	2	11	80	79.7
UCLA	1/6/18	84-107	L	32-55	.582	17-30	.567	26-33	.788	8	27	35	34.3	22	22	12	7	6	107	81.4
at Washington	1/11/18	56-66	L	22-44	.500	9-19	.474	13-19	.684	5	23	28	33.9	17	14	20	5	7	66	80.5
at Washington State	1/13/18	53-78	L	29-51	.569	15-28	.536	5-7	.714	3	26	29	33.7	11	22	15	2	5	78	80.3
ARIZONA	1/17/18	58-79	L	31-50	.620	11-19	.579	6-13	.462	11	25	36	33.8	24	20	21	4	3	79	80.3
ARIZONA ST.	1/20/18	73-81	L	29-61	.475	10-21	.476	13-16	.813	9	30	39	34.0	19	15	12	5	2	81	80.3
at UCLA	1/25/18	57-70	L	20-48	.417	5-20	.250	25-32	.781	9	25	34	34.0	17	16	11	2	7	70	79.8
at USC	1/28/18	59-77	L	28-63	.444	10-21	.476	11-13	.846	11	24	35	34.1	16	17	10	6	10	77	79.7
OREGON	2/1/18	53-66	L	21-38	.553	8-15	.533	16-25	.640	4	27	31	34.0	17	14	17	5	10	66	79.1
OREGON ST.	2/3/18	74-70	W	22-51	.431	5-17	.294	21-28	.750	12	22	34	34.0	29	11	11	6	6	70	78.7
at Colorado	2/7/18	64-68	L	22-44	.500	5-16	.313	19-29	.655	10	22	32	33.9	19	12	19	5	5	68	78.3
at Utah	2/10/18	43-77	L	28-51	.549	13-28	.464	8-15	.533	6	31	37	34.0	11	24	13	5	7	77	78.2
STANFORD	2/18/18	73-77	L	26-58	.448	6-15	.400	19-25	.760	16	29	45	34.4	18	12	16	6	4	77	78.2
WASHINGTON STATE	2/22/18	76-78	L	28-56	.500	9-22	.409	13-18	.722	6	20	26	34.1	15	15	10	0	4	78	78.2
WASHINGTON	2/24/18	51-68	L	21-47	.447	7-17	.412	19-24	.792	8	26	34	34.1	15	11	17	4	3	68	77.8
at Arizona St.	3/1/18	53-84	L	26-51	.510	4-15	.267	28-37	.757	6	31	37	34.2	19	12	11	7	7	84	78.0
at Arizona	03/03/18	54-66	L	19-49	.388	5-18	.278	23-26	.885	10	29	39	34.4	15	13	12	4	5	66	77.6
Opponents		2407		825-1746	.473	274-685	.400	483-667	.724	299	766	1065	34.4	615	500	427	125	187	2407	77.6
California		2108		747-1816	.411	141-493	.286	473-697	.679	408	691	1099	35.5	629	310	459	149	214	2108	68.0

Games played: 31 Points/game: 77.6 FG Pct: 47.3 3FG Pct: 40.0 FT Pct: 72.4 Rebounds/game: 34.4 Assists/game: 16.1 Turnovers/game: 13.8 Assist/turnover ratio: 1.2 Steals/game: 6.0 Blocks/game: 4.0

## 2017-18 SPECIALTY STATS COMPARISON

OPPONENT	PAINT PTS	PTS OFF TO	SECOND CHANCE PTS	FAST BREAK PTS	<b>BENCH PTS</b>
UC Riverside	30/36	12/18	15/11	2/10	17/19
Cal Poly	42/24	20/17	22/14	6/11	7/32
Maui Inv: Wofford	42/8	23/17	15/0	6/7	11/8
Maui Inv: Wichita St.	26/46	22/29	14/28	8/11	7/30
Maui Inv: VCU	40/34	22/16	13/7	10/29	10/23
Maui Inv: Chaminade	36/36	13/9	15/14	4/6	31/14
CSUN	42/32	10/9	14/5	16/11	15/10
Saint Mary's (CA)	40/34	13/17	11/6	2/2	20/7
Central Arkansas	28/16	9/35	15/18	7/9	16/28
at San Diego State	30/24	19/13	8/4	4/5	16/24
CSU Fullerton	36/28	21/20	24/9	11/8	10/22
at Seattle	38/26	14/5	11/17	10/2	19/18
Portland State	46/44	15/40	17/14	12/26	26/30
at Stanford	46/32	16/10	14/17	6/0	12/17
USC	28/44	6/27	13/8	7/10	23/31
UCLA	42/28	13/17	22/17	4/17	5/27
at Washington	32/16	21/21	10/13	6/5	2/18
at Washington State	30/22	14/21	8/2	8/6	5/8
Arizona	30/28	17/10	12/9	6/5	16/6
Arizona State	44/32	9/10	7/9	15/7	10/41
at UCLA	32/24	15/18	20/6	4/4	4/13
at USC	37/34	13/24	11/4	7/16	4/31
Oregon	28/22	14/11	7/6	8/6	21/14
Oregon State	22/30	16/9	12/14	6/8	10/2
at Colorado	30/24	14/12	18/9	4/6	15/26
at Utah	22/30	9/19	7/6	8/6	12/17
Stanford	36/38	21/11	15/13	2/6	19/5
Washington State	34/34	17/17	14/4	5/14	17/12
Washington	24/26	14/19	10/7	4/2	14/14
at Arizona State	38/40	8/21	10/10	8/6	11/28
at Arizona	36/20	11/17	6/13	6/6	8/9
at Pac-12 Tournament					
SEASON AVERAGE	34.4/29.4	14.7/17.5	13.2/10.2	6.9/8.5	12.8/19.4

## 2017-18 TEAM HIGH/LOW

CALIFORNIA HIGH	CALIFORNIA LOW	CATEGORY	OPPONENT LOW	<b>OPPONENT HIGH</b>
95, vs CSU Fullerton, 12/16/17	43, at Utah, 2/10/18	Points	59, Seattle, 12/19/17	107, UCLA, 1/6/18
53, at Stanford, 12/30/17	16, vs Washington, 2/24/18	Points in a Half	28, 6x, last Colorado, 2/7/18	56, Portland State, 12/21/17 56, Chaminade, 11/22/17
15, vs CSU Fullerton, 12/16/17	15, vs CSU Fullerton, 12/16/17	Points in OT	9, CSU Fullerton, 12/16/17	9, CSU Fullerton, 12/16/17
31, at Stanford, 12/30/17	16, at Utah, 2/10/18	FG Made	19, Arizona, 3/3/18	37, Portland State, 12/21/17
73, vs UCLA, 1/6/18	49, at San Diego State, 12/9/17	FG Attempts	38, Oregon, 2/1/18	77, Portland State, 12/21/17
56.0 (28-50), vs Cal Poly, 11/12/17	30.2 (16-53), at Utah, 2/10/18	FG Percentage	33.3 (22-66), Seattle, 12/19/17	62.0 (31-50), Arizona, 1/17/18
10, vs Wichita State, 11/20/17	0, at Arizona State, 3/1/18 0, vs Portland State, 12/21/17	3-pt FG Made	4, Arizona State, 3/1/18	17, UCLA, 1/6/18
24, at Utah, 2/10/18 24, at Washington State, 1/13/18	8, vs Portland State, 12/21/17	3-pt FG Attempts	15, Arizona State, 3/1/18 15, Stanford, 2/18/18 15, Oregon, 2/1/18	32, Seattle, 12/19/17
52.6 (10-19), vs Wichita State, 11/20/17	0 (0-18), at Arizona State, 3/1/18 0 (0-8), vs Portland State, 12/21/17	3-pt FG Pct	21.4 (6-28), San Diego State, 12/9/17	57.9 (11-19), Arizona, 1/17/18
32, vs CSU Fullerton, 12/16/17	6, vs Saint Mary's, 12/2/17	Free Throws Made	5, Washington State, 1/13/18	28, Arizona State, 3/1/18
43, vs Portland State, 12/21/17	9, at Washington State, 1/13/18	FT Attempts	6, Cal Poly, 11/12/17	37, Arizona State, 3/1/18
87.0 (20-23), vs Wichita State, 11/20/17	41.2 (7-17), at Washington, 1/11/18	FT Percentage	46.2 (6-13), Arizona, 1/17/18	1.000 (6-6), Cal Poly, 11/12/17
46, vs UC Riverside, 11/10/17	22, vs Arizona, 1/17/18	Rebounds	14, Wofford, 11/16/17	52, UC Riverside, 11/10/17
17, vs Washington State, 2/22/18	3, at Colorado, 2/7/18	Assists	11, Washington, 2/24/18 11, Oregon State, 2/3/18	26, Portland State, 12/21/17
14, vs Arizona, 1/17/18	2, vs Washington State, 2/22/18 2, vs Central Arkansas, 12/6/17	Steals	2, Arizona State, 1/20/18	12, Portland State, 12/21/17
11, vs CSUN, 11/28/17	0, at UCLA, 1/25/18	Blocked Shots	0, Washington State, 2/22/18	9, Portland State, 12/21/17
26, vs Portland State, 12/21/17	6, at Seattle, 12/19/17	Turnovers	9, Saint Mary's, 12/2/17	21, Arizona, 1/17/18
28, vs Wichita State, 11/20/17	14, at USC, 1/28/18 14, vs Cal Poly, 11/12/17	Fouls	11, Utah, 2/10/18 11, Washington State, 1/13/18	29, Oregon State, 2/3/18 29, UC Riverside, 11/10/17

## 2017-18 INDIVIDUAL SUPERLATIVES

CALIFORNIA PLAYER	CATEGORY	OPPOSING PLAYER
35, Don Coleman vs Wichita State, 11/20/17	Points in Game	34, Robert Franks (Washington State), 1/13/18
26, Don Coleman vs Wichita State, 11/20/17	Points in a Half	25, Robert Franks (Washington State), 1/13/18
12, Don Coleman vs Wichita State, 11/20/17	FG Made	11, Robert Franks (Washington State), 1/13/18 11, Kyle Allman (CSU Fullerton), 12/16/17 11, De'Riante Jenkins (VCU), 11/21/17
28, Don Coleman vs UC Riverside, 11/10/17	FG Attempts	20, Khalil Ahmad (CSU Fullerton), 12/16/17
100.0 (7-7), Marcus Lee vs Washington State, 2/22/18 100.0 (7-7), Nick Hamilton vs Saint Mary's, 12/2/17	FG Percentage (Min. 5 FG)	100.0 (6-6), Brandon Hollins (Portland State), 12/21/17
6, Darius McNeill vs CSUN, 11/28/17	3-pt FG Made	10, Robert Franks (Washington State), 1/13/18
10, Don Coleman vs CSU Fullerton, 12/16/17	3-pt FG Attempts	13, Robert Franks (Washington State), 1/13/18 13, Khalil Ahmad (CSU Fullerton), 12/16/17
85.7 (6-7), Darius McNeill vs CSUN, 11/28/17	3-pt FG Percentage (Min. 3 3-pt FG)	100.0 (5-5), Marcellus Garrick (Cal Poly), 11/10/17
13, Don Coleman vs CSU Fullerton, 12/16/17	Free Throws Made	11, McKinley Wright (Colorado), 2/7/18
19, Don Coleman vs UC Riverside, 11/10/17	Free Throw Attempts	14, McKinley Wright (Colorado), 2/7/18
100.0 (9-9), Justice Sueing vs Portland State, 12/21/17	FT Percentage (Min. 5 FT)	100.0 (1-0-10), Tres Tinkle (Oregon State), 2/3/18 100.0 (10-10), Mathieu Kamba (Central Arkansas) 12/6/17
18, Kingsley Okoroh vs UC Riverside, 11/10/17	Rebounds	20, Deandre Ayton (Arizona), 3/3/18
7, Juhwan Harris-Dyson vs Washington State, 2/22/18	Assists	13, Holland Woods (Portland State), 12/21/17
6. Don Coleman vs. Washington, 2/24/18	Steals	4, Payton Pritchard (Oregon), 2/1/18 4, Jordan Usher (USC), 1/4/18 4, Zach Brown (Wichita State), 11/20/17
7, Kingsley Okoroh vs Portland State, 12/21/17 7, Kingsley Okoroh vs UC Riverside, 11/10/17	Blocks	7, Ryan Edwards (Portland State), 12/21/17

TWITTER: @CALMBBALL • INSTAGRAM: @CALMBBALL • FACEBOOK.COM/CALMBBALL

### **GAME 1: UC RIVERSIDE 74, CALIFORNIA 66** Nov. 10, 2017 - Berkeley, Calif.

UC	Riverside 74 • 1-0														
			Total	3-Ptr		Rel	boun	ds							
##	Player		FG-FGA	FG-FGA	FT-FTA	Off	Def	Tot	PF	TP	A	то	Blk	Stl	Min
14	Rosser, Brandon	f	5-6	2-2	1-2	1	2	3	5	13	1	1	1	0	17
21	Larsson, Alex	f	7-14	0-0	1-3	4	9	13	5	15	0	1	0	0	28
15	Martin, Dikymbe	g	4-13	1-2	3-4	2	10	12	1	12	7	5		1	38
22	Pickett, Dominick	g	2-5	1-4	0-0	0	2	2	3	5	2	3		1	32
3	Murray, Chance	g	4-15	0-4	2-6	1	8	9	2	10	5	1	0	3	38
12	Diallo, Idy		1-2	0-0	2-2	2	3	5	5	4	2	1	1	0	13
25	Jackson, James		0-0	0-0	0-3	0	1	1	2	0	0	0	0	0	4
31	Pierce, Ryker		2-6	2-4	3-4	1	0	1	1	9	0	0	0	0	10
32	Dijkstra, Menno		3-9	0-3	0-0	3	0	3	5	6	0	1	0	0	20
	Team					2	1	3							
	Totals		28-70	6-19	12-24	16	36	52	29	74	17	13	2	5	200
FC	% 1st Half: 16-34 47.1%	2.0	d half: 12	2-36 33.3	20/ Car	ne: 2	0 70	. 40	00/						Deadball
	% 1st Half: 4-10 40.0%			2-9 22.2		ne: 2			.6%						ebound
	% 1st Half: 4-7 57.1%		d half: 8			ne: 1									6,1
Cal	lifornia 66 • 0-1														
			Total	3-Ptr			boun								
##	Player			FG-FGA		Off	Def			TP			Blk		Min
24	Lee, Marcus	f	3-5	0-0	2-5	4	6	10	4	8	2	2	2	0	36
22	Okoroh, Kingsley	с	1-5	0-0	3-7	5	13	18	4	5	0	2		0	30
14	Coleman, Don	g	9-28	2-7	11-19	1	2	3	3	31	1	3		1	39
21	Hamilton, Nick	g	0-0	0-0	0-0	1	1	2	1	0	0	2		0	11
25	Winston, Deschon	g	2-7	1-3	0-0	1	0	1	1	5	0	0	0	0	17
1	McNeill, Darius		1-6	1-2	0-0	0	2	2	2	3	2	1	0	0	23
10	Sueing, Justice		3-8	0-1	8-8	1	4	5	4	14	1	1	0	3	25
12	McCullough, Austin		0-2	0-2	0-0	0	0	0	2	0	0	0	0	0	7
15	Davis, Roman		0-0	0-0	0-0	0	1	1	0	0	1	0	0	0	6
34	Anticevich, Grant		0-1	0-1	0-0	0	2	2	0	0	0	0	0	1	6
	Team					1	1	2							
	Totals		19-62	4-16	24-39	14	32	46	21	66	7	11	9	5	200
FC	% 1st Half: 6-30 20.0%	2	dhalfu 11	3-32 40.€		ne: 1	0.67		60/						Deadball
	% 1st Half: 1-9 11.1%			3-7 40.0		ne: 1			.0%						ebound:
	% 1st Half: 8-9 88.9%			5-30 53.3		ne: 2									7
		~													
	ials: David Hall, Daryl Gelin inical fouls: UC Riverside-La				Joman D	on									
	ndance: 7083	15500	, Alex. Ca	inornia-co	piernañ, D	011.									
	re by periods	1st		otal					In	0		2nd		ast	
UC I	Riverside	40		74			Poin UCR		Paint 36	T/ 1		Chanc 11	e Bri	eak .0	Bench 19
Cali	fornia	21	45	66			CAL		30	1		15		2	17

## Last FG - UCR 2nd-01:49, CAL 2nd-00:10. Largest lead - UCR by 23 1st-01:38, CAL None. UCR led for 38:55. CAL led for 00:00. Game was tied for 01:05.

### GAME 3: CALIFORNIA 79, WOFFORD 65 Nov. 16, 2017 - Berkeley, Calif.

Score tied - 0 times. Lead changed - 0 times.

#### Wofford 65 • 1-2

AA C	onora 65 • 1-2														
			Total	3-Ptr		Rel	ooun	ds							
##	Player		FG-FGA	FG-FGA	FT-FTA	Off	Def	Tot	PF	TP	Α	то	Blk	Stl	Min
33	Jackson, Cameron	f	1-3	0-0	0-0	0	0	0	5	2	1	1	0	0	12
50	Pegram, Matthew	с	6-10	0-1	1-2	0	3	3	4	13	2	1	0	0	31
10	Hoover, Nathan	g	2-11	2-8	0-0	0	1	1	2	6	7	3	0	1	37
3	Magee, Fletcher	g	10-16	7-12	5-5	0	0	0	1	32	1	3	0	1	39
31	Theme-Love, Donovan	g	0-1	0-1	4-4	0	2	2	0	4	2	3	0	1	21
1	Brooks, Derrick		0-0	0-0	0-0	0	3	3	4	0	2	3	0	0	16
12	Lowery, Dishon		1-1	0-0	0-0	0	1	1	2	2	0	1	1	0	9
21	Hollowell, Tray		0-1	0-1	0-0	0	0	0	0	0	0	0	0	0	1
24	Aluma, Keve		0-1	0-0	0-4	0	2	2	4	0	0	1	1	0	14
5	Murphy, Storm		2-2	2-2	0-0	0	0	0	0	6	3	0	0	1	20
	Team					2	0	2							
	Totals		22-46	11-25	10-15	2	12	14	22	65	18	16	2	4	200
3FG	% 1st Half: 6-13 46.2%	2nd		-24 41.7 -12 41.7 -6 50.0	% Gan	ne: 2 ne: 1 ne: 1	1-25	44	7.8% 1.0% 5.7%						Deadball ebounds 4

#### California 79 • 2-1

			Total	3-Ptr		Reb	ound	ls .							
##	Player		FG-FGA	FG-FGA	FT-FTA	Off	Def <sup>-</sup>	Tot	PF	TP	Α	то	Blk	Stl	Min
10	Sueing, Justice	f	3-4	1-1	1-2	1	3	4	3	8	0	4	0	1	26
24	Lee, Marcus	f	6-9	0-0	5-7	6	5	11	3	17	5	7	2	0	25
22	Okoroh, Kingsley	с	4-12	0-0	2-2	2	6	8	3	10	2	2	1	0	37
1	McNeill, Darius	g	7-11	3-7	0-0	0	3	3	1	17	4	1	0	2	32
14	Coleman, Don	g	5-9	1-2	5-6	1	0	1	2	16	3	1	0	1	35
12	McCullough, Austin		0-0	0-0	0-0	0	0	0	1	0	0	0	0	0	2
2	Harris-Dyson, Juhwan		0-1	0-0	2-2	1	2	3	0	2 5	0	0	0	0	13
21	Hamilton, Nick		2-2	0-0	1-1	0	0	0	3	5	2	1	0	1	10
25	Winston, Deschon		0-2	0-0	0-0	1	1	2	0	0	0	0	0	1	7
34	Anticevich, Grant		2-3	0-0	0-0	0	1	1	2	4	0	3	0	0	13
	Team					2	2	4							
	Totals		29-53	5-10	16-20	14	23	37	18	79	16	19	3	6	200
3FC	6 % 1st Half: 14-24 58.3% 6 % 1st Half: 5-6 83.3% 7 % 1st Half: 3-4 75.0%	2nd	i half: 15 i half: 0 i half: 13	-4 0.0	9% Gan	ne: 2 ne: 5 ne: 1	5-10	50	.7% .0% .0%						Deadball ebounds 2
Tec	cials: Chris Rastatter, Steve ( nnical fouls: Wofford-None. C ndance: 6102														
Sco	ore by periods	1st	2nd To	otal					In	Of		2nd		st	
Wo	fford	37		55			Point: WOF	5	Paint 8	T/		Chanc 0		eak 7	Bench 8
Cal	fornia	36	43 7	79			CAL		42			15			11

Largest lead - WOF by 2 1st-01:42, CAL by 14 2nd-00:39. WOF led for 02:29. CAL led for 35:53. Game was tied for 01:32.

### GAME 2: CALIFORNIA 85, CAL POLY 82 Nov. 12, 2017 - Berkeley, Calif.

Ca	l Poly 82 • 0-2														
	-		Total	3-Ptr			oun								
##	Player		FG-FGA	FG-FGA	FT-FTA	Off	Def	Tot	PF	TP	Α	TO	Blk	Stl	Min
15	Martin, Josh	f	2-3	0-0	0-0	0	1	1	2	4	1	2	0	0	6
30	Hollingsworth, Hank	f	4-4	0-0	0-0	3	0	3	4	8	0	0	1	1	16
5	Crowe, Mark	f	2-3	1-2	0-0	0	1	1	0	5	1	0	0	1	12
20	Joseph, Victor	g	4-11	3-5	4-4	0	2	2	5	15	4	4	0	1	36
3	Fields, Donovan	g	7-15	4-6	0-0	0	2	2	2	18	6	4	0	2	38
1	Abrams, Aleks		0-1	0-0	0-0	0	0	0	2	0	0	1	0	0	10
11	Garrick, Marcellus		6-8	5-5	2-2	1	1	2	0	19	3	1	0	1	21
2	John, Trevor		0-0	0-0	0-0	0	0	0	2	0	1	0	0	0	2
21	Meikle, Luke		2-6	2-6	0-0	1	4	5	5	6	0	0	0	0	22
23	Garoza, Karlis		2-3	0-0	0-0	2	0	2	2	4	2	1	0	0	22
35	Niziol, Jakub		1-4	1-4	0-0	0	0	0	2	3	1	0	0	0	13
4	James, Iziah		0-0	0-0	0-0	0	0	0	0	0	0	0	0	0	2
	Team					0	0	0				1			
	Totals		30-58	16-28	6-6	7	11	18	26	82	19	14	1	6	200
3FC	6 % 1st Half: 6-14 42.9%	2nc	half: 10	-30 63.3 -14 71.4 -4 100	% Gan	ne: 3 ne: 1 ne:		57							Deadball ebounds 1,1
California 85 • 1-1															
ua	Total 3-Ptr Rebounds ## Player  FG-FGA FG-FGA FT-FTA Off Def Tot PF TP A TO Blk Stl Min														
Ca			Total	3-Ptr		Reb	oun	ds							
	Plaver				FT-FTA				PF	тр	А	то	Blk	Stl	Min
##	Player Sueing, Justice	f	FG-FGA		FT-FTA 4-5		Def		PF 2	TP 12	A 4		Blk 0	Stl 1	Min 29
## 10	Sueing, Justice	f	FG-FGA 4-6	FG-FGA 0-1		Off 1		Tot 4	2	12	4	3	0	1	29
## 10 24	Sueing, Justice Lee, Marcus		FG-FGA	FG-FGA	4-5	Off	Def 3	Tot 4 11		12 21		3 4	0 2		
## 10 24 22	Sueing, Justice Lee, Marcus Okoroh, Kingsley	f c	FG-FGA 4-6 8-13 6-8	FG-FGA 0-1 0-0	4-5 5-6	Off 1 7	Def 3 4 1	Tot 4 11 2	2 1	12 21 15	4 3 0	3 4 2	0 2 1	1 1 0	29 39
## 10 24 22 14	Sueing, Justice Lee, Marcus Okoroh, Kingsley Coleman, Don	f c g	FG-FGA 4-6 8-13 6-8 8-13	FG-FGA 0-1 0-0 0-0 3-6	4-5 5-6 3-4 11-14	Off 1 7 1 0	Def 3 4 1 5	Tot 4 11 2 5	2 1 1 3	12 21 15 30	4 3 0 3	3 4 2 2	0 2 1 0	1 1 0 1	29 39 36 36
## 10 24 22	Sueing, Justice Lee, Marcus Okoroh, Kingsley Coleman, Don Winston, Deschon	f c	FG-FGA 4-6 8-13 6-8	FG-FGA 0-1 0-0 0-0	4-5 5-6 3-4	0ff 1 7 1	Def 3 4 1	Tot 4 11 2	2 1 1	12 21 15 30 0	4 3 0	3 4 2	0 2 1	1 1 0	29 39 36
## 10 24 22 14 25	Sueing, Justice Lee, Marcus Okoroh, Kingsley Coleman, Don Winston, Deschon McNeill, Darius	f c g	FG-FGA 4-6 8-13 6-8 8-13 0-1	FG-FGA 0-1 0-0 0-0 3-6 0-0	4-5 5-6 3-4 11-14 0-0	Off 1 7 1 0 0	Def 3 4 1 5 0	Tot 4 11 2 5 0	2 1 1 3 0	12 21 15 30 0 5	4 3 0 3 0	3 4 2 2 2	0 2 1 0 0	1 1 0 1	29 39 36 36 11 30
## 10 24 22 14 25 1 12	Sueing, Justice Lee, Marcus Okoroh, Kingsley Coleman, Don Winston, Deschon McNeill, Darius McCullough, Austin	f c g	FG-FGA 4-6 8-13 6-8 8-13 0-1 1-5 0-1	FG-FGA 0-1 0-0 0-0 3-6 0-0 1-4 0-0	4-5 5-6 3-4 11-14 0-0 2-4	Off 1 7 1 0 0 1	Def 3 4 1 5 0 2	Tot 4 11 2 5 0 3	2 1 3 0 3	12 21 15 30 0 5 0	4 3 0 3 0 4 0	3 4 2 2 2 2 2	0 2 1 0 0 2 0	1 0 1 1 0 0	29 39 36 36 11 30 3
## 10 24 22 14 25 1	Sueing, Justice Lee, Marcus Okoroh, Kingsley Coleman, Don Winston, Deschon McNeill, Darius McCullough, Austin Davis, Roman	f c g	FG-FGA 4-6 8-13 6-8 8-13 0-1 1-5	FG-FGA 0-1 0-0 0-0 3-6 0-0 1-4	4-5 5-6 3-4 11-14 0-0 2-4 0-0	Off 1 7 1 0 0 1 0	Def 3 4 1 5 0 2 0	Tot 4 11 2 5 0 3 0	2 1 3 0 3 0	12 21 15 30 0 5	4 3 0 3 0 4	3 4 2 2 2 2 0	0 2 1 0 0 2	1 0 1 1 0	29 39 36 36 11 30
## 10 24 22 14 25 1 12 15	Sueing, Justice Lee, Marcus Okoroh, Kingsley Coleman, Don Winston, Deschon McNeill, Darius McCullough, Austin Davis, Roman Hamilton, Nick	f c g	FG-FGA 4-6 8-13 6-8 8-13 0-1 1-5 0-1 0-1	FG-FGA 0-1 0-0 0-0 3-6 0-0 1-4 0-0 0-0	4-5 5-6 3-4 11-14 0-0 2-4 0-0 0-0	Off 1 7 1 0 0 1 0 0	Def 3 4 1 5 0 2 0 2 0 1	Tot 4 11 2 5 0 3 0 1	2 1 3 0 3 0 1	12 21 15 30 0 5 0 0	4 3 0 3 0 4 0	3 4 2 2 2 2 0 0	0 2 1 0 0 2 0 0	1 1 1 1 0 0 0	29 39 36 36 11 30 3 5
## 10 24 22 14 25 1 12 15 21	Sueing, Justice Lee, Marcus Okoroh, Kingsley Coleman, Don Winston, Deschon McNeill, Darius McCullough, Austin Davis, Roman	f c g	FG-FGA 4-6 8-13 6-8 8-13 0-1 1-5 0-1 0-1 0-1	FG-FGA 0-1 0-0 0-0 3-6 0-0 1-4 0-0 0-0 0-0	4-5 5-6 3-4 11-14 0-0 2-4 0-0 0-0 0-0	Off 1 7 1 0 0 1 0 0 0 0 0	Def 3 4 1 5 0 2 0 1 1	Tot 4 11 2 5 0 3 0 1 1	2 1 3 0 3 0 1 2	12 21 15 30 0 5 0 0 0 0	4 3 0 4 0 0 0 0	3 4 2 2 2 2 0 0 0	0 2 1 0 2 0 2 0 0 0	1 1 1 1 0 0 0 1	29 39 36 36 11 30 3 5 8
## 10 24 22 14 25 1 12 15 21	Sueing, Justice Lee, Marcus Okoroh, Kingsley Coleman, Don Winston, Deschon McNeill, Darius McCullough, Austin Davis, Roman Hamilton, Nick Anticevich, Grant	f c g	FG-FGA 4-6 8-13 6-8 8-13 0-1 1-5 0-1 0-1 0-1	FG-FGA 0-1 0-0 0-0 3-6 0-0 1-4 0-0 0-0 0-0 0-0 0-0	4-5 5-6 3-4 11-14 0-0 2-4 0-0 0-0 0-0	Off 1 7 1 0 0 1 0 0 0 0 0 0 2	Def 3 4 1 5 0 2 0 1 1 0	Tot 4 11 2 5 0 3 0 1 1 1 0	2 1 3 0 3 0 1 2 1	12 21 15 30 0 5 0 0 0 0	4 3 0 4 0 0 0 0	3 4 2 2 2 2 0 0 0	0 2 1 0 2 0 2 0 0 0	1 1 1 0 0 0 0 1 0	29 39 36 36 11 30 3 5 8
## 10 24 22 14 25 1 12 15 21 34 FC 3FC	Sueing, Justice Lee, Marcus Okoroh, Kingsley Coleman, Don Winston, Deschon McNeill, Darius McCullough, Austin Davis, Roman Hamilton, Nick Anticevich, Grant Team Totals % 1st Half: 17-24 70.8% % 1st Half: 2-3 66.7%	f c g g 2nd 2nd	FG-FGA 4-6 8-13 6-8 8-13 0-1 1-5 0-1 0-1 0-1 1-1 28-50 half: 11 half: 2	FG-FGA 0-1 0-0 0-0 3-6 0-0 1-4 0-0 0-0 0-0 0-0 0-0	4-5 5-6 3-4 11-14 0-0 2-4 0-0 0-0 0-0 0-0 0-0 25-33	Off 1 7 1 0 0 1 0 0 0 0 0 0 2	Def 3 4 1 5 0 2 0 1 1 0 2 19 18-500 4-111	Tot 4 11 2 5 0 3 0 1 1 1 0 4 31 56 36	2 1 3 0 3 0 1 2 1 1 4 .0%	12 21 15 30 0 5 0 0 0 0 2	4 3 0 4 0 0 0 0	3 4 2 2 2 0 0 0 1	0 2 1 0 2 0 0 0 0 0	1 1 1 0 0 0 1 0 5	29 39 36 36 11 30 3 5 8 3 200
## 10 24 22 14 25 1 12 15 21 34 FC 3FC FT Office Attee	Sueing, Justice Lee, Marcus Okoroh, Kingsley Coleman, Don Winston, Deschon McNeill, Darius McCullough, Austin Davis, Roman Hamilton, Nick Anticevich, Grant Team Totals 9% Ist Half: 17-24 70.8% 9% Ist Half: 2-3 66.7% 9% Ist Half: 8-10 80.0% 1als: Verne Harris, Michael Irvi nical fouls: Cal Poly-None. Cal ndance: 6405	f c g g 2nd 2nd 2nd 2nd ifor	FG-FGA 4-6 8-13 6-8 8-13 0-1 1-5 0-1 0-1 1-1 28-50 half: 11 half: 2 half: 2 half: 2 half: 2 half: 2 half: 2 half: 2 half: 2 half: 1 0-1	FG-FGA           0-1           0-0           0-0           3-6           0-0           1-4           0-0           0-0           0-0           0-0           0-0           0-0           0-0           0-0           0-0           0-0           0-0           0-1           4-11           -26         42.3           -8         25.0           -23         73.9           rral	4-5 5-6 3-4 11-14 0-0 2-4 0-0 0-0 0-0 0-0 0-0 25-33	Off 1 7 1 0 0 1 0 0 0 0 0 0 2 12 ne: 2 ne: 2	Def 3 4 1 5 0 2 0 1 1 0 2 19 18-500 4-111	Tot 4 11 2 5 0 3 0 1 1 1 0 4 31 56 36	2 1 3 0 3 0 1 2 1 1 14 .0% .4% .8%	12 21 15 30 0 5 0 0 2 85	4 3 0 4 0 0 0 0 14	3 4 2 2 2 2 0 0 0 0 1 16	0 2 1 0 0 2 0 0 0 0 0 5	1 1 0 1 1 0 0 0 1 0 0 5	29 39 36 36 11 30 3 5 8 3 200
## 10 24 22 14 25 1 12 15 21 34 FC 3FC FT Offic Tech	Sueing, Justice Lee, Marcus Okoroh, Kingsley Coleman, Don Winston, Deschon McNeill, Darius McCullough, Austin Davis, Roman Hamilton, Nick Anticevich, Grant Team Totals 3% 1st Half: 17-24 70.8% % 1st Half: 2-3 66.7% % 1st Half: 2-3 66.7% % 1st Half: 2-3 080.0% 54 st Half: 2-3 080.0% 54 st Half: 2-3 080.0% 55 st Half: 2-3 080.0% 56 st Half: 2-3 080.0% 57 st Half: 2-3 080.0% 58 st Half: 2-3 080.0% 59 st Half: 2-3 080.0% 50 st Half: 2-3 080.0% 51 st Half: 2-3	f c g g 2nd 2nd 2nd 2nd 2nd st	FG-FGA 4-6 8-13 6-8 8-13 0-1 1-5 0-1 0-1 0-1 0-1 1-1 28-50 half: 11 half: 2 half: 17 Juan Cor nia-None.	FG-FGA           0-1           0-0           3-6           0-0           1-4           0-0           0-0           0-0           0-1           4-11           -26         42.3           -8         25.0           -23         73.9           ral	4-5 5-6 3-4 11-14 0-0 2-4 0-0 0-0 0-0 0-0 0-0 25-33	Off 1 7 1 0 0 1 0 0 0 0 0 0 2 12 ne: 2 ne: 2	Def 3 4 1 5 0 2 0 1 1 0 2 19 8-500 4-111 5-33	Tot 4 11 2 5 0 3 0 1 1 1 0 4 31 56 366 365 75	2 1 3 0 1 2 1 1 14 .0% .4% .8%	12 21 15 30 0 5 0 0 0 2 85	4 3 0 4 0 0 0 0 14	3 4 2 2 2 2 0 0 0 0 1 1 6	0 2 1 0 0 2 0 0 0 0 0 5	1 1 0 1 1 0 0 0 1 0 0 1 0 0 1 0 0 1 0 0 0 1 1 0 0 0 1 1 0 0 0 0 1 1 1 0 0 0 0 1 1 1 0 0 0 0 1 1 1 1 0 0 0 0 1	29 39 36 36 11 30 3 5 8 3 200 200 Deadball ebounds 6,1
## 10 24 22 14 25 1 12 15 21 34 FC 3FC FT Offic Attee Scc Cal	Sueing, Justice Lee, Marcus Okoroh, Kingsley Coleman, Don Winston, Deschon McNeill, Darius McCullough, Austin Davis, Roman Hamilton, Nick Anticevich, Grant Team Totals 9% Ist Half: 17-24 70.8% 9% Ist Half: 2-3 66.7% 9% Ist Half: 8-10 80.0% 1als: Verne Harris, Michael Irvi nical fouls: Cal Poly-None. Cal ndance: 6405	f c g g 2nd 2nd 2nd 2nd 2nd 2nd 2nd 2nd 2nd 2nd	FG-FGA           4-6           8-13           6-8           8-13           0-1           1-5           0-1           0-1           1-1           28-50           half: 11           half: 12           half: 17           Juan Cornia-None.           2nd         Td	FG-FGA           0-1           0-0           0-0           3-6           0-0           1-4           0-0           0-0           0-0           0-0           0-0           0-0           0-0           0-0           0-0           0-0           0-0           0-1           4-11           -26         42.3           -8         25.0           -23         73.9           rral	4-5 5-6 3-4 11-14 0-0 2-4 0-0 0-0 0-0 0-0 0-0 25-33	Off 1 7 1 0 0 1 0 0 0 0 0 0 2 12 ne: 2 ne: 2	Def 3 4 1 5 0 2 0 1 1 0 2 19 18-500 4-111	Tot 4 11 2 5 0 3 0 1 1 1 0 4 31 56 366 365 75	2 1 3 0 3 0 1 2 1 1 14 .0% .4% .8%	12 21 15 30 0 5 0 0 0 2 85	4 3 0 4 0 0 0 0 0 14	3 4 2 2 2 2 0 0 0 0 1 1 6	0 2 1 0 0 2 0 0 0 0 0 5	1 1 0 1 1 0 0 0 1 0 0 1 0 0 1 0 0 1 0 0 0 1 1 0 0 0 1 1 0 0 0 0 1 1 1 0 0 0 0 1 1 1 0 0 0 0 1 1 1 1 0 0 0 0 1	29 39 36 36 11 30 3 5 8 3 200 Deeadball ebounds

#### **GAME 4: WICHITA STATE VS. CALIFORNIA** Nov. 20, 2017 - Maui, Hawai'i

### WICHITA STATE 92 • 3-0

			Total	3-Ptr		Rel	boun	ds							
##	Player		FG-FGA	FG-FGA	FT-FTA	Off	Def	Tot	PF	TP	Α	то	Blk	Stl	Min
01	Brown, Zach	f	1-7	0-5	4-4	1	3	4	2	6	2	2	0	4	32
21	Willis Jr., Darral	f	1-5	0-1	3-4	3	2	5	1	5	1	1	0	0	14
24	Morris, Shaquille	с	10-16	0-2	5-7	3	4	7	3	25	2	2	4	0	30
11	Shamet, Landry	g	8-10	4-4	3-4	0	2	2	4	23	1	1	0	1	24
33	Frankamp, Conner	g	1-11	1-8	0-0	0	2	2	2	3	1	0	0	3	21
00	Kelly, Rashard		1-3	0-0	4-6	7	3	10	2	6	1	3	1	1	19
04	Haynes-Jones, Samaj.		2-8	0-0	4-6	0	1	1	2	8	1	0	0	1	18
12	Reaves, Austin		1-7	1-5	2-2	2	5	7	1	5	4	1	0	1	22
20	Nurger, Rauno		5-6	0-0	1-2	5	1	6	2	11	0	2	0	0	20
	Team					3	1	4				1			
	Totals		30-73	6-25	26-35	24	24	48	19	92	13	13	5	11	200
3FG FT	i % 1st Half: 12-30 40.0% i % 1st Half: 5-13 38.5% i % 1st Half: 9-12 75.0%	2nd	i half: 18 i half: 1- i half: 17	12 8.3	3% Gan	ne: 3 ne: 3	6-25	24	.1% .0% .3%						Deadball ebounds 4,1
			Total	3-Ptr		Rel	boun	ds							

##	Player		FG-FGA	FG-FGA	FT-FTA	Off	Def	Tot	PF	TP	Α	то	Blk	Stl	Min
10	Sueing, Justice	f	7-12	4-6	2-3	1	5	6	3	20	0	4	2	1	36
24	Lee, Marcus	f	1-1	0-0	0-0	2	3	5	5	2	0	0	3	0	11
22	Okoroh, Kingsley	с	0-3	0-0	2-2	2	2	4	5	2	1	1	1	0	21
01	Mcneill,Darius	g	4-12	2-4	6-6	0	4	4	2	16	4	4	0	2	36
14	Coleman, Don	g	12-25	4-6	7-8	0	3	3	4	35	3	4	0	3	37
02	Harris-Dyson,Juhwan		1-3	0-0	1-2	3	0	3	2	3	1	3	1	0	18
12	McCullough, Austin		0-1	0-1	0-0	0	0	0	2	0	1	0	0	0	7
15	Davis, Roman		0-1	0-0	0-0	0	0	0	0	0	0	0	0	0	2
21	Hamilton, Nick		0-0	0-0	0-0	1	1	2	1	0	0	0	0	0	5
25	Winston, Deschon		0-0	0-0	0-0	0	0	0	0	0	1	2	0	0	3
34	Anticevich, Grant		1-4	0-2	2-2	1	2	3	4	4	1	1	0	0	24
	Team					3	4	7							
	Totals		26-62	10-19	20-23	13	24	37	28	82	12	19	7	6	200
3FG	5 % 1st Half: 15-29 51.7% 5 % 1st Half: 7-10 70.0% 7 % 1st Half: 10-12 83.3%	2nd	l half: 11   half: 3   half: 10	-9 33.3	% Gan	ne: 1 ne: 1 ne: 1	10-19	52	.6%						Deadball tebounds 1
Tech	FT % 1st Half: 10-12 83.3% 2nd half: 10-11 90.9% Game: 20-23 87.0% 1 Officials: Verne Harris, Lamont Simpson, Tim Comer Technical fouls: WICHITA STATE-Willis Jr., Darral. California-Lee, Marcus. Attendance: 2200														
Sco	ore by periods	1st		otal					In	0		2nd		ast	
WIG	CHITA STATE	38	54 9	92			Poin	ts	Paint	T/	0 0	hance	a Bre	eak	Bench

WICHITA STATE 38 54 92	Score by periods	1st	2nd	Total
47 25 03	WICHITA STATE	38	54	92
California 47 35 82	California	47	35	82

Last FG - WSU 2nd-00:19, CAL 2nd-00:59. Largest lead - WSU by 10 2nd-00:19, CAL by 18 2nd-16:30. WSU led for 03:31. CAL led for 34:57. Game was tied for 01:32.

### GAME 5: VCU 83, CALIFORNIA 69 Nov. 21, 2017 - Maui, Hawai'i

#### VCU 83 • 3-2

vc	0 83 • 3-2														
			Total	3-Ptr		Reb	ooun	ids							
##	Player		FG-FGA	FG-FGA	FT-FTA	Off	Def	Tot	PF	TP	Α	то	Blk	Stl	Min
04	Tillman,Justin	f	4-10	0-1	1-1	3	5	8	3	9	0	2	2	1	30
21	Lane,Khris	f	2-4	0-1	3-4	1	1	2	2	7	0	2	1	0	11
00	Jenkins, De'Riante	g	11-15	5-8	0-0	3	8	11	1	27	0	0	1	1	32
10	Williams, Jonathan	g	3-6	0-1	3-5	0	1	1	1	9	8	6	0	3	28
13	Crowfield, Malik	g	3-8	2-7	0-0	0	0	0	1	8	3	1	1	1	27
01	Simms, Mike'L		3-7	1-4	0-0	0	0	0	3	7	0	0	0	1	12
05	Mobley,Sean		3-5	3-5	0-0	1	2	3	2	9	1	1	0	0	19
14	Santos-Silva, Marcus		0-1	0-0	0-0	0	7	7	3	0	1	2	1	0	11
15	Jackson, Xavier		0-1	0-0	0-0	0	1	1	0	0	1	1	0	0	9
22	Djonkam,Lewis		0-1	0-0	0-0	1	0	1	1	0	0	0	0	0	10
25	Maye, Tyler		2-4	1-2	2-3	0	0	0	3	7	0	3	0	0	11
	Team					1	4	5							
	Totals		31-62	12-29	9-13	10	29	39	20	83	14	18	6	7	200
FC	i % 1st Half: 20-35 57.1%	200	d half: 11	-27 40.7	704 Cor	ne: 3	1 67		.0%						Deadball
	i % 1st Half: 10-19 52.6%		d half: 2			ne: 1									ebounds
	% 1st Half: 5-6 83.3%			-7 57.1		ne:			.2%						1
Ca	lifornia 69 • 2-3														
			Total	3-Ptr			ooun								
##	Player			FG-FGA			Def			TP			Blk		Min
10	Sueing, Justice	f	2-5	1-3	6-8	1	2	3	2	11	2	0	0	2	25
24	Lee, Marcus	f	5-12	0-0	1-2	3	9	12	2	11	0	6	3	0	29
22	Okoroh, Kingsley	с	3-7	0-0	0-0	0	3	3	1	6	2	2	2	0	26
01	Mcneill,Darius	g	4-6	2-4	0-0	0	2	2	4	10	2	3	0	1	23
14	Coleman, Don	g	8-16	1-4	4-6	0	1	1	1	21	0	3	0	3	30
02	Harris-Dyson,Juhwan		1-4	0-1	1-2	0	1	1	0	3	1	1	0	1	13
12	McCullough, Austin		0-1	0-1	0-0	0	0	0	0	0	0	1	0	1	9
15	Davis, Roman		1-2	0-0	1-2	0	2	2	0	3	0	0	0	0	4
21	Hamilton, Nick		2-3	0-0	0-0	3	1	4	3	4	0	0	0	1	16
25	Winston, Deschon		0-3	0-1	0-0	1	0	1	1	0	0	1	0	2	9
34	Anticevich, Grant		0-1	0-1	0-0	0	3	3	1	0	2	0	1	1	16
	Team					2	0	2				1			
	Totals		26-60	4-15	13-20	10	24	34	15	69	9	18	6	12	200
FG	i % 1st Half: 12-30 40.0%	200	d half: 14	-30 46 7	7% Gar	ne: 2	6-60	1 43	30%					,	Deadball
	% 1st Half: 3-8 37.5%			-7 14.3		ne:			.7%						ebounds
FT	% 1st Half: 2-3 66.7%	2nd	d half: 11	-17 64.7	7% Gar	ne: 1	3-20	65	.0%						2
	ials: Tim Comer, Bill McCart nical fouls: VCU-None. Calife			кі											
	ndance: 2400	o. ma-	one.												
	re by periods	1st		otal			Poin	te	In Paint	Of T/		2nd	Fa e Bro	ast	Bench
VCL		55		33			VCU		34	16		nanc 7		еак !9	23
Cali	fornia	29	40 6	59			CAL		40	22	2	13	1	0	10

#### GAME 7: CALIFORNIA 83, CSUN 63 Nov. 28, 2017 - Berkeley, Calif.

Score tied - 0 times. Lead changed - 0 times.

#### CSUN 63 • 1-5

Last FG - VCU 2nd-06:50, CAL 2nd-00:22. Largest lead - VCU by 26 1st-00:01, CAL None. VCU led for 38:37. CAL led for 00:00. Game was tied for 01:23.

cs	UN 63 • 1-5														
			Total	3-Ptr		Rel	ooun	ds							
##	Player		FG-FGA	FG-FGA	FT-FTA	Off	Def	Tot	PF	TP	Α	то	Blk	Stl	Min
10	Lake, Zeno	f	4-8	0-0	1-1	0	1	1	3	9	0	2	1	0	20
4	Dawson, Tavrion	f	6-15	1-4	4-4	1	5	6	2	17	1	3	0	1	34
1	Warren, Micheal	g	2-9	0-1	0-1	2	5	7	2	4	2	2	0	1	24
2	Gomez, Terrell	g	9-14	2-3	0-0	3	1	4	1	20	5	1	0	1	33
3	Shreiner, Lyrik	g	1-4	1-3	0-0	1	2	3	2	3	2	2	0	0	18
12	Sokol, Alex		0-2	0-1	0-0	0	0	0	0	0	0	0	0	0	4
14	Guevara, Jonathan		0-0	0-0	0-0	0	0	0	1	0	0	0	0	0	7
22	Brown, Carl		1-4	1-3	0-0	0	1	1	3	3	0	0	0	0	14
24	Theus Jr., Reggie		1-6	0-0	3-4	2	1	3	2	5	0	0	0	0	19
30	Swan, Anthony		0-3	0-2	0-0	1	0	1	1	0	1	0	0	0	8
42	Orr, Blair		0-0	0-0	0-0	0	1	1	0	0	0	0	0	0	2
5	Kaba-Camara, Mahamad		1-2	0-0	0-1	0	4	4	3	2	1	1	1	0	17
	Team					1	1	2							
	Totals		25-67	5-17	8-11	11	22	33	20	63	12	11	2	3	200
3FG	6 % 1st Half: 2-6 33.3%	2nc		-33 39.4 11 27.3 -5 80.0	3% Gan		25-67 5-17 8-11	29	.3% .4% .7%						Deadball ebounds 2,1

#### California 83 • 3-4

Ca	lifornia 83 • 3-4														
			Total	3-Ptr		Reb	oun	ds							
##	Player		FG-FGA	FG-FGA	FT-FTA	Off I	Def	Tot	PF	TP	Α	то	Blk	Stl	Min
10	Sueing, Justice	f	3-8	0-2	1-1	0	4	4	2	7	2	0	1	2	26
24	Lee, Marcus	f	5-10	0-0	4-5	2	5	7	3	14	3	2	4	0	23
1	McNeill, Darius	g	8-11	6-7	0-0	0	4	4	1	22	3	2	0	0	34
14	Coleman, Don	g	6-11	0-2	3-4	1	4	5	3	15	2	1	0	0	35
2	Harris-Dyson, Juhwan	g	3-5	0-1	4-6	3	2	5	4	10	4	1	0	0	23
0	Orender, Jacob		0-0	0-0	0-0	0	0	0	1	0	0	0	0	0	1
12	McCullough, Austin		0-1	0-1	0-0	0	1	1	1	0	0	0	0	0	7
13	Erving, Jules		0-0	0-0	0-0	0	1	1	0	0	0	0	0	0	1
15	Davis, Roman		1-3	0-0	0-1	1	1	2	1	2	0	1	0	0	4
20	King, Derek		0-0	0-0	0-0	0	0	0	0	0	0	0	0	0	1
21	Hamilton, Nick		0-2	0-1	3-4	0	1	1	2	3	0	1	0	0	14
22	Okoroh, Kingsley		3-6	0-0	0-1	1	3	4	1	6	0	2	6	1	16
25	Winston, Deschon		1-1	0-0	0-0	0	0	0	1	2	0	0	0	0	7
34	Anticevich, Grant		0-0	0-0	2-2	1	3	4	0	2	0	1	0	0	8
	Team					1	1	2							
	Totals		30-58	6-14	17-24	10	30	40	20	83	14	11	11	3	200
3FG	6 % 1st Half: 18-34 52.9% 6 % 1st Half: 5-9 55.6% 7 % 1st Half: 7-10 70.0%	2nd	d half: 12 d half: 1 d half: 10	-5 20.0	0% Gan	ne: 3 ne: 6 ne: 1	5-14	42	.7% .9% .8%						Deadball ebounds 2,2
Tech Atte	cials: Kipp Kissinger, Deldre nnical fouls: CSUN-None. Cal ndance: 6177			ie											
		1st		otal					In	0		2nd		ist	
CSL		30		53			Point		Paint 32	T/		hance 5	e Bre		Bench 10
Cali	fornia	48	35 8	33			CAL	•	42	10		14	1		15

### GAME 6: CHAMINADE 96, CALIFORNIA 72 Nov. 22, 2017 - Maui, Hawai'i

	Discourse	Total	3-Ptr FG-FGA			ooun Def		05	TO		то	DU.	CH	Min
##	Player					-		PF	TP	A		Blk		Min
10	Sueing, Justice f	9-18	0-3	5-10	3	4	7	2	23	1	0	1	2	33
24	Lee, Marcus f	1-5	0-0	2-4	4	2	6	5	4	0	1	1	1	14
22	Okoroh, Kingsley c	1-4	0-0	0-2	1	2	3	1	2	1	2	2	0	17
01	Mcneill,Darius g	8-13	2-5	0-2	1	2	3	3	18	1	2	0	0	29
14	Coleman, Don g	3-13	1-4	4-5	1	2	3	2	11	1	2	0	1	32
02	Harris-Dyson,Juhwan	1-1	0-0	0-0	1	2	3	1	2	1	1	0	3	11
12	McCullough, Austin	0-0	0-0	0-0	0	0	0	1	0	0	1	0	0	1
15	Davis, Roman	0-0	0-0	0-0	1	0	1	0	0	1	1	0	0	7
21	Hamilton, Nick	0-3	0-2	0-0	2	1	3	1	0	0	0	0	0	21
25	Winston, Deschon	2-3	1-1	0-0	0	2	2	2	5	0	1	0	0	9
34	Anticevich, Grant	3-6	1-3	0-0	0	3	3	2	7	0	1	1	0	26
	Team				1	1	2							
	Totals	28-66	5-18	11-23	15	21	36	20	72	6	12	5	7	200
F		d half: 6	-11 18.2 -16 37.5		ne: 1	1-23	3 47	.8% .8%						eboun 4
		Total	3-Ptr			ooun								
#	Player		FG-FGA			Def			TP			Blk		Mir
23	Reed, Brett f	5-8	0-1	2-4	2	4	6	4	12	1	2	1	2	26
	Koelliker, Braden f	3-7	2-5											
33		5-1	2-5	0-2	1	10	11	3	8	3	2	0	0	32
	Pope, Austin g	4-10	0-1	0-2 4-8	1	10 6	7	3	8 12	3	2	0	0	
00							7 2							36
33 00 01 12	Pope, Austin g	4-10	0-1	4-8	1	6	7	1	12	9	1	0	0	36 29
00 01 12	Pope, Austin g Walker, Dantley g	4-10 8-11	0-1 7-10	4-8 0-0	1 0	6 2	7 2	1	12 23	9 3	1 0	0	0	36 29 23
00 01 12 03	Pope, Austin g Walker, Dantley g Dressler, Grant g	4-10 8-11 4-11	0-1 7-10 2-4	4-8 0-0 0-0	1 0 0	6 2 2	7 2 2	1 1 3	12 23 10	9 3 2	1 0 0	0 0 0	0 3 0	36 29 23 16
00 01 12 03 10	Pope, Austin g Walker, Dantley g Dressler, Grant g Anderson, Nick Donley, Eliet	4-10 8-11 4-11 1-3	0-1 7-10 2-4 0-0	4-8 0-0 0-0 5-5	1 0 0	6 2 2 1	7 2 2 1	1 1 3 1	12 23 10 7	9 3 2 1	1 0 0	0 0 0	0 3 0 2	36 29 23 16
00 01 12 03 10	Pope, Austin g Walker, Dantley g Dressler, Grant g Anderson, Nick	4-10 8-11 4-11 1-3 0-0	0-1 7-10 2-4 0-0 0-0	4-8 0-0 0-0 5-5 0-0	1 0 0 0	6 2 2 1 0	7 2 2 1 0	1 1 3 1 0	12 23 10 7 0	9 3 2 1 0	1 0 0 1 0	0 0 0 0	0 3 0 2 0	36 29 23 16 1 22
00 01 12 03 10 11 20	Pope, Austin g Walker, Dantley g Dressler, Grant g Anderson, Nick Donley, Eliet Bridges, Justin Swain, Masa	4-10 8-11 4-11 1-3 0-0 4-6	0-1 7-10 2-4 0-0 0-0 2-3	4-8 0-0 5-5 0-0 0-0	1 0 0 0 0	6 2 2 1 0 1	7 2 1 0 2	1 1 3 1 0 1	12 23 10 7 0 10	9 3 2 1 0 3	1 0 1 0 0	0 0 0 0 0	0 3 0 2 0 1	36 29 23 16 1 22 1
00	Pope, Austin g Walker, Dantley g Dressler, Grant g Anderson, Nick Donley, Eliet Bridges, Justin Swain, Masa	4-10 8-11 4-11 1-3 0-0 4-6 0-0	0-1 7-10 2-4 0-0 0-0 2-3 0-0	4-8 0-0 5-5 0-0 0-0 0-0	1 0 0 0 1	6 2 2 1 0 1 0	7 2 1 0 2 0	1 1 3 1 0 1 0	12 23 10 7 0 10 0	9 3 2 1 0 3 0	1 0 1 0 0 0	0 0 0 0 0 0	0 3 0 2 0 1 0	36 29 23 16 1 22 1 22 1 22
00 01 12 03 10 11 20 25 32	Pope, Austin g Walker, Dantley g Dressler, Grant g Anderson, Nick Donley, Eliet Bridges, Justin Swain, Masa Scheive, Erik	4-10 8-11 4-11 1-3 0-0 4-6 0-0 6-7	0-1 7-10 2-4 0-0 0-0 2-3 0-0 1-1	4-8 0-0 5-5 0-0 0-0 0-0 1-1	1 0 0 0 1 0 2	6 2 2 1 0 1 0 2	7 2 1 0 2 0 4	1 3 1 0 1 0 3	12 23 10 7 0 10 0 10 0 14	9 3 2 1 0 3 0 0	1 0 1 0 0 0 1	0 0 0 0 0 0 0 0	0 3 0 2 0 1 0 0	36 29 23 16 1 22 1 12 12
00 01 12 03 10 11 20 25 32	Pope, Austin g Walker, Dantley g Dressler, Grant g Anderson, Nick Donley, Eliet Bridges, Justin Swain, Masa Scheive, Erik Southard, Matt	4-10 8-11 1-3 0-0 4-6 0-0 6-7 0-0	0-1 7-10 2-4 0-0 2-3 0-0 1-1 0-0	4-8 0-0 5-5 0-0 0-0 0-0 1-1 0-0	1 0 0 1 0 2 0	6 2 1 0 1 0 2 0	7 2 1 0 2 0 4 0	1 1 3 1 0 1 0 3 0	12 23 10 7 0 10 0 10 0 14 0	9 3 2 1 0 3 0 0 0 0	1 0 1 0 0 0 1 1 1		0 3 0 2 0 1 0 0 0 0	32 36 29 23 16 1 22 1 12 12 12 12
00 01 12 03 10 11 20 25 32	Pope, Austin 9 Walker, Dantley 9 Dressier, Grant 9 Anderson, Nick Donley, Eliet Bridges, Justin 5 Swain, Masa Scheive, Erik Southard, Matt Pollard, Mate	4-10 8-11 1-3 0-0 4-6 0-0 6-7 0-0	0-1 7-10 2-4 0-0 2-3 0-0 1-1 0-0	4-8 0-0 5-5 0-0 0-0 0-0 1-1 0-0 0-0	1 0 0 1 0 2 0 0	6 2 1 0 1 0 2 0 0 0	7 2 1 0 2 0 4 0 0	1 1 3 1 0 1 0 3 0	12 23 10 7 0 10 0 14 0	9 3 2 1 0 3 0 0 0 0	1 0 1 0 0 0 1 1 1 0		0 3 0 2 0 1 0 0 0 0 0	36 29 23 16 1 22 12 12
00 01 12 03 10 11 20 25 32 15 FC 3FC FC	Pope, Austin         9           Walker, Dantley         9           Dressier, Grant         9           Anderson, Nick         9           Donley, Eliet         8           Bridges, Justin         5           Scheive, Erik         5           Sothard, Matt         Pollard, Nate           Team         7           Totals         9           9% 1st Half: 15-33         45.5%           9% 1st Half: -8-8         37.5%           9% 1st Half: -8-8         37.5%           2nials: Tony Padilla, Terry Wymer,	4-10 8-11 4-11 1-3 0-0 4-6 0-0 6-7 0-0 0-0 35-63 d half: 20 d half: 20 d half: 9 Verne Har	0-1 7-10 2-4 0-0 0-0 2-3 0-0 1-1 0-0 0-0 14-25 0-30 66.7 -12 58.3 -12 75.0 rris	4-8 0-0 5-5 0-0 0-0 0-0 1-1 0-0 0-0 0-0 0-0 12-20	1 0 0 1 0 2 0 0 4	6 2 1 0 1 0 2 0 0 3 31 35-63	7 2 2 1 0 2 0 4 0 4 0 7 42 555 56	1 3 1 0 1 0 3 0 0 0 1 7 .6% .0%	12 23 10 7 0 10 0 14 0	9 3 2 1 0 3 0 0 0 0 0	1 0 1 0 0 0 1 1 0 3		0 3 0 2 0 1 0 0 0 0 0 8	36 29 23 16 1 22 1 12 12 12 12 12 12 12 12 12 12 12
00 01 12 03 10 11 20 25 32 45 FC 3FC FC 0ffic Cecl	Pope, Austin         g           Walker, Dantley         g           Dressler, Grant         g           Anderson, Nick         Donley, Eliet           Bridges, Justin         State           Scheive, Erik         Southard, Mata           Pollard, Nata         Team           Totals         Totals           % 1st Half:         15-33         45.5% 2n           % 1st Half:         7-13         33.3% 2n           % 1st Half:         3-8         37.5% 2n           Totals         Tony Padilla, Terry Wymer, nicel formiz-formical flowing: California-None. CHA           nonce: 2400         240	4-10 8-11 4-11 1-3 0-0 4-6 0-0 6-7 0-0 0-0 0-0 35-63 d half: 20 d half: 7 d half: 7 d half: 9 Verne Har MINADE-N	0-1 7-10 2-4 0-0 2-3 0-0 1-1 0-0 0-0 0-0 14-25 58.3 12 75.0 ris	4-8 0-0 5-5 0-0 0-0 0-0 1-1 0-0 0-0 0-0 0-0 12-20	1 0 0 0 1 0 2 0 0 4 11 ne: 3	6 2 1 0 1 0 2 0 0 3 31 35-63	7 2 2 1 0 2 0 4 0 4 0 7 42 555 56	1 1 0 1 0 3 0 0 0 17 .6% .0%	12 23 10 7 0 10 0 10 0 14 0 96	9 3 2 1 0 3 0 0 0 0 0 22	1 0 0 0 0 0 1 1 0 3 11	000000000000000000000000000000000000000	0 3 0 2 0 1 0 0 0 0 0 0 0 0	36 29 23 16 1 22 1 12 1 12 1 12 1 1 200 200 200
00 01 12 03 10 11 20 25 32 45 FC 3FC FC Offic Cecl	Pope, Austin         g           Walker, Dantley         g           Dressler, Grant         g           Anderson, Nick         Donley, Eliet           Bridges, Justin         State           Scheive, Erik         Southard, Mata           Pollard, Nate         Team           Totals         Totals           % 1st Half:         15-33         45.5%           % 1st Half:         15-33         45.5%         2n           % 1st Half:         15-33         45.5%         2n           % 1st Half:         3-8         37.5%         2n           % 1st Half:         3-8         37.5%         2n           % 1st Half:         3-8         36.5%         2n           % 1st Half:         15-33         45.5%         2n           % 1st Half:         15-33         45.5%         2n           % 1st Half:         3-8         37.5%         2n           % 1st Half:         3-8         37.5%         2n           % 1st Half:         3-8         37.5%         2n           % 1st Half:         5-8         16         5	4-10 8-11 4-11 1-3 0-0 4-6 0-0 6-7 0-0 0-0 35-63 d half: 20 d half: 7 d half: 9 Verne Har MINADE-N	0-1 7-10 2-4 0-0 0-0 2-3 0-0 1-1 0-0 0-0 14-25 0-30 66.7 -12 58.3 -12 75.0 rris	4-8 0-0 5-5 0-0 0-0 0-0 1-1 0-0 0-0 0-0 0-0 12-20	1 0 0 0 1 0 2 0 0 4 11 ne: 3	6 2 1 0 1 0 2 0 0 3 31 35-63	7 2 2 1 0 2 0 4 0 0 7 42 556 560	1 3 1 0 1 0 3 0 0 0 1 7 .6% .0%	12 23 10 7 0 10 0 14 0	9 3 2 1 0 3 0 0 0 0 0 0 0 22	1 0 0 0 0 1 1 0 0 1 1 1 0 3 11	0 0 0 0 0 0 0 0 0 0 0 0 0 0 0 0 0 0 0	0 3 0 2 0 1 0 0 0 0 0 0 0 0 8 1 8	36 29 23 16 1 22 1 12 1 12 1 1 200 200

## Last FG - CAL 2nd-00:01, CUH-MBB 2nd-02:01. Largest lead - CAL None, CUH-MBB by 30 2nd-02:01. CAL led for 00:00. CUH-MBB led for 39:36. Game was tied for 00:24.

### GAME 8: SAINT MARY'S 74, CALIFORNIA 63 Dec. 2, 2017 - Berkeley, Calif.

Sai	int Mary's 74 ● 6-2														
	,,		Total	3-Ptr		Rel	bour	ıds							
##	Player		FG-FGA	FG-FGA	FT-FTA	Off	Def	Tot	PF	TP	А	то	Blk	Stl	Min
00	Krebs,Tanner	f	0-7	0-4	2-2	1	10	11	2	2	1	0	2	0	37
24	Hermanson, Calvin	f	8-13	4-7	2-2	1	1	2	4	22	0	2	1	1	33
34	Landale, Jock	с	5-8	0-0	3-4	3	3	6	5	13	0	1	0	1	27
3	Naar,Emmett	g	2-3	1-2	8-8	0	1	1	2	13	8	4	0	2	38
30	Ford, Jordan	g	7-14	1-4	2-3	0	6	6	0	17	2	1	0	0	35
1	Hunter, Jordan		2-2	0-0	1-2	1	0	1	2	5	0	1	0	0	13
10	Thomas,Elijah		0-0	0-0	0-0	0	1	1	0	0	0	0	0	0	2
21	Fitzner,Evan		1-2	0-1	0-0	0	1	1	2	2	1	0	0	0	8
44	Neal,Cullen		0-2	0-1	0-0	0	0	0	0	0	0	0	0	0	7
	Team					1	0	1							
	Totals		25-51	6-19	18-21	7	23	30	17	74	12	9	3	4	200
3FG	6 % 1st Half:         17-28         60.7%           6 % 1st Half:         4-10         40.0%           6 % 1st Half:         6-6         100.0	2nc	half: 2	-23 34.8 -9 22.2 -15 80.0	% Gan	ne: 2 ne: ne: 1	6-19	31	.0% .6% .7%						Deadball ebounds 2
Ca	lifornia 63 • 3-5														
			Total	3-Ptr			bour								
##	Player		FG-FGA	FG-FGA	FT-FTA	Off	Def	Tot	PF	TP	Α	TO	Blk	Stl	
10	Sueing, Justice	f	2-5	2-4	1-2	2	2	4	1	7	2	4	1	2	34

			Total	3-Ptr		Reb	oun	ds .							
##	Player		FG-FGA	FG-FGA	FT-FTA	Off I	Def	Tot	PF	TP	Α	то	Blk	Stl	Min
10	Sueing, Justice	f	2-5	2-4	1-2	2	2	4	1	7	2	4	1	2	34
24	Lee, Marcus	f	10-14	0-0	3-3	2	4	6	4	23	3	3	2	1	34
1	McNeill, Darius	g	1-7	1-5	0-0	0	5	5	1	3	3	2	0	0	38
14	Coleman, Don	g	3-16	0-3	2-4	0	1	1	4	8	4	0	0	0	36
2	Harris-Dyson, Juhwan	g	1-1	0-0	0-0	0	2	2	2	2	0	3	1	0	10
12	McCullough, Austin		0-0	0-0	0-0	0	0	0	0	0	0	0	0	0	4
21	Hamilton, Nick		7-7	2-2	0-2	1	2	3	3	16	2	0	0	0	31
22	Okoroh, Kingsley		2-3	0-0	0-0	0	1	1	1	4	1	0	2	0	9
25	Winston, Deschon		0-0	0-0	0-0	0	0	0	0	0	0	0	0	0	2
34	Anticevich, Grant		0-0	0-0	0-0	0	0	0	0	0	0	0	0	0	2
	Team					2	2	4							
	Totals		26-53	5-14	6-11	7	19	26	16	63	15	12	6	3	200
3FG FT	% 1st Half: 3-10 30.0% % 1st Half: 3-5 60.0%	2nc 2nc	l half: 2 l half: 3	-29 48.3 -4 50.0 -6 50.0	)% Gan	ne: 5	6-53 5-14 5-11	35	.1% .7% .5%						Deadball ebounds 2,1
Tech	ials: Tommy Nunez, Deron Wl mical fouls: Saint Mary's-None														
	ndanco: 7921														

nce: 7831									
e by periods	1st	2nd	Total		In	Off	2nd	Fast	
nt Mary's	44	30	74	Points	Paint	T/0	Chance	Break	Be
fornia	30	33	63	SMC CAL	34 40	17 13	6 11	2	2
: FG - SMC 2nd-06:12, C gest lead - SMC by 16 2n C led for 38:35. CAL led f	d-19:25, CAL	None.					- 1 time. ged - 0 ti		

Last FG - CSUN 2nd-03:12, CAL 2nd-03:24. Largest lead - CSUN None, CAL by 28 2nd-13:41. CSUN led for 00:00. CAL led for 39:41. Game was tied for 00:19.

Score tied - 0 times. Lead changed - 0 times.

### GAME 9: CENTRAL ARKANSAS 96, CALIFORNIA 69 Dec. 6, 2017 - Berkeley, Calif.

Ce	ntral Arkansas 96 • 5-5													
		Total	3-Ptr		Rel	bound	ds							
##	Player	FG-FGA	FG-FGA	FT-FTA	Off	Def	Tot	PF	TP	Α	то	Blk	Stl	Min
2	Lee, Ethan	1-2	0-0	1-3	1	0	1	3	3	0	0	0	0	11
4	Schmit, Tanner	5-8	0-2	0-0	0	1	1	5	10	0	0	0	0	13
1	Howard, Jordan		5-10	3-3	0	2	2	2	26	6	3	0	1	29
10	Kamba, Mathieu		3-4	10-10	4	3	7	0	23	3	2	1	0	33
25	Unruh, Thatch		0-1	2-2	1	2	3	4	6	2	1	Ô	0	23
12	Parnell, Darraja	2-6	0-0	2-2	Ô	3	3	3	6	1	3	Ő	1	17
13	Iyekekpolor, Otas	0-1	0-0	0-0	1	1	2	1	ŏ	0	1	0	0	6
15	Koval, Hayden	2-5	1-2	2-2	1	5	6	5	7	2	1	3	2	24
20	Mondesir, Matthew	1-1	0-0	0-0	0	0	0	0	2	0	0	0	1	12
20	Chatham, Jared	0-1	0-0	0-0	0	0	0	0	Ó	0	0	0	0	4
3	Simmons, Tyler	0-1	0-0	0-0	0	0	0	0	0	0	0	0	0	4
-		0-0	0-1	0-0	0	0		0		0	0	0	0	1
33	Grant, Jordan						0		0					
55	Jones, DeAndre	4-6	3-4	2-2	0	3	3	1	13	6	0	0	1	26
	Team Totals	31-63	12-24	22-24	3	3 23	6 34	24	96	20	2	4	6	200
FT		id half: 7 id half: 12	-14 50.0 2-13 92.3			12-24 22-24								ebound: 0
		Total	3-Ptr		Rel	bound	ds							
##	Player	EG-EGA	FG-FGA	FT-FTA	Off	Def	Tot	PF	TP	Δ	то	Blk	Stl	Min
10	Sueing, Justice		0-2	0-0	0	4	4	2	2	1	3	0	0	35
24	Lee, Marcus		0-0	3-5	3	2	5	4	11	Ō	6	4	0	21
1	McNeill, Darius		2-5	2-2	1	5	6	2	10	2	2	0	0	24
14	Coleman, Don		0-2	12-13	1	2	3	3	20	2	4	0	1	35
2	Harris-Dyson, Juhwan		0-1	2-3	5	4	9	3	10	1	2	1	0	26
12	McCullough, Austin	0-0	0-0	0-0	0	1	1	1	0	1	0	Ó	0	14
21	Hamilton, Nick	1-3	1-1	2-2	1	1	2	4	5	0	3	0	0	15
21	Okoroh, Kingsley	3-5	0-0	3-4	2	1	3	3	9	0	1	3	1	21
22 25	Winston, Deschon	0-3	0-0	0-0	0	1	1	1	0	0	1	0	0	5
25 34	Anticevich, Grant	1-2	0-2	0-0	0	0	0	1	2	0	0	0	0	4
34	Team	1-2	0-0	0-0	1	2	3	1	2	0	0	0	0	4
	Totals	21-55	3-13	24-29	14		37	24	69	7	22	8	2	200
3FG	% 1st Half: 8-31 25.8% 2r % 1st Half: 1-6 16.7% 2r	d half: 13	' 3-24 54.2 2-7 28.6	' 2% Gar 5% Gar	ne: 2 ne: 2	21-55 3-13 24-29	38 23	8.2% 8.1%	160	,	22	U	1	Deadball ebound: 2
Tech Atte	ials: John Higgins, Jim Schipper, nical fouls: Central Arkansas-No ndance: 7813	ne. Califor	nia-None.											
	re by periods 1st		otal			Point	~	In Paint	Of T/		2nd Chanc		est eak	Bench
	tral Arkansas 45		96			UCA	.э	16 Paint	35		_nanc 18		зак Э	28
Cali	fornia 25	44 (	59			CAL		28	9		15		7	16
Large	FG - UCA 2nd-01:31, CAL 2nd-00:1 est lead - UCA by 35 2nd-09:34, CA led for 33:23. CAL led for 05:02. Ga	by 7 1st-1		5.					core ti ead ch					

#### GAME 11: CALIFORNIA 95, CSU FULLERTON 89 (0T) Dec. 16, 2017 - Berkeley, Calif.

#### CSU Fullerton 89 • 6-4

-															
			Total	3-Ptr		Rel	ooun	ds							
##	Player		FG-FGA	FG-FGA	FT-FTA	Off	Def	Tot	PF	TP	Α	то	Blk	Stl	Min
13	Robertson, Arkim	f	2-4	0-0	0-1	2	5	7	4	4	0	0	4	0	29
34	Rowe, Jackson	f	0-3	0-0	2-2	4	8	12	4	2	2	4	0	1	40
0	Allman, Kyle	g	11-18	4-7	4-6	0	5	5	4	30	0	4	0	2	30
1	Smith, Jamal	g	3-4	1-1	3-3	1	4	5	5	10	7	4	0	0	31
14	Ahmad, Khalil	g	8-20	5-13	0-0	0	1	1	4	21	0	4	0	2	37
10	Awosika, Austen		1-6	0-1	10-13	1	2	3	2	12	3	2	0	1	33
2	Venzant, Daniel		4-5	2-2	0-0	0	0	0	4	10	2	0	0	0	17
21	Heinzl, Dominik		0-0	0-0	0-0	0	1	1	1	0	0	0	0	0	5
5	Clare, Davon		0-0	0-0	0-0	0	0	0	0	0	0	0	0	0	3
	Team					1	0	1				1			
	Totals		29-60	12-24	19-25	9	26	35	28	89	14	19	4	6	225
3FG	6 % 1st Half: 12-21 57.1% 6 % 1st Half: 8-11 72.7% 7 % 1st Half: 5-8 62.5%	2nc		-31 48.4 -10 40.0 -11 81.8	0% OT:	2-8 0-3 5-6	3	5.0% 0.0% 3.3%	6	Game: Game: Game:	12-	24	48.3% 50.0% 76.0%	6 R	Deadball Bebounds 2

#### California 95 • 5-6

Ca	1101111a 95 • 5-0														
			Total	3-Ptr		Reb	oun	ds .							
##	Player		FG-FGA	FG-FGA	FT-FTA	Off I	Def	Tot	PF	TP	Α	то	Blk	Stl	Min
10	Sueing, Justice	f	2-5	0-1	4-6	2	5	7	3	8	3	1	1	2	29
24	Lee, Marcus	f	6-10	0-0	7-10	5	7	12	5	19	2	2	3	1	44
1	McNeill, Darius	g	11-17	4-7	4-6	1	5	6	4	30	6	4	0	5	43
14	Coleman, Don	g	5-23	3-10	13-16	3	1	4	0	26	2	4	0	1	43
21	Hamilton, Nick	g	0-1	0-0	2-2	0	1	1	1	2	2	0	0	0	27
12	McCullough, Austin		0-0	0-0	0-0	0	0	0	0	0	0	0	0	0	3
2	Harris-Dyson, Juhwan		0-0	0-0	0-0	0	0	0	3	0	0	1	0	1	5
22	Okoroh, Kingsley		4-6	0-0	0-0	3	5	8	5	8	0	0	1	0	23
25	Winston, Deschon		0-1	0-1	2-2	0	0	0	0	2	0	0	0	0	2
34	Anticevich, Grant		0-1	0-0	0-0	0	1	1	0	0	0	1	0	0	4
42	Welle, Cole		0-0	0-0	0-0	0	0	0	1	0	0	1	0	0	2
	Team					2	1	3				1			
	Totals		28-64	7-19	32-42	16	26	42	22	95	15	15	5	10	225
3FG FT Offic Tech	: % 1st Half: 16-31 51.6% ; % 1st Half: 5-8 62.5% ; % 1st Half: 9-10 90.0% :tals: Kipp Kissinger, Scott B nical fouls: CSU Fullerton-N ndance: 6758	2nd 2nd rown,	i half: 2 i half: 14 Coban Lo	pez	2% OT:	3-8 0-2 9-12		7.5% 0.0% 5.0%	G	ame: ame: ame:	7-1	9	43.89 36.89 76.29	% R	Deadball Lebounds 4
Sco	re by periods	1st	2nd OT	Total					In	Of		2nd		ast	
	J Fullerton	37	43 9	89			Point CSF	s	Paint 28	T/ 20		hanc 9		eak 8	Bench 22
Cali	fornia	46	34 15	95			CAL		36	2:		24		1	10

Score by periods	1st	2nd	OT	Total		In	Off	2nd	Fa
CSU Fullerton	37	43	9	89	Points	Paint	T/0	Chance	Bre
California	46	34	15	95	CSF CAL	28 36	20 21	24	8 1
Last FG - CSF OT-00:21, CAL OT-0 Largest lead - CSF by 6 2nd-03:53		oy 15 1	lst-02:	08.				- 6 times ged - 4 ti	

Last FG - CSF OT-00:21, CAL OT-00:41. Largest lead - CSF by 6 2nd-03:53, CAL by 15 1st-02:08. CSF led for 03:19. CAL led for 38:42. Game was tied for 02:59.

#### GAME 10: CALIFORNIA 63, SAN DIEGO STATE 62 Dec. 9, 2017 - San Diego, Calif.

California 63 • 4-6														
		Total	3-Ptr			ooun								
## Player			FG-FGA	FT-FTA	Off				TP	Α		Blk		
10 Sueing, Justice	f	5-10	2-4	0-0	1	5	6	3	12	0	3	1	4	34
24 Lee, Marcus	f	3-4	0-0	0-0	0	3	3	5	6	2	2	1	1	25
01 McNeill, Darius	g	3-5	2-3	2-2	0	0	0	4	10	1	1	0	1	26
14 Coleman, Don	g	6-15	0-1	7-9	0	7	7	4	19	5	4	0	3	40
21 Hamilton, Nick	g	0-1	0-0	0-0	0	0	0	1	0	1	1	0	0	12
02 Harris-Dyson, Juhwan		1-1	0-0	2-2	1	1	2	0	4	0	0	0	0	9
22 Okoroh, Kingsley		4-10	0-0	1-2	6	4	10	4	9	1	4	0	2	33
25 Winston, Deschon		0-1	0-1	0-0	0	0	0	0	0	0	0	0	0	6
34 Anticevich, Grant		0-2	0-2	3-4	0	4	4	0	3	0	0	0	0	15
Team					0	1	1				2			
Totals		22-49	4-11	15-19	8	25	33	21	63	10	17	2	11	200
FG % 1st Half: 14-26 53.8% 3FG % 1st Half: 3-6 50.0% FT % 1st Half: 8-11 72.7%	2n 2n	d half: 1 d half: 7	-23 34.8 -5 20.0 -8 87.5	)% Gar	ne: 2 ne: 1 ne: 1	4-11	36	.4%						Deadball tebounds 1
SAN DIEGO STATE 62 •	7-3													
		Total	3-Ptr			oun			-					
## Player			FG-FGA						TP			Blk		
11 MITCHELL, Matt	f	5-8	3-6	0-0	1	2	3	4	13	6	1	0	2	35
21 POPE, Malik	f	7-11	1-2	5-6	2	6	8	3	20	1	3	2	2	36
45 ROOKS, Kameron	с	0-1	0-0	0-0	1	1	2	1	0	1	0	0	0	8
00 WATSON, Devin	g	0-6	0-6	2-2	0	4	4	1	2	1	3	0	1	31
03 KELL, Trey	g	1-6	1-4 0-0	0-0 3-3	0	4	4	1	9	1	2	1	1	18 23
05 MCDANIELS, Jalen 10 MONTANA, Max		1-7	0-0	0-0	0	3	4	3	2	0	0	0	0	20
20 SCHAKEL, Jordan		0-0	0-0	0-0	0	0	0	0	0	0	0	0	0	20
24 NARAIN, Nolan		0-0	0-0	0-0	0	0	0	1	0	0	0	0	0	1
42 HEMSLEY, Jeremy		3-6	1-4	6-8	0	0	0	2	13	2	5	0	0	26
Team		50	1 4	00	0	0	0	2	15	2	5	0	0	20
Totals		20-49	6-28	16-19	4	20	24	19	62	15	14	3	6	200
FG % 1st Half: 10-26 38.5%	200	d half: 10		% Gar	ne: 2	0_40	40	8%						Deadball
3FG % 1st Half: 4-16 25.0%			-12 16.7	% Gar	ne:	6-28	21	.4%						tebounds
FT % 1st Half: 10-10 100.0	2nd	d half: 6	-9 66.7	7% Gar	ne: 1	6-19	84	.2%						3,2
Difficials: Chris Rastatter, Michae Fechnical fouls: California-None. Attendance: 11381				е.										
Score by periods	1st		otal					In	0		2nd		ast	
California	39		53			Point CAL	ts	Paint 30	T/ 19		Chanc 8	e Br	eak 4	Bench 16
SAN DIEGO STATE	34	28	52			SDS	U	24	1		4		5	24
ast FG - CAL 2nd-00:42, SDSU 2nd argest lead - CAL by 14 2nd-16:53 AL led for 34:19, SDSU led for 03:	SDS	U by 4 2nd		13					core ti ad ch				i.	

.ast FG - CAL 2nd-00:42, SDSU 2nd-02:13. .argest lead - CAL by 14 2nd-16:53, SDSU by 4 2nd-00:50. CAL led for 34:19. SDSU led for 03:28. Game was tied for 02:13.

#### GAME 12: CALIFORNIA 81, SEATTLE 59 Dec. 19, 2017 - Seattle, Wash.

California 81 • 6-6					
	Total	3-Ptr		Rebounds	
## Player	FG-FGA	FG-FGA	FT-FTA	Off Def Tot	PF
0 1 1 1	7 1 2	24	1 4	1 5 6	2

			iotai	. 510		, INCL	Joun	u3 .							
##	Player		FG-FGA	FG-FGA	FT-FTA	Off	Def	Tot	PF	TP	Α	то	Blk	Stl	Min
10	Sueing, Justice	f	7-12	2-4	1-4	1	5	6	3	17	0	2	0	2	36
24	Lee, Marcus	f	3-6	0-0	1-2	1	4	5	4	7	0	2	3	1	22
01	McNeill, Darius	g	9-16	2-6	0-0	0	1	1	2	20	1	1	0	2	29
14	Coleman, Don	g	5-11	1-3	5-7	1	4	5	2	16	6	0	0	1	38
21	Hamilton, Nick	g	0-0	0-0	2-2	0	3	3	0	2	0	0	0	0	19
02	Harris-Dyson, Juhwan		2-3	0-0	2-3	4	2	6	2	6	0	0	0	2	21
12	McCullough, Austin		0-1	0-1	0-0	0	0	0	0	0	0	0	0	0	2
15	Davis, Roman		0-0	0-0	0-0	0	1	1	0	0	0	0	0	0	1
22	Okoroh, Kingsley		3-9	0-0	1-1	2	3	5	2	7	2	1	3	0	24
25	Winston, Deschon		0-2	0-0	3-4	0	1	1	0	3	0	0	0	0	2
34	Anticevich, Grant		0-0	0-0	0-0	0	0	0	0	0	0	0	0	0	2
42	Welle, Cole		0-2	0-0	3-4	1	1	2	1	3	0	0	0	1	4
	Team					3	1	4							
	Totals		29-62	5-14	18-27	13	26	39	16	81	9	6	6	9	200
3FG	6 % 1st Half: 1-7 14.3%	2nc	i half: 15 i half: 4 i half: 13	-7 57.1	% Gan	ne: 2 ne: 1 ne: 1	5-14	35	.8% .7% .7%						Deadball ebounds 5,1
Sea	attle University 59 • 8	6													

#### Total 3-Ptr Rebounds ## Player 13 Hearlihy, Josh 41 Menzies, Aaron FG-FGA FG-FGA FT-FTA Off Def Tot PF TP A TO Blk Stl Min 3 4 7 3 2 5 1 1 2 1 0 1 3 3 6 0 2 2 1 3 4 0 2 2 0 0 0 2 1 3 1 5 6 4 0 1 8 4 2 4 20 5 11 0 10 2 6 0-6 0-2 0-0 20 26 22 37 38 26 11 3 8 9 0-2 0-0 0-7 4-9 1-4 2-5 0-0 0-0 0-3 0-0 2-2 4-6 0-0 2-2 4-9 4-9 1-8 7-14 3-8 4-11 2-4 02 Hill, Jordan 1 1 1 0 3 3 0 2 1 3 0 2 0 0 Hill, Jordan Kavas, Matej Gittens, Richaud Means, Morgan Ulaneo, Scott Da Campo, Mattia Spurgeon, Jake Nettles, Aaron Tam 6 0 2 0 0-0 0-0 0-0 0-0 0-0 0-3 0-2 1 0 2 1-4 0-2 Team Totals 1 5 6 8-13 15 23 38 23 22-66 7-32 59 12 16 4 200 4 FG % 1st Half: 9-29 31.0% 2nd half: 13-37 35.1% Game: 22-66 33.3% 3FG % 1st Half: 4-16 25.0% 2nd half: 3-16 18.8% Game: 7-32 21.9% FT % 1st Half: 6-11 54.5% 2nd half: 2-2 10.0.0 Game: 8-13 61.5% Deadball Rebounds 7,1 Officials: Mike Reed, Kevin Brill, Mike Scyphers Technical fouls: California-None. Seattle University-None. Attendance: 2418

Score by periods	1st	2nd	Total		In	Off	2nd	Fast	
California	34	47	81	Points	Paint	T/0			Benc
Seattle University	28	31	59	CAL SU	38 26	14 5	11 17	10 2	19 18
Last FG - CAL 2nd-04:25, SU 2nd-0 Largest lead - CAL by 24 2nd-04:09 CAL led for 32:20. SU led for 04:26	, SU Ł						l - 4 times iged - 7 ti		

### GAME 13: PORTLAND STATE 106, CALIFORNIA 81 Dec. 21, 2017 - Berkeley, Calif.

Player		Total FG-FGA	3-Ptr			ouno								
				FT-FTA	I Off	Def '	Totl	PF	TP	Δ.	TO	Blk	StL	Min
Hollins, Brandon	f	6-6	0-0	0-0	1	5	6	4	12	1	1	0	2	22
Edwards, Ryan	c	4-6	0-1	1-2	2	1	3	5	9	Ō	Ō	7	0	14
														35
	-													35
	-		2-6	8-10			4	4			3	õ	2	30
	5	1-2	0-1	0-0	0	0	0	1	2	Ō	ō	Ō	0	5
		0-1	0-0	0-0	Ō	Õ	Ō	0	0	Ō	Õ	Õ	Õ	2
		4-9	0-2	4-4	1	2	3	3	12	1	1	2	2	18
Tucker, Braxton		0-4	0-0	1-2	1	0	1	3	1	0	0	0	0	11
Mayhew, Michael		5-10	5-10	0-0	1	2	3	3	15	3	1	0	1	23
Brown, Derek		0-1	0-0	0-0	0	0	0	2	0	1	1	0	1	3
Carter, Vonte		0-0	0-0	0-0	0	0	0	0	0	0	0	0	0	2
Team					3	0	3							
Totals		37-77	11-31	21-27	14	18	32	28	106	26	10	9	12	200
% 1st Half: 9-11 81.8%	2nd			1% Gan				.8%						4,1
														Min
									- 1					19
														25
	-													26 34
	-													19
	g													19
														20
														20
														14
														5
														2
Team					4	1	5	_	-		1		-	_
Totals		25-56	0-8	31-43	17	27	44	21	81	6	26	8	8	200
	2nd 2nd nite, 3	i half: 0 i half: 20 eff Woote	)-4 0.0 )-24 83.3 en	9% Gan 8% Gan	ne: ne: 3	0-8 1-43	0	.0%						Deadba eboun 7,1
ndance: 6589	INS, E			Hamilton,	NICK.			In	Of	f	2nd	Fa	ast	
land St.	56		06			Point	s	Paint	T/0	o c	hanc	e Br	eak	Bench
	37		31			PSU		44	40	)	14	- 2	6	30
	Canda, Bryce Woods, Holland North, Deontae Wilson, Devyn Strickland, Deante Orme, Jamie Tucker, Braxton Mayhew, Michael Brown, Derek Carter, Vonte Team Totals % 1st Haif: 20-37 54.1% % 1st Haif: 20-37 54.1% % 1st Haif: 20-37 54.1% % 1st Haif: 7-16 43.8% % 1st Haif: 9-11 81.8% ifornia 81 • 6-7 Player Sueing, Justice Lee, Marcus McNeill, Darius Coleman, Don Hamilton, Nick McCullough, Austin Harris-Dyson, Juhwan Okoroh, Kingsley Winston, Deschon Anticevich, Grant Welle, Cole Team Totals % 1st Haif: 13-28 46.4% % 1st Haif: 13-28 46.4% % 1st Haif: 11-19 57.9% ials: Verne Harris, Deron W nical fouls: Portland StHoll diance: 6589 StHoll diance: 6589 StHoll diance: 6589 StHoll diance: 6589 StHoll diance: 6589 StHoll	Canda, Bryce 9 Woods, Holland 9 Woods, Holland 9 Wilson, Deontae 9 Wilson, Devyn 5 Strickland, Deante 0 Trucker, Braxton Mayhew, Michael Brown, Derek Carter, Vonte 1 Team 7 Totals 9 % 1st Haif: 20-37 54.1% 2nc 9 % 1st Haif: 7-16 43.8% 2nc 9 % 1st Haif: 9-11 81.8% 2nc 1 <b>ifornia 81 • 6-7</b> Player 5 Sueing, Justice r Lee, Marcus r McNeill, Darius 9 Coleman, Don 9 Hamilton, Nick 9 McCullough, Austin 1 Harris-Dyson, Juhwan 0 Kokroh, Kingsley Winston, Deschon Anticevich, Grant Welle, Cole Team 7 Totals 9 % 1st Haif: 13-28 46.4% 2nc 9 % 1st Haif: 13-28 46.4% 2nc 9 % 1st Haif: 11-19 57.9% 2nc 9 % 1st Haif: 11-19 57.9% 2nc 9 % 1st Haif: 11-19 57.9% 2nc 9 % 1st Haif: 11-19 S7.9% 2nc 9 % 1st Haif: 13-28 46.4% 2nc 9	Canda, Bryce         9         9-17           Woods, Holland         9         3-6           Words, Holland         9         5-15           Wilson, Deontae         9         5-15           Wilson, Deante         0-1         2           Orme, Jamie         4-9         1-2           Tucker, Braxton         0-4         4           Mayhew, Michael         5-10         5-10           Brown, Derek         0-1         Carter, Vonte         0-0           Carter, Vonte         0-0         1         Carter, Vonte         0-0           Yo Ist Haif: 20-37         54.1%         2nd haif: 12         1         1           Yo Ist Haif: 20-37         54.1%         2nd haif: 12         1         1           Yo Ist Haif: 7-16         43.8%         2nd haif: 12         1         1         1         1           Yo Ist Haif: 0-11         81.8%         2nd haif: 12         1 <td>Canda, Bryce         9         9-17         3-9           Woods, Holland         9         3-6         1-2           North, Deontae         9         5-15         2-6           Wilson, Devyn         1-2         0-1         0-0           Strickland, Deante         0-1         0-0         0-7           Ortme, Jamie         4-9         0-2         0-2           Tucker, Braxton         0-4         0-0         Mayhew, Michael         5-10           Brown, Derek         0-1         0-0         0-0         Carter, Vorte         0-0         0-0           Carter, Vorte         0-0         0-0         Team         11-31         %         Striklif.         2-7.7         11-31           % 1st Haif: 7-16         43.8%         2nd haif: 17-40         42.5         %         Striklif.         5-10           Sueing, Justice         r         0-5         0-1         1-5         1-5         1-5           Sueing, Justice         r         0-5         0-1         1-2         0-0           McNeill, Darius         g         2-7         0-2         1-2         0-0           McNeill, Darius         g         2-7         0-2         2&lt;</td> <td>Canda, Bryce         9         9-17         3-9         2-2           Woods, Holland         9         3-6         1-2         5-7           Words, Holland         9         5-15         2-6         8-10           Wilson, Devyn         1-2         0-1         0-0         0           Strickland, Deante         0-1         0-0         0-0         0           Orme, Jamie         4-9         0-2         4-4           Tucker, Braxton         0-4         0-0         1-2           Mayhew, Michael         5-10         5-10         0-0           Brown, Derek         0-1         0-0         0-0           Carter, Vorte         0-0         0-0         0-0           Varter, Vorte         0-0         0-0         0-0           Totals         37-77         11-31         21-27           % 1st Haif: 7-16         43.8%         2nd haif: 12-16         75.0%         Gan           % 1st Haif: 9-11         81.8%         2nd haif: 12-16         75.0%         Gan           Sueing, Justice         r         0-5         0-1         9-9           Lee, Marcus         r         5-5         0-1         2-5</td> <td>Canda, Bryce         9         9-17         3-9         2-2         3           Woods, Holland         9         3-6         1-2         5-7         0           North, Deontae         9         5-15         2-6         8-10         2           Wilson, Devyn         1-2         0-1         0-0         0         0           Strickland, Deante         0-1         0-0         0-0         0           Orme, Jamie         4-9         0-2         4-4         1           Tucker, Braxton         0-4         0-0         1-2         1           Mayhew, Michael         5-10         0-0         0-0         0           Carter, Vonte         0-0         0-0         0-0         0           Carter, Vonte         0-0         1.72         14           % 1st Haif: 7-16         43.8%         2nd haif: 12-40         42.5%         Game: 1           % 1st Haif: 7-16         43.8%         2nd haif: 12-16         7.7%         Game: 2           forna 81 • 6-7         Total         3-Ptr         Ret           Player         Total         3-Ptr         Ret           Sueing, Justice         r         0-5         5         0</td> <td>Canda, Bryce         9         9-17         3-9         2-2         3         2           Woods, Holland         9         3-6         1-2         5-7         0         4           North, Deontae         9         5-15         2-6         8-10         2         2           Wilson, Devyn         1-2         0-1         0-0         0         0           Strickland, Deante         0-1         0-0         0-0         0         0           Orme, Jamie         4-9         0-2         4-4         1         2           Tucker, Braxton         0-4         0-0         1-2         1         0           Mayhew, Michael         5-10         0-0         0         0         0           Carter, Vonte         0-0         0-0         0         0         0         0           Totals         37-77         11-31         21-27         14         18         9         18         18         18         26-FGA         FG-FGA         FT-FTA         Off Def         Game: 11-31         14         18         18         18         16         1         29         0         5         12         26         9         0</td> <td>Canda, Bryce       9       9-17       3-9       2-2       3       2       5         Woods, Holland       9       3-6       1-2       5-7       0       4       4         North, Deontae       9       5-15       2-6       8-10       2       2       4         Wilson, Devyn       1-2       0-1       0-0       0       0       0       0         Orme, Jamie       0-1       0-0       0-0       1       2       3       0       3         Tucker, Braxton       0-4       0-0       1-2       1       0       1       0       1         Mayhew, Michael       5-10       0-0       0&lt;</td> <td>Canda, Bryce       9       9-17       3-9       2-2       3       2       5         Woods, Holland       9       3-6       1-2       5-7       0       4       4         Words, Holland       9       5-15       2-6       8-10       2       2       4       4         Wilson, Devyn       1-2       0-1       0-0       0       0       0       0       0         Strickland, Deante       0-1       0-0       1-2       1       1       2       3       3         Tucker, Braxton       0-4       0-0       1-2       1       0       1       2       3       3         Brown, Derek       0-1       0-0       0-0       &lt;</td> <td>Canda, Bryce       9       9-17       3-9       2-2       3       2       5       0       23         Woods, Holland       9       3-6       1-2       5-7       0       4       4       3       12         Woods, Holland       9       5-15       2-6       8-10       2       2       4       4       20         Wilson, Devyn       1-2       0-1       0-0       0       0       0       1       2         Strickland, Deante       0-1       0-0       1       2       2       4       4       20         Mayhew, Michael       5-10       0-0       1       0       1       3       1       3       15         Brown, Derek       0-1       0-0       &lt;</td> <td>Canda, Bryce       9       9-17       3-9       2-2       3       2       5       0       23       4         Woods, Holland       9       3-6       1-2       5-7       0       4       4       3       12       13         Woods, Holland       9       5-15       2-6       8-10       2       2       4       4       20       3         Wilson, Devyn       1-2       0-1       0-0       1</td> <td>Canda, Bryće       9       9-17       3-9       2-2       3       2       5       0       23       4       2         Woods, Holland       9       3-6       1-2       5-7       0       4       4       3       12       13       12       13       12       13       12       13       12       13       12       13       12       13       12       13       12       13       3       12       13       3       12       13       3       12       13       3       12       0</td> <td>Canda, Bryće       9       9-17       3-9       2-2       3       2       5       0       23       4       2       0         Woods, Holland       9       3-6       1-2       5-7       0       4       4       3       12       13       1       0         Woods, Holland       9       5-15       2-6       8-10       2       2       4       4       20       3       3       0         Wilson, Devyn       1-2       0-1       0-0       0</td> <td>Canda, Bryće       9       9-17       3-9       2-2       3       2       5       0       23       4       2       0       3         Woods, Holland       9       3-6       1-2       5-7       0       4       4       3       12       13       1       0       1         Wison, Devyn       1-2       0-1       0-0       0       0       1       2       0       <td< td=""></td<></td>	Canda, Bryce         9         9-17         3-9           Woods, Holland         9         3-6         1-2           North, Deontae         9         5-15         2-6           Wilson, Devyn         1-2         0-1         0-0           Strickland, Deante         0-1         0-0         0-7           Ortme, Jamie         4-9         0-2         0-2           Tucker, Braxton         0-4         0-0         Mayhew, Michael         5-10           Brown, Derek         0-1         0-0         0-0         Carter, Vorte         0-0         0-0           Carter, Vorte         0-0         0-0         Team         11-31         %         Striklif.         2-7.7         11-31           % 1st Haif: 7-16         43.8%         2nd haif: 17-40         42.5         %         Striklif.         5-10           Sueing, Justice         r         0-5         0-1         1-5         1-5         1-5           Sueing, Justice         r         0-5         0-1         1-2         0-0           McNeill, Darius         g         2-7         0-2         1-2         0-0           McNeill, Darius         g         2-7         0-2         2<	Canda, Bryce         9         9-17         3-9         2-2           Woods, Holland         9         3-6         1-2         5-7           Words, Holland         9         5-15         2-6         8-10           Wilson, Devyn         1-2         0-1         0-0         0           Strickland, Deante         0-1         0-0         0-0         0           Orme, Jamie         4-9         0-2         4-4           Tucker, Braxton         0-4         0-0         1-2           Mayhew, Michael         5-10         5-10         0-0           Brown, Derek         0-1         0-0         0-0           Carter, Vorte         0-0         0-0         0-0           Varter, Vorte         0-0         0-0         0-0           Totals         37-77         11-31         21-27           % 1st Haif: 7-16         43.8%         2nd haif: 12-16         75.0%         Gan           % 1st Haif: 9-11         81.8%         2nd haif: 12-16         75.0%         Gan           Sueing, Justice         r         0-5         0-1         9-9           Lee, Marcus         r         5-5         0-1         2-5	Canda, Bryce         9         9-17         3-9         2-2         3           Woods, Holland         9         3-6         1-2         5-7         0           North, Deontae         9         5-15         2-6         8-10         2           Wilson, Devyn         1-2         0-1         0-0         0         0           Strickland, Deante         0-1         0-0         0-0         0           Orme, Jamie         4-9         0-2         4-4         1           Tucker, Braxton         0-4         0-0         1-2         1           Mayhew, Michael         5-10         0-0         0-0         0           Carter, Vonte         0-0         0-0         0-0         0           Carter, Vonte         0-0         1.72         14           % 1st Haif: 7-16         43.8%         2nd haif: 12-40         42.5%         Game: 1           % 1st Haif: 7-16         43.8%         2nd haif: 12-16         7.7%         Game: 2           forna 81 • 6-7         Total         3-Ptr         Ret           Player         Total         3-Ptr         Ret           Sueing, Justice         r         0-5         5         0	Canda, Bryce         9         9-17         3-9         2-2         3         2           Woods, Holland         9         3-6         1-2         5-7         0         4           North, Deontae         9         5-15         2-6         8-10         2         2           Wilson, Devyn         1-2         0-1         0-0         0         0           Strickland, Deante         0-1         0-0         0-0         0         0           Orme, Jamie         4-9         0-2         4-4         1         2           Tucker, Braxton         0-4         0-0         1-2         1         0           Mayhew, Michael         5-10         0-0         0         0         0           Carter, Vonte         0-0         0-0         0         0         0         0           Totals         37-77         11-31         21-27         14         18         9         18         18         18         26-FGA         FG-FGA         FT-FTA         Off Def         Game: 11-31         14         18         18         18         16         1         29         0         5         12         26         9         0	Canda, Bryce       9       9-17       3-9       2-2       3       2       5         Woods, Holland       9       3-6       1-2       5-7       0       4       4         North, Deontae       9       5-15       2-6       8-10       2       2       4         Wilson, Devyn       1-2       0-1       0-0       0       0       0       0         Orme, Jamie       0-1       0-0       0-0       1       2       3       0       3         Tucker, Braxton       0-4       0-0       1-2       1       0       1       0       1         Mayhew, Michael       5-10       0-0       0<	Canda, Bryce       9       9-17       3-9       2-2       3       2       5         Woods, Holland       9       3-6       1-2       5-7       0       4       4         Words, Holland       9       5-15       2-6       8-10       2       2       4       4         Wilson, Devyn       1-2       0-1       0-0       0       0       0       0       0         Strickland, Deante       0-1       0-0       1-2       1       1       2       3       3         Tucker, Braxton       0-4       0-0       1-2       1       0       1       2       3       3         Brown, Derek       0-1       0-0       0-0       <	Canda, Bryce       9       9-17       3-9       2-2       3       2       5       0       23         Woods, Holland       9       3-6       1-2       5-7       0       4       4       3       12         Woods, Holland       9       5-15       2-6       8-10       2       2       4       4       20         Wilson, Devyn       1-2       0-1       0-0       0       0       0       1       2         Strickland, Deante       0-1       0-0       1       2       2       4       4       20         Mayhew, Michael       5-10       0-0       1       0       1       3       1       3       15         Brown, Derek       0-1       0-0       <	Canda, Bryce       9       9-17       3-9       2-2       3       2       5       0       23       4         Woods, Holland       9       3-6       1-2       5-7       0       4       4       3       12       13         Woods, Holland       9       5-15       2-6       8-10       2       2       4       4       20       3         Wilson, Devyn       1-2       0-1       0-0       1	Canda, Bryće       9       9-17       3-9       2-2       3       2       5       0       23       4       2         Woods, Holland       9       3-6       1-2       5-7       0       4       4       3       12       13       12       13       12       13       12       13       12       13       12       13       12       13       12       13       12       13       3       12       13       3       12       13       3       12       13       3       12       0	Canda, Bryće       9       9-17       3-9       2-2       3       2       5       0       23       4       2       0         Woods, Holland       9       3-6       1-2       5-7       0       4       4       3       12       13       1       0         Woods, Holland       9       5-15       2-6       8-10       2       2       4       4       20       3       3       0         Wilson, Devyn       1-2       0-1       0-0       0	Canda, Bryće       9       9-17       3-9       2-2       3       2       5       0       23       4       2       0       3         Woods, Holland       9       3-6       1-2       5-7       0       4       4       3       12       13       1       0       1         Wison, Devyn       1-2       0-1       0-0       0       0       1       2       0 <td< td=""></td<>

Largest lead - PSU by 28 1st-03:07, CAL None. PSU led for 39:03. CAL led for 00:00. Game was tied for 00:28.

### GAME 15: USC 80, CALIFORNIA 62 Jan. 4, 2018- Berkeley, Calif.

#### USC 80 • 11-5 2-1 Pac-12

05	C 80 • 11-5 2-1 Pac-12	-													
			Total	3-Ptr		Ret	oun	ds							
##	Player		FG-FGA	FG-FGA	FT-FTA	Off	Def	Tot	PF	TP	Α	то	Blk	Stl	Min
25	Boatwright, Bennie	f	6-15	3-6	0-0	2	5	7	3	15	2	2	1	2	23
31	Rakocevic, Nick	f	8-11	0-0	3-3	4	3	7	3	19	0	0	1	0	26
11	McLaughlin, Jordan	g	1-5	0-2	4-5	1	1	2	1	6	8	1	0	1	27
2	Mathews, Jonah	g	1-6	0-4	1-2	0	0	0	0	3	1	3	0	2	20
30	Stewart, Elijah	g	3-9	0-3	0-1	2	5	7	0	6	3	0	0	0	26
0	Aaron, Shaqquan		2-5	1-2	0-2	0	3	3	1	5	3	1	0	0	20
1	Usher, Jordan		6-7	2-3	0-1	0	2	2	2	14	1	2	0	4	19
21	Karis, Kurt		0-0	0-0	0-0	0	0	0	0	0	0	0	0	0	2
3	Henderson, Harrison		0-1	0-0	0-0	0	1	1	1	0	0	1	0	0	4
34	Uyaelunmo, Victor		1-1	0-0	0-0	0	0	0	1	2	0	0	0	0	4
4	Metu, Chimezie		2-3	0-0	2-3	1	3	4	2	6	0	1	0	1	11
5	Thornton, Derryck		0-2	0-1	4-4	0	0	0	2	4	2	0	0	1	18
	Team					1	2	3							
	Totals		30-65	6-21	14-21	11	25	36	16	80	20	11	2	11	200
3FG	6 % 1st Half: 4-13 30.8%	2nd	half: 2	-31 48.4 -8 25.0 -13 53.8	% Gan		0-65 5-21 4-21	28	.2% .6% .7%						Deadball tebounds 5

### California 62 • 7-8,1-1 Pac-12

			Total	3-Ptr		Rel	bour	ds							
##	Player		FG-FGA	FG-FGA	FT-FTA	Off	Def	Tot	PF	TP	Α	то	Blk	Stl	Min
10	Sueing, Justice	f	6-16	1-4	2-3	4	5	9	3	15	3	2	1	3	32
24	Lee, Marcus	f	5-8	0-0	0-0	3	5	8	4	10	2	5	2	0	27
22	Okoroh, Kingsley	с	2-6	0-0	0-0	1	3	4	3	4	1	1	0	0	26
1	McNeill, Darius	g	2-8	2-5	0-0	1	3	4	1	6	2	4	0	2	31
14	Coleman, Don	g	1-8	1-4	1-2	0	1	1	3	4	0	2	0	0	30
12	McCullough, Austin		0-0	0-0	0-0	0	0	0	0	0	0	1	0	0	1
15	Davis, Roman		2-5	1-2	0-0	1	1	2	1	5	0	1	0	0	9
2	Harris-Dyson, Juhwan		3-4	0-0	4-5	2	2	4	1	10	3	2	0	1	20
21	Hamilton, Nick		0-0	0-0	0-0	0	1	1	1	0	0	3	0	0	6
25	Winston, Deschon		2-3	2-2	0-0	0	0	0	1	6	2	0	0	0	6
34	Anticevich, Grant		0-0	0-0	0-0	0	1	1	0	0	0	1	0	0	9
42	Welle, Cole		0-0	0-0	2-2	0	0	0	1	2	0	0	0	0	3
	Team					0	3	3							
	Totals		23-58	7-17	9-12	12	25	37	19	62	13	22	3	6	200
3FG FT Offic	5 % 1st Half: 8-26 30.8% 5 % 1st Half: 2-8 25.0% 7 % 1st Half: 2-2 100.0 cials: John Higgins, Tommy Nu	2nd 2nd inez	l half: 5   half: 7- , Nate Hai	-32 46.9 -9 55.6 10 70.0 rris	% Gan		23-58 7-17 9-12	41	.7% .2% .0%						Deadball ebounds 1,1
Atte	nnical fouls: USC-None. Califor ndance: 6915 pre by periods 1			otal					In	0		2nd		ist	
USC		11		80			Poin		Paint 44	T/ 2		Chance 8	e Bre		Bench 31
Cali	fornia	20	42 <b>e</b>	52			CAL		28	6		13	1		23

Last FG - USC 2nd-00:30, CAL 2nd-00:26. Largest lead - USC by 30 2nd-05:51, CAL by 2 1st-18:12. USC led for 36:55, CAL led for 01:17. Game was tied for 01:48.

### GAME 14: CALIFORNIA 77, STANFORD 74 Dec. 30, 2017 - Stanford, Calif.

California 77 • 7-7, 1-0

			Total	3-Ptr		Reb	oun	ds .							
##	Player		FG-FGA	FG-FGA	FT-FTA	Off	Def	Tot	PF	TP	Α	то	Blk	Stl	Min
10	Sueing, Justice	f	7-14	0-3	4-4	3	3	6	2	18	2	0	1	0	32
24	Lee, Marcus	f	9-11	0-0	1-5	1	6	7	4	19	1	4	2	0	28
01	McNeill, Darius	g	5-11	3-6	0-0	0	2	2	5	13	1	2	0	3	33
14	Coleman, Don	g	5-16	1-3	4-4	2	4	6	0	15	3	1	0	2	39
21	Hamilton, Nick	g	0-1	0-1	0-2	0	1	1	1	0	1	0	0	1	14
02	Harris-Dyson, Juhwan		0-1	0-0	0-2	0	1	1	0	0	0	1	0	0	5
12	McCullough, Austin		0-0	0-0	0-0	0	0	0	0	0	0	0	0	0	2
15	Davis, Roman		1-3	0-0	1-2	2	1	3	2	3	1	0	0	0	9
22	Okoroh, Kingsley		2-4	0-0	0-1	2	4	6	4	4	1	1	2	0	20
25	Winston, Deschon		0-0	0-0	0-0	0	0	0	0	0	0	0	0	0	3
34	Anticevich, Grant		2-4	1-2	0-0	0	1	1	4	5	0	0	0	0	10
42	Welle, Cole		0-1	0-0	0-0	0	0	0	2	0	0	0	0	0	5
_	Team					2	1	3				1			
	Totals		31-66	5-15	10-20	12	24	36	24	77	10	10	5	6	200
3FC	6 % 1st Half: 1-6 16.7%	2nd	half: 4	-36 61.1 -9 44.4 -10 50.0	% Gan	ne: 3 ne: 5 ne: 1	5-15	33	.0% .3% .0%						eadball ebounds 5,4
ST	ANFORD 74 • 6-8, 0-1														
			Total	3-Ptr		Reb	oun	ds							
##	Player		FG-FGA	FG-FGA	FT-FTA	Off	Def	Tot	PF	TP	Α	то	Blk	Stl	Min

##	Player		FG-FGA	FG-FGA	FT-FTA	Off	Def	Tot	PF	TP	A	TO	Blk	Stl	Min
00	Okpala, Kezie	f	3-9	0-1	5-12	1	2	3	2	11	3	2	1	1	37
10	Humphrey, Michael	f	7-10	0-1	1-3	2	11	13	5	15	0	1	1	0	28
22	Travis, Reid	f	6-13	0-1	3-6	3	5	8	4	15	1	2	0	0	29
01	Davis, Daejon	g	1-1	1-1	0-0	0	0	0	3	3	3	2	0	0	24
11	Pickens, Dorian	g	3-11	2-6	5-6	1	1	2	3	13	2	2	1	1	31
02	Cartwright, Robert		1-3	1-2	1-2	0	1	1	0	4	3	1	0	0	17
04	White, Isaac		0-2	0-2	0-0	0	1	1	0	0	0	1	0	0	7
05	Pugh, Kodye		0-0	0-0	0-0	1	0	1	0	0	0	0	0	0	2
13	Da Silva, Oscar		1-3	1-3	1-2	0	2	2	2	4	4	1	0	0	14
20	Sharma, Josh		4-7	0-0	1-2	5	2	7	4	9	0	0	1	1	11
	Team					0	1	1							
	Totals		26-59	5-17	17-33	13	26	39	23	74	16	12	4	3	200
3FG	6 % 1st Half: 13-27 48.1% 6 % 1st Half: 3-11 27.3% 7 % 1st Half: 8-16 50.0%	2nd		-32 40.6 -6 33.3 17 52.9	% Gan	ne: 2 ne: ne: 1	5-17	29	.1% .4% .5%						Deadball ebounds 8,2

Officials: Tony Padilla, Keith Kimble, Michael Greenstein Technical fouls: California-McNeill, Darius. STANFORD-None.

Score by periods	1st	2nd	Total		In	Off	2nd	Fast	
California	24	53	77	Points	Paint	T/0	Chance 14		Be
STANFORD	37	37	74	CAL STAN	46 32	16 10	14	6 0	
Last FG - CAL 2nd-00:29, S Largest lead - CAL by 4 1st CAL led for 01:59. STAN lea	18:35, STAN	by 17					l - 1 time. Iged - 2 ti		

### GAME 16: UCLA 107, CALIFORNIA 84 Jan. 6, 2018 - Berkeley, Calif.

UC	LA 107 • 12-4,3-1 Pac-	12	2												
			Total	3-Ptr		Re	boun	nds .							
##	Player		FG-FGA	FG-FGA	FT-FTA	Off	Def	Tot	PF	TP	Α	то	Blk	Stl	Min
14	Goloman, Gyorgy	f	2-2	1-1	4-4	0	2	2	5	9	1	0	3	1	16
40	Welsh, Thomas	с	6-9	4-6	3-4	4	10	14	1	19	2	1	1	0	31
13	Wilkes, Kris	g	5-10	4-6	2-4	1	2	3	4	16	4	1	1	0	28
23	Ali, Prince	g	5-10	1-4	4-5	0	1	1	2	15	2	2	0	1	23
3	Holiday, Aaron	g	6-10	3-5	6-8	0	3	3	2	21	5	4	0	1	35
0	Olesinski, Alex		4-5	3-4	3-3	1	5	6	3	14	0	0	2	0	22
21	Wulff, Alec		0-0	0-0	0-0	0	0	0	0	0	0	0	0	0	2
34	Okwarabizie, Ikenna		0-0	0-0	0-0	0	0	0	1	0	0	0	0	0	3
4	Hands, Jaylen		3-6	1-3	4-5	0	2	2	1	11	8	1	0	3	26
5	Smith, Chris		1-3	0-1	0-0	0	2	2	3	2	0	1	0	0	14
	Team					2	0	2				2			
	Totals		32-55	17-30	26-33	8	27	35	22	107	22	12	7	6	200
3FG FT	6 % 1st Half: 8-19 42.1%	2nd 2nd	l half: 14 l half: 9- l half: 16	11 81.8	3% Gan	ne: : ne: :	17-30	56	.2% .7% .8%						Deadball ebounds 3,1

#### California 84 • 7-9,1-2 Pac-12

$\begin{array}{c c c c c c c c c c c c c c c c c c c $				Total	3-Ptr		Reb	oun	ds							
$\begin{array}{c c c c c c c c c c c c c c c c c c c $	##	Player		FG-FGA	FG-FGA	FT-FTA	Off	Def	Tot	PF	TP	Α	то	Blk	Stl	Min
$\begin{array}{c c c c c c c c c c c c c c c c c c c $	10	Sueing, Justice	f	8-13	4-8	2-4	1	6	7	1	22	2	2	0	0	37
$ \begin{array}{c ccccccccccccccccccccccccccccccccccc$	24	Lee, Marcus	f	8-14	0-0	3-5	11	4	15	3	19	1	3	1	1	34
$\begin{array}{c c c c c c c c c c c c c c c c c c c $	1	McNeill, Darius	g	4-9	3-6	1-2	0	0	0	4	12	4	1	1	0	26
$\begin{array}{c ccccccccccccccccccccccccccccccccccc$	14	Coleman, Don	g	4-15	1-5	7-7	2	0		4	16	2	0	0		33
$\begin{array}{c c c c c c c c c c c c c c c c c c c $	2	Harris-Dyson, Juhwan	g	5-9	0-1	0-2	1	1		4	10	2	2	0	2	20
$\begin{array}{c c c c c c c c c c c c c c c c c c c $	15	Davis, Roman		0-2	0-0	1-4					1				0	7
$ \begin{array}{c c c c c c c c c c c c c c c c c c c $	21	Hamilton, Nick		0-1	0-0	0-0	1			4		2		0	0	
34         Anticevich, Grant         1-4         0-1         0-0         1         0         1         0         2         0         0         0         3           Team         1         1         2         1         1         1         2         1         1         1         2         0         0         0         3           Totals         30-73         8-22         16-26         21         19         40         26         84         15         11         2         5         200           FG % 1st Half:         11-43         25.6%         2nd half:         19-30         63.3%         Game:         30-73         41.1%         Desdball         Desdball         Rebounds         Ff % 1st Half:         2-16         55.3%         2nd half:         6-11         54.5%         Game:         8-22         36.4%         Rebounds         4           Officials: Gregory Nixon, Larry Spaulding, Glen Maybery         Technical Fouls:         UCLA-Okwarabizie, Ikenna. California-Lee, Marcus.         4	22	Okoroh, Kingsley		0-3	0-0	2-2		3	4	1				0	0	
Team         1         1         2         1         1         2         1           Totals         30-73         8-22         16-26         21         19         40         26         84         15         11         2         5         200           FG % 1st Half:         1-14         32.56%         2nd half:         19-30         63.3%         Game:         30-73         41.1%         Deadball         Beadball         Beadball         Beadball         F6         % 1st Half:         2-11         18.2%         2nd half:         6-11         54.5%         Game:         8-22         36.4%         Beadball         Rebound         4 <td< td=""><td>25</td><td>Winston, Deschon</td><td></td><td>0-3</td><td>0-1</td><td>0-0</td><td>0</td><td>1</td><td>1</td><td>1</td><td></td><td>0</td><td>0</td><td></td><td>0</td><td></td></td<>	25	Winston, Deschon		0-3	0-1	0-0	0	1	1	1		0	0		0	
Totals         30-73         8-22         16-26         21         19         40         26         84         15         11         2         5         200           FG % 1st Half:         11-43         25.6%         2nd half:         19-30         63.3%         Game:         30-73         41.1%         Deadball           3FG % 1st Half:         2-11         18.2%         2nd half:         61.1         54.5%         Game:         8-22         36.4%         Rebounds           FT % 1st Half:         9-16         56.3%         2nd half:         7-10         70.0%         Game:         16-26         61.5%         4           Officials:         Gregory Nixon, Larry Spaulding, Glen Mayberry         Technical fouls: UCLA-Okwarabize, Ikenna. California-Lee, Marcus.         Marcus.	34	Anticevich, Grant		1-4	0-1	0-0	1	0	1	0	2	0	0	0	0	3
FG % 1st Half:         11-43         25.6%         2nd half:         19-30         63.3%         Game:         30-73         41.1%         Deadhall           3FG % 1st Half:         2-11         18.2%         2nd half:         6-11         54.5%         Game:         8-22         36.4%         Rebounds           FT % 1st Half:         9-16         56.3%         2nd half:         7-10         70.0%         Game:         16-26         61.5%         4           Officials:         Grups Nixon, Larry Spaulding, Glen Maybery         Technical fouls:         UCLA-Okwarabizle, Ikenna. California-Lee, Marcus.         4							1	1	2				1			
3FG % 1st Half:         2-11         18.2%         2nd half:         6-11         54.5%         Game:         8-22         36.4%         Rebounds           FT % 1st Half:         9-16         56.3%         2nd half:         7-10         70.0%         Game:         16-26         61.5%         4           Officials:         Gregory Nixon, Larry Spaulding, Glen Maybery         Technical fouls:         UCLA-Okwarabize, Ikenna. California-Lee, Marcus.         For the state of the state		Totals		30-73	8-22	16-26	21	19	40	26	84	15	11	2	5	200
Attendance: 8888	3FC FT Offic	6 % 1st Half: 2-11 18.2% 7 % 1st Half: 9-16 56.3% cials: Gregory Nixon, Larry S	2nd 2nd pauld	l half: 6- l half: 7- ing, Glen	11 54.5 10 70.0 Mayberry	6% Gan 1% Gan	ne: 8 ne: 1	3-22	36	.4%						
	Atte	ndance: 8888														
Score by periods 1st 2nd Total In Off 2nd Fast								Point	te							Bench

#### UCLA 33 51 84 California

Last FG - UCLA 2nd-00:35, CAL 2nd-00:12. Largest lead - UCLA by 26 2nd-01:24, CAL by 2 1st-19:06. UCLA led for 38:59. CAL led for 00:07. Game was tied for 00:54.

Points UCLA CAL	In Paint 28 42	Off T/O 17 13	2nd Chance 17 22	Fast Break 17 4	Bench 27 5
			- 0 times ged - 1 tii		

Score tied - 1 time. Lead changed - 3 times.

### **GAME 17: WASHINGTON 66, CALIFORNIA 56**

### Jan. 11, 2018 -- Seattle, Wash.

La	lifornia 56 • 7-10, 1-3		Total	3-Ptr		Re	ooun	de							
##	Plaver			FG-FGA	FT-FTA		Def		PF	TP	А	то	Blk	Stl	Min
0	Sueing, Justice	f	11-16	4-5	1-2	3	5	8	1	27	0	4	0	2	37
4	Lee, Marcus	f	4-5	0-0	0-0	1	1	2	4	8	1	1	Ő	2	17
1	McNeill, Darius	q	4-11	1-6	0-1	1	0	1	2	9	1	4	0	0	40
)2	Harris-Dyson, Juhwan	q	2-10	0-1	2-7	2	5	7	3	6	3	3	1	5	30
4	Coleman, Don	q	0-4	0-1	4-7	1	1	2	- 5	4	2	1	0	2	14
12	McCullough, Austin	3	0-0	0-0	0-0	0	0	0	1	0	0	0	0	0	9
1	Hamilton, Nick		0-0	0-0	0-0	Õ	1	1	1	Ō	Ō	2	Ō	Ō	14
22	Okoroh, Kingsley		1-5	0-0	0-0	0	3	3	3	2	1	2	1	0	27
25	Winston, Deschon		0-1	0-1	0-0	0	1	1	0	0	1	0	0	0	8
4	Anticevich, Grant		0-0	0-0	0-0	0	1	1	0	0	0	1	0	0	3
	Team					2	0	2							
	Totals		22-52	5-14	7-17	10	18	28	20	56	9	18	2	11	199
FG FT	6 % 1st Half: 11-26       42.3%         6 % 1st Half: 2-7       28.6%         7 % 1st Half: 0-2       0.0%         ashington 66 • 13-4, 3	2nc 2nc	i half: 11 i half: 3 i half: 7-	-7 42.9	9% Gan	ne:	22-52 5-14 7-17	35	.3% .7% .2%						Deadba eboun 7,1
			Total	3-Ptr		Re	ooun	ds							
#	Player		FG-FGA	FG-FGA	FT-FTA	Off	Def	Tot	PF	TP	А	то	Blk	Stl	Min
5	Dickerson, Noah	f	4-7	0-0	4-4	3	3	6	3	12	0	2	0	0	22
3	Timmins, Sam	f	0-0	0-0	0-2	1	5	6	2	0	0	2	1	0	25
1	Crisp, David	g	3-9	2-4	2-2	1	2	3	2	10	3	3	0	1	34
4	Thybulle, Matisse	q	2-5	1-4	1-2	0	2	2	4	6	3	3	2	2	24
5	Nowell, Jaylen	q	6-9	2-3	6-8	0	5	5	3	20	2	6	0	2	33
1	Carter, Nahziah		4-6	2-3	0-0	0	1	1	2	10	1	1	0	0	14
3	Wright, Hameir		1-3	0-1	0-1	0	4	4	1	2	4	2	1	1	23
4	Carter III, Michael		1-4	1-3	0-0	0	1	1	0	3	1	1	1	1	16
2	Green, Dominic		1-1	1-1	0-0	0	0	0	0	3	0	0	0	0	6
3	Johnson, Carlos		0-0	0-0	0-0	0	0	0	0	0	0	0	0	0	3
	Team					0	0	0						_	
FG FT	Totals           6 % 1st Half:         10-24         41.7%           9 % 1st Half:         5-13         38.5%           7 % 1st Half:         3-6         50.0%           cials:         Mike Reed, Deron White, nical fouls:         Collfornia-Colema	2nd 2nd Tor	i half: 10 n Nally	-6 66.7 -13 76.9	7% Gar 9% Gar	ne:	23 2-44 9-19 13-19	50 47	.4%	66	14	20	5		200 Deadba eboun 4
tte Sco	ndance: 5804 re by periods 1	st	2nd To	otal	, nei		Point		In Paint	OI T/		2nd	Fa e Bre		Ponch
		24		56			CAL	S	Paint 32	T/ 2		nanc. 10	e Bre		Bench 2
Nas	shington	28	38 6	56			UW		16	2		13			18
arg	FG - CAL 2nd-00:19, UW 2nd-02 est lead - CAL by 3 1st-17:27, UV led for 05:14. UW led for 29:30.	V by								core ti ad ch					

### GAME 19: ARIZONA 79, CALIFORNIA 58 Jan. 17, 2018 -- Berkeley, Calif.

#### Arizona 79 • 15-4,5-1 Pac-12

AII	2011a 7 9 • 13-4,5-1 Pa														
			Total	3-Ptr			ooun	ids _							
##	Player		FG-FGA	FG-FGA	FT-FTA	Off	Def	Tot	PF	TP	Α	TO	Blk	Stl	Min
13	Ayton, Deandre	f	9-11	0-0	2-5	2	9	11	3	20	1	2	2	1	31
14	Ristic, Dusan	с	5-9	0-0	0-1	2	3	5	1	10	1	3	0	0	26
0	Jackson-Cartwright,P	g	5-7	4-6	0-1	0	2	2	4	14	6	3	1	0	29
3	Smith, Dylan	g	5-5	4-4	0-0	1	3	4	4	14	3	2	1	1	27
35	Trier, Allonzo	g	5-10	2-6	3-4	0	1	1	0	15	4	3	0	0	33
11	Lee, Ira		0-0	0-0	0-0	2	2	4	5	0	1	1	0	0	9
23	Barcello, Alex		0-1	0-0	0-0	0	0	0	0	0	0	0	0	0	3
24	Akot, Emmanuel		1-2	1-1	0-0	1	0	1	2	3	2	3	0	1	15
25	Pinder, Keanu		1-1	0-0	0-0	1	4	5	4	2	0	1	0	0	11
5	Randolph, Brandon		0-4	0-2	1-2	1	0	1	1	1	2	1	0	0	16
	Team					1	1	2				2			
	Totals		31-50	11-19	6-13	11	25	36	24	79	20	21	4	3	200
3FG	% 1st Half: 14-20 70.0% % 1st Half: 7-10 70.0%	2nd		-9 44.4	% Gan	ne: 3 ne: 1	1-19	57	.0% .9%						Deadba ebounc 3
ET	% 1st Half: 1-5 20.0%	2nd	l half: 5	-8 62.5	6% Gan	ne:	6-13	46	.2%						2

#### California 58 • 7-12,1-5 Pac-12

			Total	3-Ptr		Ret	oun	ds							
##	Player		FG-FGA	FG-FGA	FT-FTA	Off	Def	Tot	PF	TP	А	то	Blk	Stl	Min
10	Sueing, Justice	f	6-17	0-6	7-14	3	6	9	1	19	1	1	1	2	37
24	Lee, Marcus	f	2-7	0-0	0-0	0	2	2	3	4	1	2	2	3	31
1	McNeill, Darius	g	1-5	1-4	0-0	0	0	0	3	3	1	3	0	2	31
14	Coleman, Don	g	3-13	0-2	5-6	0	0	0	3	11	1	3	0	3	32
2	Harris-Dyson, Juhwan	g	0-1	0-0	5-6	2	1	3	2	5	0	3	0	3	21
15	Davis, Roman		0-0	0-0	0-0	0	1	1	0	0	0	0	0	0	3
21	Hamilton, Nick		0-0	0-0	0-0	0	0	0	1	0	0	0	0	0	6
22	Okoroh, Kingsley		3-4	0-0	4-4	2	1	3	4	10	2	0	2	1	28
25	Winston, Deschon		3-4	0-1	0-0	1	1	2	2	6	1	1	0	0	11
	Team					2	0	2				1			
	Totals		18-51	1-13	21-30	10	12	22	19	58	7	14	5	14	200
3FG FT Offic Tech	% 1st Half:         10-29         34.5%           % 1st Half:         1-9         11.1%           % 1st Half:         5-6         83.3%           ials:         Tom O'Neill, Marques Peinical fouls:         Arizona-Ayton, Dondance:	2nd 2nd ettigr	l half: 0 l half: 16 ew, Scott		)% Gan 7% Gan	ne: 2	1-13	7	.3% .7% .0%						Deadbai Lebounc 7
Sco	re by periods	1 et	2nd To	atal					In	Of	f	2nd	F	act	

#### Score by pe 36 43 79 26 32 58 Off 2nd Fast T/O Chance Break Bench 10 9 5 6 17 12 6 16 Paint 28 30 Arizona ARIZ California Last FG - ARIZ 2nd-00:14, CAL 2nd-01:17. Largest lead - ARIZ by 26 2nd-04:05, CAL by 6 1st-18:19. ARIZ led for 30:45. CAL led for 08:42. Game was tied for 00:33 Score tied - 0 times. Lead changed - 5 times.

### GAME 18: WASHINGTON STATE 78, CALIFORNIA 53 Jan. 13, 2018 -- Pullman, Wash.

	Player		Total FG-FGA	3-Ptr FG-FGA	ET-ETA		oun		PF	ΤР	А	то	BIL	Stl	Min
## 10		F	6-16	2-9	0-0	3	5	8	5	14	2	5	1	4	36
24		F	3-10	0-0	0-0	4	3	7	2	6	0	1	0	2	26
24 1	McNeill, Darius	- 1	3-13	2-9	0-0	1	5	6	1	8	1	0	0	1	36
1 14	Coleman, Don		3-8	0-1	4-4	1	0	1	2	10	2	2	0	0	32
2	Harris-Dyson, Juhwan		4-11	0-2	2-4	7	4	11	1	10	1	3	0	1	25
2 12	McCullough, Austin	1	0-0	0-2	0-0	0	0	0	1	0	0	1	0	0	1
12	Davis, Roman		0-0	0-0	0-0	0	1	1	1	0	0	0	0	0	5
	Hamilton, Nick		2-4	0-0	1-1	1	2	3	2	5	0	1	0	1	19
21			0-1	0-0	0-0	0	2	0	0	0	0	0	0	0	7
22	Okoroh, Kingsley Winston, Deschon		0-1	0-0	0-0	0	0	0	1	0	0	0	0	0	6
25			0-2	0-2		0	0	0	0	0	0	0	0	0	4
34	Anticevich, Grant				0-0										
42	Welle, Cole		0-0	0-0	0-0	0	0	0	0	0	0	0	0	0	3
	Team Totals	+	21-66	4-24	7-9	2 19	21	40	16	53	6	14	1	9	200
	% 1st Half: 2-3 66.7% 2r			-6 83.3	% Gan	ne:	7-9	77	.8%						1
			Total	3-Ptr		Reb	oun	ds							
	Plaver		FG-FGA	FG-FGA	FT-FTA	Off	Def	Tot	PF	TP	А	то	Blk	Stl	Mir
03		F	11-17	10-13	2-3	0	5	5	1	34	1	2	0	0	36
40		F	3-5	1-3	0-0	1	6	7	Ō	7	6	1	0	0	26
		F	5-9	0-0	0-1	1	5	6	2	10	9	1	2	1	36
43															
			2-5	1-4	0-0	0	0	0	3	5	1	2	0	1	29
04	Daniels, Viont'e	3												1	
43 04 22 01	Daniels, Viont'e g	3	2-5 5-11 0-0	1-4 2-6 0-0	0-0 2-2 0-0	0 0	03	030	3 1 0	14	1 3 0	2 4 0	0	1 3 0	37
04 22 01	Daniels, Viont'e g Flynn, Malachi g Ergas, Jamar	3	5-11	2-6	2-2	0	3	3	1	14 0	3	4	0	3	37
04 22 01 05	Daniels,Viont'e g Flynn,Malachi g Ergas,Jamar Acquaah,Milan	3	5-11 0-0	2-6 0-0	2-2 0-0	0	3 0	3	1	14 0 3	3	4	0	3 0	29 37 1 12 2
04 22 01 05 12	Daniels, Viont'e g Flynn, Malachi g Ergas, Jamar Acquaah, Milan Shpreyregin, Steven	3	5-11 0-0 1-1	2-6 0-0 0-0	2-2 0-0 1-1	0 0 0	3 0 0	3 0 0	1 0 2	14 0	3 0 1	4 0 3	0 0 0	3 0 0	37 1 12
04 22 01 05 12 13	Daniels,Viont'e g Flynn,Malachi g Ergas,Jamar Acquaah,Milan	3	5-11 0-0 1-1 0-0	2-6 0-0 0-0 0-0	2-2 0-0 1-1 0-0	0 0 0 0	3 0 0 0	3 0 0 0	1 0 2 0	14 0 3 0	3 0 1 0	4 0 3 0	0 0 0 0 0	3 0 0	37 1 12 2 7
04 22 01 05 12 13 25	Daniels, Viont'e g Flynn, Malachi g Ergas, Jamar Acquah, Milan Shpreyregin, Steven Pollard, Jeff Chidom, Arinze	3	5-11 0-0 1-1 0-0 1-1	2-6 0-0 0-0 0-0 0-0	2-2 0-0 1-1 0-0 0-0	0 0 0 0 0 0 0	3 0 0 0 3	3 0 0 0 3	1 0 2 0 1	14 0 3 0 2 0	3 0 1 0 0	4 0 3 0 1	000000000000000000000000000000000000000	3 0 0 0 0	37 1 12 2
04 22 01 05 12 13 25 32	Daniels, Viont'e g Flynn, Malachi g Ergas, Jamar Acquaah, Milan Shpreyregin, Steven Pollard, Jeff Chidom, Arinze Cooper, Davante	3	5-11 0-0 1-1 0-0 1-1 0-0	2-6 0-0 0-0 0-0 0-0 0-0	2-2 0-0 1-1 0-0 0-0 0-0	0 0 0 0 0 0 0 0 0 0	3 0 0 0 3 1	3 0 0 0 3 1	1 0 2 0 1 0	14 0 3 0 2	3 0 1 0 0 0	4 0 3 0 1 0	0 0 0 0 0	3 0 0 0	37 1 12 2 7 1 0+
04 22 01 05 12 13 25 32	Daniels, Viont'e g Flynn, Malachi g Ergas, Jamar Acquah, Milan Shpreyregin, Steven Pollard, Jeff Chidom, Arinze	3	5-11 0-0 1-1 0-0 1-1 0-0 0-0	2-6 0-0 0-0 0-0 0-0 0-0 0-0 0-0	2-2 0-0 1-1 0-0 0-0 0-0 0-0		3 0 0 3 1 0	3 0 0 3 1 0	1 0 2 0 1 0 0	14 0 3 0 2 0 0	3 0 1 0 0 0 0 0	4 0 3 0 1 0 0	000000000000000000000000000000000000000	3 0 0 0 0 0	37 12 12 7 1 12 7 1 1 0+
04 22 01 05 12 13 25 32	Daniels, Viont'e g Flynn, Malachi g Ergas, Jamar Acquaah, Milan Shpreyregin, Steven Pollard, Jeff Chidom, Arinze Cooper, Davante Skaggs, Carter	3	5-11 0-0 1-1 0-0 1-1 0-0 0-0	2-6 0-0 0-0 0-0 0-0 0-0 0-0 0-0	2-2 0-0 1-1 0-0 0-0 0-0 0-0		3 0 0 3 1 0 0	3 0 0 3 1 0 0	1 0 2 0 1 0 0 1	14 0 3 0 2 0 0	3 0 1 0 0 0 0 1	4 0 3 0 1 0 0 0 0	000000000000000000000000000000000000000	3 0 0 0 0 0	3 1 0+ 1
04 22 01 05 12 13 25 32 35 FG 3FG FT	Daniels, Viont'e g Flynn, Malachi g Ergas, Jamar Acquaah, Milan S Shpreyregin, Steven Pollard, Jeff Chidom, Arinze Cooper, Davante Skaggs, Carter Team Totals 1% ist Half: 11-26 42.3% 27 1% ist Half: 5-14 35.7% 27	a a a a a a a a a a a	5-11 0-0 1-1 0-0 1-1 0-0 0-0 1-2 29-51 half: 18 half: 10 half: 2	2-6 0-0 0-0 0-0 0-0 0-0 1-2 15-28	2-2 0-0 1-1 0-0 0-0 0-0 0-0 0-0 5-7 % Gam % Gam	0 0 0 0 0 0 0 1 3 ne: 2 ne: 1	3 0 0 3 1 0 3 26 9-51	3 0 0 3 1 0 4 29 56 53	1 0 2 0 1 0 0 1 1 1 1 .9%	14 0 3 0 2 0 0 3	3 0 1 0 0 0 0 1	4 0 3 0 1 0 0 0 0 1	000000000000000000000000000000000000000	3 0 0 0 0 0 0 5	37 1 12 2 7 1 0+ 13 200
04 22 01 05 12 13 25 32 35 3FG 3FG 5FG 7FG 7FG 7FG	Daniels, Viont'e g Flynn, Malachi g Ergas, Jamar Acquaah, Milan Shpreyregin, Steven Pollard, Jeff Chidom, Arinze Cooper, Davante Skaggs, Carter Team Totals 11-26 42.3% 27 % 1st Half: 13-4 75.0% 27 ialals: Randy McCall, Tony Padilla, Inical fouls: California-None. Wat ndance: 3178	nd nd	5-11 0-0 1-1 0-0 1-1 0-0 1-2 29-51 half: 18 half: 10 half: 2 cen Ditty ington St	2-6 0-0 0-0 0-0 0-0 0-0 1-2 15-28 15-28 -25 72.0 -14 71.4 -3 66.7 ate-None	2-2 0-0 1-1 0-0 0-0 0-0 0-0 0-0 0-0 5-7 % Gan % Gan	0 0 0 0 0 0 0 1 3 ne: 2 ne: 1	3 0 0 3 1 0 3 26 9-51 5-28	3 0 0 3 1 0 4 29 56 53	1 0 2 0 1 0 0 1 1 .9% .6%	14 0 3 0 2 0 0 3	3 0 1 0 0 0 0 1 22	4 0 3 0 1 0 0 0 0 1	0 0 0 0 0 0 0 0 0 0 2	3 0 0 0 0 0 0 5	37 1 12 2 7 1 0+ 13 200
04 22 01 05 12 13 25 32 35 3FG 3FG 7 7 0ffic 7 Coffic 7 8 Co	Daniels, Viont'e g Flynn, Malachi g Ergas, Jamar Acquaah, Milan Shpreyregin, Steven Pollard, Jeff Chidom, Arinze Cooper, Davante Skaggs, Carter Totals % 1st Half: 11-26 42.3% 2r % 1st Half: 11-26 42.3% 2r % 1st Half: 5-14 35.7% 2r % 1st Half: 5-14 35.7% 2r % 1st Half: 5-14 35.7% 2r % 1st Half: 3-4 75.0% 2r % 1st Half: 3-6 75.0% 2r % 1st Half: 3-7 75.0% 2r % 1st Half: 3	nd nd sh	5-11 0-0 1-1 0-0 1-1 0-0 0-0 1-2 29-51 half: 18 half: 10 half: 2 ington St 200 T T	2-6 0-0 0-0 0-0 0-0 0-0 1-2 15-28 -25 72.0 -14 71.4 -3 66.7	2-2 0-0 1-1 0-0 0-0 0-0 0-0 0-0 0-0 5-7 % Gan % Gan	0 0 0 0 0 0 0 1 3 ne: 2 ne: 1	3 0 0 3 1 0 0 3 26 9-51 5-28 5-7	3 0 0 3 1 0 0 4 29 53 71	1 0 2 0 1 0 0 1 1 11 .9% .6% .4%	14 0 3 0 2 0 0 3 78	3 0 1 0 0 0 0 1 22	4 0 3 0 1 0 0 0 0 1 15	0 0 0 0 0 0 0 0 0 0 0 0 0 0 0 0 0 0 0	3 0 0 0 0 0 0 0 0 0 0 0 0 0 0 0 0 0 0 0	377 1 122 27 1 0+ 13 2000 Deadbbr 0,1
04 22 01 05 12 13 25 32 35 37 37 37 37 37 37 37 37 0 7 fi 0 7 fi 0 7 6 7 7 0 7 7 0 7 7 0 7 7 0 7 7 7 7 7	Daniels, Viont'e g Flynn, Malachi g Flynn, Malachi g Ergas, Jamar Acquaah, Milan S Shreyregin, Steven Pollard, Jeff Chidom, Arinze Cooper, Davante Skaggs, Carter Team Totals % 1st Half: 11-26 42.3% 2r % 1st Half: 13-4 75.0% 2r % 1st Half: 24 75.0% 2r % 1st Half: 25 75.0% 2r %	nd nd sh	5-11 0-0 1-1 0-0 1-1 0-0 0-0 1-2 29-51 half: 18 half: 10 half: 2 cen Ditty ington St 228	2-6 0-0 0-0 0-0 0-0 0-0 1-2 15-28 -25 72.0 -14 71.4 -3 66.7 ate-None	2-2 0-0 1-1 0-0 0-0 0-0 0-0 0-0 0-0 5-7 % Gan % Gan	0 0 0 0 0 0 0 1 3 ne: 2 ne: 1	3 0 0 3 1 0 0 3 26 9-51 5-28 5-7	3 0 0 3 1 0 0 4 29 553 71	1 0 2 0 1 0 0 1 1 1 1 .9% .6% .4%	14 0 3 0 2 0 0 3 78	3 0 1 0 0 0 0 0 1 22	4 0 3 0 1 0 0 0 0 1 15	0 0 0 0 0 0 0 0 0 0 0 0 0 0 0 0 0 0 0	3 0 0 0 0 0 0 0 0 0 0 0 0 0 0 0 0 0 0 0	37 1 12 2 2 7 1 1 0+ 13 200 0 200 0 200 0 0,1

#### GAME 20: ARIZONA STATE 81, CALIFORNIA 73 Jan. 20, 2018 -- Berkeley, Calif.

#### Arizona St. 81 • 15-4,3-4 Pac-12 Total 3-Ptr Rebounds FG-FGA FG-FGA FT-FTA Off Def Tot PF TΡ A TO Blk Stl Min ## Player 10 Shibel, Vitaliy 23 White, Romello 0 1 0 0 3-3 2-2 0-0 0 1 3 8 6 0 1 14 3 4 5 0 1 0 1 1 2-5 0-0 2-2 3 4 21 f 35 32 25 18 0 11 Holder, Tra Evans II, Shannon 4-11 1-4 2-4 4-5 2-2 0 0 3 3 3 3 13 10 4 5 2 3 0 1 2 1 0 2 2 0 0 0 0 2 2 0 0 3-8 g 0-0 3-4 Justice, Kodi Martin, Remy 1-6 4-7 3 13 44 1-5 0 1 1 1 0 0 0 g 1 2-2 0 1 0-0 14 Lawrence, Kimani 3-4 1-1 1 1 2 1 7 11 5-9 4-8 2-4 0-0 0-0 1-2 11 7 12 9 25 19 3 Mitchell, Mickey 2 3 9 4 2 5 1 0 0 Lake, De'Quon 35 Team Totals 29-61 10-21 13-16 39 19 200 30 81 15 12 FG % 1st Half: 16-35 45.7% 2nd half: 13-26 50.0% 3FG % 1st Half: 2-8 25.0% 2nd half: 8-13 61.5% FT % 1st Half: 7-10 70.0% 2nd half: 6-6 100.0 Game: 29-61 47.5% Game: 10-21 47.6% Game: 13-16 81.3% Deadball Rebounds 3 California 73 • 7-13,1-6 Pac-12 Total 3-Ptr Rehounds A TO Blk Stl Min 3 1 0 1 28 3 2 3 0 38 FG-FGA FG-FGA FT-FTA Off Def Tot PF TP Player ## 4-11 10 Sueing, Justice 24 Lee, Marcus 1-4 0-0 3-3 3-10 3 12 2 23 0 2 5 0 3 2 2 0 0 10-13 6 8 f 0-0 2-3 2-4 2-2 Okoroh, Kingsley McNeill, Darius 1-4 5-13 0-0 4-9 0 1 2 1 3 2 1 4 4 4 2 16 26 38 22 4 3 5 2 0 1 0 1 2 2 0 1 1 0 1 2 0 1 q 10 10 Harris-Dyson, Juhwan Coleman, Don 4-6 0-0 1 1 26 4-11 0-2 1 3 29 14 15 21 Davis, Roman Hamilton, Nick 0-1 0-1 0-0 0-1 0-0 0-0 1 1 0 0 0 0 0 0 0 0 0 0 4 8 0

#### 0 0 0 0 25 Winston, Deschon 0-0 0-0 0-0 1 Team 3 200 28-60 5-16 12-22 30 20 73 13 Totals 23 9 FG % 1st Half: 12-31 38.7% 2nd half: 16-29 55.2% 3FG % 1st Half: 2-9 22.2% 2nd half: 3-7 42.9% FT % 1st Half: 4-7 57.1% 2nd half: 8-15 53.3% Game: 28-60 46.7% Game: 5-16 31.3% Game: 12-22 54.5% Deadball Rebounds 5 Officials: Dick Cartmell, Deldre Carr, Kelly Pfeifer Technical fouls: Arizona St.-White, Romello. California-Lee, Marcus Attendance: 8107

3

by periods	1st	2nd	Total		In	Off	2nd	Fast	
ona St.	41	40	81	Points	Paint	T/0	Chance	Break	
fornia	30	43	73	ASU CAL	32 44	10 9	9 7	15	
t FG - ASU 2nd-01:29, CAL gest lead - ASU by 16 1st-0 J led for 31:45. CAL led for	03:40, CAL	by 3 1					- 1 time. ged - 3 ti		

## GAME 21: UCLA 70, CALIFORNIA 57

Jan.	25,	2019	L	OS A	ngele	s, c	allt.	
					-			

Cal	lifornia 57 • 7-14, 1-7														
			Total	3-Ptr			boun								
##	Player		FG-FGA	FG-FGA	FT-FTA	Off	Def	Tot		TP		то	Blk	Stl	Min
10	Sueing, Justice	f	8-17	4-9	4-7	2	6	8	2	24	2	4	0	0	39
24	Lee, Marcus	f	6-12	0-0	1-1	5	3	8	3	13	1	1	0	0	30
22	Okoroh, Kingsley	с	1-6	0-0	1-3	8	6	14	5	3	1	1	0	0	34
01	McNeill, Darius	q	2-16	0-6	3-4	0	2	2	3	7	5	3	0	1	39
02	Harris-Dyson, Juhwan	q	3-4	0-0	0-1	3	1	4	3	6	0	2	0	1	22
15	Davis, Roman	-	0-1	0-0	0-0	0	1	1	0	0	1	1	0	0	2
21	Hamilton, Nick		2-6	0-1	0-0	1	2	3	4	4	1	2	0	2	30
25	Winston, Deschon		0-0	0-0	0-0	0	1	1	1	0	0	1	0	0	2
42	Welle, Cole		0-0	0-0	0-0	0	0	0	1	0	0	0	0	0	2
	Team					0	0	0							
	Totals		22-62	4-16	9-16	19	22	41	22	57	11	15	0	4	200
3FG FT	6 % 1st Half: 2-8 25.0% 2 % 1st Half: 5-7 71.4% 2	2nd	half: 2	-30 33.3 -8 25.0 -9 44.4	0% Gan	ne: 2 ne: ne:	4-16	25	.5% .0% .3%						Deadbal ebound 3
UC	LA 70 • 14-7, 5-4														
			Total	3-Ptr			boun								
##	Player		FG-FGA		FT-FTA	Off				TP	Α				Min
40	Welsh, Thomas	с	3-10	1-5	0-0	0	5	5	1	7	1	0	1	1	26
03	Holiday, Aaron	g	5-8	2-3	9-10	0	4	4	2	21	6	3	0	1	40
04	Hands, Jaylen	g	4-12	0-3	6-8	4	2	6	3	14	1	1	0	0	32
13	Wilkes, Kris	g	2-8	1-5	5-6	2	5	7	4	10	2	1	0	0	22
23	Ali, Prince	g	1-3	1-2	2-2	0	5	5	3	5	2	0	0	1	23
00	Olesinski, Alex		0-0	0-0	2-4	2	1	3	1	2	0	1	0	1	16
05	Smith, Chris		4-5	0-1	1-1	0	0	0	0	9	1	2	0	2	14
14	Goloman, Gyorgy		1-2	0-1	0-1	1	3	4	3	2	3	2	1	1	27
	Team					0	0	0				1			
	Totals		20-48	5-20	25-32	9	25	34	17	70	16	11	2	7	200
3FG	6 % 1st Half: 2-9 22.2% 2	2nd	half: 3-	23 34.8 11 27.3 -14 92.9	3% Gan	ne: 2 ne: ne: 2	5-20	25	.0%						Deadbal Bebound 4
Tech	cials: Verne Harris, Larry Spaulo nnical fouls: California-None. UC ndance: 8028			nipper											
чисе	nuance: ouzo														
	re by periods 1s			otal					In	0		2nd		ast	
	fornia 31	- +		57			Point CAL	ts	Paint 32	T/ 1		hance 20		eak 4	Bench 4
UCL	A 38	3	32 7	70			UCLA	4	24	1		6		4	13
Large	FG - CAL 2nd-00:05, UCLA 2nd-00 est lead - CAL by 13 1st-09:50, UC led for 13:48. UCLA led for 21:36.	LA	by 15 2nd		36.						ied - i nange				

### GAME 23: OREGON 66, CALIFORNIA 53 Feb. 1, 2018 -- Berkeley, Calif.

#### Oregon 66 • 15-7,5-4 Pac-12

			Total	3-Ptr		Rel	oour	ds							
##	Player		FG-FGA	FG-FGA	FT-FTA	Off	Def	Tot	PF	TP	Α	то	Blk	Stl	Min
0	Brown, Troy	f	5-6	2-2	4-8	1	4	5	4	16	3	3	1	3	34
1	Wooten, Kenny	f	1-3	0-0	1-4	0	1	1	2	3	0	1	3	0	14
22	McIntosh, Mikyle	f	2-7	0-2	9-9	1	10	11	4	13	3	1	0	1	33
3	Pritchard, Payton	g	2-7	1-4	0-0	1	5	6	3	5	4	3	0	4	33
5	Brown, Elijah	g	6-8	3-4	0-0	0	3	3	1	15	1	4	0	1	28
10	Bailey Jr., Victor		3-4	2-3	1-2	0	1	1	0	9	0	2	0	0	20
11	Smith, Keith		0-0	0-0	0-0	1	0	1	0	0	2	1	0	0	7
13	White, Paul		2-3	0-0	1-2	0	1	1	3	5	1	1	1	1	27
24	Kigab, Abu		0-0	0-0	0-0	0	0	0	0	0	0	0	0	0	4
	Team					0	2	2				1			
	Totals		21-38	8-15	16-25	4	27	31	17	66	14	17	5	10	200
3FC FT	6 % 1st Half: 12-19 63.2% 6 % 1st Half: 5-9 55.6% 7 % 1st Half: 5-11 45.5% Ilifornia 53 ● 7-16,1-9	2nd 2nd	i half: 3 i half: 11	-19 47.4 -6 50.0 -14 78.6	% Gan	ne: 2 ne: ne: 1	8-15	53	.3% .3% .0%						Deadball Sebounds 5
			Total	3-Ptr		Rel	oour	ds							

##	Player		FG-FGA	FG-FGA	FT-FTA	Off	Def	Tot	PF	TP	А	то	Blk	Stl	Min
10	Sueing, Justice	f	4-10	2-6	2-2	2	1	3	3	12	2	1	0	0	28
24	Lee, Marcus	f	2-7	0-0	1-2	3	2	5	5	5	0	3	0	0	23
22	Okoroh, Kingsley	с	2-5	0-0	1-1	2	6	8	5	5	0	2	2	0	21
1	McNeill, Darius	g	3-16	0-8	0-0	0	1	1	1	6	5	2	0	2	39
2	Harris-Dyson, Juhwan	q	2-4	0-0	0-1	1	1	2	1	4	1	3	0	1	21
14	Coleman, Don		5-11	2-3	4-8	3	2	5	2	16	1	1	0	2	34
15	Davis, Roman		1-2	0-0	0-2	0	1	1	1	2	0	1	0	0	10
21	Hamilton, Nick		0-2	0-0	0-0	1	3	4	1	0	0	1	0	1	14
42	Welle, Cole		1-3	0-0	1-4	5	0	5	3	3	0	0	0	0	10
	Team					2	0	2				2			
	Totals		20-60	4-17	9-20	19	17	36	22	53	9	16	2	6	200
3FG F1	6 % 1st Half: 11-28 39.3% 6 % 1st Half: 2-7 28.6% 7 % 1st Half: 2-8 25.0%	2nc 2nc	i half: 2- i half: 7-	·32 28.1 ·10 20.0 ·12 58.3	% Gan	ne: 2 ne: ne:	4-17	23	.3% .5% .0%						Deadball ebounds 5
Offic	cials: Chris Rastatter, Deldre (	Carr,	Glen May	berry											

Technical fouls: Oregon-None. California-None. Attendance: 7531

Score by periods	1st	2nd	Total		In	Off	2nd	Fast	
Oregon	34	32	66	Points	Paint	T/O	Chance	Break	
California	26	27	53	ORE CAL	22 28	11 14	6 7	6 8	14 21
Last FG - ORE 2nd-00:30, CAL Largest lead - ORE by 15 1st-0							- 0 times ged - 0 ti		

#### GAME 22: USC 77, CALIFORNIA 59 Jan. 28, 2018 -- Los Angeles, Calif.

		Jai	1. 28, 2	2018	Los Ar	ngelo	es, (	Cal	lif.						
Ca	lifornia 59 • 7-15, 1-8	3	Total	3-Ptr		Rob	ound	lc.							
##	Playor			FG-FGA	ET-ETA				PF	ΤР	А	то	Blk	Stl	Mi
10	Player Sueing, Justice	f	5-11	2-6	2-2	2	3	5	1	14	1	2	1	3	3
24	Lee, Marcus	f	10-14	0-0	3-4	4		12	4	23	1	5	2	1	3
24 22		r c	2-5	0-0	0-0	0	3	3	3	4	0	1	1	0	2
01	Okoroh, Kingsley McNeill, Darius		4-13	2-7	3-3	0	5	5	2	13	3	7	1	1	3
01	Harris-Dyson, Juhwan	g	0-4	0-1	1-2	0	õ	0	2	1	1	2	0	1	2
15	Davis, Roman	g	0-4	0-0	0-0	0	4	4	2	0	0	0	1	0	1
21	Hamilton, Nick		1-5	0-0	0-0	1	2	3	0	2	4	1	0	0	2
21 25			0-2	0-1	0-0	0	0	0	0	0	0	1	0	0	2
25 34	Winston, Deschon Anticevich, Grant		0-2	0-2	2-3	2	0	2	0	2	0	0	0	0	
34 42			0-0	0-0	0-0	2	0	2	0	0	0	0	1	0	
42	Welle, Cole Team		0-2	0-0	0-0	3	1	4	0	U	0	1	1	0	
	Totals		22-57	4-17	11-14			40	14	59	10	20	7	6	20
	Totals		22-57	4-17	11-14	114	20 .	101	14	55	10	20		0	201
3FG F1	6 % 1st Half: 11-23 47.8% 6 % 1st Half: 4-9 44.4% 6 % 1st Half: 3-4 75.0% 6 77 • 17-6, 8-2	2nd	half: 0	-34 32.4 -8 0.0 -10 80.0	0% Gan	ne: 2: ne: 4 ne: 1	-17	23.	.6% .5% .6%						Deadt ebou 0
00			Total	3-Ptr		Reb	ound	ls							
##	Player		FG-FGA	FG-FGA	FT-FTA	Off [	Def T	Tot	PF	TΡ	А	то	Blk	Stl	Mi
04	Metu, Chimezie	f	4-13	0-1	1-1	1	7	8	4	9	1	0	1	1	3
31	Rakocevic, Nick	f	3-3	0-0	0-0	1	2	3	3	6	0	1	2	1	2
00	Aaron, Shaqquan	q	3-7	0-2	0-0	Ō	1	1	1	6	0	4	1	2	19
11	McLaughlin, Jordan	g	3-7	1-2	2-2	2	3	5	0	9	10	4	0	3	3
30	Stewart, Elijah	g	4-9	4-8	4-4	1	2	3	2	16	1	0	1	0	2
01	Usher, Jordan		1-6	1-3	0-0	3	5	8	3	3	3	1	0	1	1
02	Mathews, Jonah		6-8	4-5	0-2	1	1	2	0	16	1	0	Ō	0	2
03	Henderson, Harrison		0-1	0-0	0-0	0	0	0	2	0	0	0	0	0	-
05	Thornton, Derryck		2-6	0-0	4-4	1	ŏ	1	1	8	1	Ő	ŏ	2	- 19
12	Fleming, Devin		1-1	0-0	0-0	Ō	1	1	Ō	2	Ō	Ő	Ő	0	
13	O'Bannon, Charles Jr		0-1	0-0	0-0	0	0	0	0	0	0	0	Ō	0	
21	Karis, Kurt		0-0	0-0	0-0	Ő	Ő	0	Ő	0	0	0	0	0	
34	Uyaelunmo, Victor		1-1	0-0	0-0	ŏ	1	1	õ	2	0	0	1	0	
	Team					1	1	2		_				-	
	Totals		28-63	10-21	11-13	11	24	35	16	77	17	10	6	10	20
F1 Offic Fech Atte	3 % 1st Half: 2-8 25.0% 6 % 1st Half: 7-8 87.5% cials: John Higgins, Eric Curry nnical fouls: California-None. indance: 6144	2nd , Kel	I half: 4 ly Pfeifer Metu, Chi	-13 61.5 -5 80.0 imezie.	i% Gan )% Gan	ne: 1	0-21 1-13	84.	.6% .6%	0		2nd		ast	0
		29		59			Points	5	Paint	T/	0 0	hanc			Benc
USC		31		77			CAL		37 34	1		11 4		7 16	4 31
Larg	FG - CAL 2nd-01:43, USC 2nd-0 est lead - CAL by 8 1st-11:28, U led for 10:14. USC led for 27:17	SC by	/ 22 2nd-0		9.				So	ore ti ad ch	ed - ange	2 tim d - 7			
eg	GAME 24	ן 7 P	Feb. 3, ac-12 Total	<b>2018</b>	Berk	eley	, Ca	ds							
Р	layer		FG-FGA	FG-FGA	FT-FTA	Off	Def	Tot	PF	T		ΑT	ΟВ	lk S	Stl
Ē	ubanks, Drew	f	3-6	0-0	7-10	1	7	8	3	13	3	0	3	3	0
	inkle, Tres	f	4-12	1-5	10-10	0	4	4	4	19	)	1	1	1	1
	erger, Seth	f	1-3	0-0	0-0	2	0	2	4	2	2	1	0	0	2
	hompson Jr, Stephen	9	9-13	3-5	3-4	1	3	4	4	24	1	1	2	0	2
	hompson, Ethan	9	4-11	1-4	1-3	2	1	3	4	10				0	0
	eichle, Zach	9	0-2	0-2	0-0	0	2	2	2	(				õ	1
	itacy, Ronnie		0-0	0-0	0-0	ŏ	0	0	1	Ċ				õ	0
	akocevic, Gligorije		1-1	0-0	0-1	0	1	1	4	2				1	0
	lanuel, Kendal		0-1	0-1	0-0	0	Ō	0	0	(				0	0
	one Ben		0-1	0-0	0-0	0	0	0	0	0				0	0

34	Kone, Ber	1 I			0-1	0-0	0-0	0	0	0	0	0	0	0	0	0	2
4	Hollins, Al	fred			0-1	0-0	0-0	0	0	0	3	0	0	0	1	0	4
	Team								4								
	Totals				22-51	5-17	21-28	12	22	34	29	70	11	11	6	6	200
3FG	6 % 1st Half: 6 % 1st Half: 7 % 1st Half:	2-8	25.0%	2nc	half:	3-9 33.3	3% Gan	ne: 2 ne: 2 ne: 2	5-17	29	.4%						Deadball ebounds 6

#### California 74 • 8-16,2-9 Pac-12

			Total	3-Ptr		Ret	ooun	ids							
##	Player		FG-FGA	FG-FGA	FT-FTA	Off	Def	Tot	PF	ΤР	Α	то	Blk	Stl	Min
10	Sueing, Justice	f	3-8	1-2	4-5	0	4	4	3	11	0	1	0	1	24
24	Lee, Marcus	f	5-10	0-0	4-5	3	4	7	3	14	1	1	2	1	37
22	Okoroh, Kingsley	с	1-7	0-0	12-14	7	5	12	5	14	1	0	5	0	36
1	McNeill, Darius	g	5-11	3-9	3-4	0	1	1	0	16	3	1	0	0	38
2	Harris-Dyson, Juhwan	l g	3-4	0-0	3-5	1	1	2	3	9	1	3	1	1	20
14	Coleman, Don		2-9	0-2	3-6	0	2	2	3	7	2	2	0	2	30
15	Davis, Roman		0-2	0-0	0-0	1	0	1	1	0	0	0	0	0	5
21	Hamilton, Nick		1-1	1-1	0-0	1	1	2	4	3	2	2	1	1	10
	Team					2	0	2							
	Totals		20-52	5-14	29-39	15	18	33	22	74	10	10	9	6	200
3FG	5 % 1st Half: 11-26 42.3% 5 % 1st Half: 2-6 33.3% 7 % 1st Half: 12-18 66.7%	6 2nd		-26 34.6 -8 37.5 '-21 81.0	% Gar	ne: 2 ne: 2 ne: 2	5-14	35	.5% .7% .4%						Deadball ebounds 5
Tech Atte	cials: Dick Cartmell, D.G. Ne nnical fouls: Oregon StNon ndance: 8581		ifornia-No	ne.											
	re by periods	1st		otal			Point		In	0		2nd		ast	
	gon St.	28		70			OSU		Paint 30	T/ 9		hanc 14		eak B	Bench 2
Cali	fornia	36	38 7	74			CAL		22	1		12		6	10
Larg	FG - OSU 2nd-00:06, CAL 2nd- est lead - OSU by 10 1st-13:38 led for 15:11. CAL led for 23:3	B, CAL	by 11 2nd-		4.					ore ti ad ch					

TWITTER: @CALMBBALL • INSTAGRAM: @CALMBBALL • FACEBOOK.COM/CALMBBALL

### GAME 25: COLORADO 68, CALIFORNIA 64 Feb. 7, 2018 -- Boulder, Colo.

California 64 • 8-17, 2-10P	ac-12												
	Total	3-Ptr			boun	ds							
## Player	FG-FGA	FG-FGA	FT-FTA	Off	Def	Tot	PF	TP	Α	то	Blk	Stl	Min
0 Sueing, Justice f	1-15	1-5	3-5	2	0	2	4	6	0	1	0	2	28
4 Lee, Marcus f	4-8	0-0	2-4	6	6	12	2	10	1	2	1	0	32
2 Okoroh, Kingsley c	5-7	0-0	2-3	4	2	6	3	12	0	1	0	1	29
1 McNeill, Darius q	3-11	2-6	4-4	0	3	3	3	12	2	1	0	3	37
2 Harris-Dyson, Juhwan g	4-6	0-1	1-2	0	0	0	5	9	0	1	0	1	22
4 Coleman, Don	3-9	2-4	0-0	1	0	1	2	8	0	3	0	1	23
5 Davis, Roman	2-2	0-0	2-2	2	3	5	3	6	0	2	0	0	15
1 Hamilton, Nick	0-2	0-0	1-2	0	2	2	2	1	0	2	0	1	11
2 Welle, Cole	0-0	0-0	0-0	0	1	1	0	0	0	0	0	1	3
Team				3	1	4							
Totals	22-60	5-16	15-22	18	18	36	24	64	3	13	1	10	200
3FG % 1st Half: 0-6 0.0% 2nd	d half: 5	-32 40.6 -10 50.0 -9 55.6	0% Gan	ne: 2 ne: 1 ne: 1	5-16	31	.3%						eadba eboun 5
	Total	3-Ptr		Reł	boun	ds							
# Player		FG-FGA	ET-ETA		Def		PF	TP	А	то	Blk	Stl	Min
	3-4	0-0	0-0	0	2	2	3	6	0	2	0	1	18
1 Bey, Tyler f 5 Walton, Dallas f	4-6	0-0	0-0	2	5	2	2	8	1	3	2	1	25
	1-3	0-0	2-3	1	0	1	- 2	4	1	1	2	1	15
1 Nikolic, Lazar g 4 King, George g	2-4	1-2	2-5	0	5	5	4	7	1	3	0	0	20
	3-7	0-1	11-14	3	3	6	0	17	5	3	0	1	34
9 Wright, McKinley g 0 Schwartz, D'Shawn	3-6	1-3	1-1	0	2	2	3	8	0	1	0	Ō	21
5 Brown, Deleon	1-3	0-2	2-3	1	1	2	2	4	0	2	1	0	19
5 Collier, Dominique	3-7	2-5	0-1	0	2	2	2	8	2	1	0	1	26
3 Siewert, Lucas	2-4	1-1	1-2	1	1	2	0	6	2	3	2	0	20
Team	2-4	1-1	1-2	2	1	2	0	0	2	5	2	0	22
Totals	22-44	5-16	19-29	10	22	32	19	68	12	19	5	5	200
FG % 1st Half: 9-21 42.9% 2n	' d half: 13		5% Gar	ne: 2 ne:	22-44	50					-	C	eadba
FT % 1st Half: 9-14 64.3% 2n ifficials: Mike Reed, Eric Curry, Larry	d half: 10 Spaulding		7% Gan	ne: 1	19-29	65	.5%						4
echnical fouls: California-Coleman, I ttendance: 6385													
Score by periods 1st		otal					In	Of		2nd		ast	
California 28	36 6	54			Point CAL	ts	Paint 30	T/0 14		Chanc 18		eak 4	Bench 15
Colorado 28	40 6	58			COL	С	24	12		9		4 6	26
ast FG - CAL 2nd-00:11, COLO 2nd-00:0 argest lead - CAL by 7 1st-05:57, COLO AL led for 17:35, COLO led for 19:53, G	by 7 2nd-1		20					core ti ead ch					

Largest lead - CAL by 7 1st-05:57, COLO by 7 2nd-16:19. CAL led for 17:35. COLO led for 19:53. Game was tied for 02:30.

### GAME 28: STANFORD 77, CALIFORNIA 73 Feb. 18, 2018 -- Berkeley, Calif.

## STANFORD 77 • 14-13,8-6 Pac-12

51			-ac-12												
			Total	3-Ptr		Reb	oun	ds							
##	Player		FG-FGA	FG-FGA	FT-FTA	Off	Def	Tot	PF	TP	Α	то	Blk	Stl	Min
0	Okpala, KZ	f	1-6	0-1	7-8	1	4	5	2	9	2	1	1	0	33
10	Humphrey, Michael	f	4-11	2-2	1-2	2	5	7	5	11	1	0	0	2	27
22	Travis, Reid	f	6-13	1-4	0-0	5	5	10	3	13	1	1	0	0	34
1	Davis, Daejon	g	7-10	1-2	7-9	2	5	7	5	22	5	7	0	2	33
11	Pickens, Dorian	g	6-10	2-4	3-4	1	3	4	0	17	1	2	0	0	38
13	Da Silva, Oscar		2-6	0-1	1-2	2	1	3	1	5	0	1	2	0	21
2	Cartwright, Robert		0-0	0-0	0-0	0	0	0	0	0	0	1	0	0	1
20	Sharma, Josh		0-1	0-0	0-0	1	2	3	2	0	0	0	3	0	7
33	Stanback, Trevor		0-0	0-0	0-0	0	0	0	0	0	1	1	0	0	2
4	White, Isaac		0-1	0-1	0-0	0	1	1	0	0	1	0	0	0	4
	Team					2	3	5				2			
	Totals		26-58	6-15	19-25	16	29	45	18	77	12	16	6	4	200
3FG	6 % 1st Half:         15-30         50.0%           6 % 1st Half:         5-10         50.0%           7 % 1st Half:         2-3         66.7%	2nc	i half: 11 I half: 1 I half: 17	-5 20.0	% Gan	ne: 2 ne: 0 ne: 1	5-15	40	.8% .0%						Deadba ebound 2

#### California 73 • 8-19,2-12 Pac-12

$\begin{array}{c c c c c c c c c c c c c c c c c c c $				Total	3-Ptr		Rel	ooun	ds							
$\begin{array}{c ccccccccccccccccccccccccccccccccccc$	##	Player		FG-FGA	FG-FGA	FT-FTA	Off	Def	Tot	PF	TP	Α	то	Blk	Stl	Min
$\begin{array}{c ccccccccccccccccccccccccccccccccccc$	10	Sueing, Justice	f	7-19	1-6	0-0	2	4	6	3	15	2	1	0	0	36
$ \begin{array}{c c c c c c c c c c c c c c c c c c c $	24	Lee, Marcus	f	4-9	0-0	7-9	5	4	9	3	15	3	2	3	1	36
$\begin{array}{c ccccccccccccccccccccccccccccccccccc$	22	Okoroh, Kingsley	с	2-2	0-0	2-3	2	4	6			0	0	2		29
$\begin{array}{c c c c c c c c c c c c c c c c c c c $	1	McNeill, Darius	g	2-7	1-4	0-0	0	0	0		5	1	2	0	3	23
$ \begin{array}{c c c c c c c c c c c c c c c c c c c $	2	Harris-Dyson, Juhwan	g	4-9	0-1	5-5	0	3	3	5	13	0	2	1	1	29
21         Hamilton, Nick         0-2         0-0         0-0         2         1         3         2         0         0         1         10         0         11           Team         26-70         3-18         18-22         17         20         37         24         73         10         9         6         6         200           FG % 1st Half:         15-34         44.1%         2nd half:         11-36         30.6%         Game:         26-70         37.1%         Deadball         Deadball           FG % 1st Half:         5-6         83.3%         2nd half:         2-10         20.0%         Game:         3-18         16.7%         Zeadball         Rebounds         2           Officials:         David Hall,         Tony Padilla, Steve Olson         Came.         18-22         81.8%         2           Officials:         STANFORD-None.         Caller         Standard         Standard	14	Coleman, Don		6-19	1-6	4-5	1	3	4	2	17	4	1	0	1	31
Team         26-70         3-18         18-22         17         20         37         24         73         10         9         6         6         200           FG % 1st Half:         15-34         44.1%         2nd half:         11-36         30.6%         Game:         26-70         37.1%         Deadball           FG % 1st Half:         1-8         12.5%         2nd half:         21-36         0.0%         Game:         3-16.7%         Rebound           FT % 1st Half:         5-6         83.3%         2nd half:         13-16         81.3%         Game:         18-22         81.8%         2           Officials:         David Hall,         Tory Padilla, Steve Olson         Technical fouls:         STANFORD-None.         STANFORD-None.         2	15	Davis, Roman		1-3	0-1	0-0	1	0	1	2	2	0	0	0	0	5
Totals         26-70         3-18         18-22         17         20         37         24         73         10         9         6         200           FG % 1st Half:         15-34         44.1%         2nd half:         11-36         30.6%         Game:         26-70         37.1%         Deadball           3FG % 1st Half:         1-8         12.5%         2nd half:         21-0         20.0%         Game:         3-18         16.7%         Rebounds           FT % 1st Half:         1-8         83.3%         2nd half:         13-16         81.3%         Game:         18-22         81.8%         2           Officials:         David Hall, Tony Padilla, Steve Olson         Technical fouls:         STAN FORD-None.         California-None.	21	Hamilton, Nick		0-2	0-0	0-0	2	1	3	2	0	0	1	0	0	11
FG % 1st Half:         15-34         44.1%         2nd half:         11-36         30.6%         Game:         26-70         37.1%         Deadball           3FG % 1st Half:         1-8         12.5%         2nd half:         2-10         20.0%         Game:         3-18         16.7%         Rebounds           FT % 1st Half:         1-6         83.3%         2nd half:         13-16         81.3%         Game:         18-22         81.8%         2           Officials: David Hall,         Tony Padilla, Steve Olson         Technical fouls:         STANFORD-None.         2		Team					4	1	5							
3FG         % 1st Half:         1-8         12.5%         2nd half:         2-10         20.0%         Game:         3-18         16.7%         Rebounds           FT % 1st Half:         5-6         83.3%         2nd half:         13-16         81.3%         Game:         18-22         81.8%         2           Officials:         David Hall,         Tony Padilla,         Steve Olson         Technical fouls:         STANFORD-None.         5		Totals		26-70	3-18	18-22	17	20	37	24	73	10	9	6	6	200
Attendance: 8482	3F0 F Offi Tec	6 % 1st Half: 1-8 12.5% F % 1st Half: 5-6 83.3% cials: David Hall, Tony Padilla,	2nd 2nd Ste	I half: 2- I half: 13 ve Olson	-10 20.0 -16 81.3	0% Gan	ne:	3-18	16	.7%						

		d Total		In	Off	2nd	Fa
STANFORD	37 4	D 77	Points	Paint	T/0	Chance	-
California	36 3	7 <b>73</b>	STAN CAL	38 36	11 21	13	2

STAN led for 30:13. CAL led for 06:10. Game was tied for 03:37.

### GAME 26: UTAH 77, CALIFORNIA 43 Feb. 10, 2018 -- Salt Lake City, Utah

## 10		Total	3-Ptr		Reb	oun	ds							
10	Player	FG-FGA	FG-FGA	FT-FTA	Off	Def	Tot	PF	TP	А	то	Blk	Stl	Mir
τU	Sueing, Justice f	3-10	1-5	1-3	1	2	3	2	8	1	2	0	2	34
24	Lee, Marcus f	2-4	0-0	0-0	1	2	3	4	4	1	4	0	0	21
22	Okoroh, Kingsley c	1-1	0-0	0-0	1	3	4	3	2	1	3	2	0	18
01	McNeill, Darius g	4-14	2-9	0-0	1	5	6	2	10	1	3	0	0	33
02	Harris-Dyson, Juhwan g	3-6	0-1	1-4	0	4	4	1	7	1	1	0	3	24
12	McCullough, Austin	0-2	0-1	0-0	0	0	0	0	0	0	0	0	0	5
14	Coleman, Don	1-5	1-4	4-4	1	1	2	1	7	0	0	0	1	17
15	Davis, Roman	1-4	0-2	0-0	1	2	3	2	2	1	0	0	1	15
21	Hamilton, Nick	0-0	0-0	1-2	0	0	0	0	1	0	1	0	1	11
25	Winston, Deschon	1-4	0-2	0-0	1	1	2	1	2	1	1	0	0	9
34	Anticevich, Grant	0-3	0-0	0-0	2	0	2	1	0	0	0	1	0	7
42	Welle, Cole	0-0	0-0	0-0	0	1	1	0	0	0	0	0	0	6
	Team				1	1	2				1			
	Totals	16-53	4-24	7-13	10	22	32	17	43	7	16	3	8	200
	「% 1st Half: 3-4 75.0% 2n ah 77 ● 15-9, 7-6	d half: 4 Total	-9 44.4 3-Ptr	-70 Gdil	ne: 1	0000		.8%						2
	Disuer		FG-FGA			Def		PF	тр	А	то	Blk	Sti	l Mi
##	Player	9-10	0-0		0			2	18	1	10	0	3u	19
13	Collette, David f Rawson, Tyler f	2-6	2-5	0-2	0	3 3	3	2	18	8	1	0	0	25
21		5-6	3-4	0-0	0	3	3	2	13	5	5	0	2	23
00		5-9	4-7	1-1	1	4	5	1	15	3	0	0	2	20
01	Bibbins, Justin g Caldwell, Kolbe g	3-6	1-4	0-0	1	2	3	1	7	1	1	0	1	23
02	Tillman, Donnie	1-4	1-4	2-2	1	3	4	1	5	1	3	0	0	12
03	Van Dyke, Parker	2-3	2-3	1-2	0	2	2	1	7	2	0	0	0	20
10	Connor, Jake	0-2	0-2	0-0	0	1	1	0	ó	1	0	1	0	10
11	Seeley, Chris	0-2	0-1	0-0	Ő	2	2	1	ő	1	ő	2	0	10
34	Johnson, Jayce	1-3	0-0	3-6	3	4	7	1	5	0	2	2	0	2
50	Popoola, Christian	0-0	0-0	0-0	0	1	í	0	0	1	0	0	0	21
50	Team	00	00	00	0	3	3	0	Ŭ	-	0	0	0	
	Totals	28-51	13-28	8-15	6	31	37	11	77	24	13	5	7	200
	6 % 1st Half: 6-13 46.2% 2n	d half: 4	-15 46.7 I-8 50.0	7% Gan 1% Gan	ne: 2 ne: 1 ne: 8	3-28	46	.9% .4% .3%						Deadt tebou 2
FT	cials: John Higgins, Tommy Nune:													
F1 Offic Tech Atte	cials: John Higgins, Tommy Nune: nnical fouls: California-None. Utal ndance: 14358 re by periods 1st	-None.	otal					In	0		2nd		ist	
FI Offic Tech Atte	nnical fouls: California-None. Utal ndance: 14358	-None.				Point	s	In Paint 22	0 T/	o c		Fa e Bre	ak	Bencl

## Last HG - CAL 2nd-U2:42, UTAH 2nd-U0:29. Largest lead - CAL by 4 1st-15:55, UTAH by 34 2nd-00:29. CAL led for 02:06. UTAH led for 36:44. Game was tied for 01:10.

### GAME 28: WASHINGTON STATE 78, CALIFORNIA 76 Feb. 22, 2018 -- Berkeley, Calif.

Wa	shington State 78 • 1	1-1	16,3-12	P12											
			Total	3-Ptr		Ret	oun	ds							
ŧ#	Player		FG-FGA	FG-FGA	FT-FTA	Off	Def	Tot	PF	ΤР	Α	то	Blk	Stl	Min
3	Franks, Robert	f	5-13	0-4	5-6	0	6	6	1	15	3	1	0	0	36
43	Bernstine, Drick	f	7-9	0-0	0-2	3	4	7	1	14	2	2	0	1	35
22	Flynn, Malachi	q	4-12	2-5	4-4	0	2	2	1	14	6	2	0	1	39
35	Skaggs.Carter	a	4-7	1-3	0-0	1	3	4	1	9	1	0	0	0	15
4		0	5-9	4-7	0-0	0	3	3	3	14	3	2	0	1	32
12		9	0-0	0-0	0-0	0	0	Õ	1	0	0	0	0	0	6
13			0-1	0-0	0-0	0	0	0	0	0	0	0	0	1	3
25			0-0	0-0	0-0	0	0	0	0	0	0	0	0	0	2
32															4
40															12
5															16
,			22		40				-		0		0	0	10
_			28-56	0-22	13-18				15	78	15		0	1	200
Cal	Player         FG-FGA         FG-FGA         FF-FTA         Off Def Tot         PF         TP         A         TO         Bik         StI         M           Franks, Robert         f         5-13         0-4         5-6         0         6         6         1         15         3         1         0         0         0         0         1         2         2         0         1         3         4         1         2         2         0         1         3         4         1         2         0														
##	Playor				ET-ETA				DE	тр	^	то	BIL	C+I	Min
10															38
24															35
22															26
1							3								35
2		-												-	33
		y													8
15											-				20
25															5
2.5			01	01	00		-		~	Ŭ	-	-	0	0	5
			29-59	8-18	10-15				16	76	17	12	3	2	200
										1					
															4
									-						
					, Roman.										
Sco															_
Was															Bench 12
Calif	fornia	36	40	76				C							17
arge	est lead - WSUC by 8 2nd-18:24,	CAL	by 7 1st-1		42									es.	

Last FG - WSUC 2nd-00:02, CAL 2nd-00:07. Largest lead - WSUC by 8 2nd-18:24, CAL by 7 1st-16:46. WSUC led for 24:22. CAL led for 11:56. Game was tied for 03:42.

#### GAME 29: WASHINGTON 68, CALIFORNIA 51 Feb. 24, 2018 -- Berkeley, Calif.

100.	<u>ح</u> ج,	2010	D	UINUI	<b>cy</b> ,	oai

Wa	shington 68 • 19-10	,9-7	Pac-12	2											
			Total	3-Ptr			ooun								
##	Player		FG-FGA	FG-FGA	FT-FTA					TP	Α		Blk	Stl	Min
15	Dickerson, Noah	f	6-12	0-0	4-4	2	7	9	2	16	0	3	2	0	34
33	Timmins, Sam	f	0-0	0-0	0-0	0	3	3	1	0	0	4	0	0	10
4	Thybulle, Matisse	f	3-4	3-4	0-0	0	0	0	4	9	2	1	1	2	26
1	Crisp, David	g	3-8	0-4	0-1	0	2	2	2	6	2	3	0	0	31
5	Nowell, Jaylen	g	4-10	2-3	13-14	0	4	4	2	23	1	2	0	1	33
11	Carter, Nahziah		2-2	0-0	2-3	0	2	2	1	6	3	2	0	0	17
13	Wright, Hameir		3-9	2-5	0-2	2	4	6	1	8	2	0	1	0	30
14	Carter III, Michael		0-2	0-1	0-0	2	0	2	1	0	0	1	0	0	8
22	Green, Dominic		0-0	0-0	0-0	0	1	1	1	0	1	1	0	0	11
	Team					2	3	5							
	Totals		21-47	7-17	19-24	8	26	34	15	68	11	17	4	3	200
3FG FT	% 1st Half: 11-27 40.7% % 1st Half: 6-11 54.5% % 1st Half: 7-9 77.8% ifornia 51 • 8-21,2-1	2n 2n	d half: 12	-6 16.7	% Gan	ne:	21-47 7-17 19-24	41	.2%						Deadball ebounds 1
Cal	norma 51 • 6-21,2-1	4 P		3-Ptr											
			Total				ound								
##	Player				FT-FTA		Def '			TP			Blk		Min
10	Sueing, Justice	f	5-12	1-5	1-3	2	3	5	1	12 6	1	4	1	1	38
24	Lee, Marcus	f	3-4	0-0	0-0	1	3	2	5		1	4	2	2	26 23
22 1	Okoroh, Kingsley McNeill, Darius	с	1-6 6-12	3-7	0-1 2-3	1	4	4	4	2 17	0	3	0	0	32
1 21	Hamilton, Nick	g	0-12	0-0	0-0	1	4	4	4	0	0	1	0	0	10
14	Coleman, Don	g	1-9	0-3	6-6	0	2	2	2	8	4	1	0	6	32
14	Davis, Roman		1-9	0-3	2-2	1	4	2	1	4	4	2	0	1	22
2	Harris-Dyson, Juhwan		1-3	0-0	0-0	1	1	2	3	2	0	0	0	0	10
20	King, Derek		0-0	0-0	0-0	0	1	1	0	0	0	1	0	0	10
25	Winston, Deschon		0-0	0-0	0-0	0	Ō	Ō	0	Ő	Ő	0	0	0	2
34	Anticevich, Grant		0-0	0-0	0-0	0	Ő	0	1	ő	õ	Ő	õ	õ	2
42	Welle, Cole		0-0	0-0	0-0	0	Ō	0	2	0	Ō	0	Ō	0	2
	Team					4	0	4				1			
	Totals		18-52	4-16	11-15	11	20	31	23	51	7	17	5	10	200
3FG FT Offic Tech	% 1st Half: 12-27 44.4% % 1st Half: 4-8 50.0% % 1st Half: 7-9 77.8% ials: Mike Scyphers, Larry S nical fouls: Washington-Nor dance: 7851	2no 2no paulo	d half: 0 d half: 4 ling, Kurt		0% Gan	ne:	18-52 4-16 11-15	25	.6% .0% .3%						Deadball ebounds 1,2
Sco	re by periods	1st	2nd Te	otal					In	0	ff	2nd	F	ast	
	hington	35		58			Point	s	Paint	Τ/	0 0	Chanc	e Br	eak	Bench
	ornia	35		51			UW CAL		26 24	19		7 10		2 4	14 14
							CAL		24	1.		10		•	14

## Last FG - UW 2nd-01:36, CAL 2nd-07:35. Largest lead - UW by 17 2nd-01:36, CAL by 4 1st-16:21. UW led for 24:14. CAL led for 09:51. Game was tied for 05:52.

### GAME 31: NO. 19 ARIZONA 66, CAL 54 March 3, 2018 -- Tucson, Ariz.

Score tied - 7 times. Lead changed - 7 times.

Cal	lifornia 54 • 8-23 (2-	16 I	P-12)												
			Total	3-Ptr			ooun								
##	Player			FG-FGA	FT-FTA					TP		TO			
10	Sueing, Justice	f	8-13	0-3	1-2	0	5	5	4	17	1	2	1	0	36
24	Lee, Marcus	f	3-6	0-0	0-2	1	4	5	5	6	2	2	0	1	24
01	McNeill, Darius	g	2-10	2-7	0-0	0	3	3	1	6	1	0	0	1	38
02	Harris-Dyson, Juhwan	g	4-7	0-0	1-2	1	2	3	5	9	0	2	1	1	25
14	Coleman, Don	g	1-12	1-6	5-7	0	1	1	2	8	1	2	0	1	35
15	Davis, Roman		0-1	0-0	0-0	0	1	1	0	0	0	0	0	0	5
21	Hamilton, Nick		0-0	0-0	0-0	0	0	0	2	0	0	2	0	2	12
22	Okoroh, Kingsley		3-5	0-0	2-2	4	5	9	4	8	2	2	2	0	24
	Welle, Cole		0-0	0-0	0-0	0	0	0	0	0	0	0	0	0	1
	Team					1	1	2							
	Totals		21-54	3-16	9-15	7	22	29	23	54	7	12	4	6	200
3FG FT	i % 1st Half: 16-32 50.0% i % 1st Half: 3-9 33.3% i % 1st Half: 0-1 0.0% zona 66 • 24-7 (14-4	2n 2n	d half: 0 d half: 9 12)		0% Gan	ne: 2 ne: ne:	3-16 9-15	18 60	.9% .8% .0%						Deadbal Rebound 3
			Total	3-Ptr			ooun								
##	Player		FG-FGA	FG-FGA	FT-FTA		Def	Tot	PF	TP	Α	TO	Blk		
13	Ayton, Deandre	f	9-12	1-1	7-8	6	14	20	1	26	1	2	0	1	35
14	Ristic, Dusan	с	1-9	0-1	4-4	0	5	5	3	6	0	1	2	0	33
00	Jackson-Cartwright,P	g	1-4	1-3	5-6	0	2	2	2	8	3	2	0	1	35
01	Alkins, Rawle	g	5-11	1-3	4-4	1	1	2	2	15	1	2	1	2	33
35	Trier, Allonzo	q	1-10	0-7	0-0	0	3	3	1	2	7	3	0	1	29
03	Smith, Dylan		2-3	2-3	0-0	0	1	1	1	6	0	0	0	0	14
05	Randolph, Brandon		0-0	0-0	0-0	0	0	0	0	0	0	1	0	0	3
20	Denny, Talbott		0-0	0-0	1-2	0	0	0	0	1	0	0	0	0	1
23	Barcello, Alex		0-0	0-0	0-0	0	1	1	1	0	0	0	0	0	1
24	Akot, Emmanuel		0-0	0-0	2-2	1	0	1	3	2	1	1	0	0	7
25	Pinder, Keanu		0-0	0-0	0-0	0	2	2	1	0	0	0	1	0	8
	Trillo, Tyler		0-0	0-0	0-0	Ō	0	0	0	Ō	0	0	0	0	1
50	Team			00		2	õ	2	0	Ű	0	0			-
	Totals		19-49	5-18	23-26	10	29	39	15	66	13	12	4	5	200
3FG FT Offic Tech	% 1st Half:         13-27         48.1%           % 1st Half:         4-11         36.4%           % 1st Half:         8-10         80.0%           ials:         Kevin Brill, Deldre Carr         nical fouls:           California-None.         ndance:	2n 2n , Nat	d half: 1 d half: 15 e Harris	-22 27.3 -7 14.3 -16 93.8	3% Gan	ne: 1 ne: ne: 2	5-18	27	.8% .8% .5%						Deadbal Rebound 1
Foul TV:	ed Out - CAL Harris-Dyson 6 Pac-12 Network	:15 2 1st		27 2H					In	Of		2nd		ast	
Cali	fornia	35		54			Poin	ts	Paint 36	T/0 11		Chance 6		eak 6	Bench 8
Ariz	ona	38	28 (	56			ARIZ	2	20	17		13		6	9
Large	FG - CAL 2nd-06:55, ARIZ 2nd- est lead - CAL by 2 1st-19:18, A led for 02:49. ARIZ led for 35:2	ARIZ Ł	y 13 2nd-0	0:27.	9.							4 time d - 5 t			

### GAME 30: ARIZONA STATE 84, CALIFORNIA 53 March 1, 2018 -- Tempe, Ariz.

	ona St.	39	45 8	34			ASU		40	2:		10		6	28
		29		53			Point CAL	s	Paint 38	T/ 8		Chanc 10		eak B	Bench 11
Sco	re by periods	1st	2nd Te	otal					In	Of		2nd		ast	
۹SU	's next game is Saturday at 1	2:30	) p.m. vs.	Stanford	(Pac-12 N	letwo	rk)								
Atte	ndance: 11737														
	ials: Dick Cartmell, Eric Curr inical fouls: California-None.			ne.											
	% 1st Half: 2-7 28.6%			-8 25.0		ne: 4 ne: 2								к	ebound 7
	% 1st Half: 11-24 45.8% % 1st Half: 2-7 28.6%		i half: 15 i half: 2	-27 55.6 -8 25.0		ne: 2			.0%						Deadba ebound
										04	12	11	/		
	Team Totals		26-51	4-15	28-37	1 6	4	5 37	19	84	12	11	7	7	200
35	Lake, De'Quon		3-5	0-0	4-6	1	3	4	3	10	0	0	1	0	14
25	Fogerty, Grant		0-0	0-0	0-0	0	0	0	1	0	0	0	0	0	1
24	Salzman, Jordan		0-2	0-0	0-0	0	0	0	0	0	0	0	0	0	1
22	Witherill, Austin		1-2	1-2	0-0	0	0	0	0	3	0	0	0	0	2
14	Lawrence, Kimani		3-6	0-3	3-3	1	3	4	1	9	0	1	4	2	20
10	Shibel, Vitaliy		0-0	0-0	2-2	0	2	2	2	2	1	0	0	0	4
01	Martin, Remy		1-3	0-0	2-4	0	4	4	1	4	6	1	0	1	23
44	Justice, Kodi	g	2-4	0-1	0-0	0	1	1	2	4	1	3	0	2	31
11	Evans II, Shannon	g	6-9	2-5	0-2	0	1	1	1	14	2	2	1	1	30
00	Holder, Tra	g	2-10	1-4	8-8	1	1	2	3	13	1	3	0	0	31
23	White, Romello	f	5-6	0-0	3-6	1	10	11	3	13	0	0	1	0	24
)3	Mitchell, Mickey	f	3-4	0-0	6-6	1	2	3	2	12	1	1	0	1	19
18	Player			FG-FGA						TP		то			Min
			Total	3-Ptr			oun								
Ari	zona St. 84 • 20-9/8	-9													
				, 05.7	,s Gan	1	/	54	., ,0						
	% 1st Half: 0-10 0.0% % 1st Half: 5-10 50.0%			-8 0.0		ne: ( ne: 1			.0%					R	eboun 1
	% 1st Half: 12-30 40.0%			31 29.0		ne: 2			.4%						Deadba eboun
										221	0	1/	5		
_	Totals		21-61	0-18	11-17		21	35	22	53	6	17	3	٩	200
42	Team		1.4	0.1	0.0	6	1	7	1	2	0	0	1	0	4
34 42	Welle, Cole		1-4	0-0	0-0	1	1	2	1	2	0	0	1	0	4
22 34	Anticevich, Grant		0-1	0-0	0-1	1	0	1	0	4	2	0	0	1	30
21	Hamilton, Nick Okoroh, Kingsley		0-1 2-6	0-1 0-0	2-3 0-1	1	1	2	2	2	0	0	0	1	30
15	Davis, Roman		0-0	0-0	1-3	0	3	3	3	1	0	2	0	0	12
12	McCullough, Austin		0-3	0-3	2-2	0	0	0	0	2	0	0	0	0	3
00	Orender, Jacob		0-0	0-0	0-0	0	0	0	0	0	0	0	0	0	1
14	Coleman, Don	g	7-19	0-5	2-3	2	1	3	1	16	1	2	0	0	33
02	Harris-Dyson, Juhwan	g	2-3	0-0	1-2	1	1	2	2	5	0	2	0	2	18
01	McNeill, Darius	g	1-5	0-3	0-0	0	5	5	2	2	1	3	0	2	34
24	Lee, Marcus	f	3-5	0-0	0-0	0	4	4	5	6	2	3	1	1	20
10	Sueing, Justice	f	5-14	0-5	3-3	2	3	5	3	13	0	4	0	3	31
88	Player			FG-FGA	FT-FTA	Off			PF	TP	Α		Blk		Min

Last FG - CAL 2nd-04:38, ASU 2nd-00:58. Largest lead - CAL None, ASU by 33 2nd-00:58. CAL led for 00:00. ASU led for 39:00. Game was tied for 01:00.

### GAME 32: CALIFORNIA AT PAC-12 TOURNAMENT March 7, 2018 -- Las Vegas, Nev.

## THE LAST TIME ...

### INDIVIDUAL

### SCORING

Cal player scored 30 or more points: 30, Darius McNeill vs CSU Fullerton Dec. 16, 2017 Cal player scored 35 or more points: 35, Don Coleman vs. Wichita State Nov. 20, 2017 Cal player scored 40 or more points: 41, Leon Powe vs. Oregon March 10, 2006 Cal player made 15 or more field goals: 17, Mark McNamara vs. Seattle Pacific Dec. 22, 1980 (17-18) Cal player made 5 or more three-pointers: 6, Darius McNeill vs CSUN Nov. 28, 2017 (6-7) Cal player made 15 or more free throws: 15, Charlie Moore vs. UC Irvine Nov. 16, 2016 (15-17) **Opponent player scored 30 or more points:** 34, Robert Franks, Washington State Jan. 13, 2018 Opponent player scored 35 or more points: 39, DaVonte Lacy, Washington State Feb. 12, 2014 **Opponent player scored 40 or more points:** 61, Eddie House, Arizona State Jan. 8, 2000 Opponent player made 15 or more field goals: 18, Eddie House, Arizona State Jan. 8, 2000 (18-30) Opponent player made 5 or more three-pointers: 10, Robert Franks, Washington State Jan. 13, 2018 **Opponent player made 15 or more free throws:** 17, Terry Allen, Richmond Nov. 27, 2015 (17-21)

### REBOUNDING

Cal player had 15 or more rebounds: 15, Marcus Lee vs. UCLA Jan. 6, 2018 Cal player had 20 or more rebounds: 20, Ivan Rabb at UCLA Jan. 5, 2017 Opponent player had 15 or more rebounds: 20, Deandre Ayton (Arizona) March 3, 2018

### **OTHER STATISTICS**

Cal player had 10 or more assists: 10, Tyrone Wallace vs. Oregon State March 10, 2016 Cal player had 5 or more steals: 5, Juhwan Harris-Dyson at Washington Jan. 11, 2018 Cal player had 4 or more blocked shots: 5, Kingsley Okoroh vs Oregon State Feb. 3, 2018 **Opponent player had 10 or more assists:** 10, Jordan McLaughlin, USC Jan. 28, 2018 **Opponent player had 5 or more steals:** 5, Jordan Adams, UCLA Feb. 19, 2014 Opponent player had 4 or more blocked shots: 7, Ryan Edwards, Portland State Dec. 21, 2017

### TEAM

### SCORING

Cal scored 90 or more points: 95 vs CSU Fullerton (89, 0T), Dec. 16, 2017 Cal scored 100 or more points: 105 vs. Arizona (107), Feb. 5, 2011 Cal scored under 50 points: 43 vs Utah (77), Feb. 10, 2018 Cal scored under 40 points: 37 vs. Washington State (59), Jan. 14, 1988 Cal scored under 30 points: 24 vs. San Francisco (33), Jan. 28, 1956 Cal made 40 or more field goals: 40 vs. Texas Southern, Nov. 30, 1997 Cal made 45 or more field goals: 45 vs. UC Davis, Jan. 13, 1983 Cal made 10 or more three-pointers: 10, vs. Wichita State, Nov. 20, 2017 Cal made 15 or more three-pointers: 16 at Arizona, March 5, 2009 Cal made 30 or more free throws: 31 vs Portland State, Dec. 21, 2017 Cal made 35 or more free throws: 39 vs. Stanford, Jan. 19, 1985 Cal attempted 50 or more free throws: 50 vs. Cal State Northridge, Nov. 16, 2010 **Opponent scored 90 or more points:** 106, Portland State, Dec. 21, 2017 Opponent scored 100 or more points: 107, UCLA, Jan. 6, 2018 **Opponent scored under 50 points:** 46, Cal (76) vs Oregon State, Feb. 24, 2017 **Opponent scored under 40 points:** 36, San Jose State at Cal (81), Dec. 7, 2011 **Opponent scored under 30 points:** 27, Eastern Washington at Cal (56), Nov. 16, 2002 **Opponent made 40 or more field goals:** 43, at Washington, Feb. 10, 2011 **Opponent made 45 or more field goals:** 45, at Washington, Feb. 12, 1981 **Opponent made 10 or more three-pointers:** 13, Utah, Feb. 10, 2018 **Opponent made 15 or more three-pointers:** 15, Washington State, Jan. 13, 2018 **Opponent made 30 or more free throws:** 30, Stanford, Jan. 14, 2016 Opponent made 35 or more free throws: 35, at Arizona, Feb. 7, 1993

### REBOUNDING

Cal had 50 or more rebounds: 50, vs. San Diego State, Nov. 21, 2016 Cal had 60 or more rebounds: 73 vs. Portland, Nov. 27, 1976 Opponent had 50 or more rebounds: 53, vs. USC, March 12, 2009

#### OTHER STATISTICS

Cal had 20 or more assists: 20 vs. Arizona State, Jan. 1, 2017 Cal had 25 or more assists: 26 vs. Alcorn State, Nov. 14, 2014 Cal had 10 or more steals: 10 vs. Washington, Feb. 24, 2018 Cal had 15 or more steals: 16 at Colorado, Jan. 27, 2013 Cal had 5 or more blocked shots: 5 vs. Washington, Feb. 24, 2018 Cal had 7 or more blocked shots: 9 vs Oregon State, Feb. 3, 2018 Opponent had 20 or more assists: 24, Utah, Feb. 10, 2018 Opponent had 25 or more assists: 26, Portland State, Dec. 21, 2017 Opponent had 10 or more steals: 10, Oregon, Feb. 1, 2018 Opponent had 15 or more steals: 16, Wisconsin, Dec. 2, 2012 Opponent had 5 or more blocked shots: 7, Arizona State, March 1, 2018

#### **MISCELLANEOUS**

Cal had a 5 or more game winning streak: 5, Jan. 21, 2017 to Feb. 11, 2017 Cal had a 10 or more game winning streak: 19, Jan. 4, 1960 to March 18, 1960 Cal had a 15 or more game winning streak: 19, Jan. 4, 1960 to March 18, 1960 Cal had a 20 or more game winning streak: 25, Jan. 7, 1959 to Dec. 30, 1959 Cal played an overtime game: Cal 95, Cal State Fullerton 89 (OT) on Dec. 16, 2017

### NATIONAL RANKINGS

Cal beat a Top 25 team at home: Cal 83, No. 11 Oregon 63, Feb. 11, 2016 Cal beat a Top 10 team at home: Cal 60, No. 1 Arizona 58, Feb. 1, 2014 Cal beat a Top 5 team at home: Cal 60, No. 1 Arizona 58, Feb. 1, 2014 Cal beat a No. 1 team at home: Cal 60, No. 1 Arizona 58, Feb. 1, 2014 Cal beat a Top 25 team on the road: Cal 74, No. 25 USC 73, Jan. 8, 2017 Cal beat a Top 10 team on the road: Cal 77, No. 7 Arizona 69, Feb. 10, 2013 Cal beat a Top 5 team on the road: Cal 76, No. 4 UCLA 69 OT, March 8, 2007 (Pac-10 Tournament, Los Angeles, CA) Cal beat a No. 1 team on the road: No. 2 Cal 77. No. 1 Cincinnati 69. March 17. 1960 (NCAA Final Four, San Francisco, CA) Cal was ranked in the AP Top 25: No. 25 on Nov. 14, 2016 Cal was ranked in the AP Top 20: No. 14 on Nov. 23, 2015 Cal was ranked in the AP Top 15: No. 14 on Nov. 23, 2015 Cal was ranked in the AP Top 10: No. 6 on Nov. 19, 1993 Cal was ranked in the AP Top 5: No. 2 on March 18, 1960 Cal was ranked No. 1 by AP: Never

## **BROADCAST ROSTER**



JACOB ORENDER Guard, 6-0, 175, Jr., TR Jacksonville Beach, Fla. Lafayette College



DARIUS MCNEILL Guard, 6-3, 175, Fr., HS Houston, Texas Westfield HS



JUHWAN HARRIS-DYSON Guard, 6-5, 198, Fr., HS Northridge, Calif. Heritage Christian



PARIS AUSTIN Guard, 6-0, 175, Jr., TR Oakland, Calif. Boise State



JUSTICE SUEING Forward, 6-7, 209, Fr., HS Honolulu, Hawai'i Mater Dei



AUSTIN MCCULLOUGH Guard, 6-4, 197, Fr., HS Birmingham, Ala. Portage HS



JULES ERVING Forward, 6-6, 185, Fr., HS Atlanta, Ga. Holy Innocents Episcopal




DON COLEMAN Forward, 6-3, 193, Jr., 1V Augusta, Ga. Lawson State CC



ROMAN DAVIS Forward, 6-7, 204, So., 1V Carson, Calif. Windward HS



DEREK KING Guard, 6-3, 200, Sr., 1V Shanghai, China Foothill CC



NICK HAMILTON Guard, 6-3, 201, Sr., 3V Los Angeles, Calif. Westchester HS



COLE WELLE Forward, 6-8, 230, Sr., 3V Aptos, Calif. Aptos HS



KINGSLEY OKOROH Center, 7-1, 267, Sr., 3V Derby, England Westwind Prep (Phoenix, Ariz.)



WYKING JONES Head Coach First Year



MARCUS LEE Forward, 6-11, 225, Sr., TR Antioch, Calif. Kentucky



TIM O'TOOLE Associate Head Coach Second Year



DESCHON WINSTON Guard, 6-2, 175, Fr., HS Lake Balboa, Calif. Birmingham HS



CHRIS WALKER Assistant Coach First Year



GRANT ANTICEVICH Forward, 6-8, 217, Fr., HS Sydney, Australia Newington College



THEO ROBERTSON Assistant Coach First Year