STANFORD

MEN'S BASKETBALL

Stanford Athletic Communications Doug Drabik • Assistant Director Cell: 650.683.5528 ddrabik@stanford.edu

UCLA • Jan. 27 • Pauley Pavilion • Los Angeles, Calif. • 7:30 p.m. PT • Pac-12 Networks

SCHEDULE

Date	Opponent	Time				
N10	Cal Poly					
N12	Pacific	W, 89-80				
N14	Eastern Washington	L, 67-61				
N17	Northeastern					
N20	#9 North Carolina	L, 96-72				
N23	vs. #7 Florida (1)	L, 108-87				
N24	vs. Ohio State (1)	L, 79-71				
N 26	vs. Portland State (1)	L, 87-78				
N29	Montana	W, 70-54				
D3	at Long Beach State	L, 76-68				
D15	Denver					
D17	San Francisco					
D21	vs. #14 Kansas (2)	L, 75-54				
D30	California	L, 77-74				
J4	• UCLAW,	107-99 (2OT)				
J7	• USC					
J11	 at Washington State 					
J13	at Washington					
J17	• #16 Arizona State	W, 86-77				
J20	• #14 Arizona	L, 75-73				
J24	• at USC					
J27	• at UCLA	7:30 p.m.				
F1	Oregon State	8:00 p.m.				
F3	• Oregon	2:00 p.m.				
F8	at Utah	5:00 p.m.				
F11	at Colorado	1:00 p.m.				
F18	at California	5:00 p.m.				
F22	Washington					
F24	Washington State	4:00 p.m.				
M1	• at Arizona					
М3	at Arizona State					
M7-10 Pac-12 Tournament (3)TBD						

- (1) PK80 Invitational Portland, Ore.
- (2) Golden1 Credit Union Center Sacramento, Calif.
- (3) T-Mobile Arena Las Vegas, Nev.
- Home games in ${\it BOLD}\,|\,$ Pac-12 Conference game

UCLA	14-7, 5-4
Stanford	11-10, 5-3
Series Record	UCLA leads. 143-94
Television Pac-12 Networks [Roxy Bernstein	n. Bill Walton. Jill Savage
Radio Cardinal Sports Network [So	, , ,



STANFORD CONTINUES LA ROAD SWING IN WESTWOOD

Another top-five conference matchup is on deck, as Stanford meets UCLA Saturday at Pauley Pavilion. The Cardinal, in third place in the Pac-12 at 5-3, looks to rebound from two consecutive defeats when it faces the fifth-place Bruins (5-4) at 7:30 p.m. PT on Pac-12 Networks.

COACHES VS. CANCER SUITS AND SNEAKERS

The Stanford staff will all wear sneakers with their suits during Saturday's game as the Cardinal participates in Coaches vs. Cancer Suits And Sneakers Week. It's a nationwide event to raise awareness and help save lives from cancer by raising funds and encouraging people to educate themselves about cancer prevention, screening, and early detection.

TRAVIS AMONG NATION'S BEST POST PLAYERS

Junior forward Reid Travis, a preseason All-American and candidate for several national player of the year awards, is second in the Pac-12 in scoring at 19.8 ppg. The forward has matched his career-high with 29 points in victories over USC and San Francisco this season. He became the 45th member of Stanford's 1,000-point club earlier this season and enters the UCLA game with 1,161 points and 613 rebounds in his 84-game career so far. Travis ranks sixth in the Pac-12 in rebounding (7.7 rpg). The junior ranks in the top-six in the Pac-12 in 10 categories overall.

Category	Conference Rank	National Rank	Total
Scoring Average	2	44	19.8
Total Points	2	35	416
Free Throws Attempted	1	12	159
Total Field Goals Attempte	ed 1	68	286
Total Field Goals Made	2	24	150
Double Doubles	3	62	7
Free Throws Made	4	39	105
Field Goal Percentage	4	74	52.4
Total Rebounds	5	106	161
Rebounding Average	6	123	7.7

PROJECTED LINEUP

No.	Name	Pos.	Yr.	Ht.	Wt.	PPG.	RPG.	Notes
1	Daejon Davis	G	Fr.	6-3	175	9.7	4.1	Started all 19 games he's played, averaging 11.9 points & 4.9 assists last 7 games
0	KZ Okpala	F	Fr.	6-8	195	9.9	3.6	Has played in last nine games, started seven, averaging 10.4 ppg in Pac-12 play
11	Dorian Pickens	F	Sr.	6-5	215	14.5	3.9	1st-year captain, tied for 13th in school history with 153 career three pointers
22	Reid Travis	F	Jr.	6-8	245	19.8	7.7	3-year captain, 2nd in Pac-12 in scoring, 6th in rebounding, 7 double-doubles
10	Michael Humphrey	y F	Sr.	6-9	245	11.4	8.0	1st-year captain, ranks 4th in the Pac-12 in rebounding, 628 career rebounds
OFF THE DENCH								

OFF THE BENCH

2	Robert Cartwright	G	So.	6-2	180	6.8	2.1	Has seen action in 17 games, fifth in the Pac-12 in assist/turnover ratio (2.4)
13	Oscar da Silva	F	Fr.	6-9	210	6.2	5.6	Averaging 26.9 mpg, leads roster with 21 blocks, eight blocks in last seven games
20	Josh Sharma	С	So.	7-0	220	4.1	2.8	Career-high 14 points on 7-for-7 from floor in win over Arizona State
4	Isaac White	G	Fr.	6-1	185	7.8	1.7	Leads team with 33 three pointers, posted five threes in a game twice this season
5	Kodye Pugh	F	Fr.	6-8	205	0.9	0.5	Has seen action in 11 games, missed several contests earlier with an ankle injury
25	Blake Pagon	G	So.	6-4	190	0.0	1.0	Has played in 10 games overall, averaging 7.7 minutes
33	Trevor Stanback	F	Fr.	6-11	220	0.8	0.4	Has played in five games, one of three southern California natives on the roster



QUICK FACTS

	Stanford, Calif.
	16,770 (6,999 undergraduate)
	Cardinal
Colors	Cardinal and White
Conference	Pac-12
President	Marc Tessier-Lavigne
Director of Athletics	Bernard Muir
Faculty Representative	Pat Jones
Ticket Office Phone	1-800-STANFORD
Home Arena (Capacity)	Maples Pavilion (7,233)
Web Site	www.gostanford.com

HISTORY

First Year	. 1913-14 (103 seasons)
All-Time Record	1,499-1,127 (.571)
NCAA National Championships	1 (1942)
NCAA Tournament Appearances	517
NCAA Final Four Appearances	1998
Last NCAA Tournament Appe	earance2014

TEAM INFORMATION

2016-17 Record	14-17
Home: 10-5	Away: 1-10 Neutral: 3-2
2016-17 Conference Record	6-12
Conference Finish	9th
Starters Returning/Lost	4/1
Letterwinners Returning/Lost.	10/4

COACHING STAFF

Anne and Tony Joseph Dire	ctor of Men's Basketball
	Jerod Haase
Seasons Secor	nd at Stanford, Sixth overall
Alma Mater	Kansas '97
Stanford Record	25-27 (Second Season)
Career Record	105-80 (Sixth Season)
James C. Gaither Assistant	Coach of Men's Basketball.
Jef	ff Wulbrun (Second Season)
Alma Mater	Cal State Fullerton '84
Assistant CoachAda	am Cohen (Second Season)
Alma Mater	Arizona '08
Assistant CoachJe	esse Pruitt (Second Season)
Alma Mater	UC Davis '05

SUPPORT STAFF

Assistant to the Head Coach	Tom Orlich
Director of Operations	John Janovsky
Director of Basketball Development	Brandon Dunson
Athletic Trainer	Dominic Vincentini
Sports Performance Coach	Cory Schlesinger

COMMUNICATIONS

Assistant AD/Communications	Brian Risso
Asst. Dir. [MBB Contact]	Doug Drabik
Asst. Dir. [Secondary MBB Contact]	Regina Verlengiere

PRONUNCIATIONS —

Jerod HAASE	(rhymes with class)
DORIAN Pickens	(DOOR-E-N)
DAEJON Davis	(DAY-jon)
KEZIE Okpala	(KZ)
KODYE Pugh	(Cody)
ISAAC White	(EYE-ZACK)
Blake PAGON	(PAY-gen)

POST PLAY

Reid Travis and Michael Humphrey have helped Stanford win the rebounding battle in 17 of 21 games this year, including 13 of the last 14 contests. The Cardinal is second in the conference in rebounding at 38.9 rpg. In Wednesday's game, USC's Chimezie Metu (12 pts, 10 rebs.) became the first Cardinal opponent to record a double-double since Ivan Rabb on Feb. 17 of last season.

AGAINST UCLA

UCLA leads the all-time series between the schools, 143-94. Stanford won the most recent meeting, defeating the Cardinal in double overtime on Jan. 4. Stanford has lost 11 consecutive games at UCLA. The Cardinal's last victory against the Bruins at UCLA was Jan. 20, 2005, as Dan Grunfeld scored a game-high 25 points to lead Stanford to a 75-64 victory. That Jan. 20, 2005 contest along with a 78-65 home win against the Bruins Feb. 20, 2005 was the last time Stanford swept UCLA in a season series. Stanford and UCLA played once each of the last two seasons.

CARDINAL PLAYERS AGAINST UCLA

Eleven active Stanford players have played against UCLA. Seniors Michael Humphrey (13.4 ppg) and Dorian Pickens (11.2 ppg) are each averaging double figures in five career games. With Reid Travis missing the 2015-16 season and last year's lone contest against UCLA, the fourth-year junior has faced the Bruins just twice - once as a freshman in 2015 and earlier this season.

Player vs. UCLA	Games	Minutes	Points	Rebounds
Michael Humphrey	5	111	67	32
Dorian Pickens	5	132	56	18
Robert Cartwright	3	52	18	10 (assists)
Reid Travis	2	41	20	13
Josh Sharma	3	47	15	11
KZ Okpala	1	34	13	4
Daejon Davis	1	45	22	7 (assists)
Oscar da Silva	1	36	8	5
Isaac White	1	16	2	2
Kodye Pugh	1	1	0	1
Trevor Stanback	1	5	0	0

THE LAST MEETING WITH THE BRUINS

Senior Dorian Pickens scored a career-high 26 points, including a three pointer in the final two minutes of the second overtime, to help Stanford surprise UCLA 107-99 at Maples Pavilion. Pickens, who played a career-long 44 minutes of a possible 50, posted his second career double-double, also finishing with 10 rebounds. The senior had six three pointers, going 6-for-11 from beyond the arc. Pickens also hit a three pointer with seven seconds remaining in regulation to tie it at 85 and send it to overtime. Freshman Daejon Davis added a career-best 22 points.

2017-18 ROSTER

NO.	NAME	POS.	HT.	WT.	YR. HOMETOWN (HIGH SCHOOL)
0	KZ Okpala	F	6-8	195	Fr. Los Angeles, Calif. (Esperanza HS)
1	Daejon Davis	G	6-3	175	Fr. Seattle, Wash. (Garfield HS)
2	Robert Cartwright	G	6-2	180	Jr. Pasadena, Calif. (Flintridge Prep)
4	Isaac White	G	6-1	185	Fr. Adelaide, Australia (Sacred Heart College)
5	Kodye Pugh	F	6-8	205	Fr. Baltimore, Md. (Blair Academy (New Jersey))
10	Michael Humphrey	F	6-9	245	Sr. Phoenix, Ariz. (Sunnyslope HS)
11	Dorian Pickens	G	6-5	215	Sr. Phoenix, Ariz. (Pinnacle HS)
13	Oscar da silva	F	6-9	210	Fr. Munich, Germany (Ludwig Gymnasium)
14	Marcus Sheffield	G	6-5	180	Jr. Alpharetta, Ga. (Chattahoochee HS)
15	Rodney Herenton	G	6-1	155	So. Chicago, Ill. (Stevenson HS)
20	Josh Sharma	С	7-0	220	Jr. Lexington, Mass. (N. Mount Hermon School)
		-			
21	Cameron Walker	F	6-7	200	Jr. Santa Maria, Calif. (Righetti HS)
22	Reid Travis	F	6-8	245	Jr. Minneapolis, Minn. (DeLaSalle HS)
25	Blake Pagon	G	6-4	190	So. Haymarket, Va. (Battlefield HS)
33	Trevor Stanback	F	6-11	220	So. Pasadena, Calif (Maranatha HS)



PICKENS AND OKPALA MAKE DIFFERENCE IN CONFERENCE PLAY

After missing several key members during nonconference play, Stanford has played with all but one of its main contributors (Marcus Sheffield) during conference action. The addition of Dorian Pickens (missed 11 of the first 13 games) and KZ Okpala (missed the first 12 games) has improved its winning percentage by 18 percent. The Dec. 30 Pac-12 opener was the first time both Pickens and Okpala played together in a game. With both in the lineup, Stanford is 5-3, matching its best conference start in the last 14 seasons.

Games	Record	Scoring	FG %	3-PT %	Rebounding
With Pickens/Okpala	5-3	78.9	47.5	35.6	39.9
Without Pickens/Okpala	6-7	72.8	45.1	34.4	38.2

STANFORD IN THE LAST SEVEN GAMES

- Won five consecutive conference games for first time in 10 seasons (07-08)
- Won five consecutive games overall for first time in three seasons (14-15)
- Posted first conference road sweep in eight seasons (at Wash./WSU)
- Moved 121 spots in 24 days in NCAA RPI from 214 (Jan. 2) to 93 (Jan. 21)
- Defeated its first ranked opponent (No. 16 Arizona St.) in 13 opportunities
- Erased deficits of nine points or more (three in second half) in 4 of 5 wins
- Daejon Davis' buzzer-beater to defeat USC was Stanford's first in 14 years
- All seven games have been decided by nine points or less

THE CAPTAINS IMPACT

Reid Travis, Dorian Pickens and Michael Humphrey were each voted captains this season. The three take on the role of the Peter Sauer Captainship, honoring the legacy of the late Peter Sauer, a team captain and leader of Stanford's 1998 Final Four team.

The Cardinal's three captains account for 60.8 percent of Stanford's scoring average (45.7 out of 75.1 ppg) and 50.3 percent (19.6 out of 38.9 rpg) of the Cardinal's rebounding average.

YOUTH MOVEMENT

One of the top recruiting classes in school history has played a big role in its first season on The Farm. Each of the Cardinal's four freshmen have started at least one game and three - Daejon Davis, Oscar da Silva and Isaac Whitestarted together in six games earlier this season. At least two freshmen have started in 19 of Stanford's 21 contests. At least one freshman has started in all 21 games.

All four average more than 22 minutes per game. Davis leads the Cardinal in assists (4.3 apg), White leads the Cardinal in three pointers (33) and da Silva leads the Cardinal in blocks (21). KZ Okpala, who made his collegiate debut nine games ago, is averaging 9.9 ppg in 29.6 mpg.

In the win over Arizona State, Stanford's final 16 points were scored by freshmen. In the victory at Washington State, Stanford's four freshmen scored the first 23 points of the second half during the Cardinal's 21-3 run to erase its deficit en route to the road win.

Prior to this season, Stanford last started three freshmen on January 27, 1983 (at Washington) with Keith Ramee, Andy Fischer and Earl Koberlein earned the starting nod in that contest.

Freshman Production

Name	G-S	Minutes (avg.)	Points (avg.)	Rebounds (avg.)
Daejon Davis	19-19	29.5	9.7	4.3 (assists)
Oscar da Silva	21-11	26.9	6.2	5.6
KZ Okpala	9-7	29.6	9.9	3.6
Isaac White	20-9	22.5	7.8	1.7



Opponent	G	G	F	F	C
Cal Poly	Cartwright	White	Pickens	Travis	Humphre
Pacific	Davis	White	Pickens	Travis	Humphre
E. Washington	Davis	White	da Silva	Travis	Humphre
Northeastern	Davis	White	da Silva	Travis	Humphre
North Carolina	Davis	White	da Silva	Travis	Humphre
vs. Florida	Davis	White	da Silva	Travis	Humphre
vs. Ohio State	Davis	White	da Silva	Travis	Humphre
vs. Portland State	Davis	White	da Silva	Travis	Humphre
Montana	Davis	Cartwright	da Silva	Travis	Humphre
at Long Beach State	Cartwright	White	da Silva	Travis	Humphre
Denver	Davis	Cartwright	Pugh	Travis	Humphre
San Francisco	Davis	Cartwright	da Silva	Travis	Humphre
vs. Kansas	Davis	Cartwright	da Silva	Travis	Humphre
California	Davis	Okpala	Pickens	Travis	Humphre
UCLA	Davis	Okpala	Pickens	Travis	Humphre
USC	Davis	Okpala	Pickens	Travis	Humphre
at WSU	Davis	da Silva	Pickens	Travis	Humphre
at Washington	Davis	Okpala	Pickens	Travis	Humphre
Arizona State	Davis	Okpala	Pickens	Travis	Humphre
Arizona	Davis	Okpala	Pickens	Travis	Humphre
at USC	Davis	Okpala	Pickens	Travis	Humphre
at UCLA					
Oregon State					
Oregon					
at Utah					
at Colorado					
at California					
Washington					
WSU					
at Arizona					
at Arizona State					

CAREER STARTS

Name	Career	2017-18
Michael Humphrey	79	21
Dorian Pickens	61	10
Reid Travis	68	21
Robert Cartwright	19	6
Marcus Sheffield	9	
Isaac White	9	9
Daejon Davis	19	19
Oscar da Silva	11	11
KZ Okpala	7	7
Kodye Pugh	1	1
Cameron Walker	1	<u>-</u>



Stanford's Record When

Scoring First	8-3
Opponent Scores First	3-7
Lead at Half	8-3
Trail at Half	3-6
Tied at Half	0-1
Overtime	1-0
vs. Top 25	1-4
Decided by 1-4 Points	1-2
Decided by 5-9 Points	5-5
Decided by 10+ Points	5-3
Scoring 100+	1-0
Scoring 90-99	0-0
Scoring 80-89	2-1
Scoring 70-79	8-6
Scoring 60-69	0-3
Scoring 50-59	0-1
Scoring 40-49	0-0
Opp. Scoring 100+	0-1
Opp. Scoring 90-99	1-1
Opp. Scoring 80-89	1-1
Opp. Scoring 70-79	3-4
Opp. Scoring 60-69	3-2
Opp. Scoring 50-59	3-0
Opp. 49 or Fewer	0-0
Shoot 50% or better	6-2
Opp. shoots 50% or better Better FG% than Opp.	0-4 10-1
Opp. shoots 50% or better	0-4
Opp. shoots 50% or better Better FG% than Opp.	0-4 10-1
Opp. shoots 50% or better Better FG% than Opp. FG% is Equal	0-4 10-1 0-0
Opp. shoots 50% or better Better FG% than Opp. FG% is Equal Opp. Better FG% Outrebounding Opp.	0-4 10-1 0-0 1-9
Opp. shoots 50% or better Better FG% than Opp. FG% is Equal Opp. Better FG%	0-4 10-1 0-0 1-9 9-8
Opp. shoots 50% or better Better FG% than Opp. FG% is Equal Opp. Better FG% Outrebounding Opp. Rebounds are Equal Outrebounded by Opp.	0-4 10-1 0-0 1-9 9-8 1-0 1-2
Opp. shoots 50% or better Better FG% than Opp. FG% is Equal Opp. Better FG% Outrebounding Opp. Rebounds are Equal Outrebounded by Opp. Fewer TO than Opp.	0-4 10-1 0-0 1-9 9-8 1-0
Opp. shoots 50% or better Better FG% than Opp. FG% is Equal Opp. Better FG% Outrebounding Opp. Rebounds are Equal Outrebounded by Opp. Fewer TO than Opp. Turnovers are Equal	0-4 10-1 0-0 1-9 9-8 1-0 1-2 3-1 0-1
Opp. shoots 50% or better Better FG% than Opp. FG% is Equal Opp. Better FG% Outrebounding Opp. Rebounds are Equal Outrebounded by Opp. Fewer TO than Opp. Turnovers are Equal More TO than Opp.	0-4 10-1 0-0 1-9 9-8 1-0 1-2 3-1
Opp. shoots 50% or better Better FG% than Opp. FG% is Equal Opp. Better FG% Outrebounding Opp. Rebounds are Equal Outrebounded by Opp. Fewer TO than Opp. Turnovers are Equal More TO than Opp. 6 in Double Figures	0-4 10-1 0-0 1-9 9-8 1-0 1-2 3-1 0-1 8-8 0-0
Opp. shoots 50% or better Better FG% than Opp. FG% is Equal Opp. Better FG% Outrebounding Opp. Rebounds are Equal Outrebounded by Opp. Fewer TO than Opp. Turnovers are Equal More TO than Opp. 6 in Double Figures 5 in Double Figures	0-4 10-1 0-0 1-9 9-8 1-0 1-2 3-1 0-1 8-8 0-0 2-0
Opp. shoots 50% or better Better FG% than Opp. FG% is Equal Opp. Better FG% Outrebounding Opp. Rebounds are Equal Outrebounded by Opp. Fewer TO than Opp. Turnovers are Equal More TO than Opp. 6 in Double Figures	0-4 10-1 0-0 1-9 9-8 1-0 1-2 3-1 0-1 8-8 0-0
Opp. shoots 50% or better Better FG% than Opp. FG% is Equal Opp. Better FG% Outrebounding Opp. Rebounds are Equal Outrebounded by Opp. Fewer TO than Opp. Turnovers are Equal More TO than Opp. 6 in Double Figures 5 in Double Figures 4 in Double Figures Bench Scores More	0-4 10-1 0-0 1-9 9-8 1-0 1-2 3-1 0-1 8-8 0-0 2-0
Opp. shoots 50% or better Better FG% than Opp. FG% is Equal Opp. Better FG% Outrebounding Opp. Rebounds are Equal Outrebounded by Opp. Fewer TO than Opp. Turnovers are Equal More TO than Opp. 6 in Double Figures 5 in Double Figures 4 in Double Figures Bench Scores More Opp. Bench Scores More	0-4 10-1 0-0 1-9 9-8 1-0 1-2 3-1 0-1 8-8 0-0 2-0 5-4 4-3 7-7
Opp. shoots 50% or better Better FG% than Opp. FG% is Equal Opp. Better FG% Outrebounding Opp. Rebounds are Equal Outrebounded by Opp. Fewer TO than Opp. Turnovers are Equal More TO than Opp. 6 in Double Figures 5 in Double Figures 4 in Double Figures Bench Scores More Opp. Bench Scoring tied	0-4 10-1 0-0 1-9 9-8 1-0 1-2 3-1 0-1 8-8 0-0 2-0 5-4 4-3 7-7 0-0
Opp. shoots 50% or better Better FG% than Opp. FG% is Equal Opp. Better FG% Outrebounding Opp. Rebounds are Equal Outrebounded by Opp. Fewer TO than Opp. Turnovers are Equal More TO than Opp. 6 in Double Figures 5 in Double Figures 4 in Double Figures Bench Scores More Opp. Bench Scores More Bench scoring tied Wearing Black	0-4 10-1 0-0 1-9 9-8 1-0 1-2 3-1 0-1 8-8 0-0 2-0 5-4 4-3 7-7 0-0 1-0
Opp. shoots 50% or better Better FG% than Opp. FG% is Equal Opp. Better FG% Outrebounding Opp. Rebounds are Equal Outrebounded by Opp. Fewer TO than Opp. Turnovers are Equal More TO than Opp. 6 in Double Figures 5 in Double Figures 4 in Double Figures Bench Scores More Opp. Bench Scores More Bench scoring tied Wearing Black Wearing White	0-4 10-1 0-0 1-9 9-8 1-0 1-2 3-1 0-1 8-8 0-0 2-0 5-4 4-3 7-7 0-0
Opp. shoots 50% or better Better FG% than Opp. FG% is Equal Opp. Better FG% Outrebounding Opp. Rebounds are Equal Outrebounded by Opp. Fewer TO than Opp. Turnovers are Equal More TO than Opp. 6 in Double Figures 5 in Double Figures 4 in Double Figures Bench Scores More Opp. Bench Scores More Bench scoring tied Wearing Black	0-4 10-1 0-0 1-9 9-8 1-0 1-2 3-1 0-1 8-8 0-0 2-0 5-4 4-3 7-7 0-0 1-0 6-4
Opp. shoots 50% or better Better FG% than Opp. FG% is Equal Opp. Better FG% Outrebounding Opp. Rebounds are Equal Outrebounded by Opp. Fewer TO than Opp. Turnovers are Equal More TO than Opp. 6 in Double Figures 5 in Double Figures 4 in Double Figures Bench Scores More Opp. Bench Scores More Bench scoring tied Wearing Black Wearing White Wearing Gray	0-4 10-1 0-0 1-9 9-8 1-0 1-2 3-1 0-1 8-8 0-0 2-0 5-4 4-3 7-7 0-0 1-0 6-4 1-4 3-2
Opp. shoots 50% or better Better FG% than Opp. FG% is Equal Opp. Better FG% Outrebounding Opp. Rebounds are Equal Outrebounded by Opp. Fewer TO than Opp. Turnovers are Equal More TO than Opp. 6 in Double Figures 5 in Double Figures 4 in Double Figures Bench Scores More Opp. Bench Scores More Bench scoring tied Wearing Black Wearing White Wearing Cardinal	0-4 10-1 0-0 1-9 9-8 1-0 1-2 3-1 0-1 8-8 0-0 2-0 5-4 4-3 7-7 0-0 1-0 6-4 1-4 3-2 2-6
Opp. shoots 50% or better Better FG% than Opp. FG% is Equal Opp. Better FG% Outrebounding Opp. Rebounds are Equal Outrebounded by Opp. Fewer TO than Opp. Turnovers are Equal More TO than Opp. 6 in Double Figures 5 in Double Figures 4 in Double Figures Bench Scores More Opp. Bench Scores More Opp. Bench Scoring tied Wearing Black Wearing White Wearing Gray On ESPN/2/U On Pac-12 Networks	0-4 10-1 0-0 1-9 9-8 1-0 1-2 3-1 0-1 8-8 0-0 2-0 5-4 4-3 7-7 0-0 1-0 6-4 1-4 3-2 2-6 7-1
Opp. shoots 50% or better Better FG% than Opp. FG% is Equal Opp. Better FG% Outrebounding Opp. Rebounds are Equal Outrebounded by Opp. Fewer TO than Opp. Turnovers are Equal More TO than Opp. 6 in Double Figures 5 in Double Figures 4 in Double Figures Bench Scores More Opp. Bench Scores More Bench scoring tied Wearing Black Wearing White Wearing Gray On ESPN/2/U	0-4 10-1 0-0 1-9 9-8 1-0 1-2 3-1 0-1 8-8 0-0 2-0 5-4 4-3 7-7 0-0 1-0 6-4 1-4 3-2 2-6
Opp. shoots 50% or better Better FG% than Opp. FG% is Equal Opp. Better FG% Outrebounding Opp. Rebounds are Equal Outrebounded by Opp. Fewer TO than Opp. Turnovers are Equal More TO than Opp. 6 in Double Figures 5 in Double Figures 4 in Double Figures Bench Scores More Opp. Bench Scores More Opp. Bench Scores More Bench scoring tied Wearing Black Wearing White Wearing Gray On ESPN/2/U On Pac-12 Networks On FS1	0-4 10-1 0-0 1-9 9-8 1-0 1-2 3-1 0-1 8-8 0-0 2-0 5-4 4-3 7-7 0-0 1-0 6-4 1-4 3-2 2-6 7-1 2-1

DAVIS FOURTH FRESHMAN ALL-TIME TO WIN PLAYER OF THE WEEK

Freshman Daejon Davis, who averaged 15.5 points, 6.0 rebounds and 4.5 assists to lead Stanford to road wins at Washington State and Washington, was voted the Pac-12 Player of the Week Jan. 15. Davis was the fourth Stanford freshman to win conference Player of the Week honors in school history and the first since Jan. 29, 2007, joining Brook Lopez, Jason Collins and Howard Wright. Davis posted his first career double-double with 16 points and a career-high 10 rebounds at Washington. Against Washington State, Davis scored 11 of his 15 points in the second half, including eight during a pivotal 24-5 Cardinal run that turned a nine-point second-half deficit into a 10-point lead.

POST PRESENCE

Stanford's starting post players, Reid Travis and Michael Humphrey, have combined to average 31.2 points and 15.7 rebounds per game. The duo is second in the conference among starting post players in both combined scoring and rebounding, the only pair to rank in the top-three in both categories in the conference. Travis is second in the Pac-12 in scoring at 19.8 ppg and is sixth in rebounding at 7.7 rpg. Humphrey is fourth in the conference in rebounding at 8.0 rpg, to go along with 11.4 ppg.

Pac-12's Post Players scoring and rebounding (Entering Saturday's games)

School	Players	Pts.	Reb.
USC	Boatwright/Metu	31.5	14.0
Stanford	Travis/Humphrey	31.2	15.7
Oregon St.	Tinkle/Eubanks	31.0	13.7
Arizona	Ayton/Ristic	30.4	17.5
California	Lee/Sueing	26.7	13.6
Washington St.	Franks/Bernstine	24.5	14.5
Utah	Collette/Rawson	23.8	11.2
Oregon	Brown/White	21.6	10.4
Colorado	King/Bey	20.4	13.0
UCLA	Welsh/Goloman	19.5	14.7
Washington	Timmins/Dickerson	19.4	13.7
Arizona St.	White/Mitchell	18.7	14.3

PICKENS' OUTSIDE TOUCH

Since returning from injury eight games ago at the beginning of Pac-12 play, Dorian Pickens leads the team in three pointers (23) and is second on the team in scoring during conference games (15.5). He ranks 12th in the Pac-12 in scoring during conference action and is fourth in the league in three pointers per game (2.9). He matched his career-high with seven threes (7-for-10) in the win at Washington State. Pickens owns 153 career three pointers, which is tied for 13th in school history.

HUMPHREY CONTROLLING THE GLASS

Michael Humphrey, who was among the Pac-12 leaders in rebounding last season, ranks fourth in the Pac-12 in rebounding with an average of 8.0 rpg. The forward ranks third in the conference and 61st nationally in defensive rebounds per game (6.3 drpg). He posted a career-high 18 rebounds against Pacific on Nov. 12. The senior, who is averaging 11.4 ppg, has four double-doubles this year.

LAST TIME OUT

USC's Jonah Mathews scored 18 points and the Trojans escaped with a 69-64 victory over Stanford on Wednesday night at the Galen Center in Los Angeles. Trailing by 15 points at the break, Stanford regrouped to start the second half with a 15-7 spurt. Dorian Pickens made 6 of 6 free throws and Reid Travis added five points to cut the Cardinal's deficit to 48-41. Travis led Stanford with 16 points. Michael Humphrey and Pickens each added 14 points. Chimezie Metu added 12 points and 10 rebounds for the Trojans.

FLOOR BURNS STAT COMES TO THE FARM

During his standout collegiate career at Kansas, Jerod Haase was known for his energy and passion on the court, diving for loose balls and taking charges, whatever he could do to help his team win. During his time with the Jayhawks, the "floor burns" stat was created in his honor and is still tracked by the program. Haase totaled 167 in the 1996-97 season. For the second season, Stanford is tracking floor burns as an official stat throughout the year.

FLOOR BURNS

Daejon Davis	46
Michael Humphrey	30
Oscar da Silva	24
Josh Sharma	19

Dorian Pickens18	Robert Cartwright11
Reid Travis18	Kodye Pugh6
Kezie Okpala17	Blake Pagon3
Isaac White13	TOTAL205



DAVIS CONTROLS THE POINT

Freshman Daejon Davis has started all 19 games he has played in. He averaged 15.0 points, 6.0 assists and 5.4 rebounds during Stanford's recent five-game winning streak. After averaging 7.0 ppg in his first five games, he is averaging 10.7 points in his last 14 contests.

Highlighting his play during conference action is the 50-foot heave to win the game as the buzzer sounded against USC. The freshman registered a career-high 22 points and matched his career-high with seven assists in leading Stanford to a double overtime victory over UCLA. He posted his first career double-double with 16 points and 10 rebounds in the win at Washington.

OKPALA MAKING IMMEDIATE IMPACT

Freshman KZ Okpala made his collegiate debut nine games ago and has made an immediate impact. The forward is fourth on the team in scoring at 9.9 ppg. He is also averaging 3.6 rebounds in 29.6 minutes per game. Okpala, who has started seven of the nine games he has played in, scored a career-best 21 points at Washington State.

DAVIS' BUZZER-BEATER WAS FIRST IN 14 SEASONS

Daejon Davis' 50-foot shot to defeat USC at the buzzer Jan. 7 was the first game-winning buzzer-beater for the Cardinal in 14 seasons. On March 3, 2004, Matt Lottich hit a desperation three-pointer as time expired to give No. 1 and undefeated Stanford a 63-61 victory over Washington State at Beasley Coliseum. Davis' buzzer-beater was the first for the Cardinal at Maples Pavilion since Nick Robinson connected on a 35-foot running jumper at the buzzer to give No. 2 Stanford an 80-77 victory over No. 12 Arizona on Feb. 7, 2004.

PRESEASON HONORS FOR REID TRAVIS

Reid Travis, the Pac-12 Conference's leading returning scorer (17.4 ppg) and rebounder (8.9 rpg), entered the year with several preseason accolades.

- Naismith Trophy (National Player of the Year) preseason watch list
- Lute Olson Award (Player of the Year who played two years) watch list
- Oscar Robertson Trophy (Player of the Year) preseason watch list
- Karl Malone Award (Power Forward of the Year) preseason watch list
- Preseason All-America selection by ESPN's Jeff Goodman
- 29th best player in the nation by ESPN's college basketball analysts
- 30th best player in the nation by CBS Sports' basketball analysts
- Consensus preseason First Team All-Pac-12 selection

MOST POWER FIVE OPPONENTS IN FIVE YEARS

Stanford's challenging nonconference schedule included four opponents from power five conferences. The Cardinal played North Carolina (ACC), Florida (SEC), Ohio State (Big Ten) and Kansas (Big 12), with all but the UNC contest taking place away from Maples Pavilion. It's the most power five conference opponents in five years, since the Cardinal faced Missouri (SEC), Minnesota (Big Ten), NC State (ACC) and Northwestern (Big Ten) during its 2012 slate. Stanford went 1-3 in those games, defeating Northwestern (70-68) on the road.

WIN NO. 100 FOR HAASE

The Dec. 17 victory over San Francisco was head coach Jerod Haase's 100th career coaching victory. He is in his sixth season as a head coach and second with Stanford, following four successful seasons at UAB. He is 25-26 in his second season as head coach of the Cardinal.

WHITE POSTS BEST DEBUT MARK SINCE 1977

Freshman Isaac White's 17-point performance against Cal Poly in the season opener on Nov. 10 was the second-most points by a true freshman in his collegiate debut in the 103-year history of the program. White ranks sixth on the team in scoring at 7.8 ppg.

PETER SAUER CAPTAINSHIP

Jerod Haase announced the establishment of the Peter Sauer Captainship this season, naming Reid Travis, Dorian Pickens and Michael Humphrey captains. The three wear patches on their uniforms honoring the legacy of the late Peter Sauer, a team captain and leader of Stanford's 1998 Final Four team. Stanford will celebrate the 20-year anniversary of the 1998 Final Four team Feb. 24 vs. Washington State.

THE FOURTH-YEAR CLASS

The four members of Stanford's fourth-year class - Reid Travis, Dorian Pickens, Michael Humphrey and Robert Cartwright - accounted for 62.6 percent of the team's scoring and 55.4 percent of the team's rebounding last season. Pickens and Humphrey are true seniors, while Travis and Cartwright have each had their medical hardship waivers granted and are redshirt juniors with another year of eligibility remaining after this season. Cartwright missed the entire 2015-16 season with a compound fracture of his right forearm sustained in preseason practice on Nov. 2, 2015. Travis was forced to miss the final 22 games of the 2015-16 season with a right leg injury.

TOP-TIER RECRUITING CLASS

After signing a consensus top-25 national recruiting class last season, the Cardinal once again inked one of the nation's top classes for 2018. On Nov. 8, Stanford announced the signing of 6-5 guard Cormac Ryan from New York, New York, and 7-0 forward Keenan Fitzmorris of Overland Park, Kansas, Fitzmorris is the younger brother of Stanford women's volleyball All-American Audriana Fitzmorris.

SEEING DOUBLE

Stanford individuals have totaled 14 double-doubles in the first 21 games, with seven from Reid Travis, four Michael Humphrey, and one each from Daejon Davis, Dorian Pickens and Oscar da Silva.

Player	Opponent	Minutes	Points	Rebounds
Reid Travis	Cal Poly	35	26	12
Michael Humphrey	Pacific	31	26	18
Oscar da Silva	Eastern Washingto	on 38	12	17
Michael Humphrey	Northeastern	31	17	11
Reid Travis	Portland State	34	28	14
Michael Humphrey	Montana	27	12	12
Reid Travis	Long Beach State	39	26	11
Michael Humphrey	California	28	15	13
Dorian Pickens	UCLA	44	26	10
Reid Travis	UCLA	26	18	11
Reid Travis	USC	35	29	10
Daejon Davis	Washington	39	16	10
Reid Travis	Arizona State	36	18	10
Reid Travis	Arizona	36	20	10

FIFTH IN PAC-12 PRESEASON POLL

Stanford was selected fifth in the Pac-12 Conference media preseason poll. The Cardinal totaled 182 points to place fifth in a vote of the media members. Stanford was also picked fifth in the 2014-15 preseason poll. The Cardinal finished ninth in the conference last season.





0 KZ Okpala

F•6-8•195•Fr. Los Angeles, Calif. Esperanza HS



1 Daejon Davis

G•6-3•175•Fr. Seattle, Wash. Garfield HS




Robert Cartwright

G•6-2•180•R-Jr. Pasadena, Calif. Flintridge Prep



4 Isaac White

G•6-1•185•Fr. Adelaide, Australia Sacred Heart College HS



5 Kodye Pugh

F•6-8•205•R-Fr. Baltimore, Md. Blair Academy (N.J.)



10 Michael Humphrey

F•6-9•245•Sr. Phoenix, Ariz. Sunnyslope HS



11 Dorian Pickens

G•6-5•215•Sr. Phoenix, Ariz. Pinnacle HS



13 Oscar da Silva

F•6-9•210•Fr. Munich, Germany Ludwig Gymnasium




14 Marcus Sheffield

F•6-5•180•Jr. Alpharetta, Ga. Chattahoochee HS



Rodney Herenton

G•6-1•155•So. Chicago, Ill. Stevenson HS



20 Josh Sharma

C • 7-0 • 220 • Jr. Lexington, Mass. Northfield Mount Hermon School



21 Cameron Walker

F•6-7•200•Jr. Santa Maria, Calif. Righetti HS



Reid Travis

F•6-8•245•R-Jr. Minneapolis, Minn. DeLaSalle HS



25 Blake Pagon

G•6-4•190•So. Haymarket, Va. Battlefield HS



Trevor Stanback

F•6-11•220•So. Pasadena, Calif Maranatha HS



Jerod Haase

Anne and Tony Joseph Director of Men's Basketball



Jeff Wulbrun

James C. Gaither Assistant Coach of Men's Basketball



Adam Cohen

Assistant Coach



Jesse Pruitt

Assistant Coach



Tom Orlich

Assistant to the Head Coach



John Janovsky

Director of Operations



Brandon Dunson

Director of Basketball Development



Cory Schlesinger

Sports Performance Coach



Dominic Vincentini

Athletic Trainer



The Anne and Tony Joseph Director of Men's Basketball Jerod Haase

Overall: 105-80 (Sixth Season) **Stanford:** 25-27 (Second Season)

After being introduced as the Anne and Tony Joseph Director of Men's Basketball by Jaquish & Kenninger Director of Athletics Bernard Muir on March 25, 2016, Jerod Haase developed a strong relationship with his program and instilled an invested, tough and selfless attitude among his student-athletes.

In his first year at the helm of the Cardinal program, Stanford posted 14 wins against one of the toughest schedules in the nation. Redshirt sophomore Reid Travis earned First Team All-Pac-12 and NABC All-District honors, developing into one of the top players in the conference on both ends of the court. His program finished in the top-10 percent among men's basketball programs nationally in the classroom as well.

Haase and his staff signed a top-tier recruiting class that is rated as high as No. 10 nationally in the 2017 rankings, welcoming the four-member class to The Farm for the 2017-18 season.

Haase arrived on The Farm prior to the 2016-17 season after completing his fourth season as the head coach at UAB, where he led the Blazers to a regular-season Conference USA championship in 2016 and the program's 15th all-time NCAA Tournament appearance in 2015. Haase compiled an 80-53 overall record while improving the Blazers' win total every year.

Tabbed the 2016 Gene Bartow Conference USA Coach of the Year, Haase led the Blazers to a 26-5 overall record and a 16-2 conference mark while capturing their first regular-season title since 2011. Along the way, UAB established school records for overall victories (26), conference wins (16), road wins (10) and consecutive victories (14). Also named the 2016 National Association of Basketball Coaches (NABC) All-District Coach, Haase directed the Blazers to an NIT berth for the 12th time in school history. UAB also finished 16-0 at home in his final season at the helf of the Blazers, extending the nation's fifth-longest home winning streak to 25, while ranking among the nation's best in field goal percentage (.478 – 24th), assists per game (18.4 – 4th) and blocks per game (4th – 6.1).

Under Haase's guidance, UAB returned to the NCAA Tournament in 2015, shocking No. 3 seed Iowa State, 60-59, in the second round for the Blazers' first NCAA victory since 2005. UAB reached the Big Dance after claiming the program's first Conference USA Tournament title despite being seeded No. 4. The triumph marked UAB's first league tournament title since 1987, when the

HAASE'S HEAD COACHING CAREER

Year	School	Overall	Postseason
2012-13	UAB	16-17	
2013-14	UAB	18-13	
2014-15	UAB	20-16	NCAA Third Round
2015-16	UAB	26-7	NIT First Round
2016-17	Stanford	14-17	
2017-18	Stanford	11-10	
Sixth Season		105-80	2 Appearances

COACHING CAREER

2016-Present: Head Coach (Stanford)

2012-16: Head Coach (UAB)

2004-05, 2006-07, 2008-09: Director of Operations (North Carolina) **2003-04, 2005-06, 2007-08, 2009-12:** Assistant Coach (North Carolina)

1999-2003: Administrative Assistant (Kansas)

COLLEGE CAREER/HONORS

1992-93: California **1994-97:** Kansas

Big Eight Newcomer of the Year (1995)

Second Team All-Big Eight (1995)

Big Eight All-Defensive Team (1996)

big Light All-Delensive realli (199

Third Team All-Big XII (1996)

GTE Second Team Academic All-American (1996) GTE First Team Academic All-American (1997) Kansas Male Scholar Athlete of the Year (1997)

PERSONAL

Birthdate: April 1, 1974

Age: 42

Hometown: South Lake Tahoe, Calif.

Education: Kansas (B.S., Business Administration, 1997), Kansas (M.S., Business, 2000)

Wife: Mindy

Children: Gavin (11), Garrett (7) and Gabrielle (4)

Blazers won the Sun Belt Conference Tournament. More impressively, Haase successfully developed a roster comprised of 10 underclassmen – all players recruited by Haase and his staff – and finished 20-16 overall while guiding the third-youngest team in NCAA Division I.

The Blazers made impressive strides under Haase's leadership during the 2013-14 campaign, finishing 18-13 overall while notching three victories against teams that qualified for the NCAA Tournament. Of UAB's 18 victories, perhaps none were more impressive than the Blazers' 63-59 home win against No. 16 North Carolina. UAB was ranked in the top five nationally in rebounding throughout the season and finished the year ranked second in the country at 44.5 boards per game.

During Haase's first year with the Blazers in 2012-13, UAB won six of its final nine regular-season Conference USA games and collected a victory in the conference tournament.

Prior to arriving at UAB, Haase played for Roy Williams at Kansas and spent 13 years on Williams' staff with the Jayhawks and Tar Heels. A 1997 graduate of Kansas with a degree in business administration, Haase got his start as Kansas' Director of Operations from 1999-2003. During that time, the Jayhawks reached the 2002 Final Four and the national championship game in 2003.

When Williams was named head coach at North Carolina prior to the 2003-04 season, he brought Haase with him as an assistant coach and director of operations, a title Haase held from 2003-09. Haase then served exclusively as an assistant coach during his final three seasons with the Tar Heels.

A native of South Lake Tahoe, Haase attended California in 1992-93 before transferring to Kansas. He helped lead the Jayhawks to three consecutive conference titles and finished his career ranked in the school's top 10 in assists, three-point field goals and steals. Haase started 99 of 101 games at Kansas and scored 1,264 points, averaging 12.5 per game and reaching double figures 74 times. While at Kansas, Haase was a candidate for the Naismith and Wooden Awards.

As a senior in 1996-97, Haase started alongside Jacque Vaughn, Scot Pollard, Paul Pierce and Raef LaFrentz as Kansas finished with a 34-2 record while averaging 12.0 points per game despite playing with a broken wrist. As a sophomore in 1994-95, Haase averaged 15.0 points and was named the Big Eight Conference Newcomer of the Year and also tabbed a second-team all-conference selection.

Haase was a first-team GTE Academic All-American as a senior, a second-team Academic All-American as a junior and a three-time academic all-conference pick. The Jayhawks' Male Scholar-Athlete of the Year in 1997, Haase later earned a master's degree in business at Kansas in 2000.

 $Haase\ started\ 23\ games\ in\ 1992-93\ as\ a\ freshman\ at\ California, teaming\ with\ Jason\ Kidd\ in\ the\ backcourt.$

In 2017, Haase joined the National Advisory Board of the Positive Coaching Alliance, the organization that uses the power of positive reinforcement to pursue winning and the more important goal of teaching life lessons through sports.

Haase, 42, and his wife, the former Mindy Meidinger, have three children: Gavin (11), Garrett (7) and Gabrielle (4).



0 • F • KZ OKPALA • FR • 6-8 • 195 • LOS ANGELES, CALIF. • ESPERANZA HS • UNDECLARED



CAREER HIGHS

Points	21, at Washington State (1/11/18)
Rebounds	7, vs. Arizona (1/20/18)
Assists	
Steals	3, vs. USC (1/7/18)
Minutes	37, vs. California (12/30/17)

SEASON HIGHS

Points	21, at Washington State (1/11/18)
Rebounds	7, vs. Arizona (1/20/18)
Assists	
Steals	3, vs. USC (1/7/18)
Minutes	37, vs. California (12/30/17)

2017-18 (Career)

6 (6)

0 (0)

1(1)

0(0)

Arizona St.

Category

Double-doubles

Double-figure pts.

Double-figure reb.

20-point games

30-point games

2017-18 GAME-BY-GAME

Opponent	Min.	FG	3F6	FT	0	D	R	PF	A	TO	В	S	Pts
Cal Poly				DNP									
Pacific				DNP									
EWU				DNP									
Northeastern				DNP									
N. Carolina				DNP									
Florida				DNP									
Ohio St.				DNP									
Portland St.				DNP									
Montana				DNP									
Long Beach St				DNP									
Denver				DNP									
San Francisco				DNP									
Kansas	28	2-8	1-2	1-2	0	2	2	3	0	0	1	2	6
California*	37	3-9	0-1	5-12	1	2	3	2	3	2	1	1	-11
UCLA*	34	5-16	0-2	3-6	2	2	4	5	1	0	0	0	13
USC*	25	5-11	0-2	1-2	1	2	3	4	0	0	0	3	_11
Wash. St.	29	6-11	1-2	8-9	1	2	3	3	0	3	0	0	21
Washington*	30	3-8	0-1	4-9	1	2	3	2	1	3	0	0	10
Arizona St.*	34	1-8	0-1	2-4	1	3	4	3	5	2	1	0	4
Arizona*	30	3-10	0-1	4-4	3	4	7	2	0	2	0	0	10
USC*	19	1-4	0-0	1-2	1	2	3	0	1	4	0	0	3
UCLA													
Oregon St.													
Oregon													
Utah													
Colorado													
Washington													
Wash. St.													
Arizona													

- Made collegiate debut nine games ago, has started seven games
- Is averaging 29.6 minutes and 9.9 points in his nine games
- Season-best 21 points in 29 minutes at Washington State
- Played most minutes on roster (37) against Cal, posting 11 pts.
- Made collegiate debut vs. Kansas with six points in 28 minutes
- · 2017 graduate of Esperanza High School in Anaheim
- Ranked No. 27 by Scout, No. 30 by Rivals and No. 42 by ESPN
- · Orange County Register Boys Basketball Player of the Year
- Ball Is Life All-American
- · Ranked as the top small forward in the state of California
- · Guided Esperanza HS to its first CIF State Division II championship in school history
- · Set Esperanza High School's single-season record for scoring average
- Averaged 30 points, 11 rebounds and two blocks per game as a senior in 2017
- · Posted 974 points during his senior campaign, one of the highest totals in Orange County history
- · Established a school single-game record 46 pts (breaking own record) in a win over Crossroads
- Two-time Crestview League Player of the Year (junior and senior season)
- · Averaged 23 pts. per game as a junior guiding Esperanza to its first conference title in four years
- Growth spurt transformed the 5-10 freshman in 2014 to a 6-8 senior in 2016

CAREER STATISTICS

Year	G-Gs	Min	Fg-Fga	Pct	3р-3ра	Pct	Ft-Fta	Pct	Rel	Avg	Pf	Ast	То	Blk	St	Тр	Avg
2017-18	9-7	266	29-85	.341	2-12	.167	29-50	.580	32	3.6	24	11	16	3	6	89	9.9

1 • G • DAEJON DAVIS • FR • 6-3 • 175 • SEATTLE, WASH. • GARFIELD HS • UNDECLARED

Category 201
Double-doubles

Double-figure pts.

20-point games

30-point games

Double-figure rebs.



CAREER HIGHS

Points	22, vs. UCLA (1/4/18)
Rebounds	10, at Washington (1/13/18)
Assists	8, vs. Arizona State (1/17/18)
Steals	5, Denver (12/15/17)
Minutes	45, vs. UCLA (1/4/18)

SEASON HIGHS

Points	22, vs. UCLA (1/4/18)
Rebounds	10, at Washington (1/13/18)
Assists	8, vs. Arizona State (1/17/18)
Steals	5, Denver (12/15/17)
Minutes	45, vs. UCLA (1/4/18)

2017-18 (Career)

1(1)

9 (9)

1(1)

2 (2)

0(0)

- Has started all 19 games he has played in
- Became fourth freshman in school history to be named Pac-12
 Player of the Week, first career double-double at Washington
- Hit 50-foot buzzer-beater to give Stanford the win over USC
- Averaging 10.7 points in his last 14 contests after averaging 7.0 ppg in his first five career games
- · Has totaled 34 assists in the last seven games
- Posted career-highs in points (22) and assists (7) in a career-long 45 minutes in win over UCLA
- 37 points, 10 rebounds, 9 assists and 5 steals in two-game span against Montana and Denver
- Finished with 17 points in 38 minutes against Montana
- Served as the starting point guard in his collegiate debut against Pacific. Missed season opener
- · Posted 15 points in 26 minutes against Ohio State in the PK80
- Consensus top-50 prospect in 2017 class, ranked 39th by Scout, 58th by ESPN and 47th by Rivals
- · Consensus top-15 national prospect at his position
- Selected to the 2015-16 USA Basketball Men's Junior National Team
- One of 18 finalists for the 2016 USA Basketball men's Under-17 World Championship Team
- Led the Garfield HS to Washington's Class 3A state championship game as a senior in 2017

CAREER STATISTICS

Year	G-Gs	Min	Fg-Fga	Pct	3р-3ра	Pct	Ft-Fta	Pct	Reb	Avg	Pf	Ast	То	Blk	St	Тр	Avg
2017-18	19-19	560	64-131	.489	12-30	.400	45-67	.672	78	4.1	43	82	83	5	16	185	9.7

Cal Poly	Opponent	Min.	FG	3FG	FT	0	D	R	PF	A	TO	В	S	Pts
EWU* 32 0-5 0-0 2-4 3 3 6 1 3 4 0 0 2 Northeastern* 27 4-10 0-1 2-4 0 4 4 4 6 5 0 1 10 N. Carolina* 28 3-5 0-0 4-6 0 8 8 3 3 5 0 1 10 Florida* 29 4-5 0-0 1-1 1 2 3 3 7 6 0 0 9 Ohio St.* 26 5-11 0-2 5-10 0 4 4 5 3 3 1 1 0 15 Portland St.* 32 2-5 1-2 3-6 1 3 4 1 5 11 1 0 8 Montana* 38 5-8 1-3 6-6 1 4 5 1 4 5 0 1 4 5 0 0 0 17 Long Beach St. DNP Denver* 37 7-10 3-5 3-5 3-5 1 4 5 2 5 5 4 0 0 5 20 San Francisco* 15 1-3 0-1 0-0 0 2 2 2 4 2 8 0 0 2 Galifornia* 24 1-1 1-1 0-0 0 0 0 0 3 3 3 2 0 0 0 3 UCLA* 45 8-11 1-2 5-8 1 4 5 3 7 2 1 0 2 USC* 37 4-9 1-3 0-0 0 5 5 0 6 5 1 2 9 Wash. St.* 17 6-7 2-3 1-2 0 2 2 4 4 0 0 0 0 15 Washington* 39 6-13 1-2 3-4 2 8 10 1 5 7 1 1 16 Arizona* 15 1-4 0-0 0-0 0-0 0 2 2 1 1 2 2 0 1 2 0 1 2 USC* 33 1-6 1-4 3-4 0 0 0 3 3 1 2 2 0 0 1 6 Washington* 31 1-4 0-0 0 0-0 0 2 2 2 1 1 2 2 0 1 2 Washington* 31 1-4 0-0 0 0-0 0 0 2 2 2 1 0 2 2 0 1 2 Washington 3 1-6 1-4 0 0 0 0 0 0 0 0 0 0 0	Cal Poly				DNP									
Northeastern* 27	Pacific*	26	1-2	0-0	2-2	0	1	1	4	5	3	0	2	4
N. Carolina* 28 3-5 0-0 4-6 0 8 8 3 3 5 0 1 10	EWU*	32	0-5	0-0	2-4	3	3	6	1	3	4	0	0	2
Florida* 29 4-5 0-0 1-1 1 2 3 3 3 7 6 0 0 9 9 0 hio St.* 26 5-11 0-2 5-10 0 4 4 5 3 3 1 0 15 Portland St.* 32 2-5 1-2 3-6 1 3 4 1 5 11 1 0 8 Montana* 38 5-8 1-3 6-6 1 4 5 1 4 5 10 0 17 1 0 8 9 1 1 1 1 1 1 1 1 1 1 1 1 1 1 1 1 1 1	Northeastern*	27	4-10	0-1	2-4	0	4	4	4	6	5	0	1	10
Ohio St.* 26 5-11 0-2 5-10 0-4 4 5 3 3 1 1 10 18 Portland St.* 32 2-5 1-2 3-6 1 3 4 1 5 11 1 0 8 Montana* 38 5-8 1-3 6-6 1 4 5 1 4 5 0 0 17 Long Beach St. DNP Denver* 37 7-10 3-5 3-5 1 4 5 2 5 4 0 5 20 San Francisco*15 1-3 0-1 0-0 0 2 2 4 2 8 0 0 2 Kansas* 20 1-6 0-0 0-0 3 1 4 1 2 4 0 0 2 Gulfdrinia* 24 1-1 1-1 0-0 0 0	N. Carolina*	28	3-5	0-0	4-6	0	8	8	3	3	5	0	1	10
Montana St. St.	Florida*	29	4-5	0-0	1-1	1	2	3	3	7	6	0	0	9
Montana* 38 5-8 1-3 6-6 1 4 5 0 0 1 Long Beach St. DNP Denver* 37 7-10 3-5 3-5 1 4 5 0 0 2 2 4 2 8 0 0 2 2 4 2 8 0 0 2 2 4 2 8 0 0 2 2 4 2 8 0 0 2 2 4 2 8 0 0 2 2 4 2 8 0 0 2 2 4 2 8 0 0 2 2 4 0 0 0 2 2 4 0 0 0 2 2 4 0 0 0 2 2 1 0 0 0 0 0 0 0 0 0	Ohio St.*	26	5-11	0-2	5-10	0	4	4	5	3	3	1	0	15
Day	Portland St.*	32	2-5	1-2	3-6	1	3	4	1	5	11	1	0	8
Denver* 37	Montana*	38	5-8	1-3	6-6	1	4	5	1	4	5	0	0	17
San Francisco* 15	Long Beach St.				DNP									
Kansas* 20 1-6 0-0 0-0 3 1 4 1 2 4 0 0 2 California* 24 1-1 1-1 0-0 0 0 0 0 3 3 2 0 0 3 UCLA* 45 8-11 1-2 5-8 1 4 5 3 7 2 1 0 22 USC* 37 4-9 1-3 0-0 0 5 5 0 6 5 1 2 9 Wash. St.* 17 6-7 2-3 1-2 0 2 2 4 4 0 0 0 1 5 Washington* 39 6-13 1-2 3-4 2 8 10 1 5 7 1 1 16 Arizona St.* 40 4-10 0-1 5-5 0 5 5 1 8 4 0 3 13 Arizona* 15 1-4 0-0 0-0 0-0 2 2 1 1 2 2 0 1 2 0 1 2 USC* 33 1-6 1-4 3-4 0 3 3 1 2 3 0 0 6 UCLA Oregon Utah Colorado Washington	Denver*	37	7-10	3-5	3-5	1	4	5	2	5	4	0	5	20
California* 24 1-1 1-1 0-0 0 0 0 3 3 2 0 0 3 UCLA* 45 8-11 1-2 5-8 1 4 5 3 7 2 1 0 2 Wash. St.** 17 6-7 2-3 1-2 0-2 2 4 4 0 0 0 0 0 0 1 5 7 1 1 16 1 1 6-7 2-3 1-2 0 2 2 4 4 0 0 0 0 0 0 0 0 0 0 0 0 0 0 0 0 0 0 0 0 0 0 0 0 0 0 0 0 0 0 0 0 0 0 0 0 0 0 0 0 0 0 0	San Francisco*	15	1-3	0-1	0-0	0	2	2	4	2	8	0	0	2
UCLA* 45 8-11 1-2 5-8 1 4 5 3 7 2 1 0 22 USC* 37 4-9 1-3 0-0 0 5 5 0 6 5 1 2 9 Wash. St.* 17 6-7 2-3 1-2 0-2 2 2 2 4 4 0 0 0 0 15 Washington* 39 6-13 1-2 3-4 2 8 10 1 5 7 7 1 1 16 Arizona St.* 40 4-10 0-1 5-5 0 5 5 1 8 4 0 3 3 3 JCC* 33 1-6 1-4 3-4 0 3 3 1 2 2 3 0 0 6 UCLA Oregon Utah Colorado Washington Wash. St. Arizona	Kansas*	20	1-6	0-0	0-0	3	1	4	1	2	4	0	0	2
SCR 37 4-9 1-3 0-0 0 5 5 0 6 5 1 2 9	California*	24	1-1	1-1	0-0	0	0	0	3	3	2	0	0	3
Wash. St.* 17 6-7 2-3 1-2 0 2 2 4 4 0 0 0 15 Washington* 39 6-13 1-2 3-4 2 8 10 1 5 7 1 1 16 Arizona 51.* 40 4-10 0-1 5-5 0 5 5 1 8 4 0 3 13 Arizona* 15 1-4 0-0 0-0 0 2 2 1 2 2 0 1 2 UCLA 0 0 0 0 3 3 1 2 3 0 0 6 UCLA 0 0 0 0 0 3 3 1 2 3 0 0 6 UCLA 0 0 0 0 0 3 3 1 2 3 0 0 6 <	UCLA*	45	8-11	1-2	5-8	1	4	5	3	7	2	1	0	22
Washington* 39 6-13 1-2 3-4 2 8 10 1 5 7 1 1 16 Arizona S1.** 40 4-10 0-1 5-5 0 5 5 1 8 4 0 3 13 Arizona* 15 1-4 0-0 0-0 0 2 2 1 2 2 0 1 2 UCLA UCLA 0 3-4 0 3 3 1 2 3 0 0 6 Ucla 0 0 0 2 2 1 2 3 0 0 6 Ucla 0 0 0 3 3 1 2 3 0 0 6 Ucla 0 0 0 0 3 3 1 2 3 0 0 6 Ucla 0 0 0	USC*	37	4-9	1-3	0-0	0	5	5	0	6	5	1	2	9
Arizona St.* 40 4-10 0-1 5-5 0 5 5 1 8 4 0 3 13 Arizona* 15 1-4 0-0 0-0 0 2 2 1 2 2 0 1 2 USC* 33 1-6 1-4 3-4 0 3 3 1 2 3 0 0 6 UCLA Oregon St. Oregon Utah Colorado Washington Wash. St. Arizona	Wash. St.*	17	6-7	2-3	1-2	0	2	2	4	4	0	0	0	15
Arizona* 15 1-4 0-0 0-0 0 2 2 1 2 2 0 1 2 USC* 33 1-6 1-4 3-4 0 3 3 1 2 3 0 0 6 UCLA Oregon St. Oregon Utah Colorado Washington Wash. St. Arizona	Washington*	39	6-13	1-2	3-4	2	8	10	1	5	7	1	1	16
USC* 33 1-6 1-4 3-4 0 3 3 1 2 3 0 0 6 UCLA Oregon Utah Colorado Washington Wash. St. Arizona	Arizona St.*	40	4-10	0-1	5-5	0	5	5	1	8	4	0	3	13
UCLA Oregon St. Oregon Utah Colorado Washington Wash. St. Arizona	Arizona*	15	1-4	0-0	0-0	0	2	2	1	2	2	0	1	2
Oregon St. Oregon Utah Colorado Washington Wash. St. Arizona	USC*	33	1-6	1-4	3-4	0	3	3	1	2	3	0	0	6
Oregon Utah Colorado Washington Wash. St. Arizona	UCLA													
Utah Colorado Washington Wash. St. Arizona	Oregon St.													
Colorado Washington Wash. St. Arizona	Oregon													
Washington Wash. St. Arizona	Utah													
Wash. St. Arizona	Colorado													
Arizona	Washington													
	Wash. St.													
Arizona St.	Arizona													
	Arizona St.													

2 • G • ROBERT CARTWRIGHT • JR • 6-2 • 180 • PASADENA, CALIF. • FLINTRIDGE PREPARATORY • SCIENCE, TECHNOLOGY & SOCIETY

Category


Double-doubles

20-point games

30-point games

Double-figure pts.

Double-figure asts.



CAREER HIGHS

Points	21, vs. Washington State (1/12/17)
Rebounds	6, vs. Kansas (12/21/17)
Assists	
Steals	3, 3x, last vs. Florida (11/23/17)
Minutes	40, at Long Beach State (12/3/17)

SEASON HIGHS

Rebounds 6, vs. Kansas (12/21/17)
Assists6, at Long Beach State (12/3/17)
Steals 3, vs. Florida (11/23/17)
Minutes40, at Long Beach State (12/3/17)

2017-18 (Career)

5 (14)

0 (0)

0(1)

0 (0)

2017-18 GAME-BY-GAME

Opponent	Min.	FG	3FG	FT	0	D	R	PF	A	T0	В	S	Pts
Cal Poly*	32	4-9	2-4	0-0	0	2	2	0	4	3	0	1	10
Pacific	23	2-5	1-3	4-4	0	0	0	3	5	1	0	1	9
EWU	20	4-8	1-3	3-6	0	2	2	3	1	0	0	1	12
Northeastern	28	2-7	0-3	0-0	0	4	4	2	4	1	0	2	4
N. Carolina	26	0-5	0-1	2-4	0	4	4	1	4	1	0	2	2
Florida	23	6-10	2-4	3-3	0	2	2	2	4	2	0	3	17
Ohio St.	24	3-10	2-7	0-0	0	1	1	2	1	1	0	0	8
Portland St.	25	7-10	3-4	2-2	0	0	0	4	2	2	1	1	19
Montana*	33	3-7	1-2	4-4	1	1	2	0	5	1	0	1	11
Long Beach St.*	40	3-10	0-3	0-0	0	2	2	2	6	4	0	0	6
Denver*	24	1-6	1-5	0-0	0	5	5	1	5	0	0	0	3
San Francisco*	36	0-5	0-4	3-4	1	3	4	2	4	2	0	0	3
Kansas*	33	3-7	1-3	0-0	3	3	6	2	4	5	0	1	7
California	17	1-3	1-2	1-2	0	1	1	0	3	1	0	0	4
UCLA				DNP									
USC				DNP									
Wash. St.	8	0-0	0-0	0-0	0	1	1	1	3	0	0	0	0
Washington	1	0-0	0-0	0-0	0	0	0	0	0	0	0	0	0
Arizona St.				DNP									
Arizona				DNP									
USC	6	0-1	0-1	0-0	0	0	0	0	2	0	0	0	0
UCLA													
Oregon St.													
Oregon													
Utah													
Colorado													
Washington													
Wash. St.													
Arizona													

- Has played 17 games with six starts
- Fifth in the Pac-12 in assist/turnover ratio (2.4)
- Averaging 23.5 minutes per game this season
- · Played a career-long 40 minutes at Long Beach State
- Season-high 19 points in 25 minutes vs. Portland State
- · Played in all 31 games with 12 starts last season
- Averaged 24.7 minutes, played 20+ minutes in 26 contests
- · Finished last season ranked seventh in the conference in assists (4.2) in conference play
- Ranked fourth in Pac-12 in assist/turnover ratio (2.6) in conference play and sixth overall (2.3)
- · Career-high 21 points to go along with seven assists against Washington State last year
- Career-highs in assists (9) and rebounds (5) to along with 18 points at UCLA last season
- Entered 2015-16 season as the starting point guard before he suffered a compound fracture
 of his right forearm in preseason practice, which required season-ending surgery

CAREER STATISTICS

Year	G-Gs	Min	Fg-Fga	Pct	3р-3ра	Pct	Ft-Fta	Pct	Reb	Avg	Pf	Ast	То	Blk	St	Тp	Avg
2014-15	36-1	399	23-64	.359	12-36	.333	11-17	.647	34	0.9	38	24	13	1	9	69	1.9
2015-16	-	-	-	-	-	-	-	-	-	-	-	-	-	-	-	-	
2016-17	31-12	765	74-209	.354	28-104	.269	32-42	.762	56	1.8	50	110	48	1	30	208	6.7
2017-18	17-6	399	39-103	.379	15-49	.306	22-29	.759	36	2.1	25	57	24	1	13	115	6.8
Totals	84-19	1563	136-376	.362	55-189	.291	65-88	.739	126	1.5	113	191	85	3	52	392	4.7

4 • G • ISAAC WHITE • FR • 6-1 • 185 • ADELAIDE, AUSTRALIA • SACRED HEARD COLLEGE HS • UNDECLARED

CAREER HIGHS

Points	20, vs. North Carolina (11/20/17)
Rebounds	5, vs. San Francisco (12/17/17)
Assists	3, vs. Eastern Washington (11/14/17)
Steals	2, vs. Portland St. (11/26/17)
Minutes	38. at Long Beach State (12/3/17)

SEASON HIGHS

Points	20, vs. North Carolina (11/20/17)
Rebounds	5, vs. San Francisco (12/17/17)
Assists	3, vs. Eastern Washington (11/14/17)
Steals	2, vs. Portland St. (11/26/17)
Minutes	38, at Long Beach State (12/3/17)

Double-figure pts.

Double-figure asts.

20-point games

30-point games

Category 201 Double-doubles

2017-18 (Career)

0(0)

6 (6)

0(0)

1(1)

0 (0)

- Has played in 20 games with nine starts, missed ASU game
- · Leads the Cardinal with 33 three pointers
- Posted a career-high 20 points against No. 9 North Carolina
- · Played a career-long 38 minutes at Long Beach State
- Has recorded five three pointers in a game twice this season
- · Connected on a three-pointer in first 11 games and 16 overall
- 17 points in his collegiate debut was most in nearly 40 years
- · One of Australia's top prospects
- Led South Australia to the 2017 national title
- Averaged 20.9 points, while also leading national team in assists, free throws (80)
- Posted a 53.6 shooting percentage from three-point range in high school
- Led South Australia team in scoring each of the his two years at the U20 Junior Championships
- Led U18 Australian team to a 50-3 record
- Named the Premier League's top Under 21 player playing for the Sturt Sabres
- Averaged 15.0 points his first season and nearly 30.0 points last season
- Posted a 65-point performance (10 three-pointers) against West Adelaide

CAREER STATISTICS

Year	G-Gs	Min	Fg-Fga	Pct	3р-3ра	Pct	Ft-Fta	Pct	Reb	Avg	Pf	Ast	То	Blk	St	Тр	Avg
2017-18	20-9	450	49-132	.371	33-98	.337	25-34	.735	33	1.7	19	17	22	0	5	156	7.8

2017-18 GAME-BY-GAME

Arizona St.

Cal Poly* 26 5-9 5-5 2-4 0 2 2 1 1 2 2 0 0 1 7 Pacific* 23 2-7 1-6 0-0 0 0 0 1 2 2 0 0 0 5 EWU* 36 2-10 1-7 0-0 0 2 2 2 3 3 0 0 0 0 0 0 Northeastern* 35 5-7 3-3 4-4 0 1 1 1 0 0 0 1 7 N. Carolina* 34 7-12 3-7 3-4 0 1 1 1 0 0 0 0 0 0 0 Florida* 24 1-7 1-5 2-2 0 2 2 0 0 1 0 0 0 0 0 0 0 0 0 0 0 0 0	Opponent	Min.	FG	3FG	FT	0	D	R	PF	A	ΤO	В	S	Pts
EWU* 36 2-10 1-7 0-0 0 2 2 3 3 0 0 0 0 5 Northeastern* 35 5-7 3-3 4-4 0 4 4 0 1 1 0 0 17 N. Carolina* 34 7-12 3-7 3-4 0 1 1 1 0 2 0 0 2 Florida* 24 1-7 1-5 2-2 0 2 2 0 1 0 0 0 5 Ohio St.* 33 2-8 1-6 4-4 0 1 1 2 0 4 0 0 0 9 Portland St.* 22 3-8 3-7 2-2 0 4 4 2 1 2 0 2 1 Montana 11 1-6 1-5 1-1 0 1 1 1 0 0 1 0 0 4 Long Beach St.* 38 6-11 5-10 0-2 0 1 1 1 1 0 0 1 0 0 4 Long Beach St.* 38 6-11 5-10 0-2 0 1 1 1 1 0 0 1 0 0 1 Denver 29 6-14 4-12 1-2 0 0 0 3 1 3 0 1 17 San Francisco 28 2-6 0-3 0-0 0 5 5 5 2 1 2 0 1 0 0 1 Kansas 19 1-6 1-5 2-2 0 2 2 0 1 1 0 0 0 1 UCLA 16 0-1 0-1 2-4 1 1 2 1 0 0 1 0 0 0 0 UCLA 16 0-1 0-1 2-4 1 1 2 1 0 0 0 0 0 0 0 0 0 0 0 0 UCLA 16 0-1 0-1 2-4 1 1 2 1 0 0 0 0 0 0 0 0 0 0 0 0 0 0 0 0	Cal Poly*	26	5-9	5-5	2-4	0	2	2	1	1	2	0	0	17
Northeastern* 35	Pacific*	23	2-7	1-6	0-0	0	0	0	1	2	2	0	0	5
N. Carolina* 34 7-12 3-7 3-4 0 1 1 1 0 0 2 0 0 2 Florida* 24 1-7 1-5 2-2 0 2 2 0 1 0 0 0 5 Ohio St.* 33 2-8 1-6 4-4 0 1 1 2 0 4 0 0 9 Portland St.* 22 3-8 3-7 2-2 0 4 4 2 1 2 0 2 1 Montana 11 1-6 1-5 1-1 0 1 1 1 0 0 1 0 0 4 Long Beach St.* 38 6-11 5-10 0-2 0 1 1 1 1 0 0 1 0 0 1 Denver 29 6-14 4-12 1-2 0 0 0 3 1 1 0 0 1 1 0 0 1 The strange of the str	EWU*	36	2-10	1-7	0-0	0	2	2	3	3	0	0	0	5
Florida* 24 1-7 1-5 2-2 0 2 2 0 1 0 0 0 5 Ohio St.* 33 2-8 1-6 4-4 0 1 1 2 0 4 0 0 9 Portland St.* 22 3-8 3-7 2-2 0 4 4 2 1 2 0 2 1 Montana 11 1-6 1-5 1-1 0 1 1 1 0 0 1 0 0 4 Long Beach St.* 38 6-11 5-10 0-2 0 1 1 1 1 1 0 0 1 0 0 1 Denver 29 6-14 4-12 1-2 0 0 0 0 3 1 3 0 1 17 San Francisco 28 2-6 0-3 0-0 0 5 5 2 1 2 0 1 0 0 5 California 7 0-2 0-2 0-0 0 1 1 0 0 1 0 0 0 0 UCLA 16 0-1 0-1 2-4 1 1 2 1 0 0 0 0 0 0 0 0 0 0 0 UCLA 16 0-1 0-1 2-4 1 1 2 1 0 0 0 0 0 0 0 0 0 0 0 0 0 UCLA 16 0-1 0-1 2-4 1 1 2 1 0 0 0 0 0 0 0 0 0 0 0 0 0 0 0 UCLA 16 0-1 0-1 2-4 1 1 2 1 0 0 0 0 0 0 0 0 0 0 0 0 0 0 0 0	Northeastern*	35	5-7	3-3	4-4	0	4	4	0	1	1	0	0	17
Ohio St.* 33 2-8 1-6 4-4 0 1 1 2 2 0 4 4 0 0 0 9 Portland St.* 22 3-8 3-7 2-2 0 4 4 2 2 1 2 0 2 1 2 0 2 1 Montana 11 1-6 1-5 1-1 0 1 1 1 0 0 1 0 0 4 2 0 2 1 1 Montana 11 1-6 1-5 1-1 0 0 2 0 1 1 1 1 0 0 1 0 0 4 Long Beach St.* 38 6-11 5-10 0-2 0 1 1 1 1 1 1 0 0 1 0 0 1 0 0 0 7 Denver 29 6-14 4-12 1-2 0 0 0 0 3 1 1 0 0 0 3 1 3 0 1 17 San Francisco 28 2-6 0-3 0-0 0 5 5 5 2 1 2 0 1 0 0 0 5 Galifornia 7 0-2 0-2 0-2 0-0 0 1 1 0 0 0 1 0 0 0 0 0 0 0 0 0 0 0	N. Carolina*	34	7-12	3-7	3-4	0	1	1	1	0	2	0	0	20
Portland St.** 22 3-8 3-7 2-2 0 4 4 2 1 2 0 2 1 Montana 11 1-6 1-5 1-1 0 1 1 0 0 0 4 Long Beach St.* 38 6-11 5-10 0-2 0 1 1 1 0 0 0 0 Denver 29 6-14 4-12 1-2 0 0 0 3 1 3 0 1 7 San Francisco 28 2-6 0-3 0-0 0 5 5 2 1 2 0 1 4 0 0 0 0 0 0 0 0 0 0 0 0 0 0 0 0 0 0 0 0 0 0 0 0 0 0 0 0 0 0 0	Florida*	24	1-7	1-5	2-2	0	2	2	0	1	0	0	0	5
Montana 11 1-6 1-5 1-1 0 1 1 0 1 0 0 4 Long Beach St.* 38 6-11 5-10 0-2 0 1 1 1 1 0 0 0 1 Denver 29 6-14 4-12 1-2 0 0 0 3 1 3 0 1 7 San Francisco 28 2-6 0-3 0-0 0 5 5 2 1 2 0 1 4 Kansas 19 1-6 1-5 2-2 0 0 1 1 0 0 0 0 Galifornia 7 0-2 0-2 0-2 0 0 1 1 0 0 0 0 0 0 0 0 0 0 0 0 0 0 0 0 0 0 0 0 0	Ohio St.*	33	2-8	1-6	4-4	0	1	1	2	0	4	0	0	9
Long Beach St.* 38 6-11 5-10 0-2 0 1 1 1 1 1 1 0 0 1 7 0 0 1 1 1 1 1 1 1 0 0 0 1 1 1 1 1 0 0 1 1 0 0 1 1 0 0 1 7 0 0 0 0 0 0 0 0 0 0 0 0 0 0 0 0 0 0 0 0 0 0 0 0 0 0 0 0 0 0 0 0 0 0 0 0 0 0 0 0 0 0 0 0 0 0 0 0 0 0 0 0 0 0 0 0 0 0 0 0 0 0 0	Portland St.*	22	3-8	3-7	2-2	0	4	4	2	1	2	0	2	11
Denver	Montana	11	1-6	1-5	1-1	0	1	1	1	0	1	0	0	4
San Francisco 28 2-6 0-3 0-0 0 5 5 2 1 2 0 1 4 Kansas 19 1-6 1-5 2-2 0 2 2 0 2 1 0 0 5 5 2 1 2 0 0 5 5 2 1 2 0 0 5 5 2 1 2 0 0 0 0 0 0 0 0 0 0 0 0 0 0 0 0 0 0 0 0 0 0 0 0 0 0 0 0 0 0 0 0 0 0 0 0 0 0 0 0 0 0 0 0 0 0 0 0 0 0 0 0 0 0 0 0 0 0 0	Long Beach St.*	38	6-11	5-10	0-2	0	1	1	1	1	1	0	0	17
Kansas 19 1-6 1-5 2-2 0 2 2 0 0 2 1 0 0 5 California 7 0-2 0-2 0-0 0 1 1 0 0 1 0 0 0 UCLA 16 0-1 0-1 2-4 1 1 2 1 1 0 0 0 0 2 USC 13 1-2 1-2 0-0 0 2 2 0 0 0 0 1 0 0 0 0 0 0 0 0 0 0 3 Wash. St. 22 2-8 1-6 0-0 0 0 0 0 0 0 0 0 0 0 0 0 0 0 5 Washington 12 1-4 1-4 0-0 0 0 0 0 0 0 0 0 0 0 1 3 Arizona St. DNP Arizona 17 2-3 1-1 2-3 0 2 2 1 1 0 0 0 0 0 0 0 0 0 0 0 0 0 0 0	Denver	29	6-14	4-12	1-2	0	0	0	3	1	3	0	1	17
California 7 0-2 0-2 0-0 0 1 1 0 0 1 0 0 1 0 0 0 0 0 0 0 0 0 0 0 0 0 0 0 0 0 0 0 0 0 0 0 0 0 0 0 0 0 0 0 0 0 0 0 0 0 0 0 0 0 0 0 0 0 0 0 0 0 0 0 0 0 0 0 0 0 0 0 0 0 0 0 0 0 0 0 0 0 0 0 0 0 0 0 0 0 0 0 0 0 0 0 0 0 0 0 0 0 0 0 0 0	San Francisco	28	2-6	0-3	0-0	0	5	5	2	1	2	0	1	4
California 7 0-2 0-2 0-0 0 1 1 0 0 1 0 0 1 0 0 0 0 0 0 0 0 0 0 0 0 0 0 0 0 0 0 0 0 0 0 0 0 0 0 0 0 0 0 0 0 0 0 0 0 0 0 0 0 0 0 0 0 0 0 0 0 0 0 0 0 0 0 0 0 0 0 0 0 0 0 0 0 0 0 0 0 0 0 0 0 0 0 0 0 0 0 0 0 0 0 0 0 0 0 0 0 0 0 0 0 0	Kansas	19	1-6	1-5	2-2	0	2	2	0	2	1	0	0	5
USC 13 1-2 1-2 0-0 0 2 2 0 0 1 0 0 0 3 Wash. St. 22 2-8 1-6 0-0 0 0 0 0 0 0 0 0 0 0 0 5 Washington 12 1-4 1-4 0-0 0 0 0 0 0 0 0 0 0 0 1 3 Arizona St. DNP Arizona 17 2-3 1-1 2-3 0 2 2 1 1 0 0 0 0 0 0 UCLA 0regon St. Oregon Utah Colorado Washington Wash. St. Arizona	California	7	0-2	0-2	0-0	0	1	1	0	0	1	0	0	
Washington 12 1-4 1-4 0-0 0 0 0 0 0 0 0 0 0 0 0 0 0 0 0 0 0 0 0 0 0 0 0 0 0 0 0 0 0 0 0 0 0 0 0 0 0 0 0 0 0 0 0 0 0 0 0 0 0 0 0 0 0 0 0 0 0 0 0 0 0 0 0 0 0 0 0 0 0 0 0 0 0 0 0 0 0 0 0 0 0 0 0 0 0 0 0 0 0 0 0 0 0 0 0 0 0 0 0 0 0	UCLA	16	0-1	0-1	2-4	1	1	2	1	1	0	0	0	2
Washington 12 1-4 1-4 0-0 0 0 0 0 0 0 0 0 0 0 0 0 0 0 0 0 0 0 0 0 0 0 0 0 0 0 0 0 0 0 0 0 0 0 0 0 0 0 0 0 0 0 0 0 0 0 0 0 0 0 0 0 0 0 0 0 0 0 0 0 0 0 0 0 0 0 0 0 0 0 0 0 0 0 0 0 0 0 0 0 0 0 0 0 0 0 0 0 0 0 0 0 0 0 0 0 0 0 0 0 0	USC	13	1-2	1-2	0-0	0	2	2	0	1	0	0	0	3
Arizona St. DNP Arizona 17 2-3 1-1 2-3 0 2 2 1 1 0 0 0 0 7 USC 5 0-1 0-1 0-0 0 1 1 0 0 0 0 0 0 0 UCLA Oregon St. Oregon Utah Colorado Washington Wash. St. Arizona	Wash. St.	22	2-8	1-6	0-0	0	0	0	0	0	0	0	0	5
Arizona 17 2-3 1-1 2-3 0 2 2 1 1 0 0 0 7 USC 5 0-1 0-1 0-0 0 1 1 0 0 0 0 0 0 UCLA Oregon St. Oregon Utah Colorado Washington Wash. St. Arizona	Washington	12	1-4	1-4	0-0	0	0	0	0	0	0	0	1	3
USC 5 0-1 0-1 0-0 0 1 1 0 0 0 0 0 0 0 UCLA Oregon St. Oregon Utah Colorado Washington Wash. St. Arizona	Arizona St.				DNP									
UCLA Oregon St. Oregon Utah Colorado Washington Wash. St. Arizona	Arizona	17	2-3	1-1	2-3	0	2	2	1	1	0	0	0	7
Oregon St. Oregon Utah Colorado Washington Wash. St. Arizona	USC	5	0-1	0-1	0-0	0	1	1	0	0	0	0	0	0
Oregon Utah Colorado Washington Wash. St. Arizona	UCLA													
Utah Colorado Washington Wash. St. Arizona	Oregon St.													
Colorado Washington Wash. St. Arizona	Oregon													
Washington Wash. St. Arizona	Utah													
Wash. St. Arizona	Colorado													
Arizona	Washington													
	Wash. St.													
Arizona St.	Arizona													
	Arizona St.													

5 • F • KODYE PUGH • R-FR • 6-8 • 205 • BALTIMORE, MD. • BLAIR ACADEMY (N.J.) • UNDECLARED



CAREER HIGHS

Points	4, San Francisco (12/17/17)
Rebounds	1, 3x, last vs. Ohio St. (11/24/17)
Assists	
Steals	1, vs. Cal Poly (11/10/17)
Minutes	

SEASON HIGHS

Points	4, San Francisco (12/17/17)
Rebounds	1, 3x, last vs. Ohio St. (11/24/17)
Assists	3, vs. Ohio St. (11/24/17)
Steals	1, vs. Cal Poly (11/10/17)
Minutes	16, vs. Denver (12/15/17)

Double-doubles

Double-figure pts.

Double-figure reb.

20-point games

30-point games

Category 2017-18 (Career)

0(0)

0(0)

0 (0)

0(0)

0(0)

2017-18 GAME-BY-GAME

Opponent	Min.	FG	3FG	FT	0	D	R	PF	A	TO	В	S	Pts
Cal Poly	14	0-1	0-1	2-2	0	1	1	4	0	1	0	1	2
Pacific	2	0-0	0-0	0-0	0	0	0	0	0	0	0	0	0
EWU				DNP									
Northeastern				DNP									
N. Carolina	14	0-4	0-3	0-0	0	0	0	2	2	3	0	0	0
Florida	11	1-1	0-0	1-2	0	1	1	0	0	1	0	0	3
Ohio St.	6	0-1	0-0	0-1	1	0	1	1	3	0	0	0	0
Portland St.				DNP									
Montana				DNP									
Long Beach St				DNP									
Denver*	16	0-4	1-2	0-2	0	0	0	1	0	0	0	0	- 1
San Francisco	15	2-3	0-1	0-0	0	0	0	1	0	2	0	0	4
Kansas				DNP									
California	2	0-0	0-0	0-0	1	0	1	0	0	0	0	0	0
UCLA	1	0-0	0-0	0-0	0	1	1	0	0	0	0	0	0
USC	2	0-0	0-0	0-0	0	0	0	0	0	1	0	0	0
Wash. St.	2	0-0	0-0	0-1	0	0	0	1	0	1	0	0	0
Washington				DNP									
Arizona St.				DNP									
Arizona				DNP									
USC				DNP									
UCLA													
Oregon St.													
Oregon													
Utah													
Colorado													
Washington													
Wash. St.													
Arizona													

- · Made debut in season opener after redshirting last year
- Missed five games with ankle injury suffered in second game. Returned for three games, before re-aggravating injury.
- Returned to action 11 games ago, totaling five points in 31 minutes against Denver and San Francisco
- Three assists in six minutes of action against Ohio State
- 2016 graduate of Blair Academy in Blairstown, New Jersey
- Member of the Rivals100 team
- Top-100 prospect by both Scout.com and 247Sports.com
- · Ranked No. 11 at his position by 247Sports.com and No. 21 by ESPN.com
- · Averaged 14 points and six rebounds during senior season for the Buccaneers
- 2015-16 All-Mid-Atlantic Prep League
- · Played two seasons at Boys' Latin School of Maryland
- Two-time MVP and two-time all-conference selection at Boys' Latin School of Maryland
- Averaged 20.2 points and 10.1 rebounds with 14 double-doubles as a junior
- Second-team All-USA Maryland Boys Basketball pick and a DMVelite All-Maryland first-team pick his junior season of high school

CAREER STATISTICS

Year	G-Gs	Min	Fg-Fga	Pct	3р-3ра	Pct	Ft-Fta	Pct	Reb	Avg	Pf	Ast	То	Blk	St	Тр	Avg
2017-18	11-1	84	3-14	.214	0-7	.000	4-8	.500	5	0.5	10	5	9	0	1	10	0.9

10 • F • MICHAEL HUMPHREY • SR • 6-9 • 245 • PHOENIX, ARIZ. • SUNNYSLOPE HS • SCIENCE, TECHNOLOGY & SOCIETY



CAREER HIGHS

Points	27, at UCLA (1/8/17)
Rebounds	18, vs. Pacific (11/12/17)
Assists	4, at USC (1/5/17)
Blocks	. 7, vs. Green Bay (11/13/15)
Minutes37, 2x, I	ast 37, vs. Arizona (1/20/18)

SEASON HIGHS

Points	26, vs. Pacific (11/12/17)
Rebounds	18, vs. Pacific (11/12/17)
Assists	3, vs. San Francisco (12/17/17)
Blocks	3, vs. UCLA (1/4/18)
Minutes	

2017-18 (Career)

5 (13)

14 (41)

6 (18)

2 (7)

0(0)

Category

Double-doubles

Double-figure pts.

Double-figure reb.

20-point games

30-point games

- · Third-year starting center and first-year team captain
- Leads team and ranks fourth in Pac-12 in rebounding (8.0 rpg)
- · Active career rebounding leader with 628 rebounds
- Active career games leader (111), nine more than Dorian Pickens
- Third in the conference and 61st nationally in def. rebounds (6.3)
- · Second 20-point game of the season with 20 against Kansas
- · Posted 15 points and 13 rebounds in 28 minutes against California
- Five double-doubles on the year and 13 in his career
- Career-high 18 rebounds with season-high 26 points vs. Pacific
- Started 24 games last season, including 16 of the final 17 contests (did not start on Senior Day)
- Started 25 games overall, coming off the bench in five contests in 2016-17
- Ranked 13th in the Pac-12 in rebounding (7.4 rpg) in conference play and 15th overall (6.2 rpg)
- Ranked fifth in the Pac-12 in off. rebs. (2.8 orpg) in conference play and 10th overall (2.2 orpg)
- Career-high 27 points and 14 rebounds in 34 minutes at UCLA last season

CAREER STATISTICS

Year	G-Gs	Min	Fg-Fga	Pct	3р-3ра	Pct	Ft-Fta	Pct	Reb	Avg	Pf	Ast	То	Blk	St	Тр	Avg
2014-15	30-6	338	41-74	.554	0-2	.000	11-22	.500	81	2.7	76	13	15	23	11	93	3.1
2015-16	30-27	726	128-260	.492	9-28	.321	45-70	.643	191	6.4	95	23	45	38	30	310	10.3
2016-17	30-25	721	113-248	.456	6-27	.222	51-70	.729	187	6.2	104	28	48	18	27	283	9.4
2017-18	21-21	563	89-180	.494	16-41	.390	45-61	.738	169	8.0	72	12	35	18	12	239	11.4
Totals	111-79	2348	371-762	.487	31-98	.316	152-223	.682	628	5.7	347	76	143	97	80	925	8.3

2017-18 GAME-BY-GAME

.....

Arizona St.

Opponent	Min.	FG	3FG	FT	0	D	R	PF	Α	TO	В	S	Pts
Cal Poly*	28	0-2	0-0	0-0	1	8	9	1	1	1	1	0	0
Pacific*	31	6-12	2-3	12-14	13	15	18	4	0	3	2	0	26
EWU*	35	3-13	0-4	2-3	1	10	11	4	0	1	2	1	8
Northeastern*	31	6-11	2-2	3-3	5	6	11	2	1	1	0	1	17
N. Carolina*	24	3-8	2-2	2-2	1	3	4	3	2	1	0	1	10
Florida*	18	3-4	0-0	4-4	0	1	1	4	0	2	1	0	10
Ohio St.*	31	3-11	1-2	2-2	1	8	9	5	0	1	0	3	9
Portland St.*	20	3-6	0-0	0-0	1	4	5	4	1	4	0	0	6
Montana*	27	3-6	0-0	6-8	3	9	12	2	0	0	1	0	12
Long Beach St.*	22	6-11	1-3	0-0	1	5	6	4	0	1	0	0	13
Denver*	32	3-3	3-3	2-5	1	8	9	3	0	3	1	1	11
San Francisco*	26	3-5	0-1	3-3	2	7	9	3	3	3	2	0	9
Kansas*	31	9-17	2-6	0-0	2	5	7	2	0	2	1	1	20
California*	28	7-10	0-1	1-3	2	11	13	5	0	1	1	0	15
UCLA*	33	5-9	1-3	3-3	2	5	7	5	0	1	3	0	14
USC*	21	7-13	1-4	0-0	1	3	4	1	1	1	0	0	15
Wash. St.*	20	0-1	0-1	0-0	0	2	2	4	0	3	1	1	0
Washington*	27	6-11	0-0	1-2	2	7	9	5	0	1	0	1	13
Arizona St.*	14	2-4	0-2	0-3	1	4	5	3	1	1	0	0	4
Arizona*	37	5-15	1-4	2-2	5	7	12	4	2	1	1	2	13
USC*	27	6-8	0-0	2-4	1	5	6	4	0	3	1	0	14
UCLA													
Oregon St.													
Oregon													
Utah													
Colorado													
Washington													
Wash. St.													
Arizona													
Arizona St.													

11 • G • DORIAN PICKENS• SR • 6-5 • 215 • PHOENIX, ARIZ. • PINNACLE HS • COMMUNICATION



CAREER HIGHS

Points	28, at Washington State (1/11/18)
Rebounds	10, 2x, last vs. UCLA (1/4/18)
Assists	
Steals	4, 3x, last vs. Oregon State (2/22/17)
Minutes	

SEASON HIGHS

Points 2	8, at Washington State (1/11/18)
Rebounds	10, vs. UCLA (1/4/18)
Assists	4, vs. Pacific (11/12/17)
Steals	2, 2x, last vs. Arizona (1/20/18)
Minutes	44, vs. UCLA (1/4/18)

2017-18 (Career)

1(2)

1(2)

2 (10)

0(0)

8 (48)

Category

Double-doubles

Double-figure pts.

Double-figure reb.

20-point games

30-point games

2017-18 GAME-BY-GAME

Opponent	Min.	FG	3FG	FT	0	D	R	PF	Α	ΤO	В	S	Pts
Cal Poly*	28	3-9	0-5	4-5	0	3	3	1	1	1	0	1	10
Pacific*	31	3-10	2-8	3-3	1	5	6	2	4	3	0	1	11
EWU				DNP									
Northeastern				DNP									
N. Carolina				DNP									
Florida				DNP									
Ohio St.				DNP									
Portland St.				DNP									
Montana				DNP									
Long Beach St				DNP									
Denver				DNP									
San Francisco				DNP									
Kansas				DNP									_
California*	31	3-11	2-6	5-6	1	1	2	3	2	2	1	1	13
UCLA*	44	8-18	6-11	4-5	0	10	10	1	2	3	0	2	26
USC*	32	1-8	0-5	0-2	1	4	5	1	3	2	0	0	2
Wash. St.*	35	10-14	7-10	1-2	0	1	1	1	2	3	0	1	28
Washington*	23	3-5	1-3	0-0	0	4	4	5	3	2	0	0	7
Arizona St.*	40	7-14	3-7	2-2	1	4	5	1	3	2	0	0	19
Arizona*	37	4-10	2-5	5-6	0	1	1	0	2	1	0	2	15
USC*	38	3-11	2-9	6-6	0	2	2	1	3	1	0	1	14
UCLA													
Oregon St.													
Oregon													
Utah													
Colorado													
Washington													
Wash. St.													
Arizona													
Arizona St.													

- Second-year starting forward and first-year team captain
- Missed 11 games with left foot injury, returned eight games ago
- Second on the roster in scoring (15.5 ppg) during conference games. Fourth in the league in threes (2.9 per game)
- · Has totaled 15 three pointers in last five games
- Tied for 13th in school history with 153 career three pointers
- Career-best 28-point performance, matching career-high for threes in a game with seven (7-10) in win at Washington State
- 26 points (six threes), career-high 11 rebounds, career-long 44 minutes in win over UCLA
- · Had streak of 63 consecutive games played snapped vs. Eastern Washington earlier this year
- Named to 2017 NABC Honors Court, recognizing juniors & seniors with at least 3.2 GPA
- Only player to start all 31 games last season
- · Registered at least one three in all but four games, with multiple threes in 19 contests last year
- Currently owns more than 150 pairs of shoes

CAREER STATISTICS

Year	G-Gs	Min	Fg-Fga	Pct	3р-3ра	Pct	Ft-Fta	Pct	Reb	Avg	Pf	Ast	To	Blk	St	Тр	Avg
2014-15	31-1	267	17-48	.354	9-25	.360	18-26	.692	31	1.0	20	17	14	1	6	61	2.0
2015-16	30-19	880	117-280	.418	52-144	.361	84-114	.737	109	3.6	65	56	33	4	31	370	12.3
2016-17	31-31	927	123-287	.429	67-169	.396	79-107	.738	109	3.5	57	38	43	3	32	392	12.6
2017-18	10-10	339	45-110	.409	25-69	.362	30-37	.811	39	3.9	16	25	20	1	9	145	14.5
Totals	102-61	2413	302-725	.417	153-407	.376	211-284	.743	288	2.8	158	136	110	9	78	968	9.5

13 • F • OSCAR DA SILVA • FR • 6-9 • 210 • MUNICH, GERMANY • LUDWIG GYMNASIUM • UNDECLARED

Category

Double-doubles

Double-figure pts.

Double-figure reb.

20-point games

30-point games



CAREER HIGHS

14 Ov Jactive Arizona State (1/17/19)

Points	.14, 2x, iast vs. Anzona State (1/11/10)
Rebounds	17, vs. Eastern Washington (11/14/17)
Assists	6, vs. UCLA (1/4/18)
Blocks	2, 5x, last at Washington (1/13/18)
Minutes	.38 vs. Eastern Washington (11/14/17)

SEASON HIGHS

Points	.14, 2x, last vs. Arizona State (1/17/18)
Rebounds	17, vs. Eastern Washington (11/14/17)
Assists	6, vs. UCLA (1/4/18)
Blocks	2, 5x, last at Washington (1/13/18)
Minutes	. 38 vs. Eastern Washington (11/14/17)

2017-18 (Career)

1(1)

4 (4)

2(2)

0(0)

0(0)

- · Has played in all 21 games with 11 starts on the year
- Has averaged 26.9 minutes per game, played more than 30 minutes five of the last seven games
- · Leads team with 21 blocks, posted eight in the last seven games
- Matched his career-high with 14 points in 18 minutes vs. ASU
- · Season-high six assists against UCLA
- Recorded first career double-double with 12 points and 17 rebounds against Eastern Washington
- Season-best 14 points against Ohio State in the PK80
- Speaks six languages fluently
- Native of Munich, regarded as one of Germany's top prospects
- Played for Germany's Under 19 National Team that competed in the 2017 FIBA U19 World Cup in Cairo, Egypt, leading Germany to fifth place in the tournament
- Started all seven games for Germany in the tournament and averaged 10.3 points, 4.0 rebounds, 1.7 steals and 1.4 blocks in 25.7 minutes per game
- Competed for Germany in the Under 18 European Championship in 2016, leading Germany to a fourth-place finish with an average of 9.5 points and 6.0 rebounds per game
- Also played for Germany's Under 18 National Team in the prestigious Albert Schweitzer Tournament in April of 2016, averaging 7.0 points, 5.4 rebounds and 1.7 blocks.

CAREER STATISTICS

Year	G-Gs	Min	Fg-Fga	Pct	3р-3ра	Pct	Ft-Fta	Pct	Reb	Avg	Pf	Ast	То	Blk	St	Тр	Avg	
			46-89															

Opponent	Min.	FG	3FG	FT	0	D	R	PF	A	ΤO	В	S	Pts
Cal Poly	21	3-4	1-1	0-0	2	2	4	0	1	4	2	2	7
Pacific	21	1-3	0-0	5-6	3	3	6	3	0	0	2	1	7
EWU*	38	5-9	0-0	2-2	6	11	17	5	0	2	0	1	12
Northeastern*	26	2-5	1-2	0-0	2	2	4	3	0	0	1	0	5
N. Carolina*	21	2-4	1-2	0-0	0	2	2	5	1	4	2	0	5
Florida*	28	2-5	1-3	2-2	1	4	5	4	1	2	1	1	7
Ohio St.*	37	5-7	2-2	2-2	2	1	3	3	2	1	1	2	14
Portland St.*	33	2-5	0-0	0-1	2	6	8	5	1	3	1	0	4
Montana*	20	0-3	0-0	0-0	1	1	2	2	1	4	0	0	0
Long Beach St.*	29	1-1	0-0	0-1	2	3	5	1	1	4	0	2	2
Denver	22	1-2	1-1	0-0	3	3	6	2	2	1	1	1	3
San Francisco*	29	2-4	1-2	2-2	2	4	6	2	1	1	1	0	7
Kansas*	23	0-3	0-0	1-2	1	6	7	2	2	0	1	1	1
California	14	1-3	1-3	1-2	0	2	2	2	4	1	0	0	4
UCLA	36	4-5	0-1	0-0	0	5	5	2	6	2	1	0	8
USC	30	2-4	2-3	0-0	0	4	4	2	2	1	2	0	6
Wash. St.*	31	2-5	0-2	0-0	1	5	6	2	1	0	1	0	4
Washington	30	1-2	1-1	2-2	1	10	11	2	1	3	2	1	5
Arizona St.	18	4-4	2-2	4-6	1	6	7	4	1	0	1	0	14
Arizona	25	2-4	0-0	0-0	0	0	0	4	1	2	0	0	4
USC	32	4-7	3-4	0-0	3	5	8	3	2	2	1	2	11
UCLA													
Oregon St.													
Oregon													
Utah													
Colorado													
Washington													
Wash. St.													
Arizona													
Arizona St.													

14 • F • MARCUS SHEFFIELD • JR • 6-5 • 180 • ALPHARETTA, GA. • CHATTAHOOCHEE HS • COMPUTER SCIENCE



CAREER HIGHS

SEASON HIGHS

Points		
Rebounds		
Assists		
Steals		
Minutes	_	

Double-doubles
Double-figure pts.

Double-figure reb.

20-point games

30-point games

Category 2017-18 (Career)

0 (12)

0 (0)

0 (1)

0(1)

1VIII a too .. 02, 2x, last vs. 711201

· Redshirting the 2017-18 season

- Played in all 31 games with five starts last season
- Averaged 18.9 minutes, played 20+ min.in 14 contests last year
- Career-high 35 points (tied for 19th-most in a game in school history) in a career-long 32 min. in the Pac-12 opener vs. ASU
- Averaged 6.7 ppg, recording double figures in six games
- Led team with 19 points (8-of-9 FT) off the bench in first meeting with Colorado
- · Matched his career-high with six rebounds at home against Washington State
- · Poured in 17 points against Cal State Northridge
- Career-best three steals on three occasions, against Arizona State (at ASU and in the Pac-12 Tournament) and Colorado State
- Played at least 20 minutes in nine of his final 14 games last season
- First Team All-State selection in Georgia as a senior, averaging 28.0 ppg
- Father, Marcus, played basketball at Morgan State and in Puerto Rico

CAREER STATISTICS

Year	G-Gs	Min	Fg-Fga	Pct	3р-3ра	Pct	Ft-Fta	Pct	Reb	Avg	Pf	Ast	То	Blk	St	Тр	Avg
2015-16	28-4	467	56-144	.389	17-45	.378	40-57	.702	63	2.3	40	28	32	2	13	169	6.0
2016-17	31-5	587	66-182	.363	23-71	.324	52-64	.813	48	1.5	39	48	38	2	26	207	6.7
2017-18	0-0	000	0-0	.000	0-0	.000	0-0	.000	0	0.0	0	0	0	0	0	0	0.0
Totals	58-9	1033	119-318	.374	38-112	.339	92-121	.760	109	1.9	79	72	70	4	36	368	6.3

2017-18 GAME-BY-GAME

Opponent	Min. FG	3FG FT	0 D	R	PF	A	TO	B :	SF	ts
Cal Poly		DNP								
Pacific		DNP								
EWU		DNP								
Northeastern		DNP								
N. Carolina		DNP								
Florida		DNP								
Ohio St.		DNP								
Portland St.		DNP								
Montana		DNP								
Long Beach St		DNP								
Denver		DNP								
San Francisco		DNP								
Kansas		DNP								
California		DNP								
UCLA		DNP								
USC		DNP								
Wash. St.		DNP								
Washington		DNP								
Arizona St.		DNP								
Arizona		DNP								
USC		DNP								
UCLA										
Oregon St.										
Oregon										
Utah										
Colorado										
Washington										
Wash. St.										
Arizona										
Arizona St.										

20 • C • JOSH SHARMA • JR • 7-0 • 220 • LEXINGTON, MASS. • NORTHFIELD MT. HERMON HS • SCIENCE, TECHNOLOGY & SOCIETY

Category

Double-doubles

Double-figure pts.

Double-figure reb.

20-point games

30-point games



CAREER HIGHS

Points	15, vs. CSUN (11/15/16)
Rebounds	. 7, 4x, last vs. California (12-30-17)
Assists	1, 4x, last vs. Cal Poly (11/10/17)
Blocks	. 4, 2x, last vs. Montana (11/29/17)
Minutes	26. at USC (1/5/17)

SEASON HIGHS

Points	14, vs. Arizona State (1/1//18)
Rebounds	. 7, 2x, last vs. California (12-30-17)
Assists	1, vs. Cal Poly (11/10/17)
Blocks	4, vs. Montana (11/29/17)
Minutes	20, vs. Florida (11/23/17)

2017-18 (Career)

0(0)

2 (3)

0 (0)

0 (0)

0 (0)

• Has played in every game, season-long 20 minutes vs. Florida

- Owns 18 blocks on the season
- $\bullet\,$ Season-high 14 points (7-of-7 from the field) in 18 min. vs. ASU
- 13 points, shooting 5-of-6 from the floor overall and 2-of-3 from three with five rebounds in 16 minutes vs. San Francisco
- Nine points and six rebounds against Florida in the PK80
- Matched career-highs in blocks (4) and rebounds (7) vs. Montana
- Saw action in all 31 games last season, averaged 13.4 minutes per contest in 2016-17
- Recorded a team-best 34 blocks on the year, including 21 blocks in Pac-12 play
- Ranked eighth in the Pac-12 in blocks (1.2 bpg) in conference action and 13th overall (1.1 bpg)
- Recorded multiple blocks in 11 games last year
- · Posted career-high 15 points to go along with five rebs in 19 minutes against Cal State Northridge
- Grabbed at least five rebounds in nine games last season

CAREER STATISTICS

Year	G-Gs	Min	Fg-Fga	Pct	3р-3ра	Pct	Ft-Fta	Pct	Reb	Avg	Pf	Ast	То	Blk	St	Тр	Avg
2015-16	26-0	205	22-46	.478	1-6	.167	5-13	.385	40	1.5	43	3	6	23	5	50	1.9
2016-17	31-0	416	41-105	.390	6-22	.273	13-29	.448	89	2.9	80	4	22	34	8	101	3.3
2017-18	21-0	221	34-59	.576	4-11	.364	15-25	.600	59	2.8	46	2	18	18	6	87	4.1
Totals	78-0	842	97-210	.462	11-39	.282	33-67	.493	188	2.4	169	9	46	75	19	238	3.1

Opponent	Min.	FG	3FG	FT	0	D	R	PF	Α	то	В	s	Pts
Cal Poly	10	1-2	0-1	2-2	0	2	2	2	1	1	1	0	4
Pacific	9	2-4	0-2	0-0	0	1	1	3	0	1	0	0	4
EWU	7	1-3	0-0	0-2	0	0	0	0	0	1	0	0	2
Northeastern*	11	2-2	0-0	0-0	1	2	3	0	0	1	1	0	4
N. Carolina	13	1-4	0-1	2-2	1	1	2	0	0	0	2	0	4
Florida	20	3-5	2-2	1-4	1	5	6	4	0	0	0	0	9
Ohio St.	9	0-0	0-0	2-2	1	2	3	2	0	0	2	0	2
Portland St.	15	1-1	0-0	0-0	1	3	4	5	0	2	2	0	2
Montana	13	1-2	0-0	4-6	2	5	7	2	0	2	4	2	6
Long Beach St.	18	2-4	0-0	0-0	2	4	6	2	1	2	1	2	4
Denver	8	0-1	0-0	0-0	0	1	1	1	0	1	1	0	0
San Francisco	16	5-6	2-3	1-1	1	4	5	4	0	1	0	1	13
Kansas	7	0-2	0-1	1-2	2	1	3	0	0	0	0	0	1
California	11	4-7	0-0	1-2	5	2	7	4	0	0	1	1	9
UCLA	16	2-4	0-0	0-1	2	1	3	4	0	2	1	0	4
USC	5	1-2	0-1	0-0	1	0	1	0	0	0	0	0	2
Wash. St.	3	0-0	0-0	0-0	0	1	1	1	0	1	0	0	0
Washington	7	1-2	0-0	1-1	0	0	0	4	0	0	0	0	3
Arizona St.	18	7-7	0-0	0-0	3	1	4	3	0	2	2	0	14
Arizona	3	0-1	0-0	0-0	0	0	0	3	0	0	0	0	0
USC	2	0-0	0-0	0-0	0	0	0	2	0	1	0	0	0
UCLA													
Oregon St.													
Oregon													
Utah													
Colorado													
Washington													
Wash. St.													
Arizona													
Arizona St.													

22 • F • REID TRAVIS • JR • 6-8 • 245 • MINNEAPOLIS, MINN. • DeLASALLE HS • SCIENCE, TECHNOLOGY, AND SOCIETY



CAREER HIGHS

Points	29, 3x, last vs. USC (1/7/18)
Rebounds	17, vs. Harvard (11/11/16)
Assists	4, 2x, last vs. Cal Poly (11/10/17)
Steals	3, 2x, last vs. North Carolina (11/20/17)
Minutes	40, vs. Northeastern (11/17/17)

SEASON HIGHS

Points	29, 2x, last vs. USC (1/7/18)
Rebounds	14, vs. Portland St. (11/26/17)
Assists	4, vs. Cal Poly (11/10/17)
Steals 3, 2x, I	ast vs. North Carolina (11/20/17)
Minutes	40, vs. Northeastern (11/17/17)

Double-doubles

Double-figure pts.

Double-figure reb.

20-point games

30-point games

Category 2017-18 (Career)

20 (55)

7 (22)

12 (21)

0(0)

Arizona St

2017-18 GAME-BY-GAME

Opponent	Min.	FG	3FG	FT	0	D	R	PF	Α	TO	В	S	Pts
Cal Poly*	35	9-16	1-2	7-10	6	6	12	0	4	3	0	1	26
Pacific*	34	7-12	0-2	9-10	1	5	6	3	3	1	0	1	23
EWU*	32	6-14	0-2	8-10	1	4	5	3	1	0	0	0	20
Northeastern*	40	7-14	0-0	2-4	0	4	4	2	2	1	0	3	16
N. Carolina*	34	8-13	1-3	4-9	1	5	6	3	2	3	0	3	21
Florida*	30	6-12	1-3	10-11	0	5	5	3	1	5	0	1	23
Ohio St.*	31	4-13	0-2	6-9	2	4	6	5	2	3	0	1	14
Portland St.*	34	10-18	0-0	8-11	6	8	14	3	1	4	0	0	28
Montana*	39	8-16	0-1	4-8	1	8	9	3	0	3	0	1	20
Long Beach St.*	39	10-19	0-2	6-7	6	5	11	3	2	3	0	1	26
Denver*	29	8-11	1-4	3-6	1	1	2	3	2	2	0	1	20
San Francisco*	33	11-18	2-3	5-6	1	7	8	1	0	1	0	0	29
Kansas*	39	5-12	1-3	1-3	1	3	4	4	1	2	0	0	12
California*	29	6-13	0-1	3-6	3	5	8	4	1	2	0	0	15
UCLA*	26	6-10	1-1	5-5	3	8	11	5	0	3	0	0	18
USC*	35	10-14	0-2	9-11	7	3	10	2	1	1	0	1	29
Wash. St.*	33	1-6	0-1	4-7	2	4	6	2	2	2	1	2	6
Washington*	31	6-13	0-0	4-10	2	3	5	2	2	2	0	0	16
Arizona St.*	36	7-16	3-6	1-5	4	6	10	2	3	0	1	0	18
Arizona*	36	8-14	0-1	4-8	3	7	10	1	1	2	0	0	20
USC*	38	7-12	0-0	2-3	2	7	9	2	1	2	0	1	16
UCLA													
Oregon St.													
Oregon													
Utah													
Colorado													
Washington													
Wash. St.													
Arizona													

- Third-year starter and third-year captain
- Second in the Pac-12 and is 44th nationally in scoring
- Seven double-doubles this season, four in the last seven games
- One of 45 members of Stanford's 1,000-point club
- Matched his career-high of 29 points twice this season, most recently against USC. Also had 10 rebounds against the Trojans
- Sixth in the Pac-12 in rebounding, third in the conference in rebounding in league action (8.6 rpg)
- Six points at WSU was first non-double-digit point total in 18 games
- · Naismith, Oscar Robertson, Karl Malone and Lute Olson Player of the Year preseason watch lists
- · Collected 28 points and a season-high 14 rebounds against Portland State
- Has 11 threes in first 21 games this season, after playing first 63 games without a three
- Has recorded 32 assists already this season after totaling 14 assists in 27 games last season
- 2017 First Team All-Pac-12 selection by the coaches, NABC Second Team All-District selection
- Only player in the Pac-12 and one of only five individuals in the top six conferences to finish last season ranked in the top five of his conference in both scoring and rebounding
- · Led the team in nine categories last season

CAREER STATISTICS

Year	G-Gs	Min	Fg-Fga	Pct	3р-3ра	Pct	Ft-Fta	Pct	Reb	Avg	Pf	Ast	То	Blk	St	Тр	Avg
2014-15	28-12	646	67-137	.489	0-0	.000	39-85	.459	156	5.6	60	12	27	7	24	173	6.2
2015-16	8-8	262	39-70	.557	0-0	.000	24-50	.480	57	7.1	19	6	17	5	6	102	12.8
2016-17	27-27	813	176-304	.579	0-1	.000	118-181	.652	239	8.9	64	14	56	5	14	470	17.4
2017-18	21-21	713	150-286	.524	11-39	.282	105-159	.660	161	7.7	56	32	45	2	17	416	19.8
Totals	84-68	2434	432-797	.542	11-40	.275	286-475	.602	613	7.3	199	64	145	19	61	1161	13.8

25 • G • BLAKE PAGON • SO • 6-4 • 190 • HAYMARKET, VA. • BATTLEFIELD HS • UNDECLARED

CAREER HIGHS

Points	.2, Cal State East Bay (12/16/16)
Rebounds	4, vs. Montana (11/29/17)
Assists	2, vs. Montana (11/29/17)
Steals1	., 2x, last vs. Montana (11/29/17)
Minutes	19. vs. Montana (11/29/17)

SEASON HIGHS

Points	
Rebounds	4, vs. Montana (11/29/17)
Assists	2, vs. Montana (11/29/17)
Steals	1, vs. Montana (11/29/17)
Minutes	19, vs. Montana (11/29/17)

2017-18 (Career)

0(0)

0(0)

0(0)

0 (0)

0 (0)

Category

Double-doubles

Double-figure pts.

Double-figure reb.

20-point games

30-point games

- · Has played in 10 games overall
- Has played 56 total minutes over five of the last 12 games, after totaling 21 minutes in Stanford's first seven games
- Played a career-long 19 minutes with a career-best four rebounds and two assists against Montana
- · Collected two rebounds in 18 minutes against Portland State
- · Saw action in five games last season, scoring lone career points on free throws against CSUEB
- One of three individuals in Battlefield HS history to score 1,000 pts.
- Interested in computer science, interned at In-Q-Tel in Silicon Valley last summer where he learned advanced coding and helped develop defenses to cyber threats
- · Parents are Garrett and Amanda, both also studied at Stanford
- Has four brothers, Chase (15), Max (11), Reese (8) and Colt (4)
- Mother, Amanda, was a standout track and field competitor and swimmer at Stanford

CAREER STATISTICS

Year	G-Gs	Min	Fg-Fga	Pct	3р-3ра	Pct	Ft-Fta	Pct	Reb	Avg	Pf	Ast	То	BIk	St	Тр	Avg
2016-17	5-0	10	0-2	.000	0-1	.000	2-2	1.000	2	0.4	0	0	1	0	1	2	0.4
2017-18	10-0	77	0-2	.000	0-2	.000	0-1	.000	10	1.0	8	6	4	0	1	0	0.0
Totals	15-0	87	0-4	.000	0-3	.000	2-3	.667	12	0.8	8	6	5	0	2	2	0.1

Opponent	Min.	FG	3FG	FT	0	D	R	PF	A	T0	В	S	Pts
Cal Poly	1	0-0	0-0	0-0	0	1	1	0	0	0	0	0	0
Pacific				DNP									
EWU				DNP									
Northeastern	2	0-0	0-0	0-0	0	0	0	0	0	0	0	0	0
N. Carolina	2	0-0	0-0	0-0	0	0	0	0	0	0	0	0	0
Florida	13	0-0	0-0	0-1	0	1	1	2	1	0	0	0	0
Ohio St.	3	0-0	0-0	0-0	0	0	0	0	0	0	0	0	0
Portland St.	18	0-1	0-1	0-0	0	2	2	1	1	0	0	0	0
Montana	19	0-0	0-0	0-0	0	4	4	3	2	2	0	1	0
Long Beach St.	14	0-1	0-1	0-0	0	2	2	2	1	1	0	0	0
Denver	3	0-0	0-0	0-0	0	0	0	0	1	1	0	0	0
San Francisco	2	0-0	0-0	0-0	0	0	0	0	0	0	0	0	0
Kansas				DNP									
California				DNP									
UCLA				DNP									
USC				DNP									
Wash. St.				DNP									
Washington				DNP									
Arizona St.				DNP									
Arizona				DNP									
USC				DNP									
UCLA													
Oregon St.													
Oregon													
Utah													
Colorado													
Washington													
Wash. St.													
Arizona													
Arizona St.													

33 • F • TREVOR STANBACK • SO • 6-11 • 220 • PASADENA, CALIF. • MARANATHA HS • UNDECLARED



CAREER HIGHS

Points	5, at Oregon (1/21/17)
Rebounds 2, 5	x, last vs. N. Carolina (11/20/17)
Assists	1, 6x, last at Oregon (1/21/17)
Blocks	2, at Colorado (3/2/17)
Minutes	12 vs. CSUFB (12/16/16)

SEASON HIGHS

Points	2, 2x, last vs. Florida (11/23/17)
Rebounds	2, vs. North Carolina (11/20/17)
Assists	
Blocks	
Minutes 4, 2x	, last vs. North Carolina (11/20/17)

2017-18 (Career)

0 (0)

0 (0)

0(0)

0 (0)

0 (0)

Category

Double-doubles

Double-figure pts.

Double-figure reb.

20-point games

30-point games

- Has played in five games, with a season-long four minutes
- Saw action in 16 games, including 10 Pac-12 contests last season
- Averaged 5.7 minutes per contest last season
- Season-long 12 minutes of action against Cal State East Bay
- Scored season-best five points and collected two rebs. in 11 minutes of action at Oregon
- Posted a season-best two blocks in 11 minutes of action at Colorado
- · Made collegiate debut against Harvard in the season opener
- Scored first career points on a pair of free throws against Cal State Northridge
- 2016 graduate of Maranatha High School in Pasadena, California
- Consensus four-star prospect in 2016 class by the major recruiting services
- Ranked as 13th-best power forward in the nation by Scout.com and 68th-best prospect overall
- Member of the Rivals100 for the Class of 2016; group ranks him as the 88th-best prospect

CAREER STATISTICS

Year	G-Gs	Min	Fg-Fga	Pct	3р-3ра	Pct	Ft-Fta	Pct	Reb	Avg	Pf	Ast	То	Blk	St	Тр	Avg
2016-17	16-0	91	3-17	.176	0-0	.000	4-14	.286	11	0.7	8	6	5	3	3	10	0.6
2017-18	5-0	10	2-3	.667	0-0	.000	0-0	.000	2	0.4	1	0	0	0	2	4	0.8
Totals	21-0	101	5-20	.250	0-0	.000	4-14	.286	13	0.6	9	6	5	3	5	14	0.7

Opponent	Min.	FG	3FG	FT	0	D	R	PF	A	ΤO	В	S	Pts
Cal Poly	4	1-1	0-0	0-0	0	0	0	1	0	0	0	0	2
Pacific	1	0-0	0-0	0-0	0	0	0	0	0	0	0	0	0
EWU				DNP									
Northeastern				DNP									
N. Carolina	4	0-1	0-0	0-0	1	1	2	0	0	0	0	1	0
Florida	2	1-1	0-0	0-0	0	0	0	0	0	0	0	1	2
Ohio St.				DNP									
Portland St.	1	0-0	0-0	0-0	0	0	0	0	0	0	0	0	0
Montana				DNP									
Long Beach St				DNP									
Denver				DNP									
San Francisco				DNP									
Kansas				DNP									
California				DNP									
UCLA				DNP									
USC				DNP									
Wash. St.				DNP									
Washington				DNP									
Arizona St.				DNP									
Arizona				DNP									
USC				DNP									
UCLA													
Oregon St.													
Oregon													
Utah													
Colorado													
Washington													
Wash. St.													
Arizona													
Arizona St.													

THE LAST TIME

TEAM

16	Aivi
Scored 100 points	
Stanford	107, vs. UCLA (1-4-18)
Opponent	
• •	
Scored less than 50 points	
Stanford	49, at SMU (12-19-16)
Opponent	46, at Oregon State (1-19-17)
Scored less than 40 points	
Stanford	39, at Washington State (2-25-06)
Opponent	38, vs. Carroll College (12-27-15)
Overtime game	
Stanford win	· · ·
Stanford loss	vs. Arizona State (98-88 on 3-8-17)
Double Overtime game	1161 4 (107 00 : 007 11 110)
Stanford win	
Stanford loss	at UCLA (86-61 in 201 on 1-8-15)
40 naint wir	
40-point win Stanford Stan	ford 92 Carroll Callaga 20 (12 27 15)
OpponentO	
Орропепс	regori state 61, stanioru 36 (1-11-62)
50-point win	
Stanford	Stanford 111 Harvard 56 (11-9-07)
Opponent	
Орроненсии	TICVCI
60 points in a half	
Stanford	63 (1st half) vs. Harvard (11-9-07)
Opponent	
	(=,, = (= =,
Between 16-20 points in a half	
Between 16-20 points in a half Stanford	19 (1st half), at SMU (12-19-16)
Stanford	
-	
Stanford	(1st half), vs. Weber State (11-17-16)
Stanford	(1st half), vs. Weber State (11-17-16) 2 (1st half), vs. Santa Clara (12-16-06)
Stanford	(1st half), vs. Weber State (11-17-16) 2 (1st half), vs. Santa Clara (12-16-06)
Stanford	(1st half), vs. Weber State (11-17-16) 2 (1st half), vs. Santa Clara (12-16-06)
Stanford	(1st half), vs. Weber State (11-17-16) 2 (1st half), vs. Santa Clara (12-16-06) lf), vs. Arkansas-Pine Bluff (12-29-14)
Stanford	(1st half), vs. Weber State (11-17-16) 2 (1st half), vs. Santa Clara (12-16-06) lf), vs. Arkansas-Pine Bluff (12-29-14)
Stanford	(1st half), vs. Weber State (11-17-16) 2 (1st half), vs. Santa Clara (12-16-06) lf), vs. Arkansas-Pine Bluff (12-29-14)
Stanford	(1st half), vs. Weber State (11-17-16) 2 (1st half), vs. Santa Clara (12-16-06) lf), vs. Arkansas-Pine Bluff (12-29-14)
Stanford	(1st half), vs. Weber State (11-17-16) 2 (1st half), vs. Santa Clara (12-16-06) lf), vs. Arkansas-Pine Bluff (12-29-14) 53, vs. UCLA (1-4-18) 51, at UCLA (1-8-15)
Stanford	(1st half), vs. Weber State (11-17-16) 2 (1st half), vs. Santa Clara (12-16-06) If), vs. Arkansas-Pine Bluff (12-29-14)
Stanford	(1st half), vs. Weber State (11-17-16) 2 (1st half), vs. Santa Clara (12-16-06) If), vs. Arkansas-Pine Bluff (12-29-14)
Stanford	(1st half), vs. Weber State (11-17-16) 2 (1st half), vs. Santa Clara (12-16-06) If), vs. Arkansas-Pine Bluff (12-29-14)
Stanford	(1st half), vs. Weber State (11-17-16) 2 (1st half), vs. Santa Clara (12-16-06) If), vs. Arkansas-Pine Bluff (12-29-14)
Stanford	(1st half), vs. Weber State (11-17-16) 2 (1st half), vs. Santa Clara (12-16-06) If), vs. Arkansas-Pine Bluff (12-29-14)
Stanford	(1st half), vs. Weber State (11-17-16) 2 (1st half), vs. Santa Clara (12-16-06) If), vs. Arkansas-Pine Bluff (12-29-14)
Stanford	(1st half), vs. Weber State (11-17-16) 2 (1st half), vs. Santa Clara (12-16-06) If), vs. Arkansas-Pine Bluff (12-29-14)
Stanford	(1st half), vs. Weber State (11-17-16) 2 (1st half), vs. Santa Clara (12-16-06) If), vs. Arkansas-Pine Bluff (12-29-14)
Stanford	(1st half), vs. Weber State (11-17-16) 2 (1st half), vs. Santa Clara (12-16-06) If), vs. Arkansas-Pine Bluff (12-29-14)
Stanford	(1st half), vs. Weber State (11-17-16) 2 (1st half), vs. Santa Clara (12-16-06) If), vs. Arkansas-Pine Bluff (12-29-14)
Stanford	(1st half), vs. Weber State (11-17-16) 2 (1st half), vs. Santa Clara (12-16-06) If), vs. Arkansas-Pine Bluff (12-29-14)
Stanford	(1st half), vs. Weber State (11-17-16) 2 (1st half), vs. Santa Clara (12-16-06) If), vs. Arkansas-Pine Bluff (12-29-14)
Stanford	(1st half), vs. Weber State (11-17-16) 2 (1st half), vs. Santa Clara (12-16-06) If), vs. Arkansas-Pine Bluff (12-29-14)
Stanford	(1st half), vs. Weber State (11-17-16) 2 (1st half), vs. Santa Clara (12-16-06) If), vs. Arkansas-Pine Bluff (12-29-14)
Stanford	(1st half), vs. Weber State (11-17-16) 2 (1st half), vs. Santa Clara (12-16-06) If), vs. Arkansas-Pine Bluff (12-29-14)
Stanford	(1st half), vs. Weber State (11-17-16) 2 (1st half), vs. Santa Clara (12-16-06) If), vs. Arkansas-Pine Bluff (12-29-14)
Stanford	(1st half), vs. Weber State (11-17-16) 2 (1st half), vs. Santa Clara (12-16-06) If), vs. Arkansas-Pine Bluff (12-29-14)

INDIVIDUAL

Player recorded a double-double

Two players recorded a double-double

Stanford....Travis (20 pts/10 rebs)/Humphrey (13 pts/12 rebs), vs. Arizona (1-20-18) Opponent...... Kevon Looney/Tony Parker, at UCLA (1-8-15)

Player recorded a triple-double

Stanford......Brook Lopez (18 pts/11 reb/12 blk), vs. USC (1-25-07) Opponent......Kyle Weaver (14 pts/13 reb/10 ast), vs. Wash. St. (1-13-07)

Game decided by buzzer-beater

30 points

Stanford Marcus Sheffield (35), vs. Arizona State (12-30-16)
Opponent......Aaron Holiday (31), UCLA (1-4-18)

40 points

Two players with 20 or more points

Stanford Pickens (28)/Okpala (21), at Washington State (1-11-18) Opponent Berry II (29)/Williams (20), North Carolina (11-20-17)

Three players with 20 or more points

No double digit scorer

12 field goals

StanfordMichael Humphrey (12), vs. UCLA (2-27-16)
OpponentMarkelle Fultz (12), vs. Washington (1-14-17)

7 three-pointers

15 free throws

15 rebounds

Stanford Oscar da Silva (17), vs. Eastern Washington (11-14-17)
Opponent..... Kevon Looney (19), at UCLA (1-8-15)

20 rebounds

Three players with 10 or more rebounds

StanfordTravis (12)/R. Allen (10)/Pickens (10), vs. Villanova (11-26-15)
Opponent.......Johnson (13)/Scott (10), at Colorado (2-15-15)

10 assists

Stanford Christian Sanders (10), vs. Oregon (2-13-16) Opponent Chris Chiozza (11), Florida (11-23-17)



2017-18 Stanford Basketball STANFORD Combined Team Statistics (as of Jan 25, 2018) All games

RECORD:	OVERALL	HOME	AWAY	NEUTRAL
ALL GAMES	11-10	9-4	2-2	0-4
CONFERENCE	5-3	3-2	2-1	0-0
NON-CONFERENCE	6-7	6-2	0-1	0-4

					Total		3-Poir	nt	F-Thro	W		Rebou	ınds									
##	Player	gp-gs	min	avg	fg-fga	fg%	3fg-fga	3fg%	ft-fta	ft%	off	def	tot	avg	pf	dq	а	to	blk	stl	pts	avg
22	Travis, Reid	21-21	713	34.0	150-286	.524	11-39	.282	105-159	.660	53	108	161	7.7	56	2	32	45	2	17	416	19.8
11	Pickens, Dorian	10-10	339	33.9	45-110	.409	25-69	.362	30-37	.811	4	35	39	3.9	16	1	25	20	1	9	145	14.5
10	Humphrey, Michael	21-21	563	26.8	89-180	.494	16-41	.390	45-61	.738	36	133	169	8.0	72	4	12	35	18	12	239	11.4
00	Okpala, KZ	9-7	266	29.6	29-85	.341	2-12	.167	29-50	.580	11	21	32	3.6	24	1	11	16	3	6	89	9.9
01	Davis, Daejon	19-19	560	29.5	64-131	.489	12-30	.400	45-67	.672	13	65	78	4.1	43	1	82	83	5	16	185	9.7
04	White, Isaac	20-9	450	22.5	49-132	.371	33-98	.337	25-34	.735	1	32	33	1.7	19	0	17	22	0	5	156	7.8
02	Cartwright, Robert	17-6	399	23.5	39-103	.379	15-49	.306	22-29	.759	5	31	36	2.1	25	0	57	24	1	13	115	6.8
13	Da Silva, Oscar	21-11	564	26.9	46-89	.517	17-29	.586	21-29	.724	33	85	118	5.6	58	3	31	37	21	14	130	6.2
20	Sharma, Josh	21-0	221	10.5	34-59	.576	4-11	.364	15-25	.600	23	36	59	2.8	46	1	2	18	18	6	87	4.1
05	Pugh, Kodye	11-1	84	7.6	3-14	.214	0-7	.000	4-8	.500	2	3	5	0.5	10	0	5	9	0	1	10	0.9
33	Stanback, Trevor	5-0	10	2.0	2-3	.667	0-0	.000	0-0	.000	1	1	2	0.4	1	0	0	0	0	2	4	8.0
15	Herenton, Rodney	3-0	4	1.3	0-0	.000	0-0	.000	2-2	1.000	0	0	0	0.0	0	0	0	0	0	0	2	0.7
25	Pagon, Blake	10-0	77	7.7	0-2	.000	0-2	.000	0-1	.000	0	10	10	1.0	8	0	6	4	0	1	0	0.0
	Team										42	32	74					6				
	Total	21	4250		550-1194	.461	135-387	.349	343-502	.683	224	592	816	38.9	378	13	280	319	69	102	1578	75.1
	Opponents	21	4250		570-1320	.432	173-492	.352	256-381	.672	212	492	704	33.5	434	18	269	246	91	145	1569	74.7

TEAM STATISTICS	STAN	OPP
SCORING	1578	1569
Points per game	75.1	74.7
Scoring margin	+0.4	-
FIELD GOALS-ATT	550-1194	570-1320
Field goal pct	.461	.432
3 POINT FG-ATT	135-387	173-492
3-point FG pct	.349	.352
3-pt FG made per game	6.4	8.2
FREE THROWS-ATT	343-502	256-381
Free throw pct	.683	.672
F-Throws made per game	16.3	12.2
REBOUNDS	816	704
Rebounds per game	38.9	33.5
Rebounding margin	+5.3	-
ASSISTS	280	269
Assists per game	13.3	12.8
TURNOVERS	319	246
Turnovers per game	15.2	11.7
Turnover margin	-3.5	-
Assist/turnover ratio	0.9	1.1
STEALS	102	145
Steals per game	4.9	6.9
BLOCKS	69	91
Blocks per game	3.3	4.3
ATTENDANCE	55858	50279
Home games-Avg/Game	13-4297	4-4369
Neutral site-Avg/Game	-	4-8201

Score by Periods	1st	2nd	OT	OT2	Totals
STANFORD	739	817	9	13	1578
Opponents	732	823	9	5	1569

	Date	Opponent		Score	Att.
	11/10/17	CAL POLY	W	78-62	6276
	11/12/17	PACIFIC	W	89-80	3103
	11/14/17	EASTERN WASHINGTON	L	61-67	2799
	11/17/17	NORTHEASTERN	W	73-59	2998
	11/20/17	#9 NORTH CAROLINA	L	72-96	7233
	11/23/17	vs #7 Florida	L	87-108	7878
	11/24/17	vs Ohio State	L	71-79	14274
	11/26/17	vs Portland State	L	78-87	2771
	11/29/17	MONTANA	W	70-54	3145
	12/3/17	at Long Beach State	L	68-76	2564
	12/15/17	DENVER	W	75-62	3303
	12/17/17	SAN FRANCISCO	W	71-59	4031
	12/21/17	vs #14 Kansas	L	54-75	7880
*	12/30/17	CALIFORNIA	L	74-77	4293
*	1/4/18	UCLA	Wo2	107-99	4497
*	1/7/18	USC	W	77-76	4087
*	1/11/18	at Washington State	W	79-70	2540
*	01/13/18	at Washington	W	73-64	8256
*	1/17/18	#16 ARIZONA STATE	W	86-77	4014
*	1/20/18	#14 ARIZONA	L	71-73	6079
*	01/24/18	at USC	L	64-69	4116

^{* =} Conference game



2017-18 Stanford Basketball STANFORD Combined Team Statistics (as of Jan 25, 2018) Conference games

RECORD:	OVERALL	HOME	AWAY	NEUTRAL
ALL GAMES	5-3	3-2	2-1	0-0
CONFERENCE	5-3	3-2	2-1	0-0
NON-CONFERENCE	0-0	0-0	0-0	0-0

					Total		3-Poi	nt	F-Thro	W	Rebounds											
##	Player	gp-gs	min	avg	fg-fga	fg%	3fg-fga	3fg%	ft-fta	ft%	off	def	tot	avg	pf	dq	а	to	blk	stl	pts	avg
22	Travis, Reid	8-8	264	33.0	51-98	.520	4-12	.333	32-55	.582	26	43	69	8.6	20	1	11	14	2	4	138	17.3
11	Pickens, Dorian	8-8	280	35.0	39-91	.429	23-56	.411	23-29	.793	3	27	30	3.8	13	1	20	16	1	7	124	15.5
10	Humphrey, Michael	8-8	207	25.9	38-71	.535	3-15	.200	9-17	.529	14	44	58	7.3	31	3	4	12	7	4	88	11.0
01	Davis, Daejon	8-8	250	31.3	31-61	.508	7-16	.438	17-23	.739	3	29	32	4.0	14	0	37	25	3	7	86	10.8
00	Okpala, KZ	8-7	238	29.8	27-77	.351	1-10	.100	28-48	.583	11	19	30	3.8	21	1	11	16	2	4	83	10.4
13	Da Silva, Oscar	8-1	216	27.0	20-34	.588	9-16	.563	7-10	.700	6	37	43	5.4	21	0	18	11	8	3	56	7.0
20	Sharma, Josh	8-0	65	8.1	15-23	.652	0-1	.000	2-4	.500	11	5	16	2.0	21	0	0	6	4	1	32	4.0
04	White, Isaac	7-0	92	13.1	6-21	.286	4-17	.235	4-7	.571	1	7	8	1.1	2	0	3	1	0	1	20	2.9
02	Cartwright, Robert	4-0	32	8.0	1-4	.250	1-3	.333	1-2	.500	0	2	2	0.5	1	0	8	1	0	0	4	1.0
05	Pugh, Kodye	4-0	6	1.5	0-0	.000	0-0	.000	0-1	.000	1	1	2	0.5	1	0	0	2	0	0	0	0.0
	Team										14	15	29					3				
	Total	8	1650		228-480	.475	52-146	.356	123-196	.628	90	229	319	39.9	145	6	112	107	27	31	631	78.9
	Opponents	8	1650		227-513	.442	59-188	.314	92-149	.617	79	193	272	34.0	158	8	106	87	42	50	605	75.6

TEAM STATISTICS	STAN	OPP
SCORING	631	605
Points per game	78.9	75.6
Scoring margin	+3.3	-
FIELD GOALS-ATT	228-480	227-513
Field goal pct	.475	.442
3 POINT FG-ATT	52-146	59-188
3-point FG pct	.356	.314
3-pt FG made per game	6.5	7.4
FREE THROWS-ATT	123-196	92-149
Free throw pct	.628	.617
F-Throws made per game	15.4	11.5
REBOUNDS	319	272
Rebounds per game	39.9	34.0
Rebounding margin	+5.9	-
ASSISTS	112	106
Assists per game	14.0	13.3
TURNOVERS	107	87
Turnovers per game	13.4	10.9
Turnover margin	-2.5	-
Assist/turnover ratio	1.0	1.2
STEALS	31	50
Steals per game	3.9	6.3
BLOCKS	27	42
Blocks per game	3.4	5.3
ATTENDANCE	22970	14912
Home games-Avg/Game	5-4594	3-4971
Neutral site-Avg/Game	-	0-0

Score by Periods	1st	2nd	OT	OT2	Totals
STANFORD	274	335	9	13	631
Opponents	297	294	9	5	605

	Date	Opponent		Score	Att.
*	12/30/17	CALIFORNIA	L	74-77	4293
*	1/4/18	UCLA	Wo2	107-99	4497
*	1/7/18	USC	W	77-76	4087
*	1/11/18	at Washington State	W	79-70	2540
*	01/13/18	at Washington	W	73-64	8256
*	1/17/18	#16 ARIZONA STATE	W	86-77	4014
*	1/20/18	#14 ARIZONA	L	71-73	6079
*	01/24/18	at USC	L	64-69	4116

^{* =} Conference game



STANFORD Team Game-by-Game (as of Jan 25, 2018) All games

TEAM STATISTICS

				Total		3-Pointers Free throws		Rebounds												
Opponent	Date	Score		fg-fga	pct	3fg-fga	pct	ft-fta	pct	off	def	tot	avg	pf	а	t/o	blk	stl	pts	avg
CAL POLY	11/10/17	78-62	W	26-53	.491	9-19	.474	17-23	.739	11	30	41	41.0	10	13	16	4	6	78	78.0
PACIFIC	11/12/17	89-80	W	24-55	.436	6-24	.250	35-39	.897	8	32	40	40.5	23	19	14	4	6	89	83.5
EASTERN WASHINGTON	11/14/17	61-67	L	21-62	.339	2-16	.125	17-27	.630	12	33	45	42.0	19	8	8	2	3	61	76.0
NORTHEASTERN	11/17/17	73-59	W	28-56	.500	6-11	.545	11-15	.733	9	27	36	40.5	13	14	12	2	7	73	75.2
#9 NORTH CAROLINA	11/20/17	72-96	L	24-56	.429	7-19	.368	17-28	.607	7	25	32	38.8	18	14	19	4	8	72	74.6
vs #7 Florida	11/23/17	87-108	L	27-50	.540	7-17	.412	26-32	.813	5	23	28	37.0	22	15	18	2	6	87	76.7
vs Ohio State	11/24/17	71-79	L	22-61	.361	6-21	.286	21-30	.700	13	25	38	37.1	25	11	13	4	6	71	75.9
vs Portland State	11/26/17	78-87	L	28-54	.519	7-14	.500	15-22	.682	13	30	43	37.9	25	12	28	5	3	78	76.1
MONTANA	11/29/17	70-54	W	21-48	.438	3-11	.273	25-33	.758	11	36	47	38.9	14	12	18	5	5	70	75.4
at Long Beach State	12/3/17	68-76	L	28-57	.491	6-19	.316	6-10	.600	13	24	37	38.7	15	12	17	1	5	68	74.7
DENVER	12/15/17	75-62	W	26-51	.510	13-32	.406	10-20	.500	8	22	30	37.9	16	16	15	3	9	75	74.7
SAN FRANCISCO	12/17/17	71-59	W	26-50	.520	5-18	.278	14-16	.875	9	32	41	38.2	19	11	20	3	2	71	74.4
vs #14 Kansas	12/21/17	54-75	L	21-61	.344	6-20	.300	6-11	.545	15	24	39	38.2	14	11	14	3	5	54	72.8
CALIFORNIA	12/30/17	74-77	L	26-59	.441	5-17	.294	17-33	.515	13	26	39	38.3	23	16	12	4	3	74	72.9
UCLA	1/4/18	107-99	Wot	38-74	.514	9-21	.429	22-32	.688	11	42	53	39.3	26	17	13	6	2	107	75.2
USC	1/7/18	77-76	W	31-63	.492	5-22	.227	10-15	.667	13	24	37	39.1	10	14	11	3	6	77	75.3
at Washington State	1/11/18	79-70	W	27-52	.519	11-25	.440	14-21	.667	5	20	25	38.3	19	12	13	3	4	79	75.5
at Washington	01/13/18	73-64	W	27-58	.466	4-11	.364	15-28	.536	14	34	48	38.8	21	12	18	3	4	73	75.4
#16 ARIZONA STATE	1/17/18	86-77	W	32-63	.508	8-19	.421	14-25	.560	13	31	44	39.1	17	21	13	5	3	86	75.9
#14 ARIZONA	1/20/18	71-73	L	25-61	.410	4-12	.333	17-23	.739	13	25	38	39.0	16	9	11	1	5	71	75.7
at USC	01/24/18	64-69	L	22-50	.440	6-19	.316	14-19	.737	8	27	35	38.9	13	11	16	2	4	64	75.1
STANFORD		1578		550-1194	.461	135-387	.349	343-502	.683	224	592	816	38.9	378	280	319	69	102	1578	75.1
Opponents		1569		570-1320	.432	173-492	.352	256-381	.672	212	492	704	33.5	434	269	246	91	145	1569	74.7

Games played: 21 Points/game: 75.1 FG Pct: 46.1 3FG Pct: 34.9 FT Pct: 68.3 Rebounds/game: 38.9 Assists/game: 13.3 Turnovers/game: 15.2 Assist/turnover ratio: 0.9 Steals/game: 4.9 Blocks/game: 3.3

STANFORD Opponent Game-by-Game (as of Jan 25, 2018) All games

OPPONENT STATISTICS

				Total		3-Point	ers	Free thr	ows		Rebou	nds								
Opponent	Date	Score		fg-fga	pct	3fg-fga	pct	ft-fta	pct	off	def	tot	avg	pf	а	t/o	blk	stl	pts	avg
CAL POLY	11/10/17	78-62	W	23-60	.383	10-25	.400	6-9	.667	5	19	24	24.0	24	11	11	4	8	62	62.0
PACIFIC	11/12/17	89-80	W	31-68	.456	4-14	.286	14-21	.667	10	25	35	29.5	27	11	12	3	9	80	71.0
EASTERN WASHINGTON	11/14/17	61-67	L	22-57	.386	11-25	.440	12-20	.600	7	34	41	33.3	24	8	11	4	3	67	69.7
NORTHEASTERN	11/17/17	73-59	W	23-61	.377	9-32	.281	4-9	.444	14	22	36	34.0	15	11	15	4	3	59	67.0
#9 NORTH CAROLINA	11/20/17	72-96	L	37-73	.507	11-26	.423	11-15	.733	10	32	42	35.6	22	15	14	1	4	96	72.8
vs #7 Florida	11/23/17	87-108	L	38-65	.585	15-22	.682	17-21	.810	6	21	27	34.2	25	23	11	4	13	108	78.7
vs Ohio State	11/24/17	71-79	L	25-61	.410	9-21	.429	20-25	.800	13	30	43	35.4	25	13	14	3	3	79	78.7
vs Portland State	11/26/17	78-87	L	26-70	.371	8-24	.333	27-33	.818	17	16	33	35.1	22	6	10	7	18	87	79.8
MONTANA	11/29/17	70-54	W	19-65	.292	4-25	.160	12-17	.706	14	20	34	35.0	27	7	11	5	6	54	76.9
at Long Beach State	12/3/17	68-76	L	28-55	.509	10-22	.455	10-16	.625	7	17	24	33.9	12	16	10	6	8	76	76.8
DENVER	12/15/17	75-62	W	23-52	.442	9-20	.450	7-14	.500	10	19	29	33.5	19	15	20	1	5	62	75.5
SAN FRANCISCO	12/17/17	71-59	W	16-59	.271	8-30	.267	19-22	.864	11	16	27	32.9	16	12	9	3	7	59	74.1
vs #14 Kansas	12/21/17	54-75	L	32-61	.525	6-18	.333	5-10	.500	9	28	37	33.2	18	15	11	4	8	75	74.2
CALIFORNIA	12/30/17	74-77	L	31-66	.470	5-15	.333	10-20	.500	12	24	36	33.4	24	10	10	5	6	77	74.4
UCLA	1/4/18	107-99	Wot	35-77	.455	10-33	.303	19-35	.543	11	31	42	34.0	29	10	9	3	7	99	76.0
USC	1/7/18	77-76	W	32-69	.464	8-21	.381	4-6	.667	13	19	32	33.9	13	13	10	3	7	76	76.0
at Washington State	1/11/18	79-70	W	25-58	.431	10-29	.345	10-16	.625	16	23	39	34.2	21	12	22	1	2	70	75.6
at Washington	01/13/18	73-64	W	21-56	.375	5-22	.227	17-26	.654	3	25	28	33.8	20	8	10	12	10	64	75.0
#16 ARIZONA STATE	1/17/18	86-77	W	26-61	.426	8-21	.381	17-25	.680	7	23	30	33.6	21	14	8	4	5	77	75.1
#14 ARIZONA	1/20/18	71-73	L	27-61	.443	8-27	.296	11-13	.846	8	26	34	33.7	16	19	11	9	4	73	75.0
at USC	01/24/18	64-69	L	30-65	.462	5-20	.250	4-8	.500	9	22	31	33.5	14	20	7	5	9	69	74.7
Opponents		1569		570-1320	.432	173-492	.352	256-381	.672	212	492	704	33.5	434	269	246	91	145	1569	74.7
STANFORD		1578		550-1194	.461	135-387	.349	343-502	.683	224	592	816	38.9	378	280	319	69	102	1578	75.1

Games played: 21 Points/game: 74.7 FG Pct: 43.2 3FG Pct: 35.2 FT Pct: 67.2 Rebounds/game: 33.5 Assists/game: 12.8 Turnovers/game: 11.7 Assist/turnover ratio: 1.1 Steals/game: 6.9 Blocks/game: 4.3



2017-18 Stanford Basketball STANFORD Team High/Low Analysis (as of Jan 25, 2018) All games

STANFORD - TEAM GAME HIGHS

POINTS	107		UCLA (1/4/18)
	89		PACIFIC (11/12/17)
	87		vs #7 Florida (11/23/17)
	86		#16 ARIZONA STATE (1/17/18)
	79		at Washington State (1/11/18)
FIELD GOALS MADE	38		UCLA (1/4/18)
	32		#16 ARIZONA STATE (1/17/18)
FIELD GOAL ATTEMPTS	74		UCLA (1/4/18)
	63		#16 ARIZONA STATE (1/17/18)
	63		USC (1/7/18)
FIELD GOAL PERCENTAGE	.540	(27-50)	vs #7 Florida (11/23/17)
	.520	(26-50)	SAN FRANCISCO (12/17/17)
3 PT FIELD GOALS MADE	13	(== ==)	DENVER (12/15/17)
	11		at Washington State (1/11/18)
3 PT FG ATTEMPTS	32		DENVER (12/15/17)
	25		at Washington State (1/11/18)
3 PT FG PERCENTAGE	.545	(6-11)	NORTHEASTERN (11/17/17)
	.500	(7-14)	vs Portland State (11/26/17)
FREE THROWS MADE	35	(, = .)	PACIFIC (11/12/17)
	26		vs #7 Florida (11/23/17)
FREE THROW ATTEMPTS	39		PACIFIC (11/12/17)
	33		CALIFORNIA (12/30/17)
	33		MONTANA (11/29/17)
FREE THROW PERCENTAGE	.897	(35-39)	PACIFIC (11/12/17)
	.875	(14-16)	SAN FRANCISCO (12/17/17)
REBOUNDS	53		UCLA (1/4/18)
	48		at Washington (01/13/18)
ASSISTS	21		#16 ARIZONA STATE (1/17/18)
	19		PACIFIC (11/12/17)
STEALS	9		DENVER (12/15/17)
	8		#9 NORTH CAROLINA (11/20/17)
BLOCKED SHOTS	6		UCLA (1/4/18)
	5		#16 ARIZONA STATE (1/17/18)
	5		MONTANA (11/29/17)
	5		vs Portland State (11/26/17)
TURNOVERS	28		vs Portland State (11/26/17)
	20		SAN FRANCISCO (12/17/17)
FOULS	26		UCLA (1/4/18)
	25		vs Portland State (11/26/17)
	25		vs Ohio State (11/24/17)



2017-18 Stanford Basketball STANFORD High/Low Analysis (as of Jan 25, 2018) All games

Opponent - GAME HIGHS

POINTS	108		vs #7 Florida (11/23/17)
	99		UCLA (1/4/18)
	96		#9 NORTH CAROLINA (11/20/17)
	87		vs Portland State (11/26/17)
	80		PACIFIC (11/12/17)
FIELD GOALS MADE	38		vs #7 Florida (11/23/17)
	37		#9 NORTH CAROLINA (11/20/17)
FIELD GOAL ATTEMPTS	77		UCLA (1/4/18)
	73		#9 NORTH CAROLINA (11/20/17)
FIELD GOAL PERCENTAGE	.585	(38-65)	vs #7 Florida (11/23/17)
	.525	(32-61)	vs #14 Kansas (12/21/17)
3 PT FIELD GOALS MADE	15		vs #7 Florida (11/23/17)
	11		#9 NORTH CAROLINA (11/20/17)
	11		EASTERN WASHINGTON (11/14/17)
3 PT FG ATTEMPTS	33		UCLA (1/4/18)
	32		NORTHEASTERN (11/17/17)
3 PT FG PERCENTAGE	.682	(15-22)	vs #7 Florida (11/23/17)
	.455	(10-22)	at Long Beach State (12/3/17)
FREE THROWS MADE	27		vs Portland State (11/26/17)
	20		vs Ohio State (11/24/17)
FREE THROW ATTEMPTS	35		UCLA (1/4/18)
	33		vs Portland State (11/26/17)
FREE THROW PERCENTAGE	.864	(19-22)	SAN FRANCISCO (12/17/17)
	.846	(11-13)	#14 ARIZONA (1/20/18)
REBOUNDS	43		vs Ohio State (11/24/17)
	42		UCLA (1/4/18)
	42		#9 NORTH CAROLINA (11/20/17)
ASSISTS	23		vs #7 Florida (11/23/17)
	20		at USC (01/24/18)
STEALS	18		vs Portland State (11/26/17)
	13		vs #7 Florida (11/23/17)
BLOCKED SHOTS	12		at Washington (01/13/18)
	9		#14 ARIZONA (1/20/18)
TURNOVERS	22		at Washington State (1/11/18)
	20		DENVER (12/15/17)
FOULS	29		UCLA (1/4/18)
	27		MONTANA (11/29/17)
	27		PACIFIC (11/12/17)



2017-18 Stanford Basketball STANFORD Player High/Low Analysis (as of Jan 25, 2018) All games

STANFORD - INDIVIDUAL GAME HIGHS

Points	29		Travis, Reid vs USC (1/7/18)
	29		Travis, Reid vs SAN FRANCISCO (12/17/17)
	28		Pickens, Dorian at Washington State (1/11/18)
	28		Travis, Reid vs Portland State (11/26/17)
	26		Pickens, Dorian vs UCLA (1/4/18)
	26		Travis, Reid at Long Beach State (12/3/17)
	26		Humphrey, Michael vs PACIFIC (11/12/17)
	26		Travis, Reid vs CAL POLY (11/10/17)
Field Goals Made	11		Travis, Reid vs SAN FRANCISCO (12/17/17)
Tield Godis Flade	10		Pickens, Dorian at Washington State (1/11/18)
	10		Travis, Reid vs USC (1/7/18)
	10		Travis, Reid at Long Beach State (12/3/17)
	10		Travis, Reid vs Portland State (11/26/17)
Field Goal Att.	19		Travis, Reid at Long Beach State (12/3/17)
ricia Godi Acc.	18		Pickens, Dorian vs UCLA (1/4/18)
	18		Travis, Reid vs SAN FRANCISCO (12/17/17)
	18		Travis, Reid vs Portland State (11/26/17)
FG Pct (min 5 made)	1.000	(7-7)	Sharma, Josh vs #16 ARIZONA STATE (1/17/18)
1 d Fct (IIIII 5 IIIade)	.857	(6-7)	Davis, Daejon at Washington State (1/11/18)
3-Point FG Made	.037	(0-7)	
3-Pollit FG Made	6		Pickens, Dorian at Washington State (1/11/18)
2 Daint FC Att			Pickens, Dorian vs UCLA (1/4/18)
3-Point FG Att.	12		White, Isaac vs DENVER (12/15/17)
2 Dt FC Det (min 2 made)	11	/E E\	Pickens, Dorian vs UCLA (1/4/18)
3-Pt FG Pct (min 2 made)	1.000	(5-5)	White, Isaac vs CAL POLY (11/10/17)
	1.000	(3-3)	Humphrey, Michael vs DENVER (12/15/17)
	1.000	(3-3)	White, Isaac vs NORTHEASTERN (11/17/17)
	1.000	(2-2)	Da Silva, Oscar vs #16 ARIZONA STATE (1/17/18)
	1.000	(2-2)	Da Silva, Oscar vs Ohio State (11/24/17)
	1.000	(2-2)	Sharma, Josh vs #7 Florida (11/23/17)
	1.000	(2-2)	Humphrey, Michael vs #9 NORTH CAROLINA (11/20/17)
5 T N I	1.000	(2-2)	Humphrey, Michael vs NORTHEASTERN (11/17/17)
Free Throws Made	12		Humphrey, Michael vs PACIFIC (11/12/17)
	10		Travis, Reid vs #7 Florida (11/23/17)
Free Throw Att.	14		Humphrey, Michael vs PACIFIC (11/12/17)
	12		Okpala, KZ vs CALIFORNIA (12/30/17)
FT Pct (min 3 made)	1.000	(6-6)	Pickens, Dorian at USC (01/24/18)
	1.000	(6-6)	Davis, Daejon vs MONTANA (11/29/17)
	1.000	(5-5)	Davis, Daejon vs #16 ARIZONA STATE (1/17/18)
	1.000	(5-5)	Travis, Reid vs UCLA (1/4/18)
	1.000	(4-4)	Okpala, KZ vs #14 ARIZONA (1/20/18)
	1.000	(4-4)	Cartwright, Robert vs MONTANA (11/29/17)
	1.000	(4-4)	White, Isaac vs Ohio State (11/24/17)
	1.000	(4-4)	Humphrey, Michael vs #7 Florida (11/23/17)
	1.000	(4-4)	White, Isaac vs NORTHEASTERN (11/17/17)
	1.000	(4-4)	Cartwright, Robert vs PACIFIC (11/12/17)
	1.000	(3-3)	Humphrey, Michael vs UCLA (1/4/18)
	1.000	(3-3)	Humphrey, Michael vs SAN FRANCISCO (12/17/17)
	1.000	(3-3)	Cartwright, Robert vs #7 Florida (11/23/17)
	1.000	(3-3)	Humphrey, Michael vs NORTHEASTERN (11/17/17)
	1.000	(3-3)	Pickens, Dorian vs PACIFIC (11/12/17)



STANFORD 78, CAL POLY 62

NOVEMBER 10, 2017 • MAPLES PAVILION • STANFORD, CALIF.

STANFORD 89, PACIFIC 80 NOVEMBER 12, 2017 • MAPLES PAVILION • STANFORD, CALIF.

Official Basketball Box Score -- Game Totals -- Final Statistics CAL POLY vs STANFORD 11/10/17 4:00 p.m. at Stanford, Calif. (Maples Pavilion)

CAL POLY 62 • 0-1

			Total	3-Ptr		Ret	ooun	ıds							
##	Player		FG-FGA	FG-FGA	FT-FTA	Off	Def	Tot	PF	TP	Α	TO	Blk	StI	Min
15	Martin, Josh	f	2-3	1-1	0-0	0	2	2	5	5	1	3	0	1	17
30	Hollingsworth, Hank	f	1-1	0-0	0-0	1	3	4	4	2	0	1	3	1	24
03	Fields, Donovan	g	9-16	2-4	1-1	0	6	6	3	21	5	2	0	4	38
05	Crowe, Mark	g	0-3	0-2	0-0	0	1	1	5	0	1	1	0	0	14
20	Joseph, Victor	g	6-19	4-10	1-3	0	0	0	3	17	1	1	1	2	34
01	Abrams, Aleks		0-0	0-0	0-0	0	1	1	1	0	0	0	0	0	3
04	James, Iziah		0-1	0-0	0-0	0	1	1	0	0	0	0	0	0	1
11	Garrick, Marcellus		2-3	2-2	0-0	0	0	0	1	6	0	1	0	0	23
21	Meikle, Luke		3-9	1-3	2-3	1	4	5	0	9	1	0	0	0	26
23	Garoza, Karlis		0-1	0-0	0-0	0	0	0	2	0	0	1	0	0	7
35	Niziol, Jakub		0-4	0-3	2-2	0	0	0	0	2	2	0	0	0	13
	Team					3	1	4				1			
	Totals		23-60	10-25	6-9	5	19	24	24	62	11	11	4	8	200

FG % 1st Half: 9-29 31.0% 2nd half: 14-31 45.2% Game: 23-60 38.3% 3FG % 1st Half: 4-14 28.6% 2nd half: 6-11 54.5% Game: 10-25 40.0% FT % 1st Half: 2-4 50.0% 2nd half: 4-5 80.0% Game: 6-9 66.7%

Deadball Rebounds

STANFORD 78 • 1-0

		Total	3-Ptr		Ret	oun	as .							
##	Player	FG-FGA	FG-FGA	FT-FTA	Off	Def	Tot	PF	TP	Α	TO	Blk	StI	Min
10	Humphrey, Michael f	0-2	0-0	0-0	1	8	9	1	0	1	1	1	0	28
22	Travis, Reid f	9-16	1-2	7-10	6	6	12	0	26	4	3	0	1	35
02	Cartwright, Robert g	4-9	2-4	0-0	0	2	2	0	10	4	3	0	1	32
04	White, Isaac g	5-9	5-5	2-4	0	2	2	1	17	1	2	0	0	26
11	Pickens, Dorian g	3-9	0-5	4-5	0	3	3	1	10	1	1	0	1	28
05	Pugh, Kodye	0-1	0-1	2-2	0	1	1	4	2	0	1	0	1	14
13	Da Silva, Oscar	3-4	1-1	0-0	2	2	4	0	7	1	4	2	2	21
15	Herenton, Rodney	0-0	0-0	0-0	0	0	0	0	0	0	0	0	0	1
20	Sharma, Josh	1-2	0-1	2-2	0	2	2	2	4	1	1	1	0	10
25	Pagon, Blake	0-0	0-0	0-0	0	1	1	0	0	0	0	0	0	1
33	Stanback, Trevor	1-1	0-0	0-0	0	0	0	1	2	0	0	0	0	4
	Team				2	3	5							
	Totals	26-53	9-19	17-23	11	30	41	10	78	13	16	4	6	200

FG % 1st Half: 13-25 52.0% 2nd half: 13-28 46.4% Game: 26-53 49.1% 3FG % 1st Half: 5-8 62.5% 2nd half: 4-11 36.4% Game: 9-19 47.4% FT % 1st Half: 7-11 63.6% 2nd half: 10-12 83.3% Game: 17-23 73.9%

Deadball Rebounds

Officials: Mike Scyphers, Tony Padilla, Mike Reed Technical fouls: CAL POLY-None. STANFORD-None. Attendance: 6276

Score by periods	1st	2nd	Total
CAL POLY	24	38	62
STANFORD	38	40	78

Last FG - CP 2nd-01:04, STAN 2nd-00:48. Largest lead - CP None, STAN by 22 2nd-16:42. CP led for 00:00. STAN led for 36:28. Game was tied for 03:12.

Points	In Paint	Off T/O	2nd Chance	Fast Break	Bench
CP	14	8	2	6	17
STAN	30	20	17	2	15

Score tied - 2 times. Lead changed - 0 times. Official Basketball Box Score -- Game Totals -- Final Statistics PACIFIC vs STANFORD 11/12/17 7:00 p.m. at Stanford, Calif. (Maples Pavilion)

PACIFIC 80 • 0-1

		Total	3-Ptr		Reb	oour	ıds							
##	Player	FG-FGA	FG-FGA	FT-FTA	Off	Def	Tot	PF	TP	Α	TO	Blk	Stl	Min
00	TRIPP, Jahlil	2-7	0-1	2-2	2	4	6	4	6	1	1	0	1	27
05	TOWNES, Anthony	4-5	0-0	1-3	4	6	10	5	9	0	3	0	1	19
32	WILLIAMS, Jack	2-3	1-2	0-0	0	3	3	5	5	1	1	2	0	23
04	GALLINAT, Roberto	6-14	2-6	1-2	0	4	4	3	15	2	2	0	1	37
25	SMALL, Kendall	4-8	0-0	0-2	1	1	2	5	8	2	3	0	3	22
01	DORSEY, Lafayette	2-10	1-4	2-2	0	3	3	0	7	1	1	0	2	23
03	REYNOLDS, Miles	6-15	0-1	8-9	0	3	3	0	20	3	1	0	1	30
14	TINSLEY, Max	0-0	0-0	0-0	0	0	0	0	0	0	0	0	0	0+
24	OKONKWO, Namdi	5-6	0-0	0-1	2	1	3	5	10	1	0	1	0	19
	Team				1	0	1							
	Totals	31-68	4-14	14-21	10	25	35	27	80	11	12	3	9	200

FG % 1st Half: 14-39 35.9% 2nd half: 17-29 58.6% Game: 31-68 45.6% 3f6 lst Half: 1-9 11.1% 2nd half: 3-5 60.0% Game: 4-14 28.6% FT % 1st Half: 2-4 50.0% 2nd half: 12-17 70.6% Game: 4-12 65.7%

Total 3-Ptr

Deadball Rebounds

STANFORD 89 • 2-0

		. I Otal	. J-ru			Jour	ius .							
##	Player	FG-FGA	FG-FGA	FT-FTA	Off	Def	Tot	PF	TP	Α	TO	Blk	Stl	Min
10	Humphrey, Michael f	6-12	2-3	12-14	3	15	18	4	26	0	3	2	0	31
22	Travis, Reid f	7-12	0-2	9-10	1	5	6	3	23	3	1	0	1	34
01	Davis, Daejon g	1-2	0-0	2-2	0	1	1	4	4	5	3	0	2	26
04	White, Isaac g	2-7	1-6	0-0	0	0	0	1	5	2	2	0	0	23
11	Pickens, Dorian g	3-10	2-8	3-3	1	5	6	2	11	4	3	0	1	31
02	Cartwright, Robert	2-5	1-3	4-4	0	0	0	3	9	5	1	0	1	23
05	Pugh, Kodye	0-0	0-0	0-0	0	0	0	0	0	0	0	0	0	2
13	Da Silva, Oscar	1-3	0-0	5-6	3	3	6	3	7	0	0	2	1	21
20	Sharma, Josh	2-4	0-2	0-0	0	1	1	3	4	0	1	0	0	9
33	Stanback, Trevor	0-0	0-0	0-0	0	0	0	0	0	0	0	0	0	0+
	Team				0	2	2							
	Totals	24-55	6-24	35-39	8	32	40	23	89	19	14	4	6	200

FG % 1st Half: 15-32 46.9% 2nd half: 9-23 39.1% Game: 24-55 43.6% 3FG % 1st Half: 4-12 33.3% 2nd half: 2-12 16.7% Game: 6-24 25.0% FT% 1st Half: 19-19 10.00. 2nd half: 16-20 80.0% Game: 35-39 89.7%

Deadball Rebounds 1

Officials: David Hall, Kevin Brill, Jim Schipper Technical fouls: PACIFIC-None. STANFORD-None. Attendance: 3103

Score by periods	1st	2nd	Total
PACIFIC	31	49	80
STANFORD	53	36	89

Last FG - PAC 2nd-02:04, STAN 2nd-02:48. Largest lead - PAC by 4 1st-17:05, STAN by 25 1st-01:42. PAC led for 02:46. STAN led for 35:09. Game was tied for 01:49. In Off 2nd Fast
oints Paint T/O Chance Break Bench
AC 42 10 15 2 37
TAN 36 14 8 2 2 20

Score tied - 2 times. Lead changed - 1 time.

EASTERN WASHINGTON 67, STANFORD 61 NOVEMBER 14, 2017 • MAPLES PAVILION • STANFORD, CALIF.

Rehounds

Official Basketball Box Score -- Game Totals -- Final Statistics EASTERN WASHINGTON vs STANFORD 11/14/17 8:00 p.m. at Stanford, Calif. (Maples Pavilion)

3-Ptr

EASTERN WASHINGTON 67 • 2-1

##	Player		FG-FGA	FG-FGA	FT-FTA	Off	Def	Tot	PF	TP	Α	TO	Blk	Stl	Min
14	PEATLING, Mason	f	0-2	0-0	1-2	2	0	2	3	1	0	0	0	1	12
15	GRICIUNAS, Benas	С	2-8	1-5	1-2	1	9	10	3	6	0	3	0	0	27
04	WASHINGTON, Sir	g	1-5	1-2	0-2	1	1	2	2	3	2	1	0	0	22
13	VULIKIC, Luka	g	3-7	0-0	0-0	1	3	4	2	6	1	1	1	1	28
32	BLIZNYUK, Bogdan	g	6-12	2-3	9-10	0	5	5	3	23	2	4	1	1	36
02	GIBSON, Ty		4-7	3-6	0-1	0	3	3	4	11	1	1	0	0	27
05	POLANCO, Richard		0-1	0-1	0-0	0	0	0	1	0	0	0	1	0	2
10	DAVISON, Jacob		0-3	0-1	0-0	1	0	1	2	0	0	0	0	0	4
11	PERRY, Jack		2-5	2-5	1-3	0	2	2	1	7	1	0	0	0	14
34	HUNT, Jesse		4-7	2-2	0-0	1	7	8	3	10	1	1	1	0	28
	Team					0	4	4							
	Totals		22-57	11-25	12-20	7	34	41	24	67	8	11	4	3	200
3FG	FG % 1st Half: 12-30														

STANFORD 61 • 2-1

			Total	3-Ptr		Rel	oour	ıds							
##	Player		FG-FGA	FG-FGA	FT-FTA	Off	Def	Tot	PF	TP	Α	TO	Blk	Stl	Min
10	Humphrey, Michael	f	3-13	0-4	2-3	1	10	11	4	8	0	1	2	1	35
13	Da Silva, Oscar	f	5-9	0-0	2-2	6	11	17	5	12	0	2	0	1	38
22	Travis, Reid	f	6-14	0-2	8-10	1	4	5	3	20	1	0	0	0	32
01	Davis, Daejon	g	0-5	0-0	2-4	3	3	6	1	2	3	4	0	0	32
04	White, Isaac	g	2-10	1-7	0-0	0	2	2	3	5	3	0	0	0	36
02	Cartwright, Robert		4-8	1-3	3-6	0	2	2	3	12	1	0	0	1	20
20	Sharma, Josh		1-3	0-0	0-2	0	0	0	0	2	0	1	0	0	7
	Team					1	1	2							
	Totals		21-62	2-16	17-27	12	33	45	19	61	8	8	2	3	200

FG % 1st Half: 10-30 33.3% 2nd half: 11-32 34.4% Game: 21-62 33.9% Deadbal 3FG % 1st Half: 1-7 14.3% 2nd half: 1-9 11.1% Game: 2-16 12.5% Rebound FT % 1st Half: 6-11 54.5% 2nd half: 11-16 68.8% Game: 17-27 63.0%

Officials: Dick Cartmell, Verne Harris, John Paul Guerrero Technical fouls: EASTERN WASHINGTON-None. STANFORD-None. Attendance: 2799

Score by periods	1st	2nd	Total
EASTERN WASHINGTON	33	34	67
STANFORD	27	34	61

Last FG - EWU 2nd-03:52, STAN 2nd-00:02. Largest lead - EWU by 11 2nd-17:35, STAN by 7 1st-16:13. EWU led for 29:52. STAN led for 08:17. Game was tied for 01:51. | In Off | 2nd | Fast | Points | Paint | T/O | Chance | Break | Bench | EWU | 20 | 11 | 1 | 0 | 28 | STAN | 38 | 17 | 12 | 2 | 14

Score tied - 2 times. Lead changed - 1 time.

STANFORD 73, NORTHEASTERN 59 NOVEMBER 17, 2017 • MAPLES PAVILION • STANFORD, CALIF.

Official Basketball Box Score -- Game Totals -- Final Statistics NORTHEASTERN vs STANFORD 11/17/17 3:00 p.m. at Stanford, Calif. (Maples Pavilion)

NORTHEASTERN 59 • 2-1

NO	KINEASIEKN 59 • 2-1														
			Total	3-Ptr		Rel	boun	ds							
##	Player		FG-FGA	FG-FGA	FT-FTA	Off	Def	Tot	PF	TP	Α	TO	Blk	Stl	Min
14	Boursiquot, Maxime	f	3-7	0-2	0-0	1	3	4	2	6	1	0	0	0	27
30	Green, Anthony	С	2-2	0-0	0-2	4	2	6	2	4	0	2	1	0	16
02	Brace, Bolden	g	5-10	3-7	0-0	3	5	8	2	13	3	1	1	0	30
04	Pusica, Vasa	g	2-7	1-4	0-0	0	4	4	1	5	0	1	0	1	28
20	Begley, Devon	g	2-11	1-6	3-6	1	1	2	2	8	4	2	1	0	26
00	Cook, Derrick		0-0	0-0	0-0	0	0	0	0	0	0	0	0	0	4
01	Occeus, Shawn		2-5	0-2	0-0	0	0	0	2	4	0	2	0	1	12
03	Strong, Jason		0-1	0-0	0-0	0	0	0	0	0	0	0	0	0	1
11	Miller, Jeremy		0-2	0-2	0-0	1	3	4	1	0	1	1	0	0	11
13	Franklin, Myles		0-0	0-0	0-0	0	0	0	0	0	0	0	0	0	2
22	Gresham, Donnell		5-8	4-6	1-1	0	0	0	1	15	0	0	1	1	21
33	Murphy, Tomas		2-8	0-3	0-0	3	2	5	2	4	2	5	0	0	22
	Team					1	2	3				1			
	Totals		23-61	9-32	4-9	14	22	36	15	59	11	15	4	3	200

FG % 1st Half: 10-31 32.3% 2nd half: 13-30 43.3% Game: 23-61 37.7% 3FG % 1st Half: 4-18 22.2% 2nd half: 5-14 35.7% Game: 9-32 28.1% FT% 1st Half: 0-4 0.0% 2nd half: 4-5 80.0% Game 4-9 44.7%

Deadbal Rebound 2

STANFORD 73 ● 3-1

		· IOtal				Jour	ius							
##	Player	FG-FGA	FG-FGA	FT-FTA	Off	Def	Tot	PF	TP	Α	TO	Blk	Stl	Min
10	Humphrey, Michael f	6-11	2-2	3-3	5	6	11	2	17	1	1	0	1	31
13	Da Silva, Oscar f	2-5	1-2	0-0	2	2	4	3	5	0	0	1	0	26
22	Travis, Reid f	7-14	0-0	2-4	0	4	4	2	16	2	1	0	3	40
01	Davis, Daejon g	4-10	0-1	2-4	0	4	4	4	10	6	5	0	1	27
04	White, Isaac g	5-7	3-3	4-4	0	4	4	0	17	1	1	0	0	35
02	Cartwright, Robert	2-7	0-3	0-0	0	4	4	2	4	4	1	0	2	28
20	Sharma, Josh	2-2	0-0	0-0	1	2	3	0	4	0	1	1	0	11
25	Pagon, Blake	0-0	0-0	0-0	0	0	0	0	0	0	0	0	0	2
	Team				1	1	2				2			
	Totals	28-56	6-11	11-15	9	27	36	13	73	14	12	2	7	200

FG % 1st Half: 14-30 46.7% 2nd half: 14-26 53.8% Game: 28-56 50.0% 3FG % 1st Half: 3-5 60.0% 2nd half: 3-6 50.0% Game: 6-11 54.5% FT % 1st Half: 2-3 66.7% 2nd half: 9-12 75.0% Game: 11-15 73.3%

Officials: Eric Curry, Steve Olson, Glen Mayberry Technical fouls: NORTHEASTERN-None. STANFORD-None. Attendance: 2998

Score by periods	1st	2nd	Total
NORTHEASTERN	24	35	59
STANFORD	33	40	73

Last FG - NU 2nd-04:15, STAN 2nd-01:10. Largest lead - NU by 1 1st-14:26, STAN by 19 2nd-10:43. NU led for 00:34. STAN led for 38:49. Game was tied for 00:37. | In Off 2nd Fast | Points | Paint | T/O | Chance | Break | Bendi | NU | 28 | 18 | 8 | 2 | 23 | STAN | 38 | 11 | 12 | 0 | 8 |

Score tied - 0 times.

#9 NORTH CAROLINA 96, STANFORD 72 NOVEMBER 20, 2017 • MAPLES PAVILION • STANFORD, CALIF.

#7 FLORIDA 108, STANFORD 87

NOVEMBER 23, 2017 • VETERANS MEMORIAL COLISEUM • PORTLAND, ORE.

Official Basketball Box Score -- Game Totals -- Final Statistics #9 NORTH CAROLINA vs STANFORD 11/20/17 8:30 p.m. at Stanford, Calif. (Maples Pavilion)

#9 NORTH CAROLINA 96 • 3-0 Total 3-Ptr

			IULai	J-FU		. rei	Jour	ius .							
	Player		FG-FGA	FG-FGA	FT-FTA	Off	Def	Tot	PF	TP	Α	TO	Blk	Stl	Min
15	Garrison Brooks	f	0-1	0-0	0-0	0	3	3	4	0	0	2	0	0	12
32	Luke Maye	f	6-15	0-2	0-2	2	7	9	3	12	5	1	0	0	31
01	Theo Pinson	g	4-8	0-1	1-2	1	4	5	1	9	2	2	0	0	29
02	Joel Berry II	g	10-19	5-11	4-4	1	0	1	2	29	3	2	0	0	30
24	Kenny Williams	g	7-11	6-8	0-0	1	3	4	1	20	3	1	0	1	31
00	Seventh Woods		1-4	0-1	0-0	0	2	2	0	2	1	1	0	1	12
03	Andrew Platek		1-3	0-1	0-0	1	0	1	1	2	0	1	1	1	14
05	Jalek Felton		2-5	0-2	1-2	0	2	2	2	5	1	1	0	1	14
11	Shea Rush		0-0	0-0	0-0	0	1	1	0	0	0	0	0	0	2
21	Sterling Manley		3-4	0-0	1-1	2	3	5	4	7	0	3	0	0	12
22	Walker Miller		0-0	0-0	0-0	0	1	1	0	0	0	0	0	0	2
25	Aaron Rohlman		1-1	0-0	0-0	0	0	0	0	2	0	0	0	0	2
42	Brandon Huffman		2-2	0-0	4-4	1	4	5	4	8	0	0	0	0	9
	Team					1	2	3							
	Totals		37-73	11-26	11-15	10	32	42	22	96	15	14	1	4	200

FG % 1st Half: 18-37 48.6% 2nd half: 19-36 52.8% Game: 37-73 50.7% 3FG % 1st Half: 8-18 44.4% 2nd half: 3-8 37.5% Game: 11-26 42.3% FT % 1st Half: 6-8 75.0% 2nd half: 5-7 71.4% Game: 11-15 73.3%

Total 2-Dtr

STANFORD 72 • 3-2

		IULai	3-PU		Rei	Jour	ius .							
0.0	Player	FG-FGA	FG-FGA	FT-FTA	Off	Def	Tot	PF	TP	Α	TO	Blk	Stl	Min
10	Humphrey, Michael f	3-8	2-2	2-2	1	3	4	3	10	2	1	0	1	24
13	Da Silva, Oscar f	2-4	1-2	0-1	0	2	2	5	5	1	4	2	0	21
22	Travis, Reid f	8-13	1-3	4-9	1	5	6	3	21	2	3	0	3	34
01	Davis, Daejon g	3-5	0-0	4-6	0	8	8	3	10	3	5	0	1	28
04	White, Isaac g	7-12	3-7	3-4	0	1	1	1	20	0	2	0	0	34
02	Cartwright, Robert	0-5	0-1	2-4	0	4	4	1	2	4	1	0	2	26
05	Pugh, Kodye	0-4	0-3	0-0	0	0	0	2	0	2	3	0	0	14
20	Sharma, Josh	1-4	0-1	2-2	1	1	2	0	4	0	0	2	0	13
25	Pagon, Blake	0-0	0-0	0-0	0	0	0	0	0	0	0	0	0	2
33	Stanback, Trevor	0-1	0-0	0-0	1	1	2	0	0	0	0	0	1	4
	Team				3	0	3							
	Totals	24-56	7-19	17-28	7	25	32	18	72	14	19	4	8	200

FG % 1st Half: 13-28 46.4% 2nd half: 11-28 39.3% Game: 24-56 42.9% 3FG % 1st Half: 4-10 40.0% 2nd half: 3-9 33.3% Game: 7-19 36.8% FT% 1st Half: 6-13 46.2% 2nd half: 11-15 73.3% Game: 17-28 67.8%

Officials: David Hall, Randy McCall, Keith Kimble Technical fouls: #9 NORTH CAROLINA-None. STANFORD-Travis, Reid. Attendance: 7233

Score by periods	1st	2nd	Total
#9 NORTH CAROLINA	50	46	96
STANFORD	36	36	72

Last FG - NC 2nd-00:11, STAN 2nd-03:00. Largest lead - NC by 24 2nd-00:11, STAN by 5 1st-15:49. NC led for 34:57, STAN led for 02:18, Game was tied for 02:35.

11/24/17 6:10 p.m. at Moda Center, Portland, Ore.

Points	In Paint	Off T/O	2nd Chance	Fast	Bench
NC	40	25	18	8	26
STAN	28	9	5	8	6

Score tied - 2 times. Lead changed - 2 times.

Official Basketball Box Score -- Game Totals -- Final Statistics #7 Florida vs STANFORD

11/23/17 at Veterans Memorial Coliseum, Portland, OR

#7 Florida 108 • 4-0

			rotar	3-Ptr		Ke	ooun	as							
**	Player		FG-FGA	FG-FGA	FT-FTA	Off	Def	Tot	PF	TP	Α	TO	Blk	Stl	Min
25	Stone, Keith	f	1-7	1-1	2-3	0	3	3	1	5	1	0	0	2	20
03	Hudson, Jalen	g	5-9	4-7	3-3	0	2	2	2	17	1	1	1	1	25
04	Koulechov, Egor	g	10-14	5-5	1-1	0	2	2	2	26	2	0	0	1	23
05	Allen, KeVaughn	g	2-4	1-2	4-4	1	3	4	3	9	4	1	1	3	24
11	Chiozza, Chris	g	5-6	2-3	2-2	1	2	3	1	14	11	2	0	4	24
00	Okauru, Mike		6-7	2-3	1-2	0	2	2	2	15	2	1	1	0	20
01	Johnson, Chase		1-4	0-0	2-2	1	1	2	0	4	0	0	1	1	12
12	Gak, Gorjok		0-1	0-0	0-0	0	2	2	4	0	0	1	0	0	14
14	Krause, Mak		1-2	0-0	1-2	0	0	0	0	3	0	0	0	0	5
21	Bassett, Dontay		1-1	0-0	0-0	1	1	2	5	2	1	1	0	1	10
22	Fava, Andrew		0-0	0-0	0-0	0	0	0	1	0	0	1	0	0	4
24	Ballard, Deaundrae		6-10	0-1	1-2	0	0	0	4	13	1	2	0	0	19
	Team					2	3	5				1			
	Totals	Ţ	38-65	15-22	17-21	6	21	27	25	108	23	11	4	13	200

FG % 1st Half: 20-32 62.5% 2nd half: 18-33 54.5% Game: 38-65 58.5% 3FG % 1st Half: 13-18 72.2% 2nd half: 2-4 50.0% Game: 15-22 68.2% FT % 1st Half: 5-6 83.3% 2nd half: 12-15 80.0% Game: 17-21 81.0%

STANFORD 87 • 3-3

311	4141 OKD 67 4 3-3														
			Total	3-Ptr		Rel	boun	ds							
##	Player		FG-FGA	FG-FGA	FT-FTA	Off	Def	Tot	PF	TP	Α	TO	Blk	Stl	Min
10	Humphrey, Michael	f	3-4	0-0	4-4	0	1	1	4	10	0	2	1	0	18
13	Da Silva, Oscar	f	2-5	1-3	2-2	1	4	5	4	7	1	2	1	1	28
22	Travis, Reid	f	6-12	1-3	10-11	0	5	5	3	23	1	5	0	1	30
01	Davis, Daejon	g	4-5	0-0	1-1	1	2	3	3	9	7	6	0	0	29
04	White, Isaac	g	1-7	1-5	2-2	0	2	2	0	5	1	0	0	0	24
02	Cartwright, Robert		6-10	2-4	3-3	0	2	2	2	17	4	2	0	3	23
05	Pugh, Kodye		1-1	0-0	1-2	0	1	1	0	3	0	1	0	0	11
15	Herenton, Rodney		0-0	0-0	2-2	0	0	0	0	2	0	0	0	0	2
20	Sharma, Josh		3-5	2-2	1-4	1	5	6	4	9	0	0	0	0	20
25	Pagon, Blake		0-0	0-0	0-1	0	1	1	2	0	1	0	0	0	13
33	Stanback, Trevor		1-1	0-0	0-0	0	0	0	0	2	0	0	0	1	2
	Team					2	0	2							
	Totals		27-50	7-17	26-32	5	23	28	22	87	15	18	2	6	200

FG % 1st Half: 15-28 53.6% 2nd half: 12-22 54.5% Game: 27-50 54.0% 3FG % 1st Half: 2-7 28.6% 2nd half: 5-10 50.0% Game: 7-17 41.2% FT% 1st Half: 7-9 77.8% 2nd half: 19-23 82.6% Game: 26-32 81.36

Officials: Tony Padillia, Joe Lindsay, Tony Chiazza Technical fouls: #7 Florida-None. STANFORD-None. Attendance: 7878
Dontay Bassett fouls out with 5:00 left in the 2nd half

Score by periods 1st 2nd Total

#7 Florida	58	50	108
STANFORD	39	48	87

Last FG - UF 2nd-01:16, STAN 2nd-01:48. Largest lead - UF by 38 2nd-08:28, STAN None. UF led for 39:41. STAN led for 00:00. Game was tied for 00:19.

Points UF STAN

OHIO STATE 79, STANFORD 71 NOVEMBER 24, 2017 • MODA CENTER • PORTLAND, ORE.

Official Basketball Box Score -- Game Totals -- Final Statistics STANFORD vs Ohio State

Total 3-Ptr

STANFORD 71 • 3-4

			Total	3-Ptr		Rel	boun	ıds							
##	Player		FG-FGA	FG-FGA	FT-FTA	Off	Def	Tot	PF	TP	Α	TO	Blk	Stl	Min
10	Humphrey, Michael	f	3-11	1-2	2-2	1	8	9	5	9	0	1	0	3	31
13	Da Silva, Oscar	f	5-7	2-2	2-2	2	1	3	3	14	2	1	1	2	37
22	Travis, Reid	f	4-13	0-2	6-9	2	4	6	5	14	2	3	0	1	31
01	Davis, Daejon	g	5-11	0-2	5-10	0	4	4	5	15	3	3	1	0	26
03	White, Isaac	g	2-8	1-6	4-4	0	1	1	2	9	0	4	0	0	33
02	Cartwright, Robert		3-10	2-7	0-0	0	1	1	2	8	1	1	0	0	24
05	Pugh, Kodye		0-1	0-0	0-1	1	0	1	1	0	3	0	0	0	6
20	Sharma, Josh		0-0	0-0	2-2	1	2	3	2	2	0	0	2	0	9
25	Pagon, Blake		0-0	0-0	0-0	0	0	0	0	0	0	0	0	0	3
	Team					6	4	10							
	Totals		22-61	6-21	21-30	13	25	38	25	71	11	13	4	6	200
3FG	6 % 1st Half: 10-27 37.0% 6 % 1st Half: 5-11 45.5% 7 % 1st Half: 7-9 77.8%	2nd	i half: 12 i half: 1- i half: 14	10 10.0	% Gan	ne: 2 ne: ne: 2	6-21	28	.1% .6% .0%						Deadba eboun 5

Ohio State 79 • 5-1

##	Player		FG-FGA	FG-FGA	FT-FTA	Off	Def	Tot	PF	TP	Α	то	Blk	Stl	Min
01	Tate, Jae'Sean	f	5-12	0-1	4-5	3	7	10	5	14	3	2	0	0	34
33	Bates-Diop, Keita	f	6-13	4-7	2-2	1	10	11	3	18	0	2	2	2	37
34	Wesson, Kaleb	f	3-7	0-1	4-6	1	2	3	5	10	1	1	0	0	21
02	Jallow, Musa	ا و	1-7	0-1	0-0	0	0	0	4	2	2	4	0	0	24
03	Jackson, C.J.	g	7-14	4-6	5-6	2	4	6	4	23	3	1	1	1	36
00	Potter, Micah		1-1	0-0	0-0	2	0	2	0	2	1	1	0	0	6
13	Dakich, Andrew		1-1	0-0	4-4	1	3	4	0	6	2	2	0	0	20
15	Williams, Kam		0-4	0-3	0-0	0	0	0	1	0	1	0	0	0	12
24	Wesson, Andre		1-2	1-2	1-2	1	0	1	3	4	0	1	0	0	10
	Team					2	4	6							
	Totals		25-61	9-21	20-25	13	30	43	25	79	13	14	3	3	200

Rebounds

Officials: Brian Dorsey, Ted Valentine, Deldre Carr Technical fouls: STANFORD-None. Ohio State-None. Attendance: 14274 PK80 Session 7

Score by periods	1st	2nd	Total
STANFORD	32	39	71
Ohio State	32	47	79

Last FG - STAN 2nd-00:06, OSU 2nd-04:13. Largest lead - STAN by 10 1st-02:51, OSU by 10 2nd-14:00. STAN led for 12:57. OSU led for 23:32. Game was tied for 03:27.

Off 2nd Fast T/O Chance Break Bench 8 16 4 10 14 14 4 12

PORTLAND STATE 87, STANFORD 78

NOVEMBER 26, 2017 • VETERANS MEMORIAL COLISEUM • PORTLAND, ORE.

Official Basketball Box Score -- Game Totals -- Final Statistics Portland State vs STANFORD L1/26/17 6:30 PM at Portland, Ore. (Memorial Coliseum)

Total 3-Ptr

Portland State 87 • 5-2

##	Player		FG-FGA	FG-FGA	FT-FTA	Off	Def	Tot	PF	TP	Α	TO	Blk	Stl	Min
01	HOLLINS, Brandon	f	0-2	0-0	0-0	2	0	2	1	0	0	1	0	0	13
14	EDWARDS, Ryan	С	1-6	0-1	2-2	0	3	3	2	4	1	1	4	0	21
00	CANDA, Bryce	g	6-15	1-6	4-6	1	3	4	2	17	1	1	1	4	39
03	NORTH, Deontae	g	6-19	1-6	9-10	3	4	7	2	22	1	2	1	3	36
11	STRICKLAND, Deante	g	2-3	2-3	0-0	0	2	2	1	6	1	1	0	1	15
02	MAYHEW, Michael		3-6	2-4	4-4	1	1	2	4	12	0	2	0	5	20
04	RUMEL, Brendan		0-1	0-0	3-4	2	0	2	0	3	0	0	0	1	2
05	FARRIS, Traylin		3-9	0-0	2-4	4	1	5	4	8	0	0	1	1	17
13	ORME, Jamie		1-1	0-0	0-0	2	1	3	4	2	1	0	0	0	6
23	WOODS, Holland		4-8	2-4	3-3	1	0	1	2	13	1	2	0	3	31
	Team					1	1	2							
	Totals		26-70	8-24	27-33	17	16	33	22	87	6	10	7	18	200

Rebounds

FG % 1st Half: 12-39 30.8% 2nd half: 14-31 45.2% Game: 26-70 37.1% 3FG % 1st Half: 1-9 11.1% 2nd half: 7-15 46.7% Game: 8-24 33.3% T% half: 17-12 18.0% Game: 27-33 81.8%

STANFORD 78 • 3-5

			lotai	3-Ptr		Ket	ooun	ıas .							
##	Player		FG-FGA	FG-FGA	FT-FTA	Off	Def	Tot	PF	TP	Α	TO	Blk	Stl	Min
10	Humphrey, Michael	f	3-6	0-0	0-0	1	4	5	4	6	1	4	0	0	20
13	Da Silva, Oscar	f	2-5	0-0	0-1	2	6	8	5	4	1	3	1	0	33
22	Travis, Reid	f	10-18	0-0	8-11	6	8	14	3	28	1	4	0	0	34
01	Davis, Daejon	g	2-5	1-2	3-6	1	3	4	1	8	5	11	1	0	32
03	White, Isaac	g	3-8	3-7	2-2	0	4	4	2	11	1	2	0	2	22
02	Cartwright, Robert		7-10	3-4	2-2	0	0	0	4	19	2	2	1	1	25
15	Herenton, Rodney		0-0	0-0	0-0	0	0	0	0	0	0	0	0	0	1
20	Sharma, Josh		1-1	0-0	0-0	1	3	4	5	2	0	2	2	0	15
25	Pagon, Blake		0-1	0-1	0-0	0	2	2	1	0	1	0	0	0	18
33	Stanback, Trevor		0-0	0-0	0-0	0	0	0	0	0	0	0	0	0	0+
	Team					2	0	2							
	Totals		28-54	7-14	15-22	13	30	43	25	78	12	28	5	3	200

FG % 1st Half: 18-33 54.5% 2nd half: 10-21 47.6% Game: 28-54 51.9% 3FG % 1st Half: 3-6 50.0% 2nd half: 4-8 50.0% Game: 7-14 50.0% FT % 1st Half: 5-7 71.4% 2nd half: 10-15 66.7% Game: 15-22 68.2% Deadball Rebounds 2,1

Officials: Anthony Jordan, Joe Lindsay, Byron Jarrett echnical fouls: Portland State-None. STANFORD-None. httendance: 2771

Score by periods	1st	2nd	Total
Portland State	35	52	87
STANFORD	44	34	78

ast FG - PSU 2nd-01:48, STAN 2nd-00:17. argest lead - PSU by 17 2nd-01:48, STAN by 14 1st-02:47. 'SU led for 12:13. STAN led for 23:59. Game was tied for 03:26.

T/O Chance Break Bench 40 13 6 38 19 19 0 21

Score tied - 2 times. Lead changed - 4 times.

STANFORD 70, MONTANA 54 NOVEMBER 29, 2017 • MAPLES PAVILION • STANFORD, CALIF.

LONG BEACH STATE 76, STANFORD 68 DECEMBER 3, 2017 • WALTER PYRAMID • LONG BEACH, CALIF.

Official Baskethall Box Score -- Game Totals -- Final Statistics MONTANA vs STANFORD

11/29/17 7:00 p.m. at Stanford, Calif. (Maples Pavilion)

MONTANA 54 • 4-3

			Total	3-Ptr		Ret	oun	ds							
##	Player		FG-FGA	FG-FGA	FT-FTA	Off	Def	Tot	PF	TP	Α	TO	Blk	Stl	Min
15	AKOH, Jamar	f	3-6	0-0	0-1	3	4	7	4	6	1	1	0	0	21
20	KRSLOVIC, Fabijan	f	0-3	0-0	0-0	2	4	6	4	0	1	0	2	2	27
00	OGUINE, Michael	g	6-15	1-5	6-6	4	2	6	4	19	1	4	2	1	33
14	RORIE, Ahmaad	g	1-12	0-7	2-2	0	4	4	3	4	3	1	0	0	31
24	MOOREHEAD, Bobby	g	6-17	3-10	1-1	3	2	5	2	16	1	2	0	3	35
01	FALLS, Timmy		0-2	0-2	1-2	0	0	0	0	1	0	0	0	0	11
04	PRIDGETT, Sayeed		2-8	0-1	2-5	0	2	2	4	6	0	0	1	0	25
05	NICHOLAS, Karl		1-2	0-0	0-0	1	2	3	3	2	0	1	0	0	12
40	BESOVIC, Admir		0-0	0-0	0-0	1	0	1	3	0	0	1	0	0	5
	Team					0	0	0				1			
	Totals		19-65	4-25	12-17	14	20	34	27	54	7	11	5	6	200

FG % 1st Half: 9-30 30.0% 2nd half: 10-35 28.6% Game: 19-65 29.2% 3FG % 1st Half: 2-9 22.2% 2nd half: 2-16 12.5% Game: 4-25 16.0% Game: 12-17 70.6%

STANFORD 70 • 4-5

		· IOCUI				Jour	us.							
##	Player	FG-FGA	FG-FGA	FT-FTA	Off	Def	Tot	PF	TP	Α	TO	Blk	Stl	Min
10	Humphrey, Michael f	3-6	0-0	6-8	3	9	12	2	12	0	0	1	0	27
13	Da Silva, Oscar f	0-3	0-0	0-0	1	1	2	2	0	1	4	0	0	20
22	Travis, Reid f	8-16	0-1	4-8	1	8	9	3	20	0	3	0	1	39
01	Davis, Daejon g	5-8	1-3	6-6	1	4	5	1	17	4	5	0	0	38
02	Cartwright, Robert g	3-7	1-2	4-4	1	1	2	0	11	5	1	0	1	33
04	White, Isaac	1-6	1-5	1-1	0	1	1	1	4	0	1	0	0	11
20	Sharma, Josh	1-2	0-0	4-6	2	5	7	2	6	0	2	4	2	13
25	Pagon, Blake	0-0	0-0	0-0	0	4	4	3	0	2	2	0	1	19
	Team				2	3	5							
	Totals	21-48	3-11	25-33	11	36	47	14	70	12	18	5	5	200

FG % 1st Half: 11-26 42.3% 2nd half: 10-22 45.5% Game: 21-48 43.8% 3FG % 1st Half: 0-4 0.0% 2nd half: 3-7 42.9% Game: 3-11 27.3% FT % 1st Half: 8-13 61.5% 2nd half: 17-20 85.0% Game: 25-33 75.8%

Total 3-Ptr

Officials: Michael Greenstein, Michael Irving, Deron White Technical fouls: MONTANA-None. STANFORD-None. Attendance: 3145

Score by periods	1st	2nd	Total
MONTANA	25	29	54
STANFORD	30	40	70

Last FG - UM 2nd-03:46, STAN 2nd-00:10. Largest lead - UM by 6 2nd-09:56, STAN by 16 2nd-00:10. UM led for 07:50. STAN led for 25:04. Game was tied for 07:05.

		10-104	1 0-1 UA	1 1-1 174	011	Dei	100	FI	1.5		10	DIK	Ju	1,1111	
ar	f	3-6	0-0	0-1	3	4	7	4	6	1	1	0	0	21	
Fabijan	f	0-3	0-0	0-0	2	4	6	4	0	1	0	2	2	27	
ichael	g	6-15	1-5	6-6	4	2	6	4	19	1	4	2	1	33	
naad	g	1-12	0-7	2-2	0	4	4	3	4	3	1	0	0	31	
D, Bobby	g	6-17	3-10	1-1	3	2	5	2	16	1	2	0	3	35	
my		0-2	0-2	1-2	0	0	0	0	1	0	0	0	0	11	
Sayeed		2-8	0-1	2-5	0	2	2	4	6	0	0	1	0	25	
Karl		1-2	0-0	0-0	1	2	3	3	2	0	1	0	0	12	
dmir		0-0	0-0	0-0	1	0	1	3	0	0	1	0	0	5	
					0	0	0				1				
		19-65	4-25	12-17	14	20	34	27	54	7	11	5	6	200	
9-30 30.0% 2	nd	half: 10	-35 28.6	% Gan	ne: 1	19-65	5 29	1.2%					r	Deadhall	

Rebounds

Points T/O Chance Break Bench 21 14 0 9 6 9 0 10 UM STAN

Deadball Rebounds 3,1

Deadball Rebounds 4,3

Official Basketball Box Score -- Game Totals -- Final Statistics STANFORD vs Long Beach State 12/3/17 2:00 p.m. at Long Beach, Calif. (Walter Pyramid)

STANFORD 68 • 4-6

31	ANTUKU 00 • 4-0														
			Total	3-Ptr		Reb	oun	ds							
##	Player		FG-FGA	FG-FGA	FT-FTA	Off	Def	Tot	PF	TP	Α	TO	Blk	Stl	Min
10	Humphrey, Michael	f	6-11	1-3	0-0	1	5	6	4	13	0	1	0	0	22
13	Da Silva, Oscar	f	1-1	0-0	0-1	2	3	5	1	2	1	4	0	2	29
22	Travis, Reid	f	10-19	0-2	6-7	6	5	11	3	26	2	3	0	1	39
02	Cartwright, Robert	g	3-10	0-3	0-0	0	2	2	2	6	6	4	0	0	40
04	White, Isaac	g	6-11	5-10	0-2	0	1	1	1	17	1	1	0	0	38
20	Sharma, Josh		2-4	0-0	0-0	2	4	6	2	4	1	2	1	2	18
25	Pagon, Blake		0-1	0-1	0-0	0	2	2	2	0	1	1	0	0	14
	Team					2	2	4				1			
	Totals		28-57	6-19	6-10	13	24	37	15	68	12	17	1	5	200

FG % 1st Half: 12-29 41.4% 2nd half: 16-28 57.1% Game: 28-57 49.1% 3FG % 1st Half: 3-13 23.1% 2nd half: 3-6 50.0% Game: 6-19 31.6% FT % 1st Half: 2-3 66.7% 2nd half: 4-7 57.1% Game: 6-10 60.0%

Dehounde

Long Beach State 76 • 4-6

		· I Utai	. J-PU		. Rei	Jour	ius							
##	Player	FG-FGA	FG-FGA	FT-FTA	Off	Def	Tot	PF	TP	Α	TO	Blk	Stl	Min
00	Levin, Gabe	3-5	0-1	7-9	1	3	4	2	13	4	1	0	1	27
05	Riggins, Mason	4-5	0-0	0-1	0	4	4	2	8	0	0	4	0	23
10	Alberts, Bryan	6-15	3-8	0-0	1	0	1	0	15	1	0	1	1	37
11	Griffin, Jordan	8-15	5-9	0-0	0	3	3	0	21	1	1	0	0	34
15	Booker, Deishuan	4-5	2-3	3-4	0	5	5	4	13	8	2	0	1	38
03	Roberts, Jordan	1-1	0-0	0-0	0	0	0	0	2	0	1	0	1	3
04	Yussuf, Temidayo	1-5	0-0	0-0	2	2	4	3	2	2	2	1	3	17
14	Byers, KJ	1-2	0-1	0-2	2	0	2	0	2	0	2	0	1	11
23	Maxhuni, Edon	0-2	0-0	0-0	0	0	0	1	0	0	1	0	0	10
	Team				1	0	1							
	Totals	28-55	10-22	10-16	7	17	24	12	76	16	10	6	8	200

FG % 1st Half: 11-27 40.7% 2nd half: 17-28 60.7% Game: 28-55 50.9% 3FG % 1st Half: 3-11 27.3% 2nd half: 7-11 63.6% Game: 10-22 45.5% FF % 1st Half: 2-4 50.0% 2nd half: 8-12 66.7% Game: 10-16 62.5%

Officials: Randall McCall, Tony Padilla, Robert Lehigh Technical fouls: STANFORD-None. Long Beach State-Booker, Deishuan. Attendance: 2564

Score by periods	1st	2nd	Total		In	
STANFORD	29	39	68	Points	Paint	
ong Beach State	27	49	76	STAN LBSU	38 28	

Total 3-Dtr

Last FG - STAN 2nd-00:09, LBSU 2nd-01:13. Largest lead - STAN by 5 1st-06:32, LBSU by 11 2nd-00:20. STAN led for 19:42. LBSU led for 12:04. Game was tied for 08:14.

Score tied - 12 times. Lead changed - 12 times.

STANFORD 75, DENVER 62 DECEMBER 15, 2017 • MAPLES PAVILION • STANFORD, CALIF.

Official Basketball Box Score -- Game Totals -- Final Statistics DENVER vs STANFORD 12/15/17 7:00 p.m. at Stanford, Calif. (Maples Pavilion)

DENVER 62 • 5-7

		Total	3-Ptr		Rel	ooun	ıds į							
##	Player	FG-FGA	FG-FGA	FT-FTA	Off	Def	Tot	PF	TP	Α	TO	Blk	Stl	Min
11	Jake Krafka f	1-4	1-2	0-0	0	1	1	5	3	0	1	1	0	15
44	Daniel Amigo	7-11	3-3	1-2	2	2	4	4	18	1	6	0	0	27
00	Ade Murkey	0-2	0-0	0-0	0	0	0	1	0	0	1	0	0	8
02	Joe Rosga	3-9	2-6	4-5	0	5	5	2	12	5	4	0	0	37
05	Jake Pemberton	5-13	2-5	1-3	0	6	6	2	13	3	1	0	3	38
10	Jake Holtzmann	0-2	0-1	0-0	1	1	2	0	0	1	1	0	1	16
12	Luke Neff	0-1	0-1	0-0	0	0	0	0	0	0	0	0	0	3
15	Thomas Neff	3-5	1-2	0-0	0	2	2	0	7	4	0	0	1	19
24	Christian Mackey	3-3	0-0	1-2	4	1	5	3	7	1	3	0	0	11
30	Donoven Carlisle	1-2	0-0	0-0	2	0	2	2	2	0	2	0	0	18
32	Abiola Akintola	0-0	0-0	0-2	0	1	1	0	0	0	0	0	0	8
	Team				1	0	1				1			
	Totals	23-52	9-20	7-14	10	19	29	19	62	15	20	1	5	200

Total 3-Ptr

STANFORD 75 • 5-6

		· IOCUI				bouil	ius .							
##	Player	FG-FGA	FG-FGA	FT-FTA	Off	Def	Tot	PF	TP	Α	TO	Blk	Stl	Min
05	Pugh, Kodye f	0-4	0-2	1-2	0	0	0	1	1	0	0	0	0	16
10	Humphrey, Michael f	3-3	3-3	2-5	1	8	9	3	11	0	3	1	1	32
22	Travis, Reid f	8-11	1-4	3-6	1	1	2	3	20	2	2	0	1	29
01	Davis, Daejon g	7-10	3-5	3-5	1	4	5	2	20	5	4	0	5	37
02	Cartwright, Robert g	1-6	1-5	0-0	0	5	5	1	3	5	0	0	0	24
04	White, Isaac	6-14	4-12	1-2	0	0	0	3	17	1	3	0	1	29
13	Da Silva, Oscar	1-2	1-1	0-0	3	3	6	2	3	2	1	1	1	22
20	Sharma, Josh	0-1	0-0	0-0	0	1	1	1	0	0	1	1	0	8
25	Pagon, Blake	0-0	0-0	0-0	0	0	0	0	0	1	1	0	0	3
	Team				2	0	2							
	Totals	26-51	13-32	10-20	8	22	30	16	75	16	15	3	9	200

Rebounds

FG % 1st Half: 13-27 48.1% 2nd half: 13-24 54.2% Game: 26-51 51.0% 3FG % 1st Half: 9-19 47.4% 2nd half: 4-13 30.8% Game: 13-32 40.6% FT% 1st Half: 2-3 66.7% 2nd half: 8-17 47.1% Game: 10-20 50.6%

Officials: Bob Staffen, Eric Curry, Kipp Kissinger Technical fouls: DENVER-None. STANFORD-None. Attendance: 3303

Score by periods	1st	2nd	Total
DENVER	28	34	62
STANFORD	37	38	75

Last FG - DENMBB 2nd-00:41, STAN 2nd-01:59. Largest lead - DENMBB None, STAN by 16 1st-11:46. DENMBB led for 00:00. STAN led for 39:41. Game was tied for 00:19.

Off T/O 15 25 2nd Chance 10 10

Score tied - 0 times. Lead changed - 0 times.

STANFORD 71, SAN FRANCISCO 59 DECEMBER 17, 2017 • MAPLES PAVILION • STANFORD, CALIF.

Official Basketball Box Score -- Game Totals -- Final Statistics SAN FRANCISCO vs STANFORD 12/17/17 3:00 p.m. at Stanford, Calif. (Maples Pavilion)

SAN FRANCISCO 59 • 6-4

			Total	3-FU		IVE	Jour	ius .							
##	Player		FG-FGA	FG-FGA	FT-FTA	Off	Def	Tot	PF	TP	Α	TO	Blk	Stl	Min
10	McCARTHY, Matt	f	2-4	1-1	3-4	1	1	2	4	8	1	2	0	0	16
11	RAITANEN, Remu	f	3-6	1-3	1-2	0	1	1	1	8	1	0	0	1	17
22	FOSTER, Chase	f	5-14	4-9	0-0	5	2	7	3	14	2	1	0	1	34
01	BOUYEA, Jamaree	g	0-1	0-0	0-0	0	2	2	0	0	1	1	1	0	16
25	RATINHO, Jordan	g	1-12	0-9	4-4	1	1	2	1	6	0	1	0	1	26
00	BOUM, Souley		2-6	2-2	8-8	1	3	4	1	14	1	2	0	3	18
02	FERRARI, Frankie		0-6	0-5	2-2	0	2	2	0	2	3	0	0	0	21
05	LULL, Jimbo		1-1	0-0	0-0	0	0	0	0	2	0	1	1	0	5
15	RENFRO, Nate		0-1	0-0	0-0	0	1	1	0	0	0	0	0	1	7
31	POULSEN, Erik		1-4	0-0	1-2	1	0	1	1	3	0	0	0	0	9
34	JURKATAMM, Taavi		1-3	0-1	0-0	1	1	2	4	2	3	0	1	0	26
44	LOEW, Nick		0-0	0-0	0-0	0	0	0	1	0	0	0	0	0	2
45	DJORDJEVIC, Mladen		0-1	0-0	0-0	0	0	0	0	0	0	0	0	0	3
	Team					1	2	3				1			
	Totals		16-59	8-30	19-22	11	16	27	16	59	12	9	3	7	200

FG % 1st Half: 5-26 19.2% 2nd half: 11-33 33.3% Game: 16-59 27.1% 3FG % 1st Half: 1-10 10.0% 2nd half: 7-20 35.0% Game: 8-30 26.7% FT % 1st Half: 10-12 83.3% 2nd half: 9-10 90.0% Game: 19-22 86.4%

STANFORD 71 • 6-6

		lotal	3-Ptr		Ret	ooun	ıds							
##	Player	FG-FGA	FG-FGA	FT-FTA	Off	Def	Tot	PF	TP	Α	TO	Blk	Stl	Min
10	Humphrey, Michael f	3-5	0-1	3-3	2	7	9	3	9	3	3	2	0	26
13	Da Silva, Oscar f	2-4	1-2	2-2	2	4	6	2	7	1	1	1	0	29
22	Travis, Reid f	11-18	2-3	5-6	1	7	8	1	29	0	1	0	0	33
01	Davis, Daejon g	1-3	0-1	0-0	0	2	2	4	2	2	8	0	0	15
02	Cartwright, Robert g	0-5	0-4	3-4	1	3	4	2	3	4	2	0	0	36
04	White, Isaac	2-6	0-3	0-0	0	5	5	2	4	1	2	0	1	28
05	Pugh, Kodye	2-3	0-1	0-0	0	0	0	1	4	0	2	0	0	15
20	Sharma, Josh	5-6	2-3	1-1	1	4	5	4	13	0	1	0	1	16
25	Pagon, Blake	0-0	0-0	0-0	0	0	0	0	0	0	0	0	0	2
	Team				2	0	2							
	Totals	26-50	5-18	14-16	9	32	41	19	71	11	20	3	2	200

FG % 1st Half: 16-31 51.6% 2nd half: 10-19 52.6% Game: 26-50 52.0% FG % 1st Half: 3-11 27.3% 2nd half: 2-7 28.6% Game: 5-18 27.8% FT % 1st Half: 3-4 75.0% 2nd half: 11-12 91.7% Game: 14-16 87.5%

Officials: Mike Scyphers, Gregory Nixon, Kelly Pfeifer Technical fouls: SAN FRANCISCO-None. STANFORD-None. Attendance: 4031

 1st
 2nd
 Total

 21
 38
 59

 38
 33
 71
 Score by periods SAN FRANCISCO STANFORD

Last FG - USF 2nd-01:07, STAN 2nd-02:40. Largest lead - USF by 3 1st-13:34, STAN by 25 2nd-15:08. USF led for 06:00. STAN led for 32:27. Game was tied for 01:33.

Score tied - 4 times. Lead changed - 12 times.

NO. 14 KANSAS 75, STANFORD 54 DECEMBER 21, 2017 • GOLDEN 1 CENTER • SACRAMENTO, CALIF.

CALIFORNIA 77, STANFORD 74 DECEMBER 30, 2017 • MAPLES PAVILION • STANFORD, CALIF.

Official Basketball Box Score -- Game Totals -- Final Statistics Kansas vs STANFORD 12/21/17 8:00 p.m. at Sacramento, Calif. (Golden 1 Center)

Kansas 75 • 10-2

		TOLAI	3-Ptr		Ret	Jouri	ius .							
##	Player	FG-FGA	FG-FGA	FT-FTA	Off	Def	Tot	PF	TP	Α	TO	Blk	StI	Min
35	Azubuike, Udoka	12-15	0-0	0-2	4	3	7	3	24	1	2	2	0	26
02	Vick, Lagerald	5-7	2-2	1-1	0	4	4	4	13	2	0	0	1	24
04	Graham, Devonte'	4-12	3-6	3-4	0	3	3	1	14	6	2	0	2	36
10	Mykhailiuk, Svi	7-16	0-5	0-0	1	6	7	0	14	2	1	1	1	37
14	Newman, Malik	3-7	1-3	0-0	1	6	7	1	7	2	0	0	1	32
00	Garrett, Marcus	0-1	0-1	1-3	0	2	2	3	1	1	1	0	2	23
03	Cunliffe, Sam	1-2	0-0	0-0	0	1	1	2	2	1	1	0	0	9
44	Lightfoot, Mitch	0-1	0-1	0-0	2	0	2	4	0	0	3	1	1	13
	Team				1	3	4				1			
	Totals	32-61	6-18	5-10	9	28	37	18	75	15	11	4	8	200

FG % 1st Half: 20-32 62.5% 2nd half: 12-29 41.4% Game: 32-61 52.5% 3FG % 1st Half: 6-13 46.2% 2nd half: 0-5 0.0% Game: 6-18 33.3% FT % 1st Half: 1-1 100.0 2nd half: 4-9 44.4% Game: 5-10 50.0% Deadball Rebounds

STANFORD 54 • 6-7

		T	otal	3-Ptr		Rel	boun	ds							
##	Player	FG	-FGA	FG-FGA	FT-FTA	Off	Def	Tot	PF	TP	Α	TO	Blk	StI	Min
10	Humphrey, Michael f	9	-17	2-6	0-0	2	5	7	2	20	0	2	1	1	31
13	Da Silva, Oscar	(0-3	0-0	1-2	1	6	7	2	1	2	0	1	1	23
22	Travis, Reid	5	-12	1-3	1-3	1	3	4	4	12	1	2	0	0	39
01	Davis, Daejon	1	1-6	0-0	0-0	3	1	4	1	2	2	4	0	0	20
02	Cartwright, Robert	1	3-7	1-3	0-0	3	3	6	2	7	4	5	0	1	33
00	Okpala, Kezie	2	2-8	1-2	1-2	0	2	2	3	6	0	0	1	2	28
04	White, Isaac	1	1-6	1-5	2-2	0	2	2	0	5	2	1	0	0	19
20	Sharma, Josh	()-2	0-1	1-2	2	1	3	0	1	0	0	0	0	7
	Team					3	1	4							
	Totals	2:	1-61	6-20	6-11	15	24	39	14	54	11	14	3	5	200

FG % 1st Half: 12-31 38.7% 2nd half: 9-30 30.0% Game: 21-61 34.4% 3FG % 1st Half: 4-12 33.3% 2nd half: 2-8 25.0% Game: 6-20 30.0% FT% 1st Half: 1-3 33.3% 2nd half: 5-8 62.5% Game: 6-11 54.5%

Officials: Tony Padilla, John Higgins, Mike Greenstein Technical fouls: Kansas-None. STANFORD-Humphrey, Michael. Attendance: 7880

Score by periods	1st	2nd	Total
Kansas	47	28	75
STANFORD	29	25	54

Last FG - KU 2nd-00:46, STAN 2nd-01:10. Largest lead - KU by 21 2nd-01:50, STAN by 2 1st-16:57. KU led for 37:55. STAN led for 00:59. Game was tied for 01:06.

	In	Off	2nd	Fast	
Points	Paint	T/O	Chance	Break	Bench
KU	48	15	6	8	3
STAN	20	9	5	6	12

Score tied - 2 times. Lead changed - 6 times.

Deadball

Official Basketball Box Score -- Game Totals -- Final Statistics CALIFORNIA vs STANFORD
12/30/17 7:00 p.m. at Stanford, Calif. (Maples Pavilion)

CALIFORNIA 77 • 7-7, 1-0

			Total	3-Ptr		Ret	ooun	as							
##	Player		FG-FGA	FG-FGA	FT-FTA	Off	Def	Tot	PF	TP	Α	TO	Blk	Stl	Min
10	Sueing, Justice	f	7-14	0-3	4-4	3	3	6	2	18	2	0	1	0	32
24	Lee, Marcus	f	9-11	0-0	1-5	1	6	7	4	19	1	4	2	0	28
01	McNeill, Darius	g	5-11	3-6	0-0	0	2	2	5	13	1	2	0	3	33
14	Coleman, Don	g	5-16	1-3	4-4	2	4	6	0	15	3	1	0	2	39
21	Hamilton, Nick	g	0-1	0-1	0-2	0	1	1	1	0	1	0	0	1	14
02	Harris-Dyson, Juhwan		0-1	0-0	0-2	0	1	1	0	0	0	1	0	0	5
12	McCullough, Austin		0-0	0-0	0-0	0	0	0	0	0	0	0	0	0	2
15	Davis, Roman		1-3	0-0	1-2	2	1	3	2	3	1	0	0	0	9
22	Okoroh, Kingsley		2-4	0-0	0-1	2	4	6	4	4	1	1	2	0	20
25	Winston, Deschon		0-0	0-0	0-0	0	0	0	0	0	0	0	0	0	3
34	Anticevich, Grant		2-4	1-2	0-0	0	1	1	4	5	0	0	0	0	10
42	Welle, Cole		0-1	0-0	0-0	0	0	0	2	0	0	0	0	0	5
	Team					2	1	3				1			
	Totals		31-66	5-15	10-20	12	24	36	24	77	10	10	5	6	200

FG % 1st Half: 9-30 30.0% 2nd half: 22-36 61.1% Game: 31-66 47.0% 3FG % 1st Half: 1-6 16.7% 2nd half: 4-9 44.4% Game: 5-15 33.3% FT % 1st Half: 5-10 50.0% 2nd half: 5-10 50.0% Game: 10-20 50.0%

STANFORD 74 • 6-8, 0-1

		IULai	J-Ft1		I/C	Journ	ius							
##	Player	FG-FGA	FG-FGA	FT-FTA	Off	Def	Tot	PF	TP	Α	TO	Blk	Stl	Min
00	Okpala, Kezie f	3-9	0-1	5-12	1	2	3	2	11	3	2	1	1	37
10	Humphrey, Michael f	7-10	0-1	1-3	2	11	13	5	15	0	1	1	0	28
22	Travis, Reid f	6-13	0-1	3-6	3	5	8	4	15	1	2	0	0	29
01	Davis, Daejon g	1-1	1-1	0-0	0	0	0	3	3	3	2	0	0	24
11	Pickens, Dorian g	3-11	2-6	5-6	1	1	2	3	13	2	2	1	1	31
02	Cartwright, Robert	1-3	1-2	1-2	0	1	1	0	4	3	1	0	0	17
04	White, Isaac	0-2	0-2	0-0	0	1	1	0	0	0	1	0	0	7
05	Pugh, Kodye	0-0	0-0	0-0	1	0	1	0	0	0	0	0	0	2
13	Da Silva, Oscar	1-3	1-3	1-2	0	2	2	2	4	4	1	0	0	14
20	Sharma, Josh	4-7	0-0	1-2	5	2	7	4	9	0	0	1	1	11
	Team				0	1	1							
	Totals	26-59	5-17	17-33	13	26	39	23	74	16	12	4	3	200

FG % 1st Half: 13-27 48.1% 2nd half: 13-32 40.6% Game: 26-59 44.1% 3FG % 1st Half: 3-11 27.3% 2nd half: 2-6 33.3% Game: 5-17 29.4% FT% 1st Half: 8-16 50.0% 2nd half: 9-17 52.9% Game: 17-33 51.5%

Deadball Rebounds 8,2

Officials: Tony Padilla, Keith Kimble, Michael Greenstein Technical fouls: CALIFORNIA-McNeill, Darius. STANFORD-None. Attendance: 4293

Score by periods	1st	2nd	Total
CALIFORNIA	24	53	77
STANFORD	37	37	74

Last FG - CAL 2nd-00:29, STAN 2nd-01:58. Largest lead - CAL by 4 1st-18:35, STAN by 17 1st-02:07. CAL led for 01:59. STAN led for 37:15. Game was tied for 00:46.

Off 2nd Fast T/O Chance Break Bench 16 14 6 12 10 17 0 17

Score tied - 1 time. Lead changed - 2 times

STANFORD 107, UCLA 99 (2OT) JANUARY 4, 2018 • MAPLES PAVILION • STANFORD, CALIF.

Official Basketball Box Score -- Game Totals -- Final Statistics UCLA vs STANFORD

Total 3-Ptr

Total 2 Dtr

1/4/18 7:15 p.m. at Stanford, Calif. (Maples Pavilion)

UCI A 99 ● 11-4, 2-1

			Total	3-Ptr		Rel	oour	ıds							
##	Player		FG-FGA	FG-FGA	FT-FTA	Off	Def	Tot	PF	TP	Α	TO	Blk	Stl	Min
14	Goloman, Gyorgy	f	4-7	2-4	4-7	1	1	2	5	14	0	1	1	2	27
40	Welsh, Thomas	С	3-7	1-4	1-3	1	9	10	5	8	1	2	1	2	23
03	Holiday, Aaron	g	10-21	3-7	8-11	1	0	1	3	31	3	1	0	3	48
13	Wilkes, Kris	g	8-15	2-5	0-0	0	3	3	5	18	2	1	0	0	34
23	Ali, Prince	g	5-9	2-3	4-8	3	1	4	4	16	0	0	0	0	34
00	Olesinski, Alex		1-5	0-3	1-2	3	5	8	3	3	1	0	1	0	31
04	Hands, Jaylen		3-10	0-5	1-4	0	4	4	3	7	3	2	0	0	34
05	Smith, Chris		1-3	0-2	0-0	1	3	4	1	2	0	1	0	0	15
34	Okwarabizie, Ikenna		0-0	0-0	0-0	0	2	2	0	0	0	1	0	0	4
	Team					1	3	4							
	Totals		35-77	10-33	19-35	11	31	42	29	99	10	9	3	7	250

FG % 1st Half: 16-35 45.7% 2nd half: 16-29 55.2% OT: 3-13 23.1% Game: 35-77 45.5% Deadball 3FG % 1st Half: 3-12 25.0% 2nd half: 6-13 46.2% OT: 1-8 12.5% Game: 10-33 30.3% Rebounds FT% 1st Half: 6-8 75.0% 2nd half: 6-16 37.5% OT: 7-11 63.6% Game: 19-35 54.3% 5

Doboundo

STANFORD 107 • 7-8, 1-1

		TOLAI	3-PLF		Rei	oouri	ius							
##	Player	FG-FGA	FG-FGA	FT-FTA	Off	Def	Tot	PF	TP	Α	TO	Blk	Stl	Min
00	Okpala, Kezie f	5-16	0-2	3-6	2	2	4	5	13	1	0	0	0	34
10	Humphrey, Michael f	5-9	1-3	3-3	2	5	7	5	14	0	1	3	0	33
22	Travis, Reid f	6-10	1-1	5-5	3	8	11	5	18	0	3	0	0	26
01	Davis, Daejon g	8-11	1-2	5-8	1	4	5	3	22	7	2	1	0	45
11	Pickens, Dorian g	8-18	6-11	4-5	0	10	10	1	26	2	3	0	2	44
04	White, Isaac	0-1	0-1	2-4	1	1	2	1	2	1	0	0	0	16
05	Pugh, Kodye	0-0	0-0	0-0	0	1	1	0	0	0	0	0	0	0+
13	Da Silva, Oscar	4-5	0-1	0-0	0	5	5	2	8	6	2	1	0	36
20	Sharma, Josh	2-4	0-0	0-1	2	1	3	4	4	0	2	1	0	16
	Team				0	5	5							
	Totals	38-74	9-21	22-32	11	42	53	26	107	17	13	6	2	250

FG % 1st Half: 14-33 42.4% 2nd half: 18-30 60.0% OT: 6-11 54.5% Game: 38-74 51.4% Deadball 3FG % 1st Half: 3-10 30.0% 2nd half: 5-9 55.6% OT: 1-2 50.0% Game: 9-21 42.9% Rebounds FT % 1st Half: 5-7 71.4% 2nd half: 8-13 61.5% OT: 9-12 75.0% Game: 22-32 68.8% 4

Officials: David Hall, Bert Smith, Bob Staffen Technical fouls: UCLA-None. STANFORD-None. Attendance: 4497

Score by periods	1st	2nd	ОТ	OT2	Total
UCLA	41	44	9	5	99
STANFORD	36	49	9	13	107

Last FG - UCLA OT-00:00, STAN OT2-00:34. Largest lead - UCLA by 13 2nd-09:12, STAN by 8 OT2-00:16. UCLA led for 35:15. STAN led for 07:29. Game was tied for 07:16.

 Off
 2nd
 Fast

 T/O
 Chance
 Break
 Bench

 19
 10
 2
 12

 9
 15
 4
 14

Score tied - 13 times. Lead changed - 13 times.

STANFORD 77, USC 76 JANUARY 7, 2018 • MAPLES PAVILION • STANFORD, CALIF.

Official Basketball Box Score -- Game Totals -- Final Statistics USC vs STANFORD 1/7/18 7:00 p.m. at Stanford, Calif. (Maples Pavilion)

USC 76 • 11-6, 2-2

		rotai	3-Ptr		Kei	ooun	as							
##	Player	FG-FGA	FG-FGA	FT-FTA	Off	Def	Tot	PF	TP	Α	TO	Blk	Stl	Min
04	Metu, Chimezie f	10-16	0-2	0-0	2	3	5	4	20	3	3	3	1	35
25	Boatwright, Bennie f	5-12	3-6	0-0	3	8	11	3	13	0	1	0	0	33
02	Mathews, Jonah g	0-6	0-2	2-2	0	0	0	1	2	1	0	0	0	22
11	McLaughlin, Jordan g	6-12	3-6	1-2	0	4	4	0	16	7	2	0	4	36
30	Stewart, Elijah g	1-4	1-3	0-0	1	1	2	0	3	1	2	0	0	26
00	Aaron, Shaqquan	0-0	0-0	0-0	0	0	0	0	0	0	1	0	0	3
01	Usher, Jordan	1-4	1-2	0-0	0	2	2	0	3	1	0	0	0	13
05	Thornton, Derryck	1-3	0-0	0-0	0	0	0	1	2	0	0	0	1	11
31	Rakocevic, Nick	8-12	0-0	1-2	6	1	7	4	17	0	1	0	1	21
	Team				1	0	1							
	Totals	32-69	8-21	4-6	13	19	32	13	76	13	10	3	7	200

FG % 1st Half: 19-39 48.7% 2nd half: 13-30 43.3% Game: 32-69 46.4% 3FG % 1st Half: 2-12 58.3% 2nd half: 1-9 11.1% Game: 8-21 38.1% FT% 1st Half: 2-4 50.0% 2nd half: 2-2 10.0.0 Game 4-6 66.7%

STANFORD 77 • 8-8, 2-1

		Total	3-Ptr		Rei	Journ	ius .							
##	Player	FG-FGA	FG-FGA	FT-FTA	Off	Def	Tot	PF	TP	Α	TO	Blk	Stl	Min
00	Okpala, Kezie f	5-11	0-2	1-2	1	2	3	4	11	0	0	0	3	25
10	Humphrey, Michael f	7-13	1-4	0-0	1	3	4	1	15	1	1	0	0	21
22	Travis, Reid f	10-14	0-2	9-11	7	3	10	2	29	1	1	0	1	35
01	Davis, Daejon g	4-9	1-3	0-0	0	5	5	0	9	6	5	1	2	37
11	Pickens, Dorian g	1-8	0-5	0-2	1	4	5	1	2	3	2	0	0	32
04	White, Isaac	1-2	1-2	0-0	0	2	2	0	3	1	0	0	0	13
05	Pugh, Kodye	0-0	0-0	0-0	0	0	0	0	0	0	1	0	0	2
13	Da Silva, Oscar	2-4	2-3	0-0	0	4	4	2	6	2	1	2	0	30
20	Sharma, Josh	1-2	0-1	0-0	1	0	1	0	2	0	0	0	0	5
	Team				2	1	3							
	Totals	31-63	5-22	10-15	13	24	37	10	77	14	11	3	6	200

FG % 1st Half: 14-32 43.8% 2nd half: 17-31 54.8% Game: 31-63 49.2% 3FG % 1st Half: 3-10 30.0% 2nd half: 2-12 16.7% Game: 5-22 22.7% FT% 1st Half: 5-6 8.3% 2nd half: 5-9 55.6% Game: 10-15 66.7%

Deadball

Deadball Rebounds 2,2

Officials: Mike Reed, Randy McCall, Keith Kimble Technical fouls: USC-None. STANFORD-None. Attendance: 4087

Score by periods	1st	2nd	Total
USC	47	29	76
STANFORD	36	41	77

Last FG - USC 2nd-00:03, STAN 2nd-00:01. Largest lead - USC by 15 2nd-10:40, STAN by 9 1st-15:19. USC led for 30:21. STAN led for 06:50. Game was tied for 02:49.

STANFORD 79, WASHINGTON STATE 70 JANUARY 11, 2018 • BEASLEY COLISEUM • PULLMAN, WASH.

STANFORD 73, WASHINGTON 64 JANUARY 13, 2018 • ALASKA AIRLINES ARENA • SEATTLE, WASH.

Official Basketball Box Score -- Game Totals -- Final Statistics STANFORD vs Washington State 1/11/18 6:00 PM at Pullman. Wash.

STANFORD 79 • 9-8, 3-1

		lotal	3-Ptr		Ret	ooun	ıds							
##	Player	FG-FGA	FG-FGA	FT-FTA	Off	Def	Tot	PF	TP	Α	TO	Blk	Stl	Min
13	Da Silva, Oscar f	2-5	0-2	0-0	1	5	6	2	4	1	0	1	0	31
22	Travis, Reid f	1-6	0-1	4-7	2	4	6	2	6	2	2	1	2	33
10	Humphrey, Michael c	0-1	0-1	0-0	0	2	2	4	0	0	3	1	1	20
01	Davis, Daejon g	6-7	2-3	1-2	0	2	2	4	15	4	0	0	0	17
11	Pickens, Dorian g	10-14	7-10	1-2	0	1	1	1	28	2	3	0	1	35
00	Okpala, KZ	6-11	1-2	8-9	1	2	3	3	21	0	3	0	0	29
02	Cartwright, Robert	0-0	0-0	0-0	0	1	1	1	0	3	0	0	0	8
03	White,Isaac	2-8	1-6	0-0	0	0	0	0	5	0	0	0	0	22
05	Pugh, Kodye	0-0	0-0	0-1	0	0	0	1	0	0	1	0	0	2
20	Sharma, Josh	0-0	0-0	0-0	0	1	1	1	0	0	1	0	0	3
	Team				1	2	3							
	Totals	27-52	11-25	14-21	5	20	25	19	79	12	13	3	4	200

FG % 1st Half: 15-27 55.6% 2nd half: 12-25 48.0% Game: 27-52 51.9% 3FG % 1st Half: 6-13 46.2% 2nd half: 5-12 41.7% Game: 11-25 44.0% FT % 1st Half: 2-4 50.0% 2nd half: 12-17 70.6% Game: 14-21 66.7%

Deadball Rebounds

Washington State 70 • 8-8, 0-4

		Total	3-Ptr		Rel	ooun	ds							
##	Player	FG-FGA	FG-FGA	FT-FTA	Off	Def	Tot	PF	TP	Α	TO	Blk	Stl	Min
40	Hinson,Kwinton f	2-4	1-3	0-0	0	3	3	4	5	0	1	0	0	17
43	Bernstine, Drick f	4-5	0-0	0-2	4	8	12	3	8	2	7	1	0	34
03	Franks,Robert g	3-7	1-3	1-1	2	3	5	4	8	3	6	0	1	29
04	Daniels, Viont'e	1-2	0-1	4-4	1	2	3	0	6	0	0	0	0	17
22	Flynn, Malachi g	7-21	7-15	3-5	2	5	7	2	24	4	2	0	0	37
05	Acquaah,Milan	4-9	1-2	1-2	1	0	1	4	10	3	0	0	1	19
12	Shpreyregin, Steven	0-0	0-0	0-0	0	0	0	1	0	0	0	0	0	7
13	Pollard,Jeff	4-5	0-0	1-2	4	2	6	0	9	0	4	0	0	19
25	Chidom, Arinze	0-1	0-1	0-0	0	0	0	1	0	0	1	0	0	2
35	Skaggs,Carter	0-4	0-4	0-0	1	0	1	2	0	0	0	0	0	19
	Team				1	0	1				1			
	Totals	25-58	10-29	10-16	16	23	39	21	70	12	22	1	2	200

FG % 1st Half: 17-31 54.8% 2nd half: 8-27 29.6% Game: 25-28 43.1% 3FG % 1st Half: 7-15 46.7% 2nd half: 3-14 21.4% Game: 10-29 34.5% FT % 1st Half: 4-7 57.1% 2nd half: 6-9 66.7% Game: 10-16 62.5%

Deadball Rebounds 3,1

Officials: Dick Cartmell, Frank Harvey III, Rodrick Dixon Technical fouls: STANFORD-None. Washington State-None. Attendance: 2540

Score by periods	1st	2nd	Total
STANFORD	38	41	79
Washington State	45	25	70

Last FG - STAN 2nd-00:37, WSU 2nd-02:06. Largest lead - STAN by 10 2nd-06:26, WSU by 9 1st-14:37. STAN led for 15:37. WSU led for 23:45. Game was tied for 00:38.

Points	In Paint	Off T/O	2nd Chance	Fast Break	Bench	
STAN	26	24	6	8	26	
WSII	24	12	10	n	19	

Score tied - 0 times. Lead changed - 3 times. Official Basketball Box Score -- Game Totals -- Final Statistics STANFORD vs Washington 01/13/18 5:06 p.m. at Seattle, Wash. - Alaska Airlines Arena

STANFORD 73 • 10-8, 4-1

		Total	3-Ptr		Ret	ooun	ıds							
##	Player	FG-FGA	FG-FGA	FT-FTA	Off	Def	Tot	PF	TP	Α	TO	Blk	Stl	Min
00	Okpala, KZ f	3-8	0-1	4-9	1	2	3	2	10	1	3	0	0	30
10	Humphrey, Michael f	6-11	0-0	1-2	2	7	9	5	13	0	1	0	1	27
11	Pickens, Dorian f	3-5	1-3	0-0	0	4	4	5	7	3	2	0	0	23
22	Travis, Reid f	6-13	0-0	4-10	2	3	5	2	16	2	2	0	0	31
01	Davis, Daejon g	6-13	1-2	3-4	2	8	10	1	16	5	7	1	1	39
02	Cartwright, Robert	0-0	0-0	0-0	0	0	0	0	0	0	0	0	0	1
04	White, Isaac	1-4	1-4	0-0	0	0	0	0	3	0	0	0	1	12
13	Da Silva, Oscar	1-2	1-1	2-2	1	10	11	2	5	1	3	2	1	30
20	Sharma, Josh	1-2	0-0	1-1	0	0	0	4	3	0	0	0	0	7
	Team				6	0	6							
	Totals	27-58	4-11	15-28	14	34	48	21	73	12	18	3	4	200

FG % 1st Half: 14-32 43.8% 2nd half: 13-26 50.0% Game: 27-58 46.6% 3FG % 1st Half: 1-6 16.7% 2nd half: 3-5 60.0% Game: 4-11 36.4% FT % 1st Half: 6-10 60.0% 2nd half: 9-18 50.0% Game: 15-28 53.6%

Deadball Rebounds 5

Washington 64 ● 13-5, 3-2

	1311111gton 04 4 13 3, 3	_													
			Total	3-Ptr		Rel	ooun	ds							
##	Player		FG-FGA	FG-FGA	FT-FTA	Off	Def	Tot	PF	TP	Α	TO	Blk	Stl	Min
15	Dickerson, Noah	f	2-7	0-0	4-6	1	6	7	3	8	1	1	1	0	19
33	Timmins, Sam	f	0-3	0-0	2-2	1	4	5	4	2	1	0	2	3	23
01	Crisp, David	g	5-14	1-7	0-4	0	0	0	2	11	3	0	0	3	34
04	Thybulle, Matisse	g	3-8	0-4	2-3	0	4	4	1	8	2	4	3	2	31
05	Nowell, Jaylen	g	5-13	1-5	9-10	0	3	3	3	20	1	1	2	0	35
11	Carter, Nahziah		0-1	0-0	0-0	0	0	0	2	0	0	3	0	1	10
13	Wright, Hameir		2-3	0-1	0-1	0	6	6	5	4	0	1	2	1	24
14	Carter III, Michael		2-4	1-3	0-0	0	1	1	0	5	0	0	1	0	13
22	Green, Dominic		2-3	2-2	0-0	0	1	1	0	6	0	0	1	0	11
	Team					1	0	1							
	Totals		21-56	5-22	17-26	3	25	28	20	64	8	10	12	10	200

FG % 1st Half: 12-29 41.4% 2nd half: 9-27 33.3% Game: 21-56 37.5% Game 5-22 22.7% FT % 1st Half: 6-9 66.7% 2nd half: 11-17 64.7% Game: 5-22 22.7% Game: 5-22 65.4%

Deadball Rebounds 7

Officials: Bob Staffen, Daryl Gelinas, Steve Olson Technical fouls: STANFORD-None. Washington-None. Attendance: 8256

Score by periods	1st	2nd	Total
STANFORD	35	38	73
Washington	33	31	64

Last FG - STAN 2nd-00:53, UW 2nd-02:17. Largest lead - STAN by 13 2nd-08:43, UW by 2 1st-01:12. STAN led for 35:29. UW led for 02:21. Game was tied for 02:02.

Score tied - 5 times. Lead changed - 8 times

STANFORD 86, NO. 16 ARIZONA STATE 77 JANUARY 17, 2018 • MAPLES PAVILION • STANFORD, CALIF.

#16 ARIZONA STATE vs STANFORD 1/17/18 8:00 p.m. at Stanford, Calif. (Maples Pavilion)

Official Basketball Box Score -- Game Totals -- Final Statistics

#16 ARIZONA STATE 77 • 14-4, 2-4

		lotal	3-Ptr		Rei	oour	ıds							
#	# Player	FG-FGA	FG-FGA	FT-FTA	Off	Def	Tot	PF	TP	Α	TO	Blk	Stl	Min
0	Holder, Tra	3-14	1-6	2-2	0	2	2	4	9	3	0	0	0	33
0	Martin, Remy	4-8	1-2	2-4	0	3	3	0	11	5	0	0	1	26
0	Mitchell, Mickey	3-8	2-3	1-2	3	4	7	0	9	2	1	1	0	33
10	Shibel, Vitaliy	0-1	0-1	0-0	0	0	0	1	0	1	0	0	0	4
1	Evans II, Shannon	5-12	2-7	1-3	0	1	1	5	13	2	3	1	1	26
1		0-2	0-0	0-0	1	2	3	0	0	0	1	0	0	8
2	White, Romello	4-6	0-0	11-14	1	4	5	3	19	0	2	1	1	30
3	Lake, De'Quon	1-1	0-0	0-0	0	3	3	5	2	0	0	1	0	11
4	Justice, Kodi	6-9	2-2	0-0	0	2	2	3	14	1	1	0	2	29
	Team				2	2	4							
	Totals	26-61	8-21	17-25	7	23	30	21	77	14	8	4	5	200

FG % 1st Half: 13-31 41.9% 2nd half: 13-30 43.3% Game: 26-61 42.6% 3FG % 1st Half: 3-8 37.5% 2nd half: 5-13 38.5% Game: 8-21 38.1% FT % 1st Half: 6-10 60.0% 2nd half: 11-15 73.3% Game: 17-25 68.0%

Total 3-Ptr

Deadball Rebounds 5

STANFORD 86 • 11-8, 5-1

##	Player		FG-FGA	FG-FGA	FT-FTA	Off	Def	Tot	PF	TP	Α	TO	Blk	Stl	Min
00	Okpala, KZ	f	1-8	0-1	2-4	1	3	4	3	4	5	2	1	0	34
10	Humphrey, Michael	f	2-4	0-2	0-3	1	4	5	3	4	1	1	0	0	14
22	Travis, Reid	f	7-16	3-6	1-5	4	6	10	2	18	3	0	1	0	36
01	Davis, Daejon	g	4-10	0-1	5-5	0	5	5	1	13	8	4	0	3	40
11	Pickens, Dorian	g	7-14	3-7	2-2	1	4	5	1	19	3	2	0	0	40
13	Da Silva, Oscar		4-4	2-2	4-6	1	6	7	4	14	1	0	1	0	18
20	Sharma, Josh		7-7	0-0	0-0	3	1	4	3	14	0	2	2	0	18
	Team					2	2	4				2			
	Totals		32-63	8-19	14-25	1.3	31	44	17	86	21	13	- 5	3	200

Rebounds

FG % 1st Half: 15-32 46.9% 2nd half: 17-31 54.8% Game: 32-63 50.8% 3FG % 1st Half: 6-11 54.5% 2nd half: 2-8 25.0% Game: 8-19 42.1% FT % 1st Half: 1-3 33.3% 2nd half: 13-22 59.1% Game: 14-25 56.0% Officials: Gerry Pollard, Bert Smith, Rick Batsell Technical fouls: #16 ARIZONA STATE-None. STANFORD-None.

Score by periods	1st	2nd	Total
#16 ARIZONA STATE	35	42	77
STANFORD	37	49	86

Last FG - ASU 2nd-00:55, STAN 2nd-00:49. Largest lead - ASU by 1 1st-14:14, STAN by 15 2nd-11:51. ASU led for 00:16. STAN led for 36:39. Game was tied for 03:05.

Points Paint T ASU 30	Off 2nd //O Chance 9 6 13 12	6 7	nch 7 8
--------------------------	---------------------------------------	-----	---------------

Score tied - 4 times. Lead changed - 2 times.

NO. 14 ARIZONA 75, STANFORD 73 JANUARY 20, 2018 • MAPLES PAVILION • STANFORD, CALIF.

Official Basketball Box Score -- Game Totals -- Final Statistics #14 ARIZONA vs STANFORD 1/20/18 1:00 p.m. at Stanford, Calif. (Maples Pavilion)

#14 ARIZONA 73 • 16-4, 6-1 Total 3-Ptr

				l I	l			_ 1		1				1	
##	Player		FG-FGA	FG-FGA	FT-FTA	Off	Def	Tot	PF	TP	Α	TO	Blk	Stl	Min
13	Ayton, Deandre	С	4-10	0-1	1-1	2	6	8	5	9	3	3	6	0	28
14	Ristic, Dusan	С	9-13	0-0	0-0	3	6	9	3	18	1	2	0	0	32
00	Jackson-Cartwright,P	g	3-10	1-6	0-0	0	4	4	2	7	5	0	0	2	35
01	Alkins, Rawle	g	4-11	2-6	3-4	2	5	7	1	13	5	1	1	1	34
35	Trier, Allonzo	g	5-10	4-9	7-8	0	3	3	0	21	3	1	0	1	36
03	Smith, Dylan		2-5	1-4	0-0	1	1	2	3	5	2	1	0	0	16
05	Randolph, Brandon		0-2	0-1	0-0	0	0	0	0	0	0	1	0	0	4
11	Lee, Ira		0-0	0-0	0-0	0	0	0	1	0	0	0	2	0	4
24	Akot, Emmanuel		0-0	0-0	0-0	0	0	0	0	0	0	0	0	0	2
25	Pinder, Keanu		0-0	0-0	0-0	0	1	1	1	0	0	1	0	0	9
	Team					0	0	0				1			
	Totals		27-61	8-27	11-13	8	26	34	16	73	19	11	9	4	200

Rebounds

FG % 1st Half: 13-31 41.9% 2nd half: 14-30 46.7% Game: 27-61 44.3% 3FG % 1st Half: 4-15 26.7% 2nd half: 4-12 33.3% Game: 8-27 29.6% FT% 1st Half: 1-1 10.00. 2nd half: 10-12 83.3% Game: 11-13 84.6%

Deadball Rebounds 2,1

STANFORD 71 • 11-9, 5-2

			local	3-PU		Rei	Journ	ius .							
##	Player		FG-FGA	FG-FGA	FT-FTA	Off	Def	Tot	PF	TP	Α	TO	Blk	Stl	Min
00	Okpala, KZ	f	3-10	0-1	4-4	3	4	7	2	10	0	2	0	0	30
10	Humphrey, Michael	f	5-15	1-4	2-2	5	7	12	4	13	2	1	1	2	37
22	Travis, Reid	f	8-14	0-1	4-8	3	7	10	1	20	1	2	0	0	36
01	Davis, Daejon	g	1-4	0-0	0-0	0	2	2	1	2	2	2	0	1	15
11	Pickens, Dorian	g	4-10	2-5	5-6	0	1	1	0	15	2	1	0	2	37
04	White, Isaac		2-3	1-1	2-3	0	2	2	1	7	1	0	0	0	17
13	Da Silva, Oscar		2-4	0-0	0-0	0	0	0	4	4	1	2	0	0	25
20	Sharma, Josh		0-1	0-0	0-0	0	0	0	3	0	0	0	0	0	3
	Team					2	2	4				1			
	Totals		25-61	4-12	17-23	13	25	38	16	71	9	11	1	5	200

FG % 1st Half: 12-34 35.3% 2nd half: 13-27 48.1% Game: 25-61 41.0% 3FG % 1st Half: 1-6 16.7% 2nd half: 3-6 50.0% Game: 4-12 33.3% FT % 1st Half: 4-6 66.7% 2nd half: 13-17 76.5% Game: 17-23 73.9%

Officials: Tony Padilla, Nate Harris, Gregory Nixon Technical fouls: #14 ARIZONA-TEAM. STANFORD-None. Attendance: 6079

Score by periods	1st	2nd	Total
#14 ARIZONA	31	42	73
STANFORD	29	42	71

Last FG - ARIZ 2nd-00:38, STAN 2nd-00:59. Largest lead - ARIZ by 12 1st-10:28, STAN by 11 2nd-09:29. ARIZ led for 22:55. STAN led for 11:43. Game was tied for 04:56.

> Score tied - 9 times. Lead changed - 5 times.

USC 69, STANFORD 64 JANUARY 24, 2018 • GALEN CENTER • LOS ANGELES, CALIF.

Official Basketball Box Score -- Game Totals -- Final Statistics STANFORD vs USC 01/24/18 6:05 p.m. at Los Angeles, Calif. (Galen Center)

STANFORD 64 • 11-10, 5-3

			Total	3-Ptr		Rel	ooun	ds							
##	Player		FG-FGA	FG-FGA	FT-FTA	Off	Def	Tot	PF	TP	Α	TO	Blk	Stl	Min
00	Okpala, KZ	f	1-4	0-0	1-2	1	2	3	0	3	1	4	0	0	19
10	Humphrey, Michael	f	6-8	0-0	2-4	1	5	6	4	14	0	3	1	0	27
11	Pickens, Dorian	f	3-11	2-9	6-6	0	2	2	1	14	3	1	0	1	38
22	Travis, Reid	f	7-12	0-0	2-3	2	7	9	2	16	1	2	0	1	38
01	Davis, Daejon	g	1-6	1-4	3-4	0	3	3	1	6	2	3	0	0	33
02	Cartwright, Robert		0-1	0-1	0-0	0	0	0	0	0	2	0	0	0	6
04	White, Isaac		0-1	0-1	0-0	0	1	1	0	0	0	0	0	0	5
13	Da Silva, Oscar		4-7	3-4	0-0	3	5	8	3	11	2	2	1	2	32
20	Sharma, Josh		0-0	0-0	0-0	0	0	0	2	0	0	1	0	0	2
	Team					1	2	3							
	Totals		22-50	6-19	14-19	8	27	35	13	64	11	16	2	4	200

FG % 1st Half: 10-28 55.7% 2nd half: 12-22 54.5% Game: 22-50 44.0% 3FG % 1st Half: 2-9 22.2% 2nd half: 4-10 40.0% Game: 6-19 31.6% FT % 1st Half: 4-9 44.4% 2nd half: 10-10 100.0 Game: 14-19 73.7%

Deadball Rebounds 2,1

USC 69 • 16-6, 7-2

		Total	. 3-Ptr		Rel	boun	ıds							
##	Player	FG-FGA	FG-FGA	FT-FTA	Off	Def	Tot	PF	TP	Α	TO	Blk	Stl	Min
04	Metu, Chimezie f	5-11	0-2	2-2	3	7	10	2	12	5	3	2	2	33
31	Rakocevic, Nick f	4-8	0-0	1-2	3	5	8	0	9	0	0	1	2	29
00	Aaron, Shaqquan g	1-4	0-2	0-0	0	1	1	2	2	1	0	0	0	12
11	McLaughlin, Jordan g	3-11	1-6	1-4	0	3	3	1	8	9	3	1	3	36
30	Stewart, Elijah g	5-10	0-3	0-0	1	3	4	3	10	2	0	0	0	25
01	Usher, Jordan	3-5	0-1	0-0	0	1	1	2	6	2	0	0	1	18
02	Mathews, Jonah	7-12	4-6	0-0	0	0	0	2	18	0	1	1	1	31
05	Thornton, Derryck	2-4	0-0	0-0	1	1	2	2	4	1	0	0	0	16
	Team				1	1	2							
	Totals	30-65	5-20	4-8	9	22	31	14	69	20	7	5	9	200

FG % 1st Half: 18-31 58.1% 2nd half: 12-34 35.3% Game: 30-65 46.2% 3FG % 1st Half: 2-8 25.0% 2nd half: 3-12 25.0% Game: 5-20 25.0% FT % 1st Half: 3-4 75.0% 2nd half: 1-4 25.0% Game: 4-8 50.0%

Deadball Rebounds 2,1

Officials: Mike Scyphers, Deron White, Larry Spaulding Technical fouls: STANFORD-None. USC-None. Attendance: 4116

Score by periods	1st	2nd	Total
STANFORD	26	38	64
USC	41	28	69

Last FG - STAN 2nd-01:29, USC 2nd-00:01. Largest lead - STAN None, USC by 17 2nd-19:29. STAN led for 00:00. USC led for 38:44. Game was tied for 01:16.