



CAL MEN'S BASKETBALL

G0	LDEN BEARS —		STANFORD	CARDINAL —
6-7	0-0	Cal vs	6-7	0-0
OVERALL	PAC-12		OVERALL	PAC-12
	Wyking Jones	Car Vs		Jerod Haase
RANK	HEAD COACH		RANK	HEAD COACH
SAT., DEC. 30 7 p.m.	MAPLES PAVILION Stanford, Calif.	BROADCAST FS1	LIVE STREAM FoxSportsGo.com	LIVE STATS CalBears.com

SCHEDULE

Overall: 6-7 • Pac-12: 0-0 Home: 4-4 • Away: 2-0 • Neutral: 0-3

DATE	OPPONENT (TV)	TIME
NOV. 6	EXH: PROVIDENCE	W, 81-52
NOV. 10	UC RIVERSIDE	L, 74-66
NOV. 12	CAL POLY	W, 85-82
NOV. 16	MAUI INV: WOFFORD	W, 79-65
Nov. 20	Maui Inv: #6 Wichita St.%	L, 92-82
Nov. 21	Maui Inv: VCU	L, 83-69
Nov. 22	Maui Inv: Chaminade	L, 96-72
NOV. 28	CSUN	W, 83-63
DEC. 2	SAINT MARY'S (CA)	L, 74-63
DEC. 6	CENTRAL ARKANSAS	L, 96-69
Dec. 9	at San Diego State	W, 63-62
DEC. 16	,	95-89 (0T)
Dec. 19	at Seattle	W, 81-59
DEC. 21	PORTLAND STATE	L, 106-81
Dec. 30	at Stanford* (FS1)	7 PM
JAN. 4	USC* (P12N)	7 PM
JAN. 6	UCLA* (P12N)	3 PM
Jan. 11	at Washington* (P12N)	8 PM
Jan. 13	at Washington State* (P12N	
JAN. 17	ARIZONA* (P12N)	6 PM
JAN. 20	ARIZONA STATE* (P12N)	7 PM
Jan. 25	at UCLA* (FS1)	7 PM
Jan. 28	at USC* (P12N)	1 PM
FEB. 1	OREGON* (P12N)	6 PM
FEB. 3	OREGON STATE* (P12N)	5 PM
Feb. 7	at Colorado* (ESPNU)	8 PM
Feb. 10	at Utah* (P12N)	6 PM
FEB. 18	STANFORD* (ESPNU)	5 PM
FEB. 22	WASHINGTON STATE* (P12N)	8 PM
FEB. 24	WASHINGTON* (P12N)	1 PM
March 1	at Arizona State* (ESPNU)	6 PM
March 3	at Arizona* (P12N)	TBD
Mar 7-10	2018 Pac-12 Tournament [^]	TBA

% at Maui Jim Maui Invitational (Maui, Hawai'i) ^ T-Mobile Arena (Las Vegas, Nev.)

TEAM INFORMATION

COACHING STAFF	
Head Coach	Wyking Jones (LMU '95)
Record at Cal/Ca	areer Record: 6-7 (1st season)
Associate Head Coach	Tim O'Toole (2nd season)
Assistant Coach	Chris Walker (1st season)
Assistant Coach	.Theo Robertson (1st season)
Starters Returning/Los	t1/4
Letterwinners Returning	g/Lost 2/8

NEED TO KNOW

As the month of December comes to an end, the Golden Bears look toward the beginning of Pac-12 play, opening the conference slate at Stanford on Saturday. California men's basketball takes on the Cardinal at 7 p.m. from Maples Pavilion, with the game broadcasted live on FS1 and KGO 810 AM.

Cal is 7-3 in Pac-12 openers in the last 10 season. Over that span, the Golden Bears have faced Stanford thrice to open conference action. Cal's most recent win at Maples Pavilion was also a conference-opening contest, coming as a 69-62 victory on the Farm.

The Bears wrapped up nonconference play with a 6-7 record, falling to Portland State 106-81 in the finale. Cal went a perfect 2-0 in true road games, bringing back wins against San Diego State (63-62) and Seattle (81-59). The Bears averaged 76 points, 37.1 rebounds, 6.7 steals and 6.2 blocks during the slate.

Cal begins its Pac-12 campaign leading the league in blocked shots (81), offensive rebounds (163) and offensive rebound percentage (35.4 percent), while also ranking in the top five for steals (4th, 6.7 per game). Four Bears are scoring in double figures through 13 games this season, with Don Coleman leading the charge at 20.5 points per game. Darius McNeill is one of two freshmen averaging in the double digits at 13.4 ppg alongside classmate Justice Sueing's 11.5 ppg. Marcus Lee is averaging 12.2 points and 7.8 rebounds.

HOW TO FOLLOW THE ACTION: Golden Bear action airs on FS1 for the first time this season, with the call coming from Aaron Goldsmith and Steve Lavin. Fans can also follow the action via FoxSportsGo.com or the Fox Sports Go app. The California Golden Bears Sports Network will offer play by play and analysis, as well as post-game interviews, from Todd McKim and Jay John live on KGO 810 AM. Live stats, full broadcast details and more can be accessed via the Cal men's basketball schedule page on CalBears.com, and fans can follow the Bears on social media via @CalMBball on Twitter and Instagram, and at Facebook.com/CalMBball.

BY THE NUMBERS

+1.4

The Golden Bears wrapped up the nonconference season averaging 6.7 steals per game, up from 5.3 through the end of nonconference last year. Cal averaged 9.5 steals in the last four games of the nonconference slate.

Cal is averaging 6.2 blocked shots per game with 81 total blocks. The Golden Bear record is 161 blocks, which Cal set in 2013 at a pace of 4.88 swats per game in 33 total contests.

2013-14

Cal's last win at Maples Pavilion came in the 2014 Pac-12 opener. The Bears won 69-62 on Jan. 2, 2014. Since then, the Bears have dropped three straight at the

Kingsley Okoroh recorded a school-record seven blocked shots in a game against Portland State, marking the second time this season he matched the record. Golden Bear Michael Stewart recorded 7 blocks thrice in his career from 1994-97.

Darius McNeill's 12-game three-pointer streak ended against Portland State on Dec. 21. Prior to that, the rookie hit at least one trey in each game of his collegiate career, including nine games with multiple three-pointers.

^{*} Pac-12 Conference game Home games in **BOLD** All times listed PT and subject to change

OUICK FACTS

GENERAL INFORMATION

Location: Berkeley, CA Founded: 1868 Enrollment: 40,173

Colors: Blue (282) & Gold (116)

Nickname: Golden Bears

Mascot: Oski

UNIVERSITY PERSONNEL

Chancellor: Carol Christ

Director of Athletics: H. Michael Williams **Senior Women's Administrator:** Jenny Si-

mon-O'Neill **Conference:** Pac-12

COACHING STAFF

Head Coach: Wyking Jones (1st season as HC) Loyola Marymount, 1995

Assoc. Head Coach: Tim O'Toole (2nd season)

Fairfield, 1987

Assistant Coach: Chris Walker (1st season)

Villanova, 1992

Assistant Coach: Theo Robertson (1st season)
California, 2010

TEAM INFORMATION

Starters Returning/Lost: 1/4 Letterwinners Returning/Lost: 2/8

Facility: Walter A. Haas, Jr. Pavilion (11,858)

NCAA Tournament Appearances: 19

1946, 57, 58, 59, 60, 90, 93, 94, 96, 97, 2001,

02, 03, 06, 09, 10, 12, 13, 16

Best NCAA Tournament Showing: Champions ('59) **Best NIT Tournament Showing:** Champions ('99)

2016-17 IN REVIEW

2016-17 Overall Record: 21-13

Home: 15-4 | Away: 3-6 | Neutral: 3-3 2016-17 Pac-12 Record: 10-8/T5th

2016-17 Pac-12 Tournament Finish: T3rd, Lost in

the semifinals to Oregon (73-65) **Postseason:** NIT First Round

Athletic Communications

Mailing Address: 349 Haas Pavilion

Berkeley, CA 94720

Assistant Athletic Communications Director:

Mara Rudolph

Office: (510) 643-5846 **Cell:** (510) 384-6574 **Email:** marar@berkeley.edu

WE ARE CALIFORNIA

When referring to any California athletic team, please use either "California" or "Cal" to denote the institution and "Golden Bears" or "Bears" when indicating the mascot. Refrain from using names such as UC Berkeley, California-Berkeley, Cal-Berkeley, or Cal State Berkeley.

BEAR NECESSITIES: CAL'S STORYLINES

SCOUTING THE CARDINAL

Last Meeting: The Golden Bears fell to the Cardinal, 73-68, on Feb. 17, 2017 at Maples Pavilion

Series Record: Cal leads, 148-122 Stanford's 2017-18 Record: 6-7, 0-0 Pac-12 Stanford's Last Game: The Cardinal fell to Kansas, 75-54, at the Golden 1 Center in Sacramento

- Reid Travis and Michael Humphrey have started every game for the Cardinal and are two of four players averaging double figure scoring.
- Travis leads Stanford with 21.4 points per game, followed by Humphrey's 11.6 and 10.5 points apiece from Dorian Pickens and Isaac White. However, Pickens only saw action in two games before suffering a foot injury and has remained sidelined.
- Humphrey leads the Cardinal in rebounding with 8.5 boards per game.
- Stanford is averaging 72.8 points as a team, and shooting 45.1 percent from the floor.

CAL RECORDS AGAINST STANFORD

Points: 41, Ray Murry, March 5, 1977 Rebounds: 22, Ansley Truitt, Feb. 4, 1972 FG: 17, Dick Tamberg, Feb. 26, 1954 3P: 7, Jabari Bird, Feb. 17, 2017 FT: 16, Jackie Ridgle, Jan. 17, 1969

SERIES NOTES

Record at Stanford: 75-73 Last 10 meetings: 3-7 Most points, Cal: 101, 1976-77 Most points, Stanford: 101, 1999-00 Largest margin, Cal: 40, 1946-47 Largest margin, Stanford: 51, 1999-00

Longest Cal win streak: 14, 1924-25 to 1929-30 **Longest Stanford win streak:** 9, 1996-97 to 2000-01

Current Streak: 1, Stanford

LAST TIME OUT

Cal wrapped up nonconference play with a 6-7 record after falling to Portland State 106-81 in Haas Pavilion

- Cal allowed 100 points for the first time since a 109-77 loss at Washington on Feb. 10, 2011.
- For the second time this season, Kingsley Okoroh tied the single-game blocked shots record with seven blocks.
- Deschon Winston scored a career-best 10 points coming off the bench for the Bears.
- Nick Hamilton tallied a personal-best 5 rebounds.
- Darius McNeill's 12-game three-pointer streak came to an end, but the frosh put up double figures for the 10th time this season.

IN THE NATIONAL RANKINGS

As a team, Cal ranks in the nation's top 25 for:

- Blocked Shots Per Game -12th, 6.2
- Free Throw Attempts 4th, 353
- Free Throws Made 6th, 252
- $\bullet \ \, \textbf{Total Blocks} 10 th, \, 81$

Individually, Cal student-athletes rank in the Top 50 for:

- Blocked Shots Per Game Kingsley Okoroh (20th, 2.77) and Marcus Lee (29th, 2.31)
- Free Throw Attempts Don Coleman (4th, 120)
- Free Throws Made Don Coleman (7th, 89)
- Offensive Rebounds Per Game Marcus Lee (35th, 3.23)
- Points Per Game Don Coleman (41st, 20.5)
- Total Blocks Kingsley Okoroh (17th, 36) and Marcus Lee (26th, 30)
- Total Field Goal Attempts -- Don Coleman (18th,

209)

• Total Points - Don Coleman (35th, 267)

ROOKIES RISING TO THE CHALLENGE

With one of the youngest squads in the national, California's newcomers have been pushed to step up and contribute major minutes to the lineup. Two freshmen are averaging double figures for the Bears, with Darius McNeill (13.4 points per game) and Justice Sueing (11.5 ppg) averaging above 11.0 points.

McNeill, a Houston, Texas product poured in back-to-back career-high point totals, starting with 18 points against Chaminade and improving to 22 points against CSUN, then topped it four games later with a 30-point outing against CSU Fullerton, McNeill became the 40th player in Cal basketball history to score 30 points in a game. Against the Titans, he also recorded career-high totals for assists (6), steals (5) and rebounds (6). Following his 30-point outing against the Titans, McNeill added 20 points - all in the second half - at Seattle. The rookie carried a 12-game three-pointer streak before it was snapped in Cal's nonconference finale against Portland State. During that span, he logged nine games with multiple three-point makes.

Sueing scored a career-high 23 points against Chaminade, including 19 in the second half, and has scored in double figures in seven games this season. His output comes after missing most of the preseason due to a stress fracture.

Juhwan Harris-Dyson has also stepped up with solid minutes off the bench for the Bears, averaging 4.5 points and 3.2 rebounds. He came up clutch in Cal's 63-62 win at San Diego State, icing a pair of free throws with less than 8 seconds in the game to lift Cal to the win.

BIG KIDS ON THE BLOCK

California's senior big men are among the country's best players on the block, with Kingsley Okoroh and Marcus Lee combining for 66 blocks so far this season. The Bears rank among the Top 20 nationally for total blocks (10th, 81) and blocked shots per game (12th, 6.2).

Okoroh and Lee are both in the top 30 individually for total blocks and blocked shots per game. Okoroh is 17th with 36 total blocks, and 20th with 2.77 blocked shots per game. Lee is 26th for his 30 total blocks and 29th at 2.31 blocks per game.

The 7-1 Okoroh has tied the Cal single-game record for blocked shots twice this season, recording 7 blocks against UC Riverside and against Portland State. He ties the number set by Michael Stewart (1994-97), which Stewart recorded thrice in his Golden Bear career. Okoroh has 171 career blocks, currently ranked third among Cal's career leaders. Stewart ranks second with 207 blocks, and David Kravish (2012-15) leads with 226 career blocked shots.

The Cal team record for blocked shots in a season is 161 blocks through 33 games in 2013, an average of 4.88 per game. The Bears are currently swatting shots at a pace of 6.2 blocks per game, with 81 total blocks.

NEXT UP

The Golden Bears return to Berkeley to open Pac-12 home action with USC and UCLA from Jan. 4-6. The weekend series kicks off with USC on Thursday, Jan. 4 at 7 p.m., followed by UCLA on Saturday, Jan. 6 at 3 p.m. Both games air live on the Pac-12 Network.

MORE STORYLINES ON THE BEARS

BEARS AMONG YOUNGEST IN NATION

After a busy offseason, the Golden Bears boast among one of the youngest squads in the country, ranking among the Top 10 fewest returning starts from 2016-17 (7th, 45), fewest returning letterwinners (1st, 2), fewest minutes played by returnees in 2016-17 (3rd, 1,167) and most scholarship freshmen (5th, 6).

Fewest Returning Starts From 2016-17

Rank	Team	Total
1.	Pitt	3
2.	Chattanooga	11
3.	Little Rock	12
	Iowa State	12
5.	Kentucky	23
6.	Austin Peay	42
7.	CALIFORNIA	45

Fewest Returning Letterwinners

Rank	Team	Total
1.	CALIFORNIA	2
	James Madison	2
3.	Pitt	3
	Robert Morris	3

Fewest Minutes Played in 2016-17 by Returnees

Rank	Team	Total
1.	Pitt	648
2.	Kentucky	890
3.	CALIFORNIA	1,167
4.	Austin Peay	1,392
5.	Dayton	1,596

Most Scholarship Freshmen

Rank	Team	Total
1.	Pitt	7
	Mount St. Mary's	7
	Duke	7
	Kentucky	7
5.	CALIFORNIA	6
	Montana	6
	Idaho	6
	Northwestern State	6
	Holy Cross	6

CAL IN THE PAC-12 PRESEASON POLL

The Golden Bears were projected to finish 11th in the Pac-12 in 2017-18, according to a preseason vote by media who regularly cover the conference.

Arizona is the favorite to win the conference, followed by USC and UCLA in the top 3. Washington State is predicted to finish behind the Bears at 12th.

Cal's worst finish in the last decade came in 2007-08, when the Bears went 17-16 overall and 6-12 in the Pac-10 to earn 9th place.

OKOROH ON KAREEM ABDUL JABBAR AWARD WATCH LIST

Kingsley Okoroh is on the shortlist of the best

collegiate centers in the nation. The Cal big man was named one of 20 players on the 2018 Kareem Abdul-Jabbar Center of the Year Award.

Okoroh enters his senior season following Pac-12 All-Defensive Honorable Mention laurels last year. He logged 74 blocks to become Cal's single-season blocked shots leader. The Derby, England native started 24 contests in 2016-17 – appearing in all 34 games – en route to averaging a career-best in points (4.6) and rebounds (5.5). During his junior season, Okoroh also averaged 2.2 blocks per a game and recorded four or more blocks in six outings, while also setting single-game careerhighs with five blocks against Wyoming and 13 rebounds against No. 4 UCLA.

The list will be narrowed down to 10 candidates by mid-February, with five finalists announced in March and the winner crowned in April.

BEARS SIGN TOP 25 CLASS

Head coach Wyking Jones first recruiting class is off to a strong start, signing a consensus Top 30 class, with three outlets listing Cal's 2018 signees as a Top 25 group. Top 100 recruits Jacobi Gordon (Houston, Texas) and Matt Bradley (San Bernardino, Calif.) and three-star California standout Andre Kelly have signed with the program. 247Sports and Scout gave the Bears the 18th-best class in the country. ESPN ranks the class 22nd. More notes on the class:

- Matt Bradley 97th in the ESPN 100, four-star shooting guard
- Jacobi Gordon 89th in the ESPN 100, No. 22 small forward in the country
- Andre Kelly Stockton Record's reigning All-Area Player of the Year who averaged 24.1 points, 15.2 rpg, 2.7 assists and 1.9 blocks as a junior.

CAL TO OPEN NEXT SEASON IN CHINA

California men's basketball will open the 2017-18 season against Yale in China in the fourth edition of the Pac-12 China Game presented by Alibaba Group. The flagship event of Pac-12 Global is designed to grow the global popularity of Pac-12 athletic programs and universities, fostering cultural exchange through sport, and creating unique educational experiences for Pac-12 student-athletes. In addition to the game, the trip will include educational and cultural experiences for student-athletes and university delegations. Specific date and location information will be announced at a later date.

HAMILTON NAMED TO NABC HONORS COURT

Senior guard Nick Hamilton was recognized for his exemplary work in the classroom this summer, earning NABC Honors Court laurels. The Honors Court recognizes student-athletes who excelled in academics during the 2016-17 season, carrying a 3.2 GPA or higher.

Hamilton boasts a 3.74 cumulative GPA as a double major in legal studies and media studies. The Inglewood, Calif. product saw action in 12 games during the Bears' 2016-17 campaign after recovering from a knee injury during the 2015-16 season.

OKOROH'S OFFSEASON

In preparation for Wyking Jones' style of press, Kingsley Okoroh spent his summer becoming a leaner, more mobile and more conditioned athlete. From June 19 to Aug. 28, Okoroh dropped 14 lbs. og weight, improving his lean body mass from

CAL'S RECORD WHEN...

OVERALL

Overall Record	6-7
Pac-12 Conference	0-0
Home	
Away	
Neutral	
Leading at Halftime	5-1
Trailing at Halftime	1-6
Tied at Halftime	0-0
In Overtime Games	1- C
Score 70 points, or more	5-3
Score 80 points, or more	4-1
Hold opponent under 70 points	4- C
Hold opponent under 60 points	1- C
Against Ranked Opponents	0-1
Against Unranked Opponents	6-6
On Television	5-7
On Pac-12 Network	4-4
On ESPN/2/U	0-3
On Fox	0-0
On CBS	1-0
AGAINST OPPONENTS	
Post Higher Shooting Percentage	5-2
Post Lower Shooting Percentage	
Come Charting Persontage	

Post Higher Shooting Percentage	5-2
Post Lower Shooting Percentage	1-5
Same Shooting Percentage	0-0
Post More Rebounds	6-2
Post Fewer Rebounds	0-5
Same Rebounds as Opponent	0-0
Post More Turnovers	3-5
Post Fewer Turnovers	2-1
Same Turnovers as Opponent	1-1
Post More Assists	2-1
Post Fewer Assists	4-6
Same Assists as Opponent	0-0

MISCELLANEOUS

American Athletic

Longest Win Streak	W3
Longest Losing Streak	L3
Current Active Streak	L1
Most Points in 1st Half	48
Fewest Points in 1st Half	21
Most Points in 2nd Half	47
Fewest Points in 2nd Half	24
Most Points in OT	15
Fewest Points in OT	15

CAL AGAINST CONFERENCES

Atlantic 10	0-1
Big Sky	0-1
Big West	3-1
Mountain West	1-0
Pac-12	0-0
Pac West	0-1
Southern	1-0
Southland	0-1
WAC	1-0
West Coast	0-1

0-1

245.8 to 252 – a gain of 7 lbs. of muscle. His fat measured at 8.4, down from 18.7 in June, including a nearly four percent drop in body fat from 9 percent to 5.1 percent.

Okoroh worked with men's basketball strength and conditioning coach Jordan Jackson, with a primary area of focus in his mobility – including the ability to stay into basketball stances and positions for longer periods of times, and opening up his hips to move better. Ankle strength for the 7-footer was also a focus. Okoroh's conditioning to lean out included utilizing the underwater treadmill at Cal's Simpson High Performance Center to put less pressure on his joints, and participating in low-impact cardio such as intervals on the elliptical. Okoroh, Jackson and team nutritionist Elizabeth McNear also met several times throughout the summer to tighten up Okoroh's diet and nutrition plan.

WORKOUT WAYS

In order to prepare for a new style of offense this year, the Golden Bears were hard at work this offseason adapting to Strength & Conditioning Coach Jordan Jackson's workouts. Along with Olympic style weightlifting and conditioning, the Bears also participated in unique sessions such as hot yoga, conditioning on the campus beach volleyball courts and running the California Memorial Stadium steps.

#PROBEARS

When Ivan Rabb and Jabari Bird were drafted in the second round of the 2017 NBA Draft, they became the third and fourth draft picks in the last two seasons. The duo are among a number of #ProBears in the NBA, a list that includes:

- Jaylen Brown (Boston Celtics)
- Ryan Anderson (Houston Rockets)
- Jabari Bird (Boston Celtics/Maine Red Claws two-way player)
- Ivan Rabb (Memphis Grizzlies/Hustle)
- Allen Crabbe (Brooklyn Nets)
- Jason Kidd (Milwaukee Bucks head coach)
- Sean Marks (Brooklyn Nets General Manager)

GAME-BY-GAME STARTING LINEUPS

OPPONENT	LINEUP					RESULT
UC Riverside	Winston	Coleman	Hamilton	Lee	Okoroh	L
Cal Poly	Winston	Coleman	Sueing	Lee	Okoroh	W
Maui Inv: Wofford	McNeill	Coleman	Sueing	Lee	Okoroh	W
Maui Inv: Wichita St.	McNeill	Coleman	Sueing	Lee	Okoroh	L
Maui Inv: VCU	McNeill	Coleman	Sueing	Lee	Okoroh	L
Maui Inv: Chaminade	McNeill	Coleman	Sueing	Lee	Okoroh	L
CSUN	McNeill	Coleman	Harris-Dyson	Sueing	Lee	W
Saint Mary's (CA)	McNeill	Coleman	Harris-Dyson	Sueing	Lee	L
Central Arkansas	McNeill	Coleman	Harris-Dyson	Sueing	Lee	L
at San Diego State	McNeill	Coleman	Hamilton	Sueing	Lee	W
Cal State Fullerton	McNeill	Coleman	Hamilton	Sueing	Lee	W
at Seattle	McNeill	Coleman	Hamilton	Sueing	Lee	W
Portland State	McNeill	Coleman	Hamilton	Sueing	Lee	L
at Stanford						
USC						
UCLA						
at Washington						
at Washington State						
Arizona						
Arizona State						
at UCLA						
at USC						
Oregon						
Oregon State						
at Colorado						
at Utah						
Stanford						
Washington State						
Washington						
at Arizona State						
at Arizona						

ROSTER

NO.	NAME	POS.	HT.	WT.	YR.	HOMETOWN/PREV. SCHOOL(S)
0	Jacob Orender	G	6-0	175	Jr.	Jacksonville Beach, Fla./Fletcher HS/Lafayette
1	Darius McNeill	G	6-3	175	Fr.	Houston, Texas/Westfield HS
2	Juhwan Harris-Dyson	G	6-5	198	Fr.	Northridge, Calif./Heritage Christian
3	Paris Austin	G	6-0	175	R-So.	Oakland, Calif./Bishop O'Dowd/Boise State
10	Justice Sueing	F	6-7	209	Fr.	Honolulu, Hawai'i/Mater Dei
12	Austin McCullough	G	6-4	197	Fr.	Birmingham, Ala./Portage Central HS
13	Jules Erving	F	6-6	185	Fr.	Atlanta, Ga./Holly Innocents' Episcopal
14	Don Coleman	G	6-3	193	Jr.	Augusta, Ga./Butler HS/Lawson State CC
15	Roman Davis	F	6-7	204	So.	Carson, Calif./Windward HS
20	Derek King	G	6-3	198	Sr.	Shanghai, China/Santa Teresa HS/Foothill College
21	Nick Hamilton	G	6-3	201	Sr.	Los Angeles, Calif./Westchester HS
22	Kingsley Okoroh	С	7-1	267	Sr.	Derby, England/Westwind Prep
24	Marcus Lee	F	6-11	225	Sr.	Antioch, Calif./Deer Valley HS/Kentucky
25	Deschon Winston	G	6-2	175	Fr.	Lake Balboa, Calif./Birmingham HS
34	Grant Anticevich	F	6-8	217	Fr.	Sydney, Australia/Newington College
42	Cole Welle	F	6-8	230	Sr.	Aptos, Calif./Aptos HS

COACHES AND STAFF

Head Coach: Wyking Jones, 1st season as HC (Loyola Marymount, 1995) **Associate Head Coach:** Tim O'Toole, 2nd season (Fairfield, 1987)

Assistant Coach: Chris Walker (Villanova, 1992)
Assistant Coach: Theo Robertson (California, 2010)
Strength & Conditioning Coach: Jordan Jackson
Director of Operations: Keith Brown

Assistant Director of Operations: Christopher Oakes
Assistant Director of Operations: Stephanie Toovey

Director of Scouting & Video: Mitch Elkins **Video Intern:** Brandon Brenseke **Athletic Trainer:** Barry Parsons

PRONUNCIATIONS

WYKING Jones	WHY-king
Grant ANTICEVICH	ann-TI-sev-itch
JUHWAN Harris-Dyson	JAH-won
Austin MCCULLOUGH	
Kingsley OKOROH	oh-CORE-oh
Jacob ORENDER	
Cole WELLE	
DESCHON Winston	



JONES FAST FACTS

Hometown	Inglewood, Calif.
College	Loyola Marymount, 1995
Bachelor's of	Arts, Business Administration
Family	Wife, Estrella
-	Children, Jameel and Zoe

PLAYING HISTORY

1991-95	Loyola Marymount
1995-2001 Profes	ssional (Italy, France,
Japan, Lebanon, Soi	uth Korea)

PLAYING HONORS

- · Two-time All-West Coast Conference Loyola Marymount
- 1,076 career points Loyola Marymount
- 493 rebounds Loyola Marymount

COACHING HISTORY

2009-11	New Mexico (Assistant Coach)
2011-15	Louisville (Assistant Coach)
2015-17.	California (Assistant Coach)
2017-pre	sentCalifornia (Head Coach)

POSTSEASON EXPERIENCE

at New Mexico (as a coach)

- 2010 NCAA Tournament (second round)
- 2011 NIT (second round)

at Louisville (as a coach)

- 2012 NCAA Tournament (Final Four)
- 2013 NCAA Tournament (Champion)
- 2014 NCAA Tournament (Sweet 16)
- 2015 NCAA Tournament (Elite 8)

at California (as a coach)

- 2016 NCAA Tournament (first round)
- 2017 NIT (first round)

CHAMPIONSHIPS

at Louisville (as a coach)

• 2013 NCAA Tournament Champions

NBA PLAYER DEVELOPMENT

Jabari Bird, Jaylen Brown, Gorgui Dieng, Montrezl Harrell, Ivan Rabb, Terry Rozier, Peyton Siva, Russ Smith, Tony Snell and Tyrone Wallace.

HEAD COACH WYKING JONES

With more than 15 years of collegiate coaching experience, Wyking Jones was introduced as California's head coach on March 24, 2017.

Prior to his tenure as head coach, Jones served as an assistant coach at Cal for two seasons under Cuonzo Martin in 2015-16 and 2016-17.

Charged with coaching Cal's big men, Jones helped forward Ivan Rabb become a two-time All-Pac-12 performer and Jaylen Brown earn All-Pac-12 and Pac-12 Freshman of the Year honors in 2015-16. In addition, center Kingsley Okoroh set a school record with 74 blocks in 2016-17.

In his first season with the Golden Bears, Jones helped steer Cal to the program's first NCAA Tournament bid since 2013 and the program's highest tournament seeding, a No. 4 seed. Cal's defense earned top marks, leading the Pac-12 with just 67.3 points allowed per game and finishing in the top three for rebounding. The Bears went 23-11 and extended their home winning streak to 19 games, dating back to the 2014-2015 season.

The Bears continued their success in 2016-17 by pushing their home winning streak to a program-record 27 games and once again led the league in defense, limiting opponents to 63.4 ppg and 40.0 percent shooting. Cal finished the season with a 21-13 record and earned the top seed in the National Invitation Tournament.

Throughout his career, Jones has also been instrumental in the development of 11 current and former NBA players, including standout Golden Bear Jaylen Brown, plus Terry Rozier, Gorgui Dieng, Montrezl Harrell, Tony Snell, Russ Smith and Peyton Siva.

Jones, a native of Inglewood, Calif., returned to his home state with 12 years of experience as a coach at the collegiate level and was introduced as Martin's assistant on April 23, 2015. He joined the Golden Bears' staff after serving as an assistant coach at Louisville for four seasons. During his time on the Cardinals' coaching staff, UofL's combined record was 123-30. Louisville captured the 2013 NCAA Championship and reached two Final Fours over the past four seasons. The Cardinals completed the 2014-15 season with a 27-9 record, reaching the NCAA Tournament regional final.

Prior to Louisville, Jones served two seasons on the coaching staff at New Mexico where the Lobos won 52 games in two seasons, including a school-record 30-win campaign in 2010. New Mexico finished the 2010 season ranked eighth in the Associated Press national poll.

Jones served as an assistant coach for five seasons from 2002-06 at Pepperdine, where he was the Waves' recruiting coordinator. He got his start in coaching at his alma mater, Loyola Marymount, during the 1996-97 season.

As an assistant coach, Jones boasts one national championship, two Final Four runs, seven NCAA Tournament appearances, an Elite Eight and Sweet 16 run and 10 NBA Draft selections.

He was a standout at LMU from 1991-95 under head coach John Olive, where his 1,076 career points rank 24th all-time in the program's history. Jones also collected 493 career rebounds during his career with the Lions. He was a two-time All-West Coast Conference selection, highlighted by a 19.7 ppg average as a junior. He earned his bachelor's degree in business administration from Loyola Marymount in 1995.

Jones played professional basketball from 1995-2001 in Italy, France, Japan, Lebanon and South Korea. He also served on the staff at Nike Elite Youth Basketball for three years, where he was the Travel Team Manager for more than 45 programs.

Jones and his wife, Estrella, have a son, Jameel and a daughter, Zoe.

N

JACOB ORENDER

JR | Guard | 6-0 | 175 | Jacksonville, Fla. | Lafayette College Major: Undeclared

- Made his Cal debut in the seventh game of the season against CSUN, tallying one minute of action
- Two minutes in exhibition over Providence
- Saw action in 12 games at Lafayette College, hitting his first collegiate three-pointer at La Salle
- Three-year starter and two-year captain at Fletcher High School who averaged 22.6 points as a senior.

BEAR BITES

- Enjoys surfing and collecting shark teeth, with an interest in Marine Biology as a major.
- Mother, Donna, played pro basketball in the WBL for the New York Stars, New Jersey Gems and Chicago Hustle. She later became the second president of the NBA.



2017-18 GAME-BY-GAME STATS

OPPONENT	DATE	GS	MIN	FG-A	FG%	3FG-A	3FG%	FT-A	FT%	0	D	R	PF	Α	TO	BLK	STL	PTS
UC RIVERSIDE	11/10/17		DNP															
CAL POLY	11/12/17		DNP															
WOFFORD	11/16/17		DNP															
WICHITA STATE	11/20/17		DNP															
VCU	11/21/17		DNP															
CHAMINADE	11/22/17		DNP															
CSUN	11/28/17		1	0-0	.000	0-0	.000	0-0	.000	0	0	0	1	0	0	0	0	0
SAINT MARY'S	12/2/17		DNP															
CENTRAL ARKANSAS	12/6/17		DNP															
AT SAN DIEGO STATE	12/9/17		DNP															
CSU FULLERTON	12/16/17		DNP															
AT SEATTLE	12/19/17		DNP															
PORTLAND STATE	12/21/17		DNP															

GAME HIGHS	
POINTS	
Season	
Career	
REBOUNDS	
Season	
Career	
G G G G G G G G G G G G G G G G G G G	
ASSISTS	
Season	_
Career	
Gareer	
DI COVO	
BLOCKS	
Season	
Career	
STEALS	
Season	-
Career	

YEAR	GP-GS	MIN	AVG	FG-A	PCT	3FG-A	PCT	FT-A	PCT	REBS	AVG	PF	AST	TO	BLK	STL	PTS	AVG
2017-18	1-0	1	1.0	0-0	.000	0-0	.000	0-0	.000	0	0.0	1	0	0	0	0	0	0.0
TOTAL	1-0	1	1.0	0-0	.000	0-0	.000	0-0	.000	0	0.0	1	0	0	0	0	0	0.0

DARIUS MCNEILL

FR | Guard | 6-3 | 175 | Houston, Texas | Westfield HS Major: Undeclared

- Has scored in double figures in 10 of the last 11 games
- Owned a 12-game three-pointer streak from Nov. 10 to Dec. 16, including eight games with multiple triples
- Averaged 25.0 points over two-game stretch including CSU Fullerton and Seattle
- Logged career-best totals in points (30), rebounds (6), assists (6) and steals (5) against **CSU Fullerton**
- Scored 22 points against CSUN, including a 6-7 mark from beyond the arc
- · First career blocks came against Cal Poly
- · Made his Golden Bear debut off the bench against UC Riverside, tallying 3 points, 2 rebounds

and 2 assists

• Saw a game-high 35 minutes in exhibition over Providence with 8 points and 4 assists

HIGH SCHOOL

- Four-star recruit according to ESPN who was the No. 21 overall player in the state of Texas
- · Averaged 23.4 points and five assists in his senior season at Westfield.

BEAR BITES

- · Originally committed to lowa State before asking for his release to join the Bears
- · Played for Cal assistant coach Chris Walker's Houston Hoops squad



2017-18 GAME-BY-GAME STATS

OPPONENT	DATE	GS	MIN	FG-A	FG%	3FG-A	3FG%	FT-A	FT%	0	D	R	PF	Α	TO	BLK	STL	PTS
UC RIVERSIDE	11/10/17		23	1-6	.167	1-2	.500	0-0	.000	0	2	2	2	2	1	0	0	3
CAL POLY	11/12/17		30	1-5	.200	1-4	.250	2-4	.500	1	2	3	3	4	2	2	0	5
WOFFORD	11/16/17	*	32	7-11	.636	3-7	.429	0-0	.000	0	3	3	1	4	1	0	2	17
VS WICHITA STATE	11/20/17	*	36	4-12	.333	2-4	.500	6-6	1.000	0	4	4	2	4	4	0	2	16
VS VCU	11/21/17	*	23	4-6	.667	2-4	.500	0-0	.000	0	2	2	4	2	3	0	1	10
VS CHAMINADE	11/22/17	*	29	8-13	.615	2-5	.400	0-2	.000	1	2	3	3	1	2	0	0	18
CSUN	11/28/17	*	34	8-11	.727	6-7	.857	0-0	.000	0	4	4	1	3	2	0	0	22
SAINT MARY'S	12/2/17	*	38	1-7	.143	1-5	.200	0-0	.000	0	5	5	1	3	2	0	0	3
CENTRAL ARKANSAS	12/6/17	*	24	3-7	.429	2-5	.400	2-2	1.000	1	5	6	2	2	2	0	0	10
AT SAN DIEGO STATE	12/9/17	*	26	3-5	.600	2-3	.667	2-2	1.000	0	0	0	4	1	1	0	1	10
CSU FULLERTON	12/16/17	*	43	11-17	.647	4-7	.571	4-6	.667	1	5	6	4	6	4	0	5	30
AT SEATTLE	12/19/17	*	29	9-16	.563	2-6	.333	0-0	.000	0	1	1	2	1	1	0	2	20
PORTLAND STATE	12/21/17	*	26	2-7	.286	0-2	.000	6-8	.750	0	3	3	0	1	4	0	2	10

GAME HIGHS

POINTS

Season 30, vs CSU Fullerton, 12/16/17 Career

REBOUNDS

Season 6, 2x, last vs CSU Fullerton,

12/16/17 Same

Career

ASSISTS

Season 6, vs CSU Fullerton, 12/16/17 Same Career

BLOCKS

Season 2, vs Cal Poly, 11/12/17 Career

Same

STEALS

5, vs CSU Fullerton, 12/16/17 Season Career Same

YEAR	GP-GS	MIN	AVG	FG-A	PCT	3FG-A	PCT	FT-A	PCT	REBS	AVG	PF	AST	TO	BLK	STL	PTS	AVG
2017-18	13-11	393	30.2	62-123	.504	28-61	.459	22-30	.733	42	3.2	29	34	29	2	15	174	13.4
TOTAL	13-11	393	30.2	62-123	.504	28-61	.459	22-30	.733	42	3.2	29	34	29	2	15	174	13.4

JUHWAN HARRIS-DYSON

FR | Guard | 6-5 | 198 | Northridge, Calif. | Heritage Christian Major: Undeclared


- · Balanced action at Seattle with 6 points, 6 rebounds and 2 steals
- · Earned his first career start against CSUN, logging career-highs in points (10), rebounds (5) and assists (4)
- · Recorded a season-best 3 steals against Chaminade
- · First assist and block of his career came against No. 6 Wichita State
- Earned his first minutes against Wofford, logging 2 points and 3 rebounds in 13 minutes
- · Missed first two games and the exhibition game due to illness

HIGH SCHOOL

- Four-star guard according to ESPN and Scout
- John R. Wooden High School Player of the Year in 2017, scoring more than 500 points as a senior
- Originally committed to the Bears under former head coach Cuonzo Martin

BEAR BITES

· Nicknamed "Spiderfly" by his father, Jeff Dyson



2017-18 GAME-BY-GAME STATS

OPPONENT	DATE	GS	MIN	FG-A	FG%	3FG-A	3FG%	FT-A	FT%	0	D	R	PF	Α	TO	BLK	STL	PTS
UC RIVERSIDE	11/10/17		DNP															
CAL POLY	11/12/17		DNP															
WOFFORD	11/16/17		13	0-1	.000	0-0	.000	2-2	1.000	1	2	3	0	0	0	0	0	2
VS WICHITA STATE	11/20/17		18	1-3	.333	0-0	.000	1-2	.500	3	0	3	2	1	3	1	0	3
VS VCU	11/21/17		13	1-4	.250	0-1	.000	1-2	.500	0	1	1	0	1	1	0	1	3
VS CHAMINADE	11/22/17		11	1-1	1.000	0-0	.000	0-0	.000	1	2	3	1	1	1	0	3	2
CSUN	11/28/17	*	23	3-5	.600	0-1	.000	4-6	.667	3	2	5	4	4	1	0	0	10
SAINT MARY'S	12/2/17	*	10	1-1	1.000	0-0	.000	0-0	.000	0	2	2	2	0	3	1	0	2
CENTRAL ARKANSAS	12/6/17	*	26	4-7	.571	0-1	.000	2-3	.667	5	4	9	3	1	2	1	0	10
AT SAN DIEGO STATE	12/9/17		9	1-1	1.000	0-0	.000	2-2	1.000	1	1	2	0	0	0	0	0	4
CSU FULLERTON	12/16/17		5	0-0	.000	0-0	.000	0-0	.000	0	0	0	3	0	1	0	1	0
AT SEATTLE	12/19/17		21	2-3	.667	0-0	.000	2-3	.667	4	2	6	2	0	0	0	2	6
PORTLAND STATE	12/21/17		20	3-6	.500	0-0	.000	2-4	.500	0	1	1	1	1	3	0	1	8

GAME HIGHS

n	m	П	N	w	-	
r	u	П	n	ľ	Ш	ŧ
-	м	Е	н	н	н	

Season 10, 2x, last vs Central

Arkansas, 12/6/17 Same

Career

REBOUNDS

Season 9, vs Central Arkansas,

> 12/6/17 Same

Career

ASSISTS

4, vs CSUN, 11/28/17 Season Same Career

BLOCKS

Season 1, 3x, last vs Central Arkansas,

12/6/17

Same Career

STEALS

Season 3, vs Chaminade, 11/22/17 Career

Same

YEAR	GP-GS	MIN	AVG	FG-A	PCT	3FG-A	PCT	FT-A	PCT	REBS	AVG	PF	AST	TO	BLK	STL	PTS	AVG
2017-18	11-3	169	15.4	17-32	.531	0-3	.000	16-24	.667	35	3.2	18	9	15	3	8	50	4.5
TOTAL	11-3	169	15.4	17-32	.531	0-3	.000	16-24	.667	35	3.2	18	9	15	3	8	50	4.5


PARIS AUSTIN

RS JR | Guard | 6-0 | 175 | Oakland, Calif. | Boise State Major: Undeclared

• Will sit out the 2017-18 season due to NCAA transfer rules after transferring from Boise State.

BEAR BITES

- Best friend is former Cal standout Ivan Rabb, who he played with at Bishop O'Dowd
- Won a state championship in Haas Pavilion during his senior season
- · Nicknamed "Chef Boy"
- Considers fellow Oakland native Damian Lillard a mentor
- First in his family to attend college



GAME HIGHS

POINTS

Season -- Career 27, vs. Wyoming, 2/18/17

REBOUNDS

Season - Career 8, vs. Bradley, 12/20/15

ASSISTS

Season -

Career 9, at Nevada, 2/22/17

BLOCKS Season

Career 1, twice, last vs.

San Jose St., 2/25/17

STEALS

Season – Career 3, twice, last vs.

New Mexico, 1/17/17

CAREER STATS (AT BOISE STATE)

YEAR	GP-GS	MIN	AVG	FG-A	PCT	3FG-A	PCT	FT-A	PCT	REBS	ÁVG	PF	AST	TO	BLK	STL	PTS	AVG
2015-16	30-3	369	12.3	41-103	.398	6-23	.261	35-57	.614	46	1.5	25	35	22	0	9	123	4.1
2016-17	32-18	913	28.5	131-267	.491	7-33	.212	126-165	.764	108	3.4	62	90	73	2	20	395	12.3
2017-18	***RED	SHIRT YEA	R***															
TOTAL	62-21	1,282	20.7	172-370	.465	13-56	.232	161-222	.725	154	2.48	87	125	95	2	29	518	8.4

JUSTICE SUEING

FR | Forward | 6-7 | 209 | Honolulu, Hawai'i | Mater Dei Major: Undeclared -- Intended Pre-Med

- Has scored in double figures in seven games this season
- Turned in 17 points and 6 boards at Seattle
- Turned in career highs of 23 points, 7 rebounds against Chaminade
- Career-best 4 assists vs. Cal Poly in his first career start
- Made his Cal debut off the bench against UC Riverside, collecting 14 points, 5 rebounds, 3 steals and 1 assist
- Suffered a stress fracture during Cal's preseason

HIGH SCHOOL

- Four-star prospect according to ESPN and three stars by Scout
- Averaged a team-high 18.2 points as a senior at Mater Dei High School in Santa Ana, Calif

BEAR BITES

- Moved to Los Angeles to pursue high school basketball from Hawai'i
- Father, Justice, was a standout player at the University of Hawai'i under Riley Wallace from 1994-96 and played professionally in Israel and Luxembourg



2017-18 GAME-BY-GAME STATS

OPPONENT	DATE	GS	MIN	FG-A	FG%	3FG-A	3FG%	FT-A	FT%	0	D	R	PF	Α	TO	BLK	STL	PTS
UC RIVERSIDE	11/10/17		25	3-8	.375	0-1	.000	8-8	1.000	1	4	5	4	1	1	0	3	14
CAL POLY	11/12/17	*	29	4-6	.667	0-1	.000	4-5	.800	1	3	4	2	4	3	0	1	12
WOFFORD	11/16/17	*	26	3-4	.750	1-1	1.000	1-2	.500	1	3	4	3	0	4	0	1	8
VS WICHITA STATE	11/20/17	*	36	7-12	.583	4-6	.667	2-3	.667	1	5	6	3	0	4	2	1	20
VS VCU	11/21/17	*	25	2-5	.400	1-3	.333	6-8	.750	1	2	3	2	2	0	0	2	11
VS CHAMINADE	11/22/17	*	33	9-18	.500	0-3	.000	5-10	.500	3	4	7	2	1	0	1	2	23
CSUN	11/28/17	*	26	3-8	.375	0-2	.000	1-1	1.000	0	4	4	2	2	0	1	2	7
SAINT MARY'S	12/2/17	*	34	2-5	.400	2-4	.500	1-2	.500	2	2	4	1	2	4	1	2	7
CENTRAL ARKANSAS	12/6/17	*	35	1-5	.200	0-2	.000	0-0	.000	0	4	4	2	1	3	0	0	2
AT SAN DIEGO STATE	12/9/17	*	34	5-10	.500	2-4	.500	0-0	.000	1	5	6	3	0	3	1	4	12
CSU FULLERTON	12/16/17	*	29	2-5	.400	0-1	.000	4-6	.667	2	5	7	3	3	1	1	2	8
AT SEATTLE	12/19/17	*	36	7-12	.583	2-4	.500	1-4	.250	1	5	6	3	0	2	0	2	17
PORTLAND STATE	12/21/17	*	19	0-5	.000	0-1	.000	9-9	1.000	0	5	5	3	0	2	1	1	9

GAME HIGHS

POINTS

Season 23, vs Chaminade, 11/22/17 Career

REBOUNDS

Season 7, 2x, last vs CSU Fullerton, 12/16/17 Same

Career

ASSISTS

Season 4, vs Cal Poly, 11/12/17 Same Career

BLOCKS

Season 2, vs Wichita State, 11/20/17 Career Same

STEALS

4, vs San Diego State, 12/9/17 Season Career Same

YEAR	GP-GS	MIN	AVG	FG-A	PCT	3FG-A	PCT	FT-A	PCT	REBS	AVG	PF	AST	TO	BLK	STL	PTS	AVG
2017-18	13-12	387	29.8	48-103	.466	12-33	.364	42-58	.724	65	5.0	33	16	27	8	23	150	11.5
TOTAL	13-12	387	29.8	48-103	.466	12-33	.364	42-58	.724	65	5.0	33	16	27	8	23	150	11.5

AUSTIN McCULLOUGH

FR | Guard | 6-4 | 197 | Birmingham, Ala. | Portage Central Major: Undeclared

- Has seen time in all but one game this season
- Season-best 2 rebounds vs. Portland State
- First career rebound came against CSUN
- Dished out his first collegiate assist against Wichita State, followed it up with his first steal against VCU the next day
- Collegiate debut came as 7 minutes against UC Riverside
- Three points and two rebounds in exhibition over Providence

HIGH SCHOOL

· Became Portage Central High School's all-time

leading scorer and the first player in school history to break the 1,000-point mark

 Averaged 17 points, seven rebounds, three assists, two steals and one block and shot 52 percent for the field and 45 percent from beyond the arc as a senior

BEAR BITES

• Intends to become a nurse. His interest in the medical field started at a young age when he traveled with his Dad, who works for a medical device company, and was able to spend time around doctors and nurses



2017-18 GAME-BY-GAME STATS

OPPONENT	DATE	GS	MIN	FG-A	FG%	3FG-A	3FG%	FT-A	FT%	0	D	R	PF	Α	TO	BLK	STL	PTS
UC RIVERSIDE	11/10/17		7	0-2	.000	0-2	.000	0-0	.000	0	0	0	2	0	0	0	0	0
CAL POLY	11/12/17		3	0-1	.000	0-0	.000	0-0	.000	0	0	0	0	0	0	0	0	0
WOFFORD	11/16/17		2	0-0	.000	0-0	.000	0-0	.000	0	0	0	1	0	0	0	0	0
VS WICHITA STATE	11/20/17		7	0-1	.000	0-1	.000	0-0	.000	0	0	0	2	1	0	0	0	0
VS VCU	11/21/17		9	0-1	.000	0-1	.000	0-0	.000	0	0	0	0	0	1	0	1	0
VS CHAMINADE	11/22/17		1	0-0	.000	0-0	.000	0-0	.000	0	0	0	1	0	1	0	0	0
CSUN	11/28/17		7	0-1	.000	0-1	.000	0-0	.000	0	1	1	1	0	0	0	0	0
SAINT MARY'S	12/2/17		4	0-0	.000	0-0	.000	0-0	.000	0	0	0	0	0	0	0	0	0
CENTRAL ARKANSAS	12/6/17		14	0-0	.000	0-0	.000	0-0	.000	0	1	1	1	1	0	0	0	0
AT SAN DIEGO STATE	12/9/17		DNP															
CSU FULLERTON	12/16/17		3	0-0	.000	0-0	.000	0-0	.000	0	0	0	0	0	0	0	0	0
AT SEATTLE	12/19/17		2	0-1	.000	0-1	.000	0-0	.000	0	0	0	0	0	0	0	0	0
PORTLAND STATE	12/21/17		9	0-0	.000	0-0	.000	0-0	.000	0	2	2	0	0	0	0	0	0

GAME HIGHS

P	0	Ш	V.	Ц	9

REBOUNDS

Season 2 vs Portland State, 12/21/17 Career Same

ASSISTS

Season 1, 2x, last vs Central Arkansas, 12/6/17

Career Same

BLOCKS

Season -- Career --

STEALS

Season 1, vs VCU, 11/21/17 Career Same

YEAR	GP-GS	MIN	AVG	FG-A	PCT	3FG-A	PCT	FT-A	PCT	REBS	AVG	PF	AST	TO	BLK	STL	PTS	AVG
2017-18	12-0	68	5.7	0-7	.000	0-6	.000	0-0	.000	4	0.3	8	2	2	0	1	0	0.0
TOTAL	12-0	68	5.7	0-7	.000	0-6	.000	0-0	.000	4	0.3	8	2	2	0	1	0	0.0


JULES ERVING

FR | Forward | 6-6 | 185 | Atlanta, Ga. | Holy Innocents' Episcopal Major: Undeclared

- Logged one rebound in his Cal debut against CSUN, notching one minute of action
- Has yet to see minutes in regular-season action
- One minute of action in exhibition over Providence
- Captain of his Holy Innocents Episcopal squad
- Averaged more than 16 points in 22 appearances as a senior, also logging 4.5 rebounds, 1.3 assists, and 1.3 blocks per game

BEAR BITES

 Son of NBA legend Julius Erving. Dr. J won three championships and four MVP awards as an ABA and NBA standout who was inducted into the 1993 Basketball Hall of Fame



2017-18 GAME-BY-GAME STATS

OPPONENT	DATE	GS	MIN	FG-A	FG%	3FG-A	3FG%	FT-A	FT%	0	D	R	PF	Α	TO	BLK	STL I	PTS
UC RIVERSIDE	11/10/17		DNP															_
CAL POLY	11/12/17		DNP															
WOFFORD	11/16/17		DNP															
WICHITA STATE	11/20/17		DNP															
VCU	11/21/17		DNP															
CHAMINADE	11/22/17		DNP															
CSUN	11/28/17		1	0-0	.000	0-0	.000	0-0	.000	0	1	1	0	0	0	0	0	0
SAINT MARY'S	12/2/17		DNP															
CENTRAL ARKANSAS	12/6/17		DNP															
AT SAN DIEGO STATE	12/9/17		DNP															
CSU FULLERTON	12/16/17		DNP															
AT SEATTLE	12/19/17		DNP															
PORTLAND STATE	12/21/17		DNP															

GA	ME HIGHS
POINTS Season Career	
REBOUNDS Season Career	1, vs CSUN, 11/28/17 Same
ASSISTS Season Career	Ī
BLOCKS Season Career	- -
STEALS Season Career	Ī

YEAR	GP-GS	MIN	AVG	FG-A	PCT	3FG-A	PCT	FT-A	PCT	REBS	AVG	PF	AST	TO	BLK	STL	PTS	AVG
2017-18	1-0	1	1.0	0-0	.000	0-0	.000	0-0	.000	1	1.0	0	0	0	0	0	0	0.0
TOTAL	1-0	1	1.0	0-0	.000	0-0	.000	0-0	.000	1	1.0	0	0	0	0	0	0	0.0

DON COLEMAN

JR | Guard | 6-3 | 193 | Augusta, Ga. | Lawson State CC Major: Undeclared

- Three 30-point games this season, and six 20-point games
- Has scored in double figures in all but one outing this year
- Career-best 6 assists at Seattle, alongside 16 points and 5 rebounds
- Scored 23 of his 26 points against CSU Fullerton after halftime
- Career-best 7 rebounds at San Diego State
- Turned in a career-high 35 points against No. 6 Wichita State
- Became the first Bear since Ryan Anderson to notch back-to-back 30-point games with 30 points

- against Cal Poly
- Scored 31 points in his second career start in the season opener vs. UC Riverside
- Game-high 20 points in exhibition win over Providence

BEAR BITES

- Finished as Butler High School's all-time leading scorer with more than 2,000 career points
- Born in Brooklyn, N.Y. and was named after New York Knicks' first-round pick Dontae' Jones



2017-18 GAME-BY-GAME STATS

OPPONENT	DATE	GS	MIN	FG-A	FG%	3FG-A	3FG%	FT-A	FT%	0	D	R	PF	Α	TO	BLK	STL	PTS
UC RIVERSIDE	11/10/17	*	39	9-28	.321	2-7	.286	11-19	.579	1	2	3	3	1	3	0	1	31
CAL POLY	11/12/17	*	36	8-13	.615	3-6	.500	11-14	.786	0	5	5	3	3	2	0	1	30
WOFFORD	11/16/17	*	35	5-9	.556	1-2	.500	5-6	.833	1	0	1	2	3	1	0	1	16
VS WICHITA STATE	11/20/17	*	37	12-25	.480	4-6	.667	7-8	.875	0	3	3	4	3	4	0	3	35
VS VCU	11/21/17	*	30	8-16	.500	1-4	.250	4-6	.667	0	1	1	1	0	3	0	3	21
VS CHAMINADE	11/22/17	*	32	3-13	.231	1-4	.250	4-5	.800	1	2	3	2	1	2	0	1	11
CSUN	11/28/17	*	35	6-11	.545	0-2	.000	3-4	.750	1	4	5	3	2	1	0	0	15
SAINT MARY'S	12/2/17	*	36	3-16	.188	0-3	.000	2-4	.500	0	1	1	4	4	0	0	0	8
CENTRAL ARKANSAS	12/6/17	*	35	4-14	.286	0-2	.000	12-13	.923	1	2	3	3	2	4	0	1	20
AT SAN DIEGO STATE	12/9/17	*	40	6-15	.400	0-1	.000	7-9	.778	0	7	7	4	5	4	0	3	19
CSU FULLERTON	12/16/17	*	43	5-23	.217	3-10	.300	13-16	.813	3	1	4	0	2	4	0	1	26
AT SEATTLE	12/19/17	*	38	5-11	.455	1-3	.333	5-7	.714	1	4	5	2	6	0	0	1	16
PORTLAND STATE	12/21/17	*	34	7-15	.467	0-2	.000	5-9	.556	3	0	3	2	0	6	0	2	19

GAME HIGHS

POINTS

Season 35, vs Wichita State, 11/20/17 Career Same

REBOUNDS

Season 7, vs San Diego State, 12/9/17 Career Same

ASSISTS

Season 6, at Seattle, 12/19/17 Career Same

BLOCKS

Season -- Career 1, vs Alcorn St., 12/3/16

STEALS

Season 3, 3x, last vs San Diego State,

12/9/17

Career Same

YEAR	GP-GS	MIN	AVG	FG-A	PCT	3FG-A	PCT	FT-A	PCT	REBS	AVG	PF	AST	TO	BLK	STL	PTS	AVG
2016-17	27-1	309	11.4	42-112	.375	4-20	.200	35-57	.614	41	1.5	44	15	28	1	4	123	4.6
2017-18	13-13	470	36.2	81-209	.388	16-52	.308	89-120	.742	44	3.4	33	32	34	0	18	267	20.5
TOTAL	40-14	779	19.5	123-321	.383	20-72	.278	124-177	.701	85	2.1	77	47	62	1	22	390	9.8

ROMAN DAVIS

SO | Forward | 6-7 | 204 | Carson, Calif. | Windward HS Major: Undeclared

- Turned in season-high point (3) and rebound (2) totals in four minutes of action against VCU
- Recorded his first collegiate assist against UC Riverside
- Two points and four rebounds in exhibition over Providence
- 15 appearances in his first season with the Golden Bears



2017-18 GAME-BY-GAME STATS

OPPONENT	DATE	GS	MIN	FG-A	FG%	3FG-A	3FG%	FT-A	FT%	0	D	R	PF	Α	T0	BLK	STL	PTS
UC RIVERSIDE	11/10/17		6	0-0	.000	0-0	.000	0-0	.000	0	1	1	0	1	0	0	0	0
CAL POLY	11/12/17		5	0-1	.000	0-0	.000	0-0	.000	0	1	1	1	0	0	0	0	0
WOFFORD	11/16/17		DNP															
VS WICHITA STATE	11/20/17		2	0-1	.000	0-0	.000	0-0	.000	0	0	0	0	0	0	0	0	0
VS VCU	11/21/17		4	1-2	.500	0-0	.000	1-2	.500	0	2	2	0	0	0	0	0	3
VS CHAMINADE	11/22/17		7	0-0	.000	0-0	.000	0-0	.000	1	0	1	0	1	1	0	0	0
CSUN	11/28/17		4	1-3	.333	0-0	.000	0-1	.000	1	1	2	1	0	1	0	0	2
SAINT MARY'S	12/2/17		DNP															
CENTRAL ARKANSAS	12/6/17		DNP															
AT SAN DIEGO STATE	12/9/17		DNP															
CSU FULLERTON	12/16/17		DNP															
AT SEATTLE	12/19/17		1	0-0	.000	0-0	.000	0-0	.000	0	1	1	0	0	0	0	0	0
PORTLAND STATE	12/21/17		DNP															

GAME HIGHS

POINTS

Season 3, vs VCU, 11/21/17 Career 4, vs UC Davis, 12/10/16

REBOUNDS

Season 2, 2x, last vs CSUN, 11/28/17 Career 3, vs Alcorn St., 12/3/16

ASSISTS

Season 1, 2x, last vs Chaminade, 11/22/17

Career

Same

BLOCKS

Season -- Career N/A

STEALS

Season – Career N/A

YEAR	GP-GS	MIN	AVG	FG-A	PCT	3FG-A	PCT	FT-A	PCT	REBS	AVG	PF	AST	TO	BLK	STL	PTS	AVG
2015-16	***RED	SHIRT YE	AR***															
2016-17	15-0	49	3.3	7-17	.412	0-1	.000	1-5	.200	11	0.7	8	0	2	0	0	15	1.0
2017-18	7-0	29	4.1	2-7	.286	0-0	.000	1-3	.333	8	1.1	2	2	2	0	0	5	0.7
TOTAL	22-0	78	3.5	9-24	.375	0-1	.000	2-8	.250	19	0.9	10	2	4	0	0	20	0.9

DEREK KING

SR | Guard | 6-3 | 198 | Shanghai, China | Foothill CC Major: Undeclared

- Made his season debut against CSUN, logging one minute of action
- Played one minute in exhibition over Providence
- Has appeared in one game for the Golden Bears, on Feb. 24 against Oregon State last season

BEAR BITES

- After graduation, would like to play basketball professionally in China or Taiwan
- Younger sister, Emily, attends Stanford



2017-18 GAME-BY-GAME STATS

OPPONENT	DATE	GS	MIN	FG-A	FG%	3FG-A	3FG%	FT-A	FT%	0	D	R	PF	Α	TO	BLK	STL	PTS
UC RIVERSIDE	11/10/17		DNP															
CAL POLY	11/12/17		DNP															
WOFFORD	11/16/17		DNP															
WICHITA STATE	11/20/17		DNP															
VCU	11/21/17		DNP															
CHAMINADE	11/22/17		DNP															
CSUN	11/28/17		1	0-0	.000	0-0	.000	0-0	.000	0	0	0	0	0	0	0	0	0
SAINT MARY'S	12/2/17		DNP															
CENTRAL ARKANSAS	12/6/17		DNP															
AT SAN DIEGO STATE	12/9/17		DNP															
CSU FULLERTON	12/16/17		DNP															
AT SEATTLE	12/19/17		DNP															
PORTLAND STATE	12/21/17		DNP															

GAME HIGHS	
POINTS	
Season	
Career	N/A
REBOUNDS	
Season	
Career	N/A
ASSISTS	
Season	-
Career	N/A
BLOCKS	
Season	
Career	N/A
STEALS	
Season	-
Career	N/A

YEAR	GP-GS	MIN	AVG	FG-A	PCT	3FG-A	PCT	FT-A	PCT	REBS	AVG	PF	AST	TO	BLK	STL	PTS	AVG
2016-17	1-0	1	1.0	0-1	.000	0-1	.000	0-0	.000	0	0.0	0	0	0	0	0	0	0.0
2017-18	1-0	1	1.0	0-0	.000	0-0	.000	0-0	.000	0	0.0	0	0	0	0	0	0	0.0
TOTAL	2-0	2	1.0	0-1	.000	0-1	.000	0-0	.000	0	0.0	0	0	0	0	0	0	0.0

NICK HAMILTON

SR | Guard | 6-3 | 201 | Inglewood, Calif. | Westchester HS Major: Double Major -- Legal Studies & Media Studies

- Career-high 4 assists and 5 rebounds against Portland State
- Went a perfect 7-7 from the floor in a career-high 16-point outing against Saint Mary's
- · Recorded a steal and a rebound vs. Cal Poly
- Earned his first career start against UC Riverside, tallying a career-high 2 rebounds
- Saw 24 minutes of action in exhibition over Providence
- Saw time in 12 games last season

CAREER HIGHLIGHTS

• 2017 NABC Honors Court member

BEAR BITES

• One older brother, Robert, played football at Oregon, while brother Christopher played football at Moorpark College



2017-18 GAME-BY-GAME STATS

OPPONENT	DATE	GS	MIN	FG-A	FG%	3FG-A	3FG%	FT-A	FT%	0	D	R	PF	Α	TO	BLK	STL	PTS
UC RIVERSIDE	11/10/17	*	11	0-0	.000	0-0	.000	0-0	.000	1	1	2	1	0	2	0	0	0
CAL POLY	11/12/17		8	0-1	.000	0-0	.000	0-0	.000	0	1	1	2	0	0	0	1	0
WOFFORD	11/16/17		10	2-2	1.000	0-0	.000	1-1	1.000	0	0	0	3	2	1	0	1	5
VS WICHITA STATE	11/20/17		5	0-0	.000	0-0	.000	0-0	.000	1	1	2	1	0	0	0	0	0
VS VCU	11/21/17		16	2-3	.667	0-0	.000	0-0	.000	3	1	4	3	0	0	0	1	4
VS CHAMINADE	11/22/17		21	0-3	.000	0-2	.000	0-0	.000	2	1	3	1	0	0	0	0	0
CSUN	11/28/17		14	0-2	.000	0-1	.000	3-4	.750	0	1	1	2	0	1	0	0	3
SAINT MARY'S	12/2/17		31	7-7	1.000	2-2	1.000	0-2	.000	1	2	3	3	2	0	0	0	16
CENTRAL ARKANSAS	12/6/17		15	1-3	.333	1-1	1.000	2-2	1.000	1	1	2	4	0	3	0	0	5
AT SAN DIEGO STATE	12/9/17	*	12	0-1	.000	0-0	.000	0-0	.000	0	0	0	1	1	1	0	0	0
CSU FULLERTON	12/16/17	*	27	0-1	.000	0-0	.000	2-2	1.000	0	1	1	1	2	0	0	0	2
AT SEATTLE	12/19/17	*	19	0-0	.000	0-0	.000	2-2	1.000	0	3	3	0	0	0	0	0	2
PORTLAND STATE	12/21/17	*	19	1-2	.500	0-0	.000	0-0	.000	3	2	5	4	4	2	0	1	2

GAME HIGHS

POINTS

Season 16, vs Saint Mary's, 12/2/17 Career Same

REBOUNDS

Season 5, vs Portland State, 12/21/17 Career Same

ASSISTS

Season 4, vs Portland State, 12/21/17 Career Same

BLOCKS

Season -- Career N/A

STEALS

Season 1, 4x, last vs Portland State, 12/21/17

Career 1, 5x, last vs Portland State,

12/21/17

YEAR	GP-GS	MIN	AVG	FG-A	PCT	3FG-A	PCT	FT-A	PCT	REBS	AVG	PF	AST	TO	BLK	STL	PTS	AVG
2014-15	5-0	10	2.0	1-4	.250	0-0	.000	0-0	.000	1	0.2	1	0	0	0	1	2	0.4
2015-16	***RED	SHIRT YE	AR***															
2016-17	12-0	36	3.0	1-6	.167	1-5	.200	1-2	.500	4	0.3	4	2	2	0	0	4	0.3
2017-18	13-5	208	16.0	13-25	.520	3-6	.500	10-13	.769	27	2.1	26	11	10	0	4	39	3.0
TOTAL	30-5	254	8.5	15-35	.429	4-11	.364	11-15	.733	32	1.1	31	13	12	0	5	45	1.5

KINGSLEY OKOROH

SR | Center | 7-1 | 267 | Derby, England | Westwind Prep (AZ) Major: Double Major -- Political Science & Legal Studies

- Currently third all-time among Cal's blocked shots leaders, behind David Kravish (1st, 226) and Michael Stweard (2nd, 207).
- Tied the school record for single-game blocks for the second time this season against Portland State
- Set a career-high 15 points against Cal Poly
- Became the 2nd player in Cal history to record 7 blocks in a game, tying the school record and setting a career high vs. UC Riverside; Also tallied a career-high 18 rebounds
- Triple-double (14 points, 10 rebounds, 10 blocks) in exhibition over Providence

- Cal's lone returning starter from last season, and one of 2 returning letterwinners
- Averaged 4.6 points and 5.5 rebounds last year
- Third among Cal's career blocked shots leaders (135 career blocks)

CAREER HIGHLIGHTS

- Kareem Abdul-Jabbar Center of the Year Watch List candidate
- 2017 Pac-12 All-Defensive Honorable Mention
- Cal's Single-Season Blocked Shots Leader (74 blocks, 2017)



2017-18 GAME-BY-GAME STATS

OPPONENT	DATE	GS	MIN	FG-A	FG%	3FG-A	3FG%	FT-A	FT%	0	D	R	PF	Α	TO	BLK	STL	PTS
UC RIVERSIDE	11/10/17	*	30	1-5	.200	0-0	.000	3-7	.429	5	13	18	4	0	2	7	0	5
CAL POLY	11/12/17	*	36	6-8	.750	0-0	.000	3-4	.750	1	1	2	1	0	2	1	0	15
WOFFORD	11/16/17	*	37	4-12	.333	0-0	.000	2-2	1.000	2	6	8	3	2	2	1	0	10
VS WICHITA STATE	11/20/17	*	21	0-3	.000	0-0	.000	2-2	1.000	2	2	4	5	1	1	1	0	2
VS VCU	11/21/17	*	26	3-7	.429	0-0	.000	0-0	.000	0	3	3	1	2	2	2	0	6
VS CHAMINADE	11/22/17	*	17	1-4	.250	0-0	.000	0-2	.000	1	2	3	1	1	2	2	0	2
CSUN	11/28/17		16	3-6	.500	0-0	.000	0-1	.000	1	3	4	1	0	2	6	1	6
SAINT MARY'S	12/2/17		9	2-3	.667	0-0	.000	0-0	.000	0	1	1	1	1	0	2	0	4
CENTRAL ARKANSAS	12/6/17		21	3-5	.600	0-0	.000	3-4	.750	2	1	3	3	0	1	3	1	9
AT SAN DIEGO STATE	12/9/17		33	4-10	.400	0-0	.000	1-2	.500	6	4	10	4	1	4	0	2	9
CSU FULLERTON	12/16/17		23	4-6	.667	0-0	.000	0-0	.000	3	5	8	5	0	0	1	0	8
AT SEATTLE	12/19/17		24	3-9	.333	0-0	.000	1-1	1.000	2	3	5	2	2	1	3	0	7
PORTLAND STATE	12/21/17		27	3-5	.600	0-0	.000	1-2	.500	2	4	6	3	0	2	7	1	7

GAME HIGHS

POINTS

Season 15, vs Cal Poly, 11/12/17 Career Same

REBOUNDS

Season 18, vs UC Riverside, 11/10/17 Career Same

ASSISTS

Season 2, 3x, last at Seattle, 12/19/17 Career 4, vs La Tech, 11/30/16

BLOCKS Season

7, 2x, last vs Portland State,

12/21/17

Career Same

STEALS

Season 2, vs San Diego State, 12/9/17 Career 2, 2x, last vs San Diego State,

12/9/17

YEAR	GP-GS	MIN	AVG	FG-A	PCT	3FG-A	PCT	FT-A	PCT	REBS	AVG	PF	AST	TO	BLK	STL	PTS	AVG
2014-15	30-3	394	13.1	24-52	.462	0-0	.000	12-23	.522	66	2.2	59	8	21	28	8	60	2.0
2015-16	31-17	335	10.8	20-33	.606	0-0	.000	6-17	.353	59	1.9	61	6	19	33	4	46	1.5
2016-17	34-24	722	21.2	64-127	.504	0-0	.000	30-56	.536	188	5.5	88	31	42	74	12	158	4.6
2017-18	13-6	320	24.6	37-83	.446	0-0	.000	16-27	.593	75	5.8	34	10	21	36	5	90	6.9
TOTAL	108-50	1771	16.4	145-295	.492	0-0	.000	64-123	.520	388	3.6	242	55	103	171	29	354	3.3

MARCUS LEE

SR | Forward | 6-11 | 225 | Antioch, Calif. | Kentucky Major: Social Welfare

- · Four double-doubles this season
- Poured in a career-best 24 points vs. Saint Mary's
- Recorded four blocks against CSUN, one shy of his career high
- Tallied a career-high 5 assists on top of a double-double effort vs. Wofford
- 21 points and a double-double (11 rebounds) against Cal Poly
- 8 points and 10 rebounds in his Golden Bear debut against UC Riverside

CAREER HIGHLIGHTS

• 2x SEC Community Service Team member

- Represented the SEC at the 2016 NCAA Leadership Forum
- 2x SEC Academic Honor Roll member

BEAR BITES

- Also an exceptional volleyball player at Deer Valley High School, where he led the squad to a sectional title
- Aspires to become a two-sport Olympian in Volleyball and Basketball
- Cal's Pac-12 SAAC representative, partnering with 23 Pac-12 student-athletes to change the views on equality empowerment
- Conversational in sign language and beginner in both Spanish and Swahili foreign languages



2017-18 GAME-BY-GAME STATS

OPPONENT	DATE	GS	MIN	FG-A	FG%	3FG-A	3FG%	FT-A	FT%	0	D	R	PF	Α	TO	BLK	STL	PTS
UC RIVERSIDE	11/10/17	*	36	3-5	.600	0-0	.000	2-5	.400	4	6	10	4	2	2	2	0	8
CAL POLY	11/12/17	*	39	8-13	.615	0-0	.000	5-6	.833	7	4	11	1	3	4	2	1	21
WOFFORD	11/16/17	*	25	6-9	.667	0-0	.000	5-7	.714	6	5	11	3	5	7	2	0	17
VS WICHITA STATE	11/20/17	*	11	1-1	1.000	0-0	.000	0-0	.000	2	3	5	5	0	0	3	0	2
VS VCU	11/21/17	*	29	5-12	.417	0-0	.000	1-2	.500	3	9	12	2	0	6	3	0	11
VS CHAMINADE	11/22/17	*	14	1-5	.200	0-0	.000	2-4	.500	4	2	6	5	0	1	1	1	4
CSUN	11/28/17	*	23	5-10	.500	0-0	.000	4-5	.800	2	5	7	3	3	2	4	0	14
SAINT MARY'S	12/2/17	*	34	10-14	.714	0-0	.000	3-3	1.000	2	4	6	4	3	3	2	1	23
CENTRAL ARKANSAS	12/6/17	*	21	4-9	.444	0-0	.000	3-5	.600	3	2	5	4	0	6	4	0	11
AT SAN DIEGO STATE	12/9/17	*	25	3-4	.750	0-0	.000	0-0	.000	0	3	3	5	2	2	1	1	6
CSU FULLERTON	12/16/17	*	44	6-10	.600	0-0	.000	7-10	.700	5	7	12	5	2	2	3	1	19
AT SEATTLE	12/19/17	*	22	3-6	.500	0-0	.000	1-2	.500	1	4	5	4	0	2	3	1	7
PORTLAND STATE	12/21/17	*	25	5-8	.625	0-0	.000	5-6	.833	3	6	9	3	0	1	0	0	15

GAME HIGHS

POINTS

Season 23, vs Saint Mary's, 12/2/17 Career Same

REBOUNDS

Season 12, 2x, last vs CSU Fullerton, 12/16/17

12/16/17

Career 13, at South Carolina, 2/13/16

ASSISTS

Season 5, vs Wofford, 11/16/17 Career Same

BLOCKS

Season 4, 2x, last vs Central Arkansas,

12/6/17

Career 5, 2x, last vs. ASU, 12/12/15

STEALS

Season 1, 6x, last at Seattle, 12/19/17 Career 2, 2x, last vs Stony Brook, 3/17/16

CAREER STATS (AT CAL)

YEAR	GP-GS	MIN	AVG	FG-A	PCT	3FG-A	PCT	FT-A	РСТ	RÉBS	AVG	PF	AST	TO	BLK	STL	PTS	AVG
2017-18	13-13	348	26.8	60-106	.566	0-0	.000	38-55	.691	102	7.8	48	20	38	30	6	158	12.2
TOTAL	13-13	348	26.8	60-106	.566	0-0	.000	38-55	.691	102	7.8	48	20	38	30	6	158	12.2

DESCHON WINSTON


FR | Guard | 6-2 | 175 | Lake Balboa, Calif. | Birmingham HS Major: Undeclared

- Career-high 10 point outing against Portland State
- · Recorded his first career steal against Cal Poly
- Earned his first career start in the season opener vs. UC Riverside, tallying 5 points and 1 rebound
- Seven points and three assists in exhibition over Providence
- Led Birmingham High School to its first-ever City Section Open Division Championship, scoring 19 points in the title game to down 13-time champion Westchester
- Put up 43 points against Cal teammate Juhwan

Harris-Dyson's Heritage Christian team on a 17-22 mark from the floor

BEAR BITES

• Was a child actor and model, acting in shows such as ER and modeling for Gerber



2017-18 GAME-BY-GAME STATS

OPPONENT	DATE	GS	MIN	FG-A	FG%	3FG-A	3FG%	FT-A	FT%	0	D	R	PF	Α	TO	BLK	STL	PTS
UC RIVERSIDE	11/10/17	*	17	2-7	.286	1-3	.333	0-0	.000	1	0	1	1	0	0	0	0	5
CAL POLY	11/12/17	*	11	0-1	.000	0-0	.000	0-0	.000	0	0	0	0	0	2	0	1	0
WOFFORD	11/16/17		7	0-2	.000	0-0	.000	0-0	.000	1	1	2	0	0	0	0	1	0
VS WICHITA STATE	11/20/17		3	0-0	.000	0-0	.000	0-0	.000	0	0	0	0	1	2	0	0	0
VS VCU	11/21/17		9	0-3	.000	0-1	.000	0-0	.000	1	0	1	1	0	1	0	2	0
VS CHAMINADE	11/22/17		9	2-3	.667	1-1	1.000	0-0	.000	0	2	2	2	0	1	0	0	5
CSUN	11/28/17		7	1-1	1.000	0-0	.000	0-0	.000	0	0	0	1	0	0	0	0	2
SAINT MARY'S	12/2/17		2	0-0	.000	0-0	.000	0-0	.000	0	0	0	0	0	0	0	0	0
CENTRAL ARKANSAS	12/6/17		5	0-3	.000	0-2	.000	0-0	.000	0	1	1	1	0	1	0	0	0
AT SAN DIEGO STATE	12/9/17		6	0-1	.000	0-1	.000	0-0	.000	0	0	0	0	0	0	0	0	0
CSU FULLERTON	12/16/17		2	0-1	.000	0-1	.000	2-2	1.000	0	0	0	0	0	0	0	0	2
AT SEATTLE	12/19/17		2	0-2	.000	0-0	.000	3-4	.750	0	1	1	0	0	0	0	0	3
PORTLAND STATE	12/21/17		14	4-6	.667	0-2	.000	2-3	.667	0	1	1	2	0	5	0	0	10

GAME HIGHS

POINTS

Season 10, vs Portland State, 12/21/17 Career Same

REBOUNDS

Season 2, 2x, last vs Chaminade,

11/22/17 Same

ASSISTS

Career

Season 1, vs Wichita State, 11/20/17 Career Same

BLOCKS

Season -- Career --

STEALS

Season 2, vs VCU, 11/21/17 Career Same

YEAR	GP-GS	MIN	AVG	FG-A	PCT	3FG-A	PCT	FT-A	PCT	REBS	AVG	PF	AST	TO	BLK	STL	PTS	AVG
2017-18	13-2	94	7.2	9-30	.300	2-11	.182	7-9	.778	9	0.7	8	1	12	0	4	27	2.1
TOTAL	13-2	94	7.2	9-30	.300	2-11	.182	7-9	.778	9	0.7	8	1	12	0	4	27	2.1

GRANT ANTICEVICH

FR | Forward | 6-8 | 217 | Sydney, Australia | Newington College Major: Undeclared -- Intended Psychology

- Season-high 4 rebounds against CSUN
- First points as a Golden Bear came against Cal Poly
- \bullet Cal debut came against UC Riverside, tallying 2 boards and 1 steal
- Eight points, tied for highest among newcomers, in exhibition over Providence, including 4-4

HIGH SCHOOL

- Graduated from high school in December 2016 before joining the Bears this summer
- Two-time all-conference selection as a junior and senior after leading Newington to back-to-back conference and state championships in 2015 and 2016

BEAR BITES

- Can play the guitar, violin and percussion instruments
- · Also played tennis and rugby



2017-18 GAME-BY-GAME STATS

OPPONENT	DATE	GS	MIN	FG-A	FG%	3FG-A	3FG%	FT-A	FT%	0	D	R	PF	Α	TO	BLK	STL	PTS
UC RIVERSIDE	11/10/17		6	0-1	.000	0-1	.000	0-0	.000	0	2	2	0	0	0	0	1	0
CAL POLY	11/12/17		3	1-1	1.000	0-0	.000	0-0	.000	0	0	0	1	0	1	0	0	2
WOFFORD	11/16/17		13	2-3	.667	0-0	.000	0-0	.000	0	1	1	2	0	3	0	0	4
VS WICHITA STATE	11/20/17		24	1-4	.250	0-2	.000	2-2	1.000	1	2	3	4	1	1	0	0	4
VS VCU	11/21/17		16	0-1	.000	0-1	.000	0-0	.000	0	3	3	1	2	0	1	1	0
VS CHAMINADE	11/22/17		26	3-6	.500	1-3	.333	0-0	.000	0	3	3	2	0	1	1	0	7
CSUN	11/28/17		8	0-0	.000	0-0	.000	2-2	1.000	1	3	4	0	0	1	0	0	2
SAINT MARY'S	12/2/17		2	0-0	.000	0-0	.000	0-0	.000	0	0	0	0	0	0	0	0	0
CENTRAL ARKANSAS	12/6/17		4	1-2	.500	0-0	.000	0-0	.000	0	0	0	1	0	0	0	0	2
AT SAN DIEGO STATE	12/9/17		15	0-2	.000	0-2	.000	3-4	.750	0	4	4	0	0	0	0	0	3
CSU FULLERTON	12/16/17		4	0-1	.000	0-0	.000	0-0	.000	0	1	1	0	0	1	0	0	0
AT SEATTLE	12/19/17		2	0-0	.000	0-0	.000	0-0	.000	0	0	0	0	0	0	0	0	0
PORTLAND STATE	12/21/17		5	0-1	.000	0-1	.000	1-2	.500	1	2	3	1	0	0	0	0	1

GAME HIGHS

P	n	ī	N	Т	S
ш	v	Ц	ш	ш	v

Season 7, vs Chaminade, 11/22/17 Career Same

REBOUNDS

Season 4, 2x, last vs San Diego State, 12/9/17

12/9/17 Same

Career

ASSISTS

Season 2, vs VCU, 11/21/17 Career Same

BLOCKS

Season 1, 2x, last vs Chaminade,

11/22/17

Career Same

STEALS

Season 1, 2x, last vs VCU, 11/21/17 Career Same

YEAR	GP-GS	MIN	AVG	FG-A	PCT	3FG-A	PCT	FT-A	PCT	REBS	AVG	PF	AST	TO	BLK	STL	PTS	AVG
2017-18	13-0	128	9.8	8-22	.364	1-10	.100	8-10	.800	24	1.8	12	3	8	2	2	25	1.9
TOTAL	13-0	128	9.8	8-22	.364	1-10	.100	8-10	.800	24	1.8	12	3	8	2	2	25	1.9

COLE WELLE

SR | Forward | 6-8 | 230 | Aptos, Calif. | Aptos HS Major: Integrative Biology

- Returned for the first time this season against CSU Fullerton, logging one rebound in 2 minutes of action.
- Missed 10 games with a broken right thumb, an injury suffered while rebounding in practice
- Surprised with a scholarship by Wyking Jones this season after three years as a walk-on for the Rears
- Saw time in 12 games, averaging 1.8 points and 1.6 rebounds as a junior

BEAR BITES

- Grandfather, James Black, played for Pete Newell on the 1959 NCAA Championship Team at Cal
- Father, Thomas, was a Division II All-American basketball player at the University of Alaska-Fairbanks



2017-18 GAME-BY-GAME STATS

OPPONENT	DATE	GS	MIN	FG-A	FG%	3FG-A	3FG%	FT-A	FT%	0	D	R	PF	Α	TO	BLK	STL P	TS
UC RIVERSIDE	11/10/17		DNP															
CAL POLY	11/12/17		DNP															
WOFFORD	11/16/17		DNP															
WICHITA STATE	11/20/17		DNP															
VCU	11/21/17		DNP															
CHAMINADE	11/22/17		DNP															
CSUN	11/28/17		DNP															
SAINT MARY'S	12/2/17		DNP															
CENTRAL ARKANSAS	12/6/17		DNP															
AT SAN DIEGO STATE	12/9/17		DNP															
CSU FULLERTON	12/16/17		2	0-0	.000	0-0	.000	0-0	.000	0	0	0	1	0	1	0	0	0
AT SEATTLE	12/19/17		4	0-2	.000	0-0	.000	3-4	.750	1	1	2	1	0	0	0	1	3
PORTLAND STATE	12/21/17		2	0-1	.000	0-0	.000	0-0	.000	1	0	1	2	0	0	0	0	0

GAME HIGHS

POINTS

Season 3, at Seattle, 12/19/17 Career 10, vs UC Davis, 12/10/16

REBOUNDS

Season 2, at Seattle, 12/19/17 Career 7, vs CSU Bakersfield, 3/14/17

ASSISTS

Season -- Career --

BLOCKS

Season -- Career 1, vs Cal Poly, 12/17/16

STEALS

Season 1, at Seattle, 12/19/17 Career 1, 4x, last at Seattle, 12/19/17

YEAR	GP-GS	MIN	AVG	FG-A	PCT	3FG-A	PCT	FT-A	PCT	REBS	AVG	PF	AST	TO	BLK	STL	PTS	AVG
2014-15	6-0	11	1.8	1-6	.167	0-0	.000	0-0	.000	4	0.7	2	0	0	0	1	2	0.3
2015-16	5-0	13	2.6	1-3	.333	0-0	.000	1-6	.167	3	0.6	1	0	0	0	1	3	0.6
2016-17	12-0	50	4.2	11-20	.550	0-2	.000	0-3	.000	19	1.6	9	0	0	1	1	22	1.8
2017-18	3-0	8	2.7	0-3	.000	0-0	.000	3-4	.750	3	1.0	4	0	1	0	1	3	1.0
TOTAL	26-0	82	3.2	13-32	.406	0-2	.000	4-13	.308	29	1.1	16	0	1	1	4	30	1.2

2017-18 OVERALL STATISTICS

RECORD:	OVERALL	HOME	AWAY	NEUTRAL
ALL GAMES	6-7	4-4	2-0	0-3
CONFERENCE	0-0	0-0	0-0	0-0
NON-CONFERENCE	6-7	4-4	2-0	0-3

					Total		3-Poir	nt	F-Thro	W		Rebou	ınds									
##	Player	gp-gs	min	avg	fg-fga	fg%	3fg-fga	3fg%	ft-fta	ft%	off	def	tot	avg	pf	dq	а	to	blk	stl	pts	avg
14	Coleman, Don	13-13	470	36.2	81-209	.388	16-52	.308	89-120	.742	12	32	44	3.4	33	0	32	34	0	18	267	20.5
1	McNeill, Darius	13-11	393	30.2	62-123	.504	28-61	.459	22-30	.733	4	38	42	3.2	29	0	34	29	2	15	174	13.4
24	Lee, Marcus	13-13	348	26.8	60-106	.566	0-0	.000	38-55	.691	42	60	102	7.8	48	4	20	38	30	6	158	12.2
10	Sueing, Justice	13-12	387	29.8	48-103	.466	12-33	.364	42-58	.724	14	51	65	5.0	33	0	16	27	8	23	150	11.5
22	Okoroh, Kingsley	13-6	320	24.6	37-83	.446	0-0	.000	16-27	.593	27	48	75	5.8	34	2	10	21	36	5	90	6.9
2	Harris-Dyson, Juhwan	11-3	169	15.4	17-32	.531	0-3	.000	16-24	.667	18	17	35	3.2	18	0	9	15	3	8	50	4.5
21	Hamilton, Nick	13-5	208	16.0	13-25	.520	3-6	.500	10-13	.769	12	15	27	2.1	26	0	11	10	0	4	39	3.0
25	Winston, Deschon	13-2	94	7.2	9-30	.300	2-11	.182	7-9	.778	3	6	9	0.7	8	0	1	12	0	4	27	2.1
34	Anticevich, Grant	13-0	128	9.8	8-22	.364	1-10	.100	8-10	.800	3	21	24	1.8	12	0	3	8	2	2	25	1.9
42	Welle, Cole	3-0	8	2.7	0-3	.000	0-0	.000	3-4	.750	2	1	3	1.0	4	0	0	1	0	1	3	1.0
15	Davis, Roman	7-0	29	4.1	2-7	.286	0-0	.000	1-3	.333	2	6	8	1.1	2	0	2	2	0	0	5	0.7
12	McCullough, Austin	12-0	68	5.7	0-7	.000	0-6	.000	0-0	.000	0	4	4	0.3	8	0	2	2	0	1	0	0.0
0	Orender, Jacob	1-0	1	1.0	0-0	.000	0-0	.000	0-0	.000	0	0	0	0.0	1	0	0	0	0	0	0	0.0
20	King, Derek	1-0	1	1.0	0-0	.000	0-0	.000	0-0	.000	0	0	0	0.0	0	0	0	0	0	0	0	0.0
13	Erving, Jules	1-0	1	1.0	0-0	.000	0-0	.000	0-0	.000	0	1	1	1.0	0	0	0	0	0	0	0	0.0
	Team										24	19	43					5				
	Total	0	2625		337-750	.449	62-182	.341	252-353	.714	163	319	482	0.0	256	6	140	204	81	87	988	0.0
	Opponents	0	2625		365-805	.453	124-326	.380	187-253	.739	141	298	439	0.0	292	-	214	177	46	82	1041	0.0

TEAM STATISTICS	CAL	OPP
SCORING	988	1041
Points per game	76.0	80.1
Scoring margin	-4.1	-
FIELD GOALS-ATT	337-750	365-805
Field goal pct	.449	.453
3 POINT FG-ATT	62-182	124-326
3-point FG pct	.341	.380
3-pt FG made per game	4.8	9.5
FREE THROWS-ATT	252-353	187-253
Free throw pct	.714	.739
F-Throws made per game	19.4	14.4
REBOUNDS	482	439
Rebounds per game	37.1	33.8
Rebounding margin	+3.3	-
ASSISTS	140	214
Assists per game	10.8	16.5
TURNOVERS	204	177
Turnovers per game	15.7	13.6
Turnover margin	-2.1	-
Assist/turnover ratio	0.7	1.2
STEALS	87	82
Steals per game	6.7	6.3
BLOCKS	81	46
Blocks per game	6.2	3.5
ATTENDANCE	54758	20799
Home games-Avg/Game	8-6845	2-6900
Neutral site-Avg/Game	-	3-2333

Date	Opponent		Score	Att.
11/10/17	UC RIVERSIDE	L	66-74	7083
11/12/17	CAL POLY	W	85-82	6405
11/16/17	WOFFORD	W	79-65	6102
11/20/17	vs WICHITA STATE	L	82-92	2200
11/21/17	vs VCU	L	69-83	2400
11/22/17	vs CHAMINADE	L	72-96	2400
11/28/17	CSUN	W	83-63	6177
12/2/17	SAINT MARY'S	L	63-74	7831
12/6/17	CENTRAL ARKANSAS	L	69-96	7813
12/9/17	at SAN DIEGO STATE	W	63-62	11381
12/16/17	CSU FULLERTON	Wot	95-89	6758
12/19/17	at Seattle University	W	81-59	2418
12/21/17	PORTLAND ST.	L	81-106	6589

^{* -} Conference game

2017-18 RESULTS

RECORD:	OVERALL	HOME	AWAY	NEUTRAL
ALL GAMES	6-7	4-4	2-0	0-3
CONFERENCE	0-0	0-0	0-0	0-0
NON-CONFERENCE	6-7	4-4	2-0	0-3

Date	Opponent		Score		Att.	High Points	High Rebounds
11/10/17	UC RIVERSIDE		66-74	L	7083	(31)Coleman, Don	(18)Okoroh, Kingsley
11/12/17	CAL POLY	W	85-82		6405	(30)Coleman, Don	(11)Lee, Marcus
11/16/17	WOFFORD	W	79-65		6102	(17)McNeill, Darius	(11)Lee, Marcus
						(17)Lee, Marcus	
11/20/17	vs WICHITA STATE		82-92	L	2200	(35)Coleman, Don	(6)Sueing, Justice
11/21/17	vs VCU		69-83	L	2400	(21)Coleman, Don	(12)Lee, Marcus
11/22/17	vs CHAMINADE		72-96	L	2400	(23)Sueing, Justice	(7)Sueing, Justice
11/28/17	CSUN	W	83-63		6177	(22)McNeill, Darius	(7)Lee, Marcus
12/2/17	SAINT MARY'S		63-74	L	7831	(23)Lee, Marcus	(6)Lee, Marcus
12/6/17	CENTRAL ARKANSAS		69-96	L	7813	(20)Coleman, Don	(9)Harris-Dyson, Juhwan
12/9/17	at SAN DIEGO STATE	W	63-62		11381	(19)Coleman, Don	(10)Okoroh, Kingsley
12/16/17	CSU FULLERTON	Wot	95-89		6758	(30)McNeill, Darius	(12)Lee, Marcus
12/19/17	at Seattle University	W	81-59		2418	(20)McNeill, Darius	(6)Sueing, Justice
							(6)Harris-Dyson, Juhwan
12/21/17	PORTLAND ST.		81-106	L	6589	(19)Coleman, Don	(9)Lee, Marcus

^{* -} Conference game

Attendance Summary	Games	Attend	Avg/Game
Home	8	54758	6845
Away	2	13799	6900
Neutral	3	7000	2333
Total	13	75557	5812

CAL GAME-BY-GAME

TEAM STATISTICS

				Total		3-Point	ers	Free thr	ows		Rebou	nds								
Opponent	Date	Score		fg-fga	pct	3fg-fga	pct	ft-fta	pct	off	def	tot	avg	pf	а	t/o	blk	stl	pts	avg
UC RIVERSIDE	11/10/17	66-74	L	19-62	.306	4-16	.250	24-39	.615	14	32	46	46.0	21	7	11	9	5	66	66.0
CAL POLY	11/12/17	85-82	W	28-50	.560	4-11	.364	25-33	.758	12	19	31	38.5	14	14	16	5	5	85	75.5
WOFFORD	11/16/17	79-65	W	29-53	.547	5-10	.500	16-20	.800	14	23	37	38.0	18	16	19	3	6	79	76.7
vs WICHITA STATE	11/20/17	82-92	L	26-62	.419	10-19	.526	20-23	.870	13	24	37	37.8	28	12	19	7	6	82	78.0
vs VCU	11/21/17	69-83	L	26-60	.433	4-15	.267	13-20	.650	10	24	34	37.0	15	9	18	6	12	69	76.2
vs CHAMINADE	11/22/17	72-96	L	28-66	.424	5-18	.278	11-23	.478	15	21	36	36.8	20	6	12	5	7	72	75.5
CSUN	11/28/17	83-63	W	30-58	.517	6-14	.429	17-24	.708	10	30	40	37.3	20	14	11	11	3	83	76.6
SAINT MARY'S	12/2/17	63-74	L	26-53	.491	5-14	.357	6-11	.545	7	19	26	35.9	16	15	12	6	3	63	74.9
CENTRAL ARKANSAS	12/6/17	69-96	L	21-55	.382	3-13	.231	24-29	.828	14	23	37	36.0	24	7	22	8	2	69	74.2
at SAN DIEGO STATE	12/9/17	63-62	W	22-49	.449	4-11	.364	15-19	.789	8	25	33	35.7	21	10	17	2	11	63	73.1
CSU FULLERTON	12/16/17	95-89	Wot	28-64	.438	7-19	.368	32-42	.762	16	26	42	36.3	22	15	15	5	10	95	75.1
at Seattle University	12/19/17	81-59	W	29-62	.468	5-14	.357	18-27	.667	13	26	39	36.5	16	9	6	6	9	81	75.6
PORTLAND ST.	12/21/17	81-106	L	25-56	.446	0-8	.000	31-43	.721	17	27	44	37.1	21	6	26	8	8	81	76.0
California		988		337-750	.449	62-182	.341	252-353	.714	163	319	482	37.1	256	140	204	81	87	988	76.0
Opponents		1041		365-805	.453	124-326	.380	187-253	.739	141	298	439	33.8	292	214	177	46	82	1041	80.1

Games played: 13 Points/game: 76.0 FG Pct: 44.9 3FG Pct: 34.1 FT Pct: 71.4 Rebounds/game: 37.1 Assists/game: 10.8 Turnovers/game: 15.7 Assist/turnover ratio: 0.7 Steals/game: 6.7 Blocks/game: 6.2

OPPONENT GAME-BY-GAME

OPPONENT STATISTICS

				Total		3-Point	ers	Free th	rows		Rebou	nds								
Opponent	Date	Score		fg-fga	pct	3fg-fga	pct	ft-fta	pct	off	def	tot	avg	pf	а	t/o	blk	stl	pts	avg
UC RIVERSIDE	11/10/17	66-74	L	28-70	.400	6-19	.316	12-24	.500	16	36	52	52.0	29	17	13	2	5	74	74.0
CAL POLY	11/12/17	85-82	W	30-58	.517	16-28	.571	6-6	1.000	7	11	18	35.0	26	19	14	1	6	82	78.0
WOFFORD	11/16/17	79-65	W	22-46	.478	11-25	.440	10-15	.667	2	12	14	28.0	22	18	16	2	4	65	73.7
vs WICHITA STATE	11/20/17	82-92	L	30-73	.411	6-25	.240	26-35	.743	24	24	48	33.0	19	13	13	5	11	92	78.2
vs VCU	11/21/17	69-83	L	31-62	.500	12-29	.414	9-13	.692	10	29	39	34.2	20	14	18	6	7	83	79.2
vs CHAMINADE	11/22/17	72-96	L	35-63	.556	14-25	.560	12-20	.600	11	31	42	35.5	17	22	11	1	8	96	82.0
CSUN	11/28/17	83-63	W	25-67	.373	5-17	.294	8-11	.727	11	22	33	35.1	20	12	11	2	3	63	79.3
SAINT MARY'S	12/2/17	63-74	L	25-51	.490	6-19	.316	18-21	.857	7	23	30	34.5	17	12	9	3	4	74	78.6
CENTRAL ARKANSAS	12/6/17	69-96	L	31-63	.492	12-24	.500	22-24	.917	11	23	34	34.4	24	20	13	4	6	96	80.6
at SAN DIEGO STATE	12/9/17	63-62	W	20-49	.408	6-28	.214	16-19	.842	4	20	24	33.4	19	15	14	3	6	62	78.7
CSU FULLERTON	12/16/17	95-89	Wot	29-60	.483	12-24	.500	19-25	.760	9	26	35	33.5	28	14	19	4	6	89	79.6
at Seattle University	12/19/17	81-59	W	22-66	.333	7-32	.219	8-13	.615	15	23	38	33.9	23	12	16	4	4	59	77.9
PORTLAND ST.	12/21/17	81-106	L	37-77	.481	11-31	.355	21-27	.778	14	18	32	33.8	28	26	10	9	12	106	80.1
Opponents		1041		365-805	.453	124-326	.380	187-253	.739	141	298	439	33.8	292	214	177	46	82	1041	80.1
California		988		337-750	.449	62-182	.341	252-353	.714	163	319	482	37.1	256	140	204	81	87	988	76.0

Games played: 13 Points/game: 80.1 FG Pct: 45.3 3FG Pct: 38.0 FT Pct: 73.9 Rebounds/game: 33.8 Assists/game: 16.5 Turnovers/game: 13.6 Assist/turnover ratio: 1.2 Steals/game: 6.3 Blocks/game: 3.5

2017-18 SPECIALTY STATS COMPARISON

OPPONENT	PAINT PTS	PTS OFF TO	SECOND CHANCE PTS	FAST BREAK PTS	BENCH PTS
UC Riverside	30/36	12/18	15/11	2/10	17/19
Cal Poly	42/24	20/17	22/14	6/11	7/32
Maui Inv: Wofford	42/8	23/17	15/0	6/7	11/8
Maui Inv: Wichita St.	26/46	22/29	14/28	8/11	7/30
Maui Inv: VCU	40/34	22/16	13/7	10/29	10/23
Maui Inv: Chaminade	36/36	13/9	15/14	4/6	31/14
CSUN	42/32	10/9	14/5	16/11	15/10
Saint Mary's (CA)	40/34	13/17	11/6	2/2	20/7
Central Arkansas	28/16	9/35	15/18	7/9	16/28
at San Diego State	30/24	19/13	8/4	4/5	16/24
CSU Fullerton	36/28	21/20	24/9	11/8	10/22
at Seattle	38/26	14/5	11/17	10/2	19/18
Portland State	46/44	15/40	17/14	12/26	26/30
at Stanford					
USC					
UCLA					
at Washington					
at Washington State					
Arizona					
Arizona State					
at UCLA					
at USC					
Oregon					
Oregon State					
at Colorado					
at Utah					
Stanford					
Washington State					
Washington					
at Arizona State					
at Arizona					
SEASON AVERAGE	36.6/29.8	16.1/19.2	14.8/11.4	7.7/10.4	14.5/21.7

2017-18 TEAM HIGH/LOW

CALIFORNIA HIGH	CALIFORNIA LOW	CATEGORY	OPPONENT LOW	OPPONENT HIGH
95, vs CSU Fullerton, 12/16/17	63, at San Diego State, 12/9/17 63, vs Saint Mary's, 12/2/17	Points	59, Seattle, 12/19/17	106, Portland State, 12/21/17
47, at Seattle, 12/19/17	21, vs UC Riverside, 11/10/17	Points in a Half	28, Seattle, 12/19/17 28, VCU, 11/21/17 28, Wofford, 11/16/17	56, Chaminade, 11/22/17
15, vs CSU Fullerton, 12/16/17	15, vs CSU Fullerton, 12/16/17	Points in OT	9, CSU Fullerton, 12/16/17	9, CSU Fullerton, 12/16/17
30, vs CSUN, 11/28/17	19, vs UC Riverside, 11/10/17	FG Made	20, San Diego State, 12/9/17	37, Portland State, 12/21/17
66, vs Chaminade, 11/22/17	49, at San Diego State, 12/9/17	FG Attempts	46, Wofford, 11/16/17	77, Portland State, 12/21/17
56.0 (28-50), vs Cal Poly, 11/12/17	30.6 (19-62), vs UC Riverside, 11/10/17	FG Percentage	33.3 (22-66), Seattle, 12/19/17	55.6 (35-63), Chaminade, 11/22/17
10, vs Wichita State, 11/20/17	0, vs Portland State, 12/21/17	3-pt FG Made	5, CSUN, 11/28/17	16, Cal Poly, 11/12/17
19, vs CSU Fullerton, 12/16/17 19, vs Wichita State, 11/20/17	8, vs Portland State, 12/21/17	3-pt FG Attempts	17, CSUN, 11/28/17	32, Seattle, 12/19/17
52.6 (10-19), vs Wichita State, 11/20/17	0 (0-8), vs Portland State, 12/21/17	3-pt FG Pct	21.4 (6-28), San Diego State, 12/9/17	57.1 (16-28), Cal Poly, 11/12/17
32, vs CSU Fullerton, 12/16/17	6, vs Saint Mary's, 12/2/17	Free Throws Made	6, Cal Poly, 11/12/17	26, Wichita State, 11/20/17
43, vs Portland State, 12/21/17	11, vs Saint Mary's, 12/2/17	FT Attempts	6, Cal Poly, 11/12/17	35, Wichita State, 11/20/17
87.0 (20-23), vs Wichita State, 11/20/17	47.8 (11-23), vs Chaminade, 11/22/17	FT Percentage	50.0 (12-24), UC Riverside, 11/10/17	1.000 (6-6), Cal Poly, 11/12/17
46, vs UC Riverside, 11/10/17	26, vs Saint Mary's, 12/2/17	Rebounds	14, Wofford, 11/16/17	52, UC Riverside, 11/10/17
16, vs Wofford, 11/16/17	6, vs Chaminade, 11/22/17 6, vs Portland State, 12/21/17	Assists	12, Seattle, 12/19/17 12, Saint Mary's, 12/2/17 12, CSUN, 11/28/17	26, Portland State, 12/21/17
12, vs VCU, 11/21/17	2, vs Central Arkansas, 12/6/17	Steals	3, CSUN, 11/28/17	12, Portland State, 12/21/17
11, vs CSUN, 11/28/17	2, at San Diego State, 12/9/17	Blocked Shots	1, Chaminade, 11/22/17 1, Cal Poly, 11/12/17	9, Portland State, 12/21/17
26, vs Portland State, 12/21/17	6, at Seattle, 12/19/17	Turnovers	9, Saint Mary's, 12/2/17	19, CSU Fullerton, 12/16/17
28, vs Wichita State, 11/20/17	14, vs Cal Poly, 11/12/17	Fouls	17, vs Saint Mary's, 12/2/17 17, Chaminade, 11/22/17	29, UC Riverside, 11/10/17

2017-18 INDIVIDUAL SUPERLATIVES

CALIFORNIA PLAYER	CATEGORY	OPPOSING PLAYER
35, Don Coleman vs Wichita State, 11/20/17	Points in Game	32, Fletcher Magee (Wofford), 11/16/17
26, Don Coleman vs Wichita State, 11/20/17	Points in a Half	24, Fletcher Magee (Wofford), 11/16/17
12, Don Coleman vs Wichita State, 11/20/17	FG Made	11, Kyle Allman (CSU Fullerton), 12/16/17 11, De'Riante Jenkins (VCU), 11/21/17
28, Don Coleman vs UC Riverside, 11/10/17	FG Attempts	20, Khalil Ahmad (CSU Fullerton), 12/16/17
100.0 (7-7), Nick Hamilton vs Saint Mary's, 12/2/17	FG Percentage (Min. 5 FG)	100.0 (6-6), Brandon Hollins (Portland State), 12/21/17
6, Darius McNeill vs CSUN, 11/28/17	3-pt FG Made	7, Dantley Walker (Chaminade), 11/22/17 7, Fletcher Magee (Wofford), 11/16/17
10, Don Coleman vs CSU Fullerton, 12/16/17	3-pt FG Attempts	13, Khalil Ahmad (CSU Fullerton), 12/16/17
85.7 (6-7), Darius McNeill vs CSUN, 11/28/17	3-pt FG Percentage (Min. 3 3-pt FG)	100.0 (5-5), Marcellus Garrick (Cal Poly), 11/10/17
13, Don Coleman vs CSU Fullerton, 12/16/17	Free Throws Made	10, Austen Awosika (CSU Fullerton), 12/16/17 10, Mathieu Kamba (Central Arkansas), 12/6/17
19, Don Coleman vs UC Riverside, 11/10/17	Free Throw Attempts	13, Austen Awosika (CSU Fullerton), 12/16/17
100.0 (9-9), Justice Sueing vs Portland State, 12/21/17	FT Percentage (Min. 5 FT)	100.0 (10-10), Mathieu Kamba (Central Arkansas) 12/6/17
18, Kingsley Okoroh vs UC Riverside, 11/10/17	Rebounds	13, Alex Larsson (UC Riverside), 11/10/17
6, Don Coleman at Seattle, 12/19/17 6, Darius McNeill vs CSU Fullerton, 12/16/17	Assists	13, Holland Woods (Portland State), 12/21/17
5, Darius McNeill vs CSU Fullerton, 12/16/17	Steals	4, Zach Brown (Wichita State), 11/20/17
7, Kingsley Okoroh vs Portland State, 12/21/17 7, Kingsley Okoroh vs UC Riverside, 11/10/17	Blocks	7, Ryan Edwards (Portland State), 12/21/17

GAME 1: UC RIVERSIDE 74, CALIFORNIA 66 Nov. 10, 2017 - Berkeley, Calif.

UC Riverside 74 ● 1-0

		lotal	. 3-Ptr		. Re	bour	ıds į							
##	Player	FG-FGA	FG-FGA	FT-FTA	Off	Def	Tot	PF	TP	Α	TO	Blk	Stl	Min
14	Rosser, Brandon f	5-6	2-2	1-2	1	2	3	5	13	1	1	1	0	17
21	Larsson, Alex f	7-14	0-0	1-3	4	9	13	5	15	0	1	0	0	28
15	Martin, Dikymbe g	4-13	1-2	3-4	2	10	12	1	12	7	5	0	1	38
22	Pickett, Dominick g	2-5	1-4	0-0	0	2	2	3	5	2	3	0	1	32
3	Murray, Chance g	4-15	0-4	2-6	1	8	9	2	10	5	1	0	3	38
12	Diallo, Idy	1-2	0-0	2-2	2	3	5	5	4	2	1	1	0	13
25	Jackson, James	0-0	0-0	0-3	0	1	1	2	0	0	0	0	0	4
31	Pierce, Ryker	2-6	2-4	3-4	1	0	1	1	9	0	0	0	0	10
32	Dijkstra, Menno	3-9	0-3	0-0	3	0	3	5	6	0	1	0	0	20
	Team				2	1	3							
	Totals	28-70	6-19	12-24	16	36	52	29	74	17	13	2	5	200

FG % 1st Half: 16-34 47.1% 2nd half: 12-36 33.3% Game: 28-70 40.0% 3FG % 1st Half: 4-10 40.0% 2nd half: 2-9 22.2% Game: 6-19 31.6% FT % 1st Half: 4-7 57.1% 2nd half: 8-17 47.1% Game: 12-24 50.0% Deadball Rebounds 6,1

California 66 • 0-1

		TOLAI	3-PLF		Re	Dour	ius .							
##	Player	FG-FGA	FG-FGA	FT-FTA	Off	Def	Tot	PF	TP	Α	TO	Blk	Stl	Min
24	Lee, Marcus f	3-5	0-0	2-5	4	6	10	4	8	2	2	2	0	36
22	Okoroh, Kingsley c	1-5	0-0	3-7	5	13	18	4	5	0	2	7	0	30
14	Coleman, Don g	9-28	2-7	11-19	1	2	3	3	31	1	3	0	1	39
21	Hamilton, Nick g	0-0	0-0	0-0	1	1	2	1	0	0	2	0	0	11
25	Winston, Deschon g	2-7	1-3	0-0	1	0	1	1	5	0	0	0	0	17
1	McNeill, Darius	1-6	1-2	0-0	0	2	2	2	3	2	1	0	0	23
10	Sueing, Justice	3-8	0-1	8-8	1	4	5	4	14	1	1	0	3	25
12	McCullough, Austin	0-2	0-2	0-0	0	0	0	2	0	0	0	0	0	7
15	Davis, Roman	0-0	0-0	0-0	0	1	1	0	0	1	0	0	0	6
34	Anticevich, Grant	0-1	0-1	0-0	0	2	2	0	0	0	0	0	1	6
	Team				1	1	2							
	Totals	19-62	4-16	24-39	14	32	46	21	66	7	11	9	5	200

FG % 1st Half: 6-30 20.0% 2nd half: 13-32 40.6% Game: 19-62 30.6% 3FG % 1st Half: 1-9 11.1% 2nd half: 3-7 42.9% Game: 4-16 25.0% FT % 1st Half: 8-9 88.9% 2nd half: 16-30 53.3% Game: 24-39 61.5% Officials: David Hall, Daryl Gelinas, Scott Brown Technical fouls: UC Riverside-Larsson, Alex. California-Coleman, Don. Attendance: 7083

Score by periods	1st	2nd	Total
LIC Riverside	40	34	74

GAME 2: CALIFORNIA 85, CAL POLY 82 Nov. 12, 2017 - Berkeley, Calif.

Cal Poly 82 • 0-2

		Total	3-Ptr		Rel	bour	ıds							
##	Player	FG-FGA	FG-FGA	FT-FTA	Off	Def	Tot	PF	TP	Α	TO	Blk	Stl	Min
15	Martin, Josh f	2-3	0-0	0-0	0	1	1	2	4	1	2	0	0	6
30	Hollingsworth, Hank f	4-4	0-0	0-0	3	0	3	4	8	0	0	1	1	16
5	Crowe, Mark f	2-3	1-2	0-0	0	1	1	0	5	1	0	0	1	12
20	Joseph, Victor	4-11	3-5	4-4	0	2	2	5	15	4	4	0	1	36
3	Fields, Donovan	7-15	4-6	0-0	0	2	2	2	18	6	4	0	2	38
1	Abrams, Aleks	0-1	0-0	0-0	0	0	0	2	0	0	1	0	0	10
11	Garrick, Marcellus	6-8	5-5	2-2	1	1	2	0	19	3	1	0	1	21
2	John, Trevor	0-0	0-0	0-0	0	0	0	2	0	1	0	0	0	2
21	Meikle, Luke	2-6	2-6	0-0	1	4	5	5	6	0	0	0	0	22
23	Garoza, Karlis	2-3	0-0	0-0	2	0	2	2	4	2	1	0	0	22
35	Niziol, Jakub	1-4	1-4	0-0	0	0	0	2	3	1	0	0	0	13
4	James, Iziah	0-0	0-0	0-0	0	0	0	0	0	0	0	0	0	2
	Team				0	0	0				1			
	Totals	30-58	16-28	6-6	7	11	18	26	82	19	14	1	6	200

FG % 1st Half: 11-28 39.3% 2nd half: 19-30 63.3% 3FG % 1st Half: 6-14 42.9% 2nd half: 10-14 71.4% FT % 1st Half: 2-2 100.0 2nd half: 4-4 100.0

Rehounds

Total 3-Ptr

California 85 • 1-1

Deadball Rebounds

		· IOCUI			1100	Journ	ius							
##	Player	FG-FGA	FG-FGA	FT-FTA	Off	Def	Tot	PF	TP	Α	TO	Blk	Stl	Min
10	Sueing, Justice f	4-6	0-1	4-5	1	3	4	2	12	4	3	0	1	29
24	Lee, Marcus f	8-13	0-0	5-6	7	4	11	1	21	3	4	2	1	39
22	Okoroh, Kingsley c	6-8	0-0	3-4	1	1	2	1	15	0	2	1	0	36
14	Coleman, Don g	8-13	3-6	11-14	0	5	5	3	30	3	2	0	1	36
25	Winston, Deschon g	0-1	0-0	0-0	0	0	0	0	0	0	2	0	1	11
1	McNeill, Darius	1-5	1-4	2-4	1	2	3	3	5	4	2	2	0	30
12	McCullough, Austin	0-1	0-0	0-0	0	0	0	0	0	0	0	0	0	3
15	Davis, Roman	0-1	0-0	0-0	0	1	1	1	0	0	0	0	0	5
21	Hamilton, Nick	0-1	0-0	0-0	0	1	1	2	0	0	0	0	1	8
34	Anticevich, Grant	1-1	0-0	0-0	0	0	0	1	2	0	1	0	0	3
	Team				2	2	4							
	Totals	28-50	4-11	25-33	12	19	31	14	85	14	16	5	5	200

FG % 1st Half: 17-24 70.8% 2nd half: 11-26 42.3% Game: 28-50 56.0% 3FG % 1st Half: 2-3 66.7% 2nd half: 2-8 25.0% Game: 4-11 36.4% FT % 1st Half: 8-10 80.0% 2nd half: 17-23 73.9% Game: 25-33 75.8%

Officials: Verne Harris, Michael Irving, Juan Corral Technical fouls: Cal Poly-None. California-None. Attendance: 6405

Score by periods	1st	2nd	Total
Cal Poly	30	52	82
California	44	41	85

GAME 3: CALIFORNIA 79, WOFFORD 65 Nov. 16, 2017 - Berkeley, Calif.

Wofford 65 • 1-2

	/// Old 05 v I L														
			Total	3-Ptr		Rel	ooun	ıds							
##	Player		FG-FGA	FG-FGA	FT-FTA	Off	Def	Tot	PF	TP	Α	TO	Blk	Stl	Min
33	Jackson, Cameron	f	1-3	0-0	0-0	0	0	0	5	2	1	1	0	0	12
50	Pegram, Matthew	С	6-10	0-1	1-2	0	3	3	4	13	2	1	0	0	31
10	Hoover, Nathan	g	2-11	2-8	0-0	0	1	1	2	6	7	3	0	1	37
3	Magee, Fletcher	g	10-16	7-12	5-5	0	0	0	1	32	1	3	0	1	39
31	Theme-Love, Donovan	g	0-1	0-1	4-4	0	2	2	0	4	2	3	0	1	21
1	Brooks, Derrick		0-0	0-0	0-0	0	3	3	4	0	2	3	0	0	16
12	Lowery, Dishon		1-1	0-0	0-0	0	1	1	2	2	0	1	1	0	9
21	Hollowell, Tray		0-1	0-1	0-0	0	0	0	0	0	0	0	0	0	1
24	Aluma, Keve		0-1	0-0	0-4	0	2	2	4	0	0	1	1	0	14
5	Murphy, Storm		2-2	2-2	0-0	0	0	0	0	6	3	0	0	1	20
	Team					2	0	2							
	Totals		22-46	11-25	10-15	2	12	14	22	65	18	16	2	4	200

FG % 1st Half: 12-22 54.5% 2nd half: 10-24 41.7% Game: 22-46 47.8% 3FG % 1st Half: 6-13 46.2% 2nd half: 5-12 41.7% Game: 11-25 44.0% FT % 1st Half: 7-9 77.8% 2nd half: 3-6 50.0% Game: 10-15 66.7%

California 79 • 2-1

						recounds									
##	Player		FG-FGA	FG-FGA	FT-FTA	Off	Def	Tot	PF	TP	Α	TO	Blk	Stl	Min
10	Sueing, Justice	f	3-4	1-1	1-2	1	3	4	3	8	0	4	0	1	26
24	Lee, Marcus	f	6-9	0-0	5-7	6	5	11	3	17	5	7	2	0	25
22	Okoroh, Kingsley	С	4-12	0-0	2-2	2	6	8	3	10	2	2	1	0	37
1	McNeill, Darius	g	7-11	3-7	0-0	0	3	3	1	17	4	1	0	2	32
14	Coleman, Don	g	5-9	1-2	5-6	1	0	1	2	16	3	1	0	1	35
12	McCullough, Austin		0-0	0-0	0-0	0	0	0	1	0	0	0	0	0	2
2	Harris-Dyson, Juhwan		0-1	0-0	2-2	1	2	3	0	2	0	0	0	0	13
21	Hamilton, Nick		2-2	0-0	1-1	0	0	0	3	5	2	1	0	1	10
25	Winston, Deschon		0-2	0-0	0-0	1	1	2	0	0	0	0	0	1	7
34	Anticevich, Grant		2-3	0-0	0-0	0	1	1	2	4	0	3	0	0	13
	Team					2	2	4							
	Totals		29-53	5-10	16-20	14	23	37	18	79	16	19	3	6	200

FG % 1st Half: 14-24 58.3% 2nd half: 15-29 51.7% Game: 29-53 54.7% 3FG % 1st Half: 5-6 83.3% 2nd half: 0-4 0.0% Game: 5-10 50.0% FT % 1st Half: 3-4 75.0% 2nd half: 13-16 81.3% Game: 16-20 80.0%

Officials: Chris Rastatter, Steve Olson, Rick Randall Technical fouls: Wofford-None. California-None. Attendance: 6102

Score by periods	1st	2nd	Total
Wofford	37	28	65
California	36	43	79

Last FG - WOF 2nd-01:40, CAL 2nd-02:30. Largest lead - WOF by 2 1st-01:42, CAL by 14 2nd-00:39. WOF led for 02:29. CAL led for 35:53. Game was tied for 01:32.

GAME 4: WICHITA STATE VS. CALIFORNIA Nov. 20, 2017 - Maui, Hawai'i

WICHITA STATE 92 • 3-0

			Total	3-Ptr	Rebounds										
##	Player		FG-FGA	FG-FGA	FT-FTA	Off	Def	Tot	PF	TP	Α	TO	Blk	Stl	Min
01	Brown, Zach	f	1-7	0-5	4-4	1	3	4	2	6	2	2	0	4	32
21	Willis Jr., Darral	f	1-5	0-1	3-4	3	2	5	1	5	1	1	0	0	14
24	Morris, Shaquille	С	10-16	0-2	5-7	3	4	7	3	25	2	2	4	0	30
11	Shamet, Landry	g	8-10	4-4	3-4	0	2	2	4	23	1	1	0	1	24
33	Frankamp, Conner	g	1-11	1-8	0-0	0	2	2	2	3	1	0	0	3	21
00	Kelly, Rashard		1-3	0-0	4-6	7	3	10	2	6	1	3	1	1	19
04	Haynes-Jones, Samaj.		2-8	0-0	4-6	0	1	1	2	8	1	0	0	1	18
12	Reaves, Austin		1-7	1-5	2-2	2	5	7	1	5	4	1	0	1	22
20	Nurger, Rauno		5-6	0-0	1-2	5	1	6	2	11	0	2	0	0	20
	Team					3	1	4				1			
	Totals		30-73	6-25	26-35	24	24	48	19	92	13	13	5	11	200

FG % 1st Half: 12-30 40.0% 2nd half: 18-43 41.9% Game: 30-73 41.1% 3FG % 1st Half: 5-13 38.5% 2nd half: 1-12 8.3% Game: 6-25 24.0% FT % 1st Half: 9-12 75.0% 2nd half: 17-23 73.9% Game: 26-35 74.3%

California 82 • 2-2

			Total	3-Ptr	Rebounds			ıds							
##	Player		FG-FGA	FG-FGA	FT-FTA	Off	Def	Tot	PF	TP	Α	TO	Blk	Stl	Min
10	Sueing, Justice	f	7-12	4-6	2-3	1	5	6	3	20	0	4	2	1	36
24	Lee, Marcus	f	1-1	0-0	0-0	2	3	5	5	2	0	0	3	0	11
22	Okoroh, Kingsley	С	0-3	0-0	2-2	2	2	4	5	2	1	1	1	0	21
01	Mcneill,Darius	g	4-12	2-4	6-6	0	4	4	2	16	4	4	0	2	36
14	Coleman, Don	g	12-25	4-6	7-8	0	3	3	4	35	3	4	0	3	37
02	Harris-Dyson,Juhwan		1-3	0-0	1-2	3	0	3	2	3	1	3	1	0	18
12	McCullough, Austin		0-1	0-1	0-0	0	0	0	2	0	1	0	0	0	7
15	Davis, Roman		0-1	0-0	0-0	0	0	0	0	0	0	0	0	0	2
21	Hamilton, Nick		0-0	0-0	0-0	1	1	2	1	0	0	0	0	0	5
25	Winston, Deschon		0-0	0-0	0-0	0	0	0	0	0	1	2	0	0	3
34	Anticevich, Grant		1-4	0-2	2-2	1	2	3	4	4	1	1	0	0	24
	Team					3	4	7							
	Totals		26-62	10-19	20-23	13	24	37	28	82	12	19	7	6	200

FG % 1st Half: 15-29 51.7% 2nd half: 11-33 33.3% Game: 26-62 41.9% 3FG % 1st Half: 7-10 70.0% 2nd half: 3-9 33.3% Game: 10-19 52.6% FT% 1st Half: 10-12 83.3% 2nd half: 10-11 90.9% Game: 20-23 87.0%

Officials: Verne Harris, Lamont Simpson, Tim Comer Technical fouls: WICHTA STATE-Willis Jr., Darral. California-Lee, Marcus. Attendance: 2200

Score by periods	1st	2nd	Total
WICHITA STATE	38	54	92
California	47	35	82

Last FG - WSU 2nd-00:19, CAL 2nd-00:59. Largest lead - WSU by 10 2nd-00:19, CAL by 18 2nd-16:30. WSU led for 03:31. CAL led for 34:57. Game was tied for 01:32.

GAME 5: VCU 83, CALIFORNIA 69 Nov. 21, 2017 - Maui, Hawai'i

VCU 83 • 3-2

٧C	0 63 • 3-2														
			Total	3-Ptr		Reb	oour	ıds .							
##	Player		FG-FGA	FG-FGA	FT-FTA	Off	Def	Tot	PF	TP	Α	TO	Blk	Stl	Min
04	Tillman,Justin	f	4-10	0-1	1-1	3	5	8	3	9	0	2	2	1	30
21	Lane,Khris	f	2-4	0-1	3-4	1	1	2	2	7	0	2	1	0	11
00	Jenkins, De'Riante	g	11-15	5-8	0-0	3	8	11	1	27	0	0	1	1	32
10	Williams, Jonathan	g	3-6	0-1	3-5	0	1	1	1	9	8	6	0	3	28
13	Crowfield, Malik	g	3-8	2-7	0-0	0	0	0	1	8	3	1	1	1	27
01	Simms,Mike'L		3-7	1-4	0-0	0	0	0	3	7	0	0	0	1	12
05	Mobley,Sean		3-5	3-5	0-0	1	2	3	2	9	1	1	0	0	19
14	Santos-Silva, Marcus		0-1	0-0	0-0	0	7	7	3	0	1	2	1	0	11
15	Jackson,Xavier		0-1	0-0	0-0	0	1	1	0	0	1	1	0	0	9
22	Djonkam,Lewis		0-1	0-0	0-0	1	0	1	1	0	0	0	0	0	10
25	Maye,Tyler		2-4	1-2	2-3	0	0	0	3	7	0	3	0	0	11
	Team					1	4	5							
	Totals		31-62	12-29	9-13	10	29	39	20	83	14	18	6	7	200

FG % 1st Half: 20-35 57.1% 2nd half: 11-27 40.7% Game: 31-62 50.0% 3FG % 1st Half: 10-19 52.6% 2nd half: 2-10 20.0% Game: 12-29 41.4% FT % 1st Half: 5-6 83.3% 2nd half: 4-7 57.1% Game: 9-13 69.2%

Deadball Rebounds

California 69 • 2-3

			Total	3-Ptr		Rel	oour	ıds							
##	Player		FG-FGA	FG-FGA	FT-FTA	Off	Def	Tot	PF	TP	Α	TO	Blk	Stl	Min
10	Sueing, Justice	f	2-5	1-3	6-8	1	2	3	2	11	2	0	0	2	25
24	Lee, Marcus	f	5-12	0-0	1-2	3	9	12	2	11	0	6	3	0	29
22	Okoroh, Kingsley	С	3-7	0-0	0-0	0	3	3	1	6	2	2	2	0	26
01	Mcneill,Darius	g	4-6	2-4	0-0	0	2	2	4	10	2	3	0	1	23
14	Coleman, Don	g	8-16	1-4	4-6	0	1	1	1	21	0	3	0	3	30
02	Harris-Dyson, Juhwan		1-4	0-1	1-2	0	1	1	0	3	1	1	0	1	13
12	McCullough, Austin		0-1	0-1	0-0	0	0	0	0	0	0	1	0	1	9
15	Davis, Roman		1-2	0-0	1-2	0	2	2	0	3	0	0	0	0	4
21	Hamilton, Nick		2-3	0-0	0-0	3	1	4	3	4	0	0	0	1	16
25	Winston, Deschon		0-3	0-1	0-0	1	0	1	1	0	0	1	0	2	9
34	Anticevich, Grant		0-1	0-1	0-0	0	3	3	1	0	2	0	1	1	16
	Team					2	0	2				1			
	Totals		26-60	4-15	13-20	10	24	34	15	69	q	18	- 6	12	200

FG % 1st Half: 12-30 40.0% 2nd half: 14-30 46.7% Game: 26-60 43.3% 3FG % 1st Half: 3-8 37.5% 2nd half: 1-7 14.3% Game: 4-15 26.7% FT % 1st Half: 2-3 66.7% 2nd half: 11-17 64.7% Game: 13-20 65.0%

Deadball Rebounds

Officials: Tim Comer, Bill McCarthy, Ron Tyburski Technical fouls: VCU-None. California-None. Attendance: 2400

Score by periods	1st	2nd	Total
VCU	55	28	83
California	29	40	69

Last FG - VCU 2nd-06:50, CAL 2nd-00:22. Largest lead - VCU by 26 1st-00:01, CAL None. VCU led for 38:37. CAL led for 00:00. Game was tied for 01:23.

In	Off	2nd	Fast	
Paint	T/O	Chance	Break	Bench
34	16	7	29	23
40	22	13	10	10
	Paint 34	Paint T/O 34 16	Paint T/O Chance 34 16 7	Paint T/O Chance Break 34 16 7 29

Score tied - 0 times.

GAME 6: CHAMINADE 96, CALIFORNIA 72 Nov. 22, 2017 - Maui, Hawai'i

California 72 • 2-4

			Total	3-Ptr											
##	Player		FG-FGA	FG-FGA	FT-FTA	Off	Def	Tot	PF	TP	Α	TO	Blk	Stl	Min
10	Sueing, Justice	f	9-18	0-3	5-10	3	4	7	2	23	1	0	1	2	33
24	Lee, Marcus	f	1-5	0-0	2-4	4	2	6	5	4	0	1	1	1	14
22	Okoroh, Kingsley	с	1-4	0-0	0-2	1	2	3	1	2	1	2	2	0	17
01	Mcneill, Darius	g	8-13	2-5	0-2	1	2	3	3	18	1	2	0	0	29
14	Coleman, Don	g	3-13	1-4	4-5	1	2	3	2	11	1	2	0	1	32
02	Harris-Dyson, Juhwan		1-1	0-0	0-0	1	2	3	1	2	1	1	0	3	11
12	McCullough, Austin		0-0	0-0	0-0	0	0	0	1	0	0	1	0	0	1
15	Davis, Roman		0-0	0-0	0-0	1	0	1	0	0	1	1	0	0	7
21	Hamilton, Nick		0-3	0-2	0-0	2	1	3	1	0	0	0	0	0	21
25	Winston, Deschon		2-3	1-1	0-0	0	2	2	2	5	0	1	0	0	9
34	Anticevich, Grant		3-6	1-3	0-0	0	3	3	2	7	0	1	1	0	26
	Team					1	1	2							
	Totals		28-66	5-18	11-23	15	21	36	20	72	6	12	- 5	7	200

FG % 1st Half: 11-28 39.3% 2nd half: 17-38 44.7% Game: 28-66 42.4% 3FG % 1st Half: 3-7 42.9% 2nd half: 2-11 18.2% Game: 5-18 27.8% FT % 1st Half: 5-7 71.4% 2nd half: 6-16 37.5% Game: 11-23 47.8%

Deadball Rebounds

CHAMINADE 96 ● 3-2

						JO 411								
##	Player	FG-FGA	FG-FGA	FT-FTA	Off	Def	Tot	PF	TP	Α	TO	Blk	Stl	Min
23	Reed, Brett f	5-8	0-1	2-4	2	4	6	4	12	1	2	1	2	26
33	Koelliker, Braden f	3-7	2-5	0-2	1	10	11	3	8	3	2	0	0	32
00	Pope, Austin g	4-10	0-1	4-8	1	6	7	1	12	9	1	0	0	36
01	Walker, Dantley g	8-11	7-10	0-0	0	2	2	1	23	3	0	0	3	29
12	Dressler, Grant g	4-11	2-4	0-0	0	2	2	3	10	2	0	0	0	23
03	Anderson, Nick	1-3	0-0	5-5	0	1	1	1	7	1	1	0	2	16
10	Donley, Eliet	0-0	0-0	0-0	0	0	0	0	0	0	0	0	0	1
11	Bridges, Justin	4-6	2-3	0-0	1	1	2	1	10	3	0	0	1	22
20	Swain, Masa	0-0	0-0	0-0	0	0	0	0	0	0	0	0	0	1
25	Scheive, Erik	6-7	1-1	1-1	2	2	4	3	14	0	1	0	0	12
32	Southard, Matt	0-0	0-0	0-0	0	0	0	0	0	0	1	0	0	1
45	Pollard, Nate	0-0	0-0	0-0	0	0	0	0	0	0	0	0	0	1
	Team				4	3	7				3			
	Totals	35-63	14-25	12-20	11	31	42	17	96	22	11	1	8	200

FG % 1st Half: 15-33 45.5% 2nd half: 20-30 66.7% Game: 35-63 55.6% 3FG % 1st Half: 7-13 53.8% 2nd half: 7-12 58.3% Game: 12-20 60.0% Game: 12-20 60.0%

Rebound

Officials: Tony Padilla, Terry Wymer, Verne Harris Technical fouls: California-None. CHAMINADE-None Attendance: 2400

Score by periods	1st	2nd	Total
California	30	42	72
CHAMINADE	40	56	96

| In Off 2nd Fast | Points | Paint | T/O | Chance Break | Ber | CAL | 36 | 9 | 14 | 6 | 14 | CUH-MB | 36 | 13 | 15 | 4 | 3 | 3 |

Last FG - CAL 2nd-00:01, CUH-MBB 2nd-02:01. Largest lead - CAL None, CUH-MBB by 30 2nd-02:01. CAL led for 00:00. CUH-MBB led for 39:36. Game was tied for 00:24.

Score tied - 0 times. Lead changed - 0 times

GAME 7: CALIFORNIA 83, CSUN 63 Nov. 28, 2017 - Berkeley, Calif.

CSUN 63 • 1-5

			Total	3-Ptr	Rebounds										
##	Player		FG-FGA	FG-FGA	FT-FTA	Off	Def	Tot	PF	TP	Α	TO	Blk	Stl	Min
10	Lake, Zeno	f	4-8	0-0	1-1	0	1	1	3	9	0	2	1	0	20
4	Dawson, Tavrion	f	6-15	1-4	4-4	1	5	6	2	17	1	3	0	1	34
1	Warren, Micheal	g	2-9	0-1	0-1	2	5	7	2	4	2	2	0	1	24
2	Gomez, Terrell	g	9-14	2-3	0-0	3	1	4	1	20	5	1	0	1	33
3	Shreiner, Lyrik	g	1-4	1-3	0-0	1	2	3	2	3	2	2	0	0	18
12	Sokol, Alex		0-2	0-1	0-0	0	0	0	0	0	0	0	0	0	4
14	Guevara, Jonathan		0-0	0-0	0-0	0	0	0	1	0	0	0	0	0	7
22	Brown, Carl		1-4	1-3	0-0	0	1	1	3	3	0	0	0	0	14
24	Theus Jr., Reggie		1-6	0-0	3-4	2	1	3	2	5	0	0	0	0	19
30	Swan, Anthony		0-3	0-2	0-0	1	0	1	1	0	1	0	0	0	8
42	Orr, Blair		0-0	0-0	0-0	0	1	1	0	0	0	0	0	0	2
5	Kaba-Camara, Mahamad		1-2	0-0	0-1	0	4	4	3	2	1	1	1	0	17
	Team					1	1	2							
	Totals		25-67	5-17	8-11	11	22	33	20	63	12	11	2	3	200

FG % 1st Half: 12-34 35.3% 2nd half: 13-33 39.4% Game: 25-67 37.3% 3FG % 1st Half: 2-6 33.3% 2nd half: 3-11 27.3% Game: 517 29.4% FT% 1st Half: 4-6 66.7% 2nd half: 4-5 80.0% Game: 8-11 72.7%

Total 3-Ptr

Deadball Rebounds 2,1

California 83 • 3-4

						JO 41								
##	Player	FG-FGA	FG-FGA	FT-FTA	Off	Def	Tot	PF	TP	Α	TO	Blk	Stl	Min
10	Sueing, Justice f	3-8	0-2	1-1	0	4	4	2	7	2	0	1	2	26
24	Lee, Marcus f	5-10	0-0	4-5	2	5	7	3	14	3	2	4	0	23
1	McNeill, Darius g	8-11	6-7	0-0	0	4	4	1	22	3	2	0	0	34
14	Coleman, Don g	6-11	0-2	3-4	1	4	5	3	15	2	1	0	0	35
2	Harris-Dyson, Juhwan g	3-5	0-1	4-6	3	2	5	4	10	4	1	0	0	23
0	Orender, Jacob	0-0	0-0	0-0	0	0	0	1	0	0	0	0	0	1
12	McCullough, Austin	0-1	0-1	0-0	0	1	1	1	0	0	0	0	0	7
13	Erving, Jules	0-0	0-0	0-0	0	1	1	0	0	0	0	0	0	1
15	Davis, Roman	1-3	0-0	0-1	1	1	2	1	2	0	1	0	0	4
20	King, Derek	0-0	0-0	0-0	0	0	0	0	0	0	0	0	0	1
21	Hamilton, Nick	0-2	0-1	3-4	0	1	1	2	3	0	1	0	0	14
22	Okoroh, Kingsley	3-6	0-0	0-1	1	3	4	1	6	0	2	6	1	16
25	Winston, Deschon	1-1	0-0	0-0	0	0	0	1	2	0	0	0	0	7
34	Anticevich, Grant	0-0	0-0	2-2	1	3	4	0	2	0	1	0	0	8
	Team				1	1	2							
	Totals	30-58	6-14	17-24	10	30	40	20	83	14	11	11	3	200

Rehounds

FG % 1st Half: 18-34 52.9% 2nd half: 12-24 50.0% Game: 30-58 51.7% 3FG % 1st Half: 5-9 55.6% 2nd half: 1-5 20.0% Game: 6-14 42.9% FT % 1st Half: 7-10 70.0% 2nd half: 10-14 71.4% Game: 17-24 70.8% Officials: Kipp Kissinger, Deldre Carr, Brad Ferrie Technical fouls: CSUN-None. California-None.

Score by periods	1st	2nd	Total
CSUN	30	33	63
California	48	35	83

Last FG - CSUN 2nd-03:12, CAL 2nd-03:24. Largest lead - CSUN None, CAL by 28 2nd-13:41. CSUN led for 00:00. CAL led for 39:41. Game was tied for 00:19.

Score tied - 0 times.

GAME 8: SAINT MARY'S 74, CALIFORNIA 63 Dec. 2, 2017 - Berkeley, Calif.

Saint Mary's 74 ● 6-2

			Total	3-Ptr		Rebounds									
##	Player		FG-FGA	FG-FGA	FT-FTA	Off	Def	Tot	PF	TP	Α	TO	Blk	Stl	Min
00	Krebs, Tanner	f	0-7	0-4	2-2	1	10	11	2	2	1	0	2	0	37
24	Hermanson, Calvin	f	8-13	4-7	2-2	1	1	2	4	22	0	2	1	1	33
34	Landale,Jock	С	5-8	0-0	3-4	3	3	6	5	13	0	1	0	1	27
3	Naar,Emmett	g	2-3	1-2	8-8	0	1	1	2	13	8	4	0	2	38
30	Ford,Jordan	g	7-14	1-4	2-3	0	6	6	0	17	2	1	0	0	35
1	Hunter, Jordan		2-2	0-0	1-2	1	0	1	2	5	0	1	0	0	13
10	Thomas, Elijah		0-0	0-0	0-0	0	1	1	0	0	0	0	0	0	2
21	Fitzner,Evan		1-2	0-1	0-0	0	1	1	2	2	1	0	0	0	8
44	Neal,Cullen		0-2	0-1	0-0	0	0	0	0	0	0	0	0	0	7
	Team					1	0	1							
	Totals		25-51	6-19	18-21	7	23	30	17	74	12	q	٦	4	200

FG % 1st Half: 17-28 60.7% 2nd half: 8-23 34.8% Game: 25-51 49.0% 3F6 % 1st Half: 6-10.0 2nd half: 2-19 22.2% Game: 6-19 31.6% FT% 1st Half: 6-6 10.0 2nd half: 12-15 80.0% Game: 8-21 85.7%

Deadball Rebounds

California 63 • 3-5

			lotai	3-PLF	Rebourius										
##	Player		FG-FGA	FG-FGA	FT-FTA	Off	Def	Tot	PF	TP	Α	TO	Blk	Stl	Min
10	Sueing, Justice	f	2-5	2-4	1-2	2	2	4	1	7	2	4	1	2	34
24	Lee, Marcus	f	10-14	0-0	3-3	2	4	6	4	23	3	3	2	1	34
1	McNeill, Darius	g	1-7	1-5	0-0	0	5	5	1	3	3	2	0	0	38
14	Coleman, Don	g	3-16	0-3	2-4	0	1	1	4	8	4	0	0	0	36
2	Harris-Dyson, Juhwan	g	1-1	0-0	0-0	0	2	2	2	2	0	3	1	0	10
12	McCullough, Austin		0-0	0-0	0-0	0	0	0	0	0	0	0	0	0	4
21	Hamilton, Nick		7-7	2-2	0-2	1	2	3	3	16	2	0	0	0	31
22	Okoroh, Kingsley		2-3	0-0	0-0	0	1	1	1	4	1	0	2	0	9
25	Winston, Deschon		0-0	0-0	0-0	0	0	0	0	0	0	0	0	0	2
34	Anticevich, Grant		0-0	0-0	0-0	0	0	0	0	0	0	0	0	0	2
	Team					2	2	4							
	Totals		26-53	5-14	6-11	7	19	26	16	63	15	12	6	3	200

FG % 1st Half: 12-24 50.0% 2nd half: 14-29 48.3% Game: 26-53 49.1% 3FG % 1st Half: 3-10 30.0% 2nd half: 2-4 50.0% Game: 5-14 35.7% FT % 1st Half: 3-5 60.0% 2nd half: 3-6 50.0% Game: 6-11 54.5%

Deadball Rebounds 2,1

Officials: Tommy Nunez, Deron White, D.G. Nelson Technical fouls: Saint Mary's-None. California-None. Attendance: 7831

Score by periods	1st	2nd	Total
Saint Mary's	44	30	74
California	30	33	63

Last FG - SMC 2nd-06:12, CAL 2nd-00:03. Largest lead - SMC by 16 2nd-19:25, CAL None. SMC led for 38:35. CAL led for 00:00. Game was tied for 01:25. Points Paint T/O Chance Break Bench SMC 34 17 6 2 7 CAL 40 13 11 2 20

Score tied - 1 time. Lead changed - 0 times.

GAME 9: CENTRAL ARKANSAS 96, CALIFORNIA 69 Dec. 6, 2017 - Berkeley, Calif.

Central Arkansas 96 ● 5-5

		local	. 3-PU		. Rei	Jouri	ius .							
##	Player	FG-FGA	FG-FGA	FT-FTA	Off	Def	Tot	PF	TP	Α	TO	Blk	Stl	Min
2	Lee, Ethan f	1-2	0-0	1-3	1	0	1	3	3	0	0	0	0	11
4	Schmit, Tanner c	5-8	0-2	0-0	0	1	1	5	10	0	0	0	0	13
1	Howard, Jordan g	9-19	5-10	3-3	0	2	2	2	26	6	3	0	1	29
10	Kamba, Mathieu g	5-10	3-4	10-10	4	3	7	0	23	3	2	1	0	33
25	Unruh, Thatch g	2-3	0-1	2-2	1	2	3	4	6	2	1	0	0	23
12	Parnell, Darraja	2-6	0-0	2-2	0	3	3	3	6	1	3	0	1	17
13	Iyekekpolor, Otas	0-1	0-0	0-0	1	1	2	1	0	0	1	0	0	6
15	Koval, Hayden	2-5	1-2	2-2	1	5	6	5	7	2	1	3	2	24
20	Mondesir, Matthew	1-1	0-0	0-0	0	0	0	0	2	0	0	0	1	12
24	Chatham, Jared	0-1	0-0	0-0	0	0	0	0	0	0	0	0	0	4
3	Simmons, Tyler	0-1	0-1	0-0	0	0	0	0	0	0	0	0	0	1
33	Grant, Jordan	0-0	0-0	0-0	0	0	0	0	0	0	0	0	0	1
55	Jones, DeAndre	4-6	3-4	2-2	0	3	3	1	13	6	0	0	1	26
	Team				3	3	6				2			
	Totals	31-63	12-24	22-24	11	23	34	24	96	20	13	4	6	200

FG % 1st Half: 15-31 48.4% 2nd half: 16-32 50.0% Game: 31-63 49.2% Game 15-45 15 50.0% FT % 1st Half: 5-10 50.0% 2nd half: 7-14 50.0% Game: 12-24 50.0% Game: 22-24 91.7%

California 69 • 3-6

			lotai	3-Ptr		. Kei	ooun	ıas .							
##	Player		FG-FGA	FG-FGA	FT-FTA	Off	Def	Tot	PF	TP	Α	TO	Blk	Stl	Min
10	Sueing, Justice	f	1-5	0-2	0-0	0	4	4	2	2	1	3	0	0	35
24	Lee, Marcus	f	4-9	0-0	3-5	3	2	5	4	11	0	6	4	0	21
1	McNeill, Darius	g	3-7	2-5	2-2	1	5	6	2	10	2	2	0	0	24
14	Coleman, Don	g	4-14	0-2	12-13	1	2	3	3	20	2	4	0	1	35
2	Harris-Dyson, Juhwan	g	4-7	0-1	2-3	5	4	9	3	10	1	2	1	0	26
12	McCullough, Austin		0-0	0-0	0-0	0	1	1	1	0	1	0	0	0	14
21	Hamilton, Nick		1-3	1-1	2-2	1	1	2	4	5	0	3	0	0	15
22	Okoroh, Kingsley		3-5	0-0	3-4	2	1	3	3	9	0	1	3	1	21
25	Winston, Deschon		0-3	0-2	0-0	0	1	1	1	0	0	1	0	0	5
34	Anticevich, Grant		1-2	0-0	0-0	0	0	0	1	2	0	0	0	0	4
	Team					1	2	3							
	Totals		21-55	3-13	24-29	14	23	37	24	69	7	22	8	2	200

FG % 1st Half: 8-31 25.8% 2nd half: 13-24 54.2% Game: 21-55 38.2% 3FG % 1st Half: 1-6 16.7% 2nd half: 2-7 28.6% Game: 3-13 23.1% FT % 1st Half: 8-9 88.9% 2nd half: 16-20 80.0% Game: 24-29 82.8%

Officials: John Higgins, Jim Schipper, Casey McClellan Technical fouls: Central Arkansas-None. California-None. Attendance: 7813

Score by periods	1st	2nd	Total
Central Arkansas	45	51	96
California	25	44	69

Last FG - UCA 2nd-01:31, CAL 2nd-00:17. Largest lead - UCA by 35 2nd-09:34, CAL by 7 1st-15:26. UCA led for 33:23. CAL led for 05:02. Game was tied for 01:35. | In Off 2nd Fast | Paint T/O Chance Break Bench | UCA | 16 | 35 | 18 | 9 | 28 | CAL | 28 | 9 | 15 | 7 | 16 |

Score tied - 1 time.

GAME 10: CALIFORNIA 63, SAN DIEGO STATE 62 Dec. 9, 2017 - San Diego, Calif.

California 63 • 4-6

			lotai	3-Ptr											
##	Player		FG-FGA	FG-FGA	FT-FTA	Off	Def	Tot	PF	TP	Α	TO	Blk	Stl	Min
10	Sueing, Justice	f	5-10	2-4	0-0	1	5	6	3	12	0	3	1	4	34
24	Lee, Marcus	f	3-4	0-0	0-0	0	3	3	5	6	2	2	1	1	25
01	McNeill, Darius	g	3-5	2-3	2-2	0	0	0	4	10	1	1	0	1	26
14	Coleman, Don	g	6-15	0-1	7-9	0	7	7	4	19	5	4	0	3	40
21	Hamilton, Nick	g	0-1	0-0	0-0	0	0	0	1	0	1	1	0	0	12
02	Harris-Dyson, Juhwan		1-1	0-0	2-2	1	1	2	0	4	0	0	0	0	9
22	Okoroh, Kingsley		4-10	0-0	1-2	6	4	10	4	9	1	4	0	2	33
25	Winston, Deschon		0-1	0-1	0-0	0	0	0	0	0	0	0	0	0	6
34	Anticevich, Grant		0-2	0-2	3-4	0	4	4	0	3	0	0	0	0	15
	Team					0	1	1				2			
	Totals		22-49	4-11	15-19	8	25	33	21	63	10	17	2	11	200

FG % 1st Half: 14-26 53.8% 2nd half: 8-23 34.8% Game: 22-49 44.9% Deadbal 3FG % 1st Half: 3-6 50.0% 2nd half: 1-5 20.0% Game: 4-11 36.4% Rebound FT % 1st Half: 8-11 72.7% 2nd half: 7-8 87.5% Game: 15-19 78.9% 1

SAN DIEGO STATE 62 • 7-3

		Total	3-Ptr		Rel	bour	ıds							
##	Player	FG-FGA	FG-FGA	FT-FTA	Off	Def	Tot	PF	TP	Α	TO	Blk	Stl	Min
11	MITCHELL, Matt	5-8	3-6	0-0	1	2	3	4	13	6	1	0	2	35
21	POPE, Malik	7-11	1-2	5-6	2	6	8	3	20	1	3	2	2	36
45	ROOKS, Kameron	0-1	0-0	0-0	1	1	2	1	0	1	0	0	0	8
00	WATSON, Devin	0-6	0-6	2-2	0	4	4	1	2	1	3	0	1	31
03	KELL, Trey	1-6	1-4	0-0	0	0	0	1	3	3	2	1	1	18
05	MCDANIELS, Jalen	3-4	0-0	3-3	0	4	4	3	9	1	0	0	0	23
10	MONTANA, Max	1-7	0-6	0-0	0	3	3	3	2	0	0	0	0	20
20	SCHAKEL, Jordan	0-0	0-0	0-0	0	0	0	0	0	0	0	0	0	2
24	NARAIN, Nolan	0-0	0-0	0-0	0	0	0	1	0	0	0	0	0	1
42	HEMSLEY, Jeremy	3-6	1-4	6-8	0	0	0	2	13	2	5	0	0	26
	Team				0	0	0							
	Totals	20-49	6-28	16-19	4	20	24	19	62	15	14	3	6	200

FG % 1st Half: 10-26 38.5% 2nd half: 10-23 43.5% Game: 20-49 40.8% 3FG % 1st Half: 4-16 25.0% 2nd half: 2-12 16.7% Game: 6-28 21.4% FT% 1st Half: 10-10 10.00. 2nd half: 6-9 67.0% Game: 16-19 84.2%

Officials: Chris Rastatter, Michael Irving, Keith Kimble Fechnical fouls: California-None. SAN DIEGO STATE-None. Attendance: 11381

Score by periods	1st	2nd	Total
California	39	24	63
SAN DIEGO STATE	34	28	62

.ast FG - CAL 2nd-00:42, SDSU 2nd-02:13. .argest lead - CAL by 14 2nd-16:53, SDSU by 4 2nd-00:50. CAL led for 34:19. SDSU led for 03:28. Game was tied for 02:13. | In Off 2nd Fast | Points | Paint T/O | Chance Break | Bench | CAL | 30 | 19 | 8 | 4 | 16 | SDSU | 24 | 13 | 4 | 5 | 24 |

Deadball Rebounds 3,2

Score tied - 3 times.

GAME 11: CALIFORNIA 95, CSU FULLERTON 89 (OT) Dec. 16, 2017 - Berkeley, Calif.

CSU Fullerton 89 • 6-4

		Total	3-Ptr		Rel	boun	ids į							
##	Player	FG-FGA	FG-FGA	FT-FTA	Off	Def	Tot	PF	TP	Α	TO	Blk	Stl	Min
13	Robertson, Arkim f	2-4	0-0	0-1	2	5	7	4	4	0	0	4	0	29
34	Rowe, Jackson f	0-3	0-0	2-2	4	8	12	4	2	2	4	0	1	40
0	Allman, Kyle g	11-18	4-7	4-6	0	5	5	4	30	0	4	0	2	30
1	Smith, Jamal g	3-4	1-1	3-3	1	4	5	5	10	7	4	0	0	31
14	Ahmad, Khalil g	8-20	5-13	0-0	0	1	1	4	21	0	4	0	2	37
10	Awosika, Austen	1-6	0-1	10-13	1	2	3	2	12	3	2	0	1	33
2	Venzant, Daniel	4-5	2-2	0-0	0	0	0	4	10	2	0	0	0	17
21	Heinzl, Dominik	0-0	0-0	0-0	0	1	1	1	0	0	0	0	0	5
5	Clare, Davon	0-0	0-0	0-0	0	0	0	0	0	0	0	0	0	3
	Team				1	0	1				1			
	Totals	29-60	12-24	19-25	9	26	35	28	89	14	19	4	6	225

FG % 1st Half: 12-21 57.1% 2nd half: 15-31 48.4% OT: 2-8 25.0% Game: 29-60 48.3% Deadball 3FG % 1st Half: 8-1 72.7% 2nd half: 4-10 40.0% OT: 0-3 0.0% Game: 12-24 50.0% Power Street Str

California 95 • 5-6

			lotal	3-Ptr		Rei	boun	ids .							
##	Player		FG-FGA	FG-FGA	FT-FTA	Off	Def	Tot	PF	TP	Α	TO	Blk	Stl	Min
10	Sueing, Justice	f	2-5	0-1	4-6	2	5	7	3	8	3	1	1	2	29
24	Lee, Marcus	f	6-10	0-0	7-10	5	7	12	5	19	2	2	3	1	44
1	McNeill, Darius	g	11-17	4-7	4-6	1	5	6	4	30	6	4	0	5	43
14	Coleman, Don	g	5-23	3-10	13-16	3	1	4	0	26	2	4	0	1	43
21	Hamilton, Nick	g	0-1	0-0	2-2	0	1	1	1	2	2	0	0	0	27
12	McCullough, Austin		0-0	0-0	0-0	0	0	0	0	0	0	0	0	0	3
2	Harris-Dyson, Juhwan		0-0	0-0	0-0	0	0	0	3	0	0	1	0	1	5
22	Okoroh, Kingsley		4-6	0-0	0-0	3	5	8	5	8	0	0	1	0	23
25	Winston, Deschon		0-1	0-1	2-2	0	0	0	0	2	0	0	0	0	2
34	Anticevich, Grant		0-1	0-0	0-0	0	1	1	0	0	0	1	0	0	4
42	Welle, Cole		0-0	0-0	0-0	0	0	0	1	0	0	1	0	0	2
	Team					2	1	3				1			
	Totals		28-64	7-19	32-42	16	26	42	22	95	15	15	5	10	225

FG % 1st Half: 16-31 51.6% 2nd half: 9-25 36.0% OT: 3-8 37.5% Game: 28-64 43.8% Deadball 3FG % 1st Half: 5-8 62.5% 2nd half: 2-9 22.2% OT: 0-2 0.0% Game: 7-19 36.8% Rebounds FT% 1st Half: 9-10 9.0% 2nd half: 14-20 70.0% OT: 9-12 75.0% Game: 32-42 76.2% 4

Officials: Kipp Kissinger, Scott Brown, Coban Lopez Technical fouls: CSU Fullerton-None. California-None. Attendance: 6758

Score by periods	1st	2nd	ОТ	Total
CSU Fullerton	37	43	9	89
California	46	34	15	95

Last FG - CSF OT-00:21, CAL OT-00:41. Largest lead - CSF by 6 2nd-03:53, CAL by 15 1st-02:08. CSF led for 03:19. CAL led for 38:42. Game was tied for 02:59.

	In	Off	2nd	Fast	
Points	Paint	T/O	Chance	Break	Bench
CSF	28	20	9	8	22
CAL	36	21	24	11	10

Score tied - 6 times. Lead changed - 4 times.

GAME 12: CALIFORNIA 81, SEATTLE 59 Dec. 19, 2017 - Seattle, Wash.

California 81 • 6-6

			local	3-PU		Rei	Jour	ius .							
##	Player		FG-FGA	FG-FGA	FT-FTA	Off	Def	Tot	PF	TP	Α	TO	Blk	Stl	Min
10	Sueing, Justice	f	7-12	2-4	1-4	1	5	6	3	17	0	2	0	2	36
24	Lee, Marcus	f	3-6	0-0	1-2	1	4	5	4	7	0	2	3	1	22
01	McNeill, Darius	g	9-16	2-6	0-0	0	1	1	2	20	1	1	0	2	29
14	Coleman, Don	g	5-11	1-3	5-7	1	4	5	2	16	6	0	0	1	38
21	Hamilton, Nick	g	0-0	0-0	2-2	0	3	3	0	2	0	0	0	0	19
02	Harris-Dyson, Juhwan		2-3	0-0	2-3	4	2	6	2	6	0	0	0	2	21
12	McCullough, Austin		0-1	0-1	0-0	0	0	0	0	0	0	0	0	0	2
15	Davis, Roman		0-0	0-0	0-0	0	1	1	0	0	0	0	0	0	1
22	Okoroh, Kingsley		3-9	0-0	1-1	2	3	5	2	7	2	1	3	0	24
25	Winston, Deschon		0-2	0-0	3-4	0	1	1	0	3	0	0	0	0	2
34	Anticevich, Grant		0-0	0-0	0-0	0	0	0	0	0	0	0	0	0	2
42	Welle, Cole		0-2	0-0	3-4	1	1	2	1	3	0	0	0	1	4
	Team					3	1	4							
	Totals		29-62	5-14	18-27	13	26	39	16	81	9	6	6	9	200

FG % 1st Half: 14-31 45.2% 2nd half: 15-31 48.4% Game: 29-62 46.8% Deadbal 3FG % 1st Half: 1-7 14.3% 2nd half: 4-7 57.1% Game: 5-14 35.7% Rebound: FT % 1st Half: 5-8 62.5% 2nd half: 13-19 68.4% Game: 18-27 66.7% 5,1

Seattle University 59 • 8-6

Se.	attle University 59 • 6-0	•													
			Total	3-Ptr		Rel	ooun	ds							
##	Player		FG-FGA	FG-FGA	FT-FTA	Off	Def	Tot	PF	TP	Α	TO	Blk	Stl	Min
13	Hearlihy, Josh	f	0-6	0-2	0-0	3	4	7	4	0	5	5	0	0	20
41	Menzies, Aaron	С	4-9	0-0	0-3	3	2	5	1	8	1	0	3	0	26
02	Hill, Jordan	g	1-8	0-7	0-0	1	1	2	4	2	1	4	1	3	22
05	Kavas, Matej	g	7-14	4-9	2-2	1	0	1	4	20	2	3	0	0	37
10	Gittens, Richaud	g	3-8	1-4	4-6	3	3	6	5	11	1	0	0	1	38
01	Means, Morgan		4-11	2-5	0-0	0	2	2	0	10	1	4	0	0	26
11	Ulaneo, Scott		2-4	0-0	2-2	1	3	4	2	6	0	0	0	0	11
12	Da Campo, Mattia		0-0	0-0	0-0	0	2	2	1	0	0	0	0	0	3
15	Spurgeon, Jake		1-4	0-3	0-0	0	0	0	0	2	1	0	0	0	8
23	Nettles, Aaron		0-2	0-2	0-0	2	1	3	2	0	0	0	0	0	9
	Team					1	5	6							
	Totals		22-66	7-32	8-13	15	23	38	23	59	12	16	4	4	200

FG % 1st Half: 9-29 31.0% 2nd half: 13-37 35.1% Game: 22-66 33.3% Game: 15.4% Game: 5.20 Game: 7-32 21.9% FT % 1st Half: 6-11 54.5% 2nd half: 2-2 100.0 Game: 8-13 61.5%

Officials: Mike Reed, Kevin Brill, Mike Scyphers Technical fouls: California-None. Seattle University-None. Attendance: 2418

Score by periods	1st	2nd	Total
California	34	47	81
Seattle University	28	31	59

Last FG - CAL 2nd-04:25, SU 2nd-00:16. Largest lead - CAL by 24 2nd-04:09, SU by 4 1st-11:05. CAL led for 32:20. SU led for 04:26. Game was tied for 03:14. Points Paint T/O Chance Break Bench CAL 38 14 11 10 19 SU 26 5 17 2 18

> Score tied - 4 times. Lead changed - 7 times.

GAME 13: PORTLAND STATE 106, CALIFORNIA 81

Dec. 21, 2017 - Berkeley, Calif.

Portland St. 106 • 10-3

Po	rtland St. 106 ● 10-3														
			Total	3-Ptr		Rel	oour	ıds							
##	Player		FG-FGA	FG-FGA	FT-FTA	Off	Def	Tot	PF	TP	Α	TO	Blk	Stl	Min
1	Hollins, Brandon	f	6-6	0-0	0-0	1	5	6	4	12	1	1	0	2	22
44	Edwards, Ryan	С	4-6	0-1	1-2	2	1	3	5	9	0	0	7	0	14
0	Canda, Bryce	g	9-17	3-9	2-2	3	2	5	0	23	4	2	0	3	35
23	Woods, Holland	g	3-6	1-2	5-7	0	4	4	3	12	13	1	0	1	35
3	North, Deontae	g	5-15	2-6	8-10	2	2	4	4	20	3	3	0	2	30
10	Wilson, Devyn		1-2	0-1	0-0	0	0	0	1	2	0	0	0	0	5
11	Strickland, Deante		0-1	0-0	0-0	0	0	0	0	0	0	0	0	0	2
13	Orme, Jamie		4-9	0-2	4-4	1	2	3	3	12	1	1	2	2	18
15	Tucker, Braxton		0-4	0-0	1-2	1	0	1	3	1	0	0	0	0	11
2	Mayhew, Michael		5-10	5-10	0-0	1	2	3	3	15	3	1	0	1	23
25	Brown, Derek		0-1	0-0	0-0	0	0	0	2	0	1	1	0	1	3
30	Carter, Vonte		0-0	0-0	0-0	0	0	0	0	0	0	0	0	0	2
	Team					3	0	3							
	Totals		37-77	11-31	21-27	14	18	32	28	106	26	10	9	12	200

FG % 1st Half: 20-37 54.1% 2nd half: 17-40 42.5% Game: 37-77 48.1% 3FG % 1st Half: 7-16 43.8% 2nd half: 4-15 26.7% Game: 11-31 35.5% FT % 1st Half: 9-11 81.8% 2nd half: 12-16 75.0% Game: 21-27 77.8%

California 81 • 6-7

Cal	1101111a ot • 0-7														
			Total	3-Ptr		Reb	oun	ds							
##	Player		FG-FGA	FG-FGA	FT-FTA	Off	Def	Tot	PF	TP	Α	TO	Blk	Stl	Min
10	Sueing, Justice	f	0-5	0-1	9-9	0	5	5	3	9	0	2	1	1	19
24	Lee, Marcus	f	5-8	0-0	5-6	3	6	9	3	15	0	1	0	0	25
1	McNeill, Darius	g	2-7	0-2	6-8	0	3	3	0	10	1	4	0	2	26
14	Coleman, Don	g	7-15	0-2	5-9	3	0	3	2	19	0	6	0	2	34
21	Hamilton, Nick	g	1-2	0-0	0-0	3	2	5	4	2	4	2	0	1	19
12	McCullough, Austin		0-0	0-0	0-0	0	2	2	0	0	0	0	0	0	9
2	Harris-Dyson, Juhwan		3-6	0-0	2-4	0	1	1	1	8	1	3	0	1	20
22	Okoroh, Kingsley		3-5	0-0	1-2	2	4	6	3	7	0	2	7	1	27
25	Winston, Deschon		4-6	0-2	2-3	0	1	1	2	10	0	5	0	0	14
34	Anticevich, Grant		0-1	0-1	1-2	1	2	3	1	1	0	0	0	0	5
42	Welle, Cole		0-1	0-0	0-0	1	0	1	2	0	0	0	0	0	2
	Team					4	1	5				1			
	Totals		25-56	0-8	31-43	17	27	44	21	81	6	26	8	8	200

FG % 1st Half: 13-28 46.4% 2nd half: 12-28 42.9% Game: 25-56 44.6% 3FG % 1st Half: 0-4 0.0% 2nd half: 0-4 0.0% Game: 0-8 0.0% FT % 1st Half: 11-19 57.9% 2nd half: 20-24 83.3% Game: 31-43 72.1%

Officials: Verne Harris, Deron White, Jeff Wooten Technical fouls: Portland St.-Hollins, Brandon. California-Hamilton, Nick. Attendance: 6589

Score by periods	1st	2nd	Total
Portland St.	56	50	106
California	37	44	81

Last FG - PSU 2nd-00:32, CAL 2nd-00:59. Largest lead - PSU by 28 1st-03:07, CAL None. PSU led for 39:03. CAL led for 00:00. Game was tied for 00:28.

	In	Off	2nd	Fast	
Points	Paint	T/O	Chance	Break	Bench
PSU	44	40	14	26	30
CAL	46	15	17	12	26

GAME 14: CALIFORNIA AT STANFIRD Dec. 30, 2017 - Stanford, Calif.

GAME 16: CALIFORNIA VS. UCLA Jan. 6, 2018 - Berkeley, Calif.

GAME 15: CALIFORNIA VS. USC Jan. 4, 2018- Berkeley, Calif.

THE LAST TIME...

INDIVIDUAL

SCORING

Cal player scored 30 or more points: 30, Darius McNeill vs CSU Fullerton

Dec. 16, 2017

Cal player scored 35 or more points: 35, Don Coleman vs. Wichita State

Nov. 20, 2017 Cal player scored 40 or more points:

41, Leon Powe vs. Oregon March 10, 2006

Cal player made 15 or more field goals: 17, Mark McNamara vs. Seattle Pacific

Dec. 22, 1980 (17-18)

Cal player made 5 or more three-pointers:

6, Darius McNeill vs CSUN Nov. 28, 2017 (6-7)

Cal player made 15 or more free throws:

15, Charlie Moore vs. UC Irvine Nov. 16, 2016 (15-17)

Opponent player scored 30 or more points:

30, Kyle Allman, CSU Fullerton Dec. 16, 2017

Opponent player scored 35 or more points:

39, DaVonte Lacy, Washington State Feb. 12, 2014

Opponent player scored 40 or more points:

61, Eddie House, Arizona State Jan. 8, 2000

Opponent player made 15 or more field goals:

18, Eddie House, Arizona State Jan. 8, 2000 (18-30)

Opponent player made 5 or more three-pointers:

5, Michael Mayhew, Portland State Dec. 21, 2017 (5-10)

Opponent player made 15 or more free throws:

17, Terry Allen, Richmond Nov. 27, 2015 (17-21)

REBOUNDING

Cal player had 15 or more rebounds:

18, Kingsley Okoroh vs. UC Riverside Nov. 10, 2017

Cal player had 20 or more rebounds:

20, Ivan Rabb at UCLA Jan. 5, 2017

Opponent player had 15 or more rebounds:

15, Jordan Bell March 10, 2017

OTHER STATISTICS

Cal player had 10 or more assists:

10, Tyrone Wallace vs. Oregon State March 10, 2016

Cal player had 5 or more steals:

5, Darius McNeill vs CSU Fullerton Dec. 16, 2017

Cal player had 4 or more blocked shots:

7, Kingsley Okoroh vs Portland State Dec. 21, 2017

Opponent player had 10 or more assists:

13, Holland Woods, Portland State Dec. 21, 2017

Opponent player had 5 or more steals:

5, Jordan Adams, UCLA Feb. 19, 2014

Opponent player had 4 or more blocked shots:

7, Ryan Edwards, Portland State Dec. 21, 2017

TEAM

SCORING

Cal scored 90 or more points:

95 vs CSU Fullerton (89, OT), Dec. 16, 2017

Cal scored 100 or more points:

105 vs. Arizona (107), Feb. 5, 2011 Cal scored under 50 points:

46 vs. Colorado (54), March 4, 2017 Cal scored under 40 points:

37 vs. Washington State (59), Jan. 14, 1988 Cal scored under 30 points:

24 vs. San Francisco (33), Jan. 28, 1956 Cal made 40 or more field goals:

40 vs. Texas Southern, Nov. 30, 1997 Cal made 45 or more field goals:

45 vs. UC Davis, Jan. 13, 1983

Cal made 10 or more three-pointers: 10, vs. Wichita State, Nov. 20, 2017

Cal made 15 or more three-pointers:

16 at Arizona, March 5, 2009 Cal made 30 or more free throws:

31 vs Portland State, Dec. 21, 2017 Cal made 35 or more free throws: 39 vs. Stanford, Jan. 19, 1985

Cal attempted 50 or more free throws:

50 vs. Cal State Northridge, Nov. 16, 2010 Opponent scored 90 or more points:

106, Portland State, Dec. 21, 2017 Opponent scored 100 or more points: 106, Portland State, Dec. 21, 2017

Opponent scored under 50 points: Cal (76) vs Oregon State, Feb. 24, 2017

Opponent scored under 40 points:

36, San Jose State at Cal (81), Dec. 7, 2011 Opponent scored under 30 points:

27, Eastern Washington at Cal (56), Nov. 16, 2002 **Opponent made 40 or more field goals:** 43, at Washington, Feb. 10, 2011

Opponent made 45 or more field goals: 45, at Washington, Feb. 12, 1981

Opponent made 10 or more three-pointers:

11, Portland State, Dec. 21, 2017 Opponent made 15 or more three-pointers:

16, Cal Poly, Nov. 12, 2017 Opponent made 30 or more free throws:

30, Stanford, Jan. 14, 2016 Opponent made 35 or more free throws:

35, at Arizona, Feb. 7, 1993

REBOUNDING

Cal had 50 or more rebounds:

50, vs. San Diego State, Nov. 21, 2016 Cal had 60 or more rebounds: 73 vs. Portland, Nov. 27, 1976

Opponent had 50 or more rebounds: 53, vs. USC, March 12, 2009

OTHER STATISTICS

Cal had 20 or more assists:

20 vs. Arizona State, Jan. 1, 2017 Cal had 25 or more assists:

26 vs. Alcorn State, Nov. 14, 2014 Cal had 10 or more steals:

10 vs. CSU Fullerton, Dec. 16, 2017 Cal had 15 or more steals:

16 at Colorado, Jan. 27, 2013 Cal had 5 or more blocked shots:

7 vs Portland State, Dec. 21, 2017

Cal had 7 or more blocked shots:

7 vs Portland State, Dec. 21, 2017 Opponent had 20 or more assists: 26, Portland State, Dec. 21, 2017 Opponent had 25 or more assists: 26, Portland State, Dec. 21, 2017 Opponent had 10 or more steals: 12, Portland State, Dec. 21, 2017

Opponent had 15 or more steals: 16, Wisconsin, Dec. 2, 2012

Opponent had 5 or more blocked shots: 9, Portland State, Dec. 21, 2017

Opponent had 7 or more blocked shots: 9, Portland State, Dec. 21, 2017

MISCELLANEOUS

Cal had a 5 or more game winning streak: 5, Jan. 21, 2017 to Feb. 11, 2017 Cal had a 10 or more game winning streak: 19, Jan. 4, 1960 to March 18, 1960

Cal had a 15 or more game winning streak: 19, Jan. 4, 1960 to March 18, 1960

Cal had a 20 or more game winning streak: 25, Jan. 7, 1959 to Dec. 30, 1959 Cal played an overtime game:

Cal 77, Utah 75 (20T) on Feb. 2, 2017

NATIONAL RANKINGS

Cal beat a Top 25 team at home:

Cal 83, No. 11 Oregon 63, Feb. 11, 2016 Cal beat a Top 10 team at home:

Cal 60, No. 1 Arizona 58, Feb. 1, 2014 Cal beat a Top 5 team at home:

Cal 60, No. 1 Arizona 58, Feb. 1, 2014 Cal beat a No. 1 team at home:

Cal 60, No. 1 Arizona 58, Feb. 1, 2014 Cal beat a Top 25 team on the road:

Cal 74, No. 25 USC 73, Jan. 8, 2017 Cal beat a Top 10 team on the road: Cal 77, No. 7 Arizona 69, Feb. 10, 2013

Cal beat a Top 5 team on the road: Cal 76, No. 4 UCLA 69 OT, March 8, 2007

(Pac-10 Tournament, Los Angeles, CA) Cal beat a No. 1 team on the road:

No. 2 Cal 77. No. 1 Cincinnati 69. March 17. 1960 (NCAA Final Four, San Francisco, CA)

Cal was ranked in the AP Top 25: No. 25 on Nov. 14, 2016

Cal was ranked in the AP Top 20: No. 14 on Nov. 23, 2015

Cal was ranked in the AP Top 15:


No. 14 on Nov. 23, 2015 Cal was ranked in the AP Top 10:

No. 6 on Nov. 19, 1993 Cal was ranked in the AP Top 5: No. 2 on March 18, 1960

Cal was ranked No. 1 by AP:

Never

BROADCAST ROSTER



JACOB ORENDER Guard, 6-0, 175, Jr., TR Jacksonville Beach, Fla. Lafayette College



DARIUS MCNEILL Guard, 6-3, 175, Fr., HS Houston, Texas Westfield HS



JUHWAN HARRIS-DYSON Guard, 6-5, 198, Fr., HS Northridge, Calif. Heritage Christian



PARIS AUSTIN
Guard, 6-0, 175, Jr., TR
Oakland, Calif.
Boise State



JUSTICE SUEING Forward, 6-7, 209, Fr., HS Honolulu, Hawai'i Mater Dei



AUSTIN MCCULLOUGH Guard, 6-4, 197, Fr., HS Birmingham, Ala. Portage HS



JULES ERVING
Forward, 6-6, 185, Fr., HS
Atlanta, Ga.
Holy Innocents Episcopal



DON COLEMAN
Forward, 6-3, 193, Jr., 1V
Augusta, Ga.
Lawson State CC



ROMAN DAVIS
Forward, 6-7, 204, So., 1V
Carson, Calif.
Windward HS



DEREK KINGGuard, 6-3, 200, Sr., 1V
Shanghai, China
Foothill CC



NICK HAMILTON Guard, 6-3, 201, Sr., 3V Los Angeles, Calif. Westchester HS



KINGSLEY OKOROH Center, 7-1, 267, Sr., 3V Derby, England Westwind Prep (Phoenix, Ariz.)



MARCUS LEE Forward, 6-11, 225, Sr., TR Antioch, Calif. Kentucky



DESCHON WINSTON Guard, 6-2, 175, Fr., HS Lake Balboa, Calif. Birmingham HS



GRANT ANTICEVICH Forward, 6-8, 217, Fr., HS Sydney, Australia Newington College



COLE WELLE Forward, 6-8, 230, Sr., 3V Aptos, Calif. Aptos HS



WYKING JONES

Head Coach

First Year



TIM O'TOOLE
Associate Head Coach
Second Year



CHRIS WALKER
Assistant Coach
First Year



THEO ROBERTSON
Assistant Coach
First Year