STANFORD

MEN'S BASKETBALL

Stanford Athletic Communications Doug Drabik • Assistant Director Cell: 650.683.5528 ddrabik@stanford.edu

California • Feb. 18 • Haas Pavilion • Berkeley. Calif. • 5:00 p.m. PT • ESPNU

	_	
Date	Opponent	
N10	Cal Poly	W, 87-62
N12	Pacific	
N14	Eastern Washington	
N17	Northeastern	
N20	#9 North Carolina	L, 96-72
N23	vs. #7 Florida (1)	L, 108-87
N24	vs. Ohio State (1)	L, 79-71
N 26	vs. Portland State (1)	L, 87-78
N29	Montana	W, 70-54
D3	at Long Beach State	L, 76-68
D15	Denver	W, 75-62
D17	San Francisco	W, 71-59
D21	vs. #14 Kansas (2)	L, 75-54
D30	California	L, 77-74
J4	• UCLA	.W, 107-99 (2OT)
J7	• USC	W, 77-76
J11	 at Washington State 	W, 79-70
J13	 at Washington 	W, 73-64
J17	• #16 Arizona State	W, 86-77
J20	• #14 Arizona	
J24	• at USC	L, 69-64
J27	• at UCLA	L, 89-73
F1	Oregon State	W, 80-71
F3	• Oregon	W, 96-61
F8	• at Utah	L, 75-60
F11	• at Colorado	L, 64-56
F18	• at California	5:00 p.m.
F22	Washington	6:00 p.m.
F24	Washington State	4:00 p.m.
M1	• at Arizona	
М3	• at Arizona State	
M7-10	Pac-12 Tournament (3)	TBD

(1) PK80 Invitational - Portland, Ore.

(2) Golden1 Credit Union Center - Sacramento, Calif.

(3) T-Mobile Arena – Las Vegas, Nev.

Home games in BOLD | • Pac-12 Conference game



California	8-18, 2-11
Stanford	
Series Record	California leads 149-120
Television	.ESPNU [Roxy Bernstein, Corey Williams
	Sports Network [Scott Reiss, John Platz



BATTLE OF THE BAY

Stanford continues its road swing with its shortest trip of the year, as the Cardinal makes the 50-mile trek from Maples Pavilion to Haas Pavilion to face California in Berkeley Sunday night.

INSIDE THE RIVALRY

- Stanford and California meet for the 270th time. The Golden Bears hold a 149-120 edge.
- The Cardinal has won seven of its past 11 meetings with the Bears.
- Only twice in the last seven seasons has one team in the rivalry swept the season series, when Stanford achieved the feat in 2013 and 2015.
- Stanford has lost its last two games at Haas Pavilion by an average of 13.5 points.
- The Cardinal's last victory in Berkeley was a 69-59 win on Jan. 14, 2015.
- Michael Humphrey, Dorian Pickens and Robert Cartwright are the only three current members of the Cardinal to play in a Stanford win at Cal.

CROWDED PAC-12 RACE

Stanford (7-6) enters the weekend tied in the loss column with Utah, Oregon and Washington for fourth place in the standings. Stanford's seven conference wins so far are one more than its win total from all of last season's league slate. The Cardinal opened Pac-12 play with a 5-1 mark for the second time in the last 14 seasons. In January, Stanford won five consecutive conference games for the first time in 10 seasons and posted its first conference road sweep in eight seasons. Stanford enters the weekend with two games remaining against teams in the top six and three contests left against teams in the bottom six of the conference standings.

THE CAPTAINS IMPACT

Reid Travis, Dorian Pickens and Michael Humphrey were each voted to the role of the Peter Sauer Captainship, honoring the legacy of the late Peter Sauer, a team captain and leader of Stanford's 1998 Final Four team. The three captains account for 59.6 percent of the scoring average (44.5 out of 74.7 ppg) and 50.0 percent (18.9 out of 37.8 rpg) of the rebounding average.

PROJECTED LINEUP

No	. Name	Pos.	Yr.	Ht.	Wt.	PPG.	RPG.	Notes
1	Daejon Davis	G	Fr.	6-3	175	10.6	4.8 (a)	Has started all 24 games he's played, fourth in Pac-12 in assists (5.3) in league play
0	KZ Okpala	F	Fr.	6-8	195	8.9	2.9	Has played in last 14 games, started 12, averaging 9.1 ppg in Pac-12 play
11	Dorian Pickens	F	Sr.	6-5	215	15.1	3.8	1st-year captain, 170 career threes ranks 10th in school history (38 in last 12 games)
22	Reid Travis	F	Jr.	6-8	245	19.0	7.7	3-year captain, 4th in Pac-12 in scoring and 5th in rebounding, 8 double-doubles
10	Michael Humphrey	· F	Sr.	6-9	245	10.4	7.4	1st-year captain, ranks 7th in the Pac-12 in rebounding, 652 career rebounds
O	FF THE BENCH							
13	Oscar da Silva	F	Fr.	6-9	210	5.7	5.0	Candidate for the Pac-12 Sixth Man Award, leads Cardinal with 25 blocks
2	Robert Cartwright	G	So.	6-2	180	6.2	2.0	Has seen action in 20 games, fourth in the Pac-12 in assist/turnover ratio (2.4)
33	Trevor Stanback	F	Fr.	6-11	220	1.5	1.1	Career-highs in points (5), rebounds (5), blocks (3), minutes (19) at CU last game
20	Josh Sharma	С	So.	7-0	220	3.6	2.4	Career-high 14 points on 7-for-7 from floor in win over Arizona State
4	Isaac White	G	Fr.	6-1	185	7.1	1.5	Second on the team with 38 threes, posted five threes in a game twice
5	Kodye Pugh	F	Fr.	6-8	205	1.1	0.6	Has seen action in 14 games, missed several contests earlier with an ankle injury
25	Blake Pagon	G	So	6-4	190	0.0	0.8	Has played in 12 games overall, averaging 6.9 minutes



QUICK FACTS

Location	Stanford, Calif.
Founded	1891
Enrollment	16,770 (6,999 undergraduate)
Nickname	Cardinal
Colors	Cardinal and White
Conference	Pac-12
President	Marc Tessier-Lavigne
Director of Athletics	Bernard Muir
Faculty Representative	Pat Jones
Ticket Office Phone	1-800-STANFORD
Home Arena (Capacity)	Maples Pavilion (7,233)
Web Site	www.gostanford.com
Ticket Office Phone Home Arena (Capacity)	1-800-STANFORD Maples Pavilion (7,233)

HISTORY —

First Year	1913-14 (103 seasons)
All-Time Record	1,501-1,129 (.571)
NCAA National Championships.	1 (1942)
NCAA Tournament Appearances	17
NCAA Final Four Appearances	1998
Last NCAA Tournament Appe	earance2014

TEAM INFORMATION

2016-17 Record	14-17
Home: 10-5	Away: 1-10 Neutral: 3-2
2016-17 Conference Record	6-12
Conference Finish	9th
Starters Returning/Lost	4/1
Letterwinners Returning/Lost	10/4

COACHING STAFF

Anne and Tony Joseph Director of Men's Basketball					
Jerod Haase					
Seasons Second at Stanford, Sixth overall					
Alma MaterKansas '97					
Stanford Record27-30 (Second Season)					
Career Record107-82 (Sixth Season)					
James C. Gaither Assistant Coach of Men's Basketball.					
Jeff Wulbrun (Second Season)					
Alma Mater Cal State Fullerton '84					
Assistant CoachAdam Cohen (Second Season)					
Alma Mater Arizona '08					
Assistant CoachJesse Pruitt (Second Season)					
Alma Mater UC Davis '05					

SUPPORT STAFF =

Assistant to the Head Coach	Tom Orlich
Director of Operations	John Janovsky
Director of Basketball Development	Brandon Dunson
Athletic Trainer	Dominic Vincentini
Sports Performance Coach	Cory Schlesinger

COMMUNICATIONS

Assistant AD/Communications	Brian Risso
Asst. Dir. [MBB Contact]	Doug Drabik
Asst. Dir. [Secondary MBB Contact] .	Regina Verlengiere

PRONUNCIATIONS

Jerod HAASE	(rhymes with class)
DORIAN Pickens	(DOOR-E-N)
DAEJON Davis	(DAY-jon)
KEZIE Okpala	(KZ)
KODYE Pugh	(Cody)
ISAAC White	(EYE-ZACK)
Blake PAGON	(PAY-gen)

CARDINAL PLAYERS AGAINST CALIFORNIA

Ten active Stanford players have played against Cal. Junior Reid Travis is averaging 14.8 ppg in four games and senior Dorian Pickens is averaging 10.0 ppg in six games against the Bears.

Player vs. California	Games	Minutes	Points	Rebounds
Michael Humphrey	7	145	52	44
Dorian Pickens	6	159	60	20
Robert Cartwright	5	81	24	8 (assists)
Josh Sharma	5	62	19	18
Reid Travis	4	113	59	28
KZ Okpala	1	37	11	3
Daejon Davis	1	24	3	3 (assists)
Oscar da Silva	1	14	4	2
Isaac White	1	7	0	1
Kodye Pugh	1	2	0	1

PICKENS 10TH ON CAREER THREE POINTERS LIST

Senior Dorian Pickens, who missed 11 games with a foot injury, returned for the beginning of conference play. He ranks 10th in school history with 170 career three pointers. The forward has totaled 38 threes in the last 12 games. He leads the Pac-12 in threes per game (3.1) and is 10th in scoring (15.8 ppg) during conference play. Despite missing nearly half the season, Pickens leads the team with 42 threes. Earlier this season, Pickens became the 46th all-time and second active member of Stanford's 1,000-point club. He enters the California contest with 1,049 career points in 107 career games.

Career Three Point Field Goals

Nan	ne	Years	Total
1.	Chasson Randle	2011-15	304
2. 3.	Dion Cross	1992-96	241
3.	Jeremy Green	2008-11	228
<u>4.</u> 5.	Casey Jacobsen	1999-02	222
5.	Anthony Brown	2010-15	218
6.	Anthony Goods	2005-09	206
7.	Kris Weems	1995-99	201
8.	Chris Hernandez	2001-06	188
9.	Ryan Mendez	1996-01	178
10.	Dorian Pickens	2014-present	170

2017-18 ROSTER

NO.	NAME	POS.	HT.	WT.	YR. HOMETOWN (HIGH SCHOOL)
0	KZ Okpala	F	6-8	195	Fr. Los Angeles, Calif. (Esperanza HS)
1	Daejon Davis	G	6-3	175	Fr. Seattle, Wash. (Garfield HS)
2	Robert Cartwright	G	6-2	180	Jr. Pasadena, Calif. (Flintridge Prep)
4	Isaac White	G	6-1	185	Fr. Adelaide, Australia (Sacred Heart College)
5		F	6-8		, , ,
5	Kodye Pugh	-	0-8	205	Fr. Baltimore, Md. (Blair Academy (New Jersey))
10	Michael Humphrey	F	6-9	245	Sr. Phoenix, Ariz. (Sunnyslope HS)
11	Dorian Pickens	G	6-5	215	Sr. Phoenix, Ariz. (Pinnacle HS)
13	Oscar da silva	F	6-9	210	Fr. Munich, Germany (Ludwig Gymnasium)
14	Marcus Sheffield	G	6-5	180	Jr. Alpharetta, Ga. (Chattahoochee HS)
15	Rodney Herenton	G	6-1	155	So. Chicago, Ill. (Stevenson HS)
20	Josh Sharma	С	7-0	220	Jr. Lexington, Mass. (N. Mount Hermon School)
21	Cameron Walker	F	6-7	200	Jr. Santa Maria, Calif. (Righetti HS)
22	Reid Travis	F	6-8	245	Jr. Minneapolis, Minn. (DeLaSalle HS)
25	Blake Pagon	G	6-4	190	So. Haymarket, Va. (Battlefield HS)
33	Trevor Stanback	F	6-11	220	So. Pasadena, Calif (Maranatha HS)



TRAVIS AMONG RARE COMPANY

Junior Reid Travis is one of just 12 players in Stanford history with at least 1,200 career points and 650 career rebounds. He enters Sunday's game at California with 1,239 points and 652 rebounds.

Stanford players with at least 1,200 points and 650 rebounds

Player (Years)	Games	Points	Rebounds
Todd Lichti (1985-89)	124	2,336	697
Adam Keefe (1988-92)	125	2,319	1,119
Kimberly Belton (1976-80)	107	1,616	955
Howard Wright (1985-89)	124	1,599	860
John Revelli (1980-84)	100	1,592	798
Anthony Brown (2010-15)	144	1,562	691
Tim Young (1994-99)	132	1,544	1,070
Dwight Powell (2010-14)	136	1,465	853
Tom Dose (1961-64)	75	1,441	755
Rich Kelley (1972-75)	76	1,412	944
Lawrence Hill (2005-09)	131	1,404	661
Reid Travis (2015-present)	89	1,239	652

TRAVIS AMONG NATION'S ELITE POST PLAYERS

Junior Reid Travis is fourth in the Pac-12 in scoring (19.0 ppg) and fifth in rebounding (7.7 rpg). Travis and Arizona's DeAndre Ayton are the lone players to rank in the top five of the conference in both scoring and rebounding. Travis ranks in the top-seven in the Pac-12 in 11 categories overall. The junior matched his career-high with 29 points in wins over USC and San Francisco this season. He became the 45th member of Stanford's 1,000-point club earlier this year and enters the California game with 1,239 points and 652 rebounds in his 89-game career so far.

Travis ranks in the top seven in the Pac-12 in 11 categories

Category	Conference Rank	Total
Free Throws Attempted	1	183
Total Field Goals Attempted	1	343
Total Field Goals Made	2	180
Total Points	3	494
Double Doubles	3	8
Rebounding Average	4	7.7
Scoring Average	5	19.0
Total Rebounds	5	200
Free Throws Made	6	121
Field Goal Percentage	7	52.5
Offensive Rebounding	7	2.4

TRAVIS COMPARED TO THE KARL MALONE AWARD FINALISTS

While Reid Travis was not included among the recently-announced 10 finalists for the Karl Malone Power Forward of the Year Award, his stats stack up with the listed finalists below. Stanford's strength of schedule is the third-highest among teams with the listed finalists.

Player	School	Scoring	Rebounding	RPI	sos
Luke Maye	North Carolina	18.3	10.4	8	3
Robert Williams	Texas A&M	10.8	9.5	18	5
Reid Travis	Stanford	19.0	7.7	96	24
Marvin Bagley III	Duke	21.2	11.4	7	29
Wendell Carter Jr.	Duke	14.4	9.5	7	29
DeAndre Ayton	Arizona	19.5	10.7	17	47
Yante Maten	Georgia	19.5	8.7	69	62
Gary Clark	Cincinnati	12.8	8.8	9	72
Nick King	Middle Tenn. St.	21.4	8.2	26	75
Jordan Murphy	Minnesota	17.4	11.5	134	97
Mike Daum	South Dakota St.	23.3	10.0	65	211
					_



Opponent	G	G	F	F	C
Cal Poly	Cartwright	White	Pickens	Travis	Humphrey
Pacific	Davis	White	Pickens	Travis	Humphrey
E. Washington	Davis	White	da Silva	Travis	Humphrey
Northeastern	Davis	White	da Silva	Travis	Humphrey
North Carolina	Davis	White	da Silva	Travis	Humphrey
vs. Florida	Davis	White	da Silva	Travis	Humphrey
vs. Ohio State	Davis	White	da Silva	Travis	Humphrey
vs. Portland State	Davis	White	da Silva	Travis	Humphrey
Montana	Davis	Cartwright	da Silva	Travis	Humphrey
at Long Beach State	Cartwright	White	da Silva	Travis	Humphrey
Denver	Davis	Cartwright	Pugh	Travis	Humphrey
San Francisco	Davis	Cartwright	da Silva	Travis	Humphrey
vs. Kansas	Davis	Cartwright	da Silva	Travis	Humphrey
California	Davis	Okpala	Pickens	Travis	Humphrey
UCLA	Davis	Okpala	Pickens	Travis	Humphrey
usc	Davis	Okpala	Pickens	Travis	Humphrey
at WSU	Davis	da Silva	Pickens	Travis	Humphrey
at Washington	Davis	Okpala	Pickens	Travis	Humphrey
Arizona State	Davis	Okpala	Pickens	Travis	Humphrey
Arizona	Davis	Okpala	Pickens	Travis	Humphrey
at USC	Davis	Okpala	Pickens	Travis	Humphrey
at UCLA	Davis	Okpala	Pickens	Travis	Humphrey
Oregon State	Davis	Okpala	Pickens	Travis	Humphrey
Oregon	Davis	Okpala	Pickens	Travis	Humphrey
at Utah	Davis	Okpala	Pickens	Travis	Humphrey
at Colorado	Davis	Okpala	Pickens	Travis	Humphrey
at California					
Washington					
WSU					
at Arizona					

CAREER STARTS

Name	Career	2017-18
Michael Humphrey	84	26
Dorian Pickens	66	15
Reid Travis	73	26
Robert Cartwright	19	6
Marcus Sheffield	9	
Isaac White	9	9
Daejon Davis	24	24
Oscar da Silva	11	11
KZ Okpala	12	12
Kodye Pugh	1	1
Cameron Walker	1	



Stanford's Record When

Scoring First	9-4
Opponent Scores First	4-9
Lead at Half	10-3
Trail at Half	3-9
Tied at Half	0-1
Overtime	1-0
vs. Top 25	1-4
Decided by 1-4 Points	1-2
Decided by 5-9 Points	6-6
Decided by 10+ Points	6-5
Scoring 100+	1-0
Scoring 90-99	1-0
Scoring 80-89	3-1
Scoring 70-79	8-7
Scoring 60-69	0-4
Scoring 50-59	0-1
Scoring 40-49	0-0
Opp. Scoring 100+	0-1
Opp. Scoring 90-99	1-1
Opp. Scoring 80-89	1-2
Opp. Scoring 70-79	4-5
Opp. Scoring 60-69	4-2
Opp. Scoring 50-59	3-0
Opp. 49 or Fewer	0-0
Shoot 50% or better	8-2
Opp. shoots 50% or better	0-6
Better FG% than Opp.	12-1
FG% is Equal	0-0
Opp. Better FG%	1-12
Outrebounding Opp.	11-9
Rebounds are Equal	1-0
Outrebounded by Opp.	1-4
Fewer TO than Opp.	5-1
Turnovers are Equal	0-2
More TO than Opp.	8-10
6 in Double Figures	0-0
5 in Double Figures	2-0
4 in Double Figures	5-5
Bench Scores More	5-4
Opp. Bench Scores More	8-9
Bench scoring tied	0-0
Wearing Black	1-1
Wearing White	8-4
Wearing Cardinal	1-6
Wearing Gray	3-2
On ESPN/2/U	2-6
On Pac-12 Networks	7-3
On FS1	3-2
On FOX	1-0
On CBS	0-1

LAST TIME OUT

Stanford stormed back in the second half to cut a 16-point deficit down to one, but could not catch Colorado in the end as the Buffaloes outlasted the Cardinal 64-56 Sunday in Boulder. Dorian Pickens scored 10 of his game-high 18 points in the second half, including a key three during a late Stanford run. Davis finished with 12 points and Travis added 10 points and six rebounds to round out the Cardinal in double figures in the contest.

WINNING THE BATTLE OF THE BOARDS

Reid Travis and Michael Humphrey have helped Stanford win the rebounding battle in 20 of 26 games this year, including 16 of the last 19 contests. The Cardinal is third in the Pac-12 in rebounding at 37.8 rpg. Only one opponent (USC's Chimezie Metu, 12 pts, 10 rebs.) has recorded a double-double against Stanford in the last 31 games, dating back to last season.

YOUTH MOVEMENT

One of the top recruiting classes in school history has played a big role in its first season on The Farm. Each of the Cardinal's four freshmen have started at least one game and three - Daejon Davis, Oscar da Silva and Isaac White - started together in six games. At least two freshmen have started in 24 games and at least one freshman has started in all 26 games.

All four average at least 20 minutes per game. Davis leads the Cardinal in assists (4.8 apg), White is second on the team in three pointers (38) and da Silva leads the Cardinal in blocks (25). KZ Okpala, who made his collegiate debut 14 games ago, is averaging 8.9 ppg in 27.0 mpg.

In the win over Arizona State, Stanford's final 16 points were scored by freshmen. In the victory at Washington State, Stanford's four freshmen scored the first 23 points of the second half during the Cardinal's 21-3 run to erase its deficit en route to the road win.

Name	G-S	Minutes (avg.)	Points (avg.)	Rebounds (avg.)
Daejon Davis	24-24	30.2	10.6	4.8 (assists)
Oscar da Silva	26-11	25.2	5.7	5.0
KZ Okpala	14-12	27.0	8.9	2.9
Isaac White	25-9	20.7	7.1	1.5

DAVIS DIRECTING THE OFFENSE

Freshman Daejon Davis has started all 24 games he has played in. He averaged 15.0 points, 6.0 assists and 5.4 rebounds during Stanford's recent five-game winning streak. In his last 12 games, Davis is averaging 12.8 points and 5.5 assists per game.

Highlighting his play during conference action is the 50-foot heave to win the game at the buzzer against USC. The freshman registered career-highs in points (23) and assists (10) against UCLA on Jan 27. He has totaled 45 points and 17 assists in the two games against the Bruins this season. Davis has posted two double-doubles this season with 16 points and 10 rebounds in the win at Washington and the 23-point, 10-assist performance at UCLA.

DAVIS FOURTH FRESHMAN ALL-TIME TO WIN PLAYER OF THE WEEK

Freshman Daejon Davis, who averaged 15.5 points, 6.0 rebounds and 4.5 assists to lead Stanford to road wins at Washington State and Washington, was voted the Pac-12 Player of the Week Jan. 15. Davis was the fourth Stanford freshman to win conference Player of the Week honors in school history and the first since Jan. 29, 2007, joining Brook Lopez, Jason Collins and Howard Wright.

FLOOR BURNS STAT COMES TO THE FARM

During his standout collegiate career at Kansas, Jerod Haase was known for his energy and passion on the court, diving for loose balls and taking charges, whatever he could do to help his team win. During his time with the Jayhawks, the "floor burns" stat was created in his honor and is still tracked by the program. Haase totaled 167 in the 1996-97 season. For the second season, Stanford is tracking floor burns as an official stat throughout the year.

FLOOR BURNS

Daejon Davis75	Dorian Pickens25	Isaac White14
Michael Humphrey39	Reid Travis26	Kodye Pugh8
Oscar da Silva30	Josh Sharma21	Blake Pagon3
KZ Okpala27	Robert Cartwright14	TOTAL282



POST PRESENCE

Stanford's starting post players, Reid Travis and Michael Humphrey, have combined to average 29.4 points and 15.1 rebounds per game. The duo is second in the conference among starting post players in combined rebounding and fourth in combined scoring. Travis is fourth in the Pac-12 in scoring at 19.0 ppg and fifth in rebounding at 7.7 rpg. Humphrey is seventh in the conference in rebounding at 7.4 rpg to go along with 10.4 ppg.

OKPALA MAKING IMPACT IN CONFERENCE PLAY

Freshman KZ Okpala made his collegiate debut 14 games ago in Stanford's nonconference finale. The forward is fifth on the team in scoring at 8.9 ppg in 27.0 minutes per contest. Okpala, who has started 12 of the 14 games he has played in, has a pair of 20-point games against Washington State (21) and Oregon (20).

DAVIS' BUZZER-BEATER WAS FIRST IN 14 SEASONS

Daejon Davis' 50-foot shot to defeat USC at the buzzer Jan. 7 was the first game-winning buzzer-beater for the Cardinal in 14 seasons. On March 3, 2004, Matt Lottich hit a desperation three-pointer as time expired to give No. 1 and undefeated Stanford a 63-61 victory over Washington State at Beasley Coliseum. Davis' buzzer-beater was the first for the Cardinal at Maples Pavilion since Nick Robinson connected on a 35-foot running jumper at the buzzer to give No. 2 Stanford an 80-77 victory over No. 12 Arizona on Feb. 7, 2004.

PRESEASON HONORS FOR REID TRAVIS

Reid Travis, the Pac-12 Conference's leading returning scorer (17.4 ppg) and rebounder (8.9 rpg), entered the year with several preseason accolades.

- Naismith Trophy (National Player of the Year) preseason watch list
- Lute Olson Award (Player of the Year who played two years) watch list
- Oscar Robertson Trophy (Player of the Year) preseason watch list
- Karl Malone Award (Power Forward of the Year) preseason watch list
- Preseason All-America selection by ESPN's Jeff Goodman
- 29th best player in the nation by ESPN's college basketball analysts
- 30th best player in the nation by CBS Sports' basketball analysts
- Consensus preseason First Team All-Pac-12 selection

MOST POWER FIVE OPPONENTS IN FIVE YEARS

Stanford's challenging nonconference schedule included four opponents from power five conferences. The Cardinal played North Carolina (ACC), Florida (SEC), Ohio State (Big Ten) and Kansas (Big 12), with all but the UNC contest taking place away from Maples Pavilion. It's the most power five conference opponents in five years, since the Cardinal faced Missouri (SEC), Minnesota (Big Ten), NC State (ACC) and Northwestern (Big Ten) during its 2012 slate. Stanford went 1-3 in those games, defeating Northwestern (70-68) on the road.

WIN NO. 100 FOR HAASE

The Dec. 17 victory over San Francisco was head coach Jerod Haase's 100th career coaching victory. He is in his sixth season as a head coach and second with Stanford, following four successful seasons at UAB. He is 26-28 in his second season as head coach of the Cardinal.

WHITE POSTS BEST DEBUT MARK SINCE 1977

Freshman Isaac White's 17-point performance against Cal Poly in the season opener on Nov. 10 was the second-most points by a true freshman in his collegiate debut in the 103-year history of the program. White ranks sixth on the team in scoring at 7.1 ppg.

PETER SAUER CAPTAINSHIP

Jerod Haase announced the establishment of the Peter Sauer Captainship this season, naming Reid Travis, Dorian Pickens and Michael Humphrey captains. The three wear patches on their uniforms honoring the legacy of the late Peter Sauer, a team captain and leader of Stanford's 1998 Final Four team. Stanford will celebrate the 20-year anniversary of the 1998 Final Four team Feb. 24 vs. Washington State.

THE FOURTH-YEAR CLASS

The four members of Stanford's fourth-year class - Reid Travis, Dorian Pickens, Michael Humphrey and Robert Cartwright - accounted for 62.6 percent of the team's scoring and 55.4 percent of the team's rebounding last season. Pickens and Humphrey are true seniors, while Travis and Cartwright have each had their medical hardship waivers granted and are redshirt juniors with another year of eligibility remaining after this season. Cartwright missed the entire 2015-16 season with a compound fracture of his right forearm sustained in preseason practice on Nov. 2, 2015. Travis was forced to miss the final 22 games of the 2015-16 season with a right leg injury.

TOP-TIER RECRUITING CLASS

After signing a consensus top-25 national recruiting class last season, the Cardinal once again inked one of the nation's top classes for 2018. On Nov. 8, Stanford announced the signing of 6-5 guard Cormac Ryan from New York, New York, and 7-0 forward Keenan Fitzmorris of Overland Park, Kansas, Fitzmorris is the younger brother of Stanford women's volleyball All-American Audriana Fitzmorris.

SEEING DOUBLE

Stanford individuals have totaled 16 double-doubles in 26 games, with eight from Reid Travis, four Michael Humphrey, two from Daejon Davis and one each from Dorian Pickens and Oscar da Silva.

Player	Opponent	Minutes	Points	Rebounds
Reid Travis	Cal Poly	35	26	12
Michael Humphrey	Pacific	31	26	18
Oscar da Silva	Eastern Washingto	n 38	12	17
Michael Humphrey	Northeastern	31	17	11
Reid Travis	Portland State	34	28	14
Michael Humphrey	Montana	27	12	12
Reid Travis	Long Beach State	39	26	11
Michael Humphrey	California	28	15	13
Dorian Pickens	UCLA	44	26	10
Reid Travis	UCLA	26	18	11
Reid Travis	USC	35	29	10
Daejon Davis	Washington	39	16	10
Reid Travis	Arizona State	36	18	10
Reid Travis	Arizona	36	20	10
Daejon Davis	UCLA	36	23	10 (assists)
Reid Travis	Colorado	31	16	10

FIFTH IN PAC-12 PRESEASON POLL

Stanford was selected fifth in the Pac-12 Conference media preseason poll. The Cardinal totaled 182 points to place fifth in a vote of the media members. Stanford was also picked fifth in the 2014-15 preseason poll. The Cardinal finished ninth in the conference last season.





0 KZ Okpala

F•6-8•195•Fr. Los Angeles, Calif. Esperanza HS



1 Daejon Davis

G•6-3•175•Fr. Seattle, Wash. Garfield HS




Robert Cartwright

G•6-2•180•R-Jr. Pasadena, Calif. Flintridge Prep



4 Isaac White

G•6-1•185•Fr. Adelaide, Australia Sacred Heart College HS



5 Kodye Pugh

F•6-8•205•R-Fr. Baltimore, Md. Blair Academy (N.J.)



10 Michael Humphrey

F•6-9•245•Sr. Phoenix, Ariz. Sunnyslope HS



11 Dorian Pickens

G•6-5•215•Sr. Phoenix, Ariz. Pinnacle HS



13 Oscar da Silva

F•6-9•210•Fr. Munich, Germany Ludwig Gymnasium




14 Marcus Sheffield

F•6-5•180•Jr. Alpharetta, Ga. Chattahoochee HS



Rodney Herenton

G•6-1•155•So. Chicago, Ill. Stevenson HS



20 Josh Sharma

C • 7-0 • 220 • Jr. Lexington, Mass. Northfield Mount Hermon School



21 Cameron Walker

F•6-7•200•Jr. Santa Maria, Calif. Righetti HS



Reid Travis

F•6-8•245•R-Jr. Minneapolis, Minn. DeLaSalle HS



25 Blake Pagon

G•6-4•190•So. Haymarket, Va. Battlefield HS



Trevor Stanback

F•6-11•220•So. Pasadena, Calif Maranatha HS



Jerod Haase

Anne and Tony Joseph Director of Men's Basketball



Jeff Wulbrun

James C. Gaither Assistant Coach of Men's Basketball



Adam Cohen

Assistant Coach



Jesse Pruitt

Assistant Coach



Tom Orlich

Assistant to the Head Coach



John Janovsky

Director of Operations



Brandon Dunson

Director of Basketball Development



Cory Schlesinger

Sports Performance Coach



Dominic Vincentini

Athletic Trainer



The Anne and Tony Joseph Director of Men's Basketball Jerod Haase

Overall: 107-83 (Sixth Season) Stanford: 27-30 (Second Season)

After being introduced as the Anne and Tony Joseph Director of Men's Basketball by Jaquish & Kenninger Director of Athletics Bernard Muir on March 25, 2016, Jerod Haase developed a strong relationship with his program and instilled an invested, tough and selfless attitude among his student-athletes.

In his first year at the helm of the Cardinal program, Stanford posted 14 wins against one of the toughest schedules in the nation. Redshirt sophomore Reid Travis earned First Team All-Pac-12 and NABC All-District honors, developing into one of the top players in the conference on both ends of the court. His program finished in the top-10 percent among men's basketball programs nationally in the classroom as well.

Haase and his staff signed a top-tier recruiting class that is rated as high as No. 10 nationally in the 2017 rankings, welcoming the four-member class to The Farm for the 2017-18 season.

Haase arrived on The Farm prior to the 2016-17 season after completing his fourth season as the head coach at UAB, where he led the Blazers to a regular-season Conference USA championship in 2016 and the program's 15th all-time NCAA Tournament appearance in 2015. Haase compiled an 80-53 overall record while improving the Blazers' win total every year.

Tabbed the 2016 Gene Bartow Conference USA Coach of the Year, Haase led the Blazers to a 26-5 overall record and a 16-2 conference mark while capturing their first regular-season title since 2011. Along the way, UAB established school records for overall victories (26), conference wins (16), road wins (10) and consecutive victories (14). Also named the 2016 National Association of Basketball Coaches (NABC) All-District Coach, Haase directed the Blazers to an NIT berth for the 12th time in school history. UAB also finished 16-0 at home in his final season at the helf of the Blazers, extending the nation's fifth-longest home winning streak to 25, while ranking among the nation's best in field goal percentage (.478 – 24th), assists per game (18.4 – 4th) and blocks per game (4th – 6.1).

Under Haase's guidance, UAB returned to the NCAA Tournament in 2015, shocking No. 3 seed Iowa State, 60-59, in the second round for the Blazers' first NCAA victory since 2005. UAB reached the Big Dance after claiming the program's first Conference USA Tournament title despite being seeded No. 4. The triumph marked UAB's first league tournament title since 1987, when the

HAASE'S HEAD COACHING CAREER

<u>Year</u>	School	Overall	Postseason
2012-13	UAB	16-17	
2013-14	UAB	18-13	
2014-15	UAB	20-16	NCAA Third Round
2015-16	UAB	26-7	NIT First Round
2016-17	Stanford	14-17	
2017-18	Stanford	13-13	
Sixth Season		107-83	2 Appearances

COACHING CAREER

2016-Present: Head Coach (Stanford)

2012-16: Head Coach (UAB)

2004-05, 2006-07, 2008-09: Director of Operations (North Carolina) **2003-04, 2005-06, 2007-08, 2009-12:** Assistant Coach (North Carolina)

1999-2003: Administrative Assistant (Kansas)

COLLEGE CAREER/HONORS

1992-93: California

1994-97: Kansas Big Eight Newcomer of the Year (1995)

Second Team All-Big Eight (1995)

Big Eight All-Defensive Team (1996)

Third Team All-Big XII (1996)

GTE Second Team Academic All-American (1996) GTE First Team Academic All-American (1997) Kansas Male Scholar Athlete of the Year (1997)

PERSONAL

Birthdate: April 1, 1974

Age: 42

Hometown: South Lake Tahoe, Calif.

Education: Kansas (B.S., Business Administration, 1997), Kansas (M.S., Business, 2000)

Wife: Mindy

Children: Gavin (11), Garrett (7) and Gabrielle (4)

Blazers won the Sun Belt Conference Tournament. More impressively, Haase successfully developed a roster comprised of 10 underclassmen – all players recruited by Haase and his staff – and finished 20-16 overall while guiding the third-youngest team in NCAA Division I.

The Blazers made impressive strides under Haase's leadership during the 2013-14 campaign, finishing 18-13 overall while notching three victories against teams that qualified for the NCAA Tournament. Of UAB's 18 victories, perhaps none were more impressive than the Blazers' 63-59 home win against No. 16 North Carolina. UAB was ranked in the top five nationally in rebounding throughout the season and finished the year ranked second in the country at 44.5 boards per game.

During Haase's first year with the Blazers in 2012-13, UAB won six of its final nine regular-season Conference USA games and collected a victory in the conference tournament.

Prior to arriving at UAB, Haase played for Roy Williams at Kansas and spent 13 years on Williams' staff with the Jayhawks and Tar Heels. A 1997 graduate of Kansas with a degree in business administration, Haase got his start as Kansas' Director of Operations from 1999-2003. During that time, the Jayhawks reached the 2002 Final Four and the national championship game in 2003.

When Williams was named head coach at North Carolina prior to the 2003-04 season, he brought Haase with him as an assistant coach and director of operations, a title Haase held from 2003-09. Haase then served exclusively as an assistant coach during his final three seasons with the Tar Heels.

A native of South Lake Tahoe, Haase attended California in 1992-93 before transferring to Kansas. He helped lead the Jayhawks to three consecutive conference titles and finished his career ranked in the school's top 10 in assists, three-point field goals and steals. Haase started 99 of 101 games at Kansas and scored 1,264 points, averaging 12.5 per game and reaching double figures 74 times. While at Kansas, Haase was a candidate for the Naismith and Wooden Awards.

As a senior in 1996-97, Haase started alongside Jacque Vaughn, Scot Pollard, Paul Pierce and Raef LaFrentz as Kansas finished with a 34-2 record while averaging 12.0 points per game despite playing with a broken wrist. As a sophomore in 1994-95, Haase averaged 15.0 points and was named the Big Eight Conference Newcomer of the Year and also tabbed a second-team all-conference selection.

Haase was a first-team GTE Academic All-American as a senior, a second-team Academic All-American as a junior and a three-time academic all-conference pick. The Jayhawks' Male Scholar-Athlete of the Year in 1997, Haase later earned a master's degree in business at Kansas in 2000.

 $Haase\ started\ 23\ games\ in\ 1992-93\ as\ a\ freshman\ at\ California, teaming\ with\ Jason\ Kidd\ in\ the\ backcourt.$

In 2017, Haase joined the National Advisory Board of the Positive Coaching Alliance, the organization that uses the power of positive reinforcement to pursue winning and the more important goal of teaching life lessons through sports.

Haase, 42, and his wife, the former Mindy Meidinger, have three children: Gavin (11), Garrett (7) and Gabrielle (4).



0 • F • KZ OKPALA • FR • 6-8 • 195 • LOS ANGELES, CALIF. • ESPERANZA HS • UNDECLARED



CAREER HIGHS

Points	21, at Washington State (1/11/18)
Rebounds	7, vs. Arizona (1/20/18)
Assists	
Steals	3, vs. USC (1/7/18)
Minutes	37, vs. California (12/30/17)

SEASON HIGHS

Points	21, at Washington State (1/11/18)
Rebounds	7, vs. Arizona (1/20/18)
Assists	
Steals	
Minutes	37, vs. California (12/30/17)

2017-18 (Career)

7 (7)

0 (0)

2 (2)

0 (0)

Arizona St

Category

Double-doubles

Double-figure pts.

Double-figure reb.

20-point games

30-point games

2017-18 GAME-BY-GAME

Opponent	Min.	FG	3F6	FT	0	D	R	PF	A	TO	В	S	Pts
Cal Poly				DNP									
Pacific				DNP									
EWU				DNP									
Northeastern DNP													
N. Carolina				DNP									
Florida				DNP									
Ohio St.				DNP									
Portland St.				DNP									
Montana				DNP									
Long Beach St	t			DNP									
Denver				DNP									
San Francisco				DNP									
Kansas	28	2-8	1-2	1-2	0	2	2	3	0	0	1	2	6
California*	37	3-9	0-1	5-12	1	2	3	2	3	2	1	1	-11
UCLA*	34	5-16	0-2	3-6	2	2	4	5	1	0	0	0	13
USC*	25	5-11	0-2	1-2	1	2	3	4	0	0	0	3	-11
Wash. St.	29	6-11	1-2	8-9	1	2	3	3	0	3	0	0	21
Washington*	30	3-8	0-1	4-9	1	2	3	2	1	3	0	0	10
Arizona St.*	34	1-8	0-1	2-4	1	3	4	3	5	2	1	0	4
Arizona*	30	3-10	0-1	4-4	3	4	7	2	0	2	0	0	10
USC*	19	1-4	0-0	1-2	1	2	3	0	1	4	0	0	3
UCLA*	15	0-2	0-1	1-2	1	0	1	3	1	2	0	0	1
Oregon St.*	28	4-7	0-0	1-3	0	0	0	3	0	4	2	0	9
Oregon*	33	9-12	2-4	0-0	2	3	5	0	4	1	0	0	20
Utah*	16	1-4	0-0	0-0	0	2	2	5	2	2	1	0	2
Colorado*	20	1-2	1-1	0-0	0	0	0	3	1	4	0	0	3
Washington													
Wash. St.													
Arizona													

- Made collegiate debut 14 games ago, has started 12 contests
- Is averaging 27.0 minutes and 8.9 points in his 14 games
- Season-best 21 points in 29 minutes at Washington State
- Played most minutes on roster (37) against Cal, posting 11 pts.
- · 20-point game in 33 minutes against Oregon
- Made collegiate debut vs. Kansas with six points in 28 minutes
- 2017 graduate of Esperanza High School in Anaheim
- Ranked No. 27 by Scout, No. 30 by Rivals and No. 42 by ESPN
- · Orange County Register Boys Basketball Player of the Year
- · Ball Is Life All-American
- · Ranked as the top small forward in the state of California
- · Guided Esperanza HS to its first CIF State Division II championship in school history
- · Set Esperanza High School's single-season record for scoring average
- Averaged 30 points, 11 rebounds and two blocks per game as a senior in 2017
- · Posted 974 points during his senior campaign, one of the highest totals in Orange County history
- Established a school single-game record 46 pts (breaking own record) in a win over Crossroads
- Two-time Crestview League Player of the Year (junior and senior season)
- Growth spurt transformed the 5-10 freshman in 2014 to a 6-8 senior in 2016

CAREER STATISTICS

Year	G-Gs	Min	Fg-Fga	Pct	3р-3ра	Pct	Ft-Fta	Pct	Rel	Avg	Pf	Ast	То	Blk	St	Тр	Avg
2017-18	14-12	378	44-112	.393	5-18	.278	31-55	.564	40	2.9	38	19	29	6	6	124	8.9

1 • G • DAEJON DAVIS • FR • 6-3 • 175 • SEATTLE, WASH. • GARFIELD HS • UNDECLARED

Category

Double-doubles

20-point games

30-point games

Double-figure pts.

Double-figure rebs.



CAREER HIGHS

Points	23, at UCLA (1/27/18)
Rebounds	. 10, at Washington (1/13/18)
Assists	
Steals	5, Denver (12/15/17)
Minutes	45, vs. UCLA (1/4/18)

SEASON HIGHS

Points	23, at UCLA (1/27/18)
Rebounds	. 10, at Washington (1/13/18)
Assists	10, at UCLA (1/27/18)
Steals	5, Denver (12/15/17)
Minutes	

2017-18 (Career)

2 (2)

1(1)

3 (3)

0(0)

13 (13)

- Has started all 24 games he has played in
- Fourth in the Pac-12 in assists (5.3 apg) in conference play
- Became fourth freshman in school history to be named Pac-12
 Player of the Week, first career double-double at Washington
- · Hit 50-foot buzzer-beater to give Stanford the win over USC
- Averaging 12.2 ppg in his last 10 games
- Has totaled 66 assists in the last 12 games
- Career-high 23-point, 10-rebound performance at UCLA
- Posted 22 points and seven rebounds in a career-long 45 minutes in win over UCLA at home
- 37 points, 10 rebounds, 9 assists and 5 steals in two-game span against Montana and Denver
- Finished with 17 points in 38 minutes against Montana
- · Served as the starting point guard in his collegiate debut against Pacific. Missed season opener
- · Posted 15 points in 26 minutes against Ohio State in the PK80
- Consensus top-50 prospect in 2017 class, ranked 39th by Scout, 58th by ESPN and 47th by Rivals
- Consensus top-15 national prospect at his position
- Selected to the 2015-16 USA Basketball Men's Junior National Team
- One of 18 finalists for the 2016 USA Basketball men's Under-17 World Championship Team
- Led the Garfield HS to Washington's Class 3A state championship game as a senior in 2017

CAREER STATISTICS

Year	G-Gs	Min	Fg-Fga	Pct	3р-3ра	Pct	Ft-Fta	Pct	Reb Av	g Pf	Ast	То	Blk	St	Тр	Avg
2017-18	24-24	725	86-186	.462	16-45	.356	67-99	.677	102 4.3	57	114	98	6	29	255	10.6

Call Poly DNP Pacific* 26 1-2 0-0 2-2 0 1 1 4 5 3 0 2 4 EWU* 32 0-5 0-0 2-4 3 3 6 1 3 4 0 0 2 Northeastern* 27 4-10 0-1 2-4 0 4 4 4 6 5 0 1 1 Northeastern* 27 4-10 0-1 2-4 0 4 4 4 6 5 0 1 1 Northeastern* 27 4-10 0-1 2-4 4 4 4 5 0 1 1 Horidate* 29 4-5 0-0 1-1 1 2 3 3 3 1 1 0 0 0 0 0 0 0 0 0 0 0 0 0 0 0 0	Opponent	Min.	FG	3FG	FT	0	D	R	PF	A	TO	В	S	Pts
EWU* 32 0-5 0-0 2-4 3 3 6 1 3 4 0 0 2 Northeastern* 27 4-10 0-1 2-4 0 4 4 4 6 5 0 1 10 N. Carolina* 28 3-5 0-0 4-6 0 8 8 3 3 5 0 1 10 Florida* 29 4-5 0-0 1-1 1 2 3 3 7 6 0 0 9 Ohio St.* 26 5-11 0-2 5-10 0 4 4 5 3 3 1 0 15 Portland St.* 32 2-5 1-2 3-6 1 3 4 1 5 11 1 0 8 Montana* 38 5-8 1-3 6-6 1 4 5 1 4 5 0 0 17 Long Beach St. DNP Denver* 37 7-10 3-5 3-5 1 4 5 2 5 4 0 5 20 San Francisco* 15 1-3 0-1 0-0 0 2 2 4 2 8 0 0 2 Kansas* 20 1-6 0-0 0-0 3 1 4 1 2 4 0 0 2 California* 24 1-1 1-1 0-0 0 0 0 0 3 3 2 0 0 3 UCLA* 45 8-11 1-2 5-8 1 4 5 3 7 2 1 0 22 USC* 37 4-9 1-3 0-0 0 5 5 0 6 5 1 2 9 Wash. St.* 17 6-7 2-3 1-2 0 2 2 4 4 0 0 0 0 15 Washington* 39 6-13 1-2 3-4 2 8 10 1 5 7 1 1 1 6 Arizona St.* 40 4-10 0-1 5-5 0 5 5 1 8 4 0 3 13 Arizona* 15 1-4 0-0 0-0 0 2 2 1 1 2 2 0 1 2 USC* 33 1-6 1-4 3-4 0 3 3 1 2 3 0 0 6 UCLA* 36 9-19 1-5 4-5 1 3 4 4 7 5 0 4 12 Oregon St.* 34 2-6 0-2 8-12 1 3 4 4 7 5 0 4 12 Oregon* 28 2-6 1-1 4-4 1 6 7 3 8 1 0 2 9 Utah* 29 4-8 2-3 4-5 3 2 5 2 5 4 0 1 14 Colorado* 38 5-16 0-4 2-6 0 4 4 1 2 3 1 4 12 Washington Wash. St. Arizona	Cal Poly				DNP									
Northeastern* 27	Pacific*	26	1-2	0-0	2-2	0	1	1	4	5	3	0	2	4
N. Carolina* 28 3-5 0-0 4-6 0 8 8 3 3 5 0 1 10 Florida* 29 4-5 0-0 1-1 1 2 3 3 3 7 6 0 0 9 Ohio St.* 26 5-11 0-2 5-10 0 4 4 5 3 3 1 0 15 Portland St.* 32 2-5 1-2 3-6 1 3 4 1 5 11 1 0 8 Montana* 38 5-8 1-3 6-6 1 4 5 1 4 5 0 0 17 Long Beach St. DNP Denver* 37 7-10 3-5 3-5 1 4 5 2 5 4 0 5 20 San Francisco*15 1-3 0-1 0-0 0 2 2 4 2 8 0 0 2 Kansas* 20 1-6 0-0 0-0 3 1 4 1 2 4 0 0 2 California* 24 1-1 1-1 0-0 0 0 0 0 3 3 2 0 0 3 UCLA* 45 8-11 1-2 5-8 1 4 5 3 7 2 1 0 22 USC* 37 4-9 1-3 0-0 0 5 5 0 6 5 1 2 9 Wash. St.* 17 6-7 2-3 1-2 0 2 2 4 4 0 0 0 0 15 Washington* 39 6-13 1-2 3-4 2 8 10 1 5 7 1 1 1 6 Arizona St.* 40 4-10 0-1 5-5 0 5 5 1 8 4 0 3 13 Arizona* 15 1-4 0-0 0-0 0 0 2 2 1 2 2 0 1 2 USC* 33 1-6 1-4 3-4 0 3 1 2 3 0 0 6 UCLA* 36 9-19 1-5 4-5 1 3 4 4 10 2 0 2 2 USC* 33 1-6 1-4 3-4 0 3 3 1 2 2 0 0 2 USC* 33 1-6 1-4 3-4 0 3 3 1 2 2 0 0 2 USC* 33 1-6 1-4 3-4 0 3 3 1 2 2 0 0 2 USC* 33 3 1-6 1 4 3 4 0 3 3 1 2 2 0 0 2 USC* 33 1-6 1-4 3-4 0 3 3 1 2 2 0 0 2 USC* 33 1-6 1-4 3-4 0 3 3 1 2 2 0 0 2 USC* 33 1-6 1-4 3-4 0 3 3 1 2 2 0 0 2 USC* 33 1-6 1-4 3-4 0 3 3 1 2 2 0 0 2 USC* 33 1-6 1-4 3-4 0 3 3 1 2 2 0 0 2 USC* 33 1-6 1-4 3-4 0 3 3 1 2 2 0 0 2 USC* 33 1-6 1-4 3-4 0 3 3 1 2 2 0 0 2 USC* 33 1-6 1-4 3-4 0 3 3 1 2 2 0 0 2 USC* 33 1-6 1-4 3-4 0 3 3 1 2 2 0 0 2 USC* 33 1-6 1-4 3-4 1 1 2 3 1 1 4 1 1 1 1 USC* 33 1-6 1-4 3-4 1 6 7 3 8 1 0 2 9 Utah* 29 4-8 2-3 4-5 3 2 5 2 5 4 0 1 1 4 Colorado* 38 5-16 0-4 2-6 0 4 4 1 2 3 1 4 12 Washington Wash. St. Arizona	EWU*	32	0-5	0-0	2-4	3	3	6	1	3	4	0	0	2
Florida* 29 4-5 0-0 1-1 1 2 3 3 3 7 6 0 0 0 9 Ohio St.* 26 5-11 0-2 5-10 0 4 4 5 3 3 1 0 15 Portland St.* 32 2-5 1-2 3-6 1 3 4 1 5 11 1 0 8 Montana* 38 5-8 1-3 6-6 1 4 5 1 4 5 0 0 17 Long Beach St. DNP	Northeastern*	27	4-10	0-1	2-4	0	4	4	4	6	5	0	1	10
Ohio St.* 26	N. Carolina*	28	3-5	0-0	4-6	0	8	8	3	3	5	0	1	10
Portland St.* 32	Florida*	29	4-5	0-0	1-1	1	2	3	3	7	6	0	0	9
Montana* 38 5-8 1-3 6-6 1 4 5 1 4 5 0 0 17	Ohio St.*	26	5-11	0-2	5-10	0	4	4	5	3	3	1	0	15
DNP Denver* 37	Portland St.*	32	2-5	1-2	3-6	1	3	4	1	5	11	1	0	8
Denver* 37	Montana*	38	5-8	1-3	6-6	1	4	5	1	4	5	0	0	17
San Francisco* 15 1-3 0-1 0-0 0 2 2 4 2 8 0 0 2 Kansas* 20 1-6 0-0 0-0 3 1 4 1 2 4 0 0 2 California* 24 1-1 1-1 0-0 0 0 0 3 3 2 0 0 3 UCLA* 45 8-11 1-2 5-8 1 4 5 3 7 2 1 0 2 Wash. St.** 17 6-7 2-3 1-2 0 0 0 5 5 0 6 5 1 2 9 Washington* 39 6-13 1-2 3-4 2 8 10 1 5 7 1 1 6 Arizona* 15 1-4 0-0 0-0 0 2 2 1 2 0	Long Beach St.				DNP									
Konsas* 20 1-6 0-0 0-0 3 1 4 1 2 4 0 0 2 California* 24 1-1 1-1 0-0 0 0 0 0 3 3 2 0 0 3 UCLA* 45 8-11 1-2 5-8 1 4 5 3 7 2 1 0 22 USC* 37 4-9 1-3 0-0 0 5 5 0 6 5 1 2 9 Wash. St.* 17 6-7 2-3 1-2 0 2 2 4 4 0 0 0 15 Washington* 39 6-13 1-2 3-4 2 8 10 1 5 7 1 1 16 Arizona St.* 40 4-10 0-1 5-5 0 5 5 1 8 4 0 3 13 Arizona* 15 1-4 0-0 0-0 0-0 2 2 1 1 2 2 0 1 2 0 1 2 USC* 33 1-6 1-4 3-4 0 3 3 1 2 3 0 0 6 UCLA* 36 9-19 1-5 4-5 1 3 4 4 10 2 0 2 2 2 Oregon* 28 2-6 1-1 4-4 1 6 7 3 8 1 0 2 9 Utah* 29 4-8 2-3 4-5 3 2 5 2 5 2 5 4 0 1 14 Colorado* 38 5-16 0-4 2-6 0 2 4 4 1 2 3 1 4 12 Washington	Denver*	37	7-10	3-5	3-5	1	4	5	2	5	4	0	5	20
California* 24 1-1 1-1 0-0 0 0 0 3 3 2 0 0 3 UCLA* 45 8-11 1-2 5-8 1 4 5 3 7 2 1 0 2 USC* 37 4-9 1-3 0-0 0 5 5 0 6 5 1 2 9 Wash. St.* 17 6-7 2-3 1-2 3 2 2 2 4 4 0 0 0 15 Washington* 39 6-13 1-2 3-4 2 8 10 1 5 7 1 1 6 Arizona* 15 1-4 0-0 0-0 0-0 0 2 2 1 2 0 1 2 UCLA* 36 9-19 1-5 4-5 1 3 4 4 10	San Francisco*	15	1-3	0-1	0-0	0	2	2	4	2	8	0	0	2
UCLA* 45 8-11 1-2 5-8 1 4 5 3 7 2 1 0 22 USC* 37 4-9 1-3 0-0 0 5 5 0 6 5 1 2 9 Wash. St.* 17 6-7 2-3 1-2 0 2 2 4 4 0 0 0 15 Washington* 39 6-13 1-2 3-4 2 8 10 1 5 7 1 1 16 Arizona St.* 40 4-10 0-1 5-5 0 5 5 1 8 4 0 3 13 Arizona* 15 1-4 0-0 0-0 0 2 2 1 1 2 2 0 1 2 USC* 33 1-6 1-4 3-4 0 3 3 1 2 3 0 0 6 UCLA* 36 9-19 1-5 4-5 1 3 4 4 10 2 0 2 2 3 Oregon St.* 34 2-6 0-2 8-12 1 3 4 4 7 5 0 4 12 Oregon* 28 2-6 1-1 4-4 1 6 7 3 8 1 0 2 9 Utah* 29 4-8 2-3 4-5 3 2 5 2 5 4 0 1 14 Colorado* 38 5-16 0-4 2-6 0 4 4 1 2 3 1 4 12 Washington Wash. St. Arizona	Kansas*	20	1-6	0-0	0-0	3	1	4	1	2	4	0	0	2
USC* 37 4-9 1-3 0-0 0 5 5 0 6 5 1 2 9 Wash. St.* 17 6-7 2-3 1-2 0 2 2 4 4 0 0 0 15 Washington* 39 6-13 1-2 3-4 2 8 10 1 5 7 1 1 16 Arizona St.* 40 4-10 0-1 5-5 0 5 5 1 8 4 0 3 13 Arizona* 15 1-4 0-0 0-0 0 2 2 1 1 2 2 0 1 2 USC* 33 1-6 1-4 3-4 0 3 3 1 2 3 0 0 6 UCLA* 36 9-19 1-5 4-5 1 3 4 4 10 2 0 2 23 Oregon St.* 34 2-6 0-2 8-12 1 3 4 4 7 5 0 4 12 Oregon* 28 2-6 1-1 4-4 1 6 7 3 8 1 0 2 9 Utah* 29 4-8 2-3 4-5 3 2 5 2 5 4 0 1 14 Colorado* 38 5-16 0-4 2-6 0 4 4 1 2 3 1 4 12 Washington Wash. St. Arizona	California*	24	1-1	1-1	0-0	0	0	0	3	3	2	0	0	3
Wash. St.* 17 6-7 2-3 1-2 0 2 2 4 4 0 0 0 0 15 Washington* 39 6-13 1-2 3-4 2 8 10 1 5 7 1 1 16 Arizona St.** 40 4-10 0-1 5-5 0 5 5 1 8 4 0 3 13 Arizona* 15 1-4 0-0 0-0 0 2 2 1 2 2 0 1 2 USC* 33 1-6 1-4 3-4 0 3 3 1 2 3 0 0 6 UCLA* 36 9-19 1-5 4-5 1 3 4 4 10 2 0 2 2 2 Oregon St.** 34 2-6 0-2 8-12 1 3 4 4 7 5 0 4 12 Oregon* 28 2-6 1-1 4-4 1 6 7 3 8 1 0 2 9 Utah* 29 4-8 2-3 4-5 3 2 5 2 5 4 0 1 14 Colorado* 3	UCLA*	45	8-11	1-2	5-8	1	4	5	3	7	2	1	0	22
Washington* 39 6-13 1-2 3-4 2 8 10 1 5 7 1 1 16 Arizona S1.** 40 4-10 0-1 5-5 0 5 5 1 8 4 0 3 13 Arizona* 15 1-4 0-0 0-0 0 2 2 1 2 2 0 1 2 USC* 33 1-6 1-4 3-4 0 3 3 1 2 3 0 0 0 2 2 1 2 2 0 1 2 UCLA* 36 9-19 1-5 4-5 1 3 4 4 10 2 0 2 2 3 0 0 2 2 3 0 0 2 2 3 0 0 2 2 3 0 0 2 2 3	USC*	37	4-9	1-3	0-0	0	5	5	0	6	5	1	2	9
Arizona St.* 40 4-10 0-1 5-5 0 5 5 1 8 4 0 3 13 Arizona* 15 1-4 0-0 0-0 0 2 2 1 2 2 0 1 2 USC* 33 1-6 1-4 3-4 0 3 3 1 2 3 0 0 6 UCLA* 36 9-19 1-5 4-5 1 3 4 10 2 0 2 2 3 0 0 6 UCLA* 36 9-19 1-5 4-5 1 3 4 10 2 0 2 2 23 Oregon St.* 34 2-6 0-2 8-12 1 3 4 4 7 5 0 4 12 Utah* 29 4-8 2-3 4-5 3 2 5 2 </td <td>Wash. St.*</td> <td>17</td> <td>6-7</td> <td>2-3</td> <td>1-2</td> <td>0</td> <td>2</td> <td>2</td> <td>4</td> <td>4</td> <td>0</td> <td>0</td> <td>0</td> <td>15</td>	Wash. St.*	17	6-7	2-3	1-2	0	2	2	4	4	0	0	0	15
Arizona* 15 1-4 0-0 0-0 0 2 2 1 1 2 2 0 1 2 2 USC* 33 1-6 1-4 3-4 0 3 3 1 2 3 0 0 6 0 UCLA* 36 9-19 1-5 4-5 1 3 4 4 10 2 0 2 23 0 1 2 0 1	Washington*	39	6-13	1-2	3-4	2	8	10	1	5	7	1	1	16
UCLA* 36 9-19 1-5 4-5 1 3 4 4 10 2 0 2 23 Oregon St.* 34 2-6 0-2 8-12 1 3 4 4 7 5 0 4 12 Oregon* 28 2-6 1-1 4-4 1 6 7 3 8 1 0 2 9 Utah* 29 4-8 2-3 4-5 3 2 5 2 5 4 0 1 14 Colorado* 38 5-16 0-4 2-6 0 4 4 1 2 3 1 4 12 Washington Wash. St. Arizona	Arizona St.*	40	4-10	0-1	5-5	0	5	5	1	8	4	0	3	13
UCLA* 36 9-19 1-5 4-5 1 3 4 10 2 0 2 23 Oregon St.* 34 2-6 0-2 8-12 1 3 4 7 5 0 4 12 Oregon* 28 2-6 1-1 4-4 1 6 7 3 8 1 0 2 9 Utah* 29 4-8 2-3 4-5 3 2 5 2 5 4 0 1 14 Colorado* 38 5-16 0-4 2-6 0 4 4 1 2 3 1 1 Washington Wash. St. Arizona	Arizona*	15	1-4	0-0	0-0	0	2	2	1	2	2	0	1	2
Oregon St.* 34 2-6 0-2 8-12 1 3 4 7 5 0 4 12 Oregon* 28 2-6 1-1 4-4 1 6 7 3 8 1 0 2 9 Utah* 29 4-8 2-3 4-5 3 2 5 2 5 4 0 1 14 Colorade* 38 5-16 0-4 2-6 0 4 4 1 2 3 1 4 12 Wash. St. Arizona	USC*	33	1-6	1-4	3-4	0	3	3	1	2	3	0	0	6
Oregon* 28 2-6 1-1 4-4 1 6 7 3 8 1 0 2 9 Utah* 29 4-8 2-3 4-5 3 2 5 2 5 4 0 1 14 Colorado* 38 5-16 0-4 2-6 0 4 1 2 3 1 4 12 Wash. St. Arizona	UCLA*	36	9-19	1-5	4-5	1	3	4	4	10	2	0	2	23
Utah* 29 4-8 2-3 4-5 3 2 5 2 5 4 0 1 14 Colorado* 38 5-16 0-4 2-6 0 4 4 1 2 3 1 4 12 Washington Wash. St. Arizona	Oregon St.*	34	2-6	0-2	8-12	1	3	4	4	7	5	0	4	12
Colorado* 38 5-16 0-4 2-6 0 4 4 1 2 3 1 4 12 Washington Wash. St. Arizona	Oregon*	28	2-6	1-1	4-4	1	6	7	3	8	1	0	2	9
Washington Wash. St. Arizona	Utah*	29	4-8	2-3	4-5	3	2	5	2	5	4	0	1	14
Wash. St. Arizona	Colorado*	38	5-16	0-4	2-6	0	4	4	1	2	3	1	4	12
Arizona	Washington													
	Wash. St.													
Arizona St.	Arizona													
	Arizona St.													

2 • G • ROBERT CARTWRIGHT • JR • 6-2 • 180 • PASADENA, CALIF. • FLINTRIDGE PREPARATORY • SCIENCE, TECHNOLOGY & SOCIETY

Category


Double-doubles

20-point games

30-point games

Double-figure pts.

Double-figure asts.



CAREER HIGHS

Points	21, vs. Washington State (1/12/17)
Rebounds	6, vs. Kansas (12/21/17)
Assists	
Steals	3, 3x, last vs. Florida (11/23/17)
Minutes	40, at Long Beach State (12/3/17)

SEASON HIGHS

Points	19, vs. Portland St. (11/26/17)
Rebounds	6, vs. Kansas (12/21/17)
Assists6	5, at Long Beach State (12/3/17)
Steals	
Minutes40), at Long Beach State (12/3/17)
· · · · · · · · · · · · · · · · · · ·	, at Long Beach State (12/0/11)

2017-18 (Career)

5 (14)

0 (0)

0(1)

0 (0)

2017-18 GAME-BY-GAME

Opponent	Min.	FG	3FG	FT	0	D	R	PF	Α	T0	В	S	Pts
Cal Poly*	32	4-9	2-4	0-0	0	2	2	0	4	3	0	1	10
Pacific	23	2-5	1-3	4-4	0	0	0	3	5	1	0	1	9
EWU	20	4-8	1-3	3-6	0	2	2	3	1	0	0	1	12
Northeastern	28	2-7	0-3	0-0	0	4	4	2	4	1	0	2	4
N. Carolina	26	0-5	0-1	2-4	0	4	4	1	4	1	0	2	2
Florida	23	6-10	2-4	3-3	0	2	2	2	4	2	0	3	17
Ohio St.	24	3-10	2-7	0-0	0	1	1	2	1	1	0	0	8
Portland St.	25	7-10	3-4	2-2	0	0	0	4	2	2	1	1	19
Montana*	33	3-7	1-2	4-4	1	1	2	0	5	1	0	1	-11
Long Beach St.*	40	3-10	0-3	0-0	0	2	2	2	6	4	0	0	6
Denver*	24	1-6	1-5	0-0	0	5	5	1	5	0	0	0	3
San Francisco*	36	0-5	0-4	3-4	1	3	4	2	4	2	0	0	3
Kansas*	33	3-7	1-3	0-0	3	3	6	2	4	5	0	1	7
California	17	1-3	1-2	1-2	0	1	1	0	3	1	0	0	4
UCLA				DNP									
USC				DNP									
Wash. St.	8	0-0	0-0	0-0	0	1	1	1	3	0	0	0	0
Washington	1	0-0	0-0	0-0	0	0	0	0	0	0	0	0	0
Arizona St.				DNP									
Arizona				DNP									
USC	6	0-1	0-1	0-0	0	0	0	0	2	0	0	0	0
UCLA	19	1-3	1-1	0-0	0	2	2	2	3	1	0	2	3
Oregon St.				DNP									
Oregon	4	0-2	0-1	1-2	0	0	0	0	0	0	0	0	1
Utah	17	2-3	1-2	0-0	0	1	1	1	0	0	0	0	5
Colorado				DNP									
Washington													
Wash. St.													
Arizona													

- Has played 20 games with six starts
- Fourth in the Pac-12 in assist/turnover ratio (2.4)
- · Averaging 22.0 minutes per game this season
- Played most minutes (19) at UCLA (Jan. 27) since 33 vs, Kansas
- Played a career-long 40 minutes at Long Beach State
- · Season-high 19 points in 25 minutes vs. Portland State
- · Played in all 31 games with 12 starts last season
- Averaged 24.7 minutes, played 20+ minutes in 26 contests
- · Finished last season ranked seventh in the conference in assists (4.2) in conference play
- Ranked fourth in Pac-12 in assist/turnover ratio (2.6) in conference play and sixth overall (2.3)
- · Career-high 21 points to go along with seven assists against Washington State last year
- · Career-highs in assists (9) and rebounds (5) to along with 18 points at UCLA last season
- Entered 2015-16 season as the starting point guard before he suffered a compound fracture
 of his right forearm in preseason practice, which required season-ending surgery

CAREER STATISTICS

Year	G-Gs	Min	Fg-Fga	Pct	3р-3ра	Pct	Ft-Fta	Pct	Reb	Avg	Pf	Ast	То	Blk	St	Тр	Avg
2014-15	36-1	399	23-64	.359	12-36	.333	11-17	.647	34	0.9	38	24	13	1	9	69	1.9
2015-16	-	-	-	-	-	-	-	-	-	-	-	-	-	-	-	-	
2016-17	31-12	765	74-209	.354	28-104	.269	32-42	.762	56	1.8	50	110	48	1	30	208	6.7
2017-18	20-6	439	42-111	.378	17-53	.321	23-31	.742	39	2.0	28	60	25	1	15	124	6.2
Totals	87-19	1603	139-384	.362	57-193	.295	66-90	.733	129	1.5	116	194	86	3	54	401	4.6

4 • G • ISAAC WHITE • FR • 6-1 • 185 • ADELAIDE, AUSTRALIA • SACRED HEARD COLLEGE HS • UNDECLARED

CAREER HIGHS

Points	20, vs. North Carolina (11/20/17)
Rebounds	5, vs. San Francisco (12/17/17)
Assists 3,	vs. Eastern Washington (11/14/17)
Steals	2, vs. Portland St. (11/26/17)
Minutes	.38. at Long Beach State (12/3/17)

SEASON HIGHS

Points	20, vs. North Carolina (11/20/17)
Rebounds	5, vs. San Francisco (12/17/17)
Assists	3, vs. Eastern Washington (11/14/17)
Steals	2, vs. Portland St. (11/26/17)
Minutes	38, at Long Beach State (12/3/17)

Double-figure pts.

Double-figure asts.

20-point games

30-point games

Category 201 Double-doubles

2017-18 (Career)

0(0)

6 (6)

0(0)

1(1)

0 (0)

- Has played in 24 games with nine starts, missed ASU game
- · Second on the team with 38 three pointers
- · Posted a career-high 20 points against No. 9 North Carolina
- · Played a career-long 38 minutes at Long Beach State
- Has recorded five three pointers in a game twice this season
- · Connected on a three-pointer in first 11 games and 18 overall
- 17 points in his collegiate debut was most by a Stanford player in nearly 40 years
- · One of Australia's top prospects
- Led South Australia to the 2017 national title
- Averaged 20.9 points, while also leading national team in assists, free throws (80)
- Posted a 53.6 shooting percentage from three-point range in high school
- Led South Australia team in scoring each of the his two years at the U20 Junior Championships
- Led U18 Australian team to a 50-3 record
- Named the Premier League's top Under 21 player playing for the Sturt Sabres
- Averaged 15.0 points his first season and nearly 30.0 points last season
- Posted a 65-point performance (10 three-pointers) against West Adelaide

CAREER STATISTICS

Year	G-Gs	Min	Fg-Fga	Pct	3р-3ра	Pct	Ft-Fta	Pct	Reb	Avg	Pf	Ast	То	Blk	St	Тр	Avg
2017-18	25-9	518	56-146	.384	38-107	.355	28-38	.737	38	1.5	21	22	24	0	6	178	7.1

2017-18 GAME-BY-GAME

Arizona St.

Opponent	Min.	FG	3FG	FT	0	D	R	PF	A	TO	В	S	Pts
Cal Poly*	26	5-9	5-5	2-4	0	2	2	1	1	2	0	0	17
Pacific*	23	2-7	1-6	0-0	0	0	0	1	2	2	0	0	5
EWU*	36	2-10	1-7	0-0	0	2	2	3	3	0	0	0	5
Northeastern*	35	5-7	3-3	4-4	0	4	4	0	1	1	0	0	17
N. Carolina*	34	7-12	3-7	3-4	0	1	1	1	0	2	0	0	20
Florida*	24	1-7	1-5	2-2	0	2	2	0	1	0	0	0	5
Ohio St.*	33	2-8	1-6	4-4	0	1	1	2	0	4	0	0	9
Portland St.*	22	3-8	3-7	2-2	0	4	4	2	1	2	0	2	11
Montana	11	1-6	1-5	1-1	0	1	1	1	0	1	0	0	4
Long Beach St.*	38	6-11	5-10	0-2	0	1	1	1	1	1	0	0	17
Denver	29	6-14	4-12	1-2	0	0	0	3	1	3	0	1	17
San Francisco	28	2-6	0-3	0-0	0	5	5	2	1	2	0	1	4
Kansas	19	1-6	1-5	2-2	0	2	2	0	2	1	0	0	5
California	7	0-2	0-2	0-0	0	1	1	0	0	1	0	0	0
UCLA	16	0-1	0-1	2-4	1	1	2	1	1	0	0	0	2
USC	13	1-2	1-2	0-0	0	2	2	0	1	0	0	0	3
Wash. St.	22	2-8	1-6	0-0	0	0	0	0	0	0	0	0	<u>3</u> 5
Washington	12	1-4	1-4	0-0	0	0	0	0	0	0	0	1	3
Arizona St.				DNP									
Arizona	17	2-3	1-1	2-3	0	2	2	1	1	0	0	0	7
USC	5	0-1	0-1	0-0	0	1	1	0	0	0	0	0	0
UCLA	7	0-2	0-2	0-0	0	2	2	0	0	0	0	0	0
Oregon St.	18	3-4	1-2	1-2	0	0	0	1	3	1	0	0	8
Oregon	12	2-3	2-3	0-0	0	1	1	1	2	0	0	0	6
Utah	17	1-2	1-1	2-2	0	1	1	0	0	0	0	0	5
Colorado	14	1-3	1-1	0-0	0	1	1	0	0	1	0	1	3
Washington													
Wash. St.													
Arizona													
Arizona St.													

5 • F • KODYE PUGH • R-FR • 6-8 • 205 • BALTIMORE, MD. • BLAIR ACADEMY (N.J.) • UNDECLARED



CAREER HIGHS

Points	4, San Francisco (12/17/17)
Rebounds	3, at Utah (2/8/18)
Assists	3, vs. Ohio St. (11/24/17)
Steals	
Minutes	

SEASON HIGHS

Points	4, San Francisco (12/17/17)
Rebounds	3, at Utah (2/8/18)
Assists	3, vs. Ohio St. (11/24/17)
Steals	1, 3x, last at Utah (2/8/18)
Minutes	16, vs. Denver (12/15/17)

2017-18 (Career)

0(0)

0(0)

0 (0)

0(0)

0(0)

Category

Double-doubles

Double-figure pts.

Double-figure reb.

20-point games

30-point games

Has played 10 minutes over two of the last three games, totaling three points and three rebounds

- Missed five games with ankle injury suffered in second game.
 Returned for three games, before re-aggravating injury
- · Saw first action five games with three points in five min. at UCLA
- Three assists in six minutes of action against Ohio State
- · Made debut in season opener after redshirting last year
- 2016 graduate of Blair Academy in Blairstown, New Jersey
- Member of the Rivals100 team
- Top-100 prospect by both Scout.com and 247Sports.com
- Ranked No. 11 at his position by 247Sports.com and No. 21 by ESPN.com
- Averaged 14 points and six rebounds during senior season for the Buccaneers
- 2015-16 All-Mid-Atlantic Prep League
- · Played two seasons at Boys' Latin School of Maryland
- Two-time MVP and two-time all-conference selection at Boys' Latin School of Maryland
- · Averaged 20.2 points and 10.1 rebounds with 14 double-doubles as a junior
- Second-team All-USA Maryland Boys Basketball pick and a DMVelite All-Maryland first-team pick his junior season of high school

CAREER STATISTICS

Year	G-Gs	Min	Fg-Fga	Pct	3р-3ра	Pct	Ft-Fta	Pct	Reb	Avg	Pf	Ast	То	Blk	St	Тр	Avg
2017-18	14-1	99	5-18	.278	1-9	.111	5-10	.500	8	0.6	10	6	10	1	3	16	1.1

2017-18 GAME-BY-GAME

			050		•	_	_					•	ь.
Opponent	Min.	_	3FG		_	D	R			_			Pts
Cal Poly	14	0-1	0-1	2-2	0	1	1	4	0	1	0	1	2
Pacific	2	0-0	0-0	0-0	0	0	0	0	0	0	0	0	0
EWU				DNP									
Northeastern				DNP									
N. Carolina	14	0-4	0-3	0-0	0	0	0	2	2	3	0	0	0
Florida	11	1-1	0-0	1-2	0	1	1	0	0	1	0	0	3
Ohio St.	6	0-1	0-0	0-1	1	0	1	1	3	0	0	0	0
Portland St.				DNP									
Montana				DNP									
Long Beach St.				DNP									
Denver*	16	0-4	1-2	0-2	0	0	0	1	0	0	0	0	_1
San Francisco	15	2-3	0-1	0-0	0	0	0	1	0	2	0	0	4
Kansas				DNP									
California	2	0-0	0-0	0-0	1	0	1	0	0	0	0	0	0
UCLA	1	0-0	0-0	0-0	0	1	1	0	0	0	0	0	0
USC	2	0-0	0-0	0-0	0	0	0	0	0	1	0	0	0
Wash. St.	2	0-0	0-0	0-1	0	0	0	1	0	1	0	0	0
Washington				DNP									
Arizona St.				DNP									
Arizona				DNP									
USC				DNP									
UCLA	5	1-1	0-0	0-0	0	0	0	0	0	1	0	1	3
Oregon St.				DNP									
Oregon	3	0-0	0-0	0-0	0	0	0	0	1	0	0	0	0
Utah	7	1-3	0-1	1-2	2	1	3	0	0	0	1	1	3
Colorado				DNP									
Washington													
Wash. St.													
Arizona													
Arizona St.													

10 • F • MICHAEL HUMPHREY • SR • 6-9 • 245 • PHOENIX, ARIZ. • SUNNYSLOPE HS • SCIENCE, TECHNOLOGY & SOCIETY



CAREER HIGHS

Points	27, at UCLA (1/8/17)
Rebounds	18, vs. Pacific (11/12/17)
Assists	4, at USC (1/5/17)
Blocks	7, vs. Green Bay (11/13/15)
Minutes37, 2x, I	ast 37, vs. Arizona (1/20/18)

SEASON HIGHS

Points	26, vs. Pacific (11/12/17)
Rebounds	18, vs. Pacific (11/12/17)
Assists	3, vs. San Francisco (12/17/17)
Blocks	3, vs. UCLA (1/4/18)
Minutes	37, vs. Arizona (1/20/18)

2017-18 (Career)

5 (13)

15 (42)

6 (18)

2 (7)

0(0)

Category

Double-doubles

Double-figure pts.

Double-figure reb.

20-point games

30-point games

Third-year starting center and first-year team captain

- Ranks seventh in Pac-12 in rebounding (7.4 rpg)
- Active career rebounding leader with 652 rebounds
- Active career games leader (116), nine more than Dorian Pickens
- Fourth in the conference in defensive rebounds (5.8)
- · Second 20-point game of the season with 20 against Kansas
- · Posted 15 points and 13 rebounds in 28 minutes against California
- Five double-doubles on the year and 13 in his career
- Career-high 18 rebounds with season-high 26 points vs. Pacific
- Started 24 games last season, including 16 of the final 17 contests (did not start on Senior Day)
- Started 25 games overall, coming off the bench in five contests in 2016-17
- Ranked 13th in the Pac-12 in rebounding (7.4 rpg) in conference play and 15th overall (6.2 rpg)
- Ranked fifth in the Pac-12 in off. rebs. (2.8 orpg) in conference play and 10th overall (2.2 orpg)
- Career-high 27 points and 14 rebounds in 34 minutes at UCLA last season

CAREER STATISTICS

Year	G-Gs	Min	Fg-Fga	Pct	3р-3ра	Pct	Ft-Fta	Pct	Reb	Avg	Pf	Ast	То	Blk	St	Тр	Avg
2014-15	30-6	338	41-74	.554	0-2	.000	11-22	.500	81	2.7	76	13	15	23	11	93	3.1
2015-16	30-27	726	128-260	.492	9-28	.321	45-70	.643	191	6.4	95	23	45	38	30	310	10.3
2016-17	30-25	721	113-248	.456	6-27	.222	51-70	.729	187	6.2	104	28	48	18	27	283	9.4
2017-18	26-26	676	101-211	.479	19-47	.404	49-66	.742	193	7.4	88	15	41	23	14	270	10.4
Totals	116-84	2461	383-793	.483	34-104	.327	156-228	.684	652	5.6	363	79	149	102	82	956	8.2

Opponent	Min.	FG	3FG	FT	0	D	R	PF	A	TO	В	S	Pts
Cal Poly*	28	0-2	0-0	0-0	1	8	9	1	1	1	1	0	0
Pacific*	31	6-12	2-3	12-14	3	15	18	4	0	3	2	0	26
EWU*	35	3-13	0-4	2-3	1	10	11	4	0	1	2	1	8
Northeastern*	31	6-11	2-2	3-3	5	6	11	2	1	1	0	1	17
N. Carolina*	24	3-8	2-2	2-2	1	3	4	3	2	1	0	1	10
Florida*	18	3-4	0-0	4-4	0	1	1	4	0	2	1	0	10
Ohio St.*	31	3-11	1-2	2-2	1	8	9	5	0	1	0	3	9
Portland St.*	20	3-6	0-0	0-0	1	4	5	4	1	4	0	0	6
Montana*	27	3-6	0-0	6-8	3	9	12	2	0	0	1	0	12
Long Beach St.*	22	6-11	1-3	0-0	1	5	6	4	0	1	0	0	13
Denver*	32	3-3	3-3	2-5	1	8	9	3	0	3	1	1	11
San Francisco*	26	3-5	0-1	3-3	2	7	9	3	3	3	2	0	9
Kansas*	31	9-17	2-6	0-0	2	5	7	2	0	2	1	1	20
California*	28	7-10	0-1	1-3	2	11	13	5	0	1	1	0	15
UCLA*	33	5-9	1-3	3-3	2	5	7	5	0	1	3	0	14
USC*	21	7-13	1-4	0-0	1	3	4	1	1	1	0	0	15
Wash. St.*	20	0-1	0-1	0-0	0	2	2	4	0	3	1	1	0
Washington*	27	6-11	0-0	1-2	2	7	9	5	0	1	0	1	13
Arizona St.*	14	2-4	0-2	0-3	1	4	5	3	1	1	0	0	4
Arizona*	37	5-15	1-4	2-2	5	7	12	4	2	1	1	2	13
USC*	27	6-8	0-0	2-4	1	5	6	4	0	3	1	0	14
UCLA*	33	5-10	1-1	1-1	2	2	4	3	1	4	1	2	12
Oregon St.*	21	2-5	0-0	0-0	2	6	8	5	0	1	0	0	4
Oregon*	15	3-5	1-2	0-0	1	2	3	3	1	1	0	0	7
Utah*	21	1-6	0-1	3-4	0	2	2	3	1	0	2	0	5
Colorado*	23	1-5	1-2	0-0	1	6	7	2	0	0	2	0	3
Washington													
Wash. St.													
Arizona													
Arizona St.													

11 • G • DORIAN PICKENS• SR • 6-5 • 215 • PHOENIX, ARIZ. • PINNACLE HS • COMMUNICATION



CAREER HIGHS

Points	28, at Washington State (1/11/18)
Rebounds	
Assists	
Steals	4, 3x, last vs. Oregon State (2/22/17)
Minutes	

SEASON HIGHS

Points	28, at Washington State (1/11/18)
Rebounds	10, vs. UCLA (1/4/18)
Assists	4, vs. Pacific (11/12/17)
Steals	2, 3x, last vs. Oregon State (2/1/18)
Minutes	28, at Washington State (1/11/18)

2017-18 (Career)

1(2)

1(2)

0(0)

3 (11)

12 (52)

Category

Double-doubles

Double-figure pts.

Double-figure reb.

20-point games

30-point games

Second-year starting forward and first-year team captain

- Missed 11 games with left foot injury, returned 13 games ago
- Joined Stanford's 1,000-point club with 25 points against Oregon
- Second on the roster in scoring (15.8 ppg) during conference games. Leads the Pac-12 in threes (3.0 per game)
- Has totaled 32 three pointers in the last 10 games
- 10th in school history with 170 career three pointers
- · Career-high 28 points, matching career-high for threes with seven (7-10) at Washington State
- 26 points (six threes), career-high 11 rebounds, career-long 44 minutes in win over UCLA
- Had streak of 63 consecutive games played snapped vs. Eastern Washington earlier this year
- Named to 2017 NABC Honors Court, recognizing juniors & seniors with at least 3.2 GPA
- Only player to start all 31 games last season
- · Registered at least one three in all but four games, with multiple threes in 19 contests last year
- · Currently owns more than 150 pairs of shoes

CAREER STATISTICS

Year	G-Gs	Min	Fg-Fga	Pct	3р-3ра	Pct	Ft-Fta	Pct	Reb	Avg	Pf	Ast	To	Blk	St	Тр	Avg
2014-15	31-1	267	17-48	.354	9-25	.360	18-26	.692	31	1.0	20	17	14	1	6	61	2.0
2015-16	30-19	880	117-280	.418	52-144	.361	84-114	.737	109	3.6	65	56	33	4	31	370	12.3
2016-17	31-31	927	123-287	.429	67-169	.396	79-107	.738	109	3.5	57	38	43	3	32	392	12.6
2017-18	15-15	516	71-168	.423	42-103	.408	42-52	.808	57	3.8	24	32	32	2	13	226	15.1
Totals	107-66	2590	328-783	.419	170-441	.385	223-299	.746	306	2.9	166	143	122	10	82	1,04	9.8

2017-18 GAME-BY-GAME

Opponent	Min.	FG	3FG	FT	0	D	R	PF	A	ΤO	В	s	Pts
Cal Poly*	28	3-9	0-5	4-5	0	3	3	1	1	1	0	1	10
Pacific*	31	3-10	2-8	3-3	1	5	6	2	4	3	0	1	11
EWU				DNP									
Northeastern				DNP									
N. Carolina				DNP									
Florida				DNP									
Ohio St.				DNP									
Portland St.				DNP									
Montana				DNP									
Long Beach St				DNP									
Denver				DNP									
San Francisco				DNP									
Kansas				DNP									
California*	31	3-11	2-6	5-6	1	1	2	3	2	2	1	1	13
UCLA*	44	8-18	6-11	4-5	0	10	10	1	2	3	0	2	26
USC*	32	1-8	0-5	0-2	1	4	5	1	3	2	0	0	2
Wash. St.*	35	10-14	7-10	1-2	0	1	1	1	2	3	0	1	28
Washington*	23	3-5	1-3	0-0	0	4	4	5	3	2	0	0	7
Arizona St.*	40	7-14	3-7	2-2	1	4	5	1	3	2	0	0	19
Arizona*	37	4-10	2-5	5-6	0	1	1	0	2	1	0	2	15
USC*	38	3-11	2-9	6-6	0	2	2	1	3	1	0	1	14
UCLA*	38	6-12	4-8	0-0	0	3	3	2	2	2	0	1	16
Oregon St.*	37	4-10	2-6	2-6	1	2	3	3	2	4	0	2	15
Oregon*	33	9-11	5-6	2-3	0	4	4	1	0	2	0	1	25
Utah*	31	2-10	2-5	1-2	3	1	4	0	2	2	0	0	7
Colorado*	38	5-15	4-9	4-4	1	3	4	2	1	2	1	0	18
Washington													
Wash. St.													
Arizona													
Arizona St.													

13 • F • OSCAR DA SILVA • FR • 6-9 • 210 • MUNICH, GERMANY • LUDWIG GYMNASIUM • UNDECLARED

Category 201 Double-doubles

Double-figure pts.

Double-figure reb.

20-point games

30-point games



CAREER HIGHS

14 Ov Jactive Arizona State (1/17/19)

Points	14, 2x, iast vs. Anzona State (1/11/10)
Rebounds	17, vs. Eastern Washington (11/14/17)
Assists	6, vs. UCLA (1/4/18)
Blocks	2, 6x, last vs. Oregon (2/3/18)
Minutes	38 vs. Eastern Washington (11/14/17)

SEASON HIGHS

Points	14, 2x, last vs. Arizona State (1/17/18)
Rebounds	17, vs. Eastern Washington (11/14/17)
Assists	6, vs. UCLA (1/4/18)
Blocks	2, 6x, last vs. Oregon (2/3/18)
Minutes	38 vs. Eastern Washington (11/14/17)

2017-18 (Career)

1(1)

4 (4)

2(2)

0(0)

0(0)

· Speaks six languages fluently

- Has played in all 26 games with 11 starts on the year
- Has averaged 25.2 minutes per game
- Leads team with 25 blocks, posted 12 in the last 12 games
- Matched his career-high with 14 points in 18 minutes vs. ASU
- · Career-best 14 points against Ohio State in the PK80
- · Recorded first career double-double with 12 points and 17 rebounds against Eastern Washington
- · Native of Munich, regarded as one of Germany's top prospects
- Played for Germany's Under 19 National Team that competed in the 2017 FIBA U19 World Cup in Cairo, Egypt, leading Germany to fifth place in the tournament
- Started all seven games for Germany in the tournament and averaged 10.3 points, 4.0 rebounds, 1.7 steals and 1.4 blocks in 25.7 minutes per game
- Competed for Germany in the Under 18 European Championship in 2016, leading Germany to a fourth-place finish with an average of 9.5 points and 6.0 rebounds per game
- Also played for Germany's Under 18 National Team in the prestigious Albert Schweitzer Tournament in April of 2016, averaging 7.0 points, 5.4 rebounds and 1.7 blocks.

CAREER STATISTICS

Year	G-Gs	Min	Fg-Fga	Pct	3р-3ра	Pct	Ft-Fta	Pct	Reb Avg	Pf	Ast	То	Blk	St	Тр	Avg
2017-18	26-11	655	54-103	.524	18-32	.563	23-31	.742	130 5.0	73	34	41	25	15	149	5.7

Opponent	Min.	FG	3FG	FT	0	D	R	PF	A	то	В	S	Pts
Cal Poly	21	3-4	1-1	0-0	2	2	4	0	1	4	2	2	7
Pacific	21	1-3	0-0	5-6	3	3	6	3	0	0	2	1	7
EWU*	38	5-9	0-0	2-2	6	11	17	5	0	2	0	1	12
Northeastern*	26	2-5	1-2	0-0	2	2	4	3	0	0	1	0	5
N. Carolina*	21	2-4	1-2	0-0	0	2	2	5	1	4	2	0	5
Florida*	28	2-5	1-3	2-2	1	4	5	4	1	2	1	1	7
Ohio St.*	37	5-7	2-2	2-2	2	1	3	3	2	1	1	2	14
Portland St.*	33	2-5	0-0	0-1	2	6	8	5	1	3	1	0	4
Montana*	20	0-3	0-0	0-0	1	1	2	2	1	4	0	0	0
Long Beach St.*	29	1-1	0-0	0-1	2	3	5	1	1	4	0	2	2
Denver	22	1-2	1-1	0-0	3	3	6	2	2	1	1	1	3
San Francisco*	29	2-4	1-2	2-2	2	4	6	2	1	1	1	0	7
Kansas*	23	0-3	0-0	1-2	1	6	7	2	2	0	1	1	1
California	14	1-3	1-3	1-2	0	2	2	2	4	1	0	0	4
UCLA	36	4-5	0-1	0-0	0	5	5	2	6	2	1	0	8
USC	30	2-4	2-3	0-0	0	4	4	2	2	1	2	0	6
Wash. St.*	31	2-5	0-2	0-0	1	5	6	2	1	0	1	0	4
Washington	30	1-2	1-1	2-2	1	10	11	2	1	3	2	1	5
Arizona St.	18	4-4	2-2	4-6	1	6	7	4	1	0	1	0	14
Arizona	25	2-4	0-0	0-0	0	0	0	4	1	2	0	0	4
USC	32	4-7	3-4	0-0	3	5	8	3	2	2	1	2	11
UCLA	9	1-1	0-0	0-0	0	0	0	3	0	1	0	0	2
Oregon St.	25	4-6	0-0	0-0	1	2	3	2	1	0	1	0	8
Oregon	27	2-4	1-1	2-2	0	3	3	2	1	1	2	1	7
Utah	17	0-0	0-0	0-0	0	1	1	5	0	1	0	0	0
Colorado	13	1-3	0-2	0-0	2	3	5	3	1	1	1	0	2
Washington													
Wash. St.													
Arizona													
Arizona St.													

14 • F • MARCUS SHEFFIELD • JR • 6-5 • 180 • ALPHARETTA, GA. • CHATTAHOOCHEE HS • COMPUTER SCIENCE



CAREER HIGHS

SEASON HIGHS

Points
Rebounds
Assists
Steals
Minutes

2017-18 (Career)

0 (12)

0 (0)

0 (1)

0(1)

Category

Double-doubles

20-point games

30-point games

Double-figure pts.

Double-figure reb.

· Redshirting the 2017-18 season

- Played in all 31 games with five starts last season
- Averaged 18.9 minutes, played 20+ min.in 14 contests last year
- Career-high 35 points (tied for 19th-most in a game in school history) in a career-long 32 min. in the Pac-12 opener vs. ASU
- Averaged 6.7 ppg, recording double figures in six games
- Led team with 19 points (8-of-9 FT) off the bench in first meeting with Colorado
- Matched his career-high with six rebounds at home against Washington State
- · Poured in 17 points against Cal State Northridge
- Career-best three steals on three occasions, against Arizona State (at ASU and in the Pac-12 Tournament) and Colorado State
- Played at least 20 minutes in nine of his final 14 games last season
- First Team All-State selection in Georgia as a senior, averaging 28.0 ppg
- Father, Marcus, played basketball at Morgan State and in Puerto Rico

CAREER STATISTICS

Year	G-Gs	Min	Fg-Fga	Pct	3р-3ра	Pct	Ft-Fta	Pct	Reb	Avg	Pf	Ast	То	Blk	St	Тр	Avg
2015-16	28-4	467	56-144	.389	17-45	.378	40-57	.702	63	2.3	40	28	32	2	13	169	6.0
2016-17	31-5	587	66-182	.363	23-71	.324	52-64	.813	48	1.5	39	48	38	2	26	207	6.7
2017-18	0-0	000	0-0	.000	0-0	.000	0-0	.000	0	0.0	0	0	0	0	0	0	0.0
Totals	58-9	1033	119-318	.374	38-112	.339	92-121	.760	109	1.9	79	72	70	4	36	368	6.3

2017-18 GAME-BY-GAME

Opponent	Min. FG	3FG FT	0 D	R	PF	A	TO	B :	S	Pts
Cal Poly		DNP								
Pacific		DNP								
EWU		DNP								
Northeastern		DNP								
N. Carolina		DNP								
Florida		DNP								
Ohio St.		DNP								
Portland St.		DNP								
Montana		DNP								
Long Beach St.		DNP								
Denver		DNP								
San Francisco		DNP								
Kansas		DNP								
California		DNP								
UCLA		DNP								
USC		DNP								
Wash. St.		DNP								
Washington		DNP								
Arizona St.		DNP								
Arizona		DNP								
USC		DNP								
UCLA		DNP								
Oregon St.		DNP								
Oregon		DNP								
Utah		DNP								
Colorado		DNP								
Washington										
Wash. St.										
Arizona										
Arizona St.										

20 • C • JOSH SHARMA • JR • 7-0 • 220 • LEXINGTON, MASS. • NORTHFIELD MT. HERMON HS • SCIENCE, TECHNOLOGY & SOCIETY

Category

Double-doubles
Double-figure pts.

Double-figure reb.

20-point games

30-point games



CAREER HIGHS

Points	15, vs. CSUN (11/15/16)
Rebounds	. 7, 4x, last vs. California (12-30-17)
Assists	1, 4x, last vs. Cal Poly (11/10/17)
Blocks	. 4, 2x, last vs. Montana (11/29/17)
Minutes	26 at USC (1/5/17)

SEASON HIGHS

Points	14, vs. Arizona State (1/17/18)
Rebounds	. 7, 2x, last vs. California (12-30-17)
Assists	1, vs. Cal Poly (11/10/17)
Blocks	4, vs. Montana (11/29/17)
Minutes	20, vs. Florida (11/23/17)

2017-18 (Career)

2 (3)

0 (0)

0 (0)

0 (0)

• Has played in all but one game (missed last contest vs. Colo.)

- Owns 21 blocks on the season
- Season-high 14 points (7-of-7 from the field) in 18 min. vs. ASU
- 13 points, shooting 5-of-6 from the floor overall and 2-of-3 from three with five rebounds in 16 minutes vs. San Francisco
- · Nine points and six rebounds against Florida in the PK80
- Matched career-highs in blocks (4) and rebounds (7) vs. Montana
- Saw action in all 31 games last season, averaged 13.4 minutes per contest in 2016-17
- Recorded a team-best 34 blocks on the year, including 21 blocks in Pac-12 play
- Ranked eighth in the Pac-12 in blocks (1.2 bpg) in conference action and 13th overall (1.1 bpg)
- Recorded multiple blocks in 11 games last year
- Posted career-high 15 points to go along with five rebs in 19 minutes against Cal State Northridge
- Grabbed at least five rebounds in nine games last season

CAREER STATISTICS

Year	G-Gs	Min	Fg-Fga	Pct	3р-3ра	Pct	Ft-Fta	Pct	Reb	Avg	Pf	Ast	То	Blk	St	Тр	Avg
2015-16	26-0	205	22-46	.478	1-6	.167	5-13	.385	40	1.5	43	3	6	23	5	50	1.9
2016-17	31-0	416	41-105	.390	6-22	.273	13-29	.448	89	2.9	80	4	22	34	8	101	3.3
2017-18	25-0	245	36-65	.554	4-12	.333	15-25	.600	61	2.4	53	2	18	21	6	91	3.6
Totals	82-0	866	99-216	.458	11-40	.275	33-67	.493	190	2.3	176	9	46	78	19	242	3.0

Opponent	Min.	FG	3FG	FT	0	D	R	PF	Α	T0	В	S	Pts
Cal Poly	10	1-2	0-1	2-2	0	2	2	2	1	1	1	0	4
Pacific	9	2-4	0-2	0-0	0	1	1	3	0	1	0	0	4
EWU	7	1-3	0-0	0-2	0	0	0	0	0	1	0	0	2
Northeastern*	11	2-2	0-0	0-0	1	2	3	0	0	1	1	0	4
N. Carolina	13	1-4	0-1	2-2	1	1	2	0	0	0	2	0	4
Florida	20	3-5	2-2	1-4	1	5	6	4	0	0	0	0	9
Ohio St.	9	0-0	0-0	2-2	1	2	3	2	0	0	2	0	2
Portland St.	15	1-1	0-0	0-0	1	3	4	5	0	2	2	0	2
Montana	13	1-2	0-0	4-6	2	5	7	2	0	2	4	2	6
Long Beach St.	18	2-4	0-0	0-0	2	4	6	2	1	2	1	2	4
Denver	8	0-1	0-0	0-0	0	1	1	1	0	1	1	0	0
San Francisco	16	5-6	2-3	1-1	1	4	5	4	0	1	0	1	13
Kansas	7	0-2	0-1	1-2	2	1	3	0	0	0	0	0	1
California	11	4-7	0-0	1-2	5	2	7	4	0	0	1	1	9
UCLA	16	2-4	0-0	0-1	2	1	3	4	0	2	1	0	4
USC	5	1-2	0-1	0-0	1	0	1	0	0	0	0	0	2
Wash. St.	3	0-0	0-0	0-0	0	1	1	1	0	1	0	0	0
Washington	7	1-2	0-0	1-1	0	0	0	4	0	0	0	0	3
Arizona St.	18	7-7	0-0	0-0	3	1	4	3	0	2	2	0	14
Arizona	3	0-1	0-0	0-0	0	0	0	3	0	0	0	0	0
USC	2	0-0	0-0	0-0	0	0	0	2	0	1	0	0	0
UCLA	4	1-2	0-0	0-0	0	0	0	1	0	0	1	0	2
Oregon St.	5	0-0	0-0	0-0	0	0	0	2	0	0	2	0	0
Oregon	12	1-2	0-1	0-0	0	1	1	2	0	0	0	0	2
Utah	3	0-2	0-0	0-0	0	1	1	2	0	0	0	0	0
Colorado				DNP									
Washington													
Wash. St.													
Arizona													
Arizona St.													_

22 • F • REID TRAVIS • JR • 6-8 • 245 • MINNEAPOLIS, MINN. • DELASALLE HS • SCIENCE, TECHNOLOGY, AND SOCIETY



CAREER HIGHS

Points	29, 3x, last vs. USC (1/7/18)
Rebounds	17, vs. Harvard (11/11/16)
Assists	4, 2x, last vs. Cal Poly (11/10/17)
Steals	3, 3x, last at Colorado (2/11/18)
Minutes	40, vs. Northeastern (11/17/17)

SEASON HIGHS

Points	29, 2x, last vs. USC (1/7/18)
Rebounds	14, vs. Portland St. (11/26/17)
Assists	4, vs. Cal Poly (11/10/17)
Steals	3, 3x, last at Colorado (2/11/18)
Minutes	40, vs. Northeastern (11/17/17)

Double-doubles

Double-figure pts.

Double-figure reb.

20-point games

30-point games

Category 2017-18 (Career)

24 (59)

7 (22)

13 (22)

0(0)

Arizona St

2017-18 GAME-BY-GAME

Opponent	Min.	FG	3FG	FT	0	D	R	PF	A	TO	В	S	Pts
Cal Poly*	35	9-16	1-2	7-10	6	6	12	0	4	3	0	1	20
Pacific*	34	7-12	0-2	9-10	1	5	6	3	3	1	0	1	2
EWU*	32	6-14	0-2	8-10	1	4	5	3	1	0	0	0	20
Northeastern*	40	7-14	0-0	2-4	0	4	4	2	2	1	0	3	10
N. Carolina*	34	8-13	1-3	4-9	1	5	6	3	2	3	0	3	2
Florida*	30	6-12	1-3	10-11	0	5	5	3	1	5	0	1	2
Ohio St.*	31	4-13	0-2	6-9	2	4	6	5	2	3	0	1	14
Portland St.*	34	10-18	0-0	8-11	6	8	14	3	1	4	0	0	28
Montana*	39	8-16	0-1	4-8	1	8	9	3	0	3	0	1	20
Long Beach St.*	39	10-19	0-2	6-7	6	5	11	3	2	3	0	1	20
Denver*	29	8-11	1-4	3-6	1	1	2	3	2	2	0	1	20
San Francisco*	33	11-18	2-3	5-6	1	7	8	1	0	1	0	0	2
Kansas*	39	5-12	1-3	1-3	1	3	4	4	1	2	0	0	12
California*	29	6-13	0-1	3-6	3	5	8	4	1	2	0	0	1:
UCLA*	26	6-10	1-1	5-5	3	8	11	5	0	3	0	0	18
USC*	35	10-14	0-2	9-11	7	3	10	2	1	1	0	1	2
Wash. St.*	33	1-6	0-1	4-7	2	4	6	2	2	2	1	2	(
Washington*	31	6-13	0-0	4-10	2	3	5	2	2	2	0	0	10
Arizona St.*	36	7-16	3-6	1-5	4	6	10	2	3	0	1	0	18
Arizona*	36	8-14	0-1	4-8	3	7	10	1	1	2	0	0	20
USC*	38	7-12	0-0	2-3	2	7	9	2	1	2	0	1	10
UCLA*	34	4-9	0-1	3-4	2	5	7	3	2	0	0	0	1
Oregon St.*	32	10-14	2-2	2-5	3	6	9	5	2	3	0	2	2
Oregon*	28	6-10	0-1	5-6	1	6	7	1	1	5	0	0	13
Utah*	31	6-14	0-0	4-5	2	8	10	1	1	1	0	0	10
Colorado*	35	4-10	0-2	2-4	2	4	6	2	0	3	0	3	10
Washington													
Wash. St.													
Arizona													

- Third-year starter and third-year captain
- Fourth in the Pac-12 and is 74th nationally in scoring
- · Eight double-doubles this season
- One of 46 members of Stanford's 1,000-point club
- Matched his career-high of 29 points twice this season, most recently against USC. Also had 10 rebounds against the Trojans
- Fifth in Pac-12 in rebounding both overall and in league play (8.5 rpg)
- · Scored 21 points in the first half to lead Stanford to victory over Oregon State
- · Naismith, Oscar Robertson, Karl Malone and Lute Olson Player of the Year preseason watch lists
- · Collected 28 points and a season-high 14 rebounds against Portland State
- Has 13 threes in 26 games this season, after playing first 63 games without a three
- Has recorded 38 assists this season after totaling 14 assists in 27 games last season
- 2017 First Team All-Pac-12 selection by the coaches, NABC Second Team All-District selection
- Only player in the Pac-12 and one of only five individuals in the top six conferences to finish last season ranked in the top five of his conference in both scoring and rebounding
- · Led the team in nine categories last season

CAREER STATISTICS

Year	G-Gs	Min	Fg-Fga	Pct	3р-3ра	Pct	Ft-Fta	Pct	Reb	Avg	Pf	Ast	То	Blk	St	Тр	Avg
2014-15	28-12	646	67-137	.489	0-0	.000	39-85	.459	156	5.6	60	12	27	7	24	173	6.2
2015-16	8-8	262	39-70	.557	0-0	.000	24-50	.480	57	7.1	19	6	17	5	6	102	12.8
2016-17	27-27	813	176-304	.579	0-1	.000	118-181	.652	239	8.9	64	14	56	5	14	470	17.4
2017-18	26-26	873	180-343	.525	13-45	.289	121-183	.661	200	7.7	68	38	57	2	22	494	19.0
Totals	89-73	2594	462-854	.541	13-46	.283	302-499	.605	652	7.3	211	70	157	19	66	1,239	13.9

25 • G • BLAKE PAGON • SO • 6-4 • 190 • HAYMARKET, VA. • BATTLEFIELD HS • UNDECLARED

CAREER HIGHS

Points	2, Cal State East Bay (12/16/16)
	4, vs. Montana (11/29/17)
Assists	2, vs. Montana (11/29/17)
Steals	1, 2x, last vs. Montana (11/29/17)
Minutes	19, vs. Montana (11/29/17)

SEASON HIGHS

Points	
Rebounds	4, vs. Montana (11/29/17)
Assists	2, vs. Montana (11/29/17)
Steals	1, vs. Montana (11/29/17)
Minutes	19, vs. Montana (11/29/17)

2017-18 (Career)

0(0)

0(0)

0(0)

0 (0)

0 (0)

Category

Double-doubles

Double-figure pts.

Double-figure reb.

20-point games

30-point games

- Has played in 12 games, including two of the last three contests
- Played 56 minutes over a five-game span at the end of nonconference play after totaling 21 minutes in Stanford's first seven games
- Played a career-long 19 minutes with a career-best four rebounds and two assists against Montana
- Collected two rebounds in 18 minutes against Portland State
- Saw action in five games last season, scoring lone career points on free throws against CSUEB
- One of three individuals in Battlefield HS history to score 1,000 pts.
- Interested in computer science, interned at In-Q-Tel in Silicon Valley last summer where he learned advanced coding and helped develop defenses to cyber threats
- · Parents are Garrett and Amanda, both also studied at Stanford
- Has four brothers, Chase (15), Max (11), Reese (8) and Colt (4)
- Mother, Amanda, was a standout track and field competitor and swimmer at Stanford

CAREER STATISTICS

Year	G-Gs	Min	Fg-Fga	Pct	3р-3ра	Pct	Ft-Fta	Pct	Reb	Avg	Pf	Ast	То	Blk	St	Тр	Avg
2016-17	5-0	10	0-2	.000	0-1	.000	2-2	1.000	2	0.4	0	0	1	0	1	2	0.4
2017-18	12-0	83	0-2	.000	0-2	.000	0-1	.000	10	8.0	8	6	5	0	1	0	0.0
Totals	17-0	93	0-4	.000	0-3	.000	2-3	.667	12	0.7	8	6	6	0	2	2	0.1

Opponent	Min.	FG	3FG	FT	0	D	R	PF	A	TO	В	S	Pts
Cal Poly	1	0-0	0-0	0-0	0	1	1	0	0	0	0	0	0
Pacific				DNP									
EWU				DNP									
Northeastern	2	0-0	0-0	0-0	0	0	0	0	0	0	0	0	0
N. Carolina	2	0-0	0-0	0-0	0	0	0	0	0	0	0	0	0
Florida	13	0-0	0-0	0-1	0	1	1	2	1	0	0	0	0
Ohio St.	3	0-0	0-0	0-0	0	0	0	0	0	0	0	0	0
Portland St.	18	0-1	0-1	0-0	0	2	2	1	1	0	0	0	0
Montana	19	0-0	0-0	0-0	0	4	4	3	2	2	0	1	0
Long Beach St.	14	0-1	0-1	0-0	0	2	2	2	1	1	0	0	0
Denver	3	0-0	0-0	0-0	0	0	0	0	1	1	0	0	0
San Francisco	2	0-0	0-0	0-0	0	0	0	0	0	0	0	0	0
Kansas				DNP									
California				DNP									
UCLA				DNP									
USC				DNP									
Wash. St.				DNP									
Washington				DNP									
Arizona St.				DNP									
Arizona				DNP									
USC				DNP									
UCLA				DNP									
Oregon St.				DNP									
Oregon	2	0-0	0-0	0-0	0	0	0	0	0	0	0	0	0
Utah	4	0-0	0-0	0-0	0	0	0	0	0	1	0	0	0
Colorado				DNP									
Washington													
Wash. St.													
Arizona													
Arizona St.													

33 • F • TREVOR STANBACK • SO • 6-11 • 220 • PASADENA, CALIF. • MARANATHA HS • UNDECLARED



CAREER HIGHS

Points	5, 2x, last at Colorado (2/11/18)
Rebounds	5, at Colorado (2/11/18)
Assists	1, 6x, last at Oregon (1/21/17)
Blocks	
Minutes	19, 3, at Colorado (2/11/18)

SEASON HIGHS

Points	5, at Colorado (2/11/18)
Rebounds	5, at Colorado (2/11/18)
Assists	
Blocks	3, at Colorado (2/11/18)
Minutes1	9, 3, at Colorado (2/11/18)

2017-18 (Career)

0 (0)

0 (0)

0(0)

0 (0)

0 (0)

Arizona St.

Category

Double-doubles

Double-figure pts.

Double-figure reb.

20-point games

30-point games

2017-18 GAME-BY-GAME

Opponent	Min.	FG	3FG	FT	0	D	R	PF	A	TO	В	S	Pts
Cal Poly	4	1-1	0-0	0-0	0	0	0	1	0	0	0	0	2
Pacific	1	0-0	0-0	0-0	0	0	0	0	0	0	0	0	0
EWU				DNP									
Northeastern				DNP									
N. Carolina	4	0-1	0-0	0-0	1	1	2	0	0	0	0	1	0
Florida	2	1-1	0-0	0-0	0	0	0	0	0	0	0	1	2
Ohio St.				DNP									
Portland St.	1	0-0	0-0	0-0	0	0	0	0	0	0	0	0	0
Montana				DNP									
Long Beach St				DNP									
Denver				DNP									
San Francisco				DNP									
Kansas				DNP									
California				DNP									
UCLA				DNP									
USC				DNP									
Wash. St.				DNP									
Washington				DNP									
Arizona St.				DNP									
Arizona				DNP									
USC				DNP									
UCLA				DNP									
Oregon St.				DNP									
Oregon	3	1-1	0-0	0-0	0	0	0	0	0	0	0	1	2
Utah	4	0-0	0-0	1-2	1	1	2	0	0	0	0	0	1
Colorado	19	2-2	0-0	1-1	3	2	5	4	0	0	3	0	5
Washington													
Wash. St.													
Arizona													

- · Has played in eight games, including each of the last three
- Coming off a career day against Colorado, posting career-highs in points (5), rebounds (5) and blocks (3) in a career-long 19 minutes
- Saw action in 16 games, including 10 Pac-12 contests last season
- Averaged 5.7 minutes per contest last season
- Season-long 12 minutes of action against Cal State East Bay
- Scored season-best five points and collected two rebs. in 11 minutes of action at Oregon
- Posted a season-best two blocks in 11 minutes of action at Colorado
- · Made collegiate debut against Harvard in the season opener
- Scored first career points on a pair of free throws against Cal State Northridge
- 2016 graduate of Maranatha High School in Pasadena, California
- Consensus four-star prospect in 2016 class by the major recruiting services
- Ranked as 13th-best power forward in the nation by Scout.com and 68th-best prospect overall
- Member of the Rivals100 for the Class of 2016; group ranks him as the 88th-best prospect

CAREER STATISTICS

Year	G-Gs	Min	Fg-Fga	Pct	3р-3ра	Pct	Ft-Fta	Pct	Reb	Avg	Pf	Ast	То	Blk	St	Тр	Avg
2016-17	16-0	91	3-17	.176	0-0	.000	4-14	.286	11	0.7	8	6	5	3	3	10	0.6
2017-18	8-0	36	5-6	.833	0-0	.000	2-3	.667	9	1.1	5	0	0	3	3	12	1.5
Totals	24-0	127	8-23	.348	0-0	.000	6-17	.353	20	0.8	13	6	5	6	6	22	0.9

THE LAST TIME

TEAI	V	1
------	---	---

Scored 100 points	Player recorded a double-double
Stanford	
Opponent	
Scored less than 50 points	Two players recorded a double-double
Stanford	StanfordTravis (20 pts/10 rebs)/Humphrey (13 pts/12 rebs), vs. Arizona (1-20-18)
Opponent46, at Oregon State (1-19-17	OpponentKevon Looney/Tony Parker, at UCLA (1-8-15)
Scored less than 40 points	Player recorded a triple-double
Stanford	
Opponent38, vs. Carroll College (12-27-15)	OpponentKyle Weaver (14 pts/13 reb/10 ast), vs. Wash. St. (1-13-07)
Overtime game	Game decided by buzzer-beater
Stanford win	
Stanford lossvs. Arizona State (98-88 on 3-8-17	Stanford lossLamont Jones, vs. Arizona (2-27-10)
Double Overtime game	30 points
Stanford winvs. UCLA (107-99 in 20T on 1-4-18	
Stanford loss	
Stamord 1033	opponent
40-point win	40 points
Stanford Stanford 83, Carroll College 38 (12-27-15	
OpponentOregon State 81, Stanford 38 (1-11-82	
50-point win	Two players with 20 or more points
Stanford Stanford 111, Harvard 56 (11-9-07	StanfordPickens (28)/Okpala (21), at Washington State (1-11-18)
Opponentneve	Opponent Berry II (29)/Williams (20), North Carolina (11-20-17)
60 points in a half	Three players with 20 or more points
Stanford	
Opponent 60 (2nd half), at USC (1-26-02	OpponentMoore (25)/Brown (23)/Carmichael (21), vs. Illinois St. (3-19-12)
Between 16-20 points in a half	No double digit scorer
Stanford	
	. ■ Stanton
Opponent 20 (1st half), vs. Weber State (11-17-16	
Opponent	
Opponent	
15 points or less in a half Stanford	Opponentvs. Carroll College (12-27-15) 12 field goals StanfordMichael Humphrey (12), vs. UCLA (2-27-16)
15 points or less in a half	Opponentvs. Carroll College (12-27-15) 12 field goals StanfordMichael Humphrey (12), vs. UCLA (2-27-16)
15 points or less in a half Stanford	Opponentvs. Carroll College (12-27-15) 12 field goals StanfordMichael Humphrey (12), vs. UCLA (2-27-16) OpponentMarkelle Fultz (12), vs. Washington (1-14-17)
15 points or less in a half Stanford	Opponentvs. Carroll College (12-27-15) 12 field goals StanfordMichael Humphrey (12), vs. UCLA (2-27-16) OpponentMarkelle Fultz (12), vs. Washington (1-14-17) 7 three-pointers
15 points or less in a half Stanford	Opponentvs. Carroll College (12-27-15) 12 field goals StanfordMichael Humphrey (12), vs. UCLA (2-27-16) OpponentMarkelle Fultz (12), vs. Washington (1-14-17) 7 three-pointers StanfordDorian Pickens (7) at Washington State (1-11-18)
15 points or less in a half Stanford	Opponentvs. Carroll College (12-27-15) 12 field goals StanfordMichael Humphrey (12), vs. UCLA (2-27-16) OpponentMarkelle Fultz (12), vs. Washington (1-14-17) 7 three-pointers StanfordDorian Pickens (7) at Washington State (1-11-18)
15 points or less in a half Stanford	Opponentvs. Carroll College (12-27-15) 12 field goals StanfordMichael Humphrey (12), vs. UCLA (2-27-16) OpponentMarkelle Fultz (12), vs. Washington (1-14-17) 7 three-pointers StanfordDorian Pickens (7) at Washington State (1-11-18) OpponentJabari Bird (7), vs. California (2-17-17)
15 points or less in a half Stanford	Opponentvs. Carroll College (12-27-15) 12 field goals StanfordMichael Humphrey (12), vs. UCLA (2-27-16) OpponentMarkelle Fultz (12), vs. Washington (1-14-17) 7 three-pointers StanfordDorian Pickens (7) at Washington State (1-11-18) OpponentJabari Bird (7), vs. California (2-17-17) 15 free throws
15 points or less in a half Stanford	Opponentvs. Carroll College (12-27-15) 12 field goals StanfordMichael Humphrey (12), vs. UCLA (2-27-16) OpponentMarkelle Fultz (12), vs. Washington (1-14-17) 7 three-pointers StanfordDorian Pickens (7) at Washington State (1-11-18) OpponentJabari Bird (7), vs. California (2-17-17) 15 free throws StanfordReid Travis (19), at Kansas (12-3-16)
15 points or less in a half Stanford	Opponentvs. Carroll College (12-27-15) 12 field goals StanfordMichael Humphrey (12), vs. UCLA (2-27-16) OpponentMarkelle Fultz (12), vs. Washington (1-14-17) 7 three-pointers StanfordDorian Pickens (7) at Washington State (1-11-18) OpponentJabari Bird (7), vs. California (2-17-17) 15 free throws StanfordReid Travis (19), at Kansas (12-3-16)
15 points or less in a half Stanford	Opponentvs. Carroll College (12-27-15) 12 field goals StanfordMichael Humphrey (12), vs. UCLA (2-27-16) OpponentMarkelle Fultz (12), vs. Washington (1-14-17) 7 three-pointers StanfordDorian Pickens (7) at Washington State (1-11-18) OpponentJabari Bird (7), vs. California (2-17-17) 15 free throws StanfordReid Travis (19), at Kansas (12-3-16)
15 points or less in a half Stanford 12 (1st half), vs. Santa Clara (12-16-06 Opponent Opponent 14 (1st half), vs. Arkansas-Pine Bluff (12-29-14 Stanford 50 rebounds by a team 53, vs. UCLA (1-4-18 Opponent 12 or more three-pointers in a game 51, at UCLA (1-8-15 Opponent Stanford 12, vs. Oregon (2-3-18 Opponent Opponent 15, Florida (11-23-17 Opponent 10 or more steals in a game 13, vs. Oregon State (2-22-17 Opponent	Opponentvs. Carroll College (12-27-15) 12 field goals StanfordMichael Humphrey (12), vs. UCLA (2-27-16) OpponentMarkelle Fultz (12), vs. Washington (1-14-17) 7 three-pointers StanfordDorian Pickens (7) at Washington State (1-11-18) OpponentJabari Bird (7), vs. California (2-17-17) 15 free throws StanfordReid Travis (19), at Kansas (12-3-16) OpponentJared Cunningham (15), vs. Oregon State (3-9-11) 15 rebounds StanfordOscar da Silva (17), vs. Eastern Washington (11-14-17)
15 points or less in a half Stanford	Opponent
15 points or less in a half 12 (1st half), vs. Santa Clara (12-16-06 Opponent	Opponent
15 points or less in a half Stanford 12 (1st half), vs. Santa Clara (12-16-06 Opponent 14 (1st half), vs. Arkansas-Pine Bluff (12-29-14 Some Stanford 53, vs. UCLA (1-4-18 Opponent 12 or more three-pointers in a game 51, at UCLA (1-8-15 Opponent Stanford 12, vs. Oregon (2-3-18 Opponent Opponent 15, Florida (11-23-17 Opponent 10 or more steals in a game 13, vs. Oregon State (2-22-17 Opponent 10, Washington (1-13-18 Opponent 10, Washington (1-13-18 Opponent	Opponent
15 points or less in a half 12 (1st half), vs. Santa Clara (12-16-06 Opponent	Opponent
15 points or less in a half Stanford 12 (1st half), vs. Santa Clara (12-16-06 Opponent 14 (1st half), vs. Arkansas-Pine Bluff (12-29-14 Some Stanford 53, vs. UCLA (1-4-18 Opponent 12 or more three-pointers in a game 51, at UCLA (1-8-15 Opponent Stanford 12, vs. Oregon (2-3-18 Opponent Opponent 15, Florida (11-23-17 Opponent 10 or more steals in a game 13, vs. Oregon State (2-22-17 Opponent 10, Washington (1-13-18 Opponent 10, Washington (1-13-18 Opponent	Opponent
15 points or less in a half 12 (1st half), vs. Santa Clara (12-16-06 Opponent	Opponent
15 points or less in a half 12 (1st half), vs. Santa Clara (12-16-06 Opponent	Opponent
15 points or less in a half 12 (1st half), vs. Santa Clara (12-16-06 Opponent	Opponent
15 points or less in a half 12 (1st half), vs. Santa Clara (12-16-06 Opponent	Opponent
15 points or less in a half 12 (1st half), vs. Santa Clara (12-16-06 Opponent	Opponent
15 points or less in a half 12 (1st half), vs. Santa Clara (12-16-06 Opponent	Opponent
15 points or less in a half 12 (1st half), vs. Santa Clara (12-16-06 Opponent	Opponent

INDIVIDUAL
Player recorded a double-double Stanford
Two players recorded a double-double StanfordTravis (20 pts/10 rebs)/Humphrey (13 pts/12 rebs), vs. Arizona (1-20-18) OpponentKevon Looney/Tony Parker, at UCLA (1-8-15)
Player recorded a triple-double StanfordBrook Lopez (18 pts/11 reb/12 blk), vs. USC (1-25-07) OpponentKyle Weaver (14 pts/13 reb/10 ast), vs. Wash. St. (1-13-07)
Game decided by buzzer-beater Stanford win
30 points Stanford Marcus Sheffield (35), vs. Arizona State (12-30-16) Opponent
40 points Stanford Casey Jacobsen (41), vs. Oregon (2-7-02) Opponent Damon Stoudamire (45), Arizona (1-14-95)
Two players with 20 or more points Stanford
Three players with 20 or more points Stanford Brown (21)/Randle (21)/Nastic (20), vs. Arizona St. (1-24-15) OpponentMoore (25)/Brown (23)/Carmichael (21), vs. Illinois St. (3-19-12)
No double digit scorer Stanford
12 field goals StanfordMichael Humphrey (12), vs. UCLA (2-27-16) OpponentMarkelle Fultz (12), vs. Washington (1-14-17)
7 three-pointers Stanford
15 free throws Stanford
15 rebounds Stanford Oscar da Silva (17), vs. Eastern Washington (11-14-17) OpponentKevon Looney (19), at UCLA (1-8-15)
20 rebounds Stanford Matt Haryasz (20), vs. Oregon (1-29-05) Opponent Andre Roberson (20), at Colorado (1-24-13)
Three players with 10 or more rebounds StanfordTravis (12)/R. Allen (10)/Pickens (10), vs. Villanova (11-26-15) Opponent Johnson (13)/Scott (10), at Colorado (2-15-15)



2017-18 Stanford Basketball STANFORD Combined Team Statistics (as of Feb 11, 2018) All games

RECORD:	OVERALL	HOME	AWAY	NEUTRAL
ALL GAMES	13-13	11-4	2-5	0-4
CONFERENCE	7-6	5-2	2-4	0-0
NON-CONFERENCE	6-7	6-2	0-1	0-4

					Total		3-Point F-Throw			Rebounds												
##	Player	gp-gs	min	avg	fg-fga	fg%	3fg-fga	3fg%	ft-fta	ft%	off	def	tot	avg	pf	dq	а	to	blk	stl	pts	avg
22	Travis, Reid	26-26	873	33.6	180-343	.525	13-45	.289	121-183	.661	63	137	200	7.7	68	3	38	57	2	22	494	19.0
11	Pickens, Dorian	15-15	516	34.4	71-168	.423	42-103	.408	42-52	.808	9	48	57	3.8	24	1	32	32	2	13	226	15.1
01	Davis, Daejon	24-24	725	30.2	86-186	.462	16-45	.356	67-99	.677	19	83	102	4.3	57	1	114	98	6	29	255	10.6
10	Humphrey, Michael	26-26	676	26.0	101-211	.479	19-47	.404	49-66	.742	42	151	193	7.4	88	5	15	41	23	14	270	10.4
00	Okpala, KZ	14-12	378	27.0	44-112	.393	5-18	.278	31-55	.564	14	26	40	2.9	38	2	19	29	6	6	124	8.9
04	White, Isaac	25-9	518	20.7	56-146	.384	38-107	.355	28-38	.737	1	37	38	1.5	21	0	22	24	0	6	178	7.1
02	Cartwright, Robert	20-6	439	22.0	42-111	.378	17-53	.321	23-31	.742	5	34	39	2.0	28	0	60	25	1	15	124	6.2
13	Da Silva, Oscar	26-11	655	25.2	54-103	.524	18-32	.563	23-31	.742	36	94	130	5.0	73	4	34	41	25	15	149	5.7
20	Sharma, Josh	25-0	245	9.8	36-65	.554	4-12	.333	15-25	.600	23	38	61	2.4	53	1	2	18	21	6	91	3.6
33	Stanback, Trevor	8-0	36	4.5	5-6	.833	0-0	.000	2-3	.667	5	4	9	1.1	5	0	0	0	3	3	12	1.5
05	Pugh, Kodye	14-1	99	7.1	5-18	.278	1-9	.111	5-10	.500	4	4	8	0.6	10	0	6	10	1	3	16	1.1
15	Herenton, Rodney	4-0	7	1.8	1-1	1.000	0-0	.000	2-2	1.000	0	1	1	0.3	0	0	0	0	0	0	4	1.0
25	Pagon, Blake	12-0	83	6.9	0-2	.000	0-2	.000	0-1	.000	0	10	10	8.0	8	0	6	5	0	1	0	0.0
	Team										51	43	94					7				
	Total	26	5250		681-1472	.463	173-473	.366	408-596	.685	272	710	982	37.8	473	17	348	387	90	133	1943	74.7
	Opponents	26	5250		697-1597	.436	211-586	.360	324-471	.688	252	606	858	33.0	520	21	339	313	119	180	1929	74.2

TEAM STATISTICS	STAN	OPP
SCORING	1943	1929
Points per game	74.7	74.2
Scoring margin	+0.5	-
FIELD GOALS-ATT	681-1472	697-1597
Field goal pct	.463	.436
3 POINT FG-ATT	173-473	211-586
3-point FG pct	.366	.360
3-pt FG made per game	6.7	8.1
FREE THROWS-ATT	408-596	324-471
Free throw pct	.685	.688
F-Throws made per game	15.7	12.5
REBOUNDS	982	858
Rebounds per game	37.8	33.0
Rebounding margin	+4.8	-
ASSISTS	348	339
Assists per game	13.4	13.0
TURNOVERS	387	313
Turnovers per game	14.9	12.0
Turnover margin	-2.8	-
Assist/turnover ratio	0.9	1.1
STEALS	133	180
Steals per game	5.1	6.9
BLOCKS	90	119
Blocks per game	3.5	4.6
ATTENDANCE	64353	83159
Home games-Avg/Game	15-4290	7-7194
Neutral site-Avg/Game	-	4-8201

Score by Periods	1st 2nd	OT	OT2	Totals
STANFORD	916 1005	9	13	1943
Opponents	914 1001	9	5	1929

_	Date	Opponent		Score	Att.
	11/10/17	CAL POLY	W	78-62	6276
	11/12/17	PACIFIC	W	89-80	3103
	11/14/17	EASTERN WASHINGTON	L	61-67	2799
	11/17/17	NORTHEASTERN	W	73-59	2998
	11/20/17	#9 NORTH CAROLINA	L	72-96	7233
	11/23/17	vs #7 Florida	L	87-108	7878
	11/24/17	vs Ohio State	L	71-79	14274
	11/26/17	vs Portland State	L	78-87	2771
	11/29/17	MONTANA	W	70-54	3145
	12/3/17	at Long Beach State	L	68-76	2564
	12/15/17	DENVER	W	75-62	3303
	12/17/17	SAN FRANCISCO	W	71-59	4031
	12/21/17	vs #14 Kansas	L	54-75	7880
*	12/30/17	CALIFORNIA	L	74-77	4293
*	1/4/18	UCLA	Wo2	107-99	4497
*	1/7/18	USC	W	77-76	4087
*	1/11/18	at Washington State	W	79-70	2540
*	01/13/18	at Washington	W	73-64	8256
*	1/17/18	#16 ARIZONA STATE	W	86-77	4014
*	1/20/18	#14 ARIZONA	L	71-73	6079
*	01/24/18	at USC	L	64-69	4116
*	01/27/18	at UCLA	L	73-89	10519
*	2/1/18	OREGON STATE	W	80-71	3601
*	2/3/18	OREGON	W	96-61	4894
*	02/08/18	at Utah	L	60-75	14038
*	2/11/18	at Colorado	L	56-64	8323

^{* =} Conference game



2017-18 Stanford Basketball STANFORD Combined Team Statistics (as of Feb 11, 2018) Conference games

RECORD:	OVERALL	HOME	AWAY	NEUTRAL
ALL GAMES	7-6	5-2	2-4	0-0
CONFERENCE	7-6	5-2	2-4	0-0
NON-CONFERENCE	0-0	0-0	0-0	0-0

					Total		3-Poi	nt	F-Thro	W	Rebounds											
##	Player	gp-gs	min	avg	fg-fga	fg%	3fg-fga	3fg%	ft-fta	ft%	off	def	tot	avg	pf	dq	а	to	blk	stl	pts	avg
22	Travis, Reid	13-13	424	32.6	81-155	.523	6-18	.333	48-79	.608	36	72	108	8.3	32	2	17	26	2	9	216	16.6
11	Pickens, Dorian	13-13	457	35.2	65-149	.436	40-90	.444	35-44	.795	8	40	48	3.7	21	1	27	28	2	11	205	15.8
01	Davis, Daejon	13-13	415	31.9	53-116	.457	11-31	.355	39-55	.709	9	47	56	4.3	28	0	69	40	4	20	156	12.0
10	Humphrey, Michael	13-13	320	24.6	50-102	.490	6-21	.286	13-22	.591	20	62	82	6.3	47	4	7	18	12	6	119	9.2
00	Okpala, KZ	13-12	350	26.9	42-104	.404	4-16	.250	30-53	.566	14	24	38	2.9	35	2	19	29	5	4	118	9.1
13	Da Silva, Oscar	13-1	307	23.6	28-48	.583	10-19	.526	9-12	.750	9	46	55	4.2	36	1	21	15	12	4	75	5.8
04	White, Isaac	12-0	160	13.3	13-35	.371	9-26	.346	7-11	.636	1	12	13	1.1	4	0	8	3	0	2	42	3.5
20	Sharma, Josh	12-0	89	7.4	17-29	.586	0-2	.000	2-4	.500	11	7	18	1.5	28	0	0	6	7	1	36	3.0
33	Stanback, Trevor	3-0	26	8.7	3-3	1.000	0-0	.000	2-3	.667	4	3	7	2.3	4	0	0	0	3	1	8	2.7
15	Herenton, Rodney	1-0	3	3.0	1-1	1.000	0-0	.000	0-0	.000	0	1	1	1.0	0	0	0	0	0	0	2	2.0
02	Cartwright, Robert	7-0	72	10.3	4-12	.333	3-7	.429	2-4	.500	0	5	5	0.7	4	0	11	2	0	2	13	1.9
05	Pugh, Kodye	7-0	21	3.0	2-4	.500	1-2	.500	1-3	.333	3	2	5	0.7	1	0	1	3	1	2	6	0.9
25	Pagon, Blake	2-0	6	3.0	0-0	.000	0-0	.000	0-0	.000	0	0	0	0.0	0	0	0	1	0	0	0	0.0
	Team										23	26	49					4				
	Total	13	2650		359-758	.474	90-232	.388	188-290	.648	138	347	485	37.3	240	10	180	175	48	62	996	76.6
	Opponents	13	2650		354-790	.448	97-282	.344	160-239	.669	119	307	426	32.8	244	11	176	154	70	85	965	74.2

TEAM STATISTICS	STAN	OPP
SCORING	996	965
Points per game	76.6	74.2
Scoring margin	+2.4	-
FIELD GOALS-ATT	359-758	354-790
Field goal pct	.474	.448
3 POINT FG-ATT	90-232	97-282
3-point FG pct	.388	.344
3-pt FG made per game	6.9	7.5
FREE THROWS-ATT	188-290	160-239
Free throw pct	.648	.669
F-Throws made per game	14.5	12.3
REBOUNDS	485	426
Rebounds per game	37.3	32.8
Rebounding margin	+4.5	-
ASSISTS	180	176
Assists per game	13.8	13.5
TURNOVERS	175	154
Turnovers per game	13.5	11.8
Turnover margin	-1.6	-
Assist/turnover ratio	1.0	1.1
STEALS	62	85
Steals per game	4.8	6.5
BLOCKS	48	70
Blocks per game	3.7	5.4
ATTENDANCE	31465	47792
Home games-Avg/Game	7-4495	6-7965
Neutral site-Avg/Game	-	0-0

Score by Periods	1st	2nd	OT	OT2	Totals
STANFORD	451	523	9	13	996
Opponents	479	472	9	5	965

	Date	Opponent		Score	Att.
*	12/30/17	CALIFORNIA	L	74-77	4293
*	1/4/18	UCLA	Wo2	107-99	4497
*	1/7/18	USC	W	77-76	4087
*	1/11/18	at Washington State	W	79-70	2540
*	01/13/18	at Washington	W	73-64	8256
*	1/17/18	#16 ARIZONA STATE	W	86-77	4014
*	1/20/18	#14 ARIZONA	L	71-73	6079
*	01/24/18	at USC	L	64-69	4116
*	01/27/18	at UCLA	L	73-89	10519
*	2/1/18	OREGON STATE	W	80-71	3601
*	2/3/18	OREGON	W	96-61	4894
*	02/08/18	at Utah	L	60-75	14038
*	2/11/18	at Colorado	L	56-64	8323

^{* =} Conference game



STANFORD Team Game-by-Game (as of Feb 11, 2018) All games

TEAM STATISTICS

				Total		3-Point	ers	Free thr	ows		Rebou	nds								
Opponent	Date	Score		fg-fga	pct	3fg-fga	pct	ft-fta	pct	off	def	tot	avg	pf	а	t/o	blk	stl	pts	avg
CAL POLY	11/10/17	78-62	W	26-53	.491	9-19	.474	17-23	.739	11	30	41	41.0	10	13	16	4	6	78	78.0
PACIFIC	11/12/17	89-80	W	24-55	.436	6-24	.250	35-39	.897	8	32	40	40.5	23	19	14	4	6	89	83.5
EASTERN WASHINGTON	11/14/17	61-67	L	21-62	.339	2-16	.125	17-27	.630	12	33	45	42.0	19	8	8	2	3	61	76.0
NORTHEASTERN	11/17/17	73-59	W	28-56	.500	6-11	.545	11-15	.733	9	27	36	40.5	13	14	12	2	7	73	75.2
#9 NORTH CAROLINA	11/20/17	72-96	L	24-56	.429	7-19	.368	17-28	.607	7	25	32	38.8	18	14	19	4	8	72	74.6
vs #7 Florida	11/23/17	87-108	L	27-50	.540	7-17	.412	26-32	.813	5	23	28	37.0	22	15	18	2	6	87	76.7
vs Ohio State	11/24/17	71-79	L	22-61	.361	6-21	.286	21-30	.700	13	25	38	37.1	25	11	13	4	6	71	75.9
vs Portland State	11/26/17	78-87	L	28-54	.519	7-14	.500	15-22	.682	13	30	43	37.9	25	12	28	5	3	78	76.1
MONTANA	11/29/17	70-54	W	21-48	.438	3-11	.273	25-33	.758	11	36	47	38.9	14	12	18	5	5	70	75.4
at Long Beach State	12/3/17	68-76	L	28-57	.491	6-19	.316	6-10	.600	13	24	37	38.7	15	12	17	1	5	68	74.7
DENVER	12/15/17	75-62	W	26-51	.510	13-32	.406	10-20	.500	8	22	30	37.9	16	16	15	3	9	75	74.7
SAN FRANCISCO	12/17/17	71-59	W	26-50	.520	5-18	.278	14-16	.875	9	32	41	38.2	19	11	20	3	2	71	74.4
vs #14 Kansas	12/21/17	54-75	L	21-61	.344	6-20	.300	6-11	.545	15	24	39	38.2	14	11	14	3	5	54	72.8
CALIFORNIA	12/30/17	74-77	L	26-59	.441	5-17	.294	17-33	.515	13	26	39	38.3	23	16	12	4	3	74	72.9
UCLA	1/4/18	107-99	Wot	38-74	.514	9-21	.429	22-32	.688	11	42	53	39.3	26	17	13	6	2	107	75.2
USC	1/7/18	77-76	W	31-63	.492	5-22	.227	10-15	.667	13	24	37	39.1	10	14	11	3	6	77	75.3
at Washington State	1/11/18	79-70	W	27-52	.519	11-25	.440	14-21	.667	5	20	25	38.3	19	12	13	3	4	79	75.5
at Washington	01/13/18	73-64	W	27-58	.466	4-11	.364	15-28	.536	14	34	48	38.8	21	12	18	3	4	73	75.4
#16 ARIZONA STATE	1/17/18	86-77	W	32-63	.508	8-19	.421	14-25	.560	13	31	44	39.1	17	21	13	5	3	86	75.9
#14 ARIZONA	1/20/18	71-73	L	25-61	.410	4-12	.333	17-23	.739	13	25	38	39.0	16	9	11	1	5	71	75.7
at USC	01/24/18	64-69	L	22-50	.440	6-19	.316	14-19	.737	8	27	35	38.9	13	11	16	2	4	64	75.1
at UCLA	01/27/18	73-89	L	28-61	.459	8-20	.400	9-12	.750	9	19	28	38.4	21	19	13	2	8	73	75.0
OREGON STATE	2/1/18	80-71	W	29-52	.558	5-12	.417	17-28	.607	9	19	28	37.9	25	15	18	5	8	80	75.3
OREGON	2/3/18	96-61	W	35-56	.625	12-20	.600	14-17	.824	6	28	34	37.8	13	18	12	2	5	96	76.1
at Utah	02/08/18	60-75	L	19-53	.358	6-13	.462	16-22	.727	12	26	38	37.8	19	11	11	4	2	60	75.5
at Colorado	2/11/18	56-64	L	20-56	.357	7-21	.333	9-15	.600	12	26	38	37.8	17	5	14	8	8	56	74.7
STANFORD		1943		681-1472	.463	173-473	.366	408-596	.685	272	710	982	37.8	473	348	387	90	133	1943	74.7
Opponents		1929		697-1597	.436	211-586	.360	324-471	.688	252	606	858	33.0	520	339	313	119	180	1929	74.2

STANFORD Opponent Game-by-Game (as of Feb 11, 2018) All games

OPPONENT STATISTICS

				Total		3-Point	ers	Free thre	ows		Rebou	nds								
Opponent	Date	Score		fg-fga	pct	3fg-fga	pct	ft-fta	pct	off	def	tot	avg	pf	а	t/o	blk	stl	pts	avg
CAL POLY	11/10/17	78-62	W	23-60	.383	10-25	.400	6-9	.667	5	19	24	24.0	24	11	11	4	8	62	62.0
PACIFIC	11/12/17	89-80	W	31-68	.456	4-14	.286	14-21	.667	10	25	35	29.5	27	11	12	3	9	80	71.0
EASTERN WASHINGTON	11/14/17	61-67	L	22-57	.386	11-25	.440	12-20	.600	7	34	41	33.3	24	8	11	4	3	67	69.7
NORTHEASTERN	11/17/17	73-59	W	23-61	.377	9-32	.281	4-9	.444	14	22	36	34.0	15	11	15	4	3	59	67.0
#9 NORTH CAROLINA	11/20/17	72-96	L	37-73	.507	11-26	.423	11-15	.733	10	32	42	35.6	22	15	14	1	4	96	72.8
vs #7 Florida	11/23/17	87-108	L	38-65	.585	15-22	.682	17-21	.810	6	21	27	34.2	25	23	11	4	13	108	78.7
vs Ohio State	11/24/17	71-79	L	25-61	.410	9-21	.429	20-25	.800	13	30	43	35.4	25	13	14	3	3	79	78.7
vs Portland State	11/26/17	78-87	L	26-70	.371	8-24	.333	27-33	.818	17	16	33	35.1	22	6	10	7	18	87	79.8
MONTANA	11/29/17	70-54	W	19-65	.292	4-25	.160	12-17	.706	14	20	34	35.0	27	7	11	5	6	54	76.9
at Long Beach State	12/3/17	68-76	L	28-55	.509	10-22	.455	10-16	.625	7	17	24	33.9	12	16	10	6	8	76	76.8
DENVER	12/15/17	75-62	W	23-52	.442	9-20	.450	7-14	.500	10	19	29	33.5	19	15	20	1	5	62	75.5
SAN FRANCISCO	12/17/17	71-59	W	16-59	.271	8-30	.267	19-22	.864	11	16	27	32.9	16	12	9	3	7	59	74.1
vs #14 Kansas	12/21/17	54-75	L	32-61	.525	6-18	.333	5-10	.500	9	28	37	33.2	18	15	11	4	8	75	74.2
CALIFORNIA	12/30/17	74-77	L	31-66	.470	5-15	.333	10-20	.500	12	24	36	33.4	24	10	10	5	6	77	74.4
UCLA	1/4/18	107-99	Wot	35-77	.455	10-33	.303	19-35	.543	11	31	42	34.0	29	10	9	3	7	99	76.0
USC	1/7/18	77-76	W	32-69	.464	8-21	.381	4-6	.667	13	19	32	33.9	13	13	10	3	7	76	76.0
at Washington State	1/11/18	79-70	W	25-58	.431	10-29	.345	10-16	.625	16	23	39	34.2	21	12	22	1	2	70	75.6
at Washington	01/13/18	73-64	W	21-56	.375	5-22	.227	17-26	.654	3	25	28	33.8	20	8	10	12	10	64	75.0
#16 ARIZONA STATE	1/17/18	86-77	W	26-61	.426	8-21	.381	17-25	.680	7	23	30	33.6	21	14	8	4	5	77	75.1
#14 ARIZONA	1/20/18	71-73	L	27-61	.443	8-27	.296	11-13	.846	8	26	34	33.7	16	19	11	9	4	73	75.0
at USC	01/24/18	64-69	L	30-65	.462	5-20	.250	4-8	.500	9	22	31	33.5	14	20	7	5	9	69	74.7
at UCLA	01/27/18	73-89	L	28-53	.528	10-19	.526	23-25	.920	7	26	33	33.5	12	19	13	6	7	89	75.4
OREGON STATE	2/1/18	80-71	W	24-49	.490	5-13	.385	18-24	.750	6	21	27	33.2	27	11	21	4	7	71	75.2
OREGON	2/3/18	96-61	W	24-57	.421	7-23	.304	6-9	.667	5	16	21	32.7	17	10	15	3	7	61	74.6
at Utah	02/08/18	60-75	L	28-56	.500	7-20	.350	12-18	.667	6	25	31	32.6	18	16	6	10	6	75	74.6
at Colorado	2/11/18	56-64	L	23-62	.371	9-19	.474	9-14	.643	16	26	42	33.0	12	14	12	5	8	64	74.2
Opponents		1929		697-1597	.436	211-586	.360	324-471	.688	252	606	858	33.0	520	339	313	119	180	1929	74.2
STANFORD		1943		681-1472	.463	173-473	.366	408-596	.685	272	710	982	37.8	473	348	387	90	133	1943	74.7



2017-18 Stanford Basketball STANFORD Team High/Low Analysis (as of Feb 13, 2018) All games

STANFORD - TEAM GAME HIGHS

POINTS	107		UCLA (1/4/18)
	96		OREGON (2/3/18)
	89		PACIFIC (11/12/17)
	87		vs #7 Florida (11/23/17)
	86		#16 ARIZONA STATE (1/17/18)
FIELD GOALS MADE	38		UCLA (1/4/18)
	35		OREGON (2/3/18)
FIELD GOAL ATTEMPTS	74		UCLA (1/4/18)
	63		#16 ARIZONA STATE (1/17/18)
	63		USC (1/7/18)
FIELD GOAL PERCENTAGE	.625	(35-56)	OREGON (2/3/18)
	.558	(29-52)	OREGON STATE (2/1/18)
3 PT FIELD GOALS MADE	13	,	DENVER (12/15/17)
	12		OREGON (2/3/18)
3 PT FG ATTEMPTS	32		DENVER (12/15/17)
	25		at Washington State (1/11/18)
3 PT FG PERCENTAGE	.600	(12-20)	OREGON (2/3/18)
	.545	(6-11)	NORTHEASTERN (11/17/17)
FREE THROWS MADE	35		PACIFIC (11/12/17)
	26		vs #7 Florida (11/23/17)
FREE THROW ATTEMPTS	39		PACIFIC (11/12/17)
	33		CALIFORNIA (12/30/17)
	33		MONTANA (11/29/17)
FREE THROW PERCENTAGE	.897	(35-39)	PACIFIC (11/12/17)
	.875	(14-16)	SAN FRANCISCO (12/17/17)
REBOUNDS	53		UCLA (1/4/18)
	48		at Washington (01/13/18)
ASSISTS	21		#16 ARIZONA STATE (1/17/18)
	19		at UCLA (01/27/18)
	19		PACIFIC (11/12/17)
STEALS	9		DENVER (12/15/17)
	8		at Colorado (2/11/18)
	8		OREGON STATE (2/1/18)
	8		at UCLA (01/27/18)
	8		#9 NORTH CAROLINA (11/20/17)
BLOCKED SHOTS	8		at Colorado (2/11/18)
	6		UCLA (1/4/18)
TURNOVERS	28		vs Portland State (11/26/17)
	20		SAN FRANCISCO (12/17/17)
FOULS	26		UCLA (1/4/18)
	25		OREGON STATE (2/1/18)
	25		vs Portland State (11/26/17)
	25		vs Ohio State (11/24/17)



2017-18 Stanford Basketball STANFORD High/Low Analysis (as of Feb 13, 2018) All games

Opponent - GAME HIGHS

POINTS	108		vs #7 Florida (11/23/17)
	99		UCLA (1/4/18)
	96		#9 NORTH CAROLINA (11/20/17)
	89		at UCLA (01/27/18)
	87		vs Portland State (11/26/17)
FIELD GOALS MADE	38		vs #7 Florida (11/23/17)
,	37		#9 NORTH CAROLINA (11/20/17)
FIELD GOAL ATTEMPTS	77		UCLA (1/4/18)
	73		#9 NORTH CAROLINA (11/20/17)
FIELD GOAL PERCENTAGE	.585	(38-65)	vs #7 Florida (11/23/17)
	.528	(28-53)	at UCLA (01/27/18)
3 PT FIELD GOALS MADE	15	(20 00)	vs #7 Florida (11/23/17)
0	11		#9 NORTH CAROLINA (11/20/17)
	11		EASTERN WASHINGTON (11/14/17)
3 PT FG ATTEMPTS	33		UCLA (1/4/18)
	32		NORTHEASTERN (11/17/17)
3 PT FG PERCENTAGE	.682	(15-22)	
		(10-19)	at UCLA (01/27/18)
FREE THROWS MADE	27	(====)	vs Portland State (11/26/17)
	23		at UCLA (01/27/18)
FREE THROW ATTEMPTS	35		UCLA (1/4/18)
	33		vs Portland State (11/26/17)
FREE THROW PERCENTAGE	.920	(23-25)	
	.864	(19-22)	SAN FRANCISCO (12/17/17)
REBOUNDS	43	,	vs Ohio State (11/24/17)
	42		at Colorado (2/11/18)
	42		UCLA (1/4/18)
	42		#9 NORTH CAROLINA (11/20/17)
ASSISTS	23		vs #7 Florida (11/23/17)
	20		at USC (01/24/18)
STEALS	18		vs Portland State (11/26/17)
	13		vs #7 Florida (11/23/17)
BLOCKED SHOTS	12		at Washington (01/13/18)
	10		at Utah (02/08/18)
TURNOVERS	22		at Washington State (1/11/18)
	21		OREGON STATE (2/1/18)
FOULS	29		UCLA (1/4/18)
	27		OREGON STATE (2/1/18)
	27		MONTANA (11/29/17)
	27		PACIFIC (11/12/17)
			- (



2017-18 Stanford Basketball STANFORD Player High/Low Analysis (as of Feb 13, 2018) All games

STANFORD - INDIVIDUAL GAME HIGHS

Points	29		Travis, Reid vs USC (1/7/18)
. 6	29		Travis, Reid vs SAN FRANCISCO (12/17/17)
	28		Pickens, Dorian at Washington State (1/11/18)
	28		Travis, Reid vs Portland State (11/26/17)
	26		Pickens, Dorian vs UCLA (1/4/18)
	26		Travis, Reid at Long Beach State (12/3/17)
	26		Humphrey, Michael vs PACIFIC (11/12/17)
	26		Travis, Reid vs CAL POLY (11/10/17)
Field Goals Made	11		Travis, Reid vs SAN FRANCISCO (12/17/17)
	10		Travis, Reid vs OREGON STATE (2/1/18)
	10		Pickens, Dorian at Washington State (1/11/18)
	10		Travis, Reid vs USC (1/7/18)
	10		Travis, Reid at Long Beach State (12/3/17)
	10		Travis, Reid vs Portland State (11/26/17)
Field Goal Att.	19		Davis, Daejon at UCLA (01/27/18)
	19		Travis, Reid at Long Beach State (12/3/17)
FG Pct (min 5 made)	1.000	(7-7)	Sharma, Josh vs #16 ARIZONA STATE (1/17/18)
,	.857	(6-7)	Davis, Daejon at Washington State (1/11/18)
3-Point FG Made	7	(-)	Pickens, Dorian at Washington State (1/11/18)
	6		Pickens, Dorian vs UCLA (1/4/18)
3-Point FG Att.	12		White, Isaac vs DENVER (12/15/17)
	11		Pickens, Dorian vs UCLA (1/4/18)
3-Pt FG Pct (min 2 made)	1.000	(5-5)	White, Isaac vs CAL POLY (11/10/17)
,	1.000	(3-3)	Humphrey, Michael vs DENVER (12/15/17)
	1.000	(3-3)	White, Isaac vs NORTHEASTERN (11/17/17)
	1.000	(2-2)	Travis, Reid vs OREGON STATE (2/1/18)
	1.000	(2-2)	Da Silva, Oscar vs #16 ARIZONA STATE (1/17/18)
	1.000	(2-2)	Da Silva, Oscar vs Ohio State (11/24/17)
	1.000	(2-2)	Sharma, Josh vs #7 Florida (11/23/17)
	1.000	(2-2)	Humphrey, Michael vs #9 NORTH CAROLINA (11/20/17)
	1.000	(2-2)	Humphrey, Michael vs NORTHEASTERN (11/17/17)
Free Throws Made	12	` '	Humphrey, Michael vs PACIFIC (11/12/17)
	10		Travis, Reid vs #7 Florida (11/23/17)
Free Throw Att.	14		Humphrey, Michael vs PACIFIC (11/12/17)
	12		Davis, Daejon vs OREGON STATE (2/1/18)
	12		Okpala, KZ vs CALIFORNIA (12/30/17)
FT Pct (min 3 made)	1.000	(6-6)	Pickens, Dorian at USC (01/24/18)
	1.000	(6-6)	Davis, Daejon vs MONTANA (11/29/17)
	1.000	(5-5)	Davis, Daejon vs #16 ARIZONA STATE (1/17/18)
	1.000	(5-5)	Travis, Reid vs UCLA (1/4/18)
	1.000	(4-4)	Pickens, Dorian at Colorado (2/11/18)
	1.000	(4-4)	Davis, Daejon vs OREGON (2/3/18)
	1.000	(4-4)	Okpala, KZ vs #14 ARIZONA (1/20/18)
	1.000	(4-4)	Cartwright, Robert vs MONTANA (11/29/17)
	1.000	(4-4)	White, Isaac vs Ohio State (11/24/17)
	1.000	(4-4)	Humphrey, Michael vs #7 Florida (11/23/17)
	1.000	(4-4)	White, Isaac vs NORTHEASTERN (11/17/17)
	1.000	(4-4)	Cartwright, Robert vs PACIFIC (11/12/17)
	1.000	(3-3)	Humphrey, Michael vs UCLA (1/4/18)
	1.000	(3-3)	Humphrey, Michael vs SAN FRANCISCO (12/17/17)



STANFORD 78, CAL POLY 62

NOVEMBER 10, 2017 • MAPLES PAVILION • STANFORD, CALIF.

STANFORD 89, PACIFIC 80 NOVEMBER 12, 2017 • MAPLES PAVILION • STANFORD, CALIF.

Official Basketball Box Score -- Game Totals -- Final Statistics CAL POLY vs STANFORD 11/10/17 4:00 p.m. at Stanford, Calif. (Maples Pavilion)

CAL POLY 62 • 0-1

			Total	3-Ptr		Ret	oun	ıds							
##	Player		FG-FGA	FG-FGA	FT-FTA	Off	Def	Tot	PF	TP	Α	TO	Blk	StI	Min
15	Martin, Josh	f	2-3	1-1	0-0	0	2	2	5	5	1	3	0	1	17
30	Hollingsworth, Hank	f	1-1	0-0	0-0	1	3	4	4	2	0	1	3	1	24
03	Fields, Donovan	g	9-16	2-4	1-1	0	6	6	3	21	5	2	0	4	38
05	Crowe, Mark	g	0-3	0-2	0-0	0	1	1	5	0	1	1	0	0	14
20	Joseph, Victor	g	6-19	4-10	1-3	0	0	0	3	17	1	1	1	2	34
01	Abrams, Aleks		0-0	0-0	0-0	0	1	1	1	0	0	0	0	0	3
04	James, Iziah		0-1	0-0	0-0	0	1	1	0	0	0	0	0	0	1
11	Garrick, Marcellus		2-3	2-2	0-0	0	0	0	1	6	0	1	0	0	23
21	Meikle, Luke		3-9	1-3	2-3	1	4	5	0	9	1	0	0	0	26
23	Garoza, Karlis		0-1	0-0	0-0	0	0	0	2	0	0	1	0	0	7
35	Niziol, Jakub		0-4	0-3	2-2	0	0	0	0	2	2	0	0	0	13
	Team					3	1	4				1			
	Totals		23-60	10-25	6-9	5	19	24	24	62	11	11	4	8	200

FG % 1st Half: 9-29 31.0% 2nd half: 14-31 45.2% Game: 23-60 38.3% 3FG % 1st Half: 4-14 28.6% 2nd half: 6-11 54.5% Game: 10-25 40.0% FT % 1st Half: 2-4 50.0% 2nd half: 4-5 80.0% Game: 6-9 66.7%

Deadball Rebounds

STANFORD 78 • 1-0

		Total	3-PtF		Ret	oun	ias .							
##	Player	FG-FGA	FG-FGA	FT-FTA	Off	Def	Tot	PF	TP	Α	TO	Blk	StI	Min
10	Humphrey, Michael f	0-2	0-0	0-0	1	8	9	1	0	1	1	1	0	28
22	Travis, Reid f	9-16	1-2	7-10	6	6	12	0	26	4	3	0	1	35
02	Cartwright, Robert g	4-9	2-4	0-0	0	2	2	0	10	4	3	0	1	32
04	White, Isaac g	5-9	5-5	2-4	0	2	2	1	17	1	2	0	0	26
11	Pickens, Dorian g	3-9	0-5	4-5	0	3	3	1	10	1	1	0	1	28
05	Pugh, Kodye	0-1	0-1	2-2	0	1	1	4	2	0	1	0	1	14
13	Da Silva, Oscar	3-4	1-1	0-0	2	2	4	0	7	1	4	2	2	21
15	Herenton, Rodney	0-0	0-0	0-0	0	0	0	0	0	0	0	0	0	1
20	Sharma, Josh	1-2	0-1	2-2	0	2	2	2	4	1	1	1	0	10
25	Pagon, Blake	0-0	0-0	0-0	0	1	1	0	0	0	0	0	0	1
33	Stanback, Trevor	1-1	0-0	0-0	0	0	0	1	2	0	0	0	0	4
	Team				2	3	5							
	Totals	26-53	9-19	17-23	11	30	41	10	78	13	16	4	6	200

FG % 1st Half: 13-25 52.0% 2nd half: 13-28 46.4% Game: 26-53 49.1% 3FG % 1st Half: 5-8 62.5% 2nd half: 4-11 36.4% Game: 9-19 47.4% FT % 1st Half: 7-11 63.6% 2nd half: 10-12 83.3% Game: 17-23 73.9%

Deadball Rebounds

Officials: Mike Scyphers, Tony Padilla, Mike Reed Technical fouls: CAL POLY-None. STANFORD-None. Attendance: 6276

Score by periods	1st	2nd	Total
CAL POLY	24	38	62
STANFORD	38	40	78

Last FG - CP 2nd-01:04, STAN 2nd-00:48. Largest lead - CP None, STAN by 22 2nd-16:42. CP led for 00:00. STAN led for 36:28. Game was tied for 03:12.

Points	In Paint	Off T/O	2nd Chance	Fast Break	Bench
CP	14	8	2	6	17
STAN	30	20	17	2	15

Score tied - 2 times. Lead changed - 0 times. Official Basketball Box Score -- Game Totals -- Final Statistics PACIFIC vs STANFORD 11/12/17 7:00 p.m. at Stanford, Calif. (Maples Pavilion)

PACIFIC 80 • 0-1

		Total	3-Ptr		Rel	ooun	ds							
##	Player	FG-FGA	FG-FGA	FT-FTA	Off	Def	Tot	PF	TP	Α	TO	Blk	Stl	Min
00	TRIPP, Jahlil f	2-7	0-1	2-2	2	4	6	4	6	1	1	0	1	27
05	TOWNES, Anthony f	4-5	0-0	1-3	4	6	10	5	9	0	3	0	1	19
32	WILLIAMS, Jack f	2-3	1-2	0-0	0	3	3	5	5	1	1	2	0	23
04	GALLINAT, Roberto g	6-14	2-6	1-2	0	4	4	3	15	2	2	0	1	37
25	SMALL, Kendall g	4-8	0-0	0-2	1	1	2	5	8	2	3	0	3	22
01	DORSEY, Lafayette	2-10	1-4	2-2	0	3	3	0	7	1	1	0	2	23
03	REYNOLDS, Miles	6-15	0-1	8-9	0	3	3	0	20	3	1	0	1	30
14	TINSLEY, Max	0-0	0-0	0-0	0	0	0	0	0	0	0	0	0	0+
24	OKONKWO, Namdi	5-6	0-0	0-1	2	1	3	5	10	1	0	1	0	19
	Team				1	0	1							
	Totals	31-68	4-14	14-21	10	25	35	27	80	11	12	3	9	200

FG % 1st Half: 14-39 35.9% 2nd half: 17-29 58.6% Game: 31-68 45.6% 3FG % 1st Half: 1-9 11.1% 2nd half: 3-5 60.0% Game: 4-14 28.6% Game: 14-66.7% Game: 4-16.67% Game: 4-17 66.7%

Deadball Rebounds

STANFORD 89 • 2-0

			Total	3-Ptr		Rel	ooun	ds							
##	Player		FG-FGA	FG-FGA	FT-FTA	Off	Def	Tot	PF	TP	Α	TO	Blk	Stl	Min
10	Humphrey, Michael	f	6-12	2-3	12-14	3	15	18	4	26	0	3	2	0	31
22	Travis, Reid	f	7-12	0-2	9-10	1	5	6	3	23	3	1	0	1	34
01	Davis, Daejon	g	1-2	0-0	2-2	0	1	1	4	4	5	3	0	2	26
04	White, Isaac	g	2-7	1-6	0-0	0	0	0	1	5	2	2	0	0	23
11	Pickens, Dorian	g	3-10	2-8	3-3	1	5	6	2	11	4	3	0	1	31
02	Cartwright, Robert		2-5	1-3	4-4	0	0	0	3	9	5	1	0	1	23
05	Pugh, Kodye		0-0	0-0	0-0	0	0	0	0	0	0	0	0	0	2
13	Da Silva, Oscar		1-3	0-0	5-6	3	3	6	3	7	0	0	2	1	21
20	Sharma, Josh		2-4	0-2	0-0	0	1	1	3	4	0	1	0	0	9
33	Stanback, Trevor		0-0	0-0	0-0	0	0	0	0	0	0	0	0	0	0+
	Team					0	2	2							
	Totals		24-55	6-24	35-39	8	32	40	23	89	19	14	4	6	200

FG % 1st Half: 15-32 46.9% 2nd half: 9-23 39.1% Game: 24-55 43.6% 3FG % 1st Half: 4-12 33.3% 2nd half: 2-12 16.7% Game: 6-24 25.0% FT % 1st Half: 19-19 10.00. 2nd half: 16-20 80.0% Game: 35-39 89.7%

Deadball Rebounds

Officials: David Hall, Kevin Brill, Jim Schipper Technical fouls: PACIFIC-None. STANFORD-None. Attendance: 3103

Score by periods	1st	2nd	Total
PACIFIC	31	49	80
STANFORD	53	36	89

Last FG - PAC 2nd-02:04, STAN 2nd-02:48. Largest lead - PAC by 4 1st-17:05, STAN by 25 1st-01:42. PAC led for 02:46. STAN led for 35:09. Game was tied for 01:49. In Off 2nd Fast
oints Paint T/O Chance Break Bench
AC 42 10 15 2 37
FAN 36 14 8 2 20

Score tied - 2 times. Lead changed - 1 time.

EASTERN WASHINGTON 67, STANFORD 61 NOVEMBER 14, 2017 • MAPLES PAVILION • STANFORD, CALIF.

Rehounds

Official Basketball Box Score -- Game Totals -- Final Statistics EASTERN WASHINGTON vs STANFORD 11/14/17 8:00 p.m. at Stanford, Calif. (Maples Pavilion)

3-Ptr

EASTERN WASHINGTON 67 • 2-1

##	Player		FG-FGA	FG-FGA	FT-FTA	Off	Def	Tot	PF	TP	Α	TO	Blk	Stl	Min
14	PEATLING, Mason	f	0-2	0-0	1-2	2	0	2	3	1	0	0	0	1	12
15	GRICIUNAS, Benas	С	2-8	1-5	1-2	1	9	10	3	6	0	3	0	0	27
04	WASHINGTON, Sir	g	1-5	1-2	0-2	1	1	2	2	3	2	1	0	0	22
13	VULIKIC, Luka	g	3-7	0-0	0-0	1	3	4	2	6	1	1	1	1	28
32	BLIZNYUK, Bogdan	g	6-12	2-3	9-10	0	5	5	3	23	2	4	1	1	36
02	GIBSON, Ty		4-7	3-6	0-1	0	3	3	4	11	1	1	0	0	27
05	POLANCO, Richard		0-1	0-1	0-0	0	0	0	1	0	0	0	1	0	2
10	DAVISON, Jacob		0-3	0-1	0-0	1	0	1	2	0	0	0	0	0	4
11	PERRY, Jack		2-5	2-5	1-3	0	2	2	1	7	1	0	0	0	14
34	HUNT, Jesse		4-7	2-2	0-0	1	7	8	3	10	1	1	1	0	28
	Team					0	4	4							
	Totals		22-57	11-25	12-20	7	34	41	24	67	8	11	4	3	200
3FG	FG % 1st Half: 12-30														

STANFORD 61 • 2-1

			Total	3-Ptr	1 110000										
##	Player		FG-FGA	FG-FGA	FT-FTA	Off	Def	Tot	PF	TP	Α	TO	Blk	Stl	Min
10	Humphrey, Michael	f	3-13	0-4	2-3	1	10	11	4	8	0	1	2	1	35
13	Da Silva, Oscar	f	5-9	0-0	2-2	6	11	17	5	12	0	2	0	1	38
22	Travis, Reid	f	6-14	0-2	8-10	1	4	5	3	20	1	0	0	0	32
01	Davis, Daejon	g	0-5	0-0	2-4	3	3	6	1	2	3	4	0	0	32
04	White, Isaac	g	2-10	1-7	0-0	0	2	2	3	5	3	0	0	0	36
02	Cartwright, Robert		4-8	1-3	3-6	0	2	2	3	12	1	0	0	1	20
20	Sharma, Josh		1-3	0-0	0-2	0	0	0	0	2	0	1	0	0	7
	Team					1	1	2							
	Totals		21-62	2-16	17-27	12	33	45	19	61	8	8	2	3	200

FG % 1st Half: 10-30 33.3% 2nd half: 11-32 34.4% Game: 21-62 33.9% Deadbal 3FG % 1st Half: 1-7 14.3% 2nd half: 11-9 11.1% Game: 21-6 12.5% Rebound FT % 1st Half: 6-11 54.5% 2nd half: 11-16 68.9% Game: 17-27 63.0% 5

Officials: Dick Cartmell, Verne Harris, John Paul Guerrero Technical fouls: EASTERN WASHINGTON-None. STANFORD-None. Attendance: 2799

Score by periods	1st	2nd	Total
EASTERN WASHINGTON	33	34	67
STANFORD	27	34	61

Last FG - EWU 2nd-03:52, STAN 2nd-00:02. Largest lead - EWU by 11 2nd-17:35, STAN by 7 1st-16:13. EWU led for 29:52. STAN led for 08:17. Game was tied for 01:51. | In Off | 2nd | Fast | Paint | T/O | Chance | Break | Bench | EWU | 20 | 11 | 1 | 0 | 28 | STAN | 38 | 17 | 12 | 2 | 14 |

Score tied - 2 times. Lead changed - 1 time.

STANFORD 73, NORTHEASTERN 59 NOVEMBER 17, 2017 • MAPLES PAVILION • STANFORD, CALIF.

Rebounds

Official Basketball Box Score -- Game Totals -- Final Statistics NORTHEASTERN vs STANFORD 11/17/17 3:00 p.m. at Stanford, Calif. (Maples Pavilion)

Total 3-Ptr

NORTHEASTERN 59 • 2-1

			· IOCUI				Journ	us .							
##	Player		FG-FGA	FG-FGA	FT-FTA	Off	Def	Tot	PF	TP	Α	TO	Blk	StI	Min
14	Boursiquot, Maxime	f	3-7	0-2	0-0	1	3	4	2	6	1	0	0	0	27
30	Green, Anthony	С	2-2	0-0	0-2	4	2	6	2	4	0	2	1	0	16
02	Brace, Bolden	g	5-10	3-7	0-0	3	5	8	2	13	3	1	1	0	30
04	Pusica, Vasa	g	2-7	1-4	0-0	0	4	4	1	5	0	1	0	1	28
20	Begley, Devon	g	2-11	1-6	3-6	1	1	2	2	8	4	2	1	0	26
00	Cook, Derrick		0-0	0-0	0-0	0	0	0	0	0	0	0	0	0	4
01	Occeus, Shawn		2-5	0-2	0-0	0	0	0	2	4	0	2	0	1	12
03	Strong, Jason		0-1	0-0	0-0	0	0	0	0	0	0	0	0	0	1
11	Miller, Jeremy		0-2	0-2	0-0	1	3	4	1	0	1	1	0	0	11
13	Franklin, Myles		0-0	0-0	0-0	0	0	0	0	0	0	0	0	0	2
22	Gresham, Donnell		5-8	4-6	1-1	0	0	0	1	15	0	0	1	1	21
33	Murphy, Tomas		2-8	0-3	0-0	3	2	5	2	4	2	5	0	0	22
	Team					1	2	3				1			
	Totals		23-61	9-32	4-9	14	22	36	15	59	11	15	4	3	200

FG % 1st Half: 10-31 32.3% 2nd half: 13-30 43.3% Game: 23-61 37.7% 3FG % 1st Half: 4-18 22.2% 2nd half: 5-14 35.7% Game: 9-32 28.1% FT % 1st Half: 0-4 0.0% 2nd half: 4-5 80.0% Game 4-9 44.7%

Deadbal Rebound 2

STANFORD 73 ● 3-1

		· IOtal				Jour	ius							
##	Player	FG-FGA	FG-FGA	FT-FTA	Off	Def	Tot	PF	TP	Α	TO	Blk	Stl	Min
10	Humphrey, Michael f	6-11	2-2	3-3	5	6	11	2	17	1	1	0	1	31
13	Da Silva, Oscar f	2-5	1-2	0-0	2	2	4	3	5	0	0	1	0	26
22	Travis, Reid f	7-14	0-0	2-4	0	4	4	2	16	2	1	0	3	40
01	Davis, Daejon g	4-10	0-1	2-4	0	4	4	4	10	6	5	0	1	27
04	White, Isaac g	5-7	3-3	4-4	0	4	4	0	17	1	1	0	0	35
02	Cartwright, Robert	2-7	0-3	0-0	0	4	4	2	4	4	1	0	2	28
20	Sharma, Josh	2-2	0-0	0-0	1	2	3	0	4	0	1	1	0	11
25	Pagon, Blake	0-0	0-0	0-0	0	0	0	0	0	0	0	0	0	2
	Team				1	1	2				2			
	Totals	28-56	6-11	11-15	9	27	36	13	73	14	12	2	7	200

FG % 1st Half: 14-30 46.7% 2nd half: 14-26 53.8% Game: 28-56 50.0% 3FG % 1st Half: 3-5 60.0% 2nd half: 3-6 50.0% Game: 6-11 54.5% FT % 1st Half: 2-3 66.7% 2nd half: 9-12 75.0% Game: 11-15 73.3%

Officials: Eric Curry, Steve Olson, Glen Mayberry Technical fouls: NORTHEASTERN-None. STANFORD-None. Attendance: 2998

Score by periods	1st	2nd	Total
NORTHEASTERN	24	35	59
STANFORD	33	40	73

Last FG - NU 2nd-04:15, STAN 2nd-01:10. Largest lead - NU by 1 1st-14:26, STAN by 19 2nd-10:43. NU led for 00:34. STAN led for 38:49. Game was tied for 00:37. | In Off | 2nd | Fast | Points | Paint | T/O | Chance | Break | Bench | NU | 28 | 18 | 8 | 2 | 23 | STAN | 38 | 11 | 12 | 0 | 8

Score tied - 0 times.

#9 NORTH CAROLINA 96, STANFORD 72 NOVEMBER 20, 2017 • MAPLES PAVILION • STANFORD, CALIF.

#7 FLORIDA 108, STANFORD 87

NOVEMBER 23, 2017 • VETERANS MEMORIAL COLISEUM • PORTLAND, ORE.

Official Basketball Box Score -- Game Totals -- Final Statistics #9 NORTH CAROLINA vs STANFORD 11/20/17 8:30 p.m. at Stanford, Calif. (Maples Pavilion)

#9 NORTH CAROLINA 96 • 3-0 Total 3-Ptr

			IULai	J-FU		. rei	Jour	ius							
	Player		FG-FGA	FG-FGA	FT-FTA	Off	Def	Tot	PF	TP	Α	TO	Blk	Stl	Min
15	Garrison Brooks	f	0-1	0-0	0-0	0	3	3	4	0	0	2	0	0	12
32	Luke Maye	f	6-15	0-2	0-2	2	7	9	3	12	5	1	0	0	31
01	Theo Pinson	g	4-8	0-1	1-2	1	4	5	1	9	2	2	0	0	29
02	Joel Berry II	g	10-19	5-11	4-4	1	0	1	2	29	3	2	0	0	30
24	Kenny Williams	g	7-11	6-8	0-0	1	3	4	1	20	3	1	0	1	31
00	Seventh Woods		1-4	0-1	0-0	0	2	2	0	2	1	1	0	1	12
03	Andrew Platek		1-3	0-1	0-0	1	0	1	1	2	0	1	1	1	14
05	Jalek Felton		2-5	0-2	1-2	0	2	2	2	5	1	1	0	1	14
11	Shea Rush		0-0	0-0	0-0	0	1	1	0	0	0	0	0	0	2
21	Sterling Manley		3-4	0-0	1-1	2	3	5	4	7	0	3	0	0	12
22	Walker Miller		0-0	0-0	0-0	0	1	1	0	0	0	0	0	0	2
25	Aaron Rohlman		1-1	0-0	0-0	0	0	0	0	2	0	0	0	0	2
42	Brandon Huffman		2-2	0-0	4-4	1	4	5	4	8	0	0	0	0	9
	Team					1	2	3							
	Totals		37-73	11-26	11-15	10	32	42	22	96	15	14	1	4	200

FG % 1st Half: 18-37 48.6% 2nd half: 19-36 52.8% Game: 37-73 50.7% 3FG % 1st Half: 8-18 44.4% 2nd half: 3-8 37.5% Game: 11-26 42.3% FT % 1st Half: 6-8 75.0% 2nd half: 5-7 71.4% Game: 11-15 73.3%

Total 2-Dtr

STANFORD 72 • 3-2

		IULai	3-PU		Rei	Jour	ius .							
0.0	Player	FG-FGA	FG-FGA	FT-FTA	Off	Def	Tot	PF	TP	Α	TO	Blk	Stl	Min
10	Humphrey, Michael f	3-8	2-2	2-2	1	3	4	3	10	2	1	0	1	24
13	Da Silva, Oscar f	2-4	1-2	0-1	0	2	2	5	5	1	4	2	0	21
22	Travis, Reid f	8-13	1-3	4-9	1	5	6	3	21	2	3	0	3	34
01	Davis, Daejon g	3-5	0-0	4-6	0	8	8	3	10	3	5	0	1	28
04	White, Isaac g	7-12	3-7	3-4	0	1	1	1	20	0	2	0	0	34
02	Cartwright, Robert	0-5	0-1	2-4	0	4	4	1	2	4	1	0	2	26
05	Pugh, Kodye	0-4	0-3	0-0	0	0	0	2	0	2	3	0	0	14
20	Sharma, Josh	1-4	0-1	2-2	1	1	2	0	4	0	0	2	0	13
25	Pagon, Blake	0-0	0-0	0-0	0	0	0	0	0	0	0	0	0	2
33	Stanback, Trevor	0-1	0-0	0-0	1	1	2	0	0	0	0	0	1	4
	Team				3	0	3							
	Totals	24-56	7-19	17-28	7	25	32	18	72	14	19	4	8	200

FG % 1st Half: 13-28 46.4% 2nd half: 11-28 39.3% Game: 24-56 42.9% 3FG % 1st Half: 4-10 40.0% 2nd half: 31-9 33.3% Game: 7-19 36.8% FT % 1st Half: 6-13 46.2% 2nd half: 11-15 73.3% Game: 7-28 60.7%

Deadball Rebounds 4,3

Officials: David Hall, Randy McCall, Keith Kimble Technical fouls: #9 NORTH CAROLINA-None. STANFORD-Travis, Reid. Attendance: 7233

Score by periods 1st 2nd Total #9 NORTH CAROLINA 50 46 **96**STANFORD 36 36 **72**

Last FG - NC 2nd-00:11, STAN 2nd-03:00. Largest lead - NC by 24 2nd-00:11, STAN by 5 1st-15:49. NC led for 34:57, STAN led for 02:18, Game was tied for 02:35.

| In Off 2nd Fast | Points | Paint T/O Chance Break | Bench | NC | 40 | 25 | 18 | 8 | 26 | 25 | 25 | 8 | 6 |

Score tied - 2 times. Lead changed - 2 times.

Official Basketball Box Score -- Game Totals -- Final Statistics #7 Florida vs STANFORD

11/23/17 at Veterans Memorial Coliseum, Portland, OR

#7 Florida 108 • 4-0

		10	tai	3-Ptr		ĸe	Dour	ıas							
**	Player	FG-	FGA	FG-FGA	FT-FTA	Off	Def	Tot	PF	TP	Α	TO	Blk	Stl	Min
25	Stone, Keith	1.	-7	1-1	2-3	0	3	3	1	5	1	0	0	2	20
03	Hudson, Jalen	5	-9	4-7	3-3	0	2	2	2	17	1	1	1	1	25
04	Koulechov, Egor	10	-14	5-5	1-1	0	2	2	2	26	2	0	0	1	23
05	Allen, KeVaughn	2	-4	1-2	4-4	1	3	4	3	9	4	1	1	3	24
11	Chiozza, Chris		-6	2-3	2-2	1	2	3	1	14	11	2	0	4	24
00	Okauru, Mike	6	-7	2-3	1-2	0	2	2	2	15	2	1	1	0	20
01	Johnson, Chase	1.	-4	0-0	2-2	1	1	2	0	4	0	0	1	1	12
12	Gak, Gorjok	0.	-1	0-0	0-0	0	2	2	4	0	0	1	0	0	14
14	Krause, Mak	1.	-2	0-0	1-2	0	0	0	0	3	0	0	0	0	5
21	Bassett, Dontay	1.	-1	0-0	0-0	1	1	2	5	2	1	1	0	1	10
22	Fava, Andrew	0.	-0	0-0	0-0	0	0	0	1	0	0	1	0	0	4
24	Ballard, Deaundrae	6-	10	0-1	1-2	0	0	0	4	13	1	2	0	0	19
	Team					2	3	5				1			
	Totals	38	-65	15-22	17-21	6	21	27	25	108	23	11	4	13	200

FG % 1st Half: 20-32 62.5% 2nd half: 18-33 54.5% Game: 38-65 58.5% 3FG % 1st Half: 13-18 72.2% 2nd half: 2-4 50.0% Game: 15-22 68.2% FT % 1st Half: 5-6 83.3% 2nd half: 12-15 80.0% Game: 17-21 81.0%

Total 3-Ptr

STANFORD 87 • 3-3

		IULai	3-FU		I/CI	Jour	ius							
00	Player	FG-FGA	FG-FGA	FT-FTA	Off	Def	Tot	PF	TP	Α	TO	Blk	Stl	Min
10	Humphrey, Michael f	3-4	0-0	4-4	0	1	1	4	10	0	2	1	0	18
13	Da Silva, Oscar f	2-5	1-3	2-2	1	4	5	4	7	1	2	1	1	28
22	Travis, Reid f	6-12	1-3	10-11	0	5	5	3	23	1	5	0	1	30
01	Davis, Daejon g	4-5	0-0	1-1	1	2	3	3	9	7	6	0	0	29
04	White, Isaac g	1-7	1-5	2-2	0	2	2	0	5	1	0	0	0	24
02	Cartwright, Robert	6-10	2-4	3-3	0	2	2	2	17	4	2	0	3	23
05	Pugh, Kodye	1-1	0-0	1-2	0	1	1	0	3	0	1	0	0	11
15	Herenton, Rodney	0-0	0-0	2-2	0	0	0	0	2	0	0	0	0	2
20	Sharma, Josh	3-5	2-2	1-4	1	5	6	4	9	0	0	0	0	20
25	Pagon, Blake	0-0	0-0	0-1	0	1	1	2	0	1	0	0	0	13
33	Stanback, Trevor	1-1	0-0	0-0	0	0	0	0	2	0	0	0	1	2
	Team				2	0	2							
	Totals	27-50	7-17	26-32	5	23	28	22	87	15	18	2	6	200

FG % 1st Half: 15-28 53.6% 2nd half: 12-22 54.5% Game: 27-50 54.0% 3FG % 1st Half: 2-7 28.6% 2nd half: 5-10 50.0% Game: 7-17 41.2% FT% 1st Half: 7-9 77.8% 2nd half: 19-23 82.6% Game: 26-32 81.36

Officials: Tony Padillia, Joe Lindsay, Tony Chiazza Technical fouls: #7 Florida-None. STANFORD-None. Attendance: 7878
Dontay Bassett fouls out with 5:00 left in the 2nd half

Score by periods	1st	2nd	Total
#7 Florida	58	50	108
STANFORD	39	48	87

Last FG - UF 2nd-01:16, STAN 2nd-01:48. Largest lead - UF by 38 2nd-08:28, STAN None. UF led for 39:41. STAN led for 00:00. Game was tied for 00:19.

Points UF STAN

OHIO STATE 79, STANFORD 71 NOVEMBER 24, 2017 • MODA CENTER • PORTLAND, ORE.

NOVEMBER 26, 2017 • VETERANS MEMORIAL COLISEUM • PORTLAND, ORE.

Official Basketball Box Score -- Game Totals -- Final Statistics STANFORD vs Ohio State 11/24/17 6:10 p.m. at Moda Center, Portland, Ore.

STANFORD 71 • 3-4

			Total	3-Ptr		Rel	ooun	ds							
##	Player		FG-FGA	FG-FGA	FT-FTA	Off	Def	Tot	PF	TP	Α	TO	Blk	Stl	Min
10	Humphrey, Michael	f	3-11	1-2	2-2	1	8	9	5	9	0	1	0	3	31
13	Da Silva, Oscar	f	5-7	2-2	2-2	2	1	3	3	14	2	1	1	2	37
22	Travis, Reid	f	4-13	0-2	6-9	2	4	6	5	14	2	3	0	1	31
01	Davis, Daejon	g	5-11	0-2	5-10	0	4	4	5	15	3	3	1	0	26
03	White, Isaac	g	2-8	1-6	4-4	0	1	1	2	9	0	4	0	0	33
02	Cartwright, Robert		3-10	2-7	0-0	0	1	1	2	8	1	1	0	0	24
05	Pugh, Kodye		0-1	0-0	0-1	1	0	1	1	0	3	0	0	0	6
20	Sharma, Josh		0-0	0-0	2-2	1	2	3	2	2	0	0	2	0	9
25	Pagon, Blake		0-0	0-0	0-0	0	0	0	0	0	0	0	0	0	3
	Team					6	4	10							
	Totals		22-61	6-21	21-30	13	25	38	25	71	11	13	4	6	200
FG % 1st Half: 10-27 37.0% 2nd half: 12-34 35.3% Game: 22-61 36.1% Deadbi 3FG % 1st Half: 5-11 45.5% 2nd half: 1-10 10.0% Game: 6-21 28.6% Reboun FT % 1st Half: 7-9 77.8% 2nd half: 14-21 66.7% Game: 21-30 70.0%											eboun				

Ohio State 79 • 5-1

##	Player		FG-FGA	FG-FGA	FT-FTA	Off	Def	Tot	PF	TP	Α	то	Blk	Stl	Min
01	Tate, Jae'Sean	f	5-12	0-1	4-5	3	7	10	5	14	3	2	0	0	34
33	Bates-Diop, Keita	f	6-13	4-7	2-2	1	10	11	3	18	0	2	2	2	37
34	Wesson, Kaleb	f	3-7	0-1	4-6	1	2	3	5	10	1	1	0	0	21
02	Jallow, Musa	ا و	1-7	0-1	0-0	0	0	0	4	2	2	4	0	0	24
03	Jackson, C.J.	g	7-14	4-6	5-6	2	4	6	4	23	3	1	1	1	36
00	Potter, Micah		1-1	0-0	0-0	2	0	2	0	2	1	1	0	0	6
13	Dakich, Andrew		1-1	0-0	4-4	1	3	4	0	6	2	2	0	0	20
15	Williams, Kam		0-4	0-3	0-0	0	0	0	1	0	1	0	0	0	12
24	Wesson, Andre		1-2	1-2	1-2	1	0	1	3	4	0	1	0	0	10
	Team					2	4	6							
	Totals		25-61	9-21	20-25	13	30	43	25	79	13	14	3	3	200

Rebounds

Total 3-Ptr

Officials: Brian Dorsey, Ted Valentine, Deldre Carr Technical fouls: STANFORD-None. Ohio State-None. Attendance: 14274 PK80 Session 7

Score by periods	1st	2nd	Total
STANFORD	32	39	71
Ohio State	32	47	79

Last FG - STAN 2nd-00:06, OSU 2nd-04:13. Largest lead - STAN by 10 1st-02:51, OSU by 10 2nd-14:00. STAN led for 12:57. OSU led for 23:32. Game was tied for 03:27.

Off 2nd Fast T/O Chance Break Bench 8 16 4 10 14 14 4 12

Total 3-Ptr

Official Basketball Box Score -- Game Totals -- Final Statistics Portland State vs STANFORD L1/26/17 6:30 PM at Portland, Ore. (Memorial Coliseum)

Portland State 87 • 5-2

##	Player		FG-FGA	FG-FGA	FT-FTA	Off	Def	Tot	PF	TP	Α	ТО	Blk	Stl	Min
01	HOLLINS, Brandon	f	0-2	0-0	0-0	2	0	2	1	0	0	1	0	0	13
44	EDWARDS, Ryan	С	1-6	0-1	2-2	0	3	3	2	4	1	1	4	0	21
00	CANDA, Bryce	g	6-15	1-6	4-6	1	3	4	2	17	1	1	1	4	39
03	NORTH, Deontae	g	6-19	1-6	9-10	3	4	7	2	22	1	2	1	3	36
11	STRICKLAND, Deante	g	2-3	2-3	0-0	0	2	2	1	6	1	1	0	1	15
02	MAYHEW, Michael		3-6	2-4	4-4	1	1	2	4	12	0	2	0	5	20
04	RUMEL, Brendan		0-1	0-0	3-4	2	0	2	0	3	0	0	0	1	2
05	FARRIS, Traylin		3-9	0-0	2-4	4	1	5	4	8	0	0	1	1	17
13	ORME, Jamie		1-1	0-0	0-0	2	1	3	4	2	1	0	0	0	6
23	WOODS, Holland		4-8	2-4	3-3	1	0	1	2	13	1	2	0	3	31
	Team					1	1	2							
	Totals	Ξ	26-70	8-24	27-33	17	16	33	22	87	6	10	7	18	200

Rebounds

PORTLAND STATE 87, STANFORD 78

FG % 1st Half: 12-39 30.8% 2nd half: 14-31 45.2% Game: 26-70 37.1% 3FG % 1st Half: 1-9 11.1% 2nd half: 7-15 46.7% Game: 8-24 33.3% FT % 1st Half: 10-12 83.3% 2nd half: 17-21 81.0% Game: 27-33 81.3%

STANFORD 78 • 3-5

		lotai	3-Ptr		. Kei	ooun	ıas .							
##	Player	FG-FGA	FG-FGA	FT-FTA	Off	Def	Tot	PF	TP	Α	TO	Blk	Stl	Min
10	Humphrey, Michael	3-6	0-0	0-0	1	4	5	4	6	1	4	0	0	20
13	Da Silva, Oscar	2-5	0-0	0-1	2	6	8	5	4	1	3	1	0	33
22	Travis, Reid	10-18	0-0	8-11	6	8	14	3	28	1	4	0	0	34
01	Davis, Daejon	2-5	1-2	3-6	1	3	4	1	8	5	11	1	0	32
03	White, Isaac	3-8	3-7	2-2	0	4	4	2	11	1	2	0	2	22
02	Cartwright, Robert	7-10	3-4	2-2	0	0	0	4	19	2	2	1	1	25
15	Herenton, Rodney	0-0	0-0	0-0	0	0	0	0	0	0	0	0	0	1
20	Sharma, Josh	1-1	0-0	0-0	1	3	4	5	2	0	2	2	0	15
25	Pagon, Blake	0-1	0-1	0-0	0	2	2	1	0	1	0	0	0	18
33	Stanback, Trevor	0-0	0-0	0-0	0	0	0	0	0	0	0	0	0	0+
	Team				2	0	2							
	Totals	28-54	7-14	15-22	13	30	43	25	78	12	28	5	3	200

FG % 1st Half: 18-33 54.5% 2nd half: 10-21 47.6% Game: 28-54 51.9% 3FG % 1st Half: 3-6 50.0% 2nd half: 4-8 50.0% Game: 7-14 50.0% FT % 1st Half: 5-7 71.4% 2nd half: 10-15 66.7% Game: 15-22 68.2% Deadball Rebounds 2,1

Officials: Anthony Jordan, Joe Lindsay, Byron Jarrett echnical fouls: Portland State-None. STANFORD-None. httendance: 2771

Score by periods	1st	2nd	Total
Portland State	35	52	87
STANFORD	44	34	78

ast FG - PSU 2nd-01:48, STAN 2nd-00:17. argest lead - PSU by 17 2nd-01:48, STAN by 14 1st-02:47. 'SU led for 12:13. STAN led for 23:59. Game was tied for 03:26.

T/O Chance Break Bench 40 13 6 38 19 19 0 21

Score tied - 2 times. Lead changed - 4 times.

STANFORD 70, MONTANA 54 NOVEMBER 29, 2017 • MAPLES PAVILION • STANFORD, CALIF.

LONG BEACH STATE 76, STANFORD 68 DECEMBER 3, 2017 • WALTER PYRAMID • LONG BEACH, CALIF.

Official Baskethall Box Score -- Game Totals -- Final Statistics MONTANA vs STANFORD 11/29/17 7:00 p.m. at Stanford, Calif. (Maples Pavilion)

MONTANA 54 • 4-3

			Total	3-Ptr		Ret	oun	ds							
##	Player		FG-FGA	FG-FGA	FT-FTA	Off	Def	Tot	PF	TP	Α	TO	Blk	Stl	Min
15	AKOH, Jamar	f	3-6	0-0	0-1	3	4	7	4	6	1	1	0	0	21
20	KRSLOVIC, Fabijan	f	0-3	0-0	0-0	2	4	6	4	0	1	0	2	2	27
00	OGUINE, Michael	g	6-15	1-5	6-6	4	2	6	4	19	1	4	2	1	33
14	RORIE, Ahmaad	g	1-12	0-7	2-2	0	4	4	3	4	3	1	0	0	31
24	MOOREHEAD, Bobby	g	6-17	3-10	1-1	3	2	5	2	16	1	2	0	3	35
01	FALLS, Timmy		0-2	0-2	1-2	0	0	0	0	1	0	0	0	0	11
04	PRIDGETT, Sayeed		2-8	0-1	2-5	0	2	2	4	6	0	0	1	0	25
05	NICHOLAS, Karl		1-2	0-0	0-0	1	2	3	3	2	0	1	0	0	12
40	BESOVIC, Admir		0-0	0-0	0-0	1	0	1	3	0	0	1	0	0	5
	Team					0	0	0				1			
	Totals		19-65	4-25	12-17	14	20	34	27	54	7	11	5	6	200

FG % 1st Half: 9-30 30.0% 2nd half: 10-35 28.6% 3FG % 1st Half: 2-9 22.2% 2nd half: 2-16 12.5% FT % 1st Half: 5-6 83.3% 2nd half: 7-11 63.6% Game: 19-65 29.2% Deadball Rebounds Game: 4-25 16.0% Game: 12-17 70.6% 0,1

Rebounds

STANFORD 70 • 4-5

		· IOCUI				Jour	us.							
##	Player	FG-FGA	FG-FGA	FT-FTA	Off	Def	Tot	PF	TP	Α	TO	Blk	Stl	Min
10	Humphrey, Michael f	3-6	0-0	6-8	3	9	12	2	12	0	0	1	0	27
13	Da Silva, Oscar f	0-3	0-0	0-0	1	1	2	2	0	1	4	0	0	20
22	Travis, Reid f	8-16	0-1	4-8	1	8	9	3	20	0	3	0	1	39
01	Davis, Daejon g	5-8	1-3	6-6	1	4	5	1	17	4	5	0	0	38
02	Cartwright, Robert g	3-7	1-2	4-4	1	1	2	0	11	5	1	0	1	33
04	White, Isaac	1-6	1-5	1-1	0	1	1	1	4	0	1	0	0	11
20	Sharma, Josh	1-2	0-0	4-6	2	5	7	2	6	0	2	4	2	13
25	Pagon, Blake	0-0	0-0	0-0	0	4	4	3	0	2	2	0	1	19
	Team				2	3	5							
	Totals	21-48	3-11	25-33	11	36	47	14	70	12	18	5	5	200

FG % 1st Half: 11-26 42.3% 2nd half: 10-22 45.5% Game: 21-48 43.8% 3FG % 1st Half: 0-4 0.0% 2nd half: 3-7 42.9% Game: 3-11 27.3% FT % 1st Half: 8-13 61.5% 2nd half: 17-20 85.0% Game: 25-33 75.8%

Total 3-Ptr

Officials: Michael Greenstein, Michael Irving, Deron White Technical fouls: MONTANA-None. STANFORD-None. Attendance: 3145

Score by periods	1st	2nd	Total
MONTANA	25	29	54
STANFORD	30	40	70

Last FG - UM 2nd-03:46, STAN 2nd-00:10. Largest lead - UM by 6 2nd-09:56, STAN by 16 2nd-00:10. UM led for 07:50. STAN led for 25:04. Game was tied for 07:05.

Points T/O Chance Break Bench 21 14 0 9 6 9 0 10 UM STAN

Deadball Rebounds 3,1

Official Basketball Box Score -- Game Totals -- Final Statistics STANFORD vs Long Beach State 12/3/17 2:00 p.m. at Long Beach, Calif. (Walter Pyramid)

STANFORD 68 • 4-6

		. I ULAI	3=PU		. Rei	Douil	ius							
##	Player	FG-FGA	FG-FGA	FT-FTA	Off	Def	Tot	PF	TP	Α	TO	Blk	Stl	Min
10	Humphrey, Michael f	6-11	1-3	0-0	1	5	6	4	13	0	1	0	0	22
13	Da Silva, Oscar f	1-1	0-0	0-1	2	3	5	1	2	1	4	0	2	29
22	Travis, Reid f	10-19	0-2	6-7	6	5	11	3	26	2	3	0	1	39
02	Cartwright, Robert g	3-10	0-3	0-0	0	2	2	2	6	6	4	0	0	40
04	White, Isaac g	6-11	5-10	0-2	0	1	1	1	17	1	1	0	0	38
20	Sharma, Josh	2-4	0-0	0-0	2	4	6	2	4	1	2	1	2	18
25	Pagon, Blake	0-1	0-1	0-0	0	2	2	2	0	1	1	0	0	14
	Team				2	2	4				1			
	Totals	28-57	6-19	6-10	13	24	37	15	68	12	17	1	5	200

FG % 1st Half: 12-29 41.4% 2nd half: 16-28 57.1% 3FG % 1st Half: 3-13 23.1% 2nd half: 3-6 50.0% FT % 1st Half: 2-3 66.7% 2nd half: 4-7 57.1% Game: 28-57 49.1% Game: 6-19 31.6% Game: 6-10 60.0% Deadball Rebounds

Rehounds

Long Beach State 76 • 4-6

l .		. I Otal	J-F CI			Journ	us .							
##	Player	FG-FGA	FG-FGA	FT-FTA	Off	Def	Tot	PF	TP	Α	TO	Blk	Stl	Min
00	Levin, Gabe f	3-5	0-1	7-9	1	3	4	2	13	4	1	0	1	27
05	Riggins, Mason f	4-5	0-0	0-1	0	4	4	2	8	0	0	4	0	23
10	Alberts, Bryan g	6-15	3-8	0-0	1	0	1	0	15	1	0	1	1	37
11	Griffin, Jordan g	8-15	5-9	0-0	0	3	3	0	21	1	1	0	0	34
15	Booker, Deishuan g	4-5	2-3	3-4	0	5	5	4	13	8	2	0	1	38
03	Roberts, Jordan	1-1	0-0	0-0	0	0	0	0	2	0	1	0	1	3
04	Yussuf, Temidayo	1-5	0-0	0-0	2	2	4	3	2	2	2	1	3	17
14	Byers, KJ	1-2	0-1	0-2	2	0	2	0	2	0	2	0	1	11
23	Maxhuni, Edon	0-2	0-0	0-0	0	0	0	1	0	0	1	0	0	10
	Team				1	0	1							
	Totals	28-55	10-22	10-16	7	17	24	12	76	16	10	6	8	200

Total 3-Dtr

FG % 1st Half: 11-27 40.7% 2nd half: 17-28 60.7% 3FG % 1st Half: 3-11 27.3% 2nd half: 7-11 63.6% FT % 1st Half: 2-4 50.0% 2nd half: 8-12 66.7%

Officials: Randall McCall, Tony Padilla, Robert Lehigh Technical fouls: STANFORD-None. Long Beach State-Booker, Deishuan. Attendance: 2564

Score by periods	1st	2nd	Total
STANFORD	29	39	68
Long Beach State	27	49	76

Last FG - STAN 2nd-00:09, LBSU 2nd-01:13. Largest lead - STAN by 5 1st-06:32, LBSU by 11 2nd-00:20. STAN led for 19:42. LBSU led for 12:04. Game was tied for 08:14.

Score tied - 12 times. Lead changed - 12 times.

STANFORD 75, DENVER 62 DECEMBER 15, 2017 • MAPLES PAVILION • STANFORD, CALIF.

Rebounds

Official Basketball Box Score -- Game Totals -- Final Statistics DENVER vs STANFORD 12/15/17 7:00 p.m. at Stanford, Calif. (Maples Pavilion)

Total 3-Ptr

DENVER 62 • 5-7

##	Player		FG-FGA	FG-FGA	FT-FTA	Off	Def	Tot	PF	TP	Α	то	Blk	Stl	Min
11	Jake Krafka	f	1-4	1-2	0-0	0	1	1	5	3	0	1	1	0	15
44	Daniel Amigo	С	7-11	3-3	1-2	2	2	4	4	18	1	6	0	0	27
00	Ade Murkey	g	0-2	0-0	0-0	0	0	0	1	0	0	1	0	0	8
02	Joe Rosga	g	3-9	2-6	4-5	0	5	5	2	12	5	4	0	0	37
05	Jake Pemberton	g	5-13	2-5	1-3	0	6	6	2	13	3	1	0	3	38
10	Jake Holtzmann		0-2	0-1	0-0	1	1	2	0	0	1	1	0	1	16
12	Luke Neff		0-1	0-1	0-0	0	0	0	0	0	0	0	0	0	3
15	Thomas Neff		3-5	1-2	0-0	0	2	2	0	7	4	0	0	1	19
24	Christian Mackey		3-3	0-0	1-2	4	1	5	3	7	1	3	0	0	11
30	Donoven Carlisle		1-2	0-0	0-0	2	0	2	2	2	0	2	0	0	18
32	Abiola Akintola		0-0	0-0	0-2	0	1	1	0	0	0	0	0	0	8
	Team					1	0	1				1			
	Totals		23-52	9-20	7-14	10	19	29	19	62	15	20	1	5	200
3FG	6 % 1st Half: 4-8 50.0%	2nc		-21 52.4 -12 41.7 -12 58.3	% Gan	ne:	23-52 9-20 7-14	45	.2% .0% .0%						Deadball ebounds 4,3

STANFORD 75 • 5-6

			Total	3-Ptr		Reb	ooun	ds							
##	Player		FG-FGA	FG-FGA	FT-FTA	Off	Def	Tot	PF	TP	Α	TO	Blk	Stl	Min
05	Pugh, Kodye	f	0-4	0-2	1-2	0	0	0	1	1	0	0	0	0	16
10	Humphrey, Michael	f	3-3	3-3	2-5	1	8	9	3	11	0	3	1	1	32
22	Travis, Reid	f	8-11	1-4	3-6	1	1	2	3	20	2	2	0	1	29
01	Davis, Daejon	g	7-10	3-5	3-5	1	4	5	2	20	5	4	0	5	37
02	Cartwright, Robert	9	1-6	1-5	0-0	0	5	5	1	3	5	0	0	0	24
04	White, Isaac		6-14	4-12	1-2	0	0	0	3	17	1	3	0	1	29
13	Da Silva, Oscar		1-2	1-1	0-0	3	3	6	2	3	2	1	1	1	22
20	Sharma, Josh		0-1	0-0	0-0	0	1	1	1	0	0	1	1	0	8
25	Pagon, Blake		0-0	0-0	0-0	0	0	0	0	0	1	1	0	0	3
	Team					2	0	2							
	Totals	T	26-51	13-32	10-20	8	22	30	16	75	16	15	3	9	200

FG % 1st Half: 13-27 48.1% 2nd half: 13-24 54.2% Game: 26-51 51.0% 3FG % 1st Half: 9-19 47.4% 2nd half: 4-13 30.8% Game: 13-32 40.6% FT % 1st Half: 2-3 66.7% 2nd half: 8-17 47.1% Game: 10-20 50.0%

Officials: Bob Staffen, Eric Curry, Kipp Kissinger Technical fouls: DENVER-None. STANFORD-None. Attendance: 3303

Score by periods	1st	2nd	Total
DENVER	28	34	62
STANFORD	37	38	75

Last FG - DENMBB 2nd-00:41, STAN 2nd-01:59. Largest lead - DENMBB None, STAN by 16 1st-11:46. DENMBB led for 00:00. STAN led for 39:41. Game was tied for 00:19.

Off T/O 15 25 2nd Chance 10 10

Score tied - 0 times. Lead changed - 0 times.

STANFORD 71, SAN FRANCISCO 59 DECEMBER 17, 2017 • MAPLES PAVILION • STANFORD, CALIF.

Official Basketball Box Score -- Game Totals -- Final Statistics SAN FRANCISCO vs STANFORD 12/17/17 3:00 p.m. at Stanford, Calif. (Maples Pavilion)

SAN FRANCISCO 59 • 6-4

			Total	3-FU		IVE	Jour	ius .							
##	Player		FG-FGA	FG-FGA	FT-FTA	Off	Def	Tot	PF	TP	Α	TO	Blk	Stl	Min
10	McCARTHY, Matt	f	2-4	1-1	3-4	1	1	2	4	8	1	2	0	0	16
11	RAITANEN, Remu	f	3-6	1-3	1-2	0	1	1	1	8	1	0	0	1	17
22	FOSTER, Chase	f	5-14	4-9	0-0	5	2	7	3	14	2	1	0	1	34
01	BOUYEA, Jamaree	g	0-1	0-0	0-0	0	2	2	0	0	1	1	1	0	16
25	RATINHO, Jordan	g	1-12	0-9	4-4	1	1	2	1	6	0	1	0	1	26
00	BOUM, Souley		2-6	2-2	8-8	1	3	4	1	14	1	2	0	3	18
02	FERRARI, Frankie		0-6	0-5	2-2	0	2	2	0	2	3	0	0	0	21
05	LULL, Jimbo		1-1	0-0	0-0	0	0	0	0	2	0	1	1	0	5
15	RENFRO, Nate		0-1	0-0	0-0	0	1	1	0	0	0	0	0	1	7
31	POULSEN, Erik		1-4	0-0	1-2	1	0	1	1	3	0	0	0	0	9
34	JURKATAMM, Taavi		1-3	0-1	0-0	1	1	2	4	2	3	0	1	0	26
44	LOEW, Nick		0-0	0-0	0-0	0	0	0	1	0	0	0	0	0	2
45	DJORDJEVIC, Mladen		0-1	0-0	0-0	0	0	0	0	0	0	0	0	0	3
	Team					1	2	3				1			
	Totals		16-59	8-30	19-22	11	16	27	16	59	12	9	3	7	200

FG % 1st Half: 5-26 19.2% 2nd half: 11-33 33.3% Game: 16-59 27.1% 3FG % 1st Half: 1-10 10.0% 2nd half: 7-20 35.0% Game: 8-30 26.7% FT % 1st Half: 10-12 83.3% 2nd half: 9-10 90.0% Game: 19-22 86.4%

STANFORD 71 • 6-6

		lotal	3-Ptr		Ret	ooun	ıds							
##	Player	FG-FGA	FG-FGA	FT-FTA	Off	Def	Tot	PF	TP	Α	TO	Blk	Stl	Min
10	Humphrey, Michael f	3-5	0-1	3-3	2	7	9	3	9	3	3	2	0	26
13	Da Silva, Oscar f	2-4	1-2	2-2	2	4	6	2	7	1	1	1	0	29
22	Travis, Reid f	11-18	2-3	5-6	1	7	8	1	29	0	1	0	0	33
01	Davis, Daejon g	1-3	0-1	0-0	0	2	2	4	2	2	8	0	0	15
02	Cartwright, Robert g	0-5	0-4	3-4	1	3	4	2	3	4	2	0	0	36
04	White, Isaac	2-6	0-3	0-0	0	5	5	2	4	1	2	0	1	28
05	Pugh, Kodye	2-3	0-1	0-0	0	0	0	1	4	0	2	0	0	15
20	Sharma, Josh	5-6	2-3	1-1	1	4	5	4	13	0	1	0	1	16
25	Pagon, Blake	0-0	0-0	0-0	0	0	0	0	0	0	0	0	0	2
	Team				2	0	2							
	Totals	26-50	5-18	14-16	9	32	41	19	71	11	20	3	2	200

FG % 1st Half: 16-31 51.6% 2nd half: 10-19 52.6% Game: 26-50 52.0% FG % 1st Half: 3-11 27.3% 2nd half: 2-7 28.6% Game: 5-18 27.8% FT % 1st Half: 3-4 75.0% 2nd half: 11-12 91.7% Game: 14-16 87.5%

Officials: Mike Scyphers, Gregory Nixon, Kelly Pfeifer Technical fouls: SAN FRANCISCO-None. STANFORD-None. Attendance: 4031

Score by periods	1st	2nd	Total
SAN FRANCISCO	21	38	59
STANFORD	38	33	71

Last FG - USF 2nd-01:07, STAN 2nd-02:40. Largest lead - USF by 3 1st-13:34, STAN by 25 2nd-15:08. USF led for 06:00. STAN led for 32:27. Game was tied for 01:33.

Score tied - 4 times. Lead changed - 12 times.

1,2

NO. 14 KANSAS 75, STANFORD 54 DECEMBER 21, 2017 • GOLDEN 1 CENTER • SACRAMENTO, CALIF.

CALIFORNIA 77, STANFORD 74 DECEMBER 30, 2017 • MAPLES PAVILION • STANFORD, CALIF.

Official Basketball Box Score -- Game Totals -- Final Statistics Kansas vs STANFORD 12/21/17 8:00 p.m. at Sacramento, Calif. (Golden 1 Center)

Kansas 75 • 10-2

		TOLAI	3-Ptr		Ret	Jouri	ius .							
##	Player	FG-FGA	FG-FGA	FT-FTA	Off	Def	Tot	PF	TP	Α	TO	Blk	StI	Min
35	Azubuike, Udoka	12-15	0-0	0-2	4	3	7	3	24	1	2	2	0	26
02	Vick, Lagerald	5-7	2-2	1-1	0	4	4	4	13	2	0	0	1	24
04	Graham, Devonte'	4-12	3-6	3-4	0	3	3	1	14	6	2	0	2	36
10	Mykhailiuk, Svi	7-16	0-5	0-0	1	6	7	0	14	2	1	1	1	37
14	Newman, Malik	3-7	1-3	0-0	1	6	7	1	7	2	0	0	1	32
00	Garrett, Marcus	0-1	0-1	1-3	0	2	2	3	1	1	1	0	2	23
03	Cunliffe, Sam	1-2	0-0	0-0	0	1	1	2	2	1	1	0	0	9
44	Lightfoot, Mitch	0-1	0-1	0-0	2	0	2	4	0	0	3	1	1	13
	Team				1	3	4				1			
	Totals	32-61	6-18	5-10	9	28	37	18	75	15	11	4	8	200

FG % 1st Half: 20-32 62.5% 2nd half: 12-29 41.4% Game: 32-61 52.5% 3FG % 1st Half: 6-13 46.2% 2nd half: 0-5 0.0% Game: 6-18 33.3% FT % 1st Half: 1-1 100.0 2nd half: 4-9 44.4% Game: 5-10 50.0% Deadball Rebounds

STANFORD 54 • 6-7

		To	otal	3-Ptr		Rel	boun	ds							
##	Player	FG-	FGA	FG-FGA	FT-FTA	Off	Def	Tot	PF	TP	Α	TO	Blk	StI	Min
10	Humphrey, Michael f	9-	-17	2-6	0-0	2	5	7	2	20	0	2	1	1	31
13	Da Silva, Oscar	0	-3	0-0	1-2	1	6	7	2	1	2	0	1	1	23
22	Travis, Reid	5-	-12	1-3	1-3	1	3	4	4	12	1	2	0	0	39
01	Davis, Daejon	1	-6	0-0	0-0	3	1	4	1	2	2	4	0	0	20
02	Cartwright, Robert	3	-7	1-3	0-0	3	3	6	2	7	4	5	0	1	33
00	Okpala, Kezie	2	-8	1-2	1-2	0	2	2	3	6	0	0	1	2	28
04	White, Isaac	1	-6	1-5	2-2	0	2	2	0	5	2	1	0	0	19
20	Sharma, Josh	0	-2	0-1	1-2	2	1	3	0	1	0	0	0	0	7
	Team					3	1	4							
	Totals	21	-61	6-20	6-11	15	24	39	14	54	11	14	3	5	200

FG % 1st Half: 12-31 38.7% 2nd half: 9-30 30.0% Game: 21-61 34.4% 3FG % 1st Half: 4-12 33.3% 2nd half: 2-8 25.0% Game: 6-20 30.0% FT% 1st Half: 1-3 33.3% 2nd half: 5-8 62.5% Game: 6-11 54.5%

Officials: Tony Padilla, John Higgins, Mike Greenstein Technical fouls: Kansas-None. STANFORD-Humphrey, Michael. Attendance: 7880

Score by periods	1st	2nd	Total
Kansas	47	28	75
STANFORD	29	25	54

Last FG - KU 2nd-00:46, STAN 2nd-01:10. Largest lead - KU by 21 2nd-01:50, STAN by 2 1st-16:57. KU led for 37:55. STAN led for 00:59. Game was tied for 01:06.

	In	Off	2nd	Fast	
Points	Paint	T/O	Chance	Break	Bench
KU	48	15	6	8	3
STAN	20	9	5	6	12

Score tied - 2 times. Lead changed - 6 times.

Deadball

Official Basketball Box Score -- Game Totals -- Final Statistics CALIFORNIA vs STANFORD
12/30/17 7:00 p.m. at Stanford, Calif. (Maples Pavilion)

CALIFORNIA 77 • 7-7, 1-0

			Total	3-Ptr		Ret	ooun	ds							
**	Player		FG-FGA	FG-FGA	FT-FTA	Off	Def	Tot	PF	TP	Α	TO	Blk	Stl	Min
10	Sueing, Justice	f	7-14	0-3	4-4	3	3	6	2	18	2	0	1	0	32
24	Lee, Marcus	f	9-11	0-0	1-5	1	6	7	4	19	1	4	2	0	28
01	McNeill, Darius	g	5-11	3-6	0-0	0	2	2	5	13	1	2	0	3	33
14	Coleman, Don	g	5-16	1-3	4-4	2	4	6	0	15	3	1	0	2	39
21	Hamilton, Nick	g	0-1	0-1	0-2	0	1	1	1	0	1	0	0	1	14
02	Harris-Dyson, Juhwan		0-1	0-0	0-2	0	1	1	0	0	0	1	0	0	5
12	McCullough, Austin		0-0	0-0	0-0	0	0	0	0	0	0	0	0	0	2
15	Davis, Roman		1-3	0-0	1-2	2	1	3	2	3	1	0	0	0	9
22	Okoroh, Kingsley		2-4	0-0	0-1	2	4	6	4	4	1	1	2	0	20
25	Winston, Deschon		0-0	0-0	0-0	0	0	0	0	0	0	0	0	0	3
34	Anticevich, Grant		2-4	1-2	0-0	0	1	1	4	5	0	0	0	0	10
42	Welle, Cole		0-1	0-0	0-0	0	0	0	2	0	0	0	0	0	5
	Team					2	1	3				1			
	Totals		31-66	5-15	10-20	12	24	36	24	77	10	10	5	6	200

FG % 1st Half: 9-30 30.0% 2nd half: 22-36 61.1% Game: 31-66 47.0% 3FG % 1st Half: 1-6 16.7% 2nd half: 4-9 44.4% Game: 5-15 33.3% FT % 1st Half: 5-10 50.0% Cand half: 5-10 50.0% Game: 10-20 50.0%

STANFORD 74 • 6-8, 0-1

		TOLAI	J-Ft1		I/C	Journ	ius							
##	Player	FG-FGA	FG-FGA	FT-FTA	Off	Def	Tot	PF	TP	Α	TO	Blk	Stl	Min
00	Okpala, Kezie f	3-9	0-1	5-12	1	2	3	2	11	3	2	1	1	37
10	Humphrey, Michael f	7-10	0-1	1-3	2	11	13	5	15	0	1	1	0	28
22	Travis, Reid f	6-13	0-1	3-6	3	5	8	4	15	1	2	0	0	29
01	Davis, Daejon g	1-1	1-1	0-0	0	0	0	3	3	3	2	0	0	24
11	Pickens, Dorian g	3-11	2-6	5-6	1	1	2	3	13	2	2	1	1	31
02	Cartwright, Robert	1-3	1-2	1-2	0	1	1	0	4	3	1	0	0	17
04	White, Isaac	0-2	0-2	0-0	0	1	1	0	0	0	1	0	0	7
05	Pugh, Kodye	0-0	0-0	0-0	1	0	1	0	0	0	0	0	0	2
13	Da Silva, Oscar	1-3	1-3	1-2	0	2	2	2	4	4	1	0	0	14
20	Sharma, Josh	4-7	0-0	1-2	5	2	7	4	9	0	0	1	1	11
	Team				0	1	1							
	Totals	26-59	5-17	17-33	13	26	39	23	74	16	12	4	3	200

FG % 1st Half: 13-27 48.1% 2nd half: 13-32 40.6% Game: 26-59 44.1% 3FG % 1st Half: 3-11 27.3% 2nd half: 2-6 33.3% Game: 5-17 29.4% FT% 1st Half: 8-16 50.0% 2nd half: 9-17 52.9% Game: 17-33 51.5%

Deadball Rebounds 8,2

Officials: Tony Padilla, Keith Kimble, Michael Greenstein Technical fouls: CALIFORNIA-McNeill, Darius. STANFORD-None. Attendance: 4293

Score by periods	1st	2nd	Total
CALIFORNIA	24	53	77
STANFORD	37	37	74

Last FG - CAL 2nd-00:29, STAN 2nd-01:58. Largest lead - CAL by 4 1st-18:35, STAN by 17 1st-02:07. CAL led for 01:59. STAN led for 37:15. Game was tied for 00:46.

Off 2nd Fast T/O Chance Break Bench 16 14 6 12 10 17 0 17

Score tied - 1 time. Lead changed - 2 times

STANFORD 107, UCLA 99 (2OT) JANUARY 4, 2018 • MAPLES PAVILION • STANFORD, CALIF.

Official Basketball Box Score -- Game Totals -- Final Statistics UCLA vs STANFORD

1/4/18 7:15 p.m. at Stanford, Calif. (Maples Pavilion)

UCI A 99 ● 11-4, 2-1

			Total	3-Ptr		Rel	oour	ıds .							
##	Player		FG-FGA	FG-FGA	FT-FTA	Off	Def	Tot	PF	TP	Α	TO	Blk	Stl	Min
14	Goloman, Gyorgy	f	4-7	2-4	4-7	1	1	2	5	14	0	1	1	2	27
40	Welsh, Thomas	С	3-7	1-4	1-3	1	9	10	5	8	1	2	1	2	23
03	Holiday, Aaron	g	10-21	3-7	8-11	1	0	1	3	31	3	1	0	3	48
13	Wilkes, Kris	g	8-15	2-5	0-0	0	3	3	5	18	2	1	0	0	34
23	Ali, Prince	g	5-9	2-3	4-8	3	1	4	4	16	0	0	0	0	34
00	Olesinski, Alex		1-5	0-3	1-2	3	5	8	3	3	1	0	1	0	31
04	Hands, Jaylen		3-10	0-5	1-4	0	4	4	3	7	3	2	0	0	34
05	Smith, Chris		1-3	0-2	0-0	1	3	4	1	2	0	1	0	0	15
34	Okwarabizie, Ikenna		0-0	0-0	0-0	0	2	2	0	0	0	1	0	0	4
	Team					1	3	4							
	Totals		35-77	10-33	19-35	11	31	42	29	99	10	9	3	7	250

FG % 1st Half: 16-35 45.7% 2nd half: 16-29 55.2% OT: 3-13 23.1% Game: 35-77 45.5% Deadball 3FG % 1st Half: 3-12 25.0% 2nd half: 6-13 46.2% OT: 1-8 12.5% Game: 10-33 30.3% Rebounds FT % 1st Half: 6-8 75.0% 2nd half: 6-16 37.5% OT: 7-11 63.6% Game: 19-35 54.3% 5

STANFORD 107 • 7-8, 1-1

		Lotal	3-Ptr		Ret	ooun	ıds į							
##	Player	FG-FGA	FG-FGA	FT-FTA	Off	Def	Tot	PF	TP	Α	TO	Blk	Stl	Min
00	Okpala, Kezie f	5-16	0-2	3-6	2	2	4	5	13	1	0	0	0	34
10	Humphrey, Michael f	5-9	1-3	3-3	2	5	7	5	14	0	1	3	0	33
22	Travis, Reid f	6-10	1-1	5-5	3	8	11	5	18	0	3	0	0	26
01	Davis, Daejon g	8-11	1-2	5-8	1	4	5	3	22	7	2	1	0	45
11	Pickens, Dorian g	8-18	6-11	4-5	0	10	10	1	26	2	3	0	2	44
04	White, Isaac	0-1	0-1	2-4	1	1	2	1	2	1	0	0	0	16
05	Pugh, Kodye	0-0	0-0	0-0	0	1	1	0	0	0	0	0	0	0+
13	Da Silva, Oscar	4-5	0-1	0-0	0	5	5	2	8	6	2	1	0	36
20	Sharma, Josh	2-4	0-0	0-1	2	1	3	4	4	0	2	1	0	16
	Team				0	5	5							
	Totals	38-74	9-21	22-32	11	42	53	26	107	17	13	6	2	250

FG % 1st Half: 14-33 42.4% 2nd half: 18-30 60.0% OT: 6-11 54.5% Game: 38-74 51.4% Deadball 3FG % 1st Half: 3-10 30.0% 2nd half: 5-9 55.6% OT: 1-2 50.0% Game: 9-21 42.9% Rebounds FT % 1st Half: 5-7 71.4% 2nd half: 8-13 61.5% OT: 9-12 75.0% Game: 22-32 68.8% 4

Officials: David Hall, Bert Smith, Bob Staffen Technical fouls: UCLA-None. STANFORD-None. Attendance: 4497

Score by periods	1st	2nd	ОТ	OT2	Total
UCLA	41	44	9	5	99
STANFORD	36	49	9	13	107

Last FG - UCLA OT-00:00, STAN OT2-00:34. Largest lead - UCLA by 13 2nd-09:12, STAN by 8 OT2-00:16. UCLA led for 35:15. STAN led for 07:29. Game was tied for 07:16.

 Off T/O
 2nd Chance
 Fast Break Bench 2
 Bench 12

 19
 10
 2
 12

 9
 15
 4
 14

Score tied - 13 times. Lead changed - 13 times.

STANFORD 77, USC 76 JANUARY 7, 2018 • MAPLES PAVILION • STANFORD, CALIF.

Official Basketball Box Score -- Game Totals -- Final Statistics USC vs STANFORD 1/7/18 7:00 p.m. at Stanford, Calif. (Maples Pavilion)

USC 76 • 11-6, 2-2

US	C 70 ¥ 11-0, 2-2														
			Total	3-Ptr		Rel	ooun	ds							
##	Player		FG-FGA	FG-FGA	FT-FTA	Off	Def	Tot	PF	TP	Α	TO	Blk	Stl	Min
04	Metu, Chimezie	f	10-16	0-2	0-0	2	3	5	4	20	3	3	3	1	35
25	Boatwright, Bennie	f	5-12	3-6	0-0	3	8	11	3	13	0	1	0	0	33
02	Mathews, Jonah	g	0-6	0-2	2-2	0	0	0	1	2	1	0	0	0	22
11	McLaughlin, Jordan	g	6-12	3-6	1-2	0	4	4	0	16	7	2	0	4	36
30	Stewart, Elijah	g	1-4	1-3	0-0	1	1	2	0	3	1	2	0	0	26
00	Aaron, Shaqquan		0-0	0-0	0-0	0	0	0	0	0	0	1	0	0	3
01	Usher, Jordan		1-4	1-2	0-0	0	2	2	0	3	1	0	0	0	13
05	Thornton, Derryck		1-3	0-0	0-0	0	0	0	1	2	0	0	0	1	11
31	Rakocevic, Nick		8-12	0-0	1-2	6	1	7	4	17	0	1	0	1	21
	Team					1	0	1							
	Totals		32-69	8-21	4-6	13	19	32	13	76	13	10	3	7	200

FG % 1st Half: 19-39 48.7% 2nd half: 13-30 43.3% Game: 32-69 46.4% 3FG % 1st Half: 7-12 58.3% 2nd half: 1-9 11.1% Game: 8-21 38.1% FT % 1st Half: 2-4 50.0% 2nd half: 2-2 100.0 Game: 4-6 66.7%

STANFORD 77 • 8-8, 2-1

		lotai	3-Ptr		. Kei	ooun	as .							
##	Player	FG-FGA	FG-FGA	FT-FTA	Off	Def	Tot	PF	TP	Α	TO	Blk	Stl	Min
00	Okpala, Kezie	5-11	0-2	1-2	1	2	3	4	11	0	0	0	3	25
10	Humphrey, Michael f	7-13	1-4	0-0	1	3	4	1	15	1	1	0	0	21
22	Travis, Reid	10-14	0-2	9-11	7	3	10	2	29	1	1	0	1	35
01	Davis, Daejon	4-9	1-3	0-0	0	5	5	0	9	6	5	1	2	37
11	Pickens, Dorian	1-8	0-5	0-2	1	4	5	1	2	3	2	0	0	32
04	White, Isaac	1-2	1-2	0-0	0	2	2	0	3	1	0	0	0	13
05	Pugh, Kodye	0-0	0-0	0-0	0	0	0	0	0	0	1	0	0	2
13	Da Silva, Oscar	2-4	2-3	0-0	0	4	4	2	6	2	1	2	0	30
20	Sharma, Josh	1-2	0-1	0-0	1	0	1	0	2	0	0	0	0	5
	Team				2	1	3							
	Totals	31-63	5-22	10-15	13	24	37	10	77	14	11	3	6	200

FG % 1st Half: 14-32 43.8% 2nd half: 17-31 54.8% Game: 31-63 49.2% 3FG % 1st Half: 3-10 30.0% 2nd half: 2-12 16.7% Game: 5-22 22.7% FT% 1st Half: 5-6 8.33% 2nd half: 5-9 55.6% Game: 10-15 66.7%

Deadball Rebounds

Officials: Mike Reed, Randy McCall, Keith Kimble Technical fouls: USC-None. STANFORD-None. Attendance: 4087

Score by periods	1st	2nd	Total
USC	47	29	76
STANFORD	36	41	77

Last FG - USC 2nd-00:03, STAN 2nd-00:01. Largest lead - USC by 15 2nd-10:40, STAN by 9 1st-15:19. USC led for 30:21. STAN led for 06:50. Game was tied for 02:49.

STANFORD 79, WASHINGTON STATE 70 JANUARY 11, 2018 • BEASLEY COLISEUM • PULLMAN, WASH.

STANFORD 73, WASHINGTON 64 JANUARY 13, 2018 • ALASKA AIRLINES ARENA • SEATTLE, WASH.

Official Basketball Box Score -- Game Totals -- Final Statistics STANFORD vs Washington State 1/11/18 6:00 PM at Pullman, Wash.

STANFORD 79 • 9-8, 3-1

		lotal	3-Ptr		Ret	ooun	ıds							
##	Player	FG-FGA	FG-FGA	FT-FTA	Off	Def	Tot	PF	TP	Α	TO	Blk	Stl	Min
13	Da Silva, Oscar f	2-5	0-2	0-0	1	5	6	2	4	1	0	1	0	31
22	Travis, Reid f	1-6	0-1	4-7	2	4	6	2	6	2	2	1	2	33
10	Humphrey, Michael c	0-1	0-1	0-0	0	2	2	4	0	0	3	1	1	20
01	Davis, Daejon g	6-7	2-3	1-2	0	2	2	4	15	4	0	0	0	17
11	Pickens, Dorian g	10-14	7-10	1-2	0	1	1	1	28	2	3	0	1	35
00	Okpala, KZ	6-11	1-2	8-9	1	2	3	3	21	0	3	0	0	29
02	Cartwright, Robert	0-0	0-0	0-0	0	1	1	1	0	3	0	0	0	8
03	White,Isaac	2-8	1-6	0-0	0	0	0	0	5	0	0	0	0	22
05	Pugh, Kodye	0-0	0-0	0-1	0	0	0	1	0	0	1	0	0	2
20	Sharma, Josh	0-0	0-0	0-0	0	1	1	1	0	0	1	0	0	3
	Team				1	2	3							
	Totals	27-52	11-25	14-21	5	20	25	19	79	12	13	3	4	200

FG % 1st Half: 15-27 55.6% 2nd half: 12-25 48.0% Game: 27-52 51.9% 3FG % 1st Half: 6-13 46.2% 2nd half: 51-24 11.7% Game: 11-25 44.0% FT % 1st Half: 2-4 50.0% 2nd half: 12-17 70.6% Game: 14-21 66.7%

Deadball Rebounds

Washington State 70 • 8-8, 0-4

		Total	3-Ptr		Rel	oour	ıds							
##	Player	FG-FG/	FG-FGA	FT-FTA	Off	Def	Tot	PF	TP	Α	TO	Blk	Stl	Min
40	Hinson,Kwinton	2-4	1-3	0-0	0	3	3	4	5	0	1	0	0	17
43	Bernstine, Drick	4-5	0-0	0-2	4	8	12	3	8	2	7	1	0	34
03	Franks,Robert g	3-7	1-3	1-1	2	3	5	4	8	3	6	0	1	29
04	Daniels, Viont'e	1-2	0-1	4-4	1	2	3	0	6	0	0	0	0	17
22	Flynn, Malachi	7-21	7-15	3-5	2	5	7	2	24	4	2	0	0	37
05	Acquaah,Milan	4-9	1-2	1-2	1	0	1	4	10	3	0	0	1	19
12	Shpreyregin, Steven	0-0	0-0	0-0	0	0	0	1	0	0	0	0	0	7
13	Pollard,Jeff	4-5	0-0	1-2	4	2	6	0	9	0	4	0	0	19
25	Chidom, Arinze	0-1	0-1	0-0	0	0	0	1	0	0	1	0	0	2
35	Skaggs,Carter	0-4	0-4	0-0	1	0	1	2	0	0	0	0	0	19
	Team				1	0	1				1			
	Totals	25-58	10-29	10-16	16	23	39	21	70	12	22	1	2	200

FG % 1st Half: 17-31 54.8% 2nd half: 8-27 29.6% Game: 25-58 43.1% 3FG % 1st Half: 7-15 46.7% 2nd half: 3-14 21.4% Game: 10-29 34.5% FT % 1st Half: 4-7 57.1% 2nd half: 6-9 66.7% Game: 10-16 62.7%

Deadball Rebounds 3,1

Officials: Dick Cartmell, Frank Harvey III, Rodrick Dixon Technical fouls: STANFORD-None. Washington State-None. Attendance: 2540

Score by periods	1st	2nd	Total
STANFORD	38	41	79
Washington State	45	25	70

Last FG - STAN 2nd-00:37, WSU 2nd-02:06. Largest lead - STAN by 10 2nd-06:26, WSU by 9 1st-14:37. STAN led for 15:37. WSU led for 23:45. Game was tied for 00:38.

Points	In Paint	Off T/O	2nd Chance	Fast Break	Bench	
STAN	26	24	6	8	26	
WSII	24	12	10	n	19	

Score tied - 0 times. Lead changed - 3 times.

Official Basketball Box Score -- Game Totals -- Final Statistics STANFORD vs Washington

01/13/18 5:06 p.m. at Seattle, Wash. - Alaska Airlines Arena

STANFORD 73 • 10-8, 4-1

		Total	3-Ptr		Ret	ooun	ds							
##	Player	FG-FGA	FG-FGA	FT-FTA	Off	Def	Tot	PF	TP	Α	TO	Blk	Stl	Min
00	Okpala, KZ f	3-8	0-1	4-9	1	2	3	2	10	1	3	0	0	30
10	Humphrey, Michael f	6-11	0-0	1-2	2	7	9	5	13	0	1	0	1	27
11	Pickens, Dorian f	3-5	1-3	0-0	0	4	4	5	7	3	2	0	0	23
22	Travis, Reid f	6-13	0-0	4-10	2	3	5	2	16	2	2	0	0	31
01	Davis, Daejon g	6-13	1-2	3-4	2	8	10	1	16	5	7	1	1	39
02	Cartwright, Robert	0-0	0-0	0-0	0	0	0	0	0	0	0	0	0	1
04	White, Isaac	1-4	1-4	0-0	0	0	0	0	3	0	0	0	1	12
13	Da Silva, Oscar	1-2	1-1	2-2	1	10	11	2	5	1	3	2	1	30
20	Sharma, Josh	1-2	0-0	1-1	0	0	0	4	3	0	0	0	0	7
	Team				6	0	6							
	Totals	27-58	4-11	15-28	14	34	48	21	73	12	18	3	4	200

FG % 1st Half: 14-32 43.8% 2nd half: 13-26 50.0% Game: 27-58 46.6% 3FG % 1st Half: 1-6 16.7% 2nd half: 3-5 60.0% Game: 4-11 36.4% FT % 1st Half: 6-10 60.0% 2nd half: 9-18 50.0% Game: 15-28 53.6%

Deadball Rebounds 5

Washington 64 ● 13-5, 3-2 Total 3-Ptr

	1311111gcon 0 + 0 13 3, 3	_													
			Total	3-Ptr		Rel	ooun	ds							
##	Player		FG-FGA	FG-FGA	FT-FTA	Off	Def	Tot	PF	TP	Α	TO	Blk	Stl	Min
15	Dickerson, Noah	f	2-7	0-0	4-6	1	6	7	3	8	1	1	1	0	19
33	Timmins, Sam	f	0-3	0-0	2-2	1	4	5	4	2	1	0	2	3	23
01	Crisp, David	g	5-14	1-7	0-4	0	0	0	2	11	3	0	0	3	34
04	Thybulle, Matisse	g	3-8	0-4	2-3	0	4	4	1	8	2	4	3	2	31
05	Nowell, Jaylen	g	5-13	1-5	9-10	0	3	3	3	20	1	1	2	0	35
11	Carter, Nahziah		0-1	0-0	0-0	0	0	0	2	0	0	3	0	1	10
13	Wright, Hameir		2-3	0-1	0-1	0	6	6	5	4	0	1	2	1	24
14	Carter III, Michael		2-4	1-3	0-0	0	1	1	0	5	0	0	1	0	13
22	Green, Dominic		2-3	2-2	0-0	0	1	1	0	6	0	0	1	0	11
	Team					1	0	1							
	Totals		21-56	5-22	17-26	3	25	28	20	64	8	10	12	10	200

FG % 1st Half: 12-29 41.4% 2nd half: 9-27 33.3% Game: 21-56 37.5% 3FG % 1st Half: 3-10 30.0% 2nd half: 2-12 16.7% Game: 5-22 22.7% FT % 1st Half: 6-9 66.7% 2nd half: 11-17 64.7% Game: 17-26 65.4%

Deadball

Deadball 2,1

Officials: Bob Staffen, Daryl Gelinas, Steve Olson Technical fouls: STANFORD-None. Washington-None. Attendance: 8256

Score by periods	1st	2nd	Total
STANFORD	35	38	73
Washington	33	31	64

Last FG - STAN 2nd-00:53, UW 2nd-02:17. Largest lead - STAN by 13 2nd-08:43, UW by 2 1st-01:12. STAN led for 35:29. UW led for 02:21. Game was tied for 02:02.

STANFORD 86, NO. 16 ARIZONA STATE 77 JANUARY 17, 2018 • MAPLES PAVILION • STANFORD, CALIF.

Official Basketball Box Score -- Game Totals -- Final Statistics #16 ARIZONA STATE vs STANFORD 1/17/18 8:00 p.m. at Stanford, Calif. (Maples Pavilion)

#16 ARIZONA STATE 77 • 14-4, 2-4

			lotai	3-Ptr		Kei	ooun	as							
	##	Player	FG-FGA	FG-FGA	FT-FTA	Off	Def	Tot	PF	TP	Α	TO	Blk	Stl	Min
-	00	Holder, Tra	3-14	1-6	2-2	0	2	2	4	9	3	0	0	0	33
	01	Martin, Remy	4-8	1-2	2-4	0	3	3	0	11	5	0	0	1	26
	03	Mitchell, Mickey	3-8	2-3	1-2	3	4	7	0	9	2	1	1	0	33
	10	Shibel, Vitaliy	0-1	0-1	0-0	0	0	0	1	0	1	0	0	0	4
	11	Evans II, Shannon	5-12	2-7	1-3	0	1	1	5	13	2	3	1	1	26
	14	Lawrence, Kimani	0-2	0-0	0-0	1	2	3	0	0	0	1	0	0	8
	23	White, Romello	4-6	0-0	11-14	1	4	5	3	19	0	2	1	1	30
	35	Lake, De'Quon	1-1	0-0	0-0	0	3	3	5	2	0	0	1	0	11
	44	Justice, Kodi	6-9	2-2	0-0	0	2	2	3	14	1	1	0	2	29
		Team				2	2	4							
		Totals	26-61	8-21	17-25	7	23	30	21	77	14	8	4	5	200

FG % 1st Half: 13-31 41.9% 2nd half: 13-30 43.3% Game: 26-61 42.6% 3FG % 1st Half: 3-8 37.5% 2nd half: 5-13 38.5% Game: 82-1 38.1% FT % 1st Half: 6-10 60.0% 2nd half: 11-15 73.3% Game: 17-25 68.0%

Total 3-Ptr

Deadball Rebounds 5

STANFORD 86 • 11-8, 5-1

##	Player		FG-FGA	FG-FGA	FT-FTA	Off	Def	Tot	PF	TP	Α	TO	Blk	Stl	Min
00	Okpala, KZ	f	1-8	0-1	2-4	1	3	4	3	4	5	2	1	0	34
10	Humphrey, Michael	f	2-4	0-2	0-3	1	4	5	3	4	1	1	0	0	14
22	Travis, Reid	f	7-16	3-6	1-5	4	6	10	2	18	3	0	1	0	36
01	Davis, Daejon	g	4-10	0-1	5-5	0	5	5	1	13	8	4	0	3	40
11	Pickens, Dorian	g	7-14	3-7	2-2	1	4	5	1	19	3	2	0	0	40
13	Da Silva, Oscar		4-4	2-2	4-6	1	6	7	4	14	1	0	1	0	18
20	Sharma, Josh		7-7	0-0	0-0	3	1	4	3	14	0	2	2	0	18
	Team					2	2	4				2			
	Totals		32-63	8-19	14-25	13	31	44	17	86	21	13	5	3	200

Rebounds

FG % 1st Half: 15-32 46.9% 2nd half: 17-31 54.8% Game: 32-63 50.8% 3FG % 1st Half: 6-11 54.5% 2nd half: 2-8 25.0% Game: 8-19 42.1% FT % 1st Half: 1-3 33.3% 2nd half: 13-22 59.1% Game: 14-25 56.0%

Officials: Gerry Pollard, Bert Smith, Rick Batsell Technical fouls: #16 ARIZONA STATE-None. STANFORD-None. Attendance: 4014

Score by periods	1st	2nd	Total
#16 ARIZONA STATE	35	42	77
STANFORD	37	49	86

Last FG - ASU 2nd-00:55, STAN 2nd-00:49. Largest lead - ASU by 1 1st-14:14, STAN by 15 2nd-11:51. ASU led for 00:16. STAN led for 36:39. Game was tied for 03:05.

STAN 46 13 12 6 28	Points ASU STAN	In Paint 30 46	Off T/O 9 13	2nd Chance 6 12	Fast Break 6 6	Bench 77 28
--------------------	-----------------------	-------------------------	-----------------------	--------------------------	-------------------------	-------------------

Score tied - 4 times. Lead changed - 2 times.

NO. 14 ARIZONA 75, STANFORD 73 JANUARY 20, 2018 • MAPLES PAVILION • STANFORD, CALIF.

Official Basketball Box Score -- Game Totals -- Final Statistics #14 ARIZONA vs STANFORD 1/20/18 1:00 p.m. at Stanford, Calif. (Maples Pavilion)

Total 3-Ptr

#14 ARIZONA 73 • 16-4, 6-1

##	Player		FG-FGA	FG-FGA	FT-FTA	Off	Def	Tot	PF	TP	Α	ТО	Blk	Stl	Min
13	Ayton, Deandre	С	4-10	0-1	1-1	2	6	8	5	9	3	3	6	0	28
14	Ristic, Dusan	С	9-13	0-0	0-0	3	6	9	3	18	1	2	0	0	32
00	Jackson-Cartwright,P	g	3-10	1-6	0-0	0	4	4	2	7	5	0	0	2	35
01	Alkins, Rawle	g	4-11	2-6	3-4	2	5	7	1	13	5	1	1	1	34
35	Trier, Allonzo	g	5-10	4-9	7-8	0	3	3	0	21	3	1	0	1	36
03	Smith, Dylan		2-5	1-4	0-0	1	1	2	3	5	2	1	0	0	16
05	Randolph, Brandon		0-2	0-1	0-0	0	0	0	0	0	0	1	0	0	4
11	Lee, Ira		0-0	0-0	0-0	0	0	0	1	0	0	0	2	0	4
24	Akot, Emmanuel		0-0	0-0	0-0	0	0	0	0	0	0	0	0	0	2
25	Pinder, Keanu		0-0	0-0	0-0	0	1	1	1	0	0	1	0	0	9
	Team					0	0	0				1			
	Totals		27-61	8-27	11-13	8	26	34	16	73	19	11	9	4	200

Rebounds

FG % 1st Half: 13-31 41.9% 2nd half: 14-30 46.7% Game: 27-61 44.3% 3FG % 1st Half: 4-15 26.7% 2nd half: 4-12 33.3% Game: 8-27 29.6% FT % 1st Half: 1-1 10.00 2nd half: 10-12 83.3% Game: 11-13 84.6%

STANFORD 71 • 11-9, 5-2

		_													
			Total	3-Ptr		Reb	oun	ds .							
##	Player		FG-FGA	FG-FGA	FT-FTA	Off	Def	Tot	PF	TP	Α	TO	Blk	Stl	Min
00	Okpala, KZ	f	3-10	0-1	4-4	3	4	7	2	10	0	2	0	0	30
10	Humphrey, Michael	f	5-15	1-4	2-2	5	7	12	4	13	2	1	1	2	37
22	Travis, Reid	f	8-14	0-1	4-8	3	7	10	1	20	1	2	0	0	36
01	Davis, Daejon	g	1-4	0-0	0-0	0	2	2	1	2	2	2	0	1	15
11	Pickens, Dorian	g	4-10	2-5	5-6	0	1	1	0	15	2	1	0	2	37
04	White, Isaac		2-3	1-1	2-3	0	2	2	1	7	1	0	0	0	17
13	Da Silva, Oscar		2-4	0-0	0-0	0	0	0	4	4	1	2	0	0	25
20	Sharma, Josh		0-1	0-0	0-0	0	0	0	3	0	0	0	0	0	3
	Team					2	2	4				1			
	Totals		25-61	4-12	17-23	13	25	38	16	71	9	11	1	5	200

FG % 1st Half: 12-34 35.3% 2nd half: 13-27 48.1% Game: 25-61 41.0% 3FG % 1st Half: 1-6 16.7% 2nd half: 3-6 50.0% Game: 4-12 33.3% FT % 1st Half: 4-6 66.7% 2nd half: 13-17 76.5% Game: 17-23 73.9%

Officials: Tony Padilla, Nate Harris, Gregory Nixon Technical fouls: #14 ARIZONA-TEAM. STANFORD-None. Attendance: 6079

Score by periods	1st	2nd	Total
#14 ARIZONA	31	42	73
STANFORD	29	42	71

Last FG - ARIZ 2nd-00:38, STAN 2nd-00:59. Largest lead - ARIZ by 12 1st-10:28, STAN by 11 2nd-09:29. ARIZ led for 22:55. STAN led for 11:43. Game was tied for 04:56.

Paint 28 32 T/O Chance Break Bench 14 9 4 5 17 13 2 11

Lead changed - 5 times.

Official Basketball Box Score -- Game Totals -- Final Statistics STANFORD vs USC 01/24/18 6:05 p.m. at Los Angeles, Calif. (Galen Center)

STANFORD 64 • 11-10, 5-3

		lotal	3-Ptr		Ret	ooun	ıas							
##	Player	FG-FGA	FG-FGA	FT-FTA	Off	Def	Tot	PF	TP	Α	TO	Blk	Stl	Min
00	Okpala, KZ f	1-4	0-0	1-2	1	2	3	0	3	1	4	0	0	19
10	Humphrey, Michael f	6-8	0-0	2-4	1	5	6	4	14	0	3	1	0	27
11	Pickens, Dorian f	3-11	2-9	6-6	0	2	2	1	14	3	1	0	1	38
22	Travis, Reid f	7-12	0-0	2-3	2	7	9	2	16	1	2	0	1	38
01	Davis, Daejon g	1-6	1-4	3-4	0	3	3	1	6	2	3	0	0	33
02	Cartwright, Robert	0-1	0-1	0-0	0	0	0	0	0	2	0	0	0	6
04	White, Isaac	0-1	0-1	0-0	0	1	1	0	0	0	0	0	0	5
13	Da Silva, Oscar	4-7	3-4	0-0	3	5	8	3	11	2	2	1	2	32
20	Sharma, Josh	0-0	0-0	0-0	0	0	0	2	0	0	1	0	0	2
	Team				1	2	3							
	Totals	22-50	6-19	14-19	8	27	35	13	64	11	16	2	4	200

FG % 1st Half: 10-28 35.7% 2nd half: 12-22 54.5% Game: 22-50 44.0% FG % 1st Half: 2-9 22.2% 2nd half: 4-10 40.0% Game: 6-19 31.6% FT % 1st Half: 4-9 44.4% 2nd half: 10-10 100.0 Game: 14-19 73.7%

Total 3-Ptr

Deadball Rebounds 2,1

USC 69 • 16-6, 7-2

##	Player	FG-FGA	FG-FGA	FT-FTA	Off	Def	Tot	PF	TP	Α	TO	Blk	Stl	Min
04	Metu, Chimezie f	5-11	0-2	2-2	3	7	10	2	12	5	3	2	2	33
31	Rakocevic, Nick f	4-8	0-0	1-2	3	5	8	0	9	0	0	1	2	29
00	Aaron, Shaqquan g	1-4	0-2	0-0	0	1	1	2	2	1	0	0	0	12
11	McLaughlin, Jordan g	3-11	1-6	1-4	0	3	3	1	8	9	3	1	3	36
30	Stewart, Elijah g	5-10	0-3	0-0	1	3	4	3	10	2	0	0	0	25
01	Usher, Jordan	3-5	0-1	0-0	0	1	1	2	6	2	0	0	1	18
02	Mathews, Jonah	7-12	4-6	0-0	0	0	0	2	18	0	1	1	1	31
05	Thornton, Derryck	2-4	0-0	0-0	1	1	2	2	4	1	0	0	0	16
	Team				1	1	2							
	Totals	30-65	5-20	4-8	9	22	31	14	69	20	7	5	9	200
		•												

Rehounds

FG % 1st Half: 18-31 58.1% 2nd half: 12-34 35.3% Game: 30-65 46.2% 3FG % 1st Half: 2-8 25.0% 2nd half: 3-12 25.0% Game: 5-20 25.0% FT% 1st Half: 3-4 75.0% 2nd half: 1-4 25.0% Game: 4-8 50.0% Deadball Rebounds 2,1

Officials: Mike Scyphers, Deron White, Larry Spaulding Technical fouls: STANFORD-None. USC-None. Attendance: 4116

Score by periods	1st	2nd	Total
STANFORD	26	38	64
USC	41	28	69

Last FG - STAN 2nd-01:29, USC 2nd-00:01. Largest lead - STAN None, USC by 17 2nd-19:29. STAN led for 00:00. USC led for 38:44. Game was tied for 01:16.

Points	In Paint	Off T/O	2nd Chance	Fast Break	Bench
STAN	28	5	10	2	11
USC	48	13	10	8	28

Score tied - 1 time. Lead changed - 0 times.

Official Basketball Box Score -- Game Totals -- Final Statistics STANFORD vs UCLA 01/27/18 7:30 p.m. at Los Angeles, Calif. (Pauley Pavilion)

Total 3-Dtr

STANFORD 73 • 11-11, 5-4

		· IOCai	J-FU			Jour	ius .							
##	Player	FG-FGA	FG-FGA	FT-FTA	Off	Def	Tot	PF	TP	Α	TO	Blk	Stl	Min
00	Okpala, KZ f	0-2	0-1	1-2	1	0	1	3	1	1	2	0	0	15
10	Humphrey, Michael f	5-10	1-1	1-1	2	2	4	3	12	1	4	1	2	33
11	Pickens, Dorian f	6-12	4-8	0-0	0	3	3	2	16	2	2	0	1	38
22	Travis, Reid f	4-9	0-1	3-4	2	5	7	3	11	2	0	0	0	34
01	Davis, Daejon g	9-19	1-5	4-5	1	3	4	4	23	10	2	0	2	36
02	Cartwright, Robert	1-3	1-1	0-0	0	2	2	2	3	3	1	0	2	19
04	White, Isaac	0-2	0-2	0-0	0	2	2	0	0	0	0	0	0	7
05	Pugh, Kodye	1-1	1-1	0-0	0	0	0	0	3	0	1	0	1	5
13	Da Silva, Oscar	1-1	0-0	0-0	0	0	0	3	2	0	1	0	0	9
20	Sharma, Josh	1-2	0-0	0-0	0	0	0	1	2	0	0	1	0	4
	Team				3	2	5							
	Totals	28-61	8-20	9-12	9	19	28	21	73	19	13	2	8	200

Deadball Rebounds

UCLA 89 ● 15-7, 6-4

		lotai	3-Ptr		. ĸe	oour	ıas							
##	Player	FG-FGA	FG-FGA	FT-FTA	Off	Def	Tot	PF	TP	Α	TO	Blk	Stl	Min
40	Welsh, Thomas	6-10	1-3	0-2	1	9	10	3	13	0	2	2	3	31
03	Holiday, Aaron	5-11	2-4	9-9	0	2	2	2	21	8	6	0	1	39
04	Hands, Jaylen	2-7	1-3	4-4	0	3	3	0	9	10	1	0	1	29
13	Wilkes, Kris	6-7	2-2	4-4	1	4	5	2	18	0	0	1	1	28
23	Ali, Prince	5-11	3-4	3-3	0	3	3	1	16	0	0	0	0	29
00	Olesinski, Alex	2-4	1-2	0-0	0	2	2	1	5	0	0	0	0	18
05	Smith, Chris	1-1	0-0	0-0	1	1	2	2	2	1	2	1	1	13
14	Goloman, Gyorgy	1-2	0-1	3-3	2	1	3	1	5	0	2	2	0	13
	Team				2	1	3							
	Totals	28-53	10-19	23-25	7	26	33	12	89	19	13	6	7	200

FG % 1st Half: 16-27 59.3% 2nd half: 12-26 46.2% Game: 28-53 52.8% 3FG % 1st Half: 7-11 63.6% 2nd half: 3-8 37.5% Game: 10-19 52.6% FT % 1st Half: 10-12 83.3% 2nd half: 13-13 100.0 Game: 23-25 92.0%

Officials: John Higgins, Eric Curry, D.G. Nelson Technical fouls: STANFORD-None. UCLA-None. Attendance: 10519

Score by periods STANFORD 1st 2nd Total 36 37 **73** 49 40 **89** UCLA

Last FG - STAN 2nd-00:07, UCLA 2nd-02:41. Largest lead - STAN by 3 1st-09:01, UCLA by 22 2nd-11:40. STAN led for 03:38. UCLA led for 33:02. Game was tied for 03:03.

 Off T/O
 2nd Chance
 Fast Break Bench 4
 Bench 10

 14
 10
 4
 10

 11
 8
 7
 12

STANFORD 80, OREGON STATE 71 FEBRUARY 1, 2018 • MAPLES PAVILION • STANFORD, CALIF.

Official Basketball Box Score -- Game Totals -- Final Statistics OREGON STATE vs STANFORD 2/1/18 8:00 p.m. at Stanford, Calif. (Maples Pavilion)

OREGON STATE 71 • 11-10, 3-6 Total 3-Ptr

			Total	3-Ptr		Rel	ooun	ds							
##	Player		FG-FGA	FG-FGA	FT-FTA	Off	Def	Tot	PF	TP	Α	TO	Blk	Stl	Min
03	Tinkle, Tres	f	6-10	0-2	6-9	1	2	3	3	18	3	4	1	2	33
12	Eubanks, Drew	f	8-9	0-0	3-5	1	5	6	2	19	0	4	2	1	37
32	Berger, Seth	f	0-0	0-0	2-2	0	2	2	4	2	1	2	0	0	10
01	Thompson Jr, Stephen	g	3-11	2-4	2-2	0	1	1	4	10	0	4	0	2	30
05	Thompson, Ethan	g	2-7	1-2	5-6	0	4	4	5	10	5	0	1	1	33
04	Hollins, Alfred		2-5	1-3	0-0	1	3	4	3	5	0	1	0	0	18
11	Reichle, Zach		1-1	1-1	0-0	0	0	0	0	3	0	1	0	1	7
15	Sanders, Tanner		0-0	0-0	0-0	0	1	1	2	0	0	1	0	0	4
22	Smith, Xavier		1-1	0-0	0-0	0	0	0	1	2	1	2	0	0	6
23	Rakocevic, Gligorije		1-1	0-0	0-0	0	2	2	2	2	1	2	0	0	7
24	Manuel, Kendal		0-3	0-1	0-0	0	1	1	1	0	0	0	0	0	7
34	Koné, Ben		0-1	0-0	0-0	0	0	0	0	0	0	0	0	0	8
	Team					3	0	3							1
	Totals		24-49	5-13	18-24	6	21	27	27	71	11	21	4	7	200

FG % 1st Half: 9-23 39.1% 2nd half: 15-26 57.7% Game: 24-49 49.0% 3FG % 1st Half: 2-4 50.0% 2nd half: 3-9 33.3% Game: 5-13 38.5% FT % 1st Half: 8-10 80.0% 2nd half: 10-14 71.4% Game: 18-24 75.0% Deadball Rebounds

STANFORD 80 • 12-11, 6-4

##	Player	FG-FGA	FG-FGA	FT-FTA	Off	Def	Tot	PF	TP	Α	TO	Blk	Stl	Min
00	Okpala, KZ f	4-7	0-0	1-3	0	0	0	3	9	0	4	2	0	28
10	Humphrey, Michael f	2-5	0-0	0-0	2	6	8	5	4	0	1	0	0	21
22	Travis, Reid f	10-14	2-2	2-5	3	6	9	5	24	2	3	0	2	32
01	Davis, Daejon g	2-6	0-2	8-12	1	3	4	4	12	7	5	0	4	34
11	Pickens, Dorian g	4-10	2-6	5-6	1	2	3	3	15	2	4	0	2	37
04	White, Isaac	3-4	1-2	1-2	0	0	0	1	8	3	1	0	0	18
13	Da Silva, Oscar	4-6	0-0	0-0	1	2	3	2	8	1	0	1	0	25
20	Sharma, Josh	0-0	0-0	0-0	0	0	0	2	0	0	0	2	0	5
	Team				1	0	1							
	Totals	29-52	5-12	17-28	9	19	28	25	80	15	18	5	8	200

FG % 1st Half: 18-29 62.1% 2nd half: 11-23 47.8% Game: 29-52 55.8% 3FG % 1st Half: 3-7 42.9% 2nd half: 2-5 40.0% Game: 5-12 41.7% FT % 1st Half: 4-9 44.4% 2nd half: 13-19 68.4% Game: 17-28 60.7%

Officials: David Hall, Mike Reed, Kelly Pfeifer Technical fouls: OREGON STATE-None. STANFORD-None. Attendance: 3601

Score by periods	1st	2nd	Total
OREGON STATE	28	43	71
STANFORD	43	37	80

Last FG - OSU 2nd-00:02, STAN 2nd-02:08. Largest lead - OSU None, STAN by 20 1st-09:27. OSU led for 00:00. STAN led for 39:25. Game was tied for 00:29.

2nd T/O Chance Break 16 3 0 28 13 6 Points Bench OSU STAN

Score tied - 0 times. Lead changed - 0 times.

STANFORD 96, OREGON 61 FEBRUARY 3, 2018 • MAPLES PAVILION • STANFORD, CALIF.

Official Basketball Box Score -- Game Totals -- Final Statistics OREGON vs STANFORD 2/3/18 2:00 p.m. at Stanford, Calif. (Maples Pavilion)

Total 3-Ptr

OREGON 61 • 15-8, 5-5

##	Player	FG-FGA	FG-FGA	FT-FTA	Off	Def	Tot	PF	TP	Α	TO	Blk	Stl	Min
00	Brown, Troy f	6-8	1-1	2-3	1	5	6	4	15	2	3	0	2	24
13	White, Paul f	4-7	1-3	1-2	0	1	1	3	10	0	2	0	1	16
22	McIntosh, Mikyle f	0-4	0-2	0-0	1	1	2	2	0	3	1	0	0	25
03	Pritchard, Payton g	2-8	1-3	0-0	0	3	3	3	5	3	1	0	0	25
05	Brown, Elijah g	4-13	2-9	0-0	0	1	1	0	10	0	1	0	3	29
01	Wooten, Kenny	1-1	0-0	0-0	0	2	2	3	2	0	2	2	0	18
04	Cage, M.J.	1-1	0-0	0-0	0	0	0	0	2	1	0	0	0	6
10	Bailey Jr., Victor	4-10	2-3	3-4	1	1	2	1	13	0	2	0	0	23
11	Smith, Keith	0-0	0-0	0-0	0	1	1	0	0	1	0	0	0	10
24	Kigab, Abu	2-4	0-1	0-0	1	0	1	1	4	0	1	0	1	16
41	Sorkin, Roman	0-1	0-1	0-0	0	1	1	0	0	0	0	1	0	8
	Team				1	0	1				2			
	Totals	24-57	7-23	6-9	5	16	21	17	61	10	15	3	7	200

Rebounds

Rebounds

FG % 1st Half: 13-27 48.1% 2nd half: 11-30 36.7% Game: 24-57 42.1% FG % 1st Half: 61-14 42.9% 2nd half: 1-9 11.1% Game: 7-23 30.4% Game: 7-23 30.4% Game: 6-9 66.7%

STANFORD 96 • 13-11, 7-4

		· IOCUI				Journ	us							
##	Player	FG-FGA	FG-FGA	FT-FTA	Off	Def	Tot	PF	TP	Α	TO	Blk	Stl	Min
00	Okpala, KZ f	9-12	2-4	0-0	2	3	5	0	20	4	1	0	0	33
10	Humphrey, Michael f	3-5	1-2	0-0	1	2	3	3	7	1	1	0	0	15
22	Travis, Reid f	6-10	0-1	5-6	1	6	7	1	17	1	5	0	0	28
01	Davis, Daejon g	2-6	1-1	4-4	1	6	7	3	9	8	1	0	2	28
11	Pickens, Dorian g	9-11	5-6	2-3	0	4	4	1	25	0	2	0	1	33
02	Cartwright, Robert	0-2	0-1	1-2	0	0	0	0	1	0	0	0	0	4
04	White, Isaac	2-3	2-3	0-0	0	1	1	1	6	2	0	0	0	12
05	Pugh, Kodye	0-0	0-0	0-0	0	0	0	0	0	1	0	0	0	3
13	Da Silva, Oscar	2-4	1-1	2-2	0	3	3	2	7	1	1	2	1	27
20	Sharma, Josh	1-2	0-1	0-0	0	1	1	2	2	0	0	0	0	12
25	Pagon, Blake	0-0	0-0	0-0	0	0	0	0	0	0	0	0	0	2
33	Stanback, Trevor	1-1	0-0	0-0	0	0	0	0	2	0	0	0	1	3
	Team				1	2	3				1			
	Totals	35-56	12-20	14-17	6	28	34	13	96	18	12	2	5	200

FG % 1st Half: 19-28 67.9% 2nd half: 16-28 57.1% Game: 35-56 62.5% 3FG % 1st Half: 6-9 66.7% 2nd half: 6-11 54.5% Game: 12-20 60.0% FT % 1st Half: 6-8 75.0% 2nd half: 8-9 88.9% Game: 14-17 82.4%

Officials: Mike Scyphers, Michael Irving, Scott Brown Technical fouls: OREGON-None. STANFORD-None. tendance: 4894

Score by periods	1s	2nd	Total
OREGON	34	27	61
STANFORD	50	46	96

Last FG - ORE 2nd-01:57, STAN 2nd-00:08. Largest lead - ORE by 2 1st-19:02, STAN by 37 2nd-03:09. ORE led for 01:30. STAN led for 37:14. Game was tied for 01:16.

Off 2nd Fast T/O Chance Break Bench 15 6 4 21 19 9 4 18

Score tied - 1 time. Lead changed - 5 times.

Deadball Rebounds 2,1

UTAH 75, STANFORD 60

FEBRUARY 8, 2018 • HUNTSMAN CENTER • SALT LAKE CITY, UTAH

COLORADO 64, STANFORD 56

FEBRUARY 11, 2018 • COORS EVENTS CENTER • BOULDER, COLORADO

Official Basketball Box Score -- Game Totals -- Final Statistics STANFORD vs Utah
02/08/18 6:01 p.m. at Salt Lake City, Utah (Huntsman Center)

STANFORD 60 • 13-12, 7-5

		Total	3-Ptr		Reb	oun	ds							
0.0	Player	FG-FGA	FG-FGA	FT-FTA	Off	Def	Tot	PF	TP	Α	TO	Blk	Stl	Min
10	Humphrey, Michael f	1-6	0-1	3-4	0	2	2	3	5	1	0	2	0	21
22	Travis, Reid f	6-14	0-0	4-5	2	8	10	1	16	1	1	0	0	31
00	Okpala, KZ g	1-4	0-0	0-0	0	2	2	5	2	2	2	1	0	16
01	Davis, Daejon g	4-8	2-3	4-5	3	2	5	2	14	5	4	0	1	29
11	Pickens, Dorian g	2-10	2-5	1-2	3	1	4	0	7	2	2	0	0	31
02	Cartwright, Robert	2-3	1-2	0-0	0	1	1	1	5	0	0	0	0	17
04	White, Isaac	1-2	1-1	2-2	0	1	1	0	5	0	0	0	0	17
05	Pugh, Kodye	1-3	0-1	1-2	2	1	3	0	3	0	0	1	1	7
13	Da Silva, Oscar	0-0	0-0	0-0	0	1	1	5	0	0	1	0	0	17
15	Herenton, Rodney	1-1	0-0	0-0	0	1	1	0	2	0	0	0	0	3
20	Sharma, Josh	0-2	0-0	0-0	0	1	1	2	0	0	0	0	0	3
25	Pagon, Blake	0-0	0-0	0-0	0	0	0	0	0	0	1	0	0	4
33	Stanback, Trevor	0-0	0-0	1-2	1	1	2	0	1	0	0	0	0	4
	Team				1	4	5							
	Totals	19-53	6-13	16-22	12	26	38	19	60	11	11	4	2	200

FG % 1st Half: 8-26 30.8% 2nd half: 11-27 40.7% Game: 19-53 35.8% 3FG % 1st Half: 9-16 50.0% 2nd half: 3-7 42.9% Game: 6-13 46.2% FT% 1st Half: 9-16 18.8% 2nd half: 7-11 63.6% Game: 16-22 72.7%

Utah 75 • 14-9, 6-6

Ut	ah 75 ● 14-9, 6-6														
			Total	3-Ptr		Ret	oun	ds							
00	Player		FG-FGA	FG-FGA	FT-FTA	Off	Def	Tot	PF	TP	Α	TO	Blk	Stl	Min
13	Collette, David	f	6-6	0-0	1-1	0	3	3	5	13	0	1	3	0	14
21	Rawson, Tyler	f	2-8	0-4	4-4	1	9	10	3	8	5	1	1	1	31
00	Barefield, Sedrick	g	6-14	1-5	4-6	0	1	1	0	17	4	0	0	2	37
01	Bibbins, Justin	q	7-9	4-4	0-0	0	2	2	1	18	4	0	0	1	37
30	Bealer, Gabe	g	3-5	2-4	0-0	1	1	2	0	8	0	0	0	0	14
02	Caldwell, Kolbe		0-0	0-0	0-0	0	0	0	0	0	0	0	0	0	9
05	Van Dyke, Parker		2-4	0-2	1-2	0	4	4	1	5	3	0	1	2	19
10	Connor, Jake		0-1	0-1	0-0	0	0	0	0	0	0	0	0	0	4
11	Seeley, Chris		1-5	0-0	2-4	1	0	1	4	4	0	2	2	0	9
20	Rydalch, Beau		0-0	0-0	0-0	0	0	0	0	0	0	0	0	0	1
34	Johnson, Jayce		1-3	0-0	0-1	1	3	4	3	2	0	1	3	0	19
40	Reininger, Marc		0-0	0-0	0-0	0	0	0	1	0	0	0	0	0	3
43	Jokl, Jakub		0-1	0-0	0-0	1	0	1	0	0	0	0	0	0	1
50	Popoola, Christian		0-0	0-0	0-0	0	0	0	0	0	0	0	0	0	2
	Team					1	2	3				1			
	Totals		28-56	7-20	12-18	6	25	31	18	75	16	6	10	6	200

FG % 1st Half: 16-29 55.2% 2nd half: 12-27 44.4% Game: 28-56 50.0% 3FG % 1st Half: 3-8 37.5% 2nd half: 4-12 33.3% Game: 7-20 35.0% FT % 1st Half: 5-7 71.4% 2nd half: 7-11 63.6% Game: 12-18 66.7%

Officials: Shawn Lehigh, Kevin Brill, Deron White Technical fouls: STANFORD-None. Utah-Collette, David. Attendance: 14038

Score by periods	1st	2nd	Total
STANFORD	28	32	60
Utah	40	35	75

Last FG - STAN 2nd-00:24, UTAH 2nd-03:18. Largest lead - STAN None, UTAH by 23 2nd-09:10. STAN led for 00:00. UTAH led for 38:40. Game was tied for 00:52.

| In Off 2nd Fast | Points | Paint T/O Chance Break | Bench STAN | 24 | 7 | 9 | 6 | 16 | 17AH | 36 | 10 | 6 | 4 | 11 |

Score tied - 0 times. Lead changed - 0 times.

Official Basketball Box Score -- Game Totals -- Final Statistics STANFORD vs Colorado 2/11/18 2 p.m. at Boulder, Colo. (Coors Events Center)

STANFORD 56 • 13-13,7-6 Pac-12

			Total	3-Ptr		Rel	boun	ds							
##	Player		FG-FGA	FG-FGA	FT-FTA	Off	Def	Tot	PF	TP	Α	TO	Blk	Stl	Min
00	Okpala, KZ	f	1-2	1-1	0-0	0	0	0	3	3	1	4	0	0	20
10	Humphrey, Michael	f	1-5	1-2	0-0	1	6	7	2	3	0	0	2	0	23
22	Travis, Reid	f	4-10	0-2	2-4	2	4	6	2	10	0	3	0	3	35
01	Davis, Daejon	g	5-16	0-4	2-6	0	4	4	1	12	2	3	1	4	38
11	Pickens, Dorian	g	5-15	4-9	4-4	1	3	4	2	18	1	2	1	0	38
04	White, Isaac		1-3	1-1	0-0	0	1	1	0	3	0	1	0	1	14
13	Da Silva, Oscar		1-3	0-2	0-0	2	3	5	3	2	1	1	1	0	13
33	Stanback, Trevor		2-2	0-0	1-1	3	2	5	4	5	0	0	3	0	19
	Team					3	3	6							
	Totals		20-56	7-21	9-15	12	26	38	17	56	5	14	8	8	200

FG % 1st Half: 7-24 29.2% 2nd half: 13-32 40.6% Game: 20-56 35.7% 3FG % 1st Half: 3-8 37.5% 2nd half: 4-13 30.8% Game: 7-21 33.3% FT % 1st Half: 3-6 50.0% 2nd half: 6-9 66.7% Game: 9-15 60.0% Game: 9-15 60.0% Deadball Rebounds 4

Colorado 64 • 15-10,7-6 Pac-12

		Total	3-Ptr		Rel	boun	ds							
##	Player	FG-FGA	FG-FGA	FT-FTA	Off	Def	Tot	PF	TP	Α	TO	Blk	Stl	Min
01	Bey, Tyler f	4-7	0-0	1-3	2	4	6	5	9	0	2	0	2	18
35	Walton, Dallas f	2-5	1-1	1-1	0	2	2	1	6	0	0	0	1	19
11	Nikolic, Lazar g	2-5	1-3	1-1	1	2	3	1	6	1	3	2	0	22
24	King, George	5-12	1-2	0-0	3	6	9	0	11	3	1	1	2	33
25	Wright, McKinley	4-15	1-2	1-3	3	3	6	2	10	7	3	0	0	33
00	Schwartz, D'Shawn	0-1	0-0	0-0	0	1	1	0	0	0	0	0	0	5
13	Wright, Namon	0-4	0-2	2-2	1	1	2	0	2	0	0	2	1	15
15	Collier, Dominique	1-6	1-3	0-0	1	1	2	2	3	3	2	0	2	25
23	Siewert, Lucas	5-7	4-6	3-4	2	5	7	1	17	0	1	0	0	30
	Team				3	1	4							
	Totals	23-62	9-19	9-14	16	26	42	12	64	14	12	5	8	200

FG % 1st Half: 12-36 33.3% 2nd half: 11-26 42.3% Game: 23-62 37.1% 3FG % 1st Half: 6-15 40.0% 2nd half: 3-4 75.0% Game: 9-19 47.4% FT % 1st Half: 1-2 50.0% 2nd half: 8-12 66.7% Game: 9-14 64.3%

Officials: Verne Harris, John Higgins, Kelly Pfeifer Technical fouls: STANFORD-None. Colorado-None. Attendance: 8323 Colorado #1 fouled out with 33 seconds remaining in the game

Score by periods	1st	2nd	Total
STANFORD	20	36	56
Colorado	31	33	64

Last FG - STAN 2nd-00:49, COLO 2nd-00:25. Largest lead - STAN by 2 1st-18:56, COLO by 15 1st-02:00. STAN led for 00:12. COLO led for 35:20. Game was tied for 04:28.

| Normal | Points | Points | Points | Points | Points | T/O | Chance Break | Bench | STAN | 26 | 11 | 17 | 4 | 10 | COLO | 22 | 10 | 17 | 4 | 22 |

Score tied - 3 times. Lead changed - 1 time.