STANFORD

MEN'S BASKETBALL

Stanford Athletic Communications Doug Drabik • Assistant Director Cell: 650.683.5528 ddrabik@stanford.edu

Washington • Jan. 13 • Alaska Airlines Arena • Seattle, Wash. • 5:00 p.m. PT • Pac-12 Network

SCHEDULE V

Date	Opponent	
N10	Cal Poly	W, 87-62
N12	Pacific	W, 89-80
N14	Eastern Washington	L, 67-61
N17	Northeastern	W, 73-59
N20	#9 North Carolina	L, 96-72
N23	vs. #7 Florida (1)	L, 108-87
N24	vs. Ohio State (1)	L, 79-71
N 26	vs. Portland State (1)	L, 87-78
N29	Montana	W, 70-54
D3	at Long Beach State	L, 76-68
D15	Denver	
D17	San Francisco	W, 71-59
D21	vs. #14 Kansas (2)	L, 75-54
D30	California	
J4	• UCLA	W, 107-99 (2OT)
J7	• USC	W, 77-76
J11	• at Washington State	W, 79-70
J13	• at Washington	5:00 p.m.
J17	Arizona State	
J20	• Arizona	1:00 p.m.
J24	• at USC	6:00 p.m.
J27	• at UCLA	7:30 p.m.
F1	Oregon State	8:00 p.m.
F3	• Oregon	
F8	• at Utah	5:00 p.m.
F11	• at Colorado	1:00 p.m.
F18	• at California	5:00 p.m.
F22	• Washington	6:00 p.m.
F24	• Washington State	
M1	• at Arizona	7:00 p.m.
М3	 at Arizona State 	12/2/4:00 p.m.

(1) PK80 Invitational - Portland, Ore.

 $(2) \ Golden 1 \ Credit \ Union \ Center - Sacramento, \ Calif.$

(3) T-Mobile Arena – Las Vegas, Nev.

Home games in **BOLD** | • Pac-12 Conference game



Washington	
Stanford	
Series Record	
TelevisionPac-12 Network [Guy	
Radio Cardinal Sports Net	, , , , ,
•	. , ,



CARDINAL CONTINUES TOUR OF WASHINGTON, EYES EVERGREEN STATE SWEEP

After winning its third consecutive game with a 79-70 victory at Washington State in Pullman Thursday, Stanford eyes its first conference road sweep in eight seasons when it plays Washington Saturday in Seattle. The Cardinal last swept a conference road trip of at least two games Feb. 18 and 20, 2010, winning at Oregon and Oregon State.

COMEBACK CARDINAL

In each of its last three games, Stanford has erased second-half deficits of at least nine points to win all three contests, against UCLA, USC and at Washington State.

Down by as many as 13 with nine minutes to go against UCLA, the Cardinal stormed back to tie the game on a Dorian Pickens three at the end of regulation. Stanford outscored the Bruins, 22-14, in two overtime sessions to pull out the victory.

The Cardinal erased a 15-point second-half deficit to earn the victory over USC. Down by two with three seconds remaining, Daejon Davis hit a half-court shot at the buzzer for the win.

Stanford, which led for just 51 seconds of the opening half, used a 21-3 run to erase a nine-point second-half deficit and win at Washington State Thursday.

STRONG START TO CONFERENCE PLAY

Stanford's 3-1 start in the Pac-12 is just the fourth time in the last 12 seasons the Cardinal has won three of its first four conference games. Stanford also opened the 2011, 2012 and 2015 conference seasons with 3-1 marks.

ON THE ROAD IN THE CONFERENCE

The Cardinal is 4-15 on the road in Pac-12 play from the 2016 season to this year, with two wins each at Oregon State and Washington State. Stanford's win at Washington State Thursday was just its second victory in its first conference road game in the past seven seasons.

PROJECTED LINEUP

No.	Name	Pos.	Yr.	Ht.	Wt.	PPG.	RPG.	Notes
1	Daejon Davis	G	Fr.	6-3	175	9.9	3.9	Has started all 15 games he has played in, career-high 22 vs. UCLA, GW vs. USC
0	Kezie Okpala	F	Fr.	6-8	195	12.4	3.0	Has played in last five games, started three, averaged 14.0 ppg in Pac-12 play
11	Dorian Pickens	F	Sr.	6-5	215	15.0	4.5	Career-high 28 points in win at WSU, leads roster with 145 career threes
22	Reid Travis	F	Jr.	6-8	245	20.4	7.5	3-year captain, second in Pac-12 in scoring, five double-doubles on the season
10	Michael Humphrey	/ F	Sr.	6-9	245	11.5	8.1	Ranks fourth in the Pac-12 in rebounding, leads roster with 596 career rebounds
OF	F THE BENCH							
2	Robert Cartwright	G	So.	6-2	180	7.7	2.4	Fifth in the Pac-12 in assist/turnover ratio (2.3), 7.7 ppg average is career-best
13	Oscar da Silva	F	Fr.	6-9	210	5.6	5.4	Averaging 27.0 minutes, leads the roster in blocks with 17
4	Isaac White	G	Fr.	6-1	185	8.6	1.8	Leads team with 31 three-pointers, posted five threes in a game twice this season
5	Kodye Pugh	F	Fr.	6-8	205	0.9	0.5	Returned 7 games ago after missing five games with ankle injury, started vs. DU
20	Josh Sharma	С	So.	7-0	220	4.1	3.2	16 blocks on the season ranks second on the roster
25	Blake Pagon	G	So.	6-4	190	0.0	1.0	Played 56 minutes in 5 of the last 10 games, after totaling 21 minutes in first 7
33	Trevor Stanback	F	Fr.	6-11	220	0.8	0.4	One of four California natives on the roster, has played in five games so far



QUICK FACTS

Location	Stanford, Calif.
Founded	1891
Enrollment	16,770 (6,999 undergraduate)
Nickname	Cardinal
Colors	Cardinal and White
Conference	Pac-12
President	Marc Tessier-Lavigne
Director of Athletics	Bernard Muir
Faculty Representative	Pat Jones
Ticket Office Phone	1-800-STANFORD
Home Arena (Capacity)	Maples Pavilion (7,233)
Web Site	www.gostanford.com

HISTORY =

First Year	. 1913-14 (103 seasons)
All-Time Record	1,497-1,125 (.571)
NCAA National Championships	1 (1942)
NCAA Tournament Appearances	3 17
NCAA Final Four Appearances	1998
Last NCAA Tournament App	earance2014

TEAM INFORMATION

2016-17 Record	14-17
Home: 10-5	Away: 1-10 Neutral: 3-2
2016-17 Conference Record	6-12
Conference Finish	9th
Starters Returning/Lost	4/1
Letterwinners Returning/Lost.	10/4

COACHING STAFF

Anne and Tony Joseph Dire	ector of Men's Basketball
	Jerod Haase
Seasons Secoi	nd at Stanford, Sixth overall
Alma Mater	Kansas '97
Stanford Record	23-25 (Second Season)
Career Record	103-78 (Sixth Season)
James C. Gaither Assistant	Coach of Men's Basketball.
Je	ff Wulbrun (Second Season)
Alma Mater	Cal State Fullerton '84
Assistant CoachAd	am Cohen (Second Season)
Alma Mater	Arizona '08
Assistant CoachJe	esse Pruitt (Second Season)
Alma Mater	UC Davis '05

SUPPORT STAFF =

Assistant to the Head Coach	Tom Orlich
Director of Operations	John Janovsky
Director of Basketball Development.	Brandon Dunson
Athletic Trainer	. Dominic Vincentini
Sports Performance Coach	Cory Schlesinger

COMMUNICATIONS

Assistant AD/Communications	Brian Risso
Asst. Dir. [MBB Contact]	Doug Drabik
${\sf Asst.Dir.[SecondaryMBBContact]}\;$. Regina Verlengiere

PRONUNCIATIONS

Jerod HAASE	(rhymes with class)
DORIAN Pickens	(DOOR-E-N)
DAEJON Davis	(DAY-jon)
KEZIE Okpala	(KZ)
KODYE Pugh	(Cody)
•	(EYE-ZACK)
Blake PAGON	(PAY-gen)

AGAINST WASHINGTON

Stanford leads the all-time series against Washington, 75-71. The Cardinal has won four of the last six in the series, including last season's 76-69 win on The Farm. The Cardinal and Huskies have played just once each of the last two years due to Pac-12 scheduling. Stanford's last win in Seattle came on Jan. 28, 2015 - 84-74. The Cardinal's last trip to Seattle was in 2016.

CARDINAL PLAYERS AGAINST WASHINGTON

Six active Stanford players have played against Washington in their careers. Dorian Pickens and Michael Humphrey have each played five games against the Huskies. Pickens is averaging 8.6 ppg in his five contests against Washington.

Player vs. Washington	Games	Minutes	Points	Rebounds
Dorian Pickens	5	119	43	13
Michael Humphrey	5	105	35	33
Reid Travis	2	33	18	9
Robert Cartwright	4	62	19	5 (assists)
Josh Sharma	3	43	6	9

LAST TIME OUT

Senior Dorian Pickens had a career-high 28 points, including a key 3-pointer with 76 seconds left, to help Stanford beat Washington State 79-70 Thursday in Pullman. Pickens made 7-of-10 3-pointers, matching his career-high. Freshman Kezie Okpala added a career-best 21 points and Daejon Davis scored 15 on 6-of-7 shooting. The Cougars led 55-47 when Kwinton Hinson committed a hard foul on Reid Travis and both players had to be separated. Stanford responded with a 21-3 run over the next 9:57 to make it 68-58 with 6:26 to play. WSU twice cut its deficit to three points, but Pickens hit two threes as the Cardinal held on for its third win in a row.

PICKENS' OUTSIDE TOUCH

Since returning from injury four games ago at the beginning of Pac-12 play, Dorian Pickens leads Stanford in scoring (17.3 ppg) and three-pointers (15). He ranks seventh in the Pac-12 in scoring during conference games and leads the league in three-pointers per game (3.8). Pickens matched his career-high with seven threes (7-for-10) in Thursday's win at Washington State. Pickens owns 145 career three-pointers, closing in on the top-15 three-point field goal totals in school history (Aaron Bright ranks 15th with 147).

The forward, the only player to start all 31 games last season, posted at least one three-pointer in all but four games, with multiple three-pointers in 19 contests his junior season. He ranked ninth in the Pac-12 in three-point field goals made in conference play (39, 2.2) and 11th overall (67, 2.2) as Stanford's leading three-point shooter (67-of-169, 39.6 percent) last year.

2017-18 ROSTER

NO.	NAME	POS.	HT.	WT.	YR. HOMETOWN (HIGH SCHOOL)
0	Kezie Okpala	F	6-8	195	Fr. Los Angeles, Calif. (Esperanza HS)
1	Daejon Davis	G	6-3	175	Fr. Seattle, Wash. (Garfield HS)
2	Robert Cartwright	G	6-2	180	Jr. Pasadena, Calif. (Flintridge Prep)
4	Isaac White	G	6-1	185	Fr. Adelaide, Australia (Sacred Heart College)
5	Kodye Pugh	F	6-8	205	Fr. Baltimore, Md. (Blair Academy (New Jersey))
10	Michael Humphrey		6-9	245	Sr. Phoenix, Ariz. (Sunnyslope HS)
11	Dorian Pickens	G	6-5	215	Sr. Phoenix, Ariz. (Pinnacle HS)
13	Oscar da silva	F	6-9	210	Fr. Munich, Germany (Ludwig Gymnasium)
14	Marcus Sheffield	G	6-5	180	Jr. Alpharetta, Ga. (Chattahoochee HS)
15	Rodney Herenton	G	6-1	155	• • • • • • • • • • • • • • • • • • • •
	-				0, 1
20	Josh Sharma	С	7-0	220	Jr. Lexington, Mass. (N. Mount Hermon School)
21	Cameron Walker	F	6-7	200	Jr. Santa Maria, Calif. (Righetti HS)
22	Reid Travis	F	6-8	245	Jr. Minneapolis, Minn. (DeLaSalle HS)
25	Blake Pagon	G	6-4	190	So. Haymarket, Va. (Battlefield HS)
33	Trevor Stanback	F	6-11	220	So. Pasadena, Calif (Maranatha HS)



DAVIS HEADS HOME TO SEATTLE PLAYING BIG ROLE FOR CARD

Freshman Daejon Davis plays his first collegiate game in his home city of Seattle following the best three-game stretch of his season. The Cardinal's starting point guard is averaging 15.3 points and 5.7 assists per game during Stanford's three-game winning streak.

Highlighting his recent play is the 50-foot heave to win the game as the buzzer sounded against USC last Sunday. The freshman registered a career-high 22 points and matched his career-high with seven assists in leading Stanford to a double overtime victory over UCLA three games ago. He is coming off a 15-point, four-assist performance in just 17 minutes (minutes limited by foul trouble) Thursday in the win at Washington State.

Davis has started all 15 career games he has played in. After averaging 7.0 ppg in his first five games, he is averaging 11.3 points in his last 10 contests.

TRAVIS AMONG NATION'S BEST POST PLAYERS

Junior forward Reid Travis, a preseason All-American and candidate for several national player of the year awards, ranks second in the Pac-12 in scoring at 20.4 ppg. He averaged nearly 23 ppg over his final six nonconference games. The forward has matched his career-high with 29 points (first recorded against Kansas last season) in victories over USC and San Francisco. He became the 45th member of Stanford's 1,000-point club earlier this season and enters Saturday's game at Washington with 1,091 points and 579 rebounds in his 80-game career so far. Travis ranks 10th in the Pac-12 in rebounding (7.5 rpg).

R2T2

Junior preseason All-American Reid Travis is living up to his accolades. The forward, who entered the year as the Pac-12's leading returning scorer and rebounder, is second in the conference in scoring at 20.4 ppg. He ranks in the top-11 in the Pac-12 in nine categories entering Friday's games.

Category	Conference Rank	National Rank	Total
Scoring Average	2	35	20.4
Total Points	1	26	346
Free Throws Made	3	30	94
Free Throws Attempted	2	12	133
Total Field Goals Made	2	27	122
Rebounding Average	11	151	7.5
Total Rebounds	8	131	127

POST PRESENCE

Stanford's starting post players, Reid Travis and Michael Humphrey, have combined to average 31.9 points and 15.6 rebounds per game. The duo is second in the conference among starting post players in both combined scoring and combined rebounding, the only pair to rank in the top-three in both categories in the conference. Travis is second in the Pac-12 in scoring at 20.4 ppg, to go along with 7.5 rpg. Humphrey ranks fourth in the conference in rebounding at 8.1 rpg, to go along with 11.5 ppg.

Pac-12's Post Players scoring and rebounding (Entering Saturday's games)

School	Players	Pts.	Reb.
USC	Boatwright/Metu	32.7	14.6
Stanford	Travis/Humphrey	31.9	15.6
Oregon St.	Tinkle/Eubanks	31.7	13.9
Arizona	Ayton/Ristic	30.1	18.2
California	Lee/Sueing	26.2	13.5
Utah	Collette/Rawson	24.9	11.0
Washington St.	Franks/Bernstine	23.9	15.0
Oregon	Brown/White	22.1	11.4
Washington	Timmins/Dickerson	20.5	13.1
UCLA	Welsh/Goloman	20.0	15.3
Arizona St.	White/Mitchell	19.0	14.9
Colorado	King/Bey	18.6	12.6

GAME-BY-GAME STARTERS

Opponent	G	G	F	F	<u>c</u>
Cal Poly	Cartwright	White	Pickens	Travis	Humphrey
Pacific	Davis	White	Pickens	Travis	Humphrey
E. Washington	Davis	White	da Silva	Travis	Humphrey
Northeastern	Davis	White	da Silva	Travis	Humphrey
North Carolina	Davis	White	da Silva	Travis	Humphrey
vs. Florida	Davis	White	da Silva	Travis	Humphrey
vs. Ohio State	Davis	White	da Silva	Travis	Humphrey
vs. Portland State	Davis	White	da Silva	Travis	Humphrey
<u>Montana</u>	Davis	Cartwright	da Silva	Travis	Humphrey
at Long Beach State	Cartwright	White	da Silva	Travis	Humphrey
Denver	Davis	Cartwright	Pugh	Travis	Humphrey
San Francisco	Davis	Cartwright	da Silva	Travis	Humphrey
vs. Kansas	Davis	Cartwright	da Silva	Travis	Humphrey
California	Davis	Okpala	Pickens	Travis	Humphrey
UCLA	Davis	Okpala	Pickens	Travis	Humphrey
USC	Davis	Okpala	Pickens	Travis	Humphrey
at WSU	Davis	da Silva	Pickens	Travis	Humphrey
at Washington					
Arizona State					
Arizona					
at USC					
at UCLA					
Oregon State					
Oregon					
at Utah					
at Colorado					
at California					
Washington					
WSU					
at Arizona					
at Arizona State					

CAREER STARTS

Name	Career	2017-18
Michael Humphrey	75	17
<u>Dorian Pickens</u>	57	6
Reid Travis	64	17
Robert Cartwright	19	6
Marcus Sheffield	9	
<u>Isaac White</u>	9	9
Daejon Davis	15	15
Oscar da Silva	11	11
Okpala	3	3
<u>Pugh</u>	1	1
Cameron Walker	1	<u>-</u>



Stanford's Record When

Scoring First	6-2
Opponent Scores First	3-6
Lead at Half	6-3
Trail at Half	3-4
Tied at Half	0-1
Overtime	1-0
vs. Top 25	0-3
Decided by 1-4 Points	1-1
Decided by 5-9 Points	3-4
Decided by 10+ Points	5-3
Scoring 100+	1-0
Scoring 90-99	0-0
Scoring 80-89	1-1
Scoring 70-79	7-5
Scoring 60-69	0-2
Scoring 50-59	0-1
Scoring 40-49	0-0
Opp. Scoring 100+	0-1
Opp. Scoring 90-99	1-1
Opp. Scoring 80-89	1-1
Opp. Scoring 70-79	2-3
Opp. Scoring 60-69	2-1
Opp. Scoring 50-59	3-0
Opp. 49 or Fewer	0-0
Shoot 50% or better	5-2
Opp. shoots 50% or better	0-4
Better FG% than Opp.	8-1
FG% is Equal	0-0
Opp. Better FG%	1-7
Outrebounding Opp.	7-6
Rebounds are Equal	1-0
Outrebounded by Opp.	1-2
Fewer TO than Opp.	3-1
Turnovers are Equal	0-0
More TO than Opp.	6-7
6 in Double Figures	0-0
5 in Double Figures	1-0
4 in Double Figures	4-2
Bench Scores More	3-2
Opp. Bench Scores More	6-6
Bench scoring tied	0-0
Wearing Black	0-0
Wearing White	6-4
Wearing Cardinal	1-3
Wearing Gray	2-1
On ESPN/2/U	2-5
On Pac-12 Networks	5-1
On FS1	2-1
On FOX	0-0
On CBS	0-0

YOUTH MOVEMENT

Stanford's roster has played 648 combined games. The Cardinal entered the season with the fifthmost veteran roster (games played) in the nation. While fourth-year players Reid Travis and Michael Humphrey anchor the post, injuries limited several veteran perimeter players early on. This has given one of the nation's top recruiting classes a chance to play important minutes as freshmen. All four members of Stanford's freshman class have started at least one game and three freshmen - Daejon Davis, Oscar da Silva and Isaac White - started together in six games earlier this season.

All four freshmen on the roster average more than 24 minutes per game. Davis leads the Cardinal in assists per game (4.3 apg), White leads the Cardinal in three-pointers (31) and da Silva leads Stanford in blocks (17). Fellow freshman Kezie Okpala made his collegiate debut five games ago. He is averaging 12.4 ppg in 30.6 mpg over those five contests, which includes three starts.

In Thursday's victory at Washington State, Stanford's four freshmen scored the first 23 points of the second half during the Cardinal's 21-3 run to erase its deficit en route to the road win.

Prior to this season, Stanford last started three freshmen on January 27, 1983 (at Washington) with Keith Ramee, Andy Fischer and Earl Koberlein earned the starting nod in that contest.

Freshman Production

Name	G-S	Minutes (avg.)	Points (avg.)	Rebounds (avg.)
Daejon Davis	15-15	28.9	9.9	4.3 (assists)
Oscar da Silva	17-11	27.0	5.6	5.4
Kezie Okpala	5-3	30.6	12.4	3.0
Isaac White	17-9	24.5	8.6	1.8

OKPALA MAKING IMMEDIATE IMPACT

Freshman Kezie Okpala made his collegiate debut five games ago and has made an immediate impact. The forward is third on the team in scoring at 12.4 ppg. He 3.0 rebounds and 1.2 steals in 30.6 minutes per game. Okpala, who has started three of the five games he has played in, is coming off a career-best 21-point performance at Washington State Thursday.

CARDINAL FINDING ITS RANGE

After averaging 5.9 three-pointers per game through its first 10 games, Stanford nearly set a school single-game record with 13 three-pointers in the Dec. 15 win over Denver. The school record for three-pointers in a game is 15. The Cardinal had averaged 17.1 three-point attempts per game in its first 10 games, before attempting 54 over its last seven contests, including 32 against Denver. Isaac White owns a team-best 31 three-pointers. Dorian Pickens, who missed 11 games with an injury, has 13 three-pointers in his last three games.

Games	3-PT FGs	3-PT FG Attempts	3-PT PCT.
First 10 games	59 (5.9 per game)	171 (17.1 per game)	34.5
Last 7 games	54 (7.7 per game)	155 (22.1 per game)	34.8

HUMPHREY CONTROLLING THE GLASS

Michael Humphrey, who was among the Pac-12 leaders in rebounding last season, ranks fourth in the Pac-12 in rebounding with an average of 8.1 rpg. The forward ranks third in the conference and 48th nationally in defensive rebounds per game (6.5 drpg). He posted a career-high 18 rebounds against Pacific on Nov. 12. The senior, who is averaging 11.5 ppg, has four double-doubles this year.

FLOOR BURNS STAT COMES TO THE FARM

During his standout collegiate career at Kansas, Jerod Haase was known for his energy and passion on the court, diving for loose balls and taking charges, whatever he could do to help his team win. During his time with the Jayhawks, the "floor burns" stat was created in his honor and is still tracked by the program. Haase totaled 167 in the 1996-97 season. For the second season, Stanford is tracking floor burns as an official stat throughout the year.

FLOOR BURNS

Daejon Davis37	Reid Travis15	Dorian Pickens10
Michael Humphrey24	Kezie Okpala14	Kodye Pugh6
Oscar da Silva18	Isaac White13	Blake Pagon3
Josh Sharma17	Robert Cartwright11	TOTAL168



DAVIS' BUZZER-BEATER WAS FIRST IN 14 SEASONS

Daejon Davis' 50-foot shot to defeat USC at the buzzer Jan. 7 was the first game-winning buzzer-beater for the Cardinal in 14 seasons. On March 3, 2004, Matt Lottich hit a desperation three-pointer as time expired to give No. 1 and undefeated Stanford a 63-61 victory over Washington State at Beasley Coliseum. Davis' buzzer-beater was the first for the Cardinal at Maples Pavilion since Nick Robinson connected on a 35-foot running jumper at the buzzer to give No. 2 Stanford an 80-77 victory over No. 12 Arizona on Feb. 7, 2004.

PRESEASON HONORS FOR REID TRAVIS

Reid Travis, the Pac-12 Conference's leading returning scorer (17.4 ppg) and rebounder (8.9 rpg), entered the year with several preseason accolades.

- Naismith Trophy (National Player of the Year) preseason watch list
- Lute Olson Award (Player of the Year who played two years) watch list
- Oscar Robertson Trophy (Player of the Year) preseason watch list
- Karl Malone Award (Power Forward of the Year) preseason watch list
- Preseason All-America selection by ESPN's Jeff Goodman
- 29th best player in the nation by ESPN's college basketball analysts
- 30th best player in the nation by CBS Sports' basketball analysts
- Consensus preseason First Team All-Pac-12 selection

MOST POWER FIVE OPPONENTS IN FIVE YEARS

Stanford's challenging nonconference schedule included four opponents from power five conferences. The Cardinal played North Carolina (ACC), Florida (SEC), Ohio State (Big Ten) and Kansas (Big 12), with all but the UNC contest taking place away from Maples Pavilion. It's the most power five conference opponents in five years, since the Cardinal faced Missouri (SEC), Minnesota (Big Ten), NC State (ACC) and Northwestern (Big Ten) during its 2012 slate. Stanford went 1-3 in those games, defeating Northwestern (70-68) on the road.

WIN NO. 100 FOR HAASE

The Dec. 17 victory over San Francisco was head coach Jerod Haase's 100th career coaching victory. He is in his sixth season as a head coach and second with Stanford, following four successful seasons at UAB. The win was Haase's 20th at the helm of the Cardinal.

THE FOURTH-YEAR CLASS

The four members of Stanford's fourth-year class - Reid Travis, Dorian Pickens, Michael Humphrey and Robert Cartwright - accounted for 62.6 percent of the team's scoring and 55.4 percent of the team's rebounding last season. Pickens and Humphrey are true seniors, while Travis and Cartwright have each had their medical hardship waivers granted and are redshirt juniors with another year of eligibility remaining after this season. Cartwright missed the entire 2015-16 season with a compound fracture of his right forearm sustained in preseason practice on Nov. 2, 2015. Travis was forced to miss the final 22 games of the 2015-16 season with a right leg injury.

WHITE POSTS BEST DEBUT MARK SINCE 1977

Freshman Isaac White's 17-point performance against Cal Poly in the season opener on Nov. 10 was the second-most points by a true freshman in his collegiate debut in the 103-year history of the program. White ranks sixth on the team in scoring at 8.6 ppg.

PETER SAUER CAPTAINSHIP

Head coach Jerod Haase announced the establishment of the Peter Sauer Captainship in September, naming Reid Travis, Dorian Pickens and Michael Humphrey captains. The three wear patches on their uniforms honoring the legacy of the late Peter Sauer, a team captain and leader of Stanford's 1998 Final Four team. Stanford will celebrate the 20-year anniversary of the 1998 Final Four team Feb. 24, 2018, against Washington State.

TOP-TIER RECRUITING CLASS

After signing a consensus top-25 national recruiting class last season, the Cardinal once again inked one of the nation's top classes for 2018. On Nov. 8, Stanford announced the signing of 6-5 guard Cormac Ryan from New York, New York, and 7-0 forward Keenan Fitzmorris of Overland Park, Kansas, Fitzmorris is the younger brother of Stanford women's volleyball All-American Audriana Fitzmorris.

SEEING DOUBLE

Stanford individuals have totaled 11 double-doubles in the first 17 games, with five from Reid Travis, four Michael Humphrey, and one each from Dorian Pickens and Oscar da Silva.

Player	Opponent	Minutes	Points	Rebounds
Reid Travis	Cal Poly	35	26	12
Michael Humphrey	Pacific	31	26	18
Oscar da Silva	Eastern Washingto	n 38	12	17
Michael Humphrey	Northeastern	31	17	11
Reid Travis	Portland State	34	28	14
Michael Humphrey	Montana	27	12	12
Reid Travis	Long Beach State	39	26	11
Michael Humphrey	California	28	15	13
Dorian Pickens	UCLA	44	26	10
Reid Travis	UCLA	26	18	11
Reid Travis	USC	35	29	10

FIFTH IN PAC-12 PRESEASON POLL

Stanford was selected fifth in the Pac-12 Conference media preseason poll. The Cardinal totaled 182 points to place fifth in a vote of the media members. Stanford was also picked fifth in the 2014-15 preseason poll. The Cardinal finished ninth in the conference last season.

HERENTON VISITED INDIA AS PART OF ACE PROGRAM

Sophomore Rodney Herenton visited New Delhi, India, July 21 through Aug. 12 of 2017 as part of the Rubenstein-Bing Student-Athlete Civic Engagement Program (ACE). He was part of a group of 10 student-athletes from both Stanford and Duke that taught classes at the Vidya School, giving lessons on English and different sports to children in seventh and eighth grades. Three days out the week, the group visited Earth Saviors, a shelter home for the sick, disabled, and abandoned. At Earth saviors, they helped paint walls, decorate the living quarters, among other tasks.

The ACE program provides one-time funding for accepted Stanford-Duke ACE student-athletes to participate in three-week, immersive summer service experiences with an international community partner. Each summer, 40 student-athletes participate in one of four international group programs with service themes like education, coaching, environmental sustainability and conservation, and health outreach and education.





0 Kezie Okpala

F•6-8•195•Fr. Los Angeles, Calif. Esperanza HS




1 Daejon Davis

G•6-3•175•Fr. Seattle, Wash. Garfield HS



2 Robert Cartwright

G•6-2•180•R-Jr. Pasadena, Calif. Flintridge Prep



4 Isaac White

G•6-1•185•Fr. Adelaide, Australia Sacred Heart College HS




Kodye Pugh

F•6-8•205•R-Fr. Baltimore, Md. Blair Academy (N.J.)



10 Michael Humphrey

F•6-9•245•Sr. Phoenix, Ariz. Sunnyslope HS



11 Dorian Pickens

G • 6-5 • 215 • Sr. Phoenix, Ariz. Pinnacle HS



Oscar da Silva

F•6-9•210•Fr. Munich, Germany Ludwig Gymnasium




Marcus Sheffield

F•6-5•180•Jr. Alpharetta, Ga. Chattahoochee HS



15 Rodney Herenton

G•6-1•155•So. Chicago, Ill. Stevenson HS



20 Josh Sharma

C • 7-0 • 220 • Jr. Lexington, Mass. Northfield Mount Hermon School



21 Cameron Walker

F•6-7•200•Jr. Santa Maria, Calif. Righetti HS



Reid Travis

F•6-8•245•R-Jr. Minneapolis, Minn. DeLaSalle HS



25 Blake Pagon

G•6-4•190•So. Haymarket, Va. Battlefield HS



Trevor Stanback

F•6-11•220•So. Pasadena, Calif Maranatha HS



Jerod Haase

Anne and Tony Joseph Director of Men's Basketball



Jeff Wulbrun

James C. Gaither Assistant Coach of Men's Basketball



Adam Cohen

Assistant Coach



Jesse Pruitt

Assistant Coach



Tom Orlich

Assistant to the Head Coach



John Janovsky

Director of Operations



Brandon Dunson

Director of Basketball Development



Cory Schlesinger

Sports Performance Coach



Dominic Vincentini

Athletic Trainer



The Anne and Tony Joseph Director of Men's Basketball Jerod Haase

Overall: 103-78 (Sixth Season) **Stanford:** 23-25 (Second Season)

After being introduced as the Anne and Tony Joseph Director of Men's Basketball by Jaquish & Kenninger Director of Athletics Bernard Muir on March 25, 2016, Jerod Haase developed a strong relationship with his program and instilled an invested, tough and selfless attitude among his student-athletes.

In his first year at the helm of the Cardinal program, Stanford posted 14 wins against one of the toughest schedules in the nation. Redshirt sophomore Reid Travis earned First Team All-Pac-12 and NABC All-District honors, developing into one of the top players in the conference on both ends of the court. His program finished in the top-10 percent among men's basketball programs nationally in the classroom as well.

Haase and his staff signed a top-tier recruiting class that is rated as high as No. 10 nationally in the 2017 rankings, welcoming the four-member class to The Farm for the 2017-18 season.

Haase arrived on The Farm prior to the 2016-17 season after completing his fourth season as the head coach at UAB, where he led the Blazers to a regular-season Conference USA championship in 2016 and the program's 15th all-time NCAA Tournament appearance in 2015. Haase compiled an 80-53 overall record while improving the Blazers' win total every year.

Tabbed the 2016 Gene Bartow Conference USA Coach of the Year, Haase led the Blazers to a 26-5 overall record and a 16-2 conference mark while capturing their first regular-season title since 2011. Along the way, UAB established school records for overall victories (26), conference wins (16), road wins (10) and consecutive victories (14). Also named the 2016 National Association of Basketball Coaches (NABC) All-District Coach, Haase directed the Blazers to an NIT berth for the 12th time in school history. UAB also finished 16-0 at home in his final season at the helf of the Blazers, extending the nation's fifth-longest home winning streak to 25, while ranking among the nation's best in field goal percentage (.478 – 24th), assists per game (18.4 – 4th) and blocks per game (4th – 6.1).

Under Haase's guidance, UAB returned to the NCAA Tournament in 2015, shocking No. 3 seed Iowa State, 60-59, in the second round for the Blazers' first NCAA victory since 2005. UAB reached the Big Dance after claiming the program's first Conference USA Tournament title despite being seeded No. 4. The triumph marked UAB's first league tournament title since 1987, when the

HAASE'S HEAD COACHING CAREER

Postseason	Overall	School	Year
	16-17	UAB	2012-13
	18-13	UAB	2013-14
NCAA Third Round	20-16	UAB	2014-15
NIT First Round	26-7	UAB	2015-16
	14-17	Stanford	2016-17
	9-8	Stanford	2017-18
2 Annearances	103-78		Sixth Season

COACHING CAREER

2016-Present: Head Coach (Stanford)

2012-16: Head Coach (UAB)

2004-05, 2006-07, 2008-09: Director of Operations (North Carolina) **2003-04, 2005-06, 2007-08, 2009-12:** Assistant Coach (North Carolina)

1999-2003: Administrative Assistant (Kansas)

COLLEGE CAREER/HONORS

1992-93: California **1994-97:** Kansas

Big Eight Newcomer of the Year (1995)

Second Team All-Big Eight (1995)

Big Eight All-Defensive Team (1996)

Third Team All-Big XII (1996)

GTE Second Team Academic All-American (1996) GTE First Team Academic All-American (1997)

Kansas Male Scholar Athlete of the Year (1997)

PERSONAL

Birthdate: April 1, 1974

Age: 42

Hometown: South Lake Tahoe, Calif.

Education: Kansas (B.S., Business Administration, 1997), Kansas (M.S., Business, 2000)

Wife: Mindy

Children: Gavin (11), Garrett (7) and Gabrielle (4)

Blazers won the Sun Belt Conference Tournament. More impressively, Haase successfully developed a roster comprised of 10 underclassmen – all players recruited by Haase and his staff – and finished 20-16 overall while guiding the third-youngest team in NCAA Division I.

The Blazers made impressive strides under Haase's leadership during the 2013-14 campaign, finishing 18-13 overall while notching three victories against teams that qualified for the NCAA Tournament. Of UAB's 18 victories, perhaps none were more impressive than the Blazers' 63-59 home win against No. 16 North Carolina. UAB was ranked in the top five nationally in rebounding throughout the season and finished the year ranked second in the country at 44.5 boards per game.

During Haase's first year with the Blazers in 2012-13, UAB won six of its final nine regular-season Conference USA games and collected a victory in the conference tournament.

Prior to arriving at UAB, Haase played for Roy Williams at Kansas and spent 13 years on Williams' staff with the Jayhawks and Tar Heels. A 1997 graduate of Kansas with a degree in business administration, Haase got his start as Kansas' Director of Operations from 1999-2003. During that time, the Jayhawks reached the 2002 Final Four and the national championship game in 2003.

When Williams was named head coach at North Carolina prior to the 2003-04 season, he brought Haase with him as an assistant coach and director of operations, a title Haase held from 2003-09. Haase then served exclusively as an assistant coach during his final three seasons with the Tar Heels.

A native of South Lake Tahoe, Haase attended California in 1992-93 before transferring to Kansas. He helped lead the Jayhawks to three consecutive conference titles and finished his career ranked in the school's top 10 in assists, three-point field goals and steals. Haase started 99 of 101 games at Kansas and scored 1,264 points, averaging 12.5 per game and reaching double figures 74 times. While at Kansas, Haase was a candidate for the Naismith and Wooden Awards.

As a senior in 1996-97, Haase started alongside Jacque Vaughn, Scot Pollard, Paul Pierce and Raef LaFrentz as Kansas finished with a 34-2 record while averaging 12.0 points per game despite playing with a broken wrist. As a sophomore in 1994-95, Haase averaged 15.0 points and was named the Big Eight Conference Newcomer of the Year and also tabbed a second-team all-conference selection.

Haase was a first-team GTE Academic All-American as a senior, a second-team Academic All-American as a junior and a three-time academic all-conference pick. The Jayhawks' Male Scholar-Athlete of the Year in 1997, Haase later earned a master's degree in business at Kansas in 2000.

Haase started 23 games in 1992-93 as a freshman at California, teaming with Jason Kidd in the backcourt.

In 2017, Haase joined the National Advisory Board of the Positive Coaching Alliance, the organization that uses the power of positive reinforcement to pursue winning and the more important goal of teaching life lessons through sports.

Haase, 42, and his wife, the former Mindy Meidinger, have three children: Gavin (11), Garrett (7) and Gabrielle (4).



0 • F • KEZIE OKPALA • FR • 6-8 • 195 • LOS ANGELES, CALIF. • ESPERANZA HS • UNDECLARED



CAREER HIGHS

Points	.21, at Washington State (1/11/18)
Rebounds	4, vs. UCLA (1/4/18)
Assists	3, vs. California (12/30/17)
Steals	3, vs. USC (1/7/18)
Minutes	37, vs. California (12/30/17)

SEASON HIGHS

Points	.21, at Washington State (1/11/18)
Rebounds	4, vs. UCLA (1/4/18)
Assists	3, vs. California (12/30/17)
Steals	3, vs. USC (1/7/18)
Minutes	37, vs. California (12/30/17)

Category

Double-doubles

Double-figure pts.

Double-figure reb.

20-point games

30-point games

2017-18 (Career)

4 (4)

0 (0)

1(1)

0(0)

Arizona St.

2017-18 GAME-BY-GAME

Opponent	Min.	FG	3F6	FT	0	D	R	PF	A	TO	В	S	Pts
Cal Poly				DNP									
Pacific				DNP									
EWU				DNP									
Northeastern				DNP									
N. Carolina				DNP									
Florida				DNP									
Ohio St.				DNP									
Portland St.				DNP									
Montana				DNP									
Long Beach St				DNP									
Denver				DNP									
San Francisco				DNP									
Kansas	28	2-8	1-2	1-2	0	2	2	3	0	0	1	2	6
California*	37	3-9	0-1	5-12	1	2	3	2	3	2	1	1	11
UCLA*	34	5-16	0-2	3-6	2	2	4	5	1	0	0	0	13
USC*	25	5-11	0-2	1-2	1	2	3	4	0	0	0	3	11
Wash. St.	29	6-11	1-2	8-9	1	2	3	3	0	3	0	0	21
Washington													
Arizona St.													
Arizona													
USC													
UCLA													
Oregon St.													
Oregon													
Utah													
Colorado													
Washington													
Wash. St.													
Arizona													

- Made collegiate debut five games ago, has started three games
- Is averaging 30.6 minutes and 12.4 points in his five games
- Season-best 21 points in 29 min. last time out at Washington St.
- Played most minutes on roster (37) against Cal, posting 11 pts.
- Made collegiate debut vs. Kansas with six points in 28 minutes
- · 2017 graduate of Esperanza High School in Anaheim
- Ranked No. 27 by Scout, No. 30 by Rivals and No. 42 by ESPN
- · Orange County Register Boys Basketball Player of the Year
- Ball Is Life All-American
- · Ranked as the top small forward in the state of California
- · Guided Esperanza HS to its first CIF State Division II championship in school history
- · Set Esperanza High School's single-season record for scoring average
- Averaged 30 points, 11 rebounds and two blocks per game as a senior in 2017
- · Posted 974 points during his senior campaign, one of the highest totals in Orange County history
- · Established a school single-game record 46 pts (breaking own record) in a win over Crossroads
- Two-time Crestview League Player of the Year (junior and senior season)
- · Averaged 23 pts. per game as a junior guiding Esperanza to its first conference title in four years
- Growth spurt transformed the 5-10 freshman in 2014 to a 6-8 senior in 2016

CAREER STATISTICS

Year	G-Gs	Min	Fg-Fga	Pct	3р-3ра	Pct	Ft-Fta	Pct	Reb	Avg	Pf	Ast	То	Blk	St	Тр	Avg
2017-18	5-3	153	21-55	.382	2-9	.222	18-31	.581	15	3.0	17	4	5	2	6	62	12.4

1 • G • DAEJON DAVIS • FR • 6-3 • 175 • SEATTLE, WASH. • GARFIELD HS • UNDECLARED

Category

Double-doubles

20-point games

30-point games

Double-figure pts.

Double-figure asts.



CAREER HIGHS

Points	22, vs. UCLA (1/4/18)
Rebounds	.8, vs. North Carolina (11/20/17)
Assists	7, 2x, last vs. UCLA (1/4/18)
Steals	5, Denver (12/15/17)
Minutes	45, vs. UCLA (1/4/18)

SEASON HIGHS

Points	22, vs. UCLA (1/4/18)
Rebounds	8, vs. North Carolina (11/20/17)
Assists	7, 2x, last vs. UCLA (1/4/18)
Steals	5, Denver (12/15/17)
Minutes	45, vs. UCLA (1/4/18)

2017-18 (Career)

0(0)

7 (7)

0 (0)

2 (2)

0 (0)

- · Has started all 15 games he has played in
- Hit 50-foot buzzer-beater to give Stanford the win over USC
- Averaging 11.3 points in his last 10 contests after averaging 7.0 ppg in his first five career games
- · Has totaled 20 assists in the last four games
- Posted career-highs in points (22) and assists (7) in a career-long 45 minutes in the win over UCLA
- 20 points, five rebounds, five assists and five steals vs. Denver
- 37 points, 10 rebounds, 9 assists and 5 steals in two-game span against Montana and Denver
- Finished with 17 points in 38 minutes against Montana
- · Served as the starting point guard in his collegiate debut against Pacific. Missed season opener
- Posted 15 points in 26 minutes against Ohio State in the PK80
- . Consensus top-50 prospect in 2017 class, ranked 39th by Scout, 58th by ESPN and 47th by Rivals
- Consensus top-15 national prospect at his position
- Selected to the 2015-16 USA Basketball Men's Junior National Team
- One of 18 finalists for the 2016 USA Basketball men's Under-17 World Championship Team
- Led the Garfield HS to Washington's Class 3A state championship game as a senior in 2017
- Associated Press Washington All-State selection

CAREER STATISTICS

Year	G-Gs	Min	Fg-Fga	Pct	3р-3ра	Pct	Ft-Fta	Pct	Reb	Avg	Pf	Ast	То	Blk	St	Тр	Avg
2017-18	15-15	433	52-98	.531	10-23	.435	34-54	.630	58	3.9	39	65	67	4	11	148	9.9

Opponent	Min.	FG	3FG	FT	0	D	R	PF	Α	TO	В	S	Pts
Cal Poly				DNP									
Pacific*	26	1-2	0-0	2-2	0	1	1	4	5	3	0	2	4
EWU*	32	0-5	0-0	2-4	3	3	6	1	3	4	0	0	2
Northeastern*	27	4-10	0-1	2-4	0	4	4	4	6	5	0	1	10
N. Carolina*	28	3-5	0-0	4-6	0	8	8	3	3	5	0	1	10
Florida*	29	4-5	0-0	1-1	1	2	3	3	7	6	0	0	9
Ohio St.*	26	5-11	0-2	5-10	0	4	4	5	3	3	1	0	15
Portland St.*	32	2-5	1-2	3-6	1	3	4	1	5	11	1	0	8
Montana*	38	5-8	1-3	6-6	1	4	5	1	4	5	0	0	17
Long Beach St.				DNP									
Denver*	37	7-10	3-5	3-5	1	4	5	2	5	4	0	5	20
San Francisco*	15	1-3	0-1	0-0	0	2	2	4	2	8	0	0	2
Kansas*	20	1-6	0-0	0-0	3	1	4	1	2	4	0	0	2
California*	24	1-1	1-1	0-0	0	0	0	3	3	2	0	0	3
UCLA*	45	8-11	1-2	5-8	1	4	5	3	7	2	1	0	22
USC*	37	4-9	1-3	0-0	0	5	5	0	6	5	1	2	9
Wash. St.*	17	6-7	2-3	1-2	0	2	2	4	4	0	0	0	15
Washington													
Arizona St.													
Arizona													
USC													
UCLA													
Oregon St.													
Oregon													
Utah													
Colorado													
Washington													
Wash. St.													
Arizona													
Arizona St.													

2 • G • ROBERT CARTWRIGHT • JR • 6-2 • 180 • PASADENA, CALIF. • FLINTRIDGE PREPARATORY • SCIENCE, TECHNOLOGY & SOCIETY

Category


Double-doubles

20-point games

30-point games

Double-figure pts.

Double-figure asts.



CAREER HIGHS

Points	21, vs. Washington State (1/12/17)
Rebounds	6, vs. Kansas (12/21/17)
Assists	9, at UCLA (1/8/17)
Steals	3, 3x, last vs. Florida (11/23/17)
Minutes	40, at Long Beach State (12/3/17)

SEASON HIGHS

Points	19, vs. Portland St. (11/26/17)
Rebounds	6, vs. Kansas (12/21/17)
Assists	6, at Long Beach State (12/3/17)
Steals	
Minutes	.40, at Long Beach State (12/3/17)

2017-18 (Career)

5 (14)

0 (0)

0(1)

0 (0)

2017-18 GAME-BY-GAME

Opponent	Min.	FG	3FG	FT	0	D	R	PF	A	TO	В	S	Pts
Cal Poly*	32	4-9	2-4	0-0	0	2	2	0	4	3	0	1	10
Pacific	23	2-5	1-3	4-4	0	0	0	3	5	1	0	1	9
EWU	20	4-8	1-3	3-6	0	2	2	3	1	0	0	1	12
Northeastern	28	2-7	0-3	0-0	0	4	4	2	4	1	0	2	4
N. Carolina	26	0-5	0-1	2-4	0	4	4	1	4	1	0	2	2
Florida	23	6-10	2-4	3-3	0	2	2	2	4	2	0	3	17
Ohio St.	24	3-10	2-7	0-0	0	1	1	2	1	1	0	0	8
Portland St.	25	7-10	3-4	2-2	0	0	0	4	2	2	1	1	19
Montana*	33	3-7	1-2	4-4	1	1	2	0	5	1	0	1	11
Long Beach St.*	40	3-10	0-3	0-0	0	2	2	2	6	4	0	0	6
Denver*	24	1-6	1-5	0-0	0	5	5	1	5	0	0	0	3
San Francisco*	36	0-5	0-4	3-4	1	3	4	2	4	2	0	0	3
Kansas*	33	3-7	1-3	0-0	3	3	6	2	4	5	0	1	7
California	17	1-3	1-2	1-2	0	1	1	0	3	1	0	0	4
UCLA				DNP									
USC				DNP									
Wash. St.	8	0-0	0-0	0-0	0	1	1	1	3	0	0	0	0
Washington													
Arizona St.													
Arizona													
USC													
UCLA													
Oregon St.													
Oregon													
Utah													
Colorado													
Washington													
Wash. St.													
Arizona													

- Has played 15 games with six starts
- Fifth in the Pac-12 in assist/turnover ratio (2.3)
- 7.7 scoring average in 2017-18 is highest in his three seasons
- Averaging 26.1 minutes per game this season
- Played a career-long 40 minutes at Long Beach State
- · Season-high 19 points in 25 minutes vs. Portland State
- Played in all 31 games with 12 starts last season
- Averaged 24.7 minutes, played 20+ minutes in 26 contests
- · Finished last season ranked seventh in the conference in assists (4.2) in conference play
- Ranked fourth in Pac-12 in assist/turnover ratio (2.6) in conference play and sixth overall (2.3)
- · Career-high 21 points to go along with seven assists against Washington State last year
- · Career-highs in assists (9) and rebounds (5) to along with 18 points at UCLA last season
- Entered 2015-16 season as the starting point guard before he suffered a compound fracture
 of his right forearm in preseason practice, which required season-ending surgery

CAREER STATISTICS

Year	G-Gs	Min	Fg-Fga	Pct	3р-3ра	Pct	Ft-Fta	Pct	Reb	Avg	Pf	Ast	То	Blk	St	Тр	Avg
2014-15	36-1	399	23-64	.359	12-36	.333	11-17	.647	34	0.9	38	24	13	1	9	69	1.9
2015-16	-	-	-	-	-	-	-	-	-	-	-	-	-	-	-	-	
2016-17	31-12	765	74-209	.354	28-104	.269	32-42	.762	56	1.8	50	110	48	1	30	208	6.7
2017-18	15-6	392	39-102	.382	15-48	.313	22-29	.759	36	2.4	25	55	24	1	13	115	7.7
Totals	82-19	1556	136-375	.363	55-188	.293	65-88	.739	126	1.5	113	189	85	3	52	392	4.8

4 • G • ISAAC WHITE • FR • 6-1 • 185 • ADELAIDE, AUSTRALIA • SACRED HEARD COLLEGE HS • UNDECLARED

CAREER HIGHS

Points	20, vs. North Carolina (11/20/17)
Rebounds	5, vs. San Francisco (12/17/17)
Assists3,	vs. Eastern Washington (11/14/17)
Steals	2, vs. Portland St. (11/26/17)
Minutes	.38. at Long Beach State (12/3/17)

SEASON HIGHS

Points	20, vs. North Carolina (11/20/17)
Rebounds	5, vs. San Francisco (12/17/17)
Assists	3, vs. Eastern Washington (11/14/17)
Steals	2, vs. Portland St. (11/26/17)
Minutes	38, at Long Beach State (12/3/17)

Double-figure pts.

Double-figure asts.

20-point games

30-point games

Category 201 Double-doubles

2017-18 (Career)

0(0)

6 (6)

0(0)

1(1)

0 (0)

- Has played in all 17 games with nine starts
- Leads the Cardinal with 31 three pointers
- Posted a career-high 20 points against No. 9 North Carolina
- · Played a career-long 38 minutes at Long Beach State
- Has recorded five three-pointers in a game twice this season
- Connected on a three-pointer in first 11 games and 12 overall
- 17 points in his collegiate debut was most in nearly 40 years
- · One of Australia's top prospects
- Led South Australia to the 2017 national title
- Averaged 20.9 points, while also leading national team in assists, free throws (80)
- Posted a 53.6 shooting percentage from three-point range in high school
- Led South Australia team in scoring each of the his two years at the U20 Junior Championships
- Led U18 Australian team to a 50-3 record
- Named the Premier League's top Under 21 player playing for the Sturt Sabres
- Averaged 15.0 points his first season and nearly 30.0 points last season
- Posted a 65-point performance (10 three-pointers) against West Adelaide

CAREER STATISTICS

Year	G-Gs	Min	Fg-Fga	Pct	3р-3ра	Pct	Ft-Fta	Pct	Reb	Avg	Pf	Ast	То	Blk	St	Тр	Avg
2017-18																	

2017-18 GAME-BY-GAME

Arizona St.

Opponent	Min.	FG	3FG	FT	0	D	R	PF	A	TO	В	S	Pts
Cal Poly*	26	5-9	5-5	2-4	0	2	2	1	1	2	0	0	17
Pacific*	23	2-7	1-6	0-0	0	0	0	1	2	2	0	0	5
EWU*	36	2-10	1-7	0-0	0	2	2	3	3	0	0	0	5
Northeastern*	35	5-7	3-3	4-4	0	4	4	0	1	1	0	0	17
N. Carolina*	34	7-12	3-7	3-4	0	1	1	1	0	2	0	0	20
Florida*	24	1-7	1-5	2-2	0	2	2	0	1	0	0	0	5
Ohio St.*	33	2-8	1-6	4-4	0	1	1	2	0	4	0	0	9
Portland St.*	22	3-8	3-7	2-2	0	4	4	2	1	2	0	2	11
Montana	11	1-6	1-5	1-1	0	1	1	1	0	1	0	0	4
Long Beach St.*	38	6-11	5-10	0-2	0	1	1	1	1	1	0	0	17
Denver	29	6-14	4-12	1-2	0	0	0	3	1	3	0	1	17
San Francisco	28	2-6	0-3	0-0	0	5	5	2	1	2	0	1	4
Kansas	19	1-6	1-5	2-2	0	2	2	0	2	1	0	0	5
California	7	0-2	0-2	0-0	0	1	1	0	0	1	0	0	0
UCLA	16	0-1	0-1	2-4	1	1	2	1	1	0	0	0	2
USC	13	1-2	1-2	0-0	0	2	2	0	1	0	0	0	3
Wash. St.	22	2-8	1-6	0-0	0	0	0	0	0	0	0	0	5
Washington													
Arizona St.													
Arizona													
USC													
UCLA													
Oregon St.													
Oregon													
Utah													
Colorado													
Washington													
Wash. St.													
Arizona													
Arizona St.													
		_											

5 • F • KODYE PUGH • R-FR • 6-8 • 205 • BALTIMORE, MD. • BLAIR ACADEMY (N.J.) • UNDECLARED



CAREER HIGHS

Points	4, San Francisco (12/17/17)
Rebounds	.1, 3x, last vs. Ohio St. (11/24/17)
Assists	3, vs. Ohio St. (11/24/17)
Steals	1, vs. Cal Poly (11/10/17)
Minutes	16, vs. Denver (12/15/17)

SEASON HIGHS

Points	
Rebounds	1, 3x, last vs. Ohio St. (11/24/17)
Assists	3, vs. Ohio St. (11/24/17)
Steals	1, vs. Cal Poly (11/10/17)
Minutes	16, vs. Denver (12/15/17)

2017-18 (Career)

0(0)

0(0)

0 (0)

0(0)

0(0)

Category

Double-doubles

Double-figure pts.

Double-figure reb.

20-point games

30-point games

2017-18 GAME-BY-GAME

Opponent	Min.	FG	3FG	FT	0	D	R	PF	A	ΤO	В	S	Pts
Cal Poly	14	0-1	0-1	2-2	0	1	1	4	0	1	0	1	2
Pacific	2	0-0	0-0	0-0	0	0	0	0	0	0	0	0	0
EWU				DNP									
Northeastern				DNP									
N. Carolina	14	0-4	0-3	0-0	0	0	0	2	2	3	0	0	0
Florida	11	1-1	0-0	1-2	0	1	1	0	0	1	0	0	3
Ohio St.	6	0-1	0-0	0-1	1	0	1	1	3	0	0	0	0
Portland St.				DNP									
Montana				DNP									
Long Beach St				DNP									
Denver*	16	0-4	1-2	0-2	0	0	0	1	0	0	0	0	1
San Francisco	15	2-3	0-1	0-0	0	0	0	1	0	2	0	0	4
Kansas				DNP									
California	2	0-0	0-0	0-0	1	0	1	0	0	0	0	0	0
UCLA	1	0-0	0-0	0-0	0	1	1	0	0	0	0	0	0
USC	2	0-0	0-0	0-0	0	0	0	0	0	1	0	0	0
Wash. St.	2	0-0	0-0	0-1	0	0	0	1	0	1	0	0	0
Washington													
Arizona St.													
Arizona													
USC													
UCLA													
Oregon St.													
Oregon													
Utah													
Colorado													
Washington													
Wash. St.													
Arizona													

- · Made debut in season opener after redshirting last year
- Missed five games with ankle injury suffered in second game. Returned for three games, before re-aggravating injury.
- Returned to action seven games ago, totaling five points in 31 minutes against Denver and San Francisco
- . Three assists in six minutes of action against Ohio State
- · 2016 graduate of Blair Academy in Blairstown, New Jersey
- Member of the Rivals100 team
- Top-100 prospect by both Scout.com and 247Sports.com
- · Ranked No. 11 at his position by 247Sports.com and No. 21 by ESPN.com
- · Averaged 14 points and six rebounds during senior season for the Buccaneers
- 2015-16 All-Mid-Atlantic Prep League
- · Played two seasons at Boys' Latin School of Maryland
- Two-time MVP and two-time all-conference selection at Boys' Latin School of Maryland
- Averaged 20.2 points and 10.1 rebounds with 14 double-doubles as a junior
- Second-team All-USA Maryland Boys Basketball pick and a DMVelite All-Maryland first-team pick his junior season of high school

CAREER STATISTICS

Year	G-Gs	Min	Fg-Fga	Pct	3р-3ра	Pct	Ft-Fta	Pct	Reb	Avg	Pf	Ast	То	Blk	St	Тр	Avg
2017-18	11-1	84	3-14	.214	0-7	.000	4-8	.500	5	0.5	10	5	9	0	1	10	0.9

10 • F • MICHAEL HUMPHREY • SR • 6-9 • 245 • PHOENIX, ARIZ. • SUNNYSLOPE HS • SCIENCE, TECHNOLOGY & SOCIETY



CAREER HIGHS

Points	27, at UCLA (1/8/17)
Rebounds	18, vs. Pacific (11/12/17)
Assists	4, at USC (1/5/17)
Blocks	
Minutes	37, at Washington State (2/18/16)

SEASON HIGHS

Points	26, vs. Pacific (11/12/17)
Rebounds	18, vs. Pacific (11/12/17)
Assists	3, vs. San Francisco (12/17/17)
Blocks	3, vs. UCLA (1/4/18)
Minutes 35, vs.	Eastern Washington (11/14/17)

2017-18 (Career)

4(12)

11 (38)

5 (17)

2(7)

0(0)

Category

Double-doubles

Double-figure pts.

Double-figure reb.

20-point games

30-point games

- · Third-year starting center and first-year team captain
- Leads team and ranks fourth in Pac-12 in rebounding (8.1 rpg)
- · Active career rebounding leader with 596 rebounds
- Active career games leader (107), nine more than Dorian Pickens
- Third in the conference and 48th nationally in def. rebounds (6.5)
- · Second 20-point game of the season with 20 against Kansas
- · Posted 15 points and 13 rebounds in 28 minutes against California
- Four double-doubles on the year and 12 in his career
- Career-high 18 rebounds with season-high 26 points vs. Pacific
- Started 24 games last season, including 16 of the final 17 contests (did not start on Senior Day)
- Started 25 games overall, coming off the bench in five contests in 2016-17
- Ranked 13th in the Pac-12 in rebounding (7.4 rpg) in conference play and 15th overall (6.2 rpg)
- Ranked fifth in the Pac-12 in off. rebs. (2.8 orpg) in conference play and 10th overall (2.2 orpg)
- Career-high 27 points and 14 rebounds in 34 minutes at UCLA last season

CAREER STATISTICS

Year	G-Gs	Min	Fg-Fga	Pct	3р-3ра	Pct	Ft-Fta	Pct	Reb	Avg	Pf	Ast	То	Blk	St	Тр	Avg
2014-15	30-6	338	41-74	.554	0-2	.000	11-22	.500	81	2.7	76	13	15	23	11	93	3.1
2015-16	30-27	726	128-260	.492	9-28	.321	45-70	.643	191	6.4	95	23	45	38	30	310	10.3
2016-17	30-25	721	113-248	.456	6-27	.222	51-70	.729	187	6.2	104	28	48	18	27	283	9.4
2017-18	17-17	458	70-142	.493	15-35	.429	40-50	.800	137	8.1	56	9	29	16	9	195	11.5
Totals	107-75	2243	352-724	.486	30-92	.326	147-212	.693	596	5.6	331	73	137	95	77	881	8.2

2017-18 GAME-BY-GAME

Arizona St.

Opponent	Min.	FG	3FG	FT	0	D	R	PF	A	TO	В	S	Pts
Cal Poly*	28	0-2	0-0	0-0	1	8	9	1	1	1	1	0	0
Pacific*	31	6-12	2-3	12-14	3	15	18	4	0	3	2	0	26
EWU*	35	3-13	0-4	2-3	1	10	11	4	0	1	2	1	8
Northeastern*	31	6-11	2-2	3-3	5	6	11	2	1	1	0	1	17
N. Carolina*	24	3-8	2-2	2-2	1	3	4	3	2	1	0	1	10
Florida*	18	3-4	0-0	4-4	0	1	1	4	0	2	1	0	10
Ohio St.*	31	3-11	1-2	2-2	1	8	9	5	0	1	0	3	9
Portland St.*	20	3-6	0-0	0-0	1	4	5	4	1	4	0	0	6
Montana*	27	3-6	0-0	6-8	3	9	12	2	0	0	1	0	12
Long Beach St.*	22	6-11	1-3	0-0	1	5	6	4	0	1	0	0	13
Denver*	32	3-3	3-3	2-5	1	8	9	3	0	3	1	1	11
San Francisco*	26	3-5	0-1	3-3	2	7	9	3	3	3	2	0	9
Kansas*	31	9-17	2-6	0-0	2	5	7	2	0	2	1	1	20
California*	28	7-10	0-1	1-3	2	11	13	5	0	1	1	0	15
UCLA*	33	5-9	1-3	3-3	2	5	7	5	0	1	3	0	14
USC*	21	7-13	1-4	0-0	1	3	4	1	1	1	0	0	15
Wash. St.*	20	0-1	0-1	0-0	0	2	2	4	0	3	1	1	0
Washington													
Arizona St.													
Arizona													
USC													
UCLA													
Oregon St.													
Oregon													
Utah													
Colorado													
Washington													
Wash. St.													
Arizona													_
Arizona St.													_
											_		

11 • G • DORIAN PICKENS• SR • 6-5 • 215 • PHOENIX, ARIZ. • PINNACLE HS • COMMUNICATION



CAREER HIGHS

Points	28, at Washington State (1/11/18)
Rebounds	10, 2x, last vs. UCLA (1/4/18)
Assists	8, vs. Charleston So. (11/15/15)
Steals	. 4, 3x, last vs. Oregon State (2/22/17)
Minutes	

SEASON HIGHS

Points	28, at Washington State (1/11/18)
Rebounds	10, vs. UCLA (1/4/18)
Assists	4, vs. Pacific (11/12/17)
Steals	2, vs. UCLA (1/4/18)
Minutes	28, at Washington State (1/11/18)

2017-18 (Career)

1(2)

1(2)

2 (10)

0(0)

5 (45)

Category

Double-doubles

Double-figure pts.

Double-figure reb.

20-point games

30-point games

- · Second-year starting forward and first-year team captain
- Missed 11 games with a left foot injury, returned four games ago
- Leads team and is seventh in the Pac-12 in scoring (17.3 ppg) during conference games. Leads league in threes (3.8 per game)
- Coming off a career-best 28-point performance, matching career-high for threes in a game with seven (7-10) in win at WSU
- 26 points (six threes), career-high 11 rebounds, career-long 44 minutes in win over UCLA
- · Had streak of 63 consecutive games played snapped vs. Eastern Washington earlier this year
- Named to 2017 NABC Honors Court, recognizing juniors & seniors with at least 3.2 GPA
- Only player to start all 31 games last season
- · Registered at least one three in all but four games, with multiple threes in 19 contests last year
- · Led the team in minutes played with 29.9 mpg, ranked second in scoring with 12.6 ppg
- Ranked ninth in Pac-12 in threes made in conference play with 39 and 11th overall with 67
- · Currently owns more than 150 pairs of shoes

CAREER STATISTICS

G-Gs	Min	Fg-Fga	Pct	3р-3ра	Pct	Ft-Fta	Pct	Reb	Avg	Pf	Ast	То	Blk	St	Тр	Avg
31-1	267	17-48	.354	9-25	.360	18-26	.692	31	1.0	20	17	14	1	6	61	2.0
30-19	880	117-280	.418	52-144	.361	84-114	.737	109	3.6	65	56	33	4	31	370	12.3
31-31	927	123-287	.429	67-169	.396	79-107	.738	109	3.5	57	38	43	3	32	392	12.6
6-6	201	28-70	.400	17-45	.378	17-23	.739	27	4.5	9	14	14	1	6	90	15.0
98-57	2275	285-685	.416	145-383	.379	198-270	.733	276	2.8	151	125	104	9	75	913	9.3
	31-1 30-19 31-31 6-6	31-1 267 30-19 880 31-31 927 6-6 201	31-1 267 17-48 30-19 880 117-280 31-31 927 123-287 6-6 201 28-70	31-1 267 17-48 .354 30-19 880 117-280 .418 31-31 927 123-287 .429 6-6 201 28-70 .400	31-1 267 17-48 .354 9-25 30-19 880 117-280 .418 52-144 31-31 927 123-287 .429 67-169 6-6 201 28-70 .400 17-45	31-1 267 17-48 .354 9-25 .360 30-19 880 117-280 .418 52-144 .361 31-31 927 123-287 .429 67-169 .396 6-6 201 28-70 .400 17-45 .378	31-1 267 17-48 .354 9-25 .360 18-26 30-19 880 117-280 .418 52-144 .361 84-114 31-31 927 123-287 .429 67-169 .396 79-107 6-6 201 28-70 .400 17-45 .378 17-23	31-1 267 17-48 .354 9-25 .360 18-26 .692 30-19 880 117-280 .418 52-144 .361 84-114 .737 31-31 927 123-287 .429 67-169 .396 79-107 .738 6-6 201 28-70 .400 17-45 .378 17-23 .739	31-1 267 17-48 .354 9-25 .360 18-26 .692 31 30-19 880 117-280 .418 52-144 .361 84-114 .737 109 31-31 927 123-287 .429 67-169 .396 79-107 .738 109 6-6 201 28-70 .400 17-45 .378 17-23 .739 27	31-1 267 17-48 .354 9-25 .360 18-26 .692 31 1.0 30-19 880 117-280 .418 52-144 .361 84-114 .737 109 3.6 31-31 927 123-287 .429 67-169 .396 79-107 .738 109 3.5 6-6 201 28-70 .400 17-45 .378 17-23 .739 27 4.5	31-1 267 17-48 .354 9-25 .360 18-26 .692 31 1.0 20 30-19 880 117-280 .418 52-144 .361 84-114 .737 109 3.6 65 31-31 927 123-287 .429 67-169 .396 79-107 .738 109 3.5 57 6-6 201 28-70 .400 17-45 .378 17-23 .739 27 4.5 9	31-1 267 17-48 .354 9-25 .360 18-26 .692 31 1.0 20 17 30-19 880 117-280 .418 52-144 .361 84-114 .737 109 3.6 65 56 31-31 927 123-287 .429 67-169 .396 79-107 .738 109 3.5 57 38 6-6 201 28-70 .400 17-45 .378 17-23 .739 27 4.5 9 14	31-1 267 17-48 .354 9-25 .360 18-26 .692 31 1.0 20 17 14 30-19 880 117-280 .418 52-144 .361 84-114 .737 109 3.6 65 56 33 31-31 927 123-287 .429 67-169 .396 79-107 .738 109 3.5 57 38 43 6-6 201 28-70 .400 17-45 .378 17-23 .739 27 4.5 9 14 14	31-1 267 17-48 .354 9-25 .360 18-26 .692 31 1.0 20 17 14 1 30-19 880 117-280 .418 52-144 .361 84-114 .737 109 3.6 65 56 33 4 31-31 927 123-287 .429 67-169 .396 79-107 .738 109 3.5 57 38 43 3 6-6 201 28-70 .400 17-45 .378 17-23 .739 27 4.5 9 14 14 1	31-1 267 17-48 .354 9-25 .360 18-26 .692 31 1.0 20 17 14 1 6 30-19 880 117-280 .418 52-144 .361 84-114 .737 109 3.6 65 56 33 4 31 31-31 927 123-287 .429 67-169 .396 79-107 .738 109 3.5 57 38 43 3 32 6-6 201 28-70 .400 17-45 .378 17-23 .739 27 4.5 9 14 14 1 6	31-1 267 17-48 .354 9-25 .360 18-26 .692 31 1.0 20 17 14 1 6 61 30-19 880 117-280 .418 52-144 .361 84-114 .737 109 3.6 65 56 33 4 31 370 31-31 927 123-287 .429 67-169 .396 79-107 .738 109 3.5 57 38 43 3 32 392 6-6 201 28-70 .400 17-45 .378 17-23 .739 27 4.5 9 14 14 1 6 90

2017-18 GAME-BY-GAME

Opponent	Min.	FG	3FG	FT	0	D	R	PF	A	TO	В	S	Pts
Cal Poly*	28	3-9	0-5	4-5	0	3	3	1	1	1	0	1	10
Pacific*	31	3-10	2-8	3-3	1	5	6	2	4	3	0	1	11
EWU				DNP									
Northeastern				DNP									
N. Carolina				DNP									
Florida				DNP									
Ohio St.				DNP									
Portland St.				DNP									
Montana				DNP									
Long Beach St				DNP									
Denver				DNP									
San Francisco				DNP									
Kansas				DNP									
California*	31	3-11	2-6	5-6	1	1	2	3	2	2	1	1	13
UCLA*	44	8-18	6-11	4-5	0	10	10	1	2	3	0	2	26
USC*	32	1-8	0-5	0-2	1	4	5	1	3	2	0	0	2
Wash. St.*	35	10-14	7-10	1-2	0	1	1	1	2	3	0	1	28
Washington													
Arizona St.													
Arizona													
USC													
UCLA													
Oregon St.													
Oregon													
Utah													
Colorado													
Washington													
Wash. St.													
Arizona													
Arizona St.													

13 • F • OSCAR DA SILVA • FR • 6-9 • 210 • MUNICH, GERMANY • LUDWIG GYMNASIUM • UNDECLARED

Category 201 Double-doubles

Double-figure pts.

Double-figure reb.

20-point games

30-point games

CAREER HIGHS

Points	14, vs. Ohio St. (11/24/17)
Rebounds 17, vs.	Eastern Washington (11/14/17)
Assists	6, vs. UCLA (1/4/18)
Blocks 2, 3x, la	st vs. North Carolina (11/20/17)
Minutes 38 vs.	Eastern Washington (11/14/17)

SEASON HIGHS

Points	14, vs. Ohio State (11/24/17)
Rebounds	17, vs. Eastern Washington (11/14/17)
Assists	6, vs. UCLA (1/4/18)
Blocks	2, 4x, last vs. USC (1/7/18)
Minutes	. 38 vs. Eastern Washington (11/14/17)

2017-18 (Career)

1(1)

2 (2)

1(1)

0(0)

0(0)

- · Has played in all 17 games with 11 starts on the year
- Has averaged 27.0 minutes per game, played more than 30 minutes each of the last three games
- Leads team with 17 blocks, posted four in the last three games
- Recorded first career double-double with 12 points and 17 rebounds against Eastern Washington
- · Season-high six assists for UCLA
- Season-best 14 points against Ohio State in the PK80
- · Speaks six languages fluently
- Native of Munich, regarded as one of Germany's top prospects
- Played for Germany's Under 19 National Team that competed in the 2017 FIBA U19 World Cup in Cairo, Egypt, leading Germany to fifth place in the tournament
- Started all seven games for Germany in the tournament and averaged 10.3 points, 4.0 rebounds, 1.7 steals and 1.4 blocks in 25.7 minutes per game
- Competed for Germany in the Under 18 European Championship in 2016, leading Germany to a fourth-place finish with an average of 9.5 points and 6.0 rebounds per game
- Also played for Germany's Under 18 National Team in the prestigious Albert Schweitzer Tournament in April of 2016, averaging 7.0 points, 5.4 rebounds and 1.7 blocks.

CAREER STATISTICS

Year	G-Gs	Min	Fg-Fga	Pct	3р-3ра	Pct	Ft-Fta	Pct	Reb	Avg	Pf	Ast	То	Blk	St	Тр	Avg
2017-18	17-11	459	35-72	.486	11-22	.500	15-21	.714	92	5.4	45	26	30	17	11	96	5.6

Opponent	Min.	FG	3FG	FT	0	D	R	PF	Α	ΤO	В	S	Pts
Cal Poly	21	3-4	1-1	0-0	2	2	4	0	1	4	2	2	7
Pacific .	21	1-3	0-0	5-6	3	3	6	3	0	0	2	1	7
EWU*	38	5-9	0-0	2-2	6	11	17	5	0	2	0	1	12
Northeastern*	26	2-5	1-2	0-0	2	2	4	3	0	0	1	0	5
N. Carolina*	21	2-4	1-2	0-0	0	2	2	5	1	4	2	0	5
Florida*	28	2-5	1-3	2-2	1	4	5	4	1	2	1	1	7
Ohio St.*	37	5-7	2-2	2-2	2	1	3	3	2	1	1	2	14
Portland St.*	33	2-5	0-0	0-1	2	6	8	5	1	3	1	0	4
Montana*	20	0-3	0-0	0-0	1	1	2	2	1	4	0	0	0
Long Beach St.*	29	1-1	0-0	0-1	2	3	5	1	1	4	0	2	2
Denver	22	1-2	1-1	0-0	3	3	6	2	2	1	1	1	3
San Francisco*	29	2-4	1-2	2-2	2	4	6	2	1	1	1	0	7
Kansas*	23	0-3	0-0	1-2	1	6	7	2	2	0	1	1	1
California	14	1-3	1-3	1-2	0	2	2	2	4	1	0	0	4
UCLA	36	4-5	0-1	0-0	0	5	5	2	6	2	1	0	8
USC	30	2-4	2-3	0-0	0	4	4	2	2	1	2	0	6
Wash. St.*	31	2-5	0-2	0-0	1	5	6	2	1	0	1	0	4
Washington													
Arizona St.													
Arizona													
USC													
UCLA													
Oregon St.													
Oregon													
Utah													
Colorado													
Washington													
Wash. St.													
Arizona													
Arizona St.													

14 • F • MARCUS SHEFFIELD • JR • 6-5 • 180 • ALPHARETTA, GA. • CHATTAHOOCHEE HS • COMPUTER SCIENCE



CAREER HIGHS

SEASON HIGHS

Points	-
Rebounds	
Assists	-
Steals	-
Minutes	_

Double-doubles
Double-figure pts.

Double-figure reb.

20-point games

30-point games

Category 2017-18 (Career)

0 (12)

0 (0)

0 (1)

0(1)

• Redshirting the 2017-18 season

- Played in all 31 games with five starts last season
- Averaged 18.9 minutes, played 20+ min.in 14 contests last year
- Career-high 35 points (tied for 19th-most in a game in school history) in a career-long 32 min. in the Pac-12 opener vs. ASU
- Averaged 6.7 ppg, recording double figures in six games
- Led team with 19 points (8-of-9 FT) off the bench in first meeting with Colorado
- · Matched his career-high with six rebounds at home against Washington State
- · Poured in 17 points against Cal State Northridge
- Career-best three steals on three occasions, against Arizona State (at ASU and in the Pac-12 Tournament) and Colorado State
- Played at least 20 minutes in nine of his final 14 games last season
- First Team All-State selection in Georgia as a senior, averaging 28.0 ppg
- Father, Marcus, played basketball at Morgan State and in Puerto Rico

CAREER STATISTICS

Year	G-Gs	Min	Fg-Fga	Pct	3р-3ра	Pct	Ft-Fta	Pct	Reb	Avg	Pf	Ast	То	Blk	St	Тр	Avg
2015-16	28-4	467	56-144	.389	17-45	.378	40-57	.702	63	2.3	40	28	32	2	13	169	6.0
2016-17	31-5	587	66-182	.363	23-71	.324	52-64	.813	48	1.5	39	48	38	2	26	207	6.7
2017-18	0-0	000	0-0	.000	0-0	.000	0-0	.000	0	0.0	0	0	0	0	0	0	0.0
Totals	58-9	1033	119-318	.374	38-112	.339	92-121	.760	109	1.9	79	72	70	4	36	368	6.3

2017-18 GAME-BY-GAME

Cal Poly DNP Pacific DNP EWU DNP Northeastern DNP N. Carolina DNP Florida DNP Ohio St. DNP Portland St. DNP Montana DNP Long Beach St. DNP California DNP California DNP UCLA DNP USC DNP Wash. St. DNP Washington Arizona St. Arizona Utah Colorado Washington Wash. St. Arizona Arizona Arizona St. Arizona Arizona St. Arizona Arizona St. Arizona Arizona St. Arizona	Opponent	Min. FG	3FG FT	0 D	R	PF	A	TO	B S	Pts
EWU DNP Northeastern DNP N. Carolina DNP Florida DNP Ohio St. DNP Portland St. DNP Montana DNP Long Beach St. DNP Denver DNP San Francisco DNP Kansas DNP California DNP UCLA DNP USC DNP Wash. St. DNP Washington Arizona St. Arizona USC UCLA Oregon Utah Colorado Washington Wash. St. Arizona										
Northeastern DNP N. Carolina DNP Florida DNP Glio St. DNP Portland St. DNP Montana DNP Long Beach St. DNP Denver DNP San Francisco DNP Kansas DNP California DNP UCLA DNP USC DNP Wash. St. DNP Washington Arizona St. Arizona USC UCLA Oregon Utah Colorado Washington Wash. St. Arizona	Pacific		DNP							
N. Carolina DNP Florida DNP Ohio St. DNP Portland St. DNP Montana DNP Long Beach St. DNP Denver DNP San Francisco DNP Kansas DNP California DNP UCLA DNP USC DNP Wash. St. DNP Washington Arizona St. Arizona USC UCLA Oregon St. Oregon Utah Colorado Washington Wash. St. Arizona	EWU		DNP							
Florida DNP Ohio St. DNP Portland St. DNP Montana DNP Long Beach St. DNP Denver DNP San Francisco DNP Kansas DNP California DNP UCLA DNP USC DNP Wash. St. DNP Washington Arizona St. Arizona USC UCLA Oregon St. Oregon Utah Colorado Washington Wash. St. Arizona	Northeastern		DNP							
Ohio St. DNP Portland St. DNP Montana DNP Long Beach St. DNP Denver DNP San Francisco DNP Kansas DNP California DNP UCLA DNP USC DNP Wash. St. DNP Washington Arizona St. Arizona USC UCLA Oregon St. Oregon Utah Colorado Washington Wash. St. Arizona	N. Carolina		DNP							
Portland St. DNP Montana DNP Long Beach St. DNP Denver DNP San Francisco DNP Kansas DNP California DNP UCLA DNP USC DNP Wash. St. DNP Washington Arizona St. Arizona USC UCLA Oregon St. Oregon Utah Colorado Washington Wash. St. Arizona	Florida		DNP							
Montana DNP Long Beach St. DNP Denver DNP San Francisco DNP Kansas DNP California DNP UCLA DNP USC DNP Wash. St. DNP Washington Arizona St. Arizona USC UCLA Oregon St. Oregon Utah Colorado Washington Wash. St. Arizona	Ohio St.		DNP							
Long Beach St. DNP Denver DNP San Francisco DNP Kansas DNP California DNP UCLA DNP USC DNP Wash. St. DNP Washington Arizona St. Arizona USC UCLA Oregon St. Oregon Utah Colorado Washington Wash. St. Arizona	Portland St.		DNP							
Denver DNP San Francisco DNP Kansas DNP California DNP UCLA DNP USC DNP Wash. St. DNP Washington Arizona St. Arizona USC UCLA Oregon St. Oregon Utah Colorado Washington Wash. St. Arizona	Montana		DNP							
San Francisco San Francisco MP Kansas DNP California DNP UCLA DNP USC DNP Wash. St. DNP Washington Arizona St. Arizona USC UCLA Oregon St. Oregon Utah Colorado Washington Wash. St. Arizona	Long Beach St.		DNP							
Kansas DNP California DNP UCLA DNP USC DNP Wash. St. DNP Washington Arizona St. Arizona USC UCLA Oregon St. Oregon Utah Colorado Washington Wash. St. Arizona	Denver		DNP							
California DNP UCLA DNP USC DNP Wash. St. DNP Washington Arizona St. Arizona USC UCLA Oregon St. Oregon Utah Colorado Washington Wash. St. Arizona	San Francisco		DNP							
UCLA DNP USC DNP Wash. St. DNP Washington Arizona St. Arizona USC UCLA Oregon St. Oregon Utah Colorado Washington Wash. St. Arizona	Kansas		DNP							
USC DNP Wash. St. DNP Washington Arizona St. Arizona USC UCLA Oregon St. Oregon Utah Colorado Washington Wash. St. Arizona	California		DNP							
Wash. St. DNP Washington Arizona St. Arizona USC UCLA Oregon St. Oregon Utah Colorado Washington Wash. St. Arizona	UCLA		DNP							
Washington Arizona St. Arizona USC UCLA Oregon St. Oregon Utah Colorado Washington Wash. St. Arizona	USC		DNP							
Arizona St. Arizona USC UCLA Oregon St. Oregon Utah Colorado Washington Wash. St. Arizona	Wash. St.		DNP							
Arizona USC UCLA Oregon St. Oregon Utah Colorado Washington Wash. St. Arizona	Washington									
USC UCLA Oregon St. Oregon Utah Colorado Washington Wash. St. Arizona	Arizona St.									
UCLA Oregon St. Oregon Utah Colorado Washington Wash. St. Arizona	Arizona									
Oregon St. Oregon Utah Colorado Washington Wash. St. Arizona	USC									
Oregon Utah Colorado Washington Wash. St. Arizona	UCLA									
Utah Colorado Washington Wash. St. Arizona	Oregon St.									
Colorado Washington Wash. St. Arizona	Oregon									
Washington Wash. St. Arizona	Utah									
Wash. St. Arizona	Colorado									
Arizona	Washington									
	Wash. St.									
Arizona St.	Arizona									
	Arizona St.									

20 • C • JOSH SHARMA • JR • 7-0 • 220 • LEXINGTON, MASS. • NORTHFIELD MT. HERMON HS • SCIENCE, TECHNOLOGY & SOCIETY

Category

Double-doubles

Double-figure pts.

Double-figure reb.

20-point games

30-point games



CAREER HIGHS

Points	15, vs. CSUN (11/15/16)
Rebounds	7, 4x, last vs. California (12-30-17)
Assists	1, 4x, last vs. Cal Poly (11/10/17)
Blocks	4, 2x, last vs. Montana (11/29/17)
Minutes	26 at USC (1/5/17)

SEASON HIGHS

Points	13, vs. San Francisco (12/17/17)
Rebounds	. 7, 2x, last vs. California (12-30-17)
Assists	1, vs. Cal Poly (11/10/17)
Blocks	4, vs. Montana (11/29/17)
Minutes	20, vs. Florida (11/23/17)

2017-18 (Career)

0(0)

1(2)

0 (0)

0 (0)

0 (0)

• Has played in every game, season-long 20 minutes vs. Florida

- Owns 16 blocks on the season
- Season-high 13 points, shooting 5-of-6 from the floor overall and 2-of-3 from three, to go along with five rebounds in 16 minutes against San Francisco
- Nine points and six rebounds against Florida in the PK80
- Matched career-highs in blocks (4) and rebounds (7) vs. Montana
- Has posted 11 blocks over the last nine games
- Saw action in all 31 games last season, averaged 13.4 minutes per contest in 2016-17
- Recorded a team-best 34 blocks on the year, including 21 blocks in Pac-12 play
- Ranked eighth in the Pac-12 in blocks (1.2 bpg) in conference action and 13th overall (1.1 bpg)
- Recorded multiple blocks in 11 games last year
- · Posted career-high 15 points to go along with five rebs in 19 minutes against Cal State Northridge
- Grabbed at least five rebounds in nine games last season

CAREER STATISTICS

Year	G-Gs	Min	Fg-Fga	Pct	3р-3ра	Pct	Ft-Fta	Pct	Reb	Avg	Pf	Ast	То	Blk	St	Тр	Avg
2015-16	26-0	205	22-46	.478	1-6	.167	5-13	.385	40	1.5	43	3	6	23	5	50	1.9
2016-17	31-0	416	41-105	.390	6-22	.273	13-29	.448	89	2.9	80	4	22	34	8	101	3.3
2017-18	17-0	191	26-49	.531	4-11	.364	14-24	.583	55	3.2	34	2	15	16	6	70	4.1
Totals	74-0	812	89-200	.445	11-39	.282	32-66	.485	184	2.5	157	6	43	73	19	221	3.0

Opponent	Min.	FG	3FG	FT	0	D	R	PF	Α	TO	В	S	Pts
Cal Poly	10	1-2	0-1	2-2	0	2	2	2	1	1	1	0	4
Pacific	9	2-4	0-2	0-0	0	1	1	3	0	1	0	0	4
EWU	7	1-3	0-0	0-2	0	0	0	0	0	1	0	0	2
Northeastern*	11	2-2	0-0	0-0	1	2	3	0	0	1	1	0	4
N. Carolina	13	1-4	0-1	2-2	1	1	2	0	0	0	2	0	4
Florida	20	3-5	2-2	1-4	1	5	6	4	0	0	0	0	9
Ohio St.	9	0-0	0-0	2-2	1	2	3	2	0	0	2	0	2
Portland St.	15	1-1	0-0	0-0	1	3	4	5	0	2	2	0	2
Montana	13	1-2	0-0	4-6	2	5	7	2	0	2	4	2	6
Long Beach St.	18	2-4	0-0	0-0	2	4	6	2	1	2	1	2	4
Denver	8	0-1	0-0	0-0	0	1	1	1	0	1	1	0	0
San Francisco	16	5-6	2-3	1-1	1	4	5	4	0	1	0	1	13
Kansas	7	0-2	0-1	1-2	2	1	3	0	0	0	0	0	1
California	11	4-7	0-0	1-2	5	2	7	4	0	0	1	1	9
UCLA	16	2-4	0-0	0-1	2	1	3	4	0	2	1	0	4
USC	5	1-2	0-1	0-0	1	0	1	0	0	0	0	0	2
Wash. St.	3	0-0	0-0	0-0	0	1	1	1	0	1	0	0	0
Washington													
Arizona St.													
Arizona													
USC													
UCLA													
Oregon St.													
Oregon													
Utah													
Colorado													
Washington													_
Wash. St.													
Arizona													
Arizona St.													

22 • F • REID TRAVIS • JR • 6-8 • 245 • MINNEAPOLIS, MINN. • DeLASALLE HS • SCIENCE, TECHNOLOGY, AND SOCIETY



CAREER HIGHS

Points	29, 3x, last vs. USC (1/7/18)
Rebounds.	17, vs. Harvard (11/11/16)
Assists	4, 2x, last vs. Cal Poly (11/10/17)
Steals 3	3, 2x, last vs. North Carolina (11/20/17)
Minutes	

SEASON HIGHS

Points	29, 2x, last vs. USC (1/7/18)
Rebounds	14, vs. Portland St. (11/26/17)
Assists	4, vs. Cal Poly (11/10/17)
Steals 3, 2x, la	st vs. North Carolina (11/20/17)
Minutes	40, vs. Northeastern (11/17/17)

Double-doubles Double-figure pts.

Double-figure reb.

20-point games

30-point games

Category 2017-18 (Career)

16 (51)

5 (20)

11 (20)

0(0)

Arizona St

2017-18 GAME-BY-GAME

١	Opponent	Min.	FG	3FG	FT	0	D	R	PF	A	TO	В	S	Pts
١	Cal Poly*	35	9-16	1-2	7-10	6	6	12	0	4	3	0	1	26
١	Pacific*	34	7-12	0-2	9-10	1	5	6	3	3	1	0	1	23
١	EWU*	32	6-14	0-2	8-10	1	4	5	3	1	0	0	0	20
١	Northeastern*	40	7-14	0-0	2-4	0	4	4	2	2	1	0	3	16
ı	N. Carolina*	34	8-13	1-3	4-9	1	5	6	3	2	3	0	3	21
I	Florida*	30	6-12	1-3	10-11	0	5	5	3	1	5	0	1	23
I	Ohio St.*	31	4-13	0-2	6-9	2	4	6	5	2	3	0	1	14
I	Portland St.*	34	10-18	0-0	8-11	6	8	14	3	1	4	0	0	28
I	Montana*	39	8-16	0-1	4-8	1	8	9	3	0	3	0	1	20
I	Long Beach St.*	39	10-19	0-2	6-7	6	5	11	3	2	3	0	1	26
I	Denver*	29	8-11	1-4	3-6	1	1	2	3	2	2	0	1	20
	San Francisco*	33	11-18	2-3	5-6	1	7	8	1	0	1	0	0	29
ı	Kansas*	39	5-12	1-3	1-3	1	3	4	4	1	2	0	0	12
ı	California*	29	6-13	0-1	3-6	3	5	8	4	1	2	0	0	15
ı	UCLA*	26	6-10	1-1	5-5	3	8	11	5	0	3	0	0	18
ı	USC*	35	10-14	0-2	9-11	7	3	10	2	1	1	0	1	29
ı	Wash. St.*	33	1-6	0-1	4-7	2	4	6	2	2	2	1	2	6
ı	Washington													
ı	Arizona St.													
ı	Arizona													
ı	USC													
ı	UCLA													
ı	Oregon St.													
ı	Oregon													
ı	Utah													
ı	Colorado													
	Washington													
١	Wash. St.													
	Arizona													
- 1														

- Third-year starter and third-year captain
- Second in the Pac-12 and 35th nationally in scoring
- One of 45 members of Stanford's 1,000-point club
- Matched his career-high of 29 points twice this season, most recently against USC. Also had 10 rebounds against the Trojans
- Third in Pac-12 in rebounding (8.8 pg) in conf. games, 10th overall
- Six points last time out at WSU was first non-double-digit point total in 18 games
- Naismith, Oscar Robertson, Karl Malone and Lute Olson Player of the Year preseason watch lists
- · Five double-doubles this season and 15 in his career
- · Collected 28 points and a season-high 14 rebounds against Portland State
- · Has eight threes in first 17 games this season, after playing first 63 games without a three
- Has recorded 25 assists already this season after totaling 14 assists in 27 games last season
- 2017 First Team All-Pac-12 selection by the coaches, NABC Second Team All-District selection
- Only player in the Pac-12 and one of only five individuals in the top six conferences to finish last season ranked in the top five of his conference in both scoring and rebounding
- · Led the team in nine categories last season

CAREER STATISTICS

Year	G-Gs	Min	Fg-Fga	Pct	3р-3ра	Pct	Ft-Fta	Pct	Reb	Avg	Pf	Ast	То	Blk	St	Тр	Avg
2014-15	28-12	646	67-137	.489	0-0	.000	39-85	.459	156	5.6	60	12	27	7	24	173	6.2
2015-16	8-8	262	39-70	.557	0-0	.000	24-50	.480	57	7.1	19	6	17	5	6	102	12.8
2016-17	27-27	813	176-304	.579	0-1	.000	118-181	.652	239	8.9	64	14	56	5	14	470	17.4
2017-18	17-17	572	122-231	.528	8-32	.250	94-133	.707	127	7.5	49	25	39	1	16	346	20.4
Totals	80-64	2293	404-742	.544	8-33	.242	275-449	.612	579	7.2	192	57	139	18	60	1091	13.6

25 • G • BLAKE PAGON • SO • 6-4 • 190 • HAYMARKET, VA. • BATTLEFIELD HS • UNDECLARED

CAREER HIGHS

Points	.2, Cal State East Bay (12/16/16)
Rebounds	4, vs. Montana (11/29/17)
Assists	2, vs. Montana (11/29/17)
Steals1	., 2x, last vs. Montana (11/29/17)
Minutes	19. vs. Montana (11/29/17)

SEASON HIGHS

Points	
Rebounds	4, vs. Montana (11/29/17)
Assists	2, vs. Montana (11/29/17)
Steals	1, vs. Montana (11/29/17)
Minutes	19, vs. Montana (11/29/17)

2017-18 (Career)

0(0)

0(0)

0(0)

0 (0)

0 (0)

Category

Double-doubles

Double-figure pts.

Double-figure reb.

20-point games

30-point games

- Has played in 10 games overall, including nine of the last 14
- Has played 56 total minutes over five of the last 10 games, after totaling 21 minutes in Stanford's first seven games
- Played a career-long 19 minutes with a career-best four rebounds and two assists against Montana
- · Collected two rebounds in 18 minutes against Portland State
- · Saw action in five games last season, scoring lone career points on free throws against CSUEB
- One of three individuals in Battlefield HS history to score 1,000 pts.
- Interested in computer science, interned at In-Q-Tel in Silicon Valley last summer where he learned advanced coding and helped develop defenses to cyber threats
- · Parents are Garrett and Amanda, both also studied at Stanford
- Has four brothers, Chase (15), Max (11), Reese (8) and Colt (4)
- Mother, Amanda, was a standout track and field competitor and swimmer at Stanford

CAREER STATISTICS

Year	G-Gs	Min	Fg-Fga	Pct	3р-3ра	Pct	Ft-Fta	Pct	Reb	Avg	Pf	Ast	То	BIk	St	Тр	Avg
2016-17	5-0	10	0-2	.000	0-1	.000	2-2	1.000	2	0.4	0	0	1	0	1	2	0.4
2017-18	10-0	77	0-2	.000	0-2	.000	0-1	.000	10	1.0	8	6	4	0	1	0	0.0
Totals	15-0	87	0-4	.000	0-3	.000	2-3	.667	12	0.8	8	6	5	0	2	2	0.1

Opponent	Min.	FG	3FG	FT	0	D	R	PF	A	TO	В	S	Pts
Cal Poly	1	0-0	0-0	0-0	0	1	1	0	0	0	0	0	0
Pacific				DNP									
EWU				DNP									
Northeastern	2	0-0	0-0	0-0	0	0	0	0	0	0	0	0	0
N. Carolina	2	0-0	0-0	0-0	0	0	0	0	0	0	0	0	0
Florida	13	0-0	0-0	0-1	0	1	1	2	1	0	0	0	0
Ohio St.	3	0-0	0-0	0-0	0	0	0	0	0	0	0	0	0
Portland St.	18	0-1	0-1	0-0	0	2	2	1	1	0	0	0	0
Montana	19	0-0	0-0	0-0	0	4	4	3	2	2	0	1	0
Long Beach St.	14	0-1	0-1	0-0	0	2	2	2	1	1	0	0	0
Denver	3	0-0	0-0	0-0	0	0	0	0	1	1	0	0	0
San Francisco	2	0-0	0-0	0-0	0	0	0	0	0	0	0	0	0
Kansas				DNP									
California				DNP									
UCLA				DNP									
USC				DNP									
Wash. St.													
Washington													
Arizona St.													
Arizona													
USC													
UCLA													
Oregon St.													
Oregon													
Utah													
Colorado													
Washington													
Wash. St.													
Arizona													
Arizona St.													

33 • F • TREVOR STANBACK • SO • 6-11 • 220 • PASADENA, CALIF. • MARANATHA HS • UNDECLARED



CAREER HIGHS

Points	5, at Oregon (1/21/17)
Rebounds	2, 5x, last vs. N. Carolina (11/20/17)
Assists	
Blocks	2, at Colorado (3/2/17)
Minutes	12, vs. CSUEB (12/16/16)

SEASON HIGHS

Points	2, 2x, last vs. Florida (11/23/17)
Rebounds	2, vs. North Carolina (11/20/17)
Assists	
Blocks	
Minutes 4, 2	x, last vs. North Carolina (11/20/17)

2017-18 (Career)

0 (0)

0 (0)

0(0)

0 (0)

0 (0)

Category

Double-doubles

Double-figure pts.

Double-figure reb.

20-point games

30-point games

- Has played in five games, with a season-long four minutes
- Saw action in 16 games, including 10 Pac-12 contests last season
- Averaged 5.7 minutes per contest last season
- Season-long 12 minutes of action against Cal State East Bay
- Scored season-best five points and collected two rebs. in 11 minutes of action at Oregon
- Posted a season-best two blocks in 11 minutes of action at Colorado
- · Made collegiate debut against Harvard in the season opener
- Scored first career points on a pair of free throws against Cal State Northridge
- 2016 graduate of Maranatha High School in Pasadena, California
- Consensus four-star prospect in 2016 class by the major recruiting services
- Ranked as 13th-best power forward in the nation by Scout.com and 68th-best prospect overall
- Member of the Rivals100 for the Class of 2016; group ranks him as the 88th-best prospect

CAREER STATISTICS

Year	G-Gs	Min	Fg-Fga	Pct	3р-3ра	Pct	Ft-Fta	Pct	Reb	Avg	Pf	Ast	То	Blk	St	Тр	Avg
2016-17	16-0	91	3-17	.176	0-0	.000	4-14	.286	11	0.7	8	6	5	3	3	10	0.6
2017-18	5-0	10	2-3	.667	0-0	.000	0-0	.000	2	0.4	1	0	0	0	2	4	0.8
Totals	21-0	101	5-20	.250	0-0	.000	4-14	.286	13	0.6	9	6	5	3	5	14	0.7

Opponent	Min.	FG	3FG	FT	0	D	R	PF	A	ΤO	В	S	Pts
Cal Poly	4	1-1	0-0	0-0	0	0	0	1	0	0	0	0	2
Pacific	1	0-0	0-0	0-0	0	0	0	0	0	0	0	0	0
EWU				DNP									
Northeastern				DNP									
N. Carolina	4	0-1	0-0	0-0	1	1	2	0	0	0	0	1	0
Florida	2	1-1	0-0	0-0	0	0	0	0	0	0	0	1	2
Ohio St.				DNP									
Portland St.	1	0-0	0-0	0-0	0	0	0	0	0	0	0	0	0
Montana				DNP									
Long Beach St				DNP									
Denver				DNP									
San Francisco				DNP									
Kansas				DNP									
California				DNP									
UCLA				DNP									
USC				DNP									
Wash. St.													
Washington													
Arizona St.													
Arizona													
USC													
UCLA													
Oregon St.													
Oregon													
Utah													
Colorado													
Washington													
Wash. St.													
Arizona													
Arizona St.													

THE LAST TIME

Scored 100 points Opponent......108, Florida (11-23-17) Scored less than 50 points Opponent......46, at Oregon State (1-19-17) Scored less than 40 points Opponent......38, vs. Carroll College (12-27-15) Overtime game Stanford winvs. UCLA (107-99 on 1-4-18) Stanford loss......vs. Arizona State (98-88 on 3-8-17) **Double Overtime game** Stanford win vs. UCLA (107-99 in 20T on 1-4-18) Stanford loss......at UCLA (86-61 in 20T on 1-8-15) 40-point win Stanford Stanford 83, Carroll College 38 (12-27-15) Opponent......Oregon State 81, Stanford 38 (1-11-82) 50-point win Stanford Stanford 111, Harvard 56 (11-9-07) Opponent.....never 60 points in a half Opponent...... 60 (2nd half), at USC (1-26-02) Between 16-20 points in a half 15 points or less in a half Opponent......14 (1st half), vs. Arkansas-Pine Bluff (12-29-14) 50 rebounds by a team Stanford 53, vs. UCLA (1-4-18) Opponent......51, at UCLA (1-8-15) 12 or more three-pointers in a game Opponent......15, Florida (11-23-17) 10 or more steals in a game Opponent......18, Portland State (11-26-17) 25 turnovers in a game Opponent......25, vs. Arkansas-Pine Bluff (12-29-14) Five players scoring in double digits Stanford 5, vs. UCLA (1-4-18) More than five players scoring in double digits

ī	INDIVIDUAL
s) ')	Player recorded a double-double Stanford
i)	Two players recorded a double-double StanfordTravis (18 pts/11 rebs)/Pickens (26 pts/10 rebs), vs. UCLA (1-4-18) OpponentKevon Looney/Tony Parker, at UCLA (1-8-15)
5)	Player recorded a triple-double StanfordBrook Lopez (18 pts/11 reb/12 blk), vs. USC (1-25-07) OpponentKyle Weaver (14 pts/13 reb/10 ast), vs. Wash. St. (1-13-07)
;) ')	Game decided by buzzer-beater Stanford win
() ()	30 points Stanford Marcus Sheffield (35), vs. Arizona State (12-30-16) OpponentAaron Holiday (31), UCLA (1-4-18)
)	40 points Stanford Casey Jacobsen (41), vs. Oregon (2-7-02) Opponent Damon Stoudamire (45), Arizona (1-14-95)
') r	Two players with 20 or more points Stanford
·)	Three players with 20 or more points Stanford
i)	No double digit scorer Stanford
s) .)	12 field goals StanfordMichael Humphrey (12), vs. UCLA (2-27-16) OpponentMarkelle Fultz (12), vs. Washington (1-14-17)
;) ;)	7 three-pointers Stanford Dorian Pickens (7) at Washington State (1-11-18) OpponentJabari Bird (7), vs. California (2-17-17)
·)	15 free throws Stanford
·)	15 rebounds Stanford Oscar da Silva (17), vs. Eastern Washington (11-14-17) Opponent Kevon Looney (19), at UCLA (1-8-15)
') .)	20 rebounds Stanford
;) ')	Three players with 10 or more rebounds StanfordTravis (12)/R. Allen (10)/Pickens (10), vs. Villanova (11-26-15) OpponentJohnson (13)/Scott (10), at Colorado (2-15-15)
,	10 assists

Stanford Christian Sanders (10), vs. Oregon (2-13-16)

Opponent...... Chris Chiozza (11), Florida (11-23-17)



2017-18 Stanford Basketball STANFORD Combined Team Statistics (as of Jan 11, 2018) All games

RECORD:	OVERALL	HOME	AWAY	NEUTRAL
ALL GAMES	9-8	8-3	1-1	0-4
CONFERENCE	3-1	2-1	1-0	0-0
NON-CONFERENCE	6-7	6-2	0-1	0-4

					Total		3-Poir	nt	F-Thro	W		Rebou	ınds									
##	Player	gp-gs	min	avg	fg-fga	fg%	3fg-fga	3fg%	ft-fta	ft%	off	def	tot	avg	pf	dq	а	to	blk	stl	pts	avg
22	Travis, Reid	17-17	572	33.6	122-231	.528	8-32	.250	94-133	.707	42	85	127	7.5	49	2	25	39	1	16	346	20.4
11	Pickens, Dorian	6-6	201	33.5	28-70	.400	17-45	.378	17-23	.739	3	24	27	4.5	9	0	14	14	1	6	90	15.0
00	Okpala, Kezie	5-3	153	30.6	21-55	.382	2-9	.222	18-31	.581	5	10	15	3.0	17	1	4	5	2	6	62	12.4
10	Humphrey, Michael	17-17	458	26.9	70-142	.493	15-35	.429	40-50	.800	27	110	137	8.1	56	3	9	29	16	9	195	11.5
01	Davis, Daejon	15-15	433	28.9	52-98	.531	10-23	.435	34-54	.630	11	47	58	3.9	39	1	65	67	4	11	148	9.9
04	White, Isaac	17-9	416	24.5	46-124	.371	31-92	.337	23-31	.742	1	29	30	1.8	18	0	16	22	0	4	146	8.6
02	Cartwright, Robert	15-6	392	26.1	39-102	.382	15-48	.313	22-29	.759	5	31	36	2.4	25	0	55	24	1	13	115	7.7
13	Da Silva, Oscar	17-11	459	27.0	35-72	.486	11-22	.500	15-21	.714	28	64	92	5.4	45	3	26	30	17	11	96	5.6
20	Sharma, Josh	17-0	191	11.2	26-49	.531	4-11	.364	14-24	.583	20	35	55	3.2	34	1	2	15	16	6	70	4.1
05	Pugh, Kodye	11-1	84	7.6	3-14	.214	0-7	.000	4-8	.500	2	3	5	0.5	10	0	5	9	0	1	10	0.9
33	Stanback, Trevor	5-0	10	2.0	2-3	.667	0-0	.000	0-0	.000	1	1	2	0.4	1	0	0	0	0	2	4	0.8
15	Herenton, Rodney	3-0	4	1.3	0-0	.000	0-0	.000	2-2	1.000	0	0	0	0.0	0	0	0	0	0	0	2	0.7
25	Pagon, Blake	10-0	77	7.7	0-2	.000	0-2	.000	0-1	.000	0	10	10	1.0	8	0	6	4	0	1	0	0.0
	Team										31	26	57					3				
	Total	17	3450		444-962	.462	113-326	.347	283-407	.695	176	475	651	38.3	311	11	227	261	58	86	1284	75.5
	Opponents	17	3450		466-1077	.433	147-402	.366	207-309	.670	185	396	581	34.2	363	14	208	210	61	117	1286	75.6

TEAM STATISTICS	STAN	OPP
SCORING	1284	1286
Points per game	75.5	75.6
Scoring margin	-0.1	-
FIELD GOALS-ATT	444-962	466-1077
Field goal pct	.462	.433
3 POINT FG-ATT	113-326	147-402
3-point FG pct	.347	.366
3-pt FG made per game	6.6	8.6
FREE THROWS-ATT	283-407	207-309
Free throw pct	.695	.670
F-Throws made per game	16.6	12.2
REBOUNDS	651	581
Rebounds per game	38.3	34.2
Rebounding margin	+4.1	-
ASSISTS	227	208
Assists per game	13.4	12.2
TURNOVERS	261	210
Turnovers per game	15.4	12.4
Turnover margin	-3.0	-
Assist/turnover ratio	0.9	1.0
STEALS	86	117
Steals per game	5.1	6.9
BLOCKS	58	61
Blocks per game	3.4	3.6
ATTENDANCE	45765	37907
Home games-Avg/Game	11-4160	2-2552
Neutral site-Avg/Game	-	4-8201

Score by Periods	1st	2nd	OT	OT2	Totals
STANFORD	612	650	9	13	1284
Opponents	592	680	9	5	1286

Date	Opponent		Score	Att.
11/10/17	CAL POLY	W	78-62	6276
11/12/17	PACIFIC	W	89-80	3103
11/14/17	EASTERN WASHINGTON	L	61-67	2799
11/17/17	NORTHEASTERN	W	73-59	2998
11/20/17	#9 NORTH CAROLINA	L	72-96	7233
11/23/17	vs #7 Florida	L	87-108	7878
11/24/17	vs Ohio State	L	71-79	14274
11/26/17	vs Portland State	L	78-87	2771
11/29/17	MONTANA	W	70-54	3145
12/3/17	at Long Beach State	L	68-76	2564
12/15/17	DENVER	W	75-62	3303
12/17/17	SAN FRANCISCO	W	71-59	4031
12/21/17	vs Kansas	L	54-75	7880
* 12/30/17	CALIFORNIA	L	74-77	4293
* 1/4/18	UCLA	Wo2	107-99	4497
* 1/7/18	USC	W	77-76	4087
* 1/11/18	at Washington State	W	79-70	2540

^{* -} Conference game



2017-18 Stanford Basketball STANFORD Combined Team Statistics (as of Jan 11, 2018) Conference games

RECORD:	OVERALL	HOME	AWAY	NEUTRAL
ALL GAMES	3-1	2-1	1-0	0-0
CONFERENCE	3-1	2-1	1-0	0-0
NON-CONFERENCE	0-0	0-0	0-0	0-0

					Total		3-Poi	nt	F-Thro	w	-	Rebou	nds									
##	Player	gp-gs	min	avg	fg-fga	fg%	3fg-fga	3fg%	ft-fta	ft%	off	def	tot	avg	pf	dq	а	to	blk	stl	pts	avg
11	Pickens, Dorian	4-4	142	35.5	22-51	.431	15-32	.469	10-15	.667	2	16	18	4.5	6	0	9	10	1	4	69	17.3
22	Travis, Reid	4-4	123	30.8	23-43	.535	1-5	.200	21-29	.724	15	20	35	8.8	13	1	4	8	1	3	68	17.0
00	Okpala, Kezie	4-3	125	31.3	19-47	.404	1-7	.143	17-29	.586	5	8	13	3.3	14	1	4	5	1	4	56	14.0
01	Davis, Daejon	4-4	123	30.8	19-28	.679	5-9	.556	6-10	.600	1	11	12	3.0	10	0	20	9	2	2	49	12.3
10	Humphrey, Michael	4-4	102	25.5	19-33	.576	2-9	.222	4-6	.667	5	21	26	6.5	15	2	1	6	5	1	44	11.0
13	Da Silva, Oscar	4-1	111	27.8	9-17	.529	3-9	.333	1-2	.500	1	16	17	4.3	8	0	13	4	4	0	22	5.5
20	Sharma, Josh	4-0	35	8.8	7-13	.538	0-1	.000	1-3	.333	8	4	12	3.0	9	0	0	3	2	1	15	3.8
04	White, Isaac	4-0	58	14.5	3-13	.231	2-11	.182	2-4	.500	1	4	5	1.3	1	0	2	1	0	0	10	2.5
02	Cartwright, Robert	2-0	25	12.5	1-3	.333	1-2	.500	1-2	.500	0	2	2	1.0	1	0	6	1	0	0	4	2.0
05	Pugh, Kodye	4-0	6	1.5	0-0	.000	0-0	.000	0-1	.000	1	1	2	0.5	1	0	0	2	0	0	0	0.0
	Team										3	9	12									
	Total	4	850		122-248	.492	30-85	.353	63-101	.624	42	112	154	38.5	78	4	59	49	16	15	337	84.2
	Opponents	4	850		123-270	.456	33-98	.337	43-77	.558	52	97	149	37.2	87	4	45	51	12	22	322	80.5

TEAM STATISTICS	STAN	OPP
SCORING	337	322
Points per game	84.2	80.5
Scoring margin	+3.8	-
FIELD GOALS-ATT	122-248	123-270
Field goal pct	.492	.456
3 POINT FG-ATT	30-85	33-98
3-point FG pct	.353	.337
3-pt FG made per game	7.5	8.3
FREE THROWS-ATT	63-101	43-77
Free throw pct	.624	.558
F-Throws made per game	15.8	10.8
REBOUNDS	154	149
Rebounds per game	38.5	37.2
Rebounding margin	+1.3	-
ASSISTS	59	45
Assists per game	14.8	11.3
TURNOVERŠ	49	51
Turnovers per game	12.3	12.8
Turnover margin	+0.5	-
Assist/turnover ratio	1.2	0.9
STEALS	15	22
Steals per game	3.8	5.5
BLOCKS	16	12
Blocks per game	4.0	3.0
ATTENDANCE	12877	2540
Home games-Avg/Game	3-4292	1-2540
Neutral site-Avg/Game	-	0-0

Score by Periods	1st	2nd	OT	OT2	Totals
STANFORD	147	168	9	13	337
Opponents	157	151	9	5	322

	Date	Opponent		Score	Att.
*	12/30/17	CALIFORNIA	L	74-77	4293
*	1/4/18	UCLA	Wo2	107-99	4497
*	1/7/18	USC	W	77-76	4087
*	1/11/18	at Washington State	W	79-70	2540

^{* -} Conference game



STANFORD Team Game-by-Game (as of Jan 11, 2018) All games

TEAM STATISTICS

				Total		3-Point	ers	Free thr	ows		Rebou	nds								
Opponent	Date	Score		fg-fga	pct	3fg-fga	pct	ft-fta	pct	off	def	tot	avg	pf	а	t/o	blk	stl	pts	avg
CAL POLY	11/10/17	78-62	W	26-53	.491	9-19	.474	17-23	.739	11	30	41	41.0	10	13	16	4	6	78	78.0
PACIFIC	11/12/17	89-80	W	24-55	.436	6-24	.250	35-39	.897	8	32	40	40.5	23	19	14	4	6	89	83.5
EASTERN WASHINGTON	11/14/17	61-67	L	21-62	.339	2-16	.125	17-27	.630	12	33	45	42.0	19	8	8	2	3	61	76.0
NORTHEASTERN	11/17/17	73-59	W	28-56	.500	6-11	.545	11-15	.733	9	27	36	40.5	13	14	12	2	7	73	75.2
#9 NORTH CAROLINA	11/20/17	72-96	L	24-56	.429	7-19	.368	17-28	.607	7	25	32	38.8	18	14	19	4	8	72	74.6
vs #7 Florida	11/23/17	87-108	L	27-50	.540	7-17	.412	26-32	.813	5	23	28	37.0	22	15	18	2	6	87	76.7
vs Ohio State	11/24/17	71-79	L	22-61	.361	6-21	.286	21-30	.700	13	25	38	37.1	25	11	13	4	6	71	75.9
vs Portland State	11/26/17	78-87	L	28-54	.519	7-14	.500	15-22	.682	13	30	43	37.9	25	12	28	5	3	78	76.1
MONTANA	11/29/17	70-54	W	21-48	.438	3-11	.273	25-33	.758	11	36	47	38.9	14	12	18	5	5	70	75.4
at Long Beach State	12/3/17	68-76	L	28-57	.491	6-19	.316	6-10	.600	13	24	37	38.7	15	12	17	1	5	68	74.7
DENVER	12/15/17	75-62	W	26-51	.510	13-32	.406	10-20	.500	8	22	30	37.9	16	16	15	3	9	75	74.7
SAN FRANCISCO	12/17/17	71-59	W	26-50	.520	5-18	.278	14-16	.875	9	32	41	38.2	19	11	20	3	2	71	74.4
vs Kansas	12/21/17	54-75	L	21-61	.344	6-20	.300	6-11	.545	15	24	39	38.2	14	11	14	3	5	54	72.8
CALIFORNIA	12/30/17	74-77	L	26-59	.441	5-17	.294	17-33	.515	13	26	39	38.3	23	16	12	4	3	74	72.9
UCLA	1/4/18	107-99	Wot	38-74	.514	9-21	.429	22-32	.688	11	42	53	39.3	26	17	13	6	2	107	75.2
USC	1/7/18	77-76	W	31-63	.492	5-22	.227	10-15	.667	13	24	37	39.1	10	14	11	3	6	77	75.3
at Washington State	1/11/18	79-70	W	27-52	.519	11-25	.440	14-21	.667	5	20	25	38.3	19	12	13	3	4	79	75.5
STANFORD		1284		444-962	.462	113-326	.347	283-407	.695	176	475	651	38.3	311	227	261	58	86	1284	75.5
Opponents		1286		466-1077	.433	147-402	.366	207-309	.670	185	396	581	34.2	363	208	210	61	117	1286	75.6

Games played: 17 Points/game: 75.5 FG Pct: 46.2 3FG Pct: 34.7 FT Pct: 69.5 Rebounds/game: 38.3 Assists/game: 13.4 Turnovers/game: 15.4 Assist/turnover ratio: 0.9 Steals/game: 5.1 Blocks/game: 3.4

STANFORD Opponent Game-by-Game (as of Jan 11, 2018) All games

OPPONENT STATISTICS

				Total		3-Pointers		Free throws		Rebounds										
Opponent	Date	Score		fg-fga	pct	3fg-fga	pct	ft-fta	pct	off	def	tot	avg	pf	а	t/o	blk	stl	pts	avg
CAL POLY	11/10/17	78-62	W	23-60	.383	10-25	.400	6-9	.667	5	19	24	24.0	24	11	11	4	8	62	62.0
PACIFIC	11/12/17	89-80	W	31-68	.456	4-14	.286	14-21	.667	10	25	35	29.5	27	11	12	3	9	80	71.0
EASTERN WASHINGTON	11/14/17	61-67	L	22-57	.386	11-25	.440	12-20	.600	7	34	41	33.3	24	8	11	4	3	67	69.7
NORTHEASTERN	11/17/17	73-59	W	23-61	.377	9-32	.281	4-9	.444	14	22	36	34.0	15	11	15	4	3	59	67.0
#9 NORTH CAROLINA	11/20/17	72-96	L	37-73	.507	11-26	.423	11-15	.733	10	32	42	35.6	22	15	14	1	4	96	72.8
vs #7 Florida	11/23/17	87-108	L	38-65	.585	15-22	.682	17-21	.810	6	21	27	34.2	25	23	11	4	13	108	78.7
vs Ohio State	11/24/17	71-79	L	25-61	.410	9-21	.429	20-25	.800	13	30	43	35.4	25	13	14	3	3	79	78.7
vs Portland State	11/26/17	78-87	L	26-70	.371	8-24	.333	27-33	.818	17	16	33	35.1	22	6	10	7	18	87	79.8
MONTANA	11/29/17	70-54	W	19-65	.292	4-25	.160	12-17	.706	14	20	34	35.0	27	7	11	5	6	54	76.9
at Long Beach State	12/3/17	68-76	L	28-55	.509	10-22	.455	10-16	.625	7	17	24	33.9	12	16	10	6	8	76	76.8
DENVER	12/15/17	75-62	W	23-52	.442	9-20	.450	7-14	.500	10	19	29	33.5	19	15	20	1	5	62	75.5
SAN FRANCISCO	12/17/17	71-59	W	16-59	.271	8-30	.267	19-22	.864	11	16	27	32.9	16	12	9	3	7	59	74.1
vs Kansas	12/21/17	54-75	L	32-61	.525	6-18	.333	5-10	.500	9	28	37	33.2	18	15	11	4	8	75	74.2
CALIFORNIA	12/30/17	74-77	L	31-66	.470	5-15	.333	10-20	.500	12	24	36	33.4	24	10	10	5	6	77	74.4
UCLA	1/4/18	107-99	Wot	35-77	.455	10-33	.303	19-35	.543	11	31	42	34.0	29	10	9	3	7	99	76.0
USC	1/7/18	77-76	W	32-69	.464	8-21	.381	4-6	.667	13	19	32	33.9	13	13	10	3	7	76	76.0
at Washington State	1/11/18	79-70	W	25-58	.431	10-29	.345	10-16	.625	16	23	39	34.2	21	12	22	1	2	70	75.6
Opponents		1286		466-1077	.433	147-402	.366	207-309	.670	185	396	581	34.2	363	208	210	61	117	1286	75.6
STANFORD		1284		444-962	.462	113-326	.347	283-407	.695	176	475	651	38.3	311	227	261	58	86	1284	75.5

Games played: 17 Points/game: 75.6 FG Pct: 43.3 3FG Pct: 36.6 FT Pct: 67.0 Rebounds/game: 34.2 Assists/game: 12.2 Turnovers/game: 12.4 Assist/turnover ratio: 1.0 Steals/game: 6.9 Blocks/game: 3.6



2017-18 Stanford Basketball STANFORD Team High/Low Analysis (as of Jan 11, 2018) All games

STANFORD - TEAM GAME HIGHS

POINTS	107		UCLA (1/4/18)
	89		PACIFIC (11/12/17)
	87		vs #7 Florida (11/23/17)
	79		at Washington State (1/11/18)
	78		vs Portland State (11/26/17)
	78		CAL POLY (11/10/17)
FIELD GOALS MADE	38		UCLA (1/4/18)
	31		USC (1/7/18)
FIELD GOAL ATTEMPTS	74		UCLA (1/4/18)
	63		USC (1/7/18)
FIELD GOAL PERCENTAGE		(27-50)	vs #7 Florida (11/23/17)
	.520	(26-50)	SAN FRANCISCO (12/17/17)
3 PT FIELD GOALS MADE	13		DENVER (12/15/17)
	11		at Washington State (1/11/18)
3 PT FG ATTEMPTS	32		DENVER (12/15/17)
	25		at Washington State (1/11/18)
3 PT FG PERCENTAGE	.545	(6-11)	NORTHEASTERN (11/17/17)
	.500	(7-14)	vs Portland State (11/26/17)
FREE THROWS MADE	35		PACIFIC (11/12/17)
	26		vs #7 Florida (11/23/17)
FREE THROW ATTEMPTS	39		PACIFIC (11/12/17)
	33		CALIFORNIA (12/30/17)
	33		MONTANA (11/29/17)
FREE THROW PERCENTAGE	.897	(35-39)	PACIFIC (11/12/17)
	.875	(14-16)	SAN FRANCISCO (12/17/17)
REBOUNDS	53		UCLA (1/4/18)
	47		MONTANA (11/29/17)
ASSISTS	19		PACIFIC (11/12/17)
	17		UCLA (1/4/18)
STEALS	9		DENVER (12/15/17)
	8		#9 NORTH CAROLINA (11/20/17)
BLOCKED SHOTS	6		UCLA (1/4/18)
	5		MONTANA (11/29/17)
	5		vs Portland State (11/26/17)
TURNOVERS	28		vs Portland State (11/26/17)
	20		SAN FRANCISCO (12/17/17)
FOULS	26		UCLA (1/4/18)
	25		vs Portland State (11/26/17)
	25		vs Ohio State (11/24/17)



2017-18 Stanford Basketball STANFORD High/Low Analysis (as of Jan 11, 2018) All games

Opponent - GAME HIGHS

POINTS	108		vs #7 Florida (11/23/17)
	99		UCLA (1/4/18)
	96		#9 NORTH CAROLINA (11/20/17)
	87		vs Portland State (11/26/17)
	80		PACIFIC (11/12/17)
FIELD GOALS MADE	38		vs #7 Florida (11/23/17)
	37		#9 NORTH CAROLINA (11/20/17)
FIELD GOAL ATTEMPTS	77		UCLA (1/4/18)
	73		#9 NORTH CAROLINA (11/20/17)
FIELD GOAL PERCENTAGE	.585	(38-65)	vs #7 Florida (11/23/17)
	.525	(32-61)	vs Kansas (12/21/17)
3 PT FIELD GOALS MADE	15	,	vs #7 Florida (11/23/17)
	11		#9 NORTH CAROLINA (11/20/17)
	11		EASTERN WASHINGTON (11/14/17)
3 PT FG ATTEMPTS	33		UCLA (1/4/18)
	32		NORTHEASTERN (11/17/17)
3 PT FG PERCENTAGE	.682	(15-22)	vs #7 Florida (11/23/17)
		(10-22)	at Long Beach State (12/3/17)
FREE THROWS MADE	27	,	vs Portland State (11/26/17)
	20		vs Ohio State (11/24/17)
FREE THROW ATTEMPTS	35		UCLA (1/4/18)
	33		vs Portland State (11/26/17)
FREE THROW PERCENTAGE	.864	(19-22)	SAN FRANCISCO (12/17/17)
	.818	(27-33)	vs Portland State (11/26/17)
REBOUNDS	43	,	vs Ohio State (11/24/17)
	42		UCLA (1/4/18)
	42		#9 NORTH CAROLINA (11/20/17)
ASSISTS	23		vs #7 Florida (11/23/17)
	16		at Long Beach State (12/3/17)
STEALS	18		vs Portland State (11/26/17)
	13		vs #7 Florida (11/23/17)
BLOCKED SHOTS	7		vs Portland State (11/26/17)
	6		at Long Beach State (12/3/17)
TURNOVERS	22		at Washington State (1/11/18)
	20		DENVER (12/15/17)
FOULS	29		UCLA (1/4/18)
	27		MONTANA (11/29/17)
	27		PACIFIC (11/12/17)



2017-18 Stanford Basketball STANFORD Player High/Low Analysis (as of Jan 11, 2018) All games

STANFORD - INDIVIDUAL GAME HIGHS

Points	29		Travis, Reid vs USC (1/7/18)
i dires	29		Travis, Reid vs SAN FRANCISCO (12/17/17)
	28		Pickens, Dorian at Washington State (1/11/18)
	28		Travis, Reid vs Portland State (11/26/17)
	26		Pickens, Dorian vs UCLA (1/4/18)
	26		Travis, Reid at Long Beach State (12/3/17)
	26		Humphrey, Michael vs PACIFIC (11/12/17)
	26		Travis, Reid vs CAL POLY (11/10/17)
Field Goals Made	11		Travis, Reid vs SAN FRANCISCO (12/17/17)
	10		Pickens, Dorian at Washington State (1/11/18)
	10		Travis, Reid vs USC (1/7/18)
	10		Travis, Reid at Long Beach State (12/3/17)
	10		Travis, Reid vs Portland State (11/26/17)
Field Goal Att.	19		Travis, Reid at Long Beach State (12/3/17)
	18		Pickens, Dorian vs UCLA (1/4/18)
	18		Travis, Reid vs SAN FRANCISCO (12/17/17)
	18		Travis, Reid vs Portland State (11/26/17)
FG Pct (min 5 made)	.857	(6-7)	Davis, Daejon at Washington State (1/11/18)
	.833	(5-6)	Sharma, Josh vs SAN FRANCISCO (12/17/17)
3-Point FG Made	7		Pickens, Dorian at Washington State (1/11/18)
	6		Pickens, Dorian vs UCLA (1/4/18)
3-Point FG Att.	12		White, Isaac vs DENVER (12/15/17)
	11		Pickens, Dorian vs UCLA (1/4/18)
3-Pt FG Pct (min 2 made)	1.000	(5-5)	White, Isaac vs CAL POLY (11/10/17)
	1.000	(3-3)	Humphrey, Michael vs DENVER (12/15/17)
	1.000	(3-3)	White, Isaac vs NORTHEASTERN (11/17/17)
	1.000	(2-2)	Da Silva, Oscar vs Ohio State (11/24/17)
	1.000	(2-2)	Sharma, Josh vs #7 Florida (11/23/17)
	1.000	(2-2)	Humphrey, Michael vs #9 NORTH CAROLINA (11/20/17)
	1.000	(2-2)	Humphrey, Michael vs NORTHEASTERN (11/17/17)
Free Throws Made	12		Humphrey, Michael vs PACIFIC (11/12/17)
	10		Travis, Reid vs #7 Florida (11/23/17)
Free Throw Att.	14		Humphrey, Michael vs PACIFIC (11/12/17)
	12		Okpala, Kezie vs CALIFORNIA (12/30/17)
FT Pct (min 3 made)	1.000	(6-6)	Davis, Daejon vs MONTANA (11/29/17)
	1.000	(5-5)	Travis, Reid vs UCLA (1/4/18)
	1.000	(4-4)	Cartwright, Robert vs MONTANA (11/29/17)
	1.000	(4-4)	White, Isaac vs Ohio State (11/24/17)
	1.000	(4-4)	Humphrey, Michael vs #7 Florida (11/23/17)
	1.000	(4-4)	White, Isaac vs NORTHEASTERN (11/17/17)
	1.000	(4-4)	Cartwright, Robert vs PACIFIC (11/12/17)
	1.000	(3-3)	Humphrey, Michael vs UCLA (1/4/18)
	1.000	(3-3)	Humphrey, Michael vs SAN FRANCISCO (12/17/17)
	1.000	(3-3)	Cartwright, Robert vs #7 Florida (11/23/17)
	1.000	(3-3)	Humphrey, Michael vs NORTHEASTERN (11/17/17)
D. I.	1.000	(3-3)	Pickens, Dorian vs PACIFIC (11/12/17)
Rebounds	18		Humphrey, Michael vs PACIFIC (11/12/17)
Acciebe	17		Da Silva, Oscar vs EASTERN WASHINGTON (11/14/17)
Assists	7		Davis, Daejon vs UCLA (1/4/18)
	7		Davis, Daejon vs #7 Florida (11/23/17)



STANFORD 78, CAL POLY 62

NOVEMBER 10, 2017 • MAPLES PAVILION • STANFORD, CALIF.

STANFORD 89, PACIFIC 80 NOVEMBER 12, 2017 • MAPLES PAVILION • STANFORD, CALIF.

Official Basketball Box Score -- Game Totals -- Final Statistics CAL POLY vs STANFORD 11/10/17 4:00 p.m. at Stanford, Calif. (Maples Pavilion)

CAL POLY 62 • 0-1

			Total	3-Ptr		Ret	oun	ıds							
##	Player		FG-FGA	FG-FGA	FT-FTA	Off	Def	Tot	PF	TP	Α	TO	Blk	StI	Min
15	Martin, Josh	f	2-3	1-1	0-0	0	2	2	5	5	1	3	0	1	17
30	Hollingsworth, Hank	f	1-1	0-0	0-0	1	3	4	4	2	0	1	3	1	24
03	Fields, Donovan	g	9-16	2-4	1-1	0	6	6	3	21	5	2	0	4	38
05	Crowe, Mark	g	0-3	0-2	0-0	0	1	1	5	0	1	1	0	0	14
20	Joseph, Victor	g	6-19	4-10	1-3	0	0	0	3	17	1	1	1	2	34
01	Abrams, Aleks		0-0	0-0	0-0	0	1	1	1	0	0	0	0	0	3
04	James, Iziah		0-1	0-0	0-0	0	1	1	0	0	0	0	0	0	1
11	Garrick, Marcellus		2-3	2-2	0-0	0	0	0	1	6	0	1	0	0	23
21	Meikle, Luke		3-9	1-3	2-3	1	4	5	0	9	1	0	0	0	26
23	Garoza, Karlis		0-1	0-0	0-0	0	0	0	2	0	0	1	0	0	7
35	Niziol, Jakub		0-4	0-3	2-2	0	0	0	0	2	2	0	0	0	13
	Team					3	1	4				1			
	Totals		23-60	10-25	6-9	5	19	24	24	62	11	11	4	8	200

FG % 1st Half: 9-29 31.0% 2nd half: 14-31 45.2% Game: 23-60 38.3% 3FG % 1st Half: 4-14 28.6% 2nd half: 6-11 54.5% Game: 10-25 40.0% FT % 1st Half: 2-4 50.0% 2nd half: 4-5 80.0% Game: 6-9 66.7%

Deadball Rebounds

STANFORD 78 • 1-0

		Total	3-PtF		Ret	oun	ias .							
##	Player	FG-FGA	FG-FGA	FT-FTA	Off	Def	Tot	PF	TP	Α	TO	Blk	StI	Min
10	Humphrey, Michael f	0-2	0-0	0-0	1	8	9	1	0	1	1	1	0	28
22	Travis, Reid f	9-16	1-2	7-10	6	6	12	0	26	4	3	0	1	35
02	Cartwright, Robert g	4-9	2-4	0-0	0	2	2	0	10	4	3	0	1	32
04	White, Isaac g	5-9	5-5	2-4	0	2	2	1	17	1	2	0	0	26
11	Pickens, Dorian g	3-9	0-5	4-5	0	3	3	1	10	1	1	0	1	28
05	Pugh, Kodye	0-1	0-1	2-2	0	1	1	4	2	0	1	0	1	14
13	Da Silva, Oscar	3-4	1-1	0-0	2	2	4	0	7	1	4	2	2	21
15	Herenton, Rodney	0-0	0-0	0-0	0	0	0	0	0	0	0	0	0	1
20	Sharma, Josh	1-2	0-1	2-2	0	2	2	2	4	1	1	1	0	10
25	Pagon, Blake	0-0	0-0	0-0	0	1	1	0	0	0	0	0	0	1
33	Stanback, Trevor	1-1	0-0	0-0	0	0	0	1	2	0	0	0	0	4
	Team				2	3	5							
	Totals	26-53	9-19	17-23	11	30	41	10	78	13	16	4	6	200

FG % 1st Half: 13-25 52.0% 2nd half: 13-28 46.4% Game: 26-53 49.1% 3FG % 1st Half: 5-8 62.5% 2nd half: 4-11 36.4% Game: 9-19 47.4% FT % 1st Half: 7-11 63.6% 2nd half: 10-12 83.3% Game: 17-23 73.9%

Deadball Rebounds

Officials: Mike Scyphers, Tony Padilla, Mike Reed Technical fouls: CAL POLY-None. STANFORD-None. Attendance: 6276

Score by periods	1st	2nd	Total
CAL POLY	24	38	62
STANFORD	38	40	78

Last FG - CP 2nd-01:04, STAN 2nd-00:48. Largest lead - CP None, STAN by 22 2nd-16:42. CP led for 00:00. STAN led for 36:28. Game was tied for 03:12.

Points	In Paint	Off T/O	2nd Chance	Fast Break	Bench
CP	14	8	2	6	17
STAN	30	20	17	2	15

Score tied - 2 times. Lead changed - 0 times. Official Basketball Box Score -- Game Totals -- Final Statistics PACIFIC vs STANFORD 11/12/17 7:00 p.m. at Stanford, Calif. (Maples Pavilion)

PACIFIC 80 • 0-1

		Total	3-Ptr		Rel	ooun	ds							
##	Player	FG-FGA	FG-FGA	FT-FTA	Off	Def	Tot	PF	TP	Α	TO	Blk	Stl	Min
00	TRIPP, Jahlil f	2-7	0-1	2-2	2	4	6	4	6	1	1	0	1	27
05	TOWNES, Anthony f	4-5	0-0	1-3	4	6	10	5	9	0	3	0	1	19
32	WILLIAMS, Jack f	2-3	1-2	0-0	0	3	3	5	5	1	1	2	0	23
04	GALLINAT, Roberto g	6-14	2-6	1-2	0	4	4	3	15	2	2	0	1	37
25	SMALL, Kendall g	4-8	0-0	0-2	1	1	2	5	8	2	3	0	3	22
01	DORSEY, Lafayette	2-10	1-4	2-2	0	3	3	0	7	1	1	0	2	23
03	REYNOLDS, Miles	6-15	0-1	8-9	0	3	3	0	20	3	1	0	1	30
14	TINSLEY, Max	0-0	0-0	0-0	0	0	0	0	0	0	0	0	0	0+
24	OKONKWO, Namdi	5-6	0-0	0-1	2	1	3	5	10	1	0	1	0	19
	Team				1	0	1							
	Totals	31-68	4-14	14-21	10	25	35	27	80	11	12	3	9	200

FG % 1st Half: 14-39 35.9% 2nd half: 17-29 58.6% Game: 31-68 45.6% 3FG % 1st Half: 1-9 11.1% 2nd half: 3-5 60.0% Game: 4-14 28.6% Game: 14-66.7% Game: 4-16.67% Game: 4-17 66.7%

Deadball Rebounds

STANFORD 89 • 2-0

			Total	3-Ptr		Rel	ooun	ds							
##	Player		FG-FGA	FG-FGA	FT-FTA	Off	Def	Tot	PF	TP	Α	TO	Blk	Stl	Min
10	Humphrey, Michael	f	6-12	2-3	12-14	3	15	18	4	26	0	3	2	0	31
22	Travis, Reid	f	7-12	0-2	9-10	1	5	6	3	23	3	1	0	1	34
01	Davis, Daejon	g	1-2	0-0	2-2	0	1	1	4	4	5	3	0	2	26
04	White, Isaac	g	2-7	1-6	0-0	0	0	0	1	5	2	2	0	0	23
11	Pickens, Dorian	g	3-10	2-8	3-3	1	5	6	2	11	4	3	0	1	31
02	Cartwright, Robert		2-5	1-3	4-4	0	0	0	3	9	5	1	0	1	23
05	Pugh, Kodye		0-0	0-0	0-0	0	0	0	0	0	0	0	0	0	2
13	Da Silva, Oscar		1-3	0-0	5-6	3	3	6	3	7	0	0	2	1	21
20	Sharma, Josh		2-4	0-2	0-0	0	1	1	3	4	0	1	0	0	9
33	Stanback, Trevor		0-0	0-0	0-0	0	0	0	0	0	0	0	0	0	0+
	Team					0	2	2							
	Totals		24-55	6-24	35-39	8	32	40	23	89	19	14	4	6	200

FG % 1st Half: 15-32 46.9% 2nd half: 9-23 39.1% Game: 24-55 43.6% 3FG % 1st Half: 4-12 33.3% 2nd half: 2-12 16.7% Game: 6-24 25.0% FT % 1st Half: 19-19 10.00. 2nd half: 16-20 80.0% Game: 35-39 89.7%

Deadball Rebounds

Officials: David Hall, Kevin Brill, Jim Schipper Technical fouls: PACIFIC-None. STANFORD-None. Attendance: 3103

Score by periods	1st	2nd	Total
PACIFIC	31	49	80
STANFORD	53	36	89

Last FG - PAC 2nd-02:04, STAN 2nd-02:48. Largest lead - PAC by 4 1st-17:05, STAN by 25 1st-01:42. PAC led for 02:46. STAN led for 35:09. Game was tied for 01:49. In Off 2nd Fast
oints Paint T/O Chance Break Bench
AC 42 10 15 2 37
FAN 36 14 8 2 20

Score tied - 2 times. Lead changed - 1 time.

EASTERN WASHINGTON 67, STANFORD 61 NOVEMBER 14, 2017 • MAPLES PAVILION • STANFORD, CALIF.

Rehounds

Official Basketball Box Score -- Game Totals -- Final Statistics EASTERN WASHINGTON vs STANFORD 11/14/17 8:00 p.m. at Stanford, Calif. (Maples Pavilion)

3-Ptr

EASTERN WASHINGTON 67 • 2-1

##	Player		FG-FGA	FG-FGA	FT-FTA	Off	Def	Tot	PF	TP	Α	TO	Blk	Stl	Min
14	PEATLING, Mason	f	0-2	0-0	1-2	2	0	2	3	1	0	0	0	1	12
15	GRICIUNAS, Benas	С	2-8	1-5	1-2	1	9	10	3	6	0	3	0	0	27
04	WASHINGTON, Sir	g	1-5	1-2	0-2	1	1	2	2	3	2	1	0	0	22
13	VULIKIC, Luka	g	3-7	0-0	0-0	1	3	4	2	6	1	1	1	1	28
32	BLIZNYUK, Bogdan	g	6-12	2-3	9-10	0	5	5	3	23	2	4	1	1	36
02	GIBSON, Ty		4-7	3-6	0-1	0	3	3	4	11	1	1	0	0	27
05	POLANCO, Richard		0-1	0-1	0-0	0	0	0	1	0	0	0	1	0	2
10	DAVISON, Jacob		0-3	0-1	0-0	1	0	1	2	0	0	0	0	0	4
11	PERRY, Jack		2-5	2-5	1-3	0	2	2	1	7	1	0	0	0	14
34	HUNT, Jesse		4-7	2-2	0-0	1	7	8	3	10	1	1	1	0	28
	Team					0	4	4							
	Totals		22-57	11-25	12-20	7	34	41	24	67	8	11	4	3	200
FG % 1st Half: 12-30 40.0% 2nd half: 10-27 37.0% Game: 22-57 38.6% Deadbal 3FG % 1st Half: 7-14 50.0% 2nd half: 4-11 36.4% Game: 11-25 44.0% Rebound FT % 1st Half: 2-4 50.0% 2nd half: 10-16 62.5% Game: 12-20 60.0% 3												ebound			

STANFORD 61 • 2-1

			Total	3-Ptr		Re	bour	ıds							
##	Player		FG-FGA	FG-FGA	FT-FTA	Off	Def	Tot	PF	TP	Α	TO	Blk	Stl	Min
10	Humphrey, Michael	f	3-13	0-4	2-3	1	10	11	4	8	0	1	2	1	35
13	Da Silva, Oscar	f	5-9	0-0	2-2	6	11	17	5	12	0	2	0	1	38
22	Travis, Reid	f	6-14	0-2	8-10	1	4	5	3	20	1	0	0	0	32
01	Davis, Daejon	g	0-5	0-0	2-4	3	3	6	1	2	3	4	0	0	32
04	White, Isaac	g	2-10	1-7	0-0	0	2	2	3	5	3	0	0	0	36
02	Cartwright, Robert		4-8	1-3	3-6	0	2	2	3	12	1	0	0	1	20
20	Sharma, Josh		1-3	0-0	0-2	0	0	0	0	2	0	1	0	0	7
	Team					1	1	2							
	Totals		21-62	2-16	17-27	12	33	45	19	61	8	8	2	3	200

FG % 1st Half: 10-30 33.3% 2nd half: 11-32 34.4% Game: 21-62 33.9% Deadbal 3FG % 1st Half: 1-7 14.3% 2nd half: 11-9 11.1% Game: 21-6 12.5% Rebound FT % 1st Half: 6-11 54.5% 2nd half: 11-16 68.9% Game: 17-27 63.0% 5

Officials: Dick Cartmell, Verne Harris, John Paul Guerrero Technical fouls: EASTERN WASHINGTON-None. STANFORD-None. Attendance: 2799

Score by periods	1st	2nd	Total
EASTERN WASHINGTON	33	34	67
STANFORD	27	34	61

Last FG - EWU 2nd-03:52, STAN 2nd-00:02. Largest lead - EWU by 11 2nd-17:35, STAN by 7 1st-16:13. EWU led for 29:52. STAN led for 08:17. Game was tied for 01:51. | In Off | 2nd | Fast | Paint | T/O | Chance | Break | Bench | EWU | 20 | 11 | 1 | 0 | 28 | STAN | 38 | 17 | 12 | 2 | 14 |

Score tied - 2 times. Lead changed - 1 time.

STANFORD 73, NORTHEASTERN 59 NOVEMBER 17, 2017 • MAPLES PAVILION • STANFORD, CALIF.

Rebounds

Official Basketball Box Score -- Game Totals -- Final Statistics NORTHEASTERN vs STANFORD 11/17/17 3:00 p.m. at Stanford, Calif. (Maples Pavilion)

Total 3-Ptr

NORTHEASTERN 59 • 2-1

##	Player		FG-FGA	FG-FGA	FT-FTA	Off	Def	Tot	PF	TP	Α	TO	Blk	Stl	Min
14	Boursiquot, Maxime	f	3-7	0-2	0-0	1	3	4	2	6	1	0	0	0	27
30	Green, Anthony	С	2-2	0-0	0-2	4	2	6	2	4	0	2	1	0	16
02	Brace, Bolden	g	5-10	3-7	0-0	3	5	8	2	13	3	1	1	0	30
04	Pusica, Vasa	g	2-7	1-4	0-0	0	4	4	1	5	0	1	0	1	28
20	Begley, Devon	g	2-11	1-6	3-6	1	1	2	2	8	4	2	1	0	26
00	Cook, Derrick		0-0	0-0	0-0	0	0	0	0	0	0	0	0	0	4
01	Occeus, Shawn		2-5	0-2	0-0	0	0	0	2	4	0	2	0	1	12
03	Strong, Jason		0-1	0-0	0-0	0	0	0	0	0	0	0	0	0	1
11	Miller, Jeremy		0-2	0-2	0-0	1	3	4	1	0	1	1	0	0	11
13	Franklin, Myles		0-0	0-0	0-0	0	0	0	0	0	0	0	0	0	2
22	Gresham, Donnell		5-8	4-6	1-1	0	0	0	1	15	0	0	1	1	21
33	Murphy, Tomas		2-8	0-3	0-0	3	2	5	2	4	2	5	0	0	22
	Team					1	2	3				1			
	Totals		23-61	9-32	4-9	14	22	36	15	59	11	15	4	3	200

FG % 1st Half: 10-31 32.3% 2nd half: 13-30 43.3% Game: 23-61 37.7% 3FG % 1st Half: 4-18 22.2% 2nd half: 5-14 35.7% Game: 9-32 28.1% FT % 1st Half: 0-4 0.0% 2nd half: 4-5 80.0% Game 4-9 44.7%

Deadbal Rebound 2

STANFORD 73 ● 3-1

		· IOtal				Jour	ius							
##	Player	FG-FGA	FG-FGA	FT-FTA	Off	Def	Tot	PF	TP	Α	TO	Blk	Stl	Min
10	Humphrey, Michael f	6-11	2-2	3-3	5	6	11	2	17	1	1	0	1	31
13	Da Silva, Oscar f	2-5	1-2	0-0	2	2	4	3	5	0	0	1	0	26
22	Travis, Reid f	7-14	0-0	2-4	0	4	4	2	16	2	1	0	3	40
01	Davis, Daejon g	4-10	0-1	2-4	0	4	4	4	10	6	5	0	1	27
04	White, Isaac g	5-7	3-3	4-4	0	4	4	0	17	1	1	0	0	35
02	Cartwright, Robert	2-7	0-3	0-0	0	4	4	2	4	4	1	0	2	28
20	Sharma, Josh	2-2	0-0	0-0	1	2	3	0	4	0	1	1	0	11
25	Pagon, Blake	0-0	0-0	0-0	0	0	0	0	0	0	0	0	0	2
	Team				1	1	2				2			
	Totals	28-56	6-11	11-15	9	27	36	13	73	14	12	2	7	200

FG % 1st Half: 14-30 46.7% 2nd half: 14-26 53.8% Game: 28-56 50.0% 3FG % 1st Half: 3-5 60.0% 2nd half: 3-6 50.0% Game: 6-11 54.5% FT % 1st Half: 2-3 66.7% 2nd half: 9-12 75.0% Game: 11-15 73.3%

Officials: Eric Curry, Steve Olson, Glen Mayberry Technical fouls: NORTHEASTERN-None. STANFORD-None. Attendance: 2998

Score by periods	1st	2nd	Total
NORTHEASTERN	24	35	59
STANFORD	33	40	73

Last FG - NU 2nd-04:15, STAN 2nd-01:10. Largest lead - NU by 1 1st-14:26, STAN by 19 2nd-10:43. NU led for 00:34. STAN led for 38:49. Game was tied for 00:37. | In Off | 2nd | Fast | Points | Paint | T/O | Chance | Break | Bench | NU | 28 | 18 | 8 | 2 | 23 | STAN | 38 | 11 | 12 | 0 | 8

Score tied - 0 times.

#9 NORTH CAROLINA 96, STANFORD 72 NOVEMBER 20, 2017 • MAPLES PAVILION • STANFORD, CALIF.

#7 FLORIDA 108, STANFORD 87

NOVEMBER 23, 2017 • VETERANS MEMORIAL COLISEUM • PORTLAND, ORE.

Official Basketball Box Score -- Game Totals -- Final Statistics #9 NORTH CAROLINA vs STANFORD 11/20/17 8:30 p.m. at Stanford, Calif. (Maples Pavilion)

#9 NORTH CAROLINA 96 • 3-0 Total 3-Ptr

			IULai	J-FU		. rei	Jour	ius							
	Player		FG-FGA	FG-FGA	FT-FTA	Off	Def	Tot	PF	TP	Α	TO	Blk	Stl	Min
15	Garrison Brooks	f	0-1	0-0	0-0	0	3	3	4	0	0	2	0	0	12
32	Luke Maye	f	6-15	0-2	0-2	2	7	9	3	12	5	1	0	0	31
01	Theo Pinson	g	4-8	0-1	1-2	1	4	5	1	9	2	2	0	0	29
02	Joel Berry II	g	10-19	5-11	4-4	1	0	1	2	29	3	2	0	0	30
24	Kenny Williams	g	7-11	6-8	0-0	1	3	4	1	20	3	1	0	1	31
00	Seventh Woods		1-4	0-1	0-0	0	2	2	0	2	1	1	0	1	12
03	Andrew Platek		1-3	0-1	0-0	1	0	1	1	2	0	1	1	1	14
05	Jalek Felton		2-5	0-2	1-2	0	2	2	2	5	1	1	0	1	14
11	Shea Rush		0-0	0-0	0-0	0	1	1	0	0	0	0	0	0	2
21	Sterling Manley		3-4	0-0	1-1	2	3	5	4	7	0	3	0	0	12
22	Walker Miller		0-0	0-0	0-0	0	1	1	0	0	0	0	0	0	2
25	Aaron Rohlman		1-1	0-0	0-0	0	0	0	0	2	0	0	0	0	2
42	Brandon Huffman		2-2	0-0	4-4	1	4	5	4	8	0	0	0	0	9
	Team					1	2	3							
	Totals		37-73	11-26	11-15	10	32	42	22	96	15	14	1	4	200

FG % 1st Half: 18-37 48.6% 2nd half: 19-36 52.8% Game: 37-73 50.7% 3FG % 1st Half: 8-18 44.4% 2nd half: 3-8 37.5% Game: 11-26 42.3% FT % 1st Half: 6-8 75.0% 2nd half: 5-7 71.4% Game: 11-15 73.3%

Total 2-Dtr

STANFORD 72 • 3-2

		IULai	3-PU		Rei	Jour	ius .							
0.0	Player	FG-FGA	FG-FGA	FT-FTA	Off	Def	Tot	PF	TP	Α	TO	Blk	Stl	Min
10	Humphrey, Michael f	3-8	2-2	2-2	1	3	4	3	10	2	1	0	1	24
13	Da Silva, Oscar f	2-4	1-2	0-1	0	2	2	5	5	1	4	2	0	21
22	Travis, Reid f	8-13	1-3	4-9	1	5	6	3	21	2	3	0	3	34
01	Davis, Daejon g	3-5	0-0	4-6	0	8	8	3	10	3	5	0	1	28
04	White, Isaac g	7-12	3-7	3-4	0	1	1	1	20	0	2	0	0	34
02	Cartwright, Robert	0-5	0-1	2-4	0	4	4	1	2	4	1	0	2	26
05	Pugh, Kodye	0-4	0-3	0-0	0	0	0	2	0	2	3	0	0	14
20	Sharma, Josh	1-4	0-1	2-2	1	1	2	0	4	0	0	2	0	13
25	Pagon, Blake	0-0	0-0	0-0	0	0	0	0	0	0	0	0	0	2
33	Stanback, Trevor	0-1	0-0	0-0	1	1	2	0	0	0	0	0	1	4
	Team				3	0	3							
	Totals	24-56	7-19	17-28	7	25	32	18	72	14	19	4	8	200

FG % 1st Half: 13-28 46.4% 2nd half: 11-28 39.3% Game: 24-56 42.9% 3FG % 1st Half: 4-10 40.0% 2nd half: 3-9 33.3% Game: 7-19 36.8% FT % 1st Half: 6-13 46.2% 2nd half: 11-15 73.3% Game: 17-28 60.8%

Deadball Rebounds 4,3

Officials: David Hall, Randy McCall, Keith Kimble Technical fouls: #9 NORTH CAROLINA-None. STANFORD-Travis, Reid. Attendance: 7233

Score by periods 1st 2nd Total

#9 NORTH CAROLINA 50 46 **96**STANFORD 36 36 **72** Last FG - NC 2nd-00:11, STAN 2nd-03:00. Largest lead - NC by 24 2nd-00:11, STAN by 5 1st-15:49. NC led for 34:57, STAN led for 02:18, Game was tied for 02:35. | In Off 2nd Fast | Points | Paint T/O | Chance Break | Bench | NC | 40 | 25 | 18 | 8 | 26 | 25 | 25 | 38 | 6 | 6 |

Score tied - 2 times. Lead changed - 2 times.

Official Basketball Box Score -- Game Totals -- Final Statistics #7 Florida vs STANFORD

11/23/17 at Veterans Memorial Coliseum, Portland, OR

#7 Florida 108 • 4-0

		1013	1 3-Ptr		ĸe	Dour	ıas							
**	Player	FG-F0	A FG-FGA	FT-FTA	Off	Def	Tot	PF	TP	Α	TO	Blk	Stl	Min
25	Stone, Keith	1-7	1-1	2-3	0	3	3	1	5	1	0	0	2	20
03	Hudson, Jalen	5-9	4-7	3-3	0	2	2	2	17	1	1	1	1	25
04	Koulechov, Egor	10-1		1-1	0	2	2	2	26	2	0	0	1	23
05	Allen, KeVaughn	2-4	1-2	4-4	1	3	4	3	9	4	1	1	3	24
11	Chiozza, Chris	5-6	2-3	2-2	1	2	3	1	14	11	2	0	4	24
00	Okauru, Mike	6-7	2-3	1-2	0	2	2	2	15	2	1	1	0	20
01	Johnson, Chase	1-4	0-0	2-2	1	1	2	0	4	0	0	1	1	12
12	Gak, Gorjok	0-1	0-0	0-0	0	2	2	4	0	0	1	0	0	14
14	Krause, Mak	1-2	0-0	1-2	0	0	0	0	3	0	0	0	0	5
21	Bassett, Dontay	1-1	0-0	0-0	1	1	2	5	2	1	1	0	1	10
22	Fava, Andrew	0-0	0-0	0-0	0	0	0	1	0	0	1	0	0	4
24	Ballard, Deaundrae	6-1	0-1	1-2	0	0	0	4	13	1	2	0	0	19
	Team				2	3	5				1			
	Totals	38-6	5 15-22	17-21	6	21	27	25	108	23	11	4	13	200

FG % 1st Half: 20-32 62.5% 2nd half: 18-33 54.5% Game: 38-65 58.5% 3FG % 1st Half: 13-18 72.2% 2nd half: 2-4 50.0% Game: 15-22 68.2% FT % 1st Half: 5-6 83.3% 2nd half: 12-15 80.0% Game: 17-21 81.0%

STANFORD 87 • 3-3

31	ANI OKD 67 4 3-3														
			Total	3-Ptr		Rel	boun	ds							
##	Player		FG-FGA	FG-FGA	FT-FTA	Off	Def	Tot	PF	TP	Α	TO	Blk	Stl	Min
10	Humphrey, Michael	f	3-4	0-0	4-4	0	1	1	4	10	0	2	1	0	18
13	Da Silva, Oscar	f	2-5	1-3	2-2	1	4	5	4	7	1	2	1	1	28
22	Travis, Reid	f	6-12	1-3	10-11	0	5	5	3	23	1	5	0	1	30
01	Davis, Daejon	g	4-5	0-0	1-1	1	2	3	3	9	7	6	0	0	29
04	White, Isaac	g	1-7	1-5	2-2	0	2	2	0	5	1	0	0	0	24
02	Cartwright, Robert		6-10	2-4	3-3	0	2	2	2	17	4	2	0	3	23
05	Pugh, Kodye		1-1	0-0	1-2	0	1	1	0	3	0	1	0	0	11
15	Herenton, Rodney		0-0	0-0	2-2	0	0	0	0	2	0	0	0	0	2
20	Sharma, Josh		3-5	2-2	1-4	1	5	6	4	9	0	0	0	0	20
25	Pagon, Blake		0-0	0-0	0-1	0	1	1	2	0	1	0	0	0	13
33	Stanback, Trevor		1-1	0-0	0-0	0	0	0	0	2	0	0	0	1	2
	Team					2	0	2							
	Totals		27-50	7-17	26-32	5	23	28	22	87	15	18	2	6	200

FG % 1st Half: 15-28 53.6% 2nd half: 12-22 54.5% Game: 27-50 54.0% 3FG % 1st Half: 2-7 28.6% 2nd half: 5-10 50.0% Game: 7-17 41.2% FT% 1st Half: 7-9 77.8% 2nd half: 19-23 82.6% Game: 26-32 81.36

Officials: Tony Padillia, Joe Lindsay, Tony Chiazza Technical fouls: #7 Florida-None. STANFORD-None. Attendance: 7878
Dontay Bassett fouls out with 5:00 left in the 2nd half

 Score by periods
 1st
 2nd
 Total

 #7 Florida
 58
 50
 108

 STANFORD
 39
 48
 87

Last FG - UF 2nd-01:16, STAN 2nd-01:48. Largest lead - UF by 38 2nd-08:28, STAN None. UF led for 39:41. STAN led for 00:00. Game was tied for 00:19.

Points UF STAN

OHIO STATE 79, STANFORD 71

NOVEMBER 24, 2017 • MODA CENTER • PORTLAND, ORE.

Official Basketball Box Score -- Game Totals -- Final Statistics STANFORD vs Ohio State 11/24/17 6:10 p.m. at Moda Center, Portland, Ore.

STANFORD 71 • 3-4

			Total	3-Ptr		Rel	bour	ıds							
##	Player		FG-FGA	FG-FGA	FT-FTA	Off	Def	Tot	PF	TP	Α	TO	Blk	Stl	Min
10	Humphrey, Michael	f	3-11	1-2	2-2	1	8	9	5	9	0	1	0	3	31
13	Da Silva, Oscar	f	5-7	2-2	2-2	2	1	3	3	14	2	1	1	2	37
22	Travis, Reid	f	4-13	0-2	6-9	2	4	6	5	14	2	3	0	1	31
01	Davis, Daejon	g	5-11	0-2	5-10	0	4	4	5	15	3	3	1	0	26
03	White, Isaac	g	2-8	1-6	4-4	0	1	1	2	9	0	4	0	0	33
02	Cartwright, Robert		3-10	2-7	0-0	0	1	1	2	8	1	1	0	0	24
05	Pugh, Kodye		0-1	0-0	0-1	1	0	1	1	0	3	0	0	0	6
20	Sharma, Josh		0-0	0-0	2-2	1	2	3	2	2	0	0	2	0	9
25	Pagon, Blake		0-0	0-0	0-0	0	0	0	0	0	0	0	0	0	3
	Team					6	4	10							
	Totals		22-61	6-21	21-30	13	25	38	25	71	11	13	4	6	200
FG % 1st Half: 10-27 37.0% 2nd half: 12-34 35.3% Game: 22-61 36.1% Deadbit 3FG % 1st Half: 5-11 45.5% 2nd half: 11-10 10.0% Game: 6-21 28.6% Reboun FT % 1st Half: 7-9 77.8% 2nd half: 14-21 66.7% Game: 21-30 70.0%													eboun		

Ohio State 79 • 5-1

##	Player		FG-FGA	FG-FGA	FT-FTA	Off	Def	Tot	PF	TP	Α	то	Blk	Stl	Min
01	Tate, Jae'Sean	f	5-12	0-1	4-5	3	7	10	5	14	3	2	0	0	34
33	Bates-Diop, Keita	f	6-13	4-7	2-2	1	10	11	3	18	0	2	2	2	37
34	Wesson, Kaleb	f	3-7	0-1	4-6	1	2	3	5	10	1	1	0	0	21
02	Jallow, Musa	ا و	1-7	0-1	0-0	0	0	0	4	2	2	4	0	0	24
03	Jackson, C.J.	g	7-14	4-6	5-6	2	4	6	4	23	3	1	1	1	36
00	Potter, Micah		1-1	0-0	0-0	2	0	2	0	2	1	1	0	0	6
13	Dakich, Andrew		1-1	0-0	4-4	1	3	4	0	6	2	2	0	0	20
15	Williams, Kam		0-4	0-3	0-0	0	0	0	1	0	1	0	0	0	12
24	Wesson, Andre		1-2	1-2	1-2	1	0	1	3	4	0	1	0	0	10
	Team					2	4	6							
	Totals		25-61	9-21	20-25	13	30	43	25	79	13	14	3	3	200

Rebounds

Total 3-Ptr

Officials: Brian Dorsey, Ted Valentine, Deldre Carr Technical fouls: STANFORD-None. Ohio State-None. Attendance: 14274 PK80 Session 7

Score by periods	1st	2nd	Total
STANFORD	32	39	71
Ohio State	32	47	79

Last FG - STAN 2nd-00:06, OSU 2nd-04:13. Largest lead - STAN by 10 1st-02:51, OSU by 10 2nd-14:00. STAN led for 12:57. OSU led for 23:32. Game was tied for 03:27.

Off 2nd Fast T/O Chance Break Bench 8 16 4 10 14 14 4 12

PORTLAND STATE 87, STANFORD 78

NOVEMBER 26, 2017 • VETERANS MEMORIAL COLISEUM • PORTLAND, ORE.

Official Basketball Box Score -- Game Totals -- Final Statistics Portland State vs STANFORD L1/26/17 6:30 PM at Portland, Ore. (Memorial Coliseum)

Total 3-Ptr

Portland State 87 • 5-2

##	Player		FG-FGA	FG-FGA	FT-FTA	Off	Def	Tot	PF	TP	Α	ТО	Blk	Stl	Min
01	HOLLINS, Brandon	f	0-2	0-0	0-0	2	0	2	1	0	0	1	0	0	13
14	EDWARDS, Ryan	С	1-6	0-1	2-2	0	3	3	2	4	1	1	4	0	21
00	CANDA, Bryce	g	6-15	1-6	4-6	1	3	4	2	17	1	1	1	4	39
03	NORTH, Deontae	g	6-19	1-6	9-10	3	4	7	2	22	1	2	1	3	36
11	STRICKLAND, Deante	g	2-3	2-3	0-0	0	2	2	1	6	1	1	0	1	15
02	MAYHEW, Michael		3-6	2-4	4-4	1	1	2	4	12	0	2	0	5	20
04	RUMEL, Brendan		0-1	0-0	3-4	2	0	2	0	3	0	0	0	1	2
05	FARRIS, Traylin		3-9	0-0	2-4	4	1	5	4	8	0	0	1	1	17
13	ORME, Jamie		1-1	0-0	0-0	2	1	3	4	2	1	0	0	0	6
23	WOODS, Holland		4-8	2-4	3-3	1	0	1	2	13	1	2	0	3	31
	Team					1	1	2							
	Totals		26-70	8-24	27-33	17	16	33	22	87	6	10	7	18	200

Rebounds

FG % 1st Half: 12-39 30.8% 2nd half: 14-31 45.2% Game: 26-70 37.1% 3FG % 1st Half: 1-9 11.1% 2nd half: 7-15 46.7% Game: 8-24 33.3% FT % 1st Half: 10-12 83.3% 2nd half: 17-21 81.0% Game: 27-33 81.3%

STANFORD 78 • 3-5

		Total	3-PLF		. Rei	Jour	ius							
##	Player	FG-FGA	FG-FGA	FT-FTA	Off	Def	Tot	PF	TP	Α	TO	Blk	Stl	Min
10	Humphrey, Michael f	3-6	0-0	0-0	1	4	5	4	6	1	4	0	0	20
13	Da Silva, Oscar f	2-5	0-0	0-1	2	6	8	5	4	1	3	1	0	33
22	Travis, Reid f	10-18	0-0	8-11	6	8	14	3	28	1	4	0	0	34
01	Davis, Daejon g	2-5	1-2	3-6	1	3	4	1	8	5	11	1	0	32
03	White, Isaac g	3-8	3-7	2-2	0	4	4	2	11	1	2	0	2	22
02	Cartwright, Robert	7-10	3-4	2-2	0	0	0	4	19	2	2	1	1	25
15	Herenton, Rodney	0-0	0-0	0-0	0	0	0	0	0	0	0	0	0	1
20	Sharma, Josh	1-1	0-0	0-0	1	3	4	5	2	0	2	2	0	15
25	Pagon, Blake	0-1	0-1	0-0	0	2	2	1	0	1	0	0	0	18
33	Stanback, Trevor	0-0	0-0	0-0	0	0	0	0	0	0	0	0	0	0+
	Team				2	0	2							
	Totals	28-54	7-14	15-22	13	30	43	25	78	12	28	5	3	200

FG % 1st Half: 18-33 54.5% 2nd half: 10-21 47.6% Game: 28-54 51.9% 3FG % 1st Half: 3-6 50.0% 2nd half: 4-8 50.0% Game: 7-14 50.0% FT % 1st Half: 5-7 71.4% 2nd half: 10-15 66.7% Game: 15-22 68.2% Deadball Rebounds 2,1

Officials: Anthony Jordan, Joe Lindsay, Byron Jarrett echnical fouls: Portland State-None. STANFORD-None. httendance: 2771

Score by periods	1st	2nd	Total
Portland State	35	52	87
STANFORD	44	34	78

ast FG - PSU 2nd-01:48, STAN 2nd-00:17. argest lead - PSU by 17 2nd-01:48, STAN by 14 1st-02:47. 'SU led for 12:13. STAN led for 23:59. Game was tied for 03:26.

T/O Chance Break Bench 40 13 6 38 19 19 0 21

Score tied - 2 times. Lead changed - 4 times.

STANFORD 70, MONTANA 54 NOVEMBER 29, 2017 • MAPLES PAVILION • STANFORD, CALIF.

LONG BEACH STATE 76, STANFORD 68 DECEMBER 3, 2017 • WALTER PYRAMID • LONG BEACH, CALIF.

Official Baskethall Box Score -- Game Totals -- Final Statistics MONTANA vs STANFORD 11/29/17 7:00 p.m. at Stanford, Calif. (Maples Pavilion)

MONTANA 54 • 4-3

			Total	3-Ptr		Ret	oun	ds							
##	Player		FG-FGA	FG-FGA	FT-FTA	Off	Def	Tot	PF	TP	Α	TO	Blk	Stl	Min
15	AKOH, Jamar	f	3-6	0-0	0-1	3	4	7	4	6	1	1	0	0	21
20	KRSLOVIC, Fabijan	f	0-3	0-0	0-0	2	4	6	4	0	1	0	2	2	27
00	OGUINE, Michael	g	6-15	1-5	6-6	4	2	6	4	19	1	4	2	1	33
14	RORIE, Ahmaad	g	1-12	0-7	2-2	0	4	4	3	4	3	1	0	0	31
24	MOOREHEAD, Bobby	g	6-17	3-10	1-1	3	2	5	2	16	1	2	0	3	35
01	FALLS, Timmy		0-2	0-2	1-2	0	0	0	0	1	0	0	0	0	11
04	PRIDGETT, Sayeed		2-8	0-1	2-5	0	2	2	4	6	0	0	1	0	25
05	NICHOLAS, Karl		1-2	0-0	0-0	1	2	3	3	2	0	1	0	0	12
40	BESOVIC, Admir		0-0	0-0	0-0	1	0	1	3	0	0	1	0	0	5
	Team					0	0	0				1			
	Totals		19-65	4-25	12-17	14	20	34	27	54	7	11	5	6	200

FG % 1st Half: 9-30 30.0% 2nd half: 10-35 28.6% 3FG % 1st Half: 2-9 22.2% 2nd half: 2-16 12.5% FT % 1st Half: 5-6 83.3% 2nd half: 7-11 63.6% Game: 19-65 29.2% Deadball Rebounds Game: 4-25 16.0% Game: 12-17 70.6% 0,1

Rebounds

STANFORD 70 • 4-5

		· IOCUI				Jour	us.							
##	Player	FG-FGA	FG-FGA	FT-FTA	Off	Def	Tot	PF	TP	Α	TO	Blk	Stl	Min
10	Humphrey, Michael f	3-6	0-0	6-8	3	9	12	2	12	0	0	1	0	27
13	Da Silva, Oscar f	0-3	0-0	0-0	1	1	2	2	0	1	4	0	0	20
22	Travis, Reid f	8-16	0-1	4-8	1	8	9	3	20	0	3	0	1	39
01	Davis, Daejon g	5-8	1-3	6-6	1	4	5	1	17	4	5	0	0	38
02	Cartwright, Robert g	3-7	1-2	4-4	1	1	2	0	11	5	1	0	1	33
04	White, Isaac	1-6	1-5	1-1	0	1	1	1	4	0	1	0	0	11
20	Sharma, Josh	1-2	0-0	4-6	2	5	7	2	6	0	2	4	2	13
25	Pagon, Blake	0-0	0-0	0-0	0	4	4	3	0	2	2	0	1	19
	Team				2	3	5							
	Totals	21-48	3-11	25-33	11	36	47	14	70	12	18	5	5	200

FG % 1st Half: 11-26 42.3% 2nd half: 10-22 45.5% Game: 21-48 43.8% 3FG % 1st Half: 0-4 0.0% 2nd half: 3-7 42.9% Game: 3-11 27.3% FT % 1st Half: 8-13 61.5% 2nd half: 17-20 85.0% Game: 25-33 75.8%

Total 3-Ptr

Officials: Michael Greenstein, Michael Irving, Deron White Technical fouls: MONTANA-None. STANFORD-None. Attendance: 3145

Score by periods	1st	2nd	Total
MONTANA	25	29	54
STANFORD	30	40	70

Last FG - UM 2nd-03:46, STAN 2nd-00:10. Largest lead - UM by 6 2nd-09:56, STAN by 16 2nd-00:10. UM led for 07:50. STAN led for 25:04. Game was tied for 07:05.

Points T/O Chance Break Bench 21 14 0 9 6 9 0 10 UM STAN

Deadball Rebounds 3,1

Official Basketball Box Score -- Game Totals -- Final Statistics STANFORD vs Long Beach State 12/3/17 2:00 p.m. at Long Beach, Calif. (Walter Pyramid)

STANFORD 68 • 4-6

		. I ULAI	3=PU		. Rei	Douil	ius							
##	Player	FG-FGA	FG-FGA	FT-FTA	Off	Def	Tot	PF	TP	Α	TO	Blk	Stl	Min
10	Humphrey, Michael f	6-11	1-3	0-0	1	5	6	4	13	0	1	0	0	22
13	Da Silva, Oscar f	1-1	0-0	0-1	2	3	5	1	2	1	4	0	2	29
22	Travis, Reid f	10-19	0-2	6-7	6	5	11	3	26	2	3	0	1	39
02	Cartwright, Robert g	3-10	0-3	0-0	0	2	2	2	6	6	4	0	0	40
04	White, Isaac g	6-11	5-10	0-2	0	1	1	1	17	1	1	0	0	38
20	Sharma, Josh	2-4	0-0	0-0	2	4	6	2	4	1	2	1	2	18
25	Pagon, Blake	0-1	0-1	0-0	0	2	2	2	0	1	1	0	0	14
	Team				2	2	4				1			
	Totals	28-57	6-19	6-10	13	24	37	15	68	12	17	1	5	200

FG % 1st Half: 12-29 41.4% 2nd half: 16-28 57.1% 3FG % 1st Half: 3-13 23.1% 2nd half: 3-6 50.0% FT % 1st Half: 2-3 66.7% 2nd half: 4-7 57.1% Game: 28-57 49.1% Game: 6-19 31.6% Game: 6-10 60.0% Deadball Rebounds

Rehounds

Long Beach State 76 • 4-6

l .		. I Otal	J-F CI			Journ	us .							
##	Player	FG-FGA	FG-FGA	FT-FTA	Off	Def	Tot	PF	TP	Α	TO	Blk	Stl	Min
00	Levin, Gabe f	3-5	0-1	7-9	1	3	4	2	13	4	1	0	1	27
05	Riggins, Mason f	4-5	0-0	0-1	0	4	4	2	8	0	0	4	0	23
10	Alberts, Bryan g	6-15	3-8	0-0	1	0	1	0	15	1	0	1	1	37
11	Griffin, Jordan g	8-15	5-9	0-0	0	3	3	0	21	1	1	0	0	34
15	Booker, Deishuan g	4-5	2-3	3-4	0	5	5	4	13	8	2	0	1	38
03	Roberts, Jordan	1-1	0-0	0-0	0	0	0	0	2	0	1	0	1	3
04	Yussuf, Temidayo	1-5	0-0	0-0	2	2	4	3	2	2	2	1	3	17
14	Byers, KJ	1-2	0-1	0-2	2	0	2	0	2	0	2	0	1	11
23	Maxhuni, Edon	0-2	0-0	0-0	0	0	0	1	0	0	1	0	0	10
	Team				1	0	1							
	Totals	28-55	10-22	10-16	7	17	24	12	76	16	10	6	8	200

Total 3-Dtr

FG % 1st Half: 11-27 40.7% 2nd half: 17-28 60.7% 3FG % 1st Half: 3-11 27.3% 2nd half: 7-11 63.6% FT % 1st Half: 2-4 50.0% 2nd half: 8-12 66.7%

Officials: Randall McCall, Tony Padilla, Robert Lehigh Technical fouls: STANFORD-None. Long Beach State-Booker, Deishuan. Attendance: 2564

Score by periods	1st	2nd	Total
STANFORD	29	39	68
Long Beach State	27	49	76

Last FG - STAN 2nd-00:09, LBSU 2nd-01:13. Largest lead - STAN by 5 1st-06:32, LBSU by 11 2nd-00:20. STAN led for 19:42. LBSU led for 12:04. Game was tied for 08:14.

Score tied - 12 times. Lead changed - 12 times.

STANFORD 75, DENVER 62 DECEMBER 15, 2017 • MAPLES PAVILION • STANFORD, CALIF.

Rebounds

Official Basketball Box Score -- Game Totals -- Final Statistics DENVER vs STANFORD 12/15/17 7:00 p.m. at Stanford, Calif. (Maples Pavilion)

Total 3-Ptr

DENVER 62 • 5-7

##	Player		FG-FGA	FG-FGA	FT-FTA	Off	Def	Tot	PF	TP	Α	то	Blk	Stl	Min
11	Jake Krafka	f	1-4	1-2	0-0	0	1	1	5	3	0	1	1	0	15
44	Daniel Amigo	С	7-11	3-3	1-2	2	2	4	4	18	1	6	0	0	27
00	Ade Murkey	g	0-2	0-0	0-0	0	0	0	1	0	0	1	0	0	8
02	Joe Rosga	g	3-9	2-6	4-5	0	5	5	2	12	5	4	0	0	37
05	Jake Pemberton	g	5-13	2-5	1-3	0	6	6	2	13	3	1	0	3	38
10	Jake Holtzmann		0-2	0-1	0-0	1	1	2	0	0	1	1	0	1	16
12	Luke Neff		0-1	0-1	0-0	0	0	0	0	0	0	0	0	0	3
15	Thomas Neff		3-5	1-2	0-0	0	2	2	0	7	4	0	0	1	19
24	Christian Mackey		3-3	0-0	1-2	4	1	5	3	7	1	3	0	0	11
30	Donoven Carlisle		1-2	0-0	0-0	2	0	2	2	2	0	2	0	0	18
32	Abiola Akintola		0-0	0-0	0-2	0	1	1	0	0	0	0	0	0	8
	Team					1	0	1				1			
	Totals		23-52	9-20	7-14	10	19	29	19	62	15	20	1	5	200
												Deadball ebounds 4,3			

STANFORD 75 • 5-6

			Total	3-Ptr		Reb	ooun	ds							
##	Player		FG-FGA	FG-FGA	FT-FTA	Off	Def	Tot	PF	TP	Α	TO	Blk	Stl	Min
05	Pugh, Kodye	f	0-4	0-2	1-2	0	0	0	1	1	0	0	0	0	16
10	Humphrey, Michael	f	3-3	3-3	2-5	1	8	9	3	11	0	3	1	1	32
22	Travis, Reid	f	8-11	1-4	3-6	1	1	2	3	20	2	2	0	1	29
01	Davis, Daejon	g	7-10	3-5	3-5	1	4	5	2	20	5	4	0	5	37
02	Cartwright, Robert	9	1-6	1-5	0-0	0	5	5	1	3	5	0	0	0	24
04	White, Isaac		6-14	4-12	1-2	0	0	0	3	17	1	3	0	1	29
13	Da Silva, Oscar		1-2	1-1	0-0	3	3	6	2	3	2	1	1	1	22
20	Sharma, Josh		0-1	0-0	0-0	0	1	1	1	0	0	1	1	0	8
25	Pagon, Blake		0-0	0-0	0-0	0	0	0	0	0	1	1	0	0	3
	Team					2	0	2							
	Totals	T	26-51	13-32	10-20	8	22	30	16	75	16	15	3	9	200

FG % 1st Half: 13-27 48.1% 2nd half: 13-24 54.2% Game: 26-51 51.0% 3FG % 1st Half: 9-19 47.4% 2nd half: 4-13 30.8% Game: 13-32 40.6% FT % 1st Half: 2-3 66.7% 2nd half: 8-17 47.1% Game: 10-20 50.0%

Officials: Bob Staffen, Eric Curry, Kipp Kissinger Technical fouls: DENVER-None. STANFORD-None. Attendance: 3303

Score by periods	1st	2nd	Total
DENVER	28	34	62
STANFORD	37	38	75

Last FG - DENMBB 2nd-00:41, STAN 2nd-01:59. Largest lead - DENMBB None, STAN by 16 1st-11:46. DENMBB led for 00:00. STAN led for 39:41. Game was tied for 00:19.

Off T/O 15 25 2nd Chance 10 10

Score tied - 0 times. Lead changed - 0 times.

STANFORD 71, SAN FRANCISCO 59 DECEMBER 17, 2017 • MAPLES PAVILION • STANFORD, CALIF.

Official Basketball Box Score -- Game Totals -- Final Statistics SAN FRANCISCO vs STANFORD 12/17/17 3:00 p.m. at Stanford, Calif. (Maples Pavilion)

SAN FRANCISCO 59 • 6-4

			Total	3-FU		IVE	Jour	ius .							
##	Player		FG-FGA	FG-FGA	FT-FTA	Off	Def	Tot	PF	TP	Α	TO	Blk	Stl	Min
10	McCARTHY, Matt	f	2-4	1-1	3-4	1	1	2	4	8	1	2	0	0	16
11	RAITANEN, Remu	f	3-6	1-3	1-2	0	1	1	1	8	1	0	0	1	17
22	FOSTER, Chase	f	5-14	4-9	0-0	5	2	7	3	14	2	1	0	1	34
01	BOUYEA, Jamaree	g	0-1	0-0	0-0	0	2	2	0	0	1	1	1	0	16
25	RATINHO, Jordan	g	1-12	0-9	4-4	1	1	2	1	6	0	1	0	1	26
00	BOUM, Souley		2-6	2-2	8-8	1	3	4	1	14	1	2	0	3	18
02	FERRARI, Frankie		0-6	0-5	2-2	0	2	2	0	2	3	0	0	0	21
05	LULL, Jimbo		1-1	0-0	0-0	0	0	0	0	2	0	1	1	0	5
15	RENFRO, Nate		0-1	0-0	0-0	0	1	1	0	0	0	0	0	1	7
31	POULSEN, Erik		1-4	0-0	1-2	1	0	1	1	3	0	0	0	0	9
34	JURKATAMM, Taavi		1-3	0-1	0-0	1	1	2	4	2	3	0	1	0	26
44	LOEW, Nick		0-0	0-0	0-0	0	0	0	1	0	0	0	0	0	2
45	DJORDJEVIC, Mladen		0-1	0-0	0-0	0	0	0	0	0	0	0	0	0	3
	Team					1	2	3				1			
	Totals		16-59	8-30	19-22	11	16	27	16	59	12	9	3	7	200

FG % 1st Half: 5-26 19.2% 2nd half: 11-33 33.3% Game: 16-59 27.1% 3FG % 1st Half: 1-10 10.0% 2nd half: 7-20 35.0% Game: 8-30 26.7% FT % 1st Half: 10-12 83.3% 2nd half: 9-10 90.0% Game: 19-22 86.4%

STANFORD 71 • 6-6

		lotal	3-Ptr		Ret	ooun	ıds							
##	Player	FG-FGA	FG-FGA	FT-FTA	Off	Def	Tot	PF	TP	Α	TO	Blk	Stl	Min
10	Humphrey, Michael f	3-5	0-1	3-3	2	7	9	3	9	3	3	2	0	26
13	Da Silva, Oscar f	2-4	1-2	2-2	2	4	6	2	7	1	1	1	0	29
22	Travis, Reid f	11-18	2-3	5-6	1	7	8	1	29	0	1	0	0	33
01	Davis, Daejon g	1-3	0-1	0-0	0	2	2	4	2	2	8	0	0	15
02	Cartwright, Robert g	0-5	0-4	3-4	1	3	4	2	3	4	2	0	0	36
04	White, Isaac	2-6	0-3	0-0	0	5	5	2	4	1	2	0	1	28
05	Pugh, Kodye	2-3	0-1	0-0	0	0	0	1	4	0	2	0	0	15
20	Sharma, Josh	5-6	2-3	1-1	1	4	5	4	13	0	1	0	1	16
25	Pagon, Blake	0-0	0-0	0-0	0	0	0	0	0	0	0	0	0	2
	Team				2	0	2							
	Totals	26-50	5-18	14-16	9	32	41	19	71	11	20	3	2	200

FG % 1st Half: 16-31 51.6% 2nd half: 10-19 52.6% Game: 26-50 52.0% FG % 1st Half: 3-11 27.3% 2nd half: 2-7 28.6% Game: 5-18 27.8% FT % 1st Half: 3-4 75.0% 2nd half: 11-12 91.7% Game: 14-16 87.5%

Officials: Mike Scyphers, Gregory Nixon, Kelly Pfeifer Technical fouls: SAN FRANCISCO-None. STANFORD-None. Attendance: 4031

Score by periods	1st	2nd	Total
SAN FRANCISCO	21	38	59
STANFORD	38	33	71

Last FG - USF 2nd-01:07, STAN 2nd-02:40. Largest lead - USF by 3 1st-13:34, STAN by 25 2nd-15:08. USF led for 06:00. STAN led for 32:27. Game was tied for 01:33.

Score tied - 4 times. Lead changed - 12 times.

1,2

NO. 14 KANSAS 75, STANFORD 54 DECEMBER 21, 2017 • GOLDEN 1 CENTER • SACRAMENTO, CALIF.

CALIFORNIA 77, STANFORD 74 DECEMBER 30, 2017 • MAPLES PAVILION • STANFORD, CALIF.

Official Basketball Box Score -- Game Totals -- Final Statistics Kansas vs STANFORD 12/21/17 8:00 p.m. at Sacramento, Calif. (Golden 1 Center)

Kansas 75 • 10-2

		TOLAI	3-Ptr		Ret	Jouri	ius .							
##	Player	FG-FGA	FG-FGA	FT-FTA	Off	Def	Tot	PF	TP	Α	TO	Blk	StI	Min
35	Azubuike, Udoka	12-15	0-0	0-2	4	3	7	3	24	1	2	2	0	26
02	Vick, Lagerald	5-7	2-2	1-1	0	4	4	4	13	2	0	0	1	24
04	Graham, Devonte'	4-12	3-6	3-4	0	3	3	1	14	6	2	0	2	36
10	Mykhailiuk, Svi	7-16	0-5	0-0	1	6	7	0	14	2	1	1	1	37
14	Newman, Malik	3-7	1-3	0-0	1	6	7	1	7	2	0	0	1	32
00	Garrett, Marcus	0-1	0-1	1-3	0	2	2	3	1	1	1	0	2	23
03	Cunliffe, Sam	1-2	0-0	0-0	0	1	1	2	2	1	1	0	0	9
44	Lightfoot, Mitch	0-1	0-1	0-0	2	0	2	4	0	0	3	1	1	13
	Team				1	3	4				1			
	Totals	32-61	6-18	5-10	9	28	37	18	75	15	11	4	8	200

FG % 1st Half: 20-32 62.5% 2nd half: 12-29 41.4% Game: 32-61 52.5% 3FG % 1st Half: 6-13 46.2% 2nd half: 0-5 0.0% Game: 6-18 33.3% FT % 1st Half: 1-1 100.0 2nd half: 4-9 44.4% Game: 5-10 50.0% Deadball Rebounds

STANFORD 54 • 6-7

		To	otal	3-Ptr		Rel	boun	ds							
##	Player	FG-	FGA	FG-FGA	FT-FTA	Off	Def	Tot	PF	TP	Α	TO	Blk	StI	Min
10	Humphrey, Michael f	9-	-17	2-6	0-0	2	5	7	2	20	0	2	1	1	31
13	Da Silva, Oscar	0	-3	0-0	1-2	1	6	7	2	1	2	0	1	1	23
22	Travis, Reid	5-	-12	1-3	1-3	1	3	4	4	12	1	2	0	0	39
01	Davis, Daejon	1	-6	0-0	0-0	3	1	4	1	2	2	4	0	0	20
02	Cartwright, Robert	3	-7	1-3	0-0	3	3	6	2	7	4	5	0	1	33
00	Okpala, Kezie	2	-8	1-2	1-2	0	2	2	3	6	0	0	1	2	28
04	White, Isaac	1	-6	1-5	2-2	0	2	2	0	5	2	1	0	0	19
20	Sharma, Josh	0	-2	0-1	1-2	2	1	3	0	1	0	0	0	0	7
	Team					3	1	4							
	Totals	21	-61	6-20	6-11	15	24	39	14	54	11	14	3	5	200

FG % 1st Half: 12-31 38.7% 2nd half: 9-30 30.0% Game: 21-61 34.4% 3FG % 1st Half: 4-12 33.3% 2nd half: 2-8 25.0% Game: 6-20 30.0% FT% 1st Half: 1-3 33.3% 2nd half: 5-8 62.5% Game: 6-11 54.5%

Officials: Tony Padilla, John Higgins, Mike Greenstein Technical fouls: Kansas-None. STANFORD-Humphrey, Michael. Attendance: 7880

Score by periods	1st	2nd	Total
Kansas	47	28	75
STANFORD	29	25	54

Last FG - KU 2nd-00:46, STAN 2nd-01:10. Largest lead - KU by 21 2nd-01:50, STAN by 2 1st-16:57. KU led for 37:55. STAN led for 00:59. Game was tied for 01:06.

	In	Off	2nd	Fast	
Points	Paint	T/O	Chance	Break	Bench
KU	48	15	6	8	3
STAN	20	9	5	6	12

Score tied - 2 times. Lead changed - 6 times.

Deadball

Official Basketball Box Score -- Game Totals -- Final Statistics CALIFORNIA vs STANFORD
12/30/17 7:00 p.m. at Stanford, Calif. (Maples Pavilion)

CALIFORNIA 77 • 7-7, 1-0

			Total	3-Ptr		Ret	ooun	ds							
**	Player		FG-FGA	FG-FGA	FT-FTA	Off	Def	Tot	PF	TP	Α	TO	Blk	Stl	Min
10	Sueing, Justice	f	7-14	0-3	4-4	3	3	6	2	18	2	0	1	0	32
24	Lee, Marcus	f	9-11	0-0	1-5	1	6	7	4	19	1	4	2	0	28
01	McNeill, Darius	g	5-11	3-6	0-0	0	2	2	5	13	1	2	0	3	33
14	Coleman, Don	g	5-16	1-3	4-4	2	4	6	0	15	3	1	0	2	39
21	Hamilton, Nick	g	0-1	0-1	0-2	0	1	1	1	0	1	0	0	1	14
02	Harris-Dyson, Juhwan		0-1	0-0	0-2	0	1	1	0	0	0	1	0	0	5
12	McCullough, Austin		0-0	0-0	0-0	0	0	0	0	0	0	0	0	0	2
15	Davis, Roman		1-3	0-0	1-2	2	1	3	2	3	1	0	0	0	9
22	Okoroh, Kingsley		2-4	0-0	0-1	2	4	6	4	4	1	1	2	0	20
25	Winston, Deschon		0-0	0-0	0-0	0	0	0	0	0	0	0	0	0	3
34	Anticevich, Grant		2-4	1-2	0-0	0	1	1	4	5	0	0	0	0	10
42	Welle, Cole		0-1	0-0	0-0	0	0	0	2	0	0	0	0	0	5
	Team					2	1	3				1			
	Totals		31-66	5-15	10-20	12	24	36	24	77	10	10	5	6	200

FG % 1st Half: 9-30 30.0% 2nd half: 22-36 61.1% Game: 31-66 47.0% 3FG % 1st Half: 1-6 16.7% 2nd half: 4-9 44.4% Game: 5-15 33.3% FT % 1st Half: 5-10 50.0% Cand half: 5-10 50.0% Game: 10-20 50.0%

STANFORD 74 • 6-8, 0-1

		TOLAI	J-Ft1		I/C	Journ	ius							
##	Player	FG-FGA	FG-FGA	FT-FTA	Off	Def	Tot	PF	TP	Α	TO	Blk	Stl	Min
00	Okpala, Kezie f	3-9	0-1	5-12	1	2	3	2	11	3	2	1	1	37
10	Humphrey, Michael f	7-10	0-1	1-3	2	11	13	5	15	0	1	1	0	28
22	Travis, Reid f	6-13	0-1	3-6	3	5	8	4	15	1	2	0	0	29
01	Davis, Daejon g	1-1	1-1	0-0	0	0	0	3	3	3	2	0	0	24
11	Pickens, Dorian g	3-11	2-6	5-6	1	1	2	3	13	2	2	1	1	31
02	Cartwright, Robert	1-3	1-2	1-2	0	1	1	0	4	3	1	0	0	17
04	White, Isaac	0-2	0-2	0-0	0	1	1	0	0	0	1	0	0	7
05	Pugh, Kodye	0-0	0-0	0-0	1	0	1	0	0	0	0	0	0	2
13	Da Silva, Oscar	1-3	1-3	1-2	0	2	2	2	4	4	1	0	0	14
20	Sharma, Josh	4-7	0-0	1-2	5	2	7	4	9	0	0	1	1	11
	Team				0	1	1							
	Totals	26-59	5-17	17-33	13	26	39	23	74	16	12	4	3	200

FG % 1st Half: 13-27 48.1% 2nd half: 13-32 40.6% Game: 26-59 44.1% 3FG % 1st Half: 3-11 27.3% 2nd half: 2-6 33.3% Game: 5-17 29.4% FT% 1st Half: 8-16 50.0% 2nd half: 9-17 5:29% Game: 17-33 51.5%

Deadball Rebounds 8,2

Officials: Tony Padilla, Keith Kimble, Michael Greenstein Technical fouls: CALIFORNIA-McNeill, Darius. STANFORD-None. Attendance: 4293

Score by periods	1st	2nd	Total
CALIFORNIA	24	53	77
STANFORD	37	37	74

Last FG - CAL 2nd-00:29, STAN 2nd-01:58. Largest lead - CAL by 4 1st-18:35, STAN by 17 1st-02:07. CAL led for 01:59. STAN led for 37:15. Game was tied for 00:46.

Off 2nd Fast T/O Chance Break Bench 16 14 6 12 10 17 0 17

Score tied - 1 time. Lead changed - 2 times

STANFORD 107, UCLA 99 (2OT) JANUARY 4, 2018 • MAPLES PAVILION • STANFORD, CALIF.

Official Basketball Box Score -- Game Totals -- Final Statistics UCLA vs STANFORD

1/4/18 7:15 p.m. at Stanford, Calif. (Maples Pavilion)

UCI A 99 ● 11-4, 2-1

			Total	3-Ptr		Rebounds									
##	Player		FG-FGA	FG-FGA	FT-FTA	Off	Def	Tot	PF	TP	Α	TO	Blk	Stl	Min
14	Goloman, Gyorgy	f	4-7	2-4	4-7	1	1	2	5	14	0	1	1	2	27
40	Welsh, Thomas	С	3-7	1-4	1-3	1	9	10	5	8	1	2	1	2	23
03	Holiday, Aaron	g	10-21	3-7	8-11	1	0	1	3	31	3	1	0	3	48
13	Wilkes, Kris	g	8-15	2-5	0-0	0	3	3	5	18	2	1	0	0	34
23	Ali, Prince	g	5-9	2-3	4-8	3	1	4	4	16	0	0	0	0	34
00	Olesinski, Alex		1-5	0-3	1-2	3	5	8	3	3	1	0	1	0	31
04	Hands, Jaylen		3-10	0-5	1-4	0	4	4	3	7	3	2	0	0	34
05	Smith, Chris		1-3	0-2	0-0	1	3	4	1	2	0	1	0	0	15
34	Okwarabizie, Ikenna		0-0	0-0	0-0	0	2	2	0	0	0	1	0	0	4
	Team					1	3	4							
	Totals		35-77	10-33	19-35	11	31	42	29	99	10	9	3	7	250

FG % 1st Half: 16-35 45.7% 2nd half: 16-29 55.2% OT: 3-13 23.1% Game: 35-77 45.5% Deadball 3FG % 1st Half: 3-12 25.0% 2nd half: 6-13 46.2% OT: 1-8 12.5% Game: 10-33 30.3% Rebounds FT % 1st Half: 6-8 75.0% 2nd half: 6-16 37.5% OT: 7-11 63.6% Game: 19-35 54.3% 5

STANFORD 107 • 7-8, 1-1

		Lotal	3-Ptr		Rebounds									
##	Player	FG-FGA	FG-FGA	FT-FTA	Off	Def	Tot	PF	TP	Α	TO	Blk	Stl	Min
00	Okpala, Kezie f	5-16	0-2	3-6	2	2	4	5	13	1	0	0	0	34
10	Humphrey, Michael f	5-9	1-3	3-3	2	5	7	5	14	0	1	3	0	33
22	Travis, Reid f	6-10	1-1	5-5	3	8	11	5	18	0	3	0	0	26
01	Davis, Daejon g	8-11	1-2	5-8	1	4	5	3	22	7	2	1	0	45
11	Pickens, Dorian g	8-18	6-11	4-5	0	10	10	1	26	2	3	0	2	44
04	White, Isaac	0-1	0-1	2-4	1	1	2	1	2	1	0	0	0	16
05	Pugh, Kodye	0-0	0-0	0-0	0	1	1	0	0	0	0	0	0	0+
13	Da Silva, Oscar	4-5	0-1	0-0	0	5	5	2	8	6	2	1	0	36
20	Sharma, Josh	2-4	0-0	0-1	2	1	3	4	4	0	2	1	0	16
	Team				0	5	5							
	Totals	38-74	9-21	22-32	11	42	53	26	107	17	13	6	2	250

FG % 1st Half: 14-33 42.4% 2nd half: 18-30 60.0% OT: 6-11 54.5% Game: 38-74 51.4% Deadball 3FG % 1st Half: 3-10 30.0% 2nd half: 5-9 55.6% OT: 1-2 50.0% Game: 9-21 42.9% Rebounds FT % 1st Half: 5-7 71.4% 2nd half: 8-13 61.5% OT: 9-12 75.0% Game: 22-32 68.8% 4

Officials: David Hall, Bert Smith, Bob Staffen Technical fouls: UCLA-None. STANFORD-None. Attendance: 4497

Score by periods	1st	2nd	ОТ	OT2	Total
UCLA	41	44	9	5	99
STANFORD	36	49	9	13	107

Last FG - UCLA OT-00:00, STAN OT2-00:34. Largest lead - UCLA by 13 2nd-09:12, STAN by 8 OT2-00:16. UCLA led for 35:15. STAN led for 07:29. Game was tied for 07:16.

Off 2nd Fast T/O Chance Break Bench 19 10 2 12 9 15 4 14

Score tied - 13 times. Lead changed - 13 times.

STANFORD 77, USC 76 JANUARY 7, 2018 • MAPLES PAVILION • STANFORD, CALIF.

Official Basketball Box Score -- Game Totals -- Final Statistics USC vs STANFORD 1/7/18 7:00 p.m. at Stanford, Calif. (Maples Pavilion)

USC 76 • 11-6, 2-2

US	C 70 • 11-0, 2-2														
			Total	3-Ptr		Rebounds									
##	Player		FG-FGA	FG-FGA	FT-FTA	Off	Def	Tot	PF	TP	Α	TO	Blk	Stl	Min
04	Metu, Chimezie	f	10-16	0-2	0-0	2	3	5	4	20	3	3	3	1	35
25	Boatwright, Bennie	f	5-12	3-6	0-0	3	8	11	3	13	0	1	0	0	33
02	Mathews, Jonah	g	0-6	0-2	2-2	0	0	0	1	2	1	0	0	0	22
11	McLaughlin, Jordan	g	6-12	3-6	1-2	0	4	4	0	16	7	2	0	4	36
30	Stewart, Elijah	g	1-4	1-3	0-0	1	1	2	0	3	1	2	0	0	26
00	Aaron, Shaqquan		0-0	0-0	0-0	0	0	0	0	0	0	1	0	0	3
01	Usher, Jordan		1-4	1-2	0-0	0	2	2	0	3	1	0	0	0	13
05	Thornton, Derryck		1-3	0-0	0-0	0	0	0	1	2	0	0	0	1	11
31	Rakocevic, Nick		8-12	0-0	1-2	6	1	7	4	17	0	1	0	1	21
	Team					1	0	1							
	Totals		32-69	8-21	4-6	13	19	32	13	76	13	10	3	7	200

FG % 1st Half: 19-39 48.7% 2nd half: 13-30 43.3% Game: 32-69 46.4% 3FG % 1st Half: 2-12 58.3% 2nd half: 1-9 11.1% Game: 8-21 38.1% FT% 1st Half: 2-4 50.0% 2nd half: 2-2 10.0.0 Game 4-6 66.7%

Deadball Rebounds 2,2

STANFORD 77 • 8-8, 2-1

		Total	3-Ptr		Rebounds									
##	Player	FG-FGA	FG-FGA	FT-FTA	Off	Def	Tot	PF	TP	Α	TO	Blk	Stl	Min
00	Okpala, Kezie f	5-11	0-2	1-2	1	2	3	4	11	0	0	0	3	25
10	Humphrey, Michael f	7-13	1-4	0-0	1	3	4	1	15	1	1	0	0	21
22	Travis, Reid f	10-14	0-2	9-11	7	3	10	2	29	1	1	0	1	35
01	Davis, Daejon g	4-9	1-3	0-0	0	5	5	0	9	6	5	1	2	37
11	Pickens, Dorian g	1-8	0-5	0-2	1	4	5	1	2	3	2	0	0	32
04	White, Isaac	1-2	1-2	0-0	0	2	2	0	3	1	0	0	0	13
05	Pugh, Kodye	0-0	0-0	0-0	0	0	0	0	0	0	1	0	0	2
13	Da Silva, Oscar	2-4	2-3	0-0	0	4	4	2	6	2	1	2	0	30
20	Sharma, Josh	1-2	0-1	0-0	1	0	1	0	2	0	0	0	0	5
	Team				2	1	3							
	Totals	31-63	5-22	10-15	13	24	37	10	77	14	11	3	6	200

FG % 1st Half: 14-32 43.8% 2nd half: 17-31 54.8% Game: 31-63 49.2% 3FG % 1st Half: 3-10 30.0% 2nd half: 2-12 16.7% Game: 5-22 22.7% FT % 1st Half: 5-6 83.3% 2nd half: 5-9 55.6% Game: 10-15 66.7%

Deadball

Officials: Mike Reed, Randy McCall, Keith Kimble Technical fouls: USC-None. STANFORD-None. Attendance: 4087

Score by periods	1st	2nd	Total
USC	47	29	76
STANFORD	36	41	77

Last FG - USC 2nd-00:03, STAN 2nd-00:01. Largest lead - USC by 15 2nd-10:40, STAN by 9 1st-15:19. USC led for 30:21. STAN led for 06:50. Game was tied for 02:49.

STANFORD 79, WASHINGTON STATE 70 JANUARY 11, 2018 • BEASLEY COLISEUM • PULLMAN, WASH.

Official Basketball Box Score -- Game Totals -- Final Statistics STANFORD vs Washington State 1/11/18 6:00 PM at Pullman, Wash.

STANFORD 79 • 9-8, 3-1

51	ANFORD /9 • 9-8, 3-1														
			Total	3-Ptr		Rebounds									
##	Player		FG-FGA	FG-FGA	FT-FTA	Off	Def	Tot	PF	TP	Α	TO	Blk	Stl	Min
13	Da Silva, Oscar	f	2-5	0-2	0-0	1	5	6	2	4	1	0	1	0	31
22	Travis, Reid	f	1-6	0-1	4-7	2	4	6	2	6	2	2	1	2	33
10	Humphrey, Michael	с	0-1	0-1	0-0	0	2	2	4	0	0	3	1	1	20
01	Davis, Daejon	g	6-7	2-3	1-2	0	2	2	4	15	4	0	0	0	17
11	Pickens, Dorian	g	10-14	7-10	1-2	0	1	1	1	28	2	3	0	1	35
00	Okpala, Kezie		6-11	1-2	8-9	1	2	3	3	21	0	3	0	0	29
02	Cartwright, Robert		0-0	0-0	0-0	0	1	1	1	0	3	0	0	0	8
03	White,Isaac		2-8	1-6	0-0	0	0	0	0	5	0	0	0	0	22
05	Pugh, Kodye		0-0	0-0	0-1	0	0	0	1	0	0	1	0	0	2
20	Sharma, Josh		0-0	0-0	0-0	0	1	1	1	0	0	1	0	0	3
	Team					1	2	3							
	Totals		27-52	11-25	14-21	5	20	25	19	79	12	13	3	4	200

FG % 1st Half: 15-27 55.6% 2nd half: 12-25 48.0% Game: 27-52 51.9% 3FG % 1st Half: 6-13 46.2% 2nd half: 5-12 41.7% Game: 11-25 44.0% FT % 1st Half: 2-4 50.0% 2nd half: 12-17 70.6% Game: 14-21 66.7%

Deadball Rebounds 3

Washington State 70 ● 8-8, 0-4

		Total	3-Ptr	Rebounds										
##	Player	FG-FGA	FG-FGA	FT-FTA	Off	Def	Tot	PF	TP	Α	TO	Blk	Stl	Min
40	Hinson,Kwinton f	2-4	1-3	0-0	0	3	3	4	5	0	1	0	0	17
43	Bernstine, Drick f	4-5	0-0	0-2	4	8	12	3	8	2	7	1	0	34
03	Franks,Robert g	3-7	1-3	1-1	2	3	5	4	8	3	6	0	1	29
04	Daniels, Viont'e g	1-2	0-1	4-4	1	2	3	0	6	0	0	0	0	17
22	Flynn, Malachi g	7-21	7-15	3-5	2	5	7	2	24	4	2	0	0	37
05	Acquaah,Milan	4-9	1-2	1-2	1	0	1	4	10	3	0	0	1	19
12	Shpreyregin, Steven	0-0	0-0	0-0	0	0	0	1	0	0	0	0	0	7
13	Pollard,Jeff	4-5	0-0	1-2	4	2	6	0	9	0	4	0	0	19
25	Chidom, Arinze	0-1	0-1	0-0	0	0	0	1	0	0	1	0	0	2
35	Skaggs,Carter	0-4	0-4	0-0	1	0	1	2	0	0	0	0	0	19
	Team				1	0	1				1			
	Totals	25-58	10-29	10-16	16	23	39	21	70	12	22	1	2	200

FG % 1st Half: 17-31 54.8% 2nd half: 8-27 29.6% Game: 25-58 43.1% 3FG % Lst Half: 7-15 46.7% 2nd half: 3-14 21.4% Game: 10-29 34.5% FT% Lst Half: 4-7 57.1% 2nd half: 6-9 66.7% Game: 10-16 62.5%

| FT % 1st Half: 4-7 | 57.170 | 2110 | 1011 | 101 | 101 | 101 | 101 | 101 | 101 | 101 | 101 | 101 | 101 | 101 | 101 | 101 | 101 | 101 | 101 | 101 | 101 | 101 | 101 | 101 | 101 | 101 | 101 | 101 | 101 | 101 | 101 | 101 | 101 | 101 | 101 | 101 | 101 | 101 | 101 | 101 | 101 | 101 | 101 | 101 | 101 | 101 | 101 | 101 | 101 | 101 | 101 | 101 | 101 | 101 | 101 | 101 | 101 | 101 | 101 | 101 | 101 | 101 | 101 | 101 | 101 | 101 | 101 | 101 | 101 | 101 | 101 | 101 | 101 | 101 | 101 | 101 | 101 | 101 | 101 | 101 | 101 | 101 | 101 | 101 | 101 | 101 | 101 | 101 | 101 | 101 | 101 | 101 | 101 | 101 | 101 | 101 | 101 | 101 | 101 | 101 | 101 | 101 | 101 | 101 | 101 | 101 | 101 | 101 | 101 | 101 | 101 | 101 | 101 | 101 | 101 | 101 | 101 | 101 | 101 | 101 | 101 | 101 | 101 | 101 | 101 | 101 | 101 | 101 | 101 | 101 | 101 | 101 | 101 | 101 | 101 | 101 | 101 | 101 | 101 | 101 | 101 | 101 | 101 | 101 | 101 | 101 | 101 | 101 | 101 | 101 | 101 | 101 | 101 | 101 | 101 | 101 | 101 | 101 | 101 | 101 | 101 | 101 | 101 | 101 | 101 | 101 | 101 | 101 | 101 | 101 | 101 | 101 | 101 | 101 | 101 | 101 | 101 | 101 | 101 | 101 | 101 | 101 | 101 | 101 | 101 | 101 | 101 | 101 | 101 | 101 | 101 | 101 | 101 | 101 | 101 | 101 | 101 | 101 | 101 | 101 | 101 | 101 | 101 | 101 | 101 | 101 | 101 | 101 | 101 | 101 | 101 | 101 | 101 | 101 | 101 | 101 | 101 | 101 | 101 | 101 | 101 | 101 | 101 | 101 | 101 | 101 | 101 | 101 | 101 | 101 | 101 | 101 | 101 | 101 | 101 | 101 | 101 | 101 | 101 | 101 | 101 | 101 | 101 | 101 | 101 | 101 | 101 | 101 | 101 | 101 | 101 | 101 | 101 | 101 | 101 | 101 | 101 | 101 | 101 | 101 | 101 | 101 | 101 | 101 | 101 | 101 | 101 | 101 | 101 | 101 | 101 | 101 | 101 | 101 | 101 | 101 | 101 | 101 | 101 | 101 | 101 | 101 | 101 | 101 | 101 | 101 | 101 | 101 | 101 | 101 | 101 | 101 | 101 | 101 | 101 | 101 | 101 | 101 | 101 | 101 | 101 | 101 | 101 | 101 | 101 | 101 | 101 | 101 | 101 | 101 | 101 | 101 | 101 | 101 | 101 | 101 | 101 | 101 | 101 | 101 | 101 | 101 | 101 | 101 | 101 | 101 | 101 | 101 | 101 | 101 | 101 | 101 | 101 | 101 | 101 | 101 | 10

Last FG - STAN 2nd-00:37, WSU 2nd-02:06. Largest lead - STAN by 10 2nd-06:26, WSU by 9 1st-14:37. STAN led for 15:37. WSU led for 23:45. Game was tied for 00:38.

	ın	Off	2nd	Fast		
Points	Paint	T/O	Chance	Break	Bench	
STAN	26	24	6	8	26	
WSU	24	12	10	0	19	

Score tied - 0 times. Lead changed - 3 times.