EAGLE MEN'S BASKETBALL

Monday, Nov. 13, 2017

Contact: Dave Cook (509-359-6334, 280-2502 cell, dcook@ewu.edu)
Internet: HTTP://WWW.GOEAGS.COM or P://WWW.EWU.EDU
Twitter: @ewumbb, @ewuathletics, #GoEags, #BigSkyMBB, @CoachLegans

Facebook: EWU Athletics • Instagram: ewuathletics

EWU Plays at Stanford vs. 2nd-Straight Pac-12 Foe

Eagles face tall task against Cardinal after falling by 10 at Washington

Playing its third game in five days, the Eastern Washington University men's basketball team will face a tall task Tuesday (Nov. 14) when it plays at Stanford at 8 p.m. Pacific time.

The Stanford game will be televised by the Pac-12 Networks, and all EWU games will be carried live on 700-AM ESPN and 105.3-FM in the Spokane/ Cheney area, with Larry Weir calling the play-by-play. Broadcasts begin a half-hour prior to tipoff and may also be heard via http://www.tunein.com (search for Eastern Washington University). A mobile phone app is also available via tunein radio.

Eastern is coming off a 79-69 loss at Washington on Sunday in which UW's Noah Dickerson scored 28 points and had 22 rebounds. Prior to that, Eastern beat Walla Walla 82-61 on Nov. 10 in the debut for **Shantay Legans** as EWU's head coach.

Dickerson stands 6-foot-8, 245 pounds, and Eastern will once again have its hands full with a pair of Stanford players at that weight. Reid Travis stands 6-foot-8 and averaged 17.4 points and 8.9 rebounds per game a year ago, and Michael Humphrey stands 6-9. He averaged 9.4 points and 6.2 rebounds last season, while 6-5 guard/forward Dorian Pickens averaged 12.6 points and 3.5 boards.

"They are good," Eastern head coach Shantay Legans said. "We have to do a good job and keep them off the glass. They aren't a great 3-point shooting team, but they are a good 3-point shooting team. So we'll play the same type of defense we played (against Washington), but we'll have to set up to match their physicality. They are very, very strong team and do a great job on the glass. We have to match them -- our team will bounce back and play tough."

Reid has scored at a 24.0 clip so far this season, and Humphrey is at 13.0. Reid is at 9.0 rebounds per game, and Humphrey is averaging 13.5 with three blocked shots. "He's a beast down low – he's even a little bigger and stronger than Dickerson was," added Legans of Reid. "So we'll have to be ready to go against him."

The Eagles are in the midst of a stretch of 36-straight days without a home game – one of just four NCAA Division I teams with such a road stretch this year. Eastern will continue its road trip with four games – three of them played in Las Vegas and the other at Utah -- before returning home on Nov. 25. Then there are four more games before a pair of pre-Christmas home games.

The first leg of EWU's road stretch includes 4,432 airline miles, while the other trips in the road stretch will include 6,408 miles. That's a total of 10,840 air miles, not including ground travel.

Stanford, 6-12 in the Pac-12 and 14-17 overall a year ago, is 2-0 after beating

2017-18 EWU SCHEDULE/RESULTS

(1-1 Overall, 0-0 Big Sky Conf.)

	(.,
Date	Opponent	Time/Result
O 29	at Portland%	W, 76-70
N 10	Walla Walla Univ.	W, 82-61
N 12	at Washington [^]	L, 69-79
N 14	at Stanford [^]	8 p.m.
N 17	at UNLV	7 p.m.
N 20	Georgia State&	1:30 p.m.
	Prairie View vs. Eastern Kentu	ucky, 11 a.m.
	UNLV vs. Rice, 7 p.m.	•
	Ole Miss vs. Utah, 9:30 p.m.	
N 22	P. View or Eastern Ky.&	11am/1:30 pm
	Middleweight Bracket Consola	ation, 11 a.m.
	Middleweight Bracket Champi	
	Heavyweight Bracket Cons., 7	
	Heavyw. Bracket Champ., 9:3	
N 24	at Utah^	5 p.m.
D 3	at Seattle	1 p.m.
D 7	at San Francisco	7 p.m.
D 10	at South Dakota	11 a.m.
D 12	at Wyoming	6 p.m.
D 17	CSUN	1:05 p.m.
D 20	Univ. of Providence	6:05 p.m.
D 29	at Northern Colorado*	6 p.m.
D 31	at North Dakota*	2 p.m.
J 4	Portland State*	6:05 p.m.
J 6	Sacramento State*	2:05 p.m.
J 12	Idaho*=~	7:30 p.m. (approx.)
J 18	at Northern Arizona*	5:30 p.m.
J 20	at Southern Utah*	11:30 a.m.
J 25	North Dakota*	6:05 p.m.
J 27	Northern Colorado*!	2:05 p.m.
F 1	at Sacramento State*	7:05 p.m.
F3	at Portland State*	1 p.m.
F 9	at Idaho*=~	7:30 p.m. (approx.)
F 15	Montana*	6:05 p.m.
F 17	Montana State*!	2:05 p.m.
F 22	at Weber State*	6 p.m.
F 24	at Idaho State*	6 p.m.
M 1	Southern Utah*	6:05 p.m.
M 3	Northern Arizona*	2:05 p.m.
M 6	Big Sky Tourn. First Round	TBA
M 8	Big Sky Tourn. Quarterfinals	TBA
M 9	Big Sky Tourn. Semifinals	TBA
M 10	Big Sky Tourn. Championship	TBA

All Times Pacific. %Exhibition Game. *Big Sky Conference Game. &MGM Resorts Main Event. ^Televised by the Pac-12 Networks. !Televised by Eleven Sports. ~Televised regionally by SWX. =Doubleheader with EWU women's team.

Radio: 700-AM ESPN in Spokane, with Larry Weir calling the play-byplay. Broadcasts begin a half-hour prior to tipoff and may also be heard via http://www.tunein.com (search for Eastern Washington University). A mobile phone app is also available via tunein radio.

Pacific 89-80 on Sunday (Nov. 12) and winning two days earlier by a 78-62 score against Cal Poly. The Cardinal are also playing three games in five nights, but had all of those games at home.

"We have to be playing our best basketball when it comes around to this time," added Legans. "It's a different situation when we get into Big Sky play, but right now when we play against these bigger schools we need to make sure we are doing everything at a high level. We have to have good practices and get the best out of our players. We have to go into those games with chips on our shoulders because teams like UW and Stanford are where we want to be. They are really good, and we need to be able to put our best foot forward to be able to beat those teams."

Following the Stanford game, Eastern will play at UNLV on Friday (Nov. 17) at 7 p.m. Pacific time at the Thomas & Mack Center in Las Vegas, Nevada. That game is part of the "undercard" schedule for the fourth-annual MGM Resorts Main Event, which will take place Nov. 20-22 at the T-Mobile Arena in Las Vegas, Nevada.

UNLV is 1-0 heading into its game Wednesday (Nov. 15) versus Prairie View A&M. The Rebels beat Florida A&M 108-66 on Nov. 11, with 7-foot, 250-pound freshman Brandon McCoy finishing with 25 points and 18 rebounds. Jovan Mooring and Shakur Juiston added 20 and 19 points, respectively.

The Eagles are coming off a third-straight appearance in a national postseason tournament, and were 22-12 overall a year ago. Eastern finished 13-5 in the Big Sky to finish second behind regular season champion North Dakota, and then the Eagles advanced to the semifinals of the league tournament. Eastern beat Portland 76-70 in an exhibition game on Oct. 29 in Portland.

The Eagles return eight letterwinners from last year, including a trio of returning starters – Bogdan Bliznyuk, Mason Peatling and Luka Vulikic. The others are Cody Benzel, Grant Gibb, Ty Gibson, Jesse Hunt and Sir Washington, with Jacob Davison and Joshua Thomas returning as a 2016-17 redshirts. A senior, Bliznyuk was a second team All-Big Sky Conference selection a year ago, and was the league's Freshman of the Year in 2014-15.

No.	Name	Pos	Ht	Wt	Yr Exp	Hometown / Previous School	
0	Tyler Kidd	G	5-11	180	Jr. JC*	Seattle, Wash. / O'Dea HS '14 / Skagit Valley CC	
2	Ty Gibson	G	6-3	190	Jr. 2L	Issaquah, Wash. / Issaquah HS '15	
4	Sir Washington	G	6-3	180	Sr. 3L*	Las Vegas, Nevada / Clark HS '13	
5	Richard Polanco	F	6-8	225	Fr. HS	Santiago de los Caballeros, Dominican Republic / Army-l	Navy Academy '17
10	%Jacob Davison	G	6-4	175	Fr. HS*	Montebello, Calif. / Cantwell-Sacred Heart HS '16	
11	Jack Perry	G	6-2	175	Fr. HS	Melbourne, Australia / Camberwell Grammar School '16	
12	Grant Gibb	G	6-5	185	So. 1L*	Longview, Wash. / Mark Morris HS '15	
13	^Luka Vulikic	G	6-6	190	So. 1L	Belgrade, Serbia / Svetozar Markovic Jagodina HS	
14	^Mason Peatling	F	6-8	220	So. 1L	Melbourne, Australia / Beaconhills College HS '16	
15	Benas Griciunas	С	7-0	240	Sr. TR*	Silute, Lithuania / Findlay Prep '13 / Auburn / UNC Charle	otte
20	Cody Benzel	G	6-4	175	Jr. 2L*	Spokane, Wash. / Ferris HS '14	
23	Brendan Howard	F	6-6	225	Fr. HS	Great Falls, Mont. / Great Falls HS '17	
24	Kim Aiken Jr.	G/F	6-7	215	Fr. HS	Redlands, Calif. / East Valley HS '17	
25	#Steven Beo	G	6-3	180	So. TR	Richland, Wash. / Richland HS '16 / BYU	
32	^Bogdan Bliznyuk	G/F	6-6	215	Sr. 3L	Lutsk, Ukraine / Todd Beamer HS '14	'17 2nd Team All-Big Sky Conf.
34	Jesse Hunt	F	6-7	210	Jr. 2L	Geraldton, Australia / Sir Francis Drake (Calif.) HS '15	
35	Tanner Groves	F	6-9	235	Fr. HS	Spokane, Wash. / Shadle Park HS '17	
42	%Joshua Thomas	G	6-3	185	Fr. HS*	Spokane, Wash. / Central Valley '16	

^{*}Has used redshirt year. ^2017-18 Starter. %Redshirted the 2016-17 season. #Will redshirt 2017-18 season as NCAA Division I transfer.

Head Coach: Shantay Legans (First Season as Head Coach & Ninth Season Overall at EWU; Fresno State '04)

Associate Head Coach: Nick Booker (First Season; Davidson '04)

Assistant: David Riley (Fourth Season as assistant; previously Director of BB Operations; Whitworth '11)

Assistant: Bobby Suarez (First Season; Florida Gulf Coast '12)

Dir. of Basketball Operations: Zachary Byrne (Second Season; East Carolina '16) Asst. Dir. of BB Oper.: T.J. Lipold (First Season: Westmont Col., Calif., '12)

Dir. for Ath. Performance: Amir Owens (Fourth Season; Idaho State '10)

Athletic Trainer: Ryan Moreau (Second Season; Central Michigan '13) Student Managers: Thomas Moore, Daniel Hayes, Sean Lowney

PronunciationsRichard PolancoPoe-lawn-coeBogdan BliznyukBawg-dun Bliz-nookLuka VulikicLou-kah Vool-ih-kichBenas GriciunasGreh-see-own-us & first name rhymes with DennisShantay LegansShawn-tay Leg-uhns

2016-17 BIG SKY STANDINGS

FINAL	Ε	3ig S	Sky	Ove	erall		
Team	W	L	Pct.	W	L		Postseason
North Dakota	14	4	.778	22	10	.688	NCAA Tourn.
Eastern Wash.	13	5	.722	22	12	.647	CBI Tourn.
Weber State	12	6	.667	20	14	.588	CIT
Idaho	12	6	.667	19	14	.576	CIT
Montana	11	7	.611	16	16	.500	
Montana State	11	7	.611	16	16	.500	
Sacramento St.	9	9	.500	13	18	.419	
Portland State	7	11	.389	15	16	.484	
^Northern Colora	do 7	11	.389	11	18	.379	
Northern Arizona	6	12	.333	9	23	.281	
Idaho State	3	15	.167	5	26	.161	
Southern Utah	3	15	.167	6	27	.182	
Alneliaible for rea	ular	മോ	on ch	amnin	nchi	n & co	nference tournament

^Ineligible for regular season championship & conference tournament.

UPCOMING OPPONENTS

Stanford University "CARDINAL"

Location: Stanford, California Enrollment: 16,336 Affiliation: NCAA Division I Conference: Pacific-12 Conference Arena: Maples Pavilion (7,392) Head Coach: Jerod Haase SU Record: 14-17 / One Season Career Record: 94-70 / Five Seasons



2016-17: 14-17/6-12

Top Returning Scorers:

Reid Travis (F, 6-8, R-Jr., 17.4ppg, 8.9rpg) Dorian Pickens (G/F, 6-5, Sr., 12.6ppg, 3.5rpg) Michael Humphrey (F, 6-9, Sr., 9.4ppg, 6.2rpg)

SID: Doug Drabik 650.683.5528 ddrabik@stanford.edu Website: www.gostanford.com

UNLV "RUNNIN' REBELS"

Location: Las Vegas, Nevada Enrollment: 29.700 Affiliation: NCAA Division I

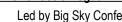


UNLV Record: 11-21 / One Season Career Record: 209-132 / Ten Seasons 2016-17: 11-21/4-14 (t-10th)

Top Returning Scorers:

Kris Clyburn (G, 6-6, Jr., 7.3ppg, 5.3rpg) Jovan Mooring (G, 6-2, Jr., 12.6ppg, 2.7rpg) Cheickna Dembele (F, 6-11, So., 4.0ppg, 4.4rpg)

SID: Andy Grossmann (702) 895-3995 andy.grossmann@unlv.edu Website: www.unlvrebels.com



Game Notes

With 6-foot-6 Bogdan Bliznyuk Seeing Time at Point, Eagles Feature Size

Led by Big Sky Conference Player of the Year candidate Bogdan Bliznyuk, the Eagles feature a team with size throughout their lineup. They were bolstered by the addition of 7-footer Benas Griciunas, a senior graduate transfer from UNC Charlotte.

A 6-foot-6 point-forward, Bliznyuk was named to the preseason All-Big Sky team, and is one of 10 returning players to the Eagle roster. The Eagles return eight letterwinners from last year, including a trio of returning starters -- Bliznyuk, Mason Peatling and Luka Vulikic. The others are Cody Benzel, Grant Gibb, Ty Gibson, Jesse Hunt and Sir Washington, with Jacob Davison and Joshua Thomas returning as a 2016-17 redshirts.

Bliznyuk is off to a great start, making 55 percent of his field goals and 87.5 percent of his free throws to average 19.0 points through two games. He also has 11 rebounds and seven assists. On Nov. 8, Bliznyuk was selected to the Lou Henson Award preseason Watch List by Colllegeinsider.com. The award is presented annually to the nation's top Division I mid-major player, and the initial watch list featured 51 players from across the country.

In 105 career games (15th in school history), Bliznyuk is the 20th Eagle to join the 1,000-point club, currently ranking fifth with 1,466 points, passing 10-year NBA veteran Rodney Stuckey (1,438 points from 2006-07) in EWU's first game of the season, and then Dave Hayden (1,461 points from 1970-73) against Washington. Bliznyuk entered his senior season in 2017-18 needing just 375 points to break EWU's all-time mark of 1,803 points set by Venky Jois from 2013-16. In addition, if Bliznyuk plays 23 more games he will equal the record of 128 set by his former teammate Felix Von Hofe from 2014-17.

Bliznyuk concluded his junior season with 701 points, becoming just the fourth player in school history to hit that mark (Jake Wiley, a senior on the 2017-18 squad, ranks fifth in school history with 694). A senior, Bliznyuk was a second team All-Big Sky Conference selection a year ago, and was the league's Freshman of the Year in 2014-15. He also earned second team All-District 6 honors from the National Association of Basketball Coaches. He is formerly from Lutsk, Ukraine, and graduated from Todd Beamer High School in Federal Way, Wash., in 2014.

The Eagles finished the season with five Big Sky Conference records and 14 EWU marks, most broken as the result of EWU's 130-124 triple-overtime victory over Portland State on Feb. 4. Wiley and Bliznyuk set the most intriguing record when both scored a school-record 45 points in that game versus the Vikings.

Eastern to Open Versus Georgia State in MGM Resorts Main Event on Nov. 20

The Eagles will play Georgia State and either Prairie View or Eastern Kentucky as part of the fourth-annual MGM Resorts Main Event on Nov. 20-22 at the T-Mobile Arena in Las Vegas, Nevada.

Ole Miss, Rice, UNLV and Utah comprise the Heavyweight Bracket with Eastern Kentucky, Eastern Washington, Georgia State and Prairie View A&M competing in the Middleweight Bracket.

The Main Event tips off on Monday, Nov. 20 with Eastern Kentucky playing Prairie View A&M at 11 a.m. Pacific time, followed by Eastern Washington taking on Georgia State at 1:30 p.m. Monday evening's Heavyweight Bracket features UNLV-Rice at 7 p.m. and Utah-Ole Miss at 9:30 p.m.

Two days later on Wednesday, Nov. 22, Eastern will play in either the championship game of the middleweight bracket at 1:30 p.m., or the consolation at 1:30. The heavyweight bracket consolation game is 7 p.m. on ESPNU, and the championship game follows at 9:30 p.m. on ESPN2.

Tickets are now on sale via www.t-mobilearena.com. The T-Mobile Arena is a

Quick Facts

Location: Cheney, Wash.

Founded: 1882

President: Dr. Mary Cullinan

Enrollment: 12,279

Nickname/Colors: Eagles/Red and White

Affiliation: NCAA Division I Conference: Big Sky Conference Arena: Reese Court (5,000) Press Row Number: 509.359.6331 Athletic Director: Bill Chaves

Senior Woman Administrator: Pamela Parks Athletic Phone/Fax: 509.359.2463/2828 Sports Information Director: Dave Cook Office/Cell: 509.359-.6334/280.2502 E-Mail: DCOOK@EWU.EDU Web: WWW.GOEAGS.COM

Twitter: @EWUathletics/@CoachLegans

Facebook: EWU Athletics Head Athletic Trainer: Brian Norton Athletic Trainer (MBB): Ryan Moreau Facilities Manager: Kerry Pease Equipment Manager: Spenser Ybarra

Head Coach: Shantay Legans (@CoachLegans)

Office: 509.359.2497

Alma Mater: Fresno State '04

Record at Eastern/Big Sky Record: First Season

in 2017-18

Career Record: First Season in 2017-18

Associate Head Coach: Nick Booker (First Season;

Davidson '04)

Assistant Coaches: David Riley (Fourth Season in 2017-18; Whitworth '11); Bobby Suarez (First Season in 2017-18; Florida Gulf Coast '12).

2016-2017 Record: 22-12

Big Sky Record (place): 13-4 (2nd)

2014-2015 Postseason: College Basketball Invitational (lost to Wyoming 91-81/First Round); Big Sky Tournament (defeated Sacramento State 89-70/Quarterfinals; lost to Weber State 80-72/Semifinals).

Letterwinners Back/Lost: 8/5

Starters Returning: 3 (F - Bogdan Bliznvuk, F -Mason Peatling, G - Luka Vulikic)

Other Letterwinners Returning: 5 (G - Cody

Benzel, G - Grant Gibb, G - Ty Gibson, F -Jesse Hunt, G - Sir Washington)

Transfers: 2 (F - Benas Griciunas, G - Steven Beo)

2016-17 Redshirts Returning: 2 (G - Jacob Davison, G - Joshua Thomas)

Junior Col. Recruits: 1 (G - Tyler Kidd)

True Freshmen: 4 (G/F - Kim Aiken; F - Tanner Groves; F - Brendan Howard; G - Jack

Perry, F - Richard Polanco)

Starters Lost: 2 (F - Jacob Wiley, F - Felix Von

Other Letterwinners Lost: 3 (F - Geremy McKay,

G - Mario Soto, G - Michael Wearne)

EWU Men's Basketball - Page 4

new 20,000-seat venue located on the Las Vegas strip, and opened April 6, 2016. Eastern will also play at UNLV on Nov. 17 and at Utah on Nov. 24 as part of the "undercard games schedule" of the MGM Resorts Main Event.

MGM Resorts Main Event Schedule

Monday, Nov. 20

- Prairie View A&M vs. Eastern Kentucky 11 a.m.
- Georgia State vs. Eastern Washington 1:30 p.m.
- UNLV vs. Rice 7 p.m.
- Ole Miss vs. Utah 9:30 p.m.

Wednesday, Nov. 22

- Middleweight Bracket Consolation Game 11 a.m.
- Middleweight Bracket Championship Game 1:30 p.m.
- Heavyweight Bracket Consolation Game 7 p.m. (ESPNU)
- Heavyweight Bracket Championship Game 9:30 p.m. (ESPN2)

All games are at T-Mobile Arena; all times are Pacific.

Undercard Games Schedule

Nov. 10 - Prairie View A&M @ Utah

Nov. 10 - Eastern Kentucky @ Rice

Nov. 12 - Eastern Kentucky @ Mississippi

Nov. 14 - Georgia State @ Rice

Nov. 15 - Prairie View A&M @ UNLV

Nov. 17 - Eastern Washington @ UNLV

Nov. 17 - Georgia State @ Mississippi

Nov. 24 - Eastern Washington @ Utah

Home Games Will be Cherished in 2017 Preseason

With just three home games in the preseason, the first season at the helm will be roadheavy and a challenging one for **Shantay Legans** and his team. Eastern will play eight opponents who played in national postseason tournaments last season, including five in the non-conference portion of EWU's schedule.

Three Pac-12 Conference opponents and a stretch of 36-straight days without a game at home are the task ahead. Three other teams in NCAA Division I will also have such a streak:

39 - Penn (Nov. 18 vs. PSU-Brandywine; Dec. 27 vs. Delaware State)

39 - Harvard (Nov. 12 vs. UMass; Dec. 21 vs. Boston University)

37 - New Mexico State (Dec. 12 vs. vs. Eastern New Mexico, Jan. 18 vs. Seattle U.)

36 - Eastern Washington (Nov. 10 vs. Walla Walla; Dec. 17 vs. CSU-Northridge)

After opening the season at Reese Court on Nov. 10 against Walla Walla in the debut of Legans' head coaching career, the Eagles go on the road for 10-straight games. The Eagles play at Pac-12 foes Washington on Nov. 12 and Stanford on Nov. 14, respectively, before playing three games in Las Vegas.

Utah and South Dakota advanced to the National Invitation Tournament (NIT), Georgia State advanced to the College Insider Tournament (CIT) and San Francisco and Wyoming joined EWU in the College Basketball Invitational (CBI). The other three postseason opponents came from the Big Sky Conference – North Dakota in the NCAA Tournament and Idaho and Weber State in the CIT.

In all, Eastern will play teams from 10 different conferences, with all but two of its games versus NCAA Division I opposition. Seven opponents won at least 20 games a year ago - Georgia State, Utah, San Francisco, South Dakota, Wyoming, North Dakota and Weber

Graduate Transfer Griciunas Scores Team-Leading 18 in Unofficial Eagle Debut

Eastern's eight newcomers this season include Lithuanian seven-footer Benas Griciunas, a graduate transfer who has 59 games of NCAA Division I experience. He scored four points and had five rebounds and two blocked shots in his Eagle official Eagle debut on Nov.

10 against Walla Walla. He unofficially opened his Eastern career by scoring 18 points on 6-of-13 shooting from the field in EWU's exhibition victory over Portland on Oct. 29. He had a trio of 3-pointers and also had nine rebounds. His best scoring performance while at UNC Charlotte was 14 points and his best as a freshman at Auburn was eight. He had 12 rebounds once while playing for the 49ers.

A total of 13 Eagles played in EWU's opener versus Walla Walla, and Griciunas was one of four newcomers to see action. The others were redshirt freshman Jacob Davison and true freshmen Richard Polanco and Jack Perry. Brendan Howard, Kim Aiken Jr., and Tanner Groves sat out the game as potential redshirts.

Veteran and Newcomer Honored on College Sports Madness Preseason All-Big Sky Squad

Senior Bogdan Bliznyuk and true freshman Brendan Howard were selected to the College Sports Madness preseason All-Big Sky Conference team announced Oct. 3. The 6-foot-6 Bliznyuk was a first team all-league pick, and the 6-6 Howard was selected as the Big Sky's Freshman of the Year by CSM.

Howard ended his career at Great Falls (Mont.) High School career with a school-record 2,083 points to become the first AA player in the state of Montana to exceed the 2,000-point mark (the previous record was 1,930). He was a two-time Gatorade Player of the Year in Montana, was a four-time All-State selection and helped the Bison advance to the state tournament in each of his four years with the school.

"Brendan understands the game and plays extremely hard," said Legans. "Once he adjusts to the next level of competition, we expect big things from him in the years to come."

He had a 3.71 grade point average in high school, and is the son of former Montana State University players Bob and Kathleen Howard. Bob was his coach at Great Falls, and played two seasons in Bozeman for MSU. Kathleen is a native of Seattle who holds school records of 1,761 points and 990 rebounds at MSU. Brendan's brother, Bobby, went on to score 1,366 points and grab 600 rebounds for MSU.

Eagles Picked as High as Sixth in Preseason Polls

Last year the Eagles exceeded expectations of the prognosticators, and this season the Eagles will seek to do the same under first year head coach Shantay Legans.

Eastern has been picked to finish sixth by the media and seventh by the coaches in preseason polls released Oct. 13 by the league office. A year ago, Eastern was in a tie for fifth by the media and were also picked seventh by the coaches, but went on to finish as the league runner-up in the regular season.

Idaho, Weber State and Montana hold down the top three positions in both polls for the upcoming 2017-18 season. The media picked Montana State fourth, North Dakota fifth and Eastern sixth. The coaches picked Northern Colorado and Montana State in a fourthplace tie, followed by UND and EWU.

Eastern Honored For Fourth-Straight Year by the NABC for Academics

For the fourth consecutive year, the Eastern men's basketball team was honored with the National Association of Basketball Coaches

Eagles in the Big Sky Tournament

· Eastern has made 15 Big Sky Conference Tournament appearance in 30 years as a member of the league, and has a record of 13-13 in its 26 games. The Eagles are 1-0 in the first round, 4-5 in the quarterfinals, 6-4 in the semifinals and 2-4 in the championship. Before winning the 2015 title, Eastern hadn't appeared



since the 2011-12 and 2010-11 seasons, which were EWU's first since 2006. The Eagles qualified for each tournament from 1998-2006.

- Eastern won Big Sky Conference Tournament championships and appeared in the NCAA Tournament in 2015 & 2004. The Eagles have also advanced to the National Invitation Tournament in 2003 and the College Basketball Invitational in 2016 and 2017. Eastern registered the school's first NCAA Division I postseason win with a 79-72 victory over Pepperdine in the first round of the CBI in 2016.
- Former Eastern head coach Jim Hayford coached in nine Big Sky Conference Tournament games, with a record of 6-3 in three appearances. His 2014-15 squad won the title and advanced to the NCAA Tournament with a trio of victories in Missoula, Montana. Included was a come-from-behind 69-65 over the host Grizzlies in the championship game.
- · Before beating Montana for the 2015 title, Eastern had ended its season with losses to the Grizzlies in appearances in 2012, 2006 and 2005. But the year before, in 2004, EWU won the title with a 71-59 championship game victory over Northern Arizona to advance to the school's first-ever NCAA Tournament (EWU made its first-ever NIT appearance in 2003).
- Although its streak of Big Sky tournament berths came to an end in the 2006-07 season, at the time Eastern was just the fifth school in league history to make ninestraight appearances in the Big Sky Conference Tournament. Eastern started the streak back in 1998 after making just one trip to the tourney in their first 10 seasons as a member of the conference. Interestingly, Montana's 77-69 victory over the Lumberjacks on Feb. 28, 2005, extended Eastern's streak and ended NAU's eight-season streak. Eastern's streak started in 1998 with an end-of-year victory at Montana. That "winner advance, loser eliminated" game ended Montana's 21-year streak.
- In 2011, Eastern's season came to an end with a 79-70 loss at Weber State in the guarterfinal round of the tournament. That came just three days after the Eagles stunned WSU on their home court 75-59 to end the regular season. Because of the upset, the Wildcats lost their chance at a first-round bye and had to face the Eagles again. In the rematch, WSU out-scored EWU 46-25 in the second half as the Wildcats overcame a 12-point EWU halftime lead and a 15-point deficit early in the second half. In 2013-14, the Eagles were 15-16 overall and missed the Big Sky Conference Tournament with a 10-10 league mark. Interestingly, Sacramento State was also 10-10, but secured the final bid because of a tiebreaker advantage over EWU, which dropped its final game of the season to Weber State 82-78.

Here is a list of Eastern's atll-time games in the Big Sky Tournament . . .

2017 -- Semifinal (Reno, Nevada) #2 seed vs. #3 Weber State - L, 72-80

2017 -- Quarterfinal (Reno, Nevada) #2 seed vs. #7 Sacramento State - W, 89-70

2016 -- Quarterfinal (Reno, Nevada) #6 seed vs. #3 Idaho - L, 73-77

2016 -- First Round (Reno, Nevada) #6 seed vs. #11 Northern Arizona - W, 74-52

2015 - Championship (Missoula, Mont.) #2 seed vs. #1 Montana - W, 69-65

2015 - Semifinal (Missoula, Mont.) #2 seed vs. #3 Sacramento State - W, 91-83

2015 - Quarterfinal (Missoula, Mont.) #2 seed vs. #7 Idaho - W, 91-83

2012 - Semifinal (Missoula, Mont.) #4 seed vs. #1 Montana - L, 66-74

2012 - Quarterfinal (Cheney, Wash.) #4 seed vs. #5 Idaho State - W, 81-75

2011 - Quarterfinal (Ogden, Utah) - #6 seed vs. #3 Weber State - L, 70-79

2006 - Semifinal (Flagstaff, Ariz.) - #3 seed vs. #2 Montana - L, 71-73 (ot)

2006 - Quarterfinal (Cheney, Wash.) - #3 seed vs. #6 Portland State - W, 81-75

2005 - Quarterfinal (Missoula, Mont.) - #6 seed vs. #3 Montana - L, 48-58

2004 - Championship (Cheney, Wash.) - #1 seed vs. #2 Northern Ariz. - W, 71-59

2004 - Semifinals (Cheney, Wash.) - #1 seed vs. #5 Weber State - W, 72-53

2003 - Championship (Ogden, Utah) - #2 seed vs. #1 Weber State - L, 57-60 2003 - Semifinals (Ogden, Utah) - #2 seed vs. #4 Idaho State - W, 76-67

2002 - Championship (Bozeman, Mont.) - #2 seed vs. #5 Montana - L, 66-70

2002 - Semifinals (Bozeman, Mont.) - #2 seed vs. #3 Weber State - W, 62-57 2001 - Championship (Northridge, Calif.) - #2 seed vs. #1 CS Northridge - L, 58-73

2001 - Semifinals (Northridge, Calif.) - #2 seed vs. #5 Northern Arizona - W, 58-53

2000 - Semifinals (Missoula, Mont.) - #2 seed vs. #3 Northern Arizona - L, 65-82

1999 - Quarterfinals (Ogden, Utah) - #6 seed vs. #3 Portland State - L, 74-80

1998 - Quarterfinals (Flagstaff, Ariz.) - #3 seed vs. #6 CS Northridge - L, 98-104 (ot)

1990 - Championship (Boise, Idaho) - #2 seed vs. #1 Idaho - L, 62-65

1990 - Semifinals (Boise, Idaho) - #2 seed vs. #5 Weber State - W, 83-67

(NABC) Team Academic Excellence Award announced last summer. In addition, a trio of players – including returning senior forward **Bogdan Bliznyuk** – were honored on the NABC Honors Court.

The team award was won by 209 colleges and universities for having a team cumulative grade point average of 3.0 and above for the 2016-17 season. Teams in NCAA Division I, II, II and NAIA Division I and II were eligible. Eastern and Gonzaga were the only NCAA Division I schools in the state of Washington to be honored, and were joined by Central Washington from NCAA Division II and Northwest College from the NAIA. Eastern, Idaho State and Montana were the only Big Sky Conference schools to be recognized.

Players on EWU's 2016-17 team included Academic All-America nominees Ty Gibson and Jesse Hunt, as well as their fellow Big Sky Conference All-Academic selections Jacob Wiley (Big Sky MVP), Bogdan Bliznyuk (second team All-Big Sky), Mason Peatling, Mario Soto and Luka Vulikic. Other members of the squad included Julian Harrell, Felix Von Hofe, Sir Washington, Cody Benzel, Michael Wearne, Grant Gibb and Geremy McKay, with Jacob Davison and Joshua Thomas redshirting.

Besides Bliznyuk, former Eagles Julian Harrell and Mario Soto were selected on the Honors Court. Recipients of the award must be a varsity player, and academically a junior or senior while earning a cumulative grade point average of 3.2 or higher.

Bliznyuk is a from Lutsk, Ukraine, and graduated in 2014 from Todd Beamer High School in Federal Way, Wash. He is a marketing major at Eastern, and currently has a 3.29 grade point average at EWU. A three-time member of the Big Sky All-Academic team,

Bliznyuk is one of five returning players who earned that honor in the 2016-17 season. The others are Gibson, who has a near-perfect 3.99 GPA, Hunt (3.68 GPA), Peatling (3.96 GPA) and Vulikic (3.44 GPA).

Eagles Sign Standout Elijah Jackson from Chief Sealth HS in Seattle

The Eagles have signed Seattle's **Elijah Jackson** to a letter of intent to attend EWU and play for the Eagles next year, head coach **Shantay Legans** announced Nov. 9. Jackson is a 6-foot-4 guard at Chief Sealth High School in Seattle. He averaged 16.4 points, 2.4 assists, 2.2 steals and 2.9 rebounds per game as a junior to earn first team All-Metro League honors. He helped lead the Seahawks to the Metro League Playoffs in the 2016-17 season.

An exceptional jumper, he won the dunk contest at a Seattle versus Tacoma All-Star game and has also competed in track and field for Chief Sealth. He finished third in the long jump at the 2017 State 3A Championships with a personal-best leap of 22-10 3/4. He was also sixth in the

Big Sky Conference Preseason Rankings

Media Poll

Rank – Team – Points

1. Idaho - 211 (12)

2. Weber State - 195 (3)

3. Montana - 188 (3)

4. Montana State - 180

5. North Dakota - 146 (1)

6. Eastern Washington - 144

7. Northern Colorado - 106

8. Sacramento State - 87

9. Portland State - 76

10. Northern Arizona - 59

10. Northern Arizona

11. Idaho State - 52

12. Southern Utah - 38
First place votes in parenthesis

Coaches Poll

Rank – Team – Points

1. Idaho - 117 (10)

2. Weber State - 103 (1)

3. Montana - 101

T-4. Northern Colorado - 83 (1)

T-4. Montana State - 83

6. North Dakota - 71

7. Eastern Washington - 65

8. Portland State - 55

9. Sacramento State - 48

10. Idaho State - 25

11. Northern Arizona - 23

12. Southern Utah - 19
First place votes in parenthesis

high jump with a jump of 6-2 and eighth in the triple jump with a mark of 43-8. His best in the high jump is 6-6 and his best in the triple jump is $44-5\ 1/4$.

He's accumulated over 400 hours of service in the community as well, including working with children with severe disabilities and volunteering at the Hoops For Life basketball camps. His parents are Jennifer Bermudez and Diallo "Steven" Jackson.

Comments from Head Coach Shantay Legans . . .

On UW Loss: "Our team played hard and I'm proud of the effort they gave. When we go back and our staff looks at it, we'll figure out how we can make our players better. We feel like we let them down a little out there tonight."

On Huskies: "Washington is a very good team – they are long and athletic, and made shots when they needed to. Dickerson played huge for them, and he made free throws – our plan was to put him on the free throw a little bit. But it wasn't the plan to give him give him 28 points and 22 rebounds – those were video game numbers. A lot of our bigs were in foul trouble early and we relied on a freshman (Polanco) who played huge minutes for us. He ended up going 3-of-3 but he didn't get us any rebounds which were key at the time. He was solid, but we have to be smarter and better the next time we come out."

On Defense: "We played well defensively and our first-shot defense was good. We held down Dickerson too, but he got a lot of putbacks, offensive rebounds and hustle plays. We have to make sure we come back and we're tougher and better. We have to challenge our players and try to play without fouling – that hurt us. Our two starting post players fouled out, and our two backups were in foul trouble. We have to be smart about how we go about it. Stanford's big fella makes free throws, is athletic and he makes shots from the perimeter. So we have to be smarter and tougher, and I have to put them in a better situation."

On Turnovers & Missed Free Throws: "I told our players that if we have 10 or less, we'll win. We had 10 turnovers so I lied to them a little bit. But we left 11 points out there on the free throw line, so maybe it's a different game if we make some more. We'll get in the gym tomorrow and get some shots up, and we'll get ready to go against Stanford. It will be another great test. They enjoyed their time here in Seattle. They played with a lot of effort and that's all you can ask for from a team. They came out and got after it. Now we just have to sharpen them up a little bit and get them pointed in the right direction. That belongs to the coaching staff and we'll get them there."

On Bliznyuk: "Bogdan has been the personification of what we want our EWU program to look like. He is the perfect student-athlete and deserves all the accolades he is getting this preseason. He shows that hard work and determination pays off. We talked about it before the season started that he was going to be double-teamed and he has to make sure he's making the pass. He's making the pass and that's exactly what we're looking for. He's doing a great job of leading our players, getting them in the huddle and talking to make sure we are doing everything the right way. He's a great captain."

On Winning Opener: "Coming out of halftime we picked up our defensive effort and that was good for us. But we need to do that from the start. A positive is that we put up 35 3-pointers, but the negative is we made only 10. I know we're a better shooting team than that, and we'll get those same looks on Sunday and knock them down. I was excited about how our team played. We followed the game plan, but we just missed some open shots. Our focus was maybe looking forward to UW. It showed a little bit, but our guys played hard and that's what we are looking for."

On Vulikic Against Walla Walla: "He played with more confidence. We were playing a little bit faster, even though it didn't look like it at times. He's getting out and playing a little more free. He has to get a couple of more passes here and there, but he did a great job of running the team and that's exactly what we are looking for."

On Road Stretch: "It's going to be a great experience for our guys and will help us get ready for Big Sky play. We'll see who can play, and at what times during the game. It's a learning experience for me too, and the first game was a learning experience. Going on the road and playing seven straight, coming home and then going back on the road, will tell us a lot about our team. We'll see our character and where we are. I think we have a veteran group who knows what we are really playing for once we get into Big Sky play."

On Addition of Recruit Elijah Jackson: "We are excited to officially welcome Elijah and his family to our EWU Family. Eastern fans will love his mix of athletic and playmaking abilities around the basket. Elijah will be one

of the better athletes in the conference next year. Adding a recruit from our own backyard is not only special, but critical to our program's success. Some of our greatest players at Eastern have come from in-state. We need to protect our backyard which has been a major emphasis in our recruiting plans."

On Benas Griciunas: "I've been trying to tell people – he's a great person and a great teammate. He puts in all the hard work and he's a great-shooting big guy who makes a lot of threes. He hit a couple of those early and it changed the way Portland had to guard. He was out there making threes like he was Cody Benzel or Ty Gibson. We got a really good player when he decided to play his senior season with us."

On Academic Honors: "This is just a testament that we are more than just a talented basketball team. It also shows that academics are the highest priority for our student-athletes at Eastern Washington. I am proud of our players for finishing the year strong in the classroom, and setting an example for the incoming student-athletes."

EWU Men's Basketball - Page 7

2016-17 EWU SCHEDULE/RESULTS

(22-12 Overall, 13-5 Big Sky Conf.)

Date	Opponent	Time/Result
O 30	Saint Martin's%	W, 80-69
N 11	Linfield	W, 70-47
N 14	at Northwestern&^	L, 72-86
N 17	at Texas&	L, 52-85
N 21	Bryant&	W, 81-77
Seattl	e 81, Louisiana Monroe 75 (ot)	
N 22	Seattle& (Championship Game)	W, 80-76 (2ot)
	t 64, Louisiana Monroe 57 (Consolation Game)	
N 26	Denver=	W, 85-80 (ot)
	ncisco 77, Sacramento State 59	144 00 00
N 27	San Francisco=	W, 96-90
Denver /	'2, Sacramento State 61	/// O2 00 /2~+\
	at Seattle	W, 93-88 (2ot)
D 8	Great Falls	W, 103-76
D 13	Morehead State=	W, 88-86 (ot)
D 18	at Northern Kentucky	L, 48-70
D 20	at Xavier!	L, 56-85
D 22	at Colorado	L, 68-76
D 30	at Idaho*	W, 69-62
J 5	Montana State*	W, 82-64
J 7	Montana*=	L, 59-65
J 12	at Idaho State*	W, 92-85
J 14	at Weber State*	L, 67-70
J 19	Northern Arizona*	W, 84-62
J 21	Southern Utah*	W, 83-68
J 26	at Montana*	W, 72-60
J 28	at Montana State*	L, 90-91 (ot)
F 2	Sacramento State*	W, 77-72
F 4	Portland State*=	W, 130-124 (3ot)
F 9	at North Dakota*	L, 86-95
F 11	at Northern Colorado*	W, 70-44
F 17	Idaho*=	W, 77-67
F 23	Weber State*=	W, 77-67
F 25	Idaho State*	W, 82-62
M 2	at Southern Utah*	W, 91-75
M 4	at Northern Arizona*	L, 61-76
M 9	Sacramento State#	W, 89-70
M 10	Weber State#	L, 72-80
M 15	Wyoming~	L, 81-91
15	***,011g	L, 01 31

All Times Pacific. %Exhibition Game. *Big Sky Conference Game. &Legends Classic presented by the Gazelle Group (EWU hosts subregional round on Nov. 21 & 22). =Eastern Washington Classic in Cheney, Wash. #Big Sky Tournament at Reno Events Center in Reno, Nevada. *Televised by the Big Ten Network. !Televised by Fox Sports 1. =Televised by SWX. ~College Basketball Invitational.

Series Notes

- * Since Eastern moved to NCAA Division I in the 1983-84 season, EWU is 2-40 against the Pac-12 Conference with a current 21-game losing streak versus the Pac-12. Eastern has never played Utah, Arizona State or Stanford. Besides falling to Washington 79-69 on Nov. 12, 2017, the Eagles lost to Colorado 76-68 on Dec. 22, 2016. It had been two years since Eastern had played a current member of league, having fell at Cal 78-67 on Dec. 19, 2014.
- * Coupled with an 11-55 record versus Washington State, 1-14 mark versus Washington and a 0-14 record against other current members of the Pac-12, the Eagles have a 12-83 record all-time against that league. Eastern's 62-58 win at Washington on Dec. 14, 2002, is the last time EWU beat a Pac-12 opponent, and had snapped a five-game losing streak versus that league dating back to Eastern's 83-82 overtime win versus Washington State on Dec. 22, 1997, in Kennewick, Wash. That victory over WSU was Eastern's first-ever win over a Pacific 8 or Pacific 10 Conference opponent since the inception of the conference in 1968. It was also Eastern's first win over Washington State since Dec. 1. 1952, when the Eagles pulled out a 72-71 overtime road win, which is EWU's last win in Pullman in the series. The Cougars had led the all-time series 50-10 and had won 17-straight games over the Eagles prior to that EWU victory in 1997.

Recent Game Recaps

Huskies Hold Off Effort of Eagles 79-69

Eastern's defensive effort was good enough to win, but 11 missed free throws and 40 percent shooting by the Eagles helped Washington survive for a 79-69 victory over EWU Nov. 12 at Alaska Airlines Arena in Seattle. Eastern began a monstrous 10-game road trip with a promising defensive effort, holding Washington to 41 percent shooting. The first half featured 11 lead changes and seven ties, but Washington pulled ahead late in the first half and held-off EWU in the second half. Eastern used a 9-3 run – including a pair of baskets by **Luka Vulikic** – to take its biggest lead of the game with 6:12 left in the first half. But Washington followed with a 16-4 run to take the lead for good, and then hit a 3-pointer at the buzzer to lead 40-34 at halftime. The Eagles closed the margin to four on a 3-pointer by **Ty Gibson** with 9:54 to play, but Washington went on a 10-3 run and led by double digits much of the remainder of the half. The Huskies didn't score for a more than five-minute stretch in the second half, but the

Eagles couldn't capitalize. Washington missed five-straight field goals in that stretch, but the Eagles missed four shots of their own and didn't make a field goal for 5:06. **Bogdan Bliznyuk** scored 20 points to lead the Eagles, making 6-of-11 shots from the field and 6-of-7 free throws, and also had eight rebounds and three assists. Vulikic had his second-straight game scoring in double figures, finishing with 10. Gibson made three of EWU's eight 3-pointers and finished with nine points. True freshman **Richard Polanco** came off the bench to make all three of his shots and finish with eight points. Foul trouble limited him to playing just 12 minutes. Seven-foot graduate transfer **Benas Griciunas** played only 14 minutes because of foul trouble, and finished with eight points and three rebounds before fouling out.

New Era Begins as Eagles Soar Past Wolves 82-61

The head coaching career for **Shantay Legans** got off to a defensive-minded start, as Eastern officially opened the 2017-18 season with an 82-61 victory over Walla Walla University Nov. 10 at Reese Court. Four Eagles scored in double figures, led by senior **Bogdan Bliznyuk** with 18 points and four assists. Junior **Jesse Hunt** had the first double-double of his career with 11 points and a career-high

10 rebounds. Eastern made 10-of-35 3-point shots, with **Ty Gibson** hitting three en route to 11 points. Sophomore **Luka Vulikic** had 10 points, eight rebounds and a career-high four assists. Sophomore forward **Mason Peatling** chipped in seven points and seven rebounds, and senior guard **Sir Washington** also had seven points. Eastern held the Wolves to 34 percent shooting in the game and had a 45-33 rebounding advantage. The Eagles allowed Walla Walla to make nine of its first 19 shots, but just two of its next 20 as EWU turned a deficit into a double-digit lead. The Eagles led for all but 4:51 of the game and led by as many as 25 with six minutes left in the second half. Eastern made 42.6 percent of its shots from the field, including 19-of-33 (57.6 percent) from inside the 3-point stripe. The Eagles made only 10-of-35 (28.6 percent) from 3-point range, but held the Wolves to 18-of-53 shooting in the game for 34.0 percent.

Eagle E	Basket	ball the	Past 18 Years	5			
Season	Overall	Non-Conf.	Big Sky (place)	Postseason	Jan.	Feb.	Mar.
2016-17	~22-12	8-5	13-5 (2nd)	0-1 (Col. BB Invitational) 1-1 (lost in BSC semifinals)	5-3	6-1	2-3
2015-16	+18-16	6-6	+10-8 (t-5th)	1-1 (Col. BB Invitational) 1-1 (lost in BSC quarterfinals)	5-3	5-2	2-4
%2014-15	^26-9	^9-4	^14-4 (*BSC co-champs)	3-1 (BSC TOURN. CHAMP.) 0-1 (NCAA Tournament)	7-1	5-3	5-1
2013-14	15-16	5-6	10-10 (7th)	None	3-6	6-2	1-2
2012-13	10-21	3-8	7-13 (9th)	None	3-6	3-4	1-2
2011-12	15-17	6-8	8-8 (4th)	1-1 (lost in BSC semifinals)	3-5	4-4	1-1
2010-11	10-20	3-10	7-9 (6th)	0-1 (lost in BSC quarterfinals)	3-5	2-5	1-1
2009-10	9-21	4-10	5-11 (7th)	None	1-6	3-5	0-0
2008-09	12-18	6-8	6-10 (7th)	None	2-7	3-4	0-1
2007-08	11-19	5-9	6-10 (7th)	None	2-6	3-3	0-1
2006-07	15-14	7-6	8-8 (5th)	None	4-4	4-3	0-0
2005-06	15-15	5-9	9-5 (3rd)	1-1 (lost in BSC semifinals)	3-5	6-2	1-1
2004-05	8-20	3-10	5-9 (6th)	0-1 (lost in BSC quarterfinals)	4-4	1-6	0-1
\$2003-04	17-13	4-9	11-3 (CHAMPION)	2-0 (BSC TOURN. CHAMP.) 0-1 (NCAA Tournament)	6-1	5-2	2-1
#2002-03	18-13	8-6	9-5 (2nd)	1-1 (lost in BSC title game) 0-1 (NIT)	6-1	4-3	1-3
2001-02	17-13	6-8	10-4 (2nd)	1-1 (lost in BSC title game)	3-2	6-1	2-2
2000-01	17-11	5-5	11-5 (2nd)	1-1 (lost in BSC title game)	5-3	5-1	2-2
1999-00	15-12	3-7	12-4 (*BSC co-champs)	0-1 (lost in BSC semifinals)	5-2	6-1	1-2
18-Year Totals	271-280 .492	93-134 .410	161-131 .551	13-16 .448	70-70 .500	77-52 .597	22-28 .440

[~]Most wins (66) in back-to-back seasons in first 34 years as a member of NCAA Division I & first 30 seasons in the Big Sky Conference, and most wins in a four-year stretch (81). +Most wins (44) in back-to-back seasons in first 33 years as a member of NCAA Division I & first 29 seasons in the Big Sky Conference. Defeated Pepperdine (79-72) and lost to Nevada (85-70) in 16-team College Basketball Invitational presented by the Gazelle Group. %Big Sky Conference Regular Season and Tournament Champions (EWU lost to Georgetown 84-74 in the NCAA Tournament). ^Most wins in first 32 seasons as a member of NCAA Division I & first 28 seasons in the Big Sky Conference. Road record of 11-4 is also best. \$Big Sky Conference Regular Season and Tournament Champions (EWU lost to Oklahoma State 75-56 in the NCAA Tournament). #EWU selected to play in National Invitation Tournament (lost 78-71 at Wyoming in the first round). *EWU shared the regular season title with Montana, but the Grizzlies won the tiebreaker and hosted the Big Sky Conference Tournament.

Head Coach

SHANTAY LEGANS

First Season (9th Overall at EWU) Fresno State '04

hantay Legans, a coaching veteran of eight years on the Eastern Washington University men's basketball coaching staff, was announced as EWU's new head basketball coach by athletic director Bill Chaves on Wednesday March 29, 2017.



Legans replaced Jim Hayford, who won 103 games in six seasons as head coach. Legans spent all six years on his staff and two previous seasons under former head coach Kirk Earlywine. Legans has been associate head coach under Hayford for the past three seasons.

A former player at Cal and Fresno State, Legans assisted Hayford in recruiting, scouting and game preparation for the Eagles, as well as on-the-floor coaching and the development of EWU's backcourt players. He becomes Eastern's 18th head coach in the school's 109-year basketball history, and the 10th head coach since EWU became a member of NCAA Division I in the 1983-84 season.

He has been a part of Eastern teams from the 2013-14 through 2016-17 seasons which have win totals of 15, 26, 18 and 22. The two 20-victory seasons are the top two win totals in EWU's 34-year history in NCAA Division I. The combined 81 victories in four seasons, 66 in three and 44 in two are also the most since EWU became a member of NCAA Division I in the 1983-84 season.

Eastern has had its first back-to-back national tournament postseason appearances at the Division I level with a current stretch of three-straight, including its first-ever win (79-72 over Pepperdine in the College Basketball Invitational in 2016). He helped coach Eastern to a 26-9 record overall, Big Sky Conference regular season and tournament titles and a NCAA Tournament appearance in the 2014-15 season.

Legans has coached in 10 Big Sky Conference Tournament games, with a record of 6-4 in four appearances. Eastern's 2014-15 squad won the title and advanced to the NCAA Tournament with a trio of victories in Missoula, Montana. Included was a come-from-behind 69-65 over the host Grizzlies in the champion-ship game.

While at Eastern, Legans has helped developed a quartet of All-Big Sky Conference guards in Glen Dean, Cliff Colimon, Tyler Harvey, and Austin McBroom. Dean was the league's Freshman of the Year in 2010 and an All-BSC guard in 2011; Colimon earned first-team all-league and All-Big Sky Conference Tournament honors as a senior in 2012.

Legans helped develop Harvey from an Eastern walk-on to NBA draftee, including Harvey's transition to a starting position late in the 2012-13 season. Harvey averaged 16.5 points on 55 percent shooting from the field (including 20-of-44 3-point attempts) in EWU's last eight games that year after scoring just 17 points in the first 13 games he played.

In the 2013-14 season, Harvey was a first team All-Big Sky selection and earned second team honors on the National Association of Basketball Coaches All-District 6 team – EWU's first player honored on that team since Rodney Stuckey in 2007. He followed that by leading NCAA Division I in scoring (23.1) and 3-pointers (4.0) per game in the 2014-15 season, and was eventually taken in the second round of the NBA Draft by the Orlando Magic as the 51st pick overall.

Harvey also earned honorable mention All-America honors and was a first team Academic All-America selection. Harvey was also MVP of the Big Sky Conference Tournament. The year after, McBroom earned first team All-Big Sky and NABC All-District 6 honors in his lone season as an Eagle.

Legans came to Eastern in the 2009-10 season under then head coach Kirk Earlywine, and was retained by Jim Hayford when he took over as head coach in the 2011-12 season.

Prior to coming to Eastern, Legans was as an assistant coach for two seasons at Laguna Blanca High School in Santa Barbara, Calif. Previously, he was a student assistant coach for Ray Lopes at Fresno State for two seasons before embarking upon a more than three-year career playing professional basketball in Europe. Legans also has experience coaching various AAU teams in California.

He played at California for three seasons from 1999-2002, helping lead the Golden Bears to a collective record of 61-35 (.635). He then spent his senior season (2003-04) at Fresno State, which finished with a 14-15 record overall and a 10-8 mark in the Western Athletic Conference. He averaged 15.0 points and 5.6 assists while averaging more than 38 minutes per game in his final collegiate season. He was team captain at Fresno State and received his bachelor's degree in African American studies in 2004.

Formerly from Goleta, Calif., and Dos Pueblos High School, Legans averaged 4.4 assists, 10.4 points and 1.4 steals per game during his 124-game collegiate career, making 83.9 percent of his free throws, 40.2 percent of his field goals and 36.6 percent of his three-point shots.

While at Dos Pueblos High School, he was named league MVP and Player of the Year for Santa Barbara County. He also earned All-California Interscholastic Federation (CIF) honors, and was rated as the seventh-best point guard in the country by Recruiting USA and the No. 19 point guard by PrepStar. His high school team advanced to the CIF Playoffs each of his four seasons on the squad.

Because of his accomplishments and contributions on and off the basketball court, Legans was part of the third class of inductees into the Santa Barbara Court of Champions on June 5, 2016, in Santa Barbara, Calif. Among the other previous inductees are basketball legends Jerry West, Jamaal Wilkes, Ben Howland, Gary Colson, Gary Cunningham and Brian Shaw.

Legans was born July 30, 1981, in Ventura, Calif. He was married on May 10, 2014, to former Eastern women's basketball player Tatjana Sparavalo. Their daughter, Zola Lee, was born June 16, 2016, and they have a second on the way.

Shantay Legans Career at EWU

Year	Head Coach	Overall	Pct.	Conference
2009-2010	Kirk Earlywine	9-21	.300	5-11/7th
2010-2011^^^	Kirk Earlywine	10-21	.333	7-13/t-5th
2011-2012^^^	Jim Hayford	15-17	.469	8-8/4th
2012-13	Jim Hayford	10-21	.323	7-13/8th
2013-14	Jim Hayford	15-16	.484	10-10/t-6th
2014-15###	Jim Hayford	26-9	.743	14-4/t-1st
2015-16!!!	Jim Hayford	18-16	.529	10-8/t-5th
2016-17+++	Jim Hayford	22-12	.647	13-5/2nd
Totals (8 seas	ons)	125-133	.484	74-72 .507

^^^Season concluded with Big Sky Conference Tournament berth.

###NCAA Tournament participant, Big Sky Conference Tournament Champions & regular season co-Champions; School record for victories in NCAA Division I (26) & Big Sky Conference (14).

!!!CBI Tournament participant & Big Sky Tournament quarterfinalist; Most back-to-back wins (44) in EWU's first 33 seasons as a member of NCAA Division I.

+++Most back-to-back-to-back wins (66) in EWU's first 34 seasons as a member of NCAA Division I, and the best four-year stretch (81).

Eagle Basketball Highlights . . .

- NCAA Tournament berths in 2015 & 2004, NIT in 2003 & CBI in 2016 and 2017.
- · Big Sky Tournament champions in 2015 & 2004.
- Big Sky regular season champions in 2015, 2004 and 2000.
- The Eagles from 2013-14 through 2016-17 recorded win totals of 15, 26, 18 and 22, including the top two win totals in EWU's 34-year history in NCAA Division I. The combined 81 victories in four seasons, 66 in three and 81 in four are also the most since EWU became a member of NCAA Division I in the 1983-84 season. Eastern has had its first back-to-back national tournament postseason appearances at



the Division I level with a current stretch of three-straight, including its first-ever win (79-72 over Pepperdine in the CBI in 2016).

- JACOB WILEY, playing in his first and only season as an Eagle in 2016-17, made Big Sky Conference history by becoming just the second player in league history to score at least 639 points and have at least 303 rebounds in a single season in the league's 54-year existence. The honorable mention All-American, Big Sky MVP and first team NABC All-District 6 selection finished with totals of 694 and 309, respectively, and no other player in league history has coupled that with at least 58 blocks (Wiley finished with 94 to come one shy of the league record) or a shooting percentage of at least .621 (Wiley finished at .643). Wiley finished the season ranked sixth in NCAA Division I in field goal percentage, eighth in blocked shots (2.76 per game), 29th in scoring (20.4), 48th in rebounds (9.1) and 112th in free throw percentage (.828). He signed a contract with the New Jersey Nets of the NBA.
- FELIX VON HOFE finished his career in 2016-17 sixth in league history for career 3-pointers with a school-record total of 262. He played in a school-record 128 games and finished with the 18th-most points in school history with 1,058, and 3-point records for both makes (262) and attempts (657)
- BOGDAN BLIZNYUK concluded his junior season with 701 points, becoming just the fourth player in school history to hit that mark (Wiley ranks fifth in school history with 694). In 103 career games (16th in school history), Bliznyuk is the 20th Eagle to join the 1,000-point club, currently ranking seventh with 1,428 points. He'll enter his senior season in 2017-18 needing just 375 points to break EWU's all-time mark of 1,803 points set by Australian Venky Jois from 2013-16. He earned second team NABC All-District 6 and second team All-Big Sky honors as a junior. He was the Big Sky Conference Freshman of the Year in 2014-15. As a sophomore, he recorded the first triple-double in school history when he had 11 points, 14 rebounds and 10 assists against Northern Arizona on Jan. 16, 2016.
- A four-time All-Big Sky performner, **VENKY JOIS** was selected to the All-Big Sky Conference first team as a senior for the second -straight season. He was also a NABC All-District 6 second team selection in the 2015-16 season, and a year earlier he earned first team All-District 6 honors and was picked for the Big Sky Conference All-Tournament team. He was the Big Sky Conference Freshman of the Year in the 2013-14 season, and earned honorable mention All-Big Sky accolades as both a freshman and sophomore. He set 10 school records as an Eagle, including a school-record 1,803 career points.
- Eagle sharpshooter TYLER HARVEY was selected by Orlando in the second round as the 51st pick overall in the National Basketball
 Association Draft on June 25, 2015. Harvey was a walk-on to the Eastern program in the fall of 2011, then developed into a honorable mention
 All-American in the 2014-15 season when he led NCAA Division I in scoring (23.1) and 3-pointers made per game (4.00). He set Big Sky
 Conference and school records with 128 3-pointers in the 2014-15 season.
- The Eagles closed a monumental 2014-15 campaign with a 26-9 record overall after finishing 14-4 in the Big Sky Conference to share the regular season title with Montana. Eastern swept through three games in the Big Sky Conference Tournament to garner the school's second NCAA Tournament appearance in school history. The Eagles finished with program bests for victories overall (26), in the Big Sky (14), on the road (11) and in non-conference play (9) as a member of NCAA Division I. Eastern set a total of 18 school records during the year.
- * Eastern's heart-stopping 88-86 victory at Big Ten Conference member Indiana Nov. 24, 2014, will go down as one of the greatest victories in school history after the Eagles snapped the nation's third-longest non-conference home court winning streak at 43 in front of 11,636 Hoosier fans at Assembly Hall in Bloomington, Ind. It was the first-ever win for the Eagles in 14 tries against a Big Ten Conference opponent and was the first Big Sky win on a Big Ten home court.
- Streak of nine-straight Big Sky Conference Tournament berths from 1998-2006 (fifth-best streak in league history).
- Second or better in Big Sky regular season standings five-straight seasons from 2000-2004.

Records Versus Opponents (entering 2017-18 season) Eastern will be playing first-ever meetings in 2017-18 versus Stanford, Georgia State, Prairie View, Eastern Kentucky and Utah.

		NCA	A Divisio	on I				All-	Time
U. of Providence (formerly Great Falls)	2	0	W2	2-0	0-0	0-0	2	0	2/8/16
Air Force Akron	<u>1</u> 0	<u>1</u> 1	<u>L1</u> L1	1-0	0-1	0-0 0-1	<u>1</u> 0	<u>1</u> 1	12/12/86 12/8/90
Alaska Anchorage	1	0	W1	0-0 0-0	<u>0-0</u> 1-0	0-0	3	3	11/24/07
Austin Peay	Ö	1	L1	0-0	0-0	0-1	0	1	12/28/02
Arizona	0	1	L1	0-0	0-1	0-0	0	1	12/28/04
Baylor	0	2	L2	0-0	0-2	0-2	0	2	11/20/99
Boise State Boston University	<u>5</u>	28 0	<u>L5</u> W1	2-13 0-0	3-15 0-0	0-0 1-0	<u>6</u> 1	<u>31</u> 0	11/24/10 11/22/13
Bradley	1	0	W1	0-0	0-0	1-0	1	0	11/24/00
Brigham Young	Ö	3	L3	0-0	0-3	0-0	0	3	12/19/09
Bryant	1_	0	W1	1-0	0-0	0-0	1	0	11/21/16
Butler Cal Balty (Can Luis Obiena)	<u>1</u> 4	<u>0</u>	W1	0-0	0-0	1-0	<u>1</u> 4	<u>0</u> 4	12/30/04
Cal Poly (San Luis Obispo) Cal State Fullerton	2	4	<u>L1</u> W1	3-1 2-2	1-3 0-2	0-0 0-0	2	4	12/14/16 11/30/12
Cal State Northridge	10	9	L3	5-3	4-5	1-1	10	9	11/12/12
California	0	3	L3	0-0	0-3	0-0	0	3	12/19/14
Carroll		0	W1	1-0	0-0	0-0	14	4_	12/16/95
Cascade Central Washington	<u>4</u> 5	2	W4 W3	4-0 5-2	0-0 0-0	0-0 0-0	<u>4</u> 75	93	12/14/07 12/30/97
Chicago State	1	2	L2	1-0	0-0	0-0	1	2	12/22/09
Colorado	Ö	3	L3	0-0	0-3	0-0	0	3	12/22/16
Colorado State	0	2	L2	0-0	0-2	0-0	0	5	12/6/97
Columbia	1_	0	W1	0-0	0-0	1-0	1	0	12/5/97
Concordia (Oregon) Connecticut	0	1	W2 L1	2-0 0-0	0-0 0-1	0-0 0-0	<u>4</u> 0	1	12/3/02 12/28/13
Cornell	0	1	L1	0-0	0-0	0-0 0-1	0	1	12/3/94
Davidson	0	1	L1	0-0	0-1	0-0	0	1	12/9/15
Delaware	0	1	L1	0-0	0-0	0-1	0	1	12/27/02
Delaware State	1_	0	W1	0-0	0-0	1-0	1_	0	12/20/91
<u>Denver</u> <u>DePaul</u>	<u>3</u> 0	<u>3</u> 1	W2 L1	2-1 0-0	1-2 0-1	0-0 0-0	<u>3</u> 0	<u>3</u> 1	11/26/16 1/21/85
Drake	1	0	W1	0-0	1-0	0-0	1	0	12/7/90
Drexel	Ö	1	L1	0-0	0-0	0-1	Ö	1	12/17/88
Eastern Illinois	1	1	W1	1-0	0-1	0-0	1	1	11/26/84
Eastern Michigan	0	1	L1	0-0	0-0	0-1	0	2	12/31/93
Eastern Oregon Evergreen State	<u>3</u> 4	0	W3 W4	3-0 4-0	0-0 0-0	0-0	<u>20</u> 4	0	11/30/14 12/22/08
Florida A&M	0	1	L1	0-1	0-0	0-0	0	1	2/7/87
Fresno State	0	1	L1	0-0	0-1	0-0	0	1	11/29/85
George Fox	1	0	W1	1-0	0-0	0-0	1	0	11/15/15
Georgetown	0	1	L1	0-0	0-0	0-1	0	1	3/19/15
	5	_							
Gonzaga	5 1	34 0	L24 W1	2-12	2-17 0-0	1-5 1-0	52 1	81	11/11/11
Gonzaga Grambling Hardin-Simmons	1	34 0 0	L24 W1 W1		2-17 0-0 1-0	1-5 1-0 0-0	52 1 1	81 0 0	11/11/11 11/22/96 2/14/84
Gonzaga Grambling Hardin-Simmons Hawaii	1 1 1	34 0 0	W1 W1 W1	2-12 0-0 0-0 0-0	2-17 0-0 1-0 1-1	1-5 1-0 0-0 0-0	52 1 1 1	81 0 0 4	11/11/11 11/22/96 2/14/84 11/19/11
Gonzaga Grambling Hardin-Simmons Hawaii Hawaii Hilo	1 1 1 0	34 0 0 1	U24 W1 W1 W1 L1	2-12 0-0 0-0 0-0 0-1	2-17 0-0 1-0 1-1 0-0	1-5 1-0 0-0 0-0 0-0	52 1 1 1 0	81 0 0 4 1	11/11/11 11/22/96 2/14/84 11/19/11 1/7/87
Gonzaga Grambling Hardin-Simmons Hawaii Hawaii Hilo Hofstra	1 1 1 0 0	34 0 0 1 1	W1 W1 W1 L1 L1	2-12 0-0 0-0 0-0 0-1 0-0	2-17 0-0 1-0 1-1 0-0 0-0	1-5 1-0 0-0 0-0 0-0 0-1	52 1 1 1 0	81 0 0 4 1	11/11/11 11/22/96 2/14/84 11/19/11 1/7/87 12/2/95
Gonzaga Grambling Hardin-Simmons Hawaii Hawaii Hilo	1 1 1 0	34 0 0 1	U24 W1 W1 W1 L1	2-12 0-0 0-0 0-0 0-1	2-17 0-0 1-0 1-1 0-0	1-5 1-0 0-0 0-0 0-0 0-1 1-4	52 1 1 1 0	81 0 0 4 1	11/11/11 11/22/96 2/14/84 11/19/11 1/7/87
Gonzaga Grambling Hardin-Simmons Hawaii Hawaii Hilo Hofstra Idaho Idaho State Illinois	1 1 0 0 17 42	34 0 0 1 1 1 33 28	L24 W1 W1 W1 L1 L1 W2 W2 L1	2-12 0-0 0-0 0-1 0-0 9-14 27-8 0-0	2-17 0-0 1-0 1-1 0-0 0-0 7-15 14-19	1-5 1-0 0-0 0-0 0-0 0-1 1-4 0 1-1	52 1 1 1 0 0 29 45	81 0 4 1 1 54 29 1	11/11/11 11/22/96 2/14/84 11/19/11 1/7/87 12/2/95 2/17/17 2/25/17 11/14/08
Gonzaga Grambling Hardin-Simmons Hawaii Hawaii Hilo Hofstra Idaho Idaho State Illinois-Chicago	1 1 0 0 17 42 0	34 0 0 1 1 1 33 28 1	L24 W1 W1 W1 L1 L1 W2 W2 L1 L1	2-12 0-0 0-0 0-1 0-0 9-14 27-8 0-0 0-0	2-17 0-0 1-0 1-1 0-0 0-0 7-15 14-19 0-1 0-0	1-5 1-0 0-0 0-0 0-1 1-4 0 1-1 0-0	52 1 1 1 0 0 29 45 0	81 0 4 1 1 54 29 1	11/11/11 11/22/96 2/14/84 11/19/11 1/7/87 12/2/95 2/17/17 2/25/17 11/14/08 12/6/03
Gonzaga Grambling Hardin-Simmons Hawaii Hawaii Hilo Hofstra Idaho Idaho State Illinois Illinois-Chicago Indiana	1 1 0 0 17 42 0 0	34 0 0 1 1 1 33 28 1 1	W1 W1 L1 L1 W2 W2 L1 L1 W1 W1	2-12 0-0 0-0 0-1 0-0 9-14 27-8 0-0 0-0	2-17 0-0 1-0 1-1 0-0 0-0 7-15 14-19 0-1 0-0	1-5 1-0 0-0 0-0 0-1 1-4 0 1-1 0-0 0-1	52 1 1 1 0 0 29 45 0	81 0 4 1 1 54 29 1 1	11/11/11 11/22/96 2/14/84 11/19/11 1/7/87 12/2/95 2/17/17 2/25/17 11/14/08 12/6/03 11/24/14
Gonzaga Grambling Hardin-Simmons Hawaii Hawaii Hilo Hofstra Idaho Idaho State Illinois Illinois Illinois Illinois Chicago Indiana Iowa	1 1 0 0 17 42 0	34 0 0 1 1 1 33 28 1	L24 W1 W1 W1 L1 L1 W2 W2 L1 L1	2-12 0-0 0-0 0-1 0-0 9-14 27-8 0-0 0-0	2-17 0-0 1-0 1-1 0-0 0-0 7-15 14-19 0-1 0-0	1-5 1-0 0-0 0-0 0-1 1-4 0 1-1 0-0	52 1 1 1 0 0 29 45 0	81 0 4 1 1 54 29 1	11/11/11 11/22/96 2/14/84 11/19/11 1/7/87 12/2/95 2/17/17 2/25/17 11/14/08 12/6/03
Gonzaga Grambling Hardin-Simmons Hawaii Hawaii Hilo Hofstra Idaho Idaho State Illinois Illinois-Chicago Indiana	1 1 0 0 17 42 0 0 1 0 0	34 0 0 1 1 1 33 28 1 1 1 1 1	W1 W1 L1 L1 W2 W2 L1	2-12 0-0 0-0 0-0 0-1 0-0 9-14 27-8 0-0 0-0 0-0	2-17 0-0 1-0 1-1 0-0 0-0 7-15 14-19 0-1 0-0 1-1	1-5 1-0 0-0 0-0 0-1 1-4 0 1-1 0-0 0-1 0-0	52 1 1 1 0 0 29 45 0 0	81 0 0 4 1 1 54 29 1 1 1 1 1	11/11/11 11/22/96 2/14/84 11/19/11 1/7/87 12/2/95 2/17/17 2/25/17 11/14/08 12/6/03 11/24/14 12/5/03
Gonzaga Grambling Hardin-Simmons Hawaii Hawaii Hilo Hofstra Idaho Idaho State Illinois-Chicago Indiana Iowa Jackson State Kansas Kansas State	1 1 0 0 17 42 0 0 1 0 0 0	34 0 0 1 1 1 1 33 28 1 1 1 1 1 1 1 3 3	L24 W1 W1 L1 L1 L1 W2 W2 L1 L1 L1 L1 L1 L1 L1 L1 L1 L1	2-12 0-0 0-0 0-1 0-0 9-14 27-8 0-0 0-0 0-0 0-0 0-0 0-0	2-17 0-0 1-0 1-1 0-0 0-0 7-15 14-19 0-1 0-0 1-1 0-1 0-0 0-1	1-5 1-0 0-0 0-0 0-1 1-4 0 1-1 0-0 0-1 0-0 0-1 0-0 0-0	52 1 1 1 0 0 29 45 0 0 1 0 0 0	81 0 0 4 1 1 54 29 1 1 1 1 1 1 1 3	11/11/11 11/22/96 2/14/84 11/19/11 1/7/87 2/25/17 11/14/08 12/6/03 11/24/14 12/5/03 12/23/09 12/5/07 12/16/00
Gonzaga Grambling Hardin-Simmons Hawaii Hawaii Hilo Hofstra Idaho Idaho State Illinois-Chicago Indiana Iowa Jackson State Kansas Kansas State La Salle	1 1 0 0 17 42 0 0 1 0 0 0	34 0 0 1 1 1 1 33 28 1 1 1 1 1 1 1 1 1 1 1 1 1 1 1 1 1 1	L24 W1 W1 W1 L1 L1 L1 W2 W2 L1	2-12 0-0 0-0 0-1 0-0 9-14 27-8 0-0 0-0 0-0 0-0 0-0 0-0 0-0	2-17 0-0 1-0 1-1 0-0 0-0 7-15 14-19 0-1 0-0 1-1 0-0 0-1 0-0 0-1 0-3 0-0	1-5 1-0 0-0 0-0 0-1 1-4 0 1-1 0-0 0-1 0-0 0-1 0-0 0-0	52 1 1 0 0 29 45 0 0 0 0 0 0	81 0 0 4 1 1 54 29 1 1 1 1 1 1 1 1 3	11/11/11 11/22/96 2/14/84 11/19/11 11/7/87 12/2/95 2/17/17 2/25/17 11/14/08 12/6/03 11/24/14 12/5/03 12/23/09 12/5/07 12/5/07 12/5/07
Gonzaga Grambling Hardin-Simmons Hawaii Hawaii Hilo Hofstra Idaho State Illinois-Chicago Indiana Iowa Jackson State Kansas Kansas State La Salle Lewis-Clark State	1 1 0 0 17 42 0 0 0 1 0 0 0 0 0 0 0 0 0 0 0 0 0 0 0	34 0 0 1 1 1 1 33 28 1 1 1 1 1 1 1 1 1 1 1 1 1 1 1 1 1 1	L24 W1 W1 W1 L1 L1 L1 W2 W2 L1 L3 L1 W2	2-12 0-0 0-0 0-1 0-0 0-1 0-0 9-14 27-8 0-0 0-0 0-0 0-0 0-0 0-0 0-0 0	2-17 0-0 1-0 1-1 0-0 0-0 7-15 14-19 0-1 0-0 1-1 0-0 0-1 0-3 0-0 0-0	1-5 1-0 0-0 0-0 0-0 0-1 1-4 0-1 0-0 0-1 0-0 0-0 0-0 0-0 0-0 0-0	52 1 1 0 0 29 45 0 0 0 0 0 0 0 0	81 0 0 4 1 1 54 29 1 1 1 1 1 1 1 3 1 5	11/11/11 11/22/96 2/14/84 11/19/11 17//87 12/2/95 2/17/17 2/25/17 11/14/08 12/6/03 11/24/14 12/5/03 12/23/09 12/5/07 12/16/08 12/11/98
Gonzaga Grambling Hardin-Simmons Hawaii Hawaii Hilo Hofstra Idaho Idaho State Illinois-Chicago Indiana Iowa Jackson State Kansas Kansas State La Salle Lewis-Clark State Linfield LIU Brooklyn	1 1 0 0 17 42 0 0 1 0 0 0 0 0 0 0 0 0 0 0 0 0 0 0 0	34 0 0 1 1 1 1 33 28 1 1 1 1 1 1 1 3 3 1 1 1 1 1 1 1 1 1 1	L24 W1 W1 W1 L1 L1 L1 W2 L1 L1 L1 L1 W1 L1 L1 L1 L1 L1 L3 L1 W2 W2 W1	2-12 0-0 0-0 0-1 0-0 9-14 27-8 0-0 0-0 0-0 0-0 0-0 0-0 0-0	2-17 0-0 1-0 1-1 0-0 0-0 7-15 14-19 0-1 0-0 1-1 0-0 0-1 0-0 0-1 0-3 0-0	1-5 1-0 0-0 0-0 0-1 1-4 0 1-1 0-0 0-1 0-0 0-1 0-0 0-0	52 1 1 0 0 29 45 0 0 0 0 0 0	81 0 0 4 1 1 54 29 1 1 1 1 1 1 1 3 1 5 0 0	11/11/11 11/22/96 2/14/84 11/19/11 1/7/87 12/2/95 2/17/17 2/25/17 11/14/08 12/6/03 11/24/14 12/5/03 12/23/09 12/23/09 12/19/8 12/22/14 11/11/16 11/11/16 11/12/13
Gonzaga Grambling Hardin-Simmons Hawaii Hawaii Hilo Hofstra Idaho Idaho State Illinois-Chicago Indiana Iowa Jackson State Kansas Kansas State La Salle Lewis-Clark State LiUl Brooklyn Louisiana-Monroe (NE La.)	1 1 0 0 17 42 0 0 1 0 0 0 0 0 0 2 2 1 0	34 0 0 1 1 1 1 1 33 28 1 1 1 1 1 1 1 3 1 1 1 1 1 1 0 0 0 0 0 0	L24 W1 W1 W1 L1	2-12 0-0 0-0 0-1 0-1 0-0 9-14 27-8 0-0 0-0 0-0 0-0 0-0 0-0 0-0 0	2-17 0-0 1-0 1-1 0-0 0-0 7-15 14-19 0-1 0-0 0-1 0-0 0-0 0-0 0-0 0-0	1-5 1-0 0-0 0-0 0-1 1-4 0-1 0-0 0-1 0-0 0-1 0-0 0-1 0-0 0-1 0-0 0-1 0-0 0-1 0-0 0-1 0-0 0-1 0-0 0-0	52 1 1 0 0 29 45 0 0 0 0 0 0 0 47 2 1 1	81 0 0 4 1 1 54 29 1 1 1 1 1 1 1 5 0 0 2	11/11/11 11/22/96 2/14/84 11/7/97 12/2/95 2/17/17 2/25/17 11/14/08 12/6/03 11/24/14 12/5/03 12/23/09 12/23/09 12/11/98 12/22/14 11/11/16 11/23/13 11/23/13 11/23/13
Gonzaga Grambling Hardin-Simmons Hawaii Hawaii Hilo Hofstra Idaho State Illinois-Chicago Indiana Iowa Jackson State Kansas Kansas State La Salle Lewis-Clark State Linfield LIU Brooklyn Louisiana-Monroe (NE La.) Long Beach State	1 1 0 0 17 42 0 0 1 1 0 0 0 0 0 0 2 2 1 0	34 0 0 1 1 1 33 28 1 1 1 1 1 1 3 1 0 0 0 0 0 0 0 0 0 0 0 0	L24 W1 W1 W1 L1 L1 L1 W2 L1 L1 L1 L1 L1 L1 L1 L1 L2 W2 W2 W1 L1 L1 L3 L1 W2 W2 W1 L1	2-12 0-0 0-0 0-1 0-0 9-14 27-8 0-0 0-0 0-0 0-0 0-0 0-0 0-0 0	2-17 0-0 1-0 1-1 0-0 0-0 7-15 14-19 0-1 0-0 1-1 0-0 0-1 0-3 0-0 0-0 0-0 0-0 0-0 0-0 0-0	1-5 1-0 0-0 0-0 0-1 1-4 0-1 0-0 0-1 0-0 0-1 0-0 0-1 0-0 0-1 0-0 0-1 0-0 0-1 0-0 0-0	52 1 1 0 0 29 45 0 0 0 0 0 0 0 45 0 0 0 0 0 0 0 0 0 0 0 0 0	81 0 0 4 1 1 54 29 1 1 1 1 1 1 1 5 0 0 0	11/11/11 11/22/96 2/14/84 11/19/11 1/7/87 12/2/95 2/17/17 11/14/08 12/6/03 11/24/14 12/5/07 12/16/00 12/16/00 12/16/00 12/12/14 11/11/16 11/23/13 12/22/14
Gonzaga Grambling Hardin-Simmons Hawaii Hawaii Hilo Hofstra Idaho State Illinois Illinois-Chicago Indiana Iowa Jackson State Kansas Kansas State La Salle Lewis-Clark State Linfield LIU Brooklyn Louisiana-Monroe (NE La.) Long Beach State Marist	1 1 0 0 17 42 0 0 1 1 0 0 0 0 0 2 2 1 0 0	34 0 0 1 1 1 33 28 1 1 1 1 1 1 3 1 0 0 0 0 0 0 0 0 0 0 0 0	L24 W1 W1 W1 L1	2-12 0-0 0-0 0-1 0-1 0-0 9-14 27-8 0-0 0-0 0-0 0-0 0-0 0-0 0-0 0-0 0-0 0	2-17 0-0 1-0 1-1 0-0 0-0 7-15 14-19 0-0 1-1 0-1 0-0 0-1 0-0 0-0 0-0	1-5 1-0 0-0 0-0 0-0 0-1 1-4 1-1 0-0 0-1 0-0 0-1 0-0 0-0 1-0 0-0 0	52 1 1 0 0 29 45 0 0 0 0 0 0 47 2 1 1 0 0 0 0 0 0 0 0 0 0 0 0 0 0 0 0 0	81 0 0 4 1 1 54 29 1 1 1 1 1 1 1 3 1 5 0 0 0 2 1	11/11/11 11/22/96 2/14/84 11/19/11 1/7/87 12/2/95 21/7/17 2/2/51 11/14/08 12/6/03 11/24/14 12/5/03 12/25/07 12/16/00 12/11/98 12/22/14 11/11/16 11/23/13 12/27/92 12/29/92
Gonzaga Grambling Hardin-Simmons Hawaii Hawaii Hilo Hofstra Idaho Idaho State Illinois-Chicago Indiana Iowa Jackson State Kansas State La Salle Lewis-Clark State Linfield LIU Brooklyn Louisiana-Monroe (NE La.) Long Beach State Marquette	1 1 0 0 17 42 0 0 1 1 0 0 0 0 0 0 2 2 1 0	34 0 0 1 1 1 33 28 1 1 1 1 1 1 3 1 0 0 0 0 0 0 0 0 0 0 0 0	L24 W1 W1 W1 L1 L1 L1 W2 L1 L1 L1 L1 L1 L1 L1 L1 L2 W2 W2 W1 L1 L1 L3 L1 W2 W2 W1 L1	2-12 0-0 0-0 0-1 0-0 9-14 27-8 0-0 0-0 0-0 0-0 0-0 0-0 0-0 0	2-17 0-0 1-0 1-1 0-0 0-0 7-15 14-19 0-1 0-0 1-1 0-0 0-1 0-3 0-0 0-0 0-0 0-0 0-0 0-0 0-0	1-5 1-0 0-0 0-0 0-1 1-4 0-1 0-0 0-1 0-0 0-1 0-0 0-1 0-0 0-1 0-0 0-1 0-0 0-1 0-0 0-0	52 1 1 0 0 29 45 0 0 0 0 0 0 0 45 0 0 0 0 0 0 0 0 0 0 0 0 0	81 0 0 4 1 1 54 29 1 1 1 1 1 1 1 5 0 0 0	11/11/11 11/22/96 2/14/84 11/19/11 1/7/87 12/2/95 2/17/17 2/25/17 11/14/08 12/6/03 11/24/14 12/5/03 12/23/09 12/16/00 12/11/98 12/22/19 12/23/19 12/23/19 12/23/19 12/23/19 12/23/19 12/23/19 12/23/19 12/23/19 12/23/19 12/23/19 12/23/19 12/23/19 12/23/19 12/23/19 12/23/19 12/23/19 12/23/19
Gonzaga Grambling Hardin-Simmons Hawaii Hawaii Hilo Hofstra Idaho State Illinois-Chicago Indiana Iowa Jackson State Kansas State La Salle Lewis-Clark State Linfield LIU Brooklyn Louisiana-Monroe (NE La.) Long Beach State Marist Marquette Miami (Ohio) Michigan	1 1 0 0 17 42 0 0 1 0 0 0 0 0 2 2 1 0 0 1 0 0 0 1 0 0 0 0	34 0 0 1 1 1 33 28 1 1 1 1 1 1 1 1 1 1 0 0 0 0 1 1 1 1 1 1 1 1 1 1 1 1 1	L24 W1 W1 W1 L1 L1 L1 W2 W2 L1 L1 L1 L3 L1 W2 W2 W1 L1	2-12 0-0 0-0 0-0 0-1 0-0 9-14 27-8 0-0 0-0 0-0 0-0 0-0 0-0 0-0 0-0 0-0 0	2-17 0-0 1-0 1-1 0-0 0-0 7-15 14-19 0-1 0-0 0-1 0-3 0-0 0-0 0-0 0-0 0-0 0-0 0-0	1-5 1-0 0-0 0-0 0-1 1-4 0-0 0-1 0-0 0-1 0-0 0-1 0-0 0-1 0-0 0-0	52 1 1 0 0 29 45 0 0 0 0 0 0 47 2 1 1 0 0 0 0 0 0 0 0 0 0 0 0 0 0 0 0 0	81 0 4 1 1 54 29 1 1 1 1 1 1 5 0 0 2 1 1 1 1 1 1 1 1 1 1 1 1 1	11/11/11 11/22/96 2/14/84 11/19/11 1/7/87 12/2/95 21/17/17 11/14/08 12/6/03 11/24/14 12/5/03 12/25/07 12/16/00 12/16/00 12/16/00 12/16/00 12/27/92 12/27/92 12/27/92 12/27/92 12/29/92 12/10/91 11/23/05 12/10/90 11/23/07
Gonzaga Grambling Hardin-Simmons Hawaii Hawaii Hilo Hofstra Idaho State Illinois-Chicago Indiana Iowa Jackson State Kansas Kansas State La Salle Lewis-Clark State Linfield LIU Brooklyn Louisiana-Monroe (NE La.) Long Beach State Marist Marquette Miami (Ohio) Miichigan Michigan Michi	1 1 0 0 17 42 0 0 1 0 0 0 0 0 0 2 2 1 0 0 1 0 0 0 0	34 0 0 1 1 1 1 33 28 1 1 1 1 1 1 1 1 0 0 0 0 0 1 1 1 1 1 1	L24 W1 W1 W1 L1	2-12 0-0 0-0 0-1 0-0 9-14 27-8 0-0 0-0 0-0 0-0 0-0 0-0 0-0 0-0 0-0 0	2-17 0-0 1-0 1-1 0-0 0-0 7-15 14-19 0-1 0-0 0-1 0-3 0-0 0-0 0-0 0-0 0-0 0-0 0-0	1-5 1-0 0-0 0-0 0-0 0-1 1-4 1-1 0-0 0-1 0-0 0-1 0-0 0-0 0-1 0-0 0-0	52 1 1 0 0 29 45 0 0 0 0 0 0 47 2 1 1 0 0 0 0 0 0 0 0 0 0 0 0 0 0 0 0 0	81 0 4 1 1 54 29 1 1 1 1 1 1 5 0 0 2 1 1 1 1 1 1 1 1 1 1 1 1 1	11/11/11 11/22/96 2/14/84 11/19/11 11/19/11 11/19/11 11/19/11 12/2/95 21/17/11 11/14/08 12/6/03 11/24/14 12/5/03 12/23/09 12/5/07 12/16/00 12/11/98 12/22/14 11/11/16 11/23/13 12/27/92 12/7/91 11/23/05 12/19/90 11/23/09 11/23/00 11/23/00
Gonzaga Grambling Hardin-Simmons Hawaii Hawaii Hilo Hofstra Idaho Idaho State Illinois-Chicago Indiana Iowa Jackson State Kansas Kansas State La Salle Lewis-Clark State Linfield LIU Brooklyn Louisiana-Monroe (NE La.) Long Beach State Marquette Miami (Ohio) Michigan Michigan State Minnesota	1 1 0 0 17 42 0 0 0 0 0 0 0 0 0 2 2 1 0 0 0 0 0 0 0	34 0 0 1 1 1 33 28 1 1 1 1 1 1 1 3 3 1 1 1 0 0 0 0 0 1 1 1 1 1 1 1 1 1 1 1 1 1	L24 W1 W1 W1 L1	2-12 0-0 0-0 0-1 0-0 9-14 27-8 0-0 0-0 0-0 0-0 0-0 0-0 0-0 0	2-17 0-0 1-0 1-1 0-0 0-0 7-15 14-19 0-1 0-1 0-1 0-0 0-0 0-0 0-0 0-0	1-5 1-0 0-0 0-0 0-1 1-4 1-1 0-0 0-1 0-0 0-1 0-0 0-0 1-0 0-0 1-0 0-0 1-0 0-0 0	52 1 1 0 0 29 45 0 0 0 0 0 0 0 0 0 0 0 0 0	81 0 0 4 1 1 54 29 1 1 1 1 1 1 1 1 5 0 0 0 2 1 1 0 1 1 1 1 1 1 1 1 1 1 1 1 1	11/11/11 11/22/96 2/14/84 11/19/11 1/7/87 12/2/95 2/17/17 2/25/17 11/14/08 12/6/03 11/24/14 12/5/03 12/25/03 12/25/07 12/15/00 12/11/98 12/22/14 11/11/16 11/23/13 12/27/92 12/29/92 12/29/92 12/29/92 12/29/92 12/29/92 12/29/92 12/29/92 11/23/07 11/23/05 11/25/00 11/25/00
Gonzaga Grambling Hardin-Simmons Hawaii Hawaii Hilo Hofstra tdaho tdaho State Illinois-Chicago Indiana Iowa Jackson State Kansas State La Salle Lewis-Clark State Linfield LIU Brooklyn Louisiana-Monroe (NE La.) Long Beach State Marist Marquette Miami (Ohio) Michigan Michigan State Minnesota Mississippi State	1 1 0 0 17 42 0 0 0 0 0 0 0 0 2 2 1 0 0 0 1 0 0 0 0	34 0 0 1 1 1 1 33 28 1 1 1 1 1 1 1 3 1 0 0 0 0 0 1 1 1 1 1 1	L24 W1 W1 L1	2-12 0-0 0-0 0-1 0-0 9-14 27-8 0-0 0-0 0-0 0-0 0-0 0-0 0-0 0-0 0-0 0	2-17 0-0 1-0 0-0 7-15 14-19 0-1 0-1 0-1 0-1 0-3 0-0 0-0 0-0 0-0 0-0 0-0 0-0	1-5 1-0 0-0 0-0 0-1 1-4 1-1 0-0 0-1 0-0 0-1 0-0 0-1 0-0 0-1 1-0 0-1 1-0 0-1 0-0 0-1 0-0 0-1 0-0 0-0	52 1 1 0 0 29 45 0 0 0 0 0 0 47 2 1 1 0 0 0 0 0 0 0 0 0 0 0 0 0 0 0 0 0	81 0 0 4 1 1 54 29 1 1 1 1 1 1 1 1 1 5 0 0 0 2 1 1 1 1 1 1 1 1 1 1 1 1 1 1 1 1	11/11/11 11/22/96 2/14/84 11/19/11 1/7/87 12/2/95 2/17/17 2/25/17 11/14/08 12/6/03 11/24/14 12/5/03 12/23/09 12/15/07 12/16/00 12/11/98 12/22/14 11/11/16 11/23/13 12/27/92 12/29/92 12/29/92 12/29/92 11/23/07 11/25/00 11/23/07 11/25/00 11/25/00 11/25/00 11/25/00 11/25/00 11/25/00 11/25/00 11/25/00 11/25/00 11/25/00 11/25/00 11/25/00 11/25/00
Gonzaga Grambling Hardin-Simmons Hawaii Hawaii Hilo Hofstra Idaho Idaho State Illinois-Chicago Indiana Iowa Jackson State Kansas Kansas State La Salle Lewis-Clark State Linfield LIU Brooklyn Louisiana-Monroe (NE La.) Long Beach State Marquette Miami (Ohio) Michigan Michigan State Minnesota	1 1 1 0 0 0 1 7 42 0 0 0 0 0 0 0 0 0 0 0 0 0 0 0 0 0 0	34 0 0 1 1 1 33 28 1 1 1 1 1 1 1 3 3 1 1 1 0 0 0 0 0 1 1 1 1 1 1 1 1 1 1 1 1 1	L24 W1 W1 W1 L1	2-12 0-0 0-0 0-1 0-0 9-14 27-8 0-0 0-0 0-0 0-0 0-0 0-0 0-0 0	2-17 0-0 1-0 1-1 0-0 0-0 7-15 14-19 0-1 0-1 0-1 0-0 0-0 0-0 0-0 0-0	1-5 1-0 0-0 0-0 0-1 1-4 1-1 0-0 0-1 0-0 0-1 0-0 0-0 1-0 0-0 1-0 0-0 1-0 0-0 0	52 1 1 0 0 29 45 0 0 0 0 0 0 0 0 0 0 0 0 0	81 0 0 4 1 1 54 29 1 1 1 1 1 1 1 1 5 0 0 0 2 1 1 0 1 1 1 1 1 1 1 1 1 1 1 1 1	11/11/11 11/22/96 2/14/84 11/19/11 1/7/87 12/2/95 2/17/17 2/25/17 11/14/08 12/6/03 11/24/14 12/5/03 12/25/03 12/25/07 12/15/00 12/11/98 12/22/14 11/11/16 11/23/13 12/27/92 12/29/92 12/29/92 12/29/92 12/29/92 12/29/92 12/29/92 12/29/92 11/23/07 11/23/05 11/25/00 11/25/00
Gonzaga Grambling Hardin-Simmons Hawaii Hawaii Hilo Hofstra Idaho State Illinois Illinois-Chicago Indiana Iowa Jackson State Kansas Kansas State La Salle Lewis-Clark State Linfield LIU Brooklyn Louisiana-Monroe (NE La.) Long Beach State Marquette Miami (Ohio) Michigan Michigan State Missouri-Kansas City Montana	1 1 1 0 0 0 1 7 42 0 0 0 0 0 0 0 0 0 0 0 0 0 0 0 0 0 0	34 0 0 1 1 1 1 33 28 1 1 1 1 1 1 1 1 1 1 1 1 1 1 0 0 0 0 0	L24 W1 W1 W1 L1 L2 W2 W2 L1	2-12 0-0 0-0 0-1 0-0 9-14 27-8 0-0 0-0 0-0 0-0 0-0 0-0 0-0 0-0 0-0 0	2-17 0-0 1-0 1-1 0-0 0-0 7-15 14-19 0-0 1-1 0-0 0-1 0-3 0-0 0-0 0-0 0-0 0-0 0-0 0-0	1-5 1-0 0-0 0-0 0-1 1-4 1-1 0-0 0-1 0-0 0-1 0-0 0-1 0-0 0-1 1-0 0-0 0	52 1 1 0 0 29 45 0 0 0 0 0 0 0 0 0 0 0 0 0	81 0 0 4 1 1 54 29 1 1 1 1 1 1 1 5 0 0 2 1 1 1 1 1 1 1 1 1 1 1 1 1 1 1 1 1	11/11/11 11/22/96 2/14/84 11/19/11 1/7/87 12/2/95 21/7/17 2/2/95 21/7/17 11/14/08 12/6/03 11/24/14 12/5/03 12/25/07 12/16/00 12/11/98 12/22/14 11/11/16 11/23/13 12/27/92 12/7/91 11/23/05 12/16/08 11/13/15 12/16/08 11/13/15 12/18/08 12/18/08
Gonzaga Grambling Hardin-Simmons Hawaii Hawaii Hilo Hofstra Idaho Idaho State Illinois-Chicago Indiana Iowa Jackson State Kansas Kansas State La Salle Lewis-Clark State Linfield LIU Brooklyn Louisiana-Monroe (NE La.) Long Beach State Marquette Miami (Ohio) Michigan Michigan Michigan State Missouri-Kansas City Montana Montana State	1 1 1 0 0 0 17 42 0 0 0 0 0 0 0 0 0 0 0 0 0 0 0 0 0 0	34 0 0 1 1 1 1 33 28 1 1 1 1 1 1 1 1 1 0 0 0 1 1 1 1 1 1 1	L24 W1 W1 L1	2-12 0-0 0-0 0-1 0-0 9-14 27-8 0-0 0-0 0-0 0-0 0-0 0-0 0-0 0	2-17 0-0 1-0 1-1 0-0 0-0 7-15 14-19 0-0 1-1 0-0 0-1 0-3 0-0 0-0 0-0 0-0 0-0 0-0 0-0	1-5 1-0 0-0 0-0 0-1 1-4 1-1 0-0 0-1 0-0 0-1 0-0 0-1 1-0 0-0 0	52 1 1 0 0 29 45 0 0 0 0 0 0 0 0 0 0 0 0 0	81 0 0 4 1 1 54 29 1 1 1 1 1 1 1 5 0 0 0 2 1 1 1 1 1 1 1 1 1 1 1 1 1 1 1 1	11/11/11 11/22/96 2/14/84 11/19/11 11/7/87 12/2/95 2/17/17 2/25/17 2/25/17 12/3/03 11/24/14 12/5/03 12/23/09 12/15/07 12/16/00 12/11/98 12/22/14 11/11/16 11/23/13 12/27/92 12/29/91 11/23/07 11/25/00 11/23/07 11/25/00 11/23/07 11/26/17 12/16/88 12/16/88 12/16/88
Gonzaga Grambling Hardin-Simmons Hawaii Hawaii Hilo Hofstra Idaho State Illinois-Chicago Indiana Iowa Jackson State Kansas Kansas State La Salle Lewis-Clark State Linfield LIU Brooklyn Louisiana-Monroe (NE La.) Long Beach State Marquette Miami (Ohio) Michigan Michigan State Minnesota Mississipipi State Missouri-Kansas City Montana Montana State Montana State Montana Tech	1 1 1 0 0 17 42 0 0 0 0 0 0 0 0 0 0 0 0 0 0 0 0 0 0	34 0 0 1 1 1 1 1 1 1 1 1 1 1 1 1 1 1 1 1	L24 W1 W1 W1 L1 L1 L1 W2 W2 L1 L1 L1 L1 L1 L1 L1 L1 L2 L1	2-12 0-0 0-0 0-0 0-1 0-0 9-14 27-8 0-0 0-0 0-0 0-0 0-0 0-0 0-0 0-0 0-0 0	2-17 0-0 1-1 1-1 0-0 0-0 7-15 14-19 0-0 1-1 0-0 0-1 0-3 0-0 0-0 0-0 0-0 0-0 0-0 0-1 0-0 0-0	1-5 1-0 0-0 0-0 0-1 1-4 0-0 0-1 0-0 0-1 0-0 0-1 0-0 0-1 1-0 0-0 0	52 1 1 0 0 0 29 45 0 0 0 0 0 0 0 0 0 0 0 0 0	81 0 0 4 1 1 1 54 29 1 1 1 1 1 1 1 1 1 5 0 0 0 2 1 1 1 1 1 1 1 1 1 1 1 1 1 1 1 1	11/11/11 11/22/96 2/14/84 11/19/11 1/7/87 12/2/95 2/17/17 11/14/08 12/6/03 11/24/14 12/5/07 12/16/00 12/5/07 12/16/00 12/16/00 12/16/00 12/17/17 11/13/13 12/27/92 12/29/92 12/7/91 11/23/05 11/26/08 11/26/08 11/26/08 11/26/08 11/26/08 11/26/08 11/26/08 11/26/07 11/26/08 11/26/08 11/26/07 11/26/08 11/26/07 11/26/08 11/26/07 11/26/08 11/26/07 11/26/08 11/26/07 11/28/17 12/18/7
Gonzaga Grambling Hardin-Simmons Hawaii Hawaii Hilo Hofstra Idaho State Illinois Illinois-Chicago Indiana Iowa Jackson State Kansas Kansas State La Salle Lewis-Clark State Linfield LIU Brooklyn Louisiana-Monroe (NE La.) Long Beach State Marist Marquette Miami (Ohio) Michigan Michigan State Minnesota Mississippi State Missouri Missouri-Kansas City Montana Montana State Montana Tech Morehead State	1 1 1 0 0 0 17 42 0 0 0 0 0 0 0 0 0 0 0 0 0 0 0 0 0 0	34 0 0 1 1 1 1 33 28 1 1 1 1 1 1 1 1 1 0 0 0 1 1 1 1 1 1 1	L24 W1 W1 L1	2-12 0-0 0-0 0-1 0-0 9-14 27-8 0-0 0-0 0-0 0-0 0-0 0-0 0-0 0-0 0-0 0	2-17 0-0 1-0 1-1 0-0 0-0 7-15 14-19 0-0 1-1 0-0 0-1 0-3 0-0 0-0 0-0 0-0 0-0 0-0 0-0	1-5 1-0 0-0 0-0 0-1 1-4 1-1 0-0 0-1 0-0 0-1 0-0 0-1 1-0 0-0 0	52 1 1 0 0 29 45 0 0 0 0 0 0 0 0 0 0 0 0 0	81 0 0 4 1 1 54 29 1 1 1 1 1 1 1 5 0 0 0 2 1 1 1 1 1 1 1 1 1 1 1 1 1 1 1 1	11/11/11 11/22/96 2/14/84 11/19/11 11/7/87 12/2/95 21/17/11 11/14/08 12/6/03 11/24/14 12/5/07 12/16/00 12/5/07 12/16/00 12/23/09 12/23/09 12/23/09 12/23/09 12/23/09 12/23/09 12/23/09 12/23/09 12/23/09 12/23/09 12/23/09 12/23/09 12/23/09 12/23/09 12/23/09 12/23/09 11/23/07 11/25/00 11/26/08 11/13/15 12/16/08 12/16/08 12/16/08 12/16/08 12/16/08 12/16/07 11/26/17 11/28/17
Gonzaga Grambling Hardin-Simmons Hawaii Hawaii Hilo Hofstra Idaho State Illinois-Chicago Indiana Iowa Jackson State Kansas Kansas State La Salle Lewis-Clark State Linfield LIU Brooklyn Louisiana-Monroe (NE La.) Long Beach State Marquette Miami (Ohio) Michigan Michigan State Minnesota Mississipipi State Missouri-Kansas City Montana Montana State Montana State Montana Tech	1 1 1 0 0 0 17 42 0 0 0 0 0 0 0 0 0 0 0 0 0 0 0 0 0 0	34 0 0 1 1 1 1 1 1 1 1 1 1 1 1 1	L24 W1 W1 L1	2-12 0-0 0-0 0-0 0-1 0-0 9-14 27-8 0-0 0-0 0-0 0-0 0-0 0-0 0-0 0-0 0-0 0	2-17 0-0 1-0 1-1 0-0 0-0 7-15 14-19 0-1 0-0 0-1 0-0 0-0 0-0 0-0 0-0	1-5 1-0 0-0 0-0 0-0 0-1 1-4 0-0 0-1 0-0 0-1 0-0 0-1 1-0 0-0 0-1 1-0 0-0 0	52 1 1 0 0 29 45 0 0 0 0 0 0 0 0 0 0 0 0 0	81 0 0 4 1 1 54 29 1 1 1 1 1 1 1 1 1 1 1 1 1 1 1 1 1 1	11/11/11 11/22/96 2/14/84 11/19/11 11/7/87 12/2/95 2/17/17 12/2/95 2/17/17 12/2/95 11/14/08 12/6/03 11/24/14 12/5/03 12/25/03 12/25/03 12/15/07 12/16/00 12/11/98 12/22/14 11/11/16 11/23/13 12/27/92 12/29/92 12/29/92 12/29/92 11/23/07 11/25/08 11/13/15 12/16/88 12/18/08 11/26/17 11/26/17 11/26/17 11/26/17 11/26/17 11/26/17 11/26/17 11/26/17 12/18/7 12/13/16
Gonzaga Grambling Hardin-Simmons Hawaii Hawaii Hilo Hofstra Idaho State Illinois-Chicago Indiana Iowa Jackson State Kansas Kansas State La Salle Lewis-Clark State Linfield LIU Brooklyn Louisiana-Monroe (NE La.) Long Beach State Marist Marquette Miami (Ohio) Michigan Michigan State Minnesota Mississippi State Missouri-Kansas City Montana Montana State Morehead State Muray State	1 1 1 0 0 0 17 42 0 0 0 0 0 0 0 0 0 0 0 0 0 0 0 0 0 0	34 0 0 1 1 1 1 1 1 1 1 1 1 1 1 1	L24 W1 W1 W1 L1 L1 L1 W2 W2 L1 L1 L1 L1 L1 L1 L1 L1 L2 L1	2-12 0-0 0-0 0-1 0-0 9-14 27-8 0-0 0-0 0-0 0-0 0-0 0-0 0-0 0-0 0-0 0	2-17 0-0 1-1 1-1 0-0 0-0 7-15 14-19 0-0 1-1 0-0 0-1 0-3 0-0 0-0 0-0 0-0 0-0 0-1 0-1 0-0 0-1 1-1 0-0 0-1 0-0 0-0	1-5 1-0 0-0 0-0 0-1 1-4 0-0 0-1 0-0 0-1 0-0 0-1 0-0 0-1 0-0 0-1 1-0 0-0 0	52 1 1 0 0 29 45 0 0 0 0 0 0 0 0 0 0 0 0 0	81 0 0 4 1 1 54 29 1 1 1 1 1 1 1 3 1 5 0 0 2 1 1 1 1 1 1 1 1 1 1 1 1 1 1 1 1 1	11/11/11 11/22/96 2/14/84 11/19/11 1/7/87 12/2/95 2/17/17 11/14/08 12/6/03 11/24/14 12/5/07 12/16/00 12/5/07 12/16/00 12/16/00 12/16/00 12/16/00 12/16/00 11/23/13 12/27/92 12/29/92 12/7/91 11/23/05 11/26/08 11/26/08 11/26/08 11/26/08 11/26/08 11/26/07 11/26/08 11/26/08 11/26/07 11/26/08 11/26/08 11/26/07 11/28/17 12/18/7 12/18/7 12/18/7 12/18/7
Gonzaga Grambling Hardin-Simmons Hawaii Hawaii Hilo Hofstra Idaho State Illinois Illinois-Chicago Indiana Iowa Jackson State Kansas Kansas State La Salle Lewis-Clark State Linfield LIU Brooklyn Louisiana-Monroe (NE La.) Long Beach State Marist Marquette Miami (Ohio) Michigan Michigan Michigan State Minnesota Mississippi State Missouri Missouri-Kansas City Montana Montana State Montana Tech Morehead State Mury Nebraska Nevada	1 1 1 0 0 0 1 7 4 2 0 0 0 0 0 0 0 0 0 0 0 0 0 0 0 0 0 0	34 0 0 1 1 1 1 33 28 1 1 1 1 1 1 1 1 1 0 0 0 2 1 1 1 1 1 1 1	L24 W1 W1 W1 L1	2-12 0-0 0-0 0-1 0-0 9-14 27-8 0-0 0-0 0-0 0-0 0-0 0-0 0-0 0-0 0-0 0	2-17 0-0 1-0 1-1 0-0 0-0 7-15 14-19 0-1 0-0 0-1 0-0 0-0 0-0 0-0 0-0	1-5 1-0 0-0 0-0 0-0 0-1 1-4 0-0 0-1 0-0 0-1 0-0 0-1 1-0 0-0 0-1 1-0 0-0 0	52 1 1 0 0 29 45 0 0 0 0 0 0 0 0 0 0 0 0 0	81 0 0 4 1 1 54 29 1 1 1 1 1 1 1 1 1 1 1 1 1 1 1 1 1 1	11/11/11 11/22/96 2/14/84 11/19/11 11/22/95 21/17/11 11/18/7 12/2/95 21/17/17 11/14/08 12/6/03 11/24/14 12/5/03 12/2/3/09 12/5/07 12/16/00 12/5/07 12/16/00 12/2/9/2 12/14/14 11/11/16 11/23/13 12/27/92 12/7/91 11/23/05 12/2/9/2 12/7/91 11/23/07 11/25/00 11/26/08 11/13/15 12/16/08 11/13/15 12/16/08 11/13/15 12/16/08 11/13/15 12/16/08 11/13/15 12/16/08 11/13/15 12/18/16 12/18/17 12/18/17 12/18/16 12/18/16
Gonzaga Grambling Hardin-Simmons Hawaii Hawaii Hilo Hofstra Idaho State Illinois-Chicago Indiana Iowa Jackson State Kansas Kansas State La Salle Lewis-Clark State Linfield LIU Brooklyn Louisiana-Monroe (NE La.) Long Beach State Marist Marquette Miami (Ohio) Michigan Michigan State Minnesota Mississippi State Missouri-Kansas City Montana Montana State Morehead State Muray State	1 1 1 0 0 0 17 42 0 0 0 0 0 0 0 0 0 0 0 0 0 0 0 0 0 0	34 0 0 1 1 1 1 1 1 1 1 1 1 1 1 1	L24 W1 W1 W1 L1 L1 L1 W2 W2 L1 L1 L1 L1 L1 L1 L1 L1 L2 L1	2-12 0-0 0-0 0-1 0-0 9-14 27-8 0-0 0-0 0-0 0-0 0-0 0-0 0-0 0-0 0-0 0	2-17 0-0 1-1 1-1 0-0 0-0 7-15 14-19 0-0 1-1 0-0 0-1 0-3 0-0 0-0 0-0 0-0 0-0 0-1 0-1 0-0 0-1 1-1 0-0 0-1 0-0 0-0	1-5 1-0 0-0 0-0 0-1 1-4 0-0 0-1 0-0 0-1 0-0 0-1 0-0 0-1 0-0 0-1 1-0 0-0 0	52 1 1 0 0 29 45 0 0 0 0 0 0 0 0 0 0 0 0 0	81 0 0 4 1 1 54 29 1 1 1 1 1 1 1 3 1 5 0 0 2 1 1 1 1 1 1 1 1 1 1 1 1 1 1 1 1 1	11/11/11 11/22/96 2/14/84 11/19/11 17/87 12/2/95 2/17/17 11/14/08 12/6/03 11/24/14 12/5/07 12/16/00 12/5/07 12/16/00 12/16/00 12/22/14 11/11/16 11/23/13 12/27/92 12/29/92 12/7/91 11/23/05 11/26/08 11/26/08 11/26/08 11/26/08 11/26/08 11/26/07 11/26/08 11/26/08 11/26/07 11/26/08 11/26/08 11/26/07 11/26/08 11/26/08 11/26/07 11/26/08 11/26/08 11/26/07 11/28/17 12/18/7 12/13/16

iew, Eastern Kentucky and Utah.									
North Dakota	2	6	L1	2-2	0-4	0-0	3	7	2/9/17
North Texas	0	1	L1	0-0	0-0	0-1	0	1	12/4/93
Northern Arizona	31	35	W4	20-12	9-22	2-1	31	36	3/4/17
Northern Colorado	10 1	<u>10</u> 1	W2 L1	7-3	3-7 0-1	0-0 0-0	11 1	<u>10</u> 1	2/11/17 12/18/16
Northern Kentucky Northwest	5	0	W5	1-0 5-0	0-0	0-0	5	0	11/18/10
Northwestern	0	1	L1	0-0	0-0	0-0	0	1	11/14/16
Northwestern State	0	1	<u>L1</u>	0-0	0-0	0-1	0	1	12/19/87
Oklahoma	0	1	L1	0-0	0-1	0-0	0	1	11/21/03
Oklahoma State	0	1	L1	0-0	0-0	0-1	0	1	3/19/04
Old Dominion	1	0	W1	0-0	0-0	1-0	1_	0	12/23/88
Oregon	0	2	L2	0-0	0-2	0-0	0	2	11/17/11
Oregon State	<u>0</u> 1	0	<u>L2</u> W1	0-0	0-2	0-0	0	<u>3</u>	12/19/00
Pacific (OR) Pacific Lutheran	3	0	W3	0-0 3-0	0-0	1-0 0-0	6 37	41	11/28/15 12/16/11
Pacific University	2	0	W2	2-0	0-0	0-0	2	0	11/10/13
Pan American	0	1	L1	0-0	0-1	0-0	0	1	2/16/84
Pepperdine	1	0	W1	1-0	0-0	0-0	1	1	3/16/16
Pitt	0	1	L1	0-0	0-1	0-0	0	1	12/11/15
Portland	7	9	L1	4-3	3-5	0-1	7	10	11/14/09
Portland State	21	22	W1_	14-8	7-13	0-1	22	25	2/4/17
U. of Providence (formerly Great Falls)		0	W2	2-0	0-0	0-0	2	0	<u>2/8/16</u>
Puget Sound Sacramento State	0 33	1 14	<u>L1</u> W6	0-1 20-3	0-0 11-11	0-0	33 33	36 14	12/9/93 3/9/17
Saint Joseph's	1	0	W1	0-0	0-0	1-0	<u></u>	0	11/15/01
Saint Louis	1	1	W1	1-0	0-0	0-1	- i	1	12/25/88
Saint Martin's	2	0	W2	2-0	0-0	0-0	41	13	12/8/94
Saint Mary's	2	6	L4	2-0	0-6	0-0	2	6	12/8/13
Saint Peter's	0	1	L1	0-0	0-0	0-1	0	1	12/6/91
Sam Houston State	3	1	<u>L1</u>	2-0	1-1	0-0	3	1_	12/16/14
Samford	1	0	W1	0-0	0-0	1-0	1	0	12/29/01
San Diego	3	3	<u>L4</u> L1	1-2 1-0	1-2 1-3	0-0 1-0	2	3	1/1/06
San Diego State San Francisco	3	<u>ა</u> 1	W3	1-0	2-1	0-0	3	<u>ა</u> 1	12/20/03 11/27/16
San Jose State	1	4	L2	1-1	0-3	0-0	1	4	12/12/10
Santa Clara	2	5	L3	0-2	2-3	0-0	2	5	11/23/12
Seattle	8	6	W2	6-2	2-4	0-0	15	9	12/4/16
Seattle Pacific	0	1	L1	0-1	0-0	0-0	19	17	1/28/87
Seton Hall	0	1	L1	0-0	0-1	0-0	0	1	12/22/13
Southern Methodist	0	1	<u>L1</u>	0-0	0-1	0-0	0	1_	11/22/14
South Carolina State	1_	1_	<u>L1</u>	0-0	0-0	1-1	1	1_	11/22/03
South Dakota Southern California	0	1	<u>L1</u> L1	1-0 0-0	0-1 0-0	0-1 0-1	<u>1</u> 0	1	11/29/15 11/25/05
Southern Illinois	0	1	L1	0-0	0-0	0-1	0	1	11/26/05
Southern Utah	9	4	W8	5-1	4-3	0-0	9	4	3/2/17
Southwestern Louisiana	0	1	L1	0-0	0-1	0-0	0	1	12/16/83
Stephen F. Austin	0	1	L1	0-0	0-0	0-1	0	1	12/4/92
Texas	0	1	L1	0-0	0-1	0-0	0	1	11/17/16
Texas A&M-Corpus Christi	0	2	L2	0-1	0-1	0-0	0	2	12/4/99
Texas Arlington	3	0	W3	2-0	1-0	0-0	3	0	11/29/09
Texas Southern	<u>1</u> 0	<u>0</u> 1	W1	1-0	0-0	0-0	10	<u>0</u> 1	11/14/14
Texas-San Antonio UC Davis	1	1	<u>L1</u> L1	0-0 1-0	<u>0-1</u> 0-1	0-0 0-0	1	1	2/18/84 12/17/12
UC Irvine	3	6	L3	2-1	1-5	0-0	3	6	12/15/13
UC Riverside	2	1	W2	1-0	1-0	0-1	2	1	11/15/07
UC Santa Barbara	3	3	L1	0-2	2-1	1-0	3	3	12/29/07
UCLA	0	1	L1	0-0	0-1	0-0	0	1	12/14/11
UNLV	0	1_	L1	0-0	0-1	0-0	0	1_	11/14/06
US International	4	2	W1	4-0	0-2	0-0	4	3	2/2/91
USC Upstate	<u>1</u> 1	<u>0</u> 1	W1_	0-0	0-0	1-0	<u>1</u> 1	<u>0</u> 1	11/21/12
Utah Valley Valparaiso	2	0	W1 W2	1-0 0-0	0-0 0-0	0-1 2-0	3	0	11/17/14 12/12/98
Virginia Tech	0	1	L1	0-0	0-0	0-1	0	1	11/21/07
Walla Walla	3	Ò	W3	3-0	0-0	0-0	3	0	11/19/14
Warner Pacific	1	0	W1	1-0	0-0	0-0	2	0	11/25/83
Washington	1	13	L9	0-1	1-12	0-0	1	13	12/14/14
Washington State	1	14	L5	0-3	0-9	1-2	11	55	11/10/12
Weber State	23	47	L1_	<u>16-17</u>	5-29	2-1	23	48	3/10/17
Western Baptist	1	0	W1_	1-0	0-0	0-0	2	0	12/15/87
Western Carolina Western Illinois	<u>0</u> 1	1	L1	0-0	0-1	0-0	<u>0</u> 1	1	12/14/15
Western Illinois Western Montana	2	0	W1 W2	1-0 2-0	0-1 0-0	0-0 0-0	18	11	1/6/86 11/26/96
Western Washington	2	0	W2	2-0	0-0	0-0	99	60	2/19/86
Whitman	3	0	W3	3-0	0-0	0-0	29	7	11/17/09
Whitworth	6	1	W1	6-1	0-0	0-0	68	43	12/30/95
Wichita State	0	1	L1	0-0	0-1	0-0	0	1	11/20/04
Winthrop	1	0	W1	0-0	0-0	1-0	1	0	11/16/02
	0	1	L1_	0-0	0-1	0-0	0	1_	11/15/02
Wisconsin Green Bay	1	2	W1_	1-0	0-2	0-0	1	2	11/23/85
Wyoming Xavier	0	2 1	L2 1 1	0-0 0-0	0-2 0-1	0-0 0-0	0 0	<u>6</u> 1	3/15/17 12/20/16
Youngstown State	0	1	<u>L1</u> L1	<u>0-0</u> 0-0	0-1 0-1	0-0 0-0	0	1	12/20/16 12/29/87
Tourigatown State	U			0-0	U- I	0-0	U		12/23/01

2017-2018 EWU MEN'S BASKETBALL STATISTICS

1-1 (1-0 Home, 0-1 Away, 0-0 Neutral), 0-0 Big Sky Conference (0-0 Home, 0-0 Away)

				Tota	l	3-Poi	nt	F-Thro	W	ı	Reboui	nds									
## Player	gp-gs	min	avg	fg-fga	fg%	3fg-fga	3fg%	ft-fta	ft%	off	def	tot	avg	pf	dq	а	to	blk	stl	pts	avg
32 BLIZNYUK, Bogdan	2-2	65	32.5	11-20	.550	2-6	.333	14-16	.875	0	11	11	5.5	7	0	7	5	0	1	38	19.0
13 VULIKIC, Luka	2-2	56	28.0	9-19	.474	0-1	.000	2-6	.333	3	10	13	6.5	5	0	4	4	0	1	20	10.0
02 GIBSON, Ty	2-0	54	27.0	6-15	.400	6-15	.400	2-2	1.000	1	4	5	2.5	2	0	5	2	0	0	20	10.0
34 HUNT, Jesse	2-0	46	23.0	6-14	.429	2-7	.286	4-4	1.000	5	10	15	7.5	7	0	4	2	2	0	18	9.0
15 GRICIUNAS, Benas	2-2	35	17.5	5-14	.357	0-3	.000	2-2	1.000	3	5	8	4.0	7	1	2	1	2	0	12	6.0
04 WASHINGTON, Sir	2-2	53	26.5	3-12	.250	1-7	.143	3-7	.429	1	2	3	1.5	3	0	2	1	0	0	10	5.0
05 POLANCO, Richard	2-0			4-4	1.000	1-1	1.000	1-1	1.000	0	1	1	0.5	3	0	1	3	0	0	10	5.0
20 BENZEL, Cody	2-0	15	7.5	3-9	.333	3-9	.333	0-0	.000	0	0	0	0.0	1	0	0	0	0	1	9	4.5
14 PEATLING, Mason	2-2		16.0	2-11	.182	1-6	.167	3-5	.600	6	5	11	5.5	9	1	2	2	1	3	8	4.0
11 PERRY, Jack	2-0	17	8.5	2-3	.667	2-3	.667	0-0	.000	0	2	2	1.0	2	0	2	0	0	1	6	3.0
10 DAVISON, Jacob	1-0	5	5.0	0-1	.000	0-1	.000	0-0	.000	0	1	1	1.0	2	0	0	0	0	0	0	0.0
42 THOMAS, Joshua	1-0	1	1.0	0-1	.000	0-0	.000	0-0	.000	1	0	1	1.0	0	0	0	0	0	0	0	0.0
	1-0	1	1.0	0-0	.000	0-0	.000	0-0	.000	0	0	0	0.0	0	0	0	0	0	0	0	0.0
12 GIBB, Grant Team	1-0	ı	1.0	0-0	.000	0-0	.000	0-0	.000	0	3	3	0.0	U	U	U	U	U	U	U	0.0
Total	2	400		51-123	.415	18-59	.305	31-43	.721	20	54	74	37.0	48	2	29	20	5	7	151	75.5
Opponents	2	400		42-111	.378	15-45	.333	41-57	.719	19	54	73		43	0	23	26		10	140	70.0
орропопо	_	400		12 111	.070	10 10	.000	11 01	., 10	10	01	10	0.0	10	U	20	20	•		110	70.0
TEAM STATISTICS		F۱	WU	OF	OP.			Date	Or	pone	nt						(Scor	Р		Att.
SCORING			151		40		_	11/10/17			WALL	Δ				W		32-6°			0
Points per game			5.5	70	0.0			11/12/17			ington					L		39-79		5	609
Scoring margin		+	5.5		-			11/14/17		Stanfo						8:0	0 p.m		-		
FIELD GOALS-ATT		51-1		42-1				11/17/17		UNLV							0 p.m				
Field goal pct			415		78			11/20/17	at	Georg	jia Sta	te					0 p.m				
3 POINT FG-ATT			-59	15-				11/24/17		Utah							0 p.m				
3-point FG pct			305 9.0		33 7.5			12/3/17		Seattl						1:0	0 p.m				
3-pt FG made per game FREE THROWS-ATT			9.0 -43	41-				12/7/17			rancis						0 p.m				
Free throw pct			721		19			12/10/17 12/12/17			Dako	la					00 a.ı 0 p.m				
F-Throws made per game	:		5.5).5			12/12/17		Wyon SUN	iiig						о р.п 5 р.т				
REBOUNDS			74		73			12/20/27			F PRO	VIDE	NCF				5 p.m				
Rebounds per game		3	7.0	36	6.5			12/29/17			ern Co						0 p.m				
Rebounding margin		+	0.5		-			12/31/17	at	North	Dakot	а					0 p.m				
ASSISTS			29		23		*	1/4/18	PC	RTL/	AND S	TATE				6:0	5 p.m				
Assists per game		1	4.5		1.5			1/6/18			MENT	O STA	ΛTE				5 p.m				
TURNOVERS		1	20 0.0		26 3.0			1/12/18		AHO							0 p.m				
Turnovers per game Turnover margin			3.0	10	-			1/18/18			ern Ari						0 p.m				
Assist/turnover ratio			1.5	().9			1/20/18			ern Ut						30 a.ı 5 p.m				
STEALS			7		10			1/25/18 1/27/18			DAKC ERN C		٦ΔΠΩ	1			5 p.m				
Steals per game			3.5		5.0			2/1/18			mento			'			5 p.m				
BLOCKS			5		4			1/3/18			nd Sta						0 p.m				
Blocks per game			2.5		2.0			2/9/18		ldaho							0 p.m				
ATTENDANCE			0	56				2/15/18	M	ATAC	NA						6 p.m				
Home games-Avg/Game			1-0	1-56				2/17/18			NA ST						5 p.m				
								0100140	-1	Maha	- 01-1-										
Neutral site-Avg/Game			-	0)-0			2/22/18			r State)					0 p.m				
Neutral site-Avg/Game	lot 2=-		- tole	0)-0		*	2/24/18	at	ldaho	State					6:0	0 p.m				
Neutral site-Avg/Game Score by Periods	lst 2nd	d Tot	- tals 151	0)-0		*	2/24/18 3/1/18	at S0	ldaho)UTHI	State ERN L	JTAH	NI A			6:0 6:0	0 p.m 5 p.m				
Neutral site-Avg/Game Score by Periods Eastern Washington	<u>Ist 2nd</u> 73 78 66 74	d Tot	tals 151 140	0) - U		*	2/24/18	at S0	ldaho)UTHI	State	JTAH	NA			6:0 6:0	0 p.m				

^{* -} Conference game

Individual Points-Rebounds-Assists

				02	04	05	10	11	12	13
Opponent	Date	Score		GIBSON,TY	WASHINGTON	POLANCO,RI	DAVISON,JA	PERRY,JACK	GIBB,GRANT	VULIKIC,LU
WALLA WALLA	11/10/17	82-61	W	11-4-2	7-2-1	2-1-0	0-1-0	6-2-0	0-0-0	10-8-4
at Washington	11/12/17	69-79	L	9-1-3	3-1-1	8-0-1	DNP	0-0-2	DNP	10-5-0
				14	15	20	32	34	42	
Opponent	Date	Score		PEATLING,M	GRICIUNAS,	BENZEL,COD	BLIZNYUK,B	HUNT,JESSE	THOMAS,JOS	
WALLA WALLA	11/10/17	82-61	W	7-7-1	4-5-1	6-0-0	18-3-4	11-10-3	0-1-0	
at Washington	11/12/17	69-79	L	1-4-1	8-3-1	3-0-0	20-8-3	7-5-1	DNP	

Career Double-Doubles

Jesse Hunt (1 in 2017-18; 1 in career - 1-0 record)

11 points, 10 rebounds (vs. Walla Walla 11/10/17)

Bogdan Bliznyuk (0 in 2017-18; 6 in 2016-17; 15 in career - 13-2 record, 6-0 in '16-17)

24 points, 10 rebounds (vs. Idaho State 2/25/17) ... 10th-straight win with a double-double

25 points, 13 rebounds (vs. Idaho 2/17/17)

45 points, 10 rebounds (vs. Portland State 2/4/17) . . . also had nine assists

28 points, 10 rebounds (vs. Montana 1/26/17)

31 points, 12 rebounds (vs. Seattle 12/4/16)

22 points, 11 assists (vs. Denver 11/26/16) . . . also had nine rebounds

25 points, 11 rebounds (vs. Pepperdine 3/16/16)

10 points, 12 rebounds (vs. Sacramento State 2/18/16)

22 points, 10 rebounds (vs. Northern Arizona 2/4/16)

18 points, 11 rebounds (vs. Sacramento State 1/30/16)

22 points, 13 rebounds (vs. Montana State 1/21/16)

***11 points, 14 rebounds, 10 assists (vs. Northern Arizona 1/16/16)

19 points, 12 rebounds (vs. George Fox 11/15/15)

21 points, 15 rebounds (vs. Idaho 1/31/15)

19 points, 10 rebounds (vs. Sacramento State 1/17/15)

***First triple-double in school history. Prior, Eastern players have flirted with a triple-double five previous times in school history, including three by Drew Brandon. He finished with 18 points, 10 assists and nine rebounds against Idaho on Jan. 31, 2015, marking the third time in his career he has come one stat away from the first triple-double in school history. He also had 10 points, 12 rebounds, nine assists, four steals and two assists in EWU's 2014-15 opener against Texas Southern. He had 15 points, nine rebounds and 10 assists on Jan. 11, 2014, versus Montana State. Prior to Brandon, the closest any Eastern player in recorded school history has come to a triple-double was Rodney Stuckey with 14 points, seven rebounds and 10 assists against Pacific Lutheran on Nov. 19, 2005, and Justin Crosgile with 13 points, eight rebounds and nine assists versus on Nov. 20, 2012.

Luka Vulikic (0 in 2017-18; 1 in 2016-17; 1 in career - 1-0 record)

12 points, 11 rebounds (vs. Seattle 11/22/16)

Starting Lineups (total of 1 used)

11/10 - 11/12: Forwards: Griciunas, Peatling; Guards: Bliznyuk, Washington, Vulikic (Record: 1-1)

2017-18 Games in Double Figures & Beyond

SCORING 40+ - Bogdan Bliznyuk 0 (1 in career).

SCORING 30+ - Bogdan Bliznyuk 0 (7 in career).

SCORING 20+ – Bogdan Bliznyuk 1 (27 in career), Ty Gibson 0 (1 in career), Sir Washington 0 (1 in career).

SCORING 10+ – Bogdan Bliznyuk 2 (70 in career), Luka Vulikic 2 (5 in career), Sir Washington 0 (15 in career), Cody Benzel 0 (8 in career), Ty Gibson 1 (7 in career), Mason Peatling 0 (4 in career), Jesse Hunt 1 (2 in career).

REBOUNDS – Jesse Hunt 1 (1 in career), Bogdan Bliznyuk 0 (15 in career, Luka Vulikic 0 (1 in career), .

ASSISTS - Bogdan Bliznyuk 0 (2 in career).

2017-18 Statistical Game Leaders

SCORING – Bogdan Bliznyuk 2 (26 in career), Jacob Wiley 0 (16 in career), Ty Gibson 0 (2 in career), Cody Benzel 0 (1 in career).

REBOUNDS – Jesse Hunt 1 (2 in career), Bogdan Bliznyuk 1 (24 in career), Mason Peatling 0 (1 in career), Luka Vulikic 0 (1 in career), Sir Washington 0 (3 in career).

ASSISTS – Bogdan Bilznyuk 2 (35 in career), Luka Vulikic 1 (1 in career), Sir Washington 0 (6 in career), Ty Gibson 1 (2 in career).

STEALS – Bogdan Bliznyuk 0 (31 in career), Ty Gibson 0 (7 in career), Luka Vulikic 1 (7 in career), Cody Benzel 1 (7 in career), Mason Peatling 2 (7 in career), Sir Washington 0 (10 in career), Jesse Hunt 0 (4 in career), Jack Perry 1 (1 in career).

BLOCKED SHOTS – Benas Griciunas 1 (1 in career), Jesse Hunt 1 (5 in career), Sir Washington 0 (5 in career), Mason Peatling 1 (4 in career), Bogdan Bliznyuk 0 (16 in career), Sir Washington 0 (1 in career), Luka Vulikic 0 (1 in career), Cody Benzel 0 (1 in career).

2017-18 Honors

Bogdan Bliznyuk

Lou Henson Award Watch List (Nov. 8 by Collegeinsider. com)

Preseason First Team All-Big Sky (league office)

Preseason First Team All-Big Sky (College Sports Madness)

Brendan Howard

Preseason Big Sky Freshman of the Year (College Sports Madness)

2016-17 Honors (by returning players)

Bogdan Bliznyuk

Second Team NABC All-District 6 (March 22)

Second Team All-Big Sky (March 6 by coaches) . . . also first team All-Big Sky by HoopsHD.com

HoopsHD.Com Big Sky Conference "Player of the Year So Far" & Mid-Season All-Big Sky (Dec. 30).

Big Sky Conference Player of the Week (Dec.6) . . . Bliznyuk had a double-double with 31 points and 12 rebounds in EWU's 93-88 double-overtime nonconference victory over Seattle on Dec. 4.

Big Sky Conference Player of the Week (Nov. 29) . . . Helped EWU win three home games and the title of the Legends Classic Sub-Regional in Cheney on Nov. 21-22. He averaged 20.3 points, 8.3 rebounds, 7.3 assists

and 1.3 steals per game in victories over Seattle (80-76 in double-overtime), Denver (85-80 in overtime) and San Francisco (96-90). He came a rebound away from the second triple-double in school history (he had the first as a sophomore last year) with 22 points, a career-high 11 assists and nine rebounds in the win over the Pioneers. The next night, he equaled his career-high with 32 points, and added seven rebounds and seven assists against the Dons.

Ty Gibson & Jesse Hunt

Nominated for CoSIDA Academic All-America

2016-17 Big Sky All-Academic Selections Bogdan Bliznyuk • Ty Gibson • Jesse Hunt • Mason Peatling • Luka Vulikic

EWU CAREER LEADERS Games Played Felix Von Hofe 2014-17 128 1. 2. 3. 4. 126 Parker Kelly 2012-15 2013-16 Venky Jois 121 Jeffrey Forbes 2010-12 5. 6. Marc Axton 2002-05 119 118 Alvin Snow 2001-04 Brandon Moore 2007-10 15. 105 Bogdan Bliznyuk 2015-18 104 Terry Reed Sir Washington 1977-80 NR 2015-18 Scoring 2013-16 1974-77 Venky Jois Ron Cox 1.803 1,741 Tyler Harvey 3. 4. 2013-15 1,564 1,550 Irv Leifer 1942-47 Bogdan Bliznyuk 1,466 2015-18 **5.** 6. 7. 1.461 Dave Hayden 1970-73 1,438 Rodney Stuckey 2006-07 Scoring Average (Min. 45 Games) 1. 24.37 Rodney Stuckey 2006-07 2. 18.62 Tyler Harvey 2013-15 1. 2. 3. 18.32 David Peed 1988-90 4. 5. 6. 17.06 Randy Buss 1970-72 1974-77 16.42 Ron Ćox Shannon Taylor 15.83 1998-99 7. 8. 15.77 Dick Edwards 1953-55 15.24 Roosevelt Brown 1985-86 9. 10. 14.90 14.78 Brad Sebree Venky Jois 1993-94 2013-16 1970-73 14.57 Dave Hayden 11. 12 14.53 Karim Scott 1997-98 **13.** 14. 15. 14.00 Bogdan Bliznyuk 2015-18 1972-73 13.89 Steve Hook 13.75 Chris Hester 2002-03 16. 17. Dick Koford 12.87 1957-60 1970-71 18 12.83 Steve Barnett 12.82 George Abrams 1980-81 **Field Goals Attempted** 1,286 1,232 Dave Hayden 1970-73 2013-16 1. 2. Venky Jois 1,159 Ron Ćox Alvin Snow 2001-04 5. 1,071 Bogdan Bliznyuk 2015-18 **Field Goals Made** 1974-77 Ron Cox 2. 718 Venky Jois 2013-16 588 Dave Havden 1970-73 Randy Buss Alvin Snow 1970-72 541 2001-04 6. 522 Bogdan Bliznyuk 2015-18 3-Point Field Goals Made Felix Von Hofe 260 Tyler Harvey 2013-15 2012-15 2. 3. 4. 210 Parker Kelly

Marc Axton

2002-05

	179 171 164 138 133 117 115 107	Bogdan Bliznyuk eld Goals Attempte	1998-99 2010-13 1990-92 2010-13 2012-13 2008-09 2016 2015-17
1. 2. 3. 4. 5. 6. 7. 8. 9. 10.	657 602 515 499 465 451 436 409 352 311 311 290	Jeffrey Forbes Shannon Taylor Justin Paola Kevin Winford Collin Chiverton Cliff Colimon Alvin Snow Bogdan Bliznyuk	2014-17 2013-15 2012-15 2002-05 2010-13 1998-99 1990-92 2010-13 2012-13 2011-12 2001-04 2015-18
3-Pc (Min. 1. 2. 3. 5. 6. 7. 8. 9. 10. 11. 12. 14. 15. 16. NR	50.3 44.8 43.9 43.6 42.9 42.4 42.2 42.1 41.8 40.8 39.9 39.7 39.2 36.9	Rhett Humphrey Greg Gaulding Tyler Harvey Marcus Hinton Jake Beitinger Glen Dean Dennis Fitzgerald Cody Benzel Parker Kelly Kevin Sattler Felix Von Hofe Shannon Taylor Carren Wilson Bogdan Bliznyuk	1999-02 2000-01 2016-17 2006-07 1986-87 2013-15 2007-08 2010-11 1999-00 2016-17 2012-15 1987-88 2014-17 1998-93 2015-18
Free 1. 2. 3. 4. 5.	386 363 317 316 315	ws Made Rodney Stuckey Venky Jois Randy Buss Tyler Harvey Bogdan Bliznyuk	2006-07 2013-16 1970-72 2013-15 2015-17
Free 1. 2. 3. 4. 5. 6. 7. 8.	660 499 479 445 421	ws Attempted Venky Jois Dave Hayden Rodney Stuckey Randy Buss Dick Eicher Dick Koford Ron Cox Bogdan Bliznyuk	2013-16 1970-73 2006-07 1970-72 1948-51 1957-60 1974-77 2015-18

Free	Thro	w Percentage empts Per Game)	
1. 2. 3. 4. 5. 6. 7. 8.	84.7 84.4 83.6	Tyler Harvey Dick Edwards Aaron Olson Paul Hungenberg Jamal Jones Bogdan Bliznyuk	2013-15 1953-55 2000-01 1975-78 2000-01 2015-17 2006-07 1982-85 2007-08 1985-86 2010-11 2003-05
Reb	ounds	3	
1. 2. 3. 4. 5. 6. 7.	1273 1139 1015 858 690 620 604	Ron Cox Dave Hayden Venky Jois Randy Buss Brandon Moore Chris White Bogdan Bliznyuk	1974-77 1970-73 2013-16 1970-72 2007-10 1998-01 2015-17
Bloc	ked ર	Shots	2012 16
1. 2. 3. 4. 5. 6 7. 8. 9. 10. 11. NR	240 112 99 94 87 79 75 70 59 57 54 45	Martin Seiferth Paul Butorac Jacob Wiley Brandon Moore Chris White Cliff Ederaine Laron Griffin	2013-16 2013-14 2004-07 2017-10 1998-01 2011-12 2010-12 1992-93 2011-12 1981-82 2015-17
Assi			
1. 2. 3. 4. 5. 6. 7. 8. 9. 10. NR	763 431 408 356 340 338 318 314 312 298 288	Ed Waters Ronn McMahon Deon Williams Terry Reed Brian Sullivan Melvin Bradley Alvin Snow Darryl Harris Drew Brandon George Abrams Bogdan Bliznyuk	1974-77 1988-90 1998-00 1977-80 1988-91 1982-85 2001-04 1971-72 2014-15 1980-81 2015-17
Stea	ls	Dana MaMahan	1000 00
1. 2. 3. 4. 5. 6. 7. 8. 10.	225 212 146 137 121 120 119 117 117 111 98	Ronn McMahon Alvin Snow Brian Sullivan Rodney Stuckey Venky Jois Dave Henley Jeffrey Forbes David Peed Melvin Bradley George Abrams Bogdan Bliznyuk	1988-90 2001-04 1988-91 2006-07 2013-16 1980-82 2010-13 1988-90 1982-85 1980-81 2015-17

Career Statistics & Career Highs

						BENZEL, Cody														
		1	Total		3-Point	3-Point F-Throws Rebounds fg-fga pct ft-fta pct off def tot avg													Scorii	ng
Season	gp-gs	min/avg	fg-fga	pct	fg-fga	pct	ft-fta	pct	off	def	tot	avg	pf	fo	ast	to	blk	stl	pts	avg
2015-16	33-1	194/5.9	37-89	.416	31-80	.388	3-4	.750	3	12	15	0.5	19	0	7	4	3	6	108	3.3
2016-17	34-6	473/13.9	54-118	.458	47-105	.448	2-3	.667	4	25	29	0.9	61	0	16	13	2	14	157	4.6
2017-18	2-0	15/7.5	3-9	.333	3-9	.333	0-0	.000	0	0	0	0.0	1	0	0	0	0	1	9	4.5
TOTAL	69-7	682/9.9	94-216	.435	81-194	.418	5-7	.714	7	37	44	0.6	81	0	23	17	5	21	274	4.0

SINGLE-GAME HIGHS [all-time ranking]:

Points: 23, Great Falls -- 12/6/15

Rebounds: 3, Montana State -- 1/5/17; Morehead State -- 12/13/16; at Northern Colorado -- 2/11/17

Assists: 3, Linfield -- 11/11/16; Seattle -- 11/22/16; Idaho State -- 3/3/16

Steals: 2, 4 times Blocks: 1, 5 times

FG made: 8, Great Falls -- 12/6/15 FG attempts: 15, Great Falls -- 12/6/15 3FG made: 7, Great Falls -- 12/6/15 3FG attempts: 14, Great Falls -- 12/6/15 FT made: 2, George Fox -- 11/15/15

FT attempts: 2, at North Dakota -- 1/2/16; George Fox -- 11/15/15; vs Sacramento State -- 3/9/17

						BLIZNYUK, Bogdan														
			Total		3-Point														Scori	ng
Season	gp-gs	min/avg	fg-fga	pct	fg-fga	pct	ft-fta	pct	off	def	tot	avg	pf	fo	ast	to	blk	stl	pts	avg
2014-15	35-0	665/19.0	112-191	.586	24-43	.558	57-72	.792	45	96	141	4.0	84	1	39	47	14	19	305	8.7
2015-16	34-32	1128/33.2	148-331	.447	43-121	.355	83-104	.798	55	175	230	6.8	105	5	102	85	24	42	422	12.4
2016-17	34-34	1251/36.8	251-529	.474	38-120	.317	161-196	.821	36	186	222	6.5	92	4	136	104	7	36	701	20.6
2017-18	2-2	65/32.5	11-20	.550	2-6	.333	14-16	.875	0	11	11	5.5	7	0	7	5	0	1	38	19.0
TOTAL	105-68	3109/29.6	522-1071	.487	107-290	.369	315-388	.812	136	468	604	5.8	288	10	284	241	45	98	1466	14.0

SINGLE-GAME HIGHS [all-time ranking]:

Points: 45, Portland State -- 2/4/17 Rebounds: 15, Idaho -- 1/31/15 Assists: 11, Denver -- 11/26/16

Steals: 5, Southern Utah -- 1/21/17; Portland State -- 1/28/16; George Fox -- 11/15/15

Blocks: 4, Portland State -- 1/28/16 FG made: 14, Portland State -- 2/4/17 FG attempts: 29, Portland State -- 2/4/17 3FG made: 6, at Northern Arizona -- 2/4/16 3FG attempts: 10, at Northern Arizona -- 2/4/16 FT made: 17, Portland State -- 2/4/17 FT attempts: 20, Portland State -- 2/4/17

							DAVISON, Jacob													
			Total		3-Point F-Throws Rebounds														Scori	ng
Season	gp-gs	min/avg	fg-fga	pct	fg-fga	pct	ft-fta	pct	off	def	tot	avg	pf	fo	ast	to	blk	stl	pts	avg
2017-18 TOTAL	1-0 1-0	5/5.0 5/5.0	0-1 0-1	.000	0-1 0-1	.000		.000	0	1 1	1 1	1.0 1.0	2 2	0	0	0	0	0	0	0.0

SINGLE-GAME HIGHS [all-time ranking]: Rebounds: 1, Walla Walla -- 11/10/17 FG attempts: 1, Walla Walla -- 11/10/17 3FG attempts: 1, Walla Walla -- 11/10/17

GIBB, Grant

			Total		3-Point		F-Throw	/S		Rebo	unds								Scori	ng
Season	gp-gs	min/avg	fg-fga	pct	fg-fga	pct	ft-fta	pct	off	def	tot	avg	pf	fo	ast	to	blk	stl	pts	avg
2016-17	8-0	13/1.6	1-2	.500	0-0	.000	4-7	.571	1	3	4	0.5	1	0	0	2	1	1	6	0.8
2017-18	1-0	1/1.0	0-0	.000	0-0	.000	0-0	.000	0	0	0	0.0	0	0	0	0	0	0	0	0.0
TOTAL	9-0	14/1.6	1-2	.500	0-0	.000	4-7	.571	1	2	4	0.4	1	Λ	Λ	2	1	- 1	6	0.7

SINGLE-GAME HIGHS [all-time ranking]:

Points: 5, Great Falls -- 12/8/16 Rebounds: 2, Southern Utah -- 1/21/17 Steals: 1, Northern Arizona -- 1/19/17 Blocks: 1, vs Sacramento State -- 3/9/17 FG made: 1, Great Falls -- 12/8/16

FG attempts: 1, Northern Arizona -- 1/19/17; Great Falls -- 12/8/16

FT made: 3, Great Falls -- 12/8/16 FT attempts: 3, Great Falls -- 12/8/16

						GIBSUN, TY														
			Total		3-Point		F-Throv	VS		Rebo	unds	- 1							Scori	ng
Season	gp-gs	min/avg	fg-fga	pct	fg-fga	pct	ft-fta	pct	off	def	tot	avg	pf	fo	ast	to	blk	stl	pts	avg
2015-16	28-2	186/6.6	13-38	.342	10-33	.303	7-11	.636	5	11	16	0.6	19	0	13	6	0	4	43	1.5
2016-17	34-7	589/17.3	52-109	.477	48-99	.485	25-29	.862	3	50	53	1.6	60	0	25	10	2	12	177	5.2
2017-18	2-0	54/27.0	6-15	.400	6-15	.400	2-2	1.000	1	4	5	2.5	2	0	5	2	0	0	20	10.0
TOTAL	64-9	829/13.0	71-162	.438	64-147	.435	34-42	.810	9	65	74	1.2	81	0	43	18	2	16	240	3.8

SINGLE-GAME HIGHS [all-time ranking]:

Points: 21, at Northern Colorado -- 2/11/17 Rebounds: 6, at Southern Utah -- 3/2/17 Assists: 4, Great Falls -- 12/6/15 Steals: 2, at Montana -- 1/26/17

Blocks: 1, at Wyoming Cowboys -- 03/15/17; Southern Utah -- 1/21/17 FG made: 6, Great Falls -- 12/8/16; at Northern Colorado -- 2/11/17

FG attempts: 9, Idaho State -- 2/25/17

3FG made: 6, Great Falls -- 12/8/16; at Northern Colorado -- 2/11/17 3FG attempts: 8, at Washington -- 11/12/17; at Northern Colorado -- 2/11/17

FT made: 4, San Francisco -- 11/27/16; Weber State -- 2/23/17

FT attempts: 5, Weber State -- 2/23/17

						GRICIUNAS, Benas														
			Total		3-Point	3-Point F-Throws Rebounds												- [Scori	ng
Season	gp-gs	min/avg	fg-fga	pct	fg-fga	pct	ft-fta	pct	off	def	tot	avg	pf	fo	ast	to	blk	stl	pts	avg
2017-18 TOTAL	2-2 2-2	35/17.5 35/17.5		.357 .357	0-3 0-3	.000		1.000 1.000	3 3	5 5	8 8	4.0 4.0	7 7	1 1	2	1	2 2	0	12 12	6.0 6.0

SINGLE-GAME HIGHS [all-time ranking]:

Points: 8, at Washington -- 11/12/17 Rebounds: 5, Walla Walla -- 11/10/17

Assists: 1, Walla Walla -- 11/10/17; at Washington -- 11/12/17

Blocks: 2, Walla Walla -- 11/10/17 FG made: 3, at Washington -- 11/12/17 FG attempts: 8, at Washington -- 11/12/17 3FG attempts: 2, Walla Walla -- 11/10/17 FT made: 2, at Washington -- 11/12/17 FT attempts: 2, at Washington -- 11/12/17

			Total	- 1	3 3														Scorin	ng
Season	gp-gs	min/avg	fg-fga	pct	fg-fga	pct	ft-fta	pct	off	def	tot	avg	pf	fo	ast	to	blk	stl	pts	avg
2015-16	30-9	276/9.2	23-48	.479	5-17	.294	5-8	.625	28	27	55	1.8	55	2	9	7	8	8	56	1.9
2016-17	33-3	351/10.6	33-86	.384	10-43	.233	16-25	.640	22	46	68	2.1	68	3	12	15	12	3	92	2.8
2017-18	2-0	46/23.0	6-14	.429	2-7	.286	4-4	1.000	5	10	15	7.5	7	0	4	2	2	0	18	9.0
TOTAL	65-12	673/10.4	62-148	.419	17-67	.254	25-37	.676	55	83	138	2.1	130	5	25	24	22	11	166	2.6

SINGLE-GAME HIGHS [all-time ranking]: Points: 13, Montana State -- 1/5/17 Rebounds: 10, Walla Walla -- 11/10/17

Assists: 3, Walla Walla -- 11/10/17; Linfield -- 11/11/16; Northern Colorado -- 2/13/16

Steals: 2, Idaho State -- 3/3/16

Blocks: 2, 4 times

FG made: 4, Montana State -- 1/5/17; Walla Walla -- 11/10/17

FG attempts: 7, Walla Walla -- 11/10/17; at Washington -- 11/12/17; Great Falls -- 12/8/16 3FG made: 2, Montana -- 1/7/17; Linfield -- 11/11/16; at Northern Colorado -- 2/11/17

3FG attempts: 4, Walla Walla -- 11/10/17; Linfield -- 11/11/16

FT made: 4, Montana State -- 1/5/17 FT attempts: 6, Montana State -- 1/5/17

						PEATLING, Mason														
			Total		3-Point	3-Point F-Throws Rebounds fo-faa pct ft-fta pct off def tot avo													Scorir	ng
Season	gp-gs	min/avg	fg-fga	pct	fg-fga	pct	ft-fta	pct	off	def	tot	avg	pf	fo	ast	to	blk	stl	pts	avg
2016-17	34-17	525/15.4	56-103	.544	11-30	.367	14-25	.560	31	71	102	3.0	67	2	23	20	13	12	137	4.0
2017-18	2-2	32/16.0	2-11	.182	1-6	.167	3-5	.600	6	5	11	5.5	9	1	2	2	1	3	8	4.0
TOTAL	36-19	557/15.5	58-114	.509	12-36	.333	17-30	.567	37	76	113	3.1	76	3	25	22	14	15	145	4.0

SINGLE-GAME HIGHS [all-time ranking]:

Points: 13, at Montana -- 1/26/17

Rebounds: 9, at Idaho -- 12/30/16

Assists: 3, Southern Utah -- 1/21/17; Great Falls -- 12/8/16

Steals: 3, at Idaho State -- 1/12/17 Blocks: 3, at Idaho -- 12/30/16

FG made: 5, at Idaho State -- 1/12/17; Northern Arizona -- 1/19/17; at Montana -- 1/26/17

FG attempts: 8, Northern Arizona -- 1/19/17 3FG made: 3, at Montana -- 1/26/17 3FG attempts: 4, Walla Walla -- 11/10/17 FT made: 3, at Northwestern -- 11/14/16 FT attempts: 5, at Northwestern -- 11/14/16

						PERRY, Jack														
			Total		3-Point F-Throws Rebounds														Scori	ng
Season	gp-gs	min/avg	fg-fga	pct	fg-fga	pct	ft-fta	pct	off	def	tot	avg	pf	fo	ast	to	blk	stl	pts	avg
2017-18	2-0	17/8.5	2-3	.667	2-3	.667	0-0	.000	0	2	2	1.0	2	0	2	0	0	1	6	3.0
TOTAL	2-0	17/8.5	2-3	.667	2-3	.667	0-0	.000	0	2	2	1.0	2	0	2	0	0	1	6	3.0

SINGLE-GAME HIGHS [all-time ranking]: Points: 6, Walla Walla -- 11/10/17 Rebounds: 2, Walla Walla -- 11/10/17 Assists: 2, at Washington -- 11/12/17 Steals: 1, Walla Walla -- 11/10/17 FG made: 2, Walla Walla -- 11/10/17 FG attempts: 3, Walla Walla -- 11/10/17 3FG made: 2, Walla Walla -- 11/10/17 3FG attempts: 3, Walla Walla -- 11/10/17 3FG attempts: 3, Walla Walla -- 11/10/17

POLANCO, Richard

			Total		3-Poin	t	F-Throv	VS		Rebo	unds								Scori	ng
Season	gp-gs	min/avg	fg-fga	pct	fg-fga	pct	ft-fta	pct	off	def	tot	avg	pf	fo	ast	to	blk	stl	pts	avg
2017-18	2-0	20/10.0	4-4	1.000	1-1	1.000	1-1	1.000	0	1	1	0.5	3	0	1	3	0	0	10	5.0
TOTAL	2-0	20/10.0	4-4	1.000	1-1	1.000	1-1	1.000	0	1	1	0.5	3	0	1	3	0	0	10	5.0

SINGLE-GAME HIGHS [all-time ranking]: Points: 8, at Washington -- 11/12/17 Rebounds: 1, Walla Walla -- 11/10/17 Assists: 1, at Washington -- 11/12/17 FG made: 3, at Washington -- 11/12/17 FG attempts: 3, at Washington -- 11/12/17 3FG made: 1, at Washington -- 11/12/17 3FG attempts: 1, at Washington -- 11/12/17 FT made: 1, at Washington -- 11/12/17

FT attempts: 1, at Washington -- 11/12/17

THOMAS, Joshua

			Total	- 1	3-Point		F-Throw	s		Rebo	unds								Scori	ng
Season	gp-gs	min/avg	fg-fga	pct	fg-fga	pct	ft-fta	pct	off	def	tot	avg	pf	fo	ast	to	blk	stl	pts	avg
2017-18	1-0	1/1.0	0-1	.000	0-0	.000	0-0	.000	1	0	1	1.0	0	0	0	0	0	0	0	0.0
TOTAL	1-0	1/1.0	0-1	.000	0-0	.000	0-0	.000	1	0	1	1.0	0	0	0	0	0	0	0	0.0

SINGLE-GAME HIGHS [all-time ranking]: Rebounds: 1, Walla Walla -- 11/10/17 FG attempts: 1, Walla Walla -- 11/10/17

						VULIKIC, Luka														
			Total		3-Point	3-Point F-Throws Rebounds fg-fga pct ft-fta pct off def tot a													Scori	ng
Season	gp-gs	min/avg	fg-fga	pct	fg-fga	pct	ft-fta	pct	off	def	tot	avg	pf	fo	ast	to	blk	stl	pts	avg
2016-17	32-22	514/16.1	35-81	.432	4-13	.308	20-36	.556	23	66	89	2.8	43	1	23	29	8	13	94	2.9
2017-18	2-2	56/28.0	9-19	.474	0-1	.000	2-6	.333	3	10	13	6.5	5	0	4	4	0	1	20	10.0
TOTAL	34-24	570/16.8	44-100	.440	4-14	.286	22-42	.524	26	76	102	3.0	48	1	27	33	8	14	114	3.4

SINGLE-GAME HIGHS [all-time ranking]:

Points: 12, Seattle -- 11/22/16; at Colorado -- 12/22/16

Rebounds: 11, Seattle -- 11/22/16 Assists: 4, Walla Walla -- 11/10/17 Steals: 3, at Idaho State -- 1/12/17 Blocks: 2, Seattle -- 11/22/16

FG made: 5, at Montana -- 1/26/17; Walla Walla -- 11/10/17; Seattle -- 11/22/16

FG attempts: 12, Walla Walla -- 11/10/17

3FG made: 1, 4 times

3FG attempts: 3, Seattle -- 11/22/16 FT made: 5, at Colorado -- 12/22/16 FT attempts: 8, at Colorado -- 12/22/16

WASHINGTON, Sir	

		- 1	Total		3-Point	[F-Throw	/S		Rebo	ounds								Scori	ng
Season	gp-gs	min/avg	fg-fga	pct	fg-fga	pct	ft-fta	pct	off	def	tot	avg	pf	fo	ast	to	blk	stl	pts	avg
2014-15	22-1	218/9.9	17-42	.405	4-14	.286	20-24	.833	3	27	30	1.4	39	0	9	9	1	11	58	2.6
2015-16	33-6	585/17.7	63-134	.470	11-40	.275	50-75	.667	35	57	92	2.8	75	2	26	24	4	20	187	5.7
2016-17	34-11	848/24.9	69-183	.377	18-51	.353	68-94	.723	36	80	116	3.4	90	3	64	48	8	12	224	6.6
2017-18	2-2	53/26.5	3-12	.250	1-7	.143	3-7	.429	1	2	3	1.5	3	0	2	1	0	0	10	5.0
TOTAL	91-20	1704/18.7	152-371	.410	34-112	.304	141-200	.705	75	166	241	2.6	207	5	101	82	13	43	479	5.3

SINGLE-GAME HIGHS [all-time ranking]: Points: 21, San Francisco -- 11/27/16 Rebounds: 9, Great Falls -- 12/6/15 Assists: 8, at Idaho -- 12/30/16 Steals: 4, George Fox -- 11/15/15

Blocks: 3, Montana -- 1/7/17

FG made: 7, San Francisco -- 11/27/16; at Sacramento State -- 2/18/16 FG attempts: 11, at North Dakota -- 02/09/17; at Nevada -- 3/21/16 3FG made: 3, at Montana State -- 1/28/17; Idaho -- 2/17/17

3FG attempts: 5, Walla Walla -- 11/10/17 FT made: 8, Weber State -- 2/23/17 FT attempts: 10, at Montana -- 1/26/17

FINAL 2016-2017 EWU MEN'S BASKETBALL STATISTICS

Total

22-12 (15-1 Home, 6-10 Away, 1-1 Neutral), 13-5 Big Sky Conference/2nd (8-1 Home, 5-4 Away)

3-Point

F-Throw

Rebounds

				rotai		3-P011	11	F-11110	VV		Rebou	mus									
## Player	gp-gs	min	avg	fg-fga	fg%	3fg-fga	3fg%		ft%	off	def	tot	avg	pf	dq	а	to	blk	stl	pts	avg
32 BLIZNYUK, Bogdan	34-34	1251		251-529	.474	38-120		161-196	.821	36	186	222	6.5	92	4	136	104	7	36	701	20.6
24 WILEY, Jacob				265-412	.643	5-7		159-192	.828	96	213	309	9.1	102	7	80	128		26	694	20.4
44 VON HOFE, Felix	34-34			121-313		96-250	.384	42-53	.792	8	98	106	3.1	71	1	32	28	14	21	380	11.2
04 WASHINGTON, Sir	34-11			69-183	.377	18-51	.353	68-94	.723	36	80	116	3.4	90	3	64	48		12		6.6
02 GIBSON, Ty	34-7			52-109	.477	48-99	.485	25-29	.862	3	50	53	1.6	60	0	25	10	2	12	177	5.2
20 BENZEL, Cody	34-6		13.9			47-105	.448	2-3	.667	4	25	29	0.9	61	0	16	13	2	14	157	4.6
14 PEATLING, Mason	34-17			56-103	.544	11-30	.367	14-25	.560	31	71	102	3.0	67	2	23	20	13	12	137	4.0
13 VULIKIC, Luka	32-22		16.1	35-81	.432	4-13	.308	20-36	.556	23	66	89	2.8	43	1	23	29	8	13	94	2.9
34 HUNT, Jesse	33-3			33-86	.384	10-43	.233	16-25	.640	22	46	68	2.1	68	3	12	15	12	3	92	2.8
40 McKAY, Geremy	10-1	50	5.0	6-8	.750	0-0	.000	7-13	.538	10	4	14	1.4	8	0	0	2	1	1	19	1.9
42 SOTO, Mario	20-0	76	3.8	3-18	.167	3-15	.200	2-2	1.000	0	5	5	0.3	11	0	6	2	0	2	11	0.6
12 GIBB, Grant	8-0	13	1.6	1-2	.500	0-0	.000	4-7	.571	1	3	4	0.5	1	0	0	2	1	1	6	0.8
0 HARRELL, Julian	2-1		18.0	1-10	.100	1-6	.167	0-0	.000	1	2	3	1.5	4	0	4	1	0	1	3	1.5
05 WEARNE, Michael	6-0	22	3.7	0-3	.000	0-2	.000	0-0	.000	0	2	2	0.3	1	0	0	4	0	4	0	0.0
Team	0.4	7050		0.47 4075	470	004 744	070	E00 07E	770	39	35	74	25.0	070	04	101	9	100	1=0 /	2005	70.0
Total	34	7050		947-1975		281-741		520-675	.770	310		1196	35.2	679	21	421		162			79.3
Opponents	34	7050		897-2031	.442	271-731	.3/1	527-733	.719	348	806	1154	33.9	660	23	464	359	91	218 2	2592	76.2
TEAM STATISTICS		F۱	WU	OP	P			Date	\cap	ppone	nt.							Scor	ъ		Att.
SCORING			695	259			_	11/11/16		NFIEL						W		70-4			410
Points per game			9.3	76			&	11/14/16			weste	rn				L		72-8			604
Scoring margin			3.0		-			11/17/16		Texas						L		52-8			072
FIELD GOALS-ATT		947-19		897-203	31			11/21/16		RYAN						W		81-7			221
Field goal pct			479	.44				11/22/16		EATTL						Wo		80-7			922
3 POINT FG-ATT		281-		271-73				11/26/16		ENVE						Wo		85-8			026
3-point FG pct			379	.37				11/27/16			ANCI	SCO				W		96-9			088
3-pt FG made per game			8.3	8.				12/04/16	_	Seatt	-	000				Wo		93-8			058
FREE THROWS-ATT		520-6		527-73				12/8/16			FALL	S				W		103-7			308
Free throw pct			770	.71	9			12/13/16			IEAD		F			Wo		88-8			046
F-Throws made per game		1	5.3	15.	.5			12/18/16			ern Ke					L		48-7			062
REBOUNDS			196	115	54			12/20/16		Xavie		J. 11.001	• 9			L		56-8			250
Rebounds per game		3	5.2	33	.9			12/22/16		Color						L		68-7			958
Rebounding margin		+	1.2		-		*	12/30/16		Idaho						W		69-6			107
ASSISTS		4	1 21	46	64		*	1/5/17			NA S	TATE				W		82-6			380
Assists per game		1	2.4	13	.6		*	1/7/17		ONTA						L		59-6			107
TURNOVERS		4	415	35	9		*	1/12/17			State	!				W		92-8			404
Turnovers per game		1	2.2	10.	.6		*	01/14/17			r Stat					L		67-7			678
Turnover margin		-	1.6		-		*	1/19/17			ERN A		NA			W		84-6			519
Assist/turnover ratio			1.0	1.	.3		*	1/21/17			ERN (W		83-6			621
STEALS		•	158	21	8		*	1/26/17	at	Monta	ana					W		72-6			637
Steals per game			4.6	6	.4		*	1/28/17	at	Monta	ana St	ate				Lo		90-9			951
BLOCKS		•	162	g	91		*	2/2/17			MENT		ATE			W		77-7			502
Blocks per game			4.8	2			*	2/4/17			AND S					Wo	3 1	30-1	24		026
ATTENDANCE		249	945	6279	9			02/09/17	at	North	Dako	ta				L		86-9			391
Home games-Avg/Game		16-1	559	16-366				2/11/17			ern Co		0			W		70-4			057
Neutral site-Avg/Game			-	2-208	34			2/17/17	ID	АНО						W		77-6			321
							*	2/23/17			STA	ΤЕ				W		82-7			223
	st 2nd				Totals		*	2/25/17			STATI					W		89-7			025
	09 135				2695		**	3/2/17			ern U					W		91-7			159
Opponents 110	08 137	3 60	3	7 14	2592	2	*	03/04/17	at	North	ern Ar	izona				L		61-7	6	(940
								3/9/17	VS	Sacra	ament	o Stat	е			W		89-7			903
								3/10/17	VS	Webe	er Stat	te				L		72-8			265
								03/15/17	at	Wyon	ning C	owbo	ys			L		81-9	1	18	303

^{*}Big Sky Conference game. &Legends Classic presented by the Gazelle Group (Champions of Sub-Regional in Cheney; Jacob Wiley selected as MVP). =Eastern Washington Classic in Cheney, Wash. ^Big Sky Conference Tournament in Reno,

Individual Points-Rebounds-Assists

			00	02	04	05	12	13	14
Opponent	Date	Score	HARRELL,JU	GIBSON,TY	WASHINGTON	WEARNE,MIC	GIBB,GRANT	VULIKIC,LU	PEATLING,M
LINFIELD	11/11/16	70-47 w		3-0-0	5-4-3	0-0-0	DNP	0-1-0	2-3-0
at Northwestern at Texas	11/14/16 11/17/16	72-86 L 52-85 L		3-2-0 0-1-1	6-2-2 0-5-1	DNP 0-1-0	DNP DNP	0-4-3 0-2-0	10-4-0 6-2-0
BRYANT	11/21/16	81-77 W		0-3-1	7-5-2	DNP	DNP	4-3-1	2-4-0
SEATTLE	11/22/16	80-76 w	DNP	0-0-0	7-3-1	DNP	DNP	12-11-1	0-2-0
DENVER SAN FRANCISCO	11/26/16 11/27/16	85-80 w 96-90 w		0-0-0 10-3-0	7-7-0 21-6-3	DNP DNP	DNP DNP	2-5-0 0-0-1	6-3-0 0-3-0
at Seattle	12/04/16	93-88 W		6-1-1	6-4-0	0-0-0	0-0-0	3-4-1	2-2-2
GREAT FALLS	12/8/16	103-76 w		19-1-0	7-1-1	0-1-0	5-0-0	0-0-1	5-2-3
MOREHEAD STATE at Northern Kentucky	12/13/16 12/18/16	88-86 w 48-70 L		3-2-3 5-2-2	10-3-1 3-2-1	DNP DNP	DNP 0-0-0	4-4-2 2-2-1	4-2-0 0-3-0
at Xavier	12/10/16	56-85 L		6-0-0	1-1-1	DNP	0-0-0	4-2-1	3-2-0
at Colorado	12/22/16	68-76 L	. DNP	3-0-0	2-1-1	DNP	DNP	12-1-2	2-6-0
at Idaho MONTANA STATE	12/30/16 1/5/17	69-62 w 82-64 w		7-0-0 2-0-0	2-6-8 0-2-3	DNP DNP	DNP DNP	0-2-0 2-2-1	7-9-2 4-4-1
MONTANA	1/7/17	59-65 L		5-1-0	7-2-2	DNP	DNP	2-3-0	3-4-0
at Idaho State	1/12/17	92-85 w	DNP	4-1-0	15-2-1	DNP	DNP	6-1-1	12-4-1
at Weber State NORTHERN ARIZONA	01/14/17 1/19/17	67-70 L 84-62 w		0-0-0 3-2-0	6-2-0 4-5-2	DNP 0-0-0	DNP 1-1-0	0-1-0 9-1-1	4-5-2 10-5-2
SOUTHERN UTAH	1/19/17	84-62 w 83-68 w		6-2-1	4-1-2	DNP	0-2-0	6-5-3	7-7-3
at Montana	1/26/17	72-60 w	DNP	3-0-0	8-3-1	DNP	DNP	10-6-0	13-3-0
at Montana State SACRAMENTO STATE	1/28/17 2/2/17	90-91 L 77-72 w		8-1-1 2-1-0	13-6-3 3-5-3	DNP DNP	DNP DNP	2-5-0 4-7-0	6-6-2 4-1-2
PORTLAND STATE	2/4/17	130-124 W		3-0-1	1-3-1	DNP	DNP	1-4-2	7-2-1
at North Dakota	02/09/17	86-95 L	. DNP	3-1-2	14-5-3	DNP	DNP	2-4-0	0-1-0
at Northern Colorado IDAHO	2/11/17 2/17/17	70-44 w 77-67 w		21-5-2 10-4-1	2-5-4 17-3-0	DNP DNP	DNP DNP	0-0-0 0-0-0	2-1-0 2-2-1
WEBER STATE	2/17/17	82-72 W		13-5-0	16-5-5	DNP	DNP	0-0-0	0-1-0
IDAHO STATE	2/25/17	89-77 w	DNP	8-3-1	5-4-2	DNP	DNP	0-2-0	0-0-0
at Southern Utah at Northern Arizona	3/2/17 03/04/17	91-75 w 61-76 L		9-6-3 3-3-3	9-1-3 1-2-1	DNP DNP	0-0-0 DNP	DNP DNP	0-1-0 0-1-0
vs Sacramento State	3/9/17	61-76 L 89-70 w		6-0-1	11-4-1	0-0-0	0-1-0	0-0-0	8-6-1
vs Weber State	3/10/17	72-80 L	. DNP	0-3-1	2-3-1	DNP	DNP	7-5-0	2-1-0
at Wyoming Cowboys	03/15/17	81-91 և	. DNP	3-0-0	2-3-1	DNP	DNP	0-2-1	4-0-0
Ongranish	D-1-	C	20	24	32	34	40	42	44
Opponent LINEUE D	Date 14/14/16	Score	BENZEL,COD	WILEY,JACO	BLIZNYUK,B	HUNT,JESSE	MCKAY,GERE	SOTO,MARIO	VON HOFE,F
LINFIELD	11/11/16	70-47 w	BENZEL,COD 17-2-3	WILEY,JACO 8-7-4	BLIZNYUK,B 4-5-4	HUNT,JESSE 8-8-3	MCKAY,GERE 2-1-0	SOTO,MARIO 0-0-1	VON HOFE,F 21-4-1
LINFIELD at Northwestern at Texas	11/11/16 11/14/16 11/17/16	70-47 w 72-86 L 52-85 L	BENZEL,COD 17-2-3 0-0-0 0-0-0	8-7-4 19-5-1 10-4-0	BLIZNYUK,B 4-5-4 25-5-4 22-5-3	8-8-3 0-0-0 4-4-0	2-1-0 DNP 2-1-0	0-0-1 DNP 0-0-0	21-4-1 6-3-0 8-3-0
LINFIELD at Northwestern at Texas BRYANT	11/11/16 11/14/16 11/17/16 11/21/16	70-47 W 72-86 L 52-85 L 81-77 W	BENZEL,COD 17-2-3 0-0-0 0-0-0 12-0-0	8-7-4 19-5-1 10-4-0 18-9-0	BLIZNYUK,B 4-5-4 25-5-4 22-5-3 32-7-4	8-8-3 0-0-0 4-4-0 1-2-0	MCKAY,GERE 2-1-0 DNP 2-1-0 DNP	0-0-1 DNP 0-0-0 0-0-0	VON HOFE,F 21-4-1 6-3-0 8-3-0 5-1-0
LINFIELD at Northwestern at Texas BRYANT SEATTLE	11/11/16 11/14/16 11/17/16 11/21/16 11/22/16	70-47 W 72-86 L 52-85 L 81-77 W 80-76 W	BENZEL,COD 17-2-3 0-0-0 0-0-0 12-0-0 17-1-3	8-7-4 19-5-1 10-4-0 18-9-0 20-9-5	8LIZNYUK,B 4-5-4 25-5-4 22-5-3 32-7-4 7-9-4	8-8-3 0-0-0 4-4-0 1-2-0 0-0-1	2-1-0 DNP 2-1-0 DNP DNP DNP	0-0-1 DNP 0-0-0 0-0-0 0-0-0	21-4-1 6-3-0 8-3-0 5-1-0 17-3-2
LINFIELD at Northwestern at Texas BRYANT SEATTLE DENVER SAN FRANCISCO	11/11/16 11/14/16 11/17/16 11/21/16 11/22/16 11/26/16 11/27/16	70-47 W 72-86 L 52-85 L 81-77 W 80-76 W 85-80 W 96-90 W	BENZEL,COD 17-2-3 0-0-0 0-0-0 12-0-0 17-1-3 3-2-1 3-0-1	8-7-4 19-5-1 10-4-0 18-9-0 20-9-5 22-8-1 6-4-0	8LIZNYUK,B 4-5-4 25-5-4 22-5-3 32-7-4 7-9-4 22-9-11 32-7-7	8-8-3 0-0-0 4-4-0 1-2-0 0-0-1 0-1-0 3-0-0	2-1-0 DNP 2-1-0 DNP DNP DNP DNP DNP O-0-0	SOTO,MARIO 0-0-1 DNP 0-0-0 0-0-0 0-0-0 0-0-0 0-0-0	VON HOFE,F 21-4-1 6-3-0 8-3-0 5-1-0 17-3-2 23-0-2 21-2-1
LINFIELD at Northwestern at Texas BRYANT SEATTLE DENVER SAN FRANCISCO at Seattle	11/11/16 11/14/16 11/17/16 11/21/16 11/22/16 11/26/16 11/27/16 12/04/16	70-47 W 72-86 L 52-85 L 81-77 W 80-76 W 85-80 W 96-90 W 93-88 W	BENZEL,COD 17-2-3 0-0-0 0-0-0 12-0-0 17-1-3 13-2-1 3-0-1 11-1-0	8-7-4 19-5-1 10-4-0 18-9-0 20-9-5 22-8-1 6-4-0 10-8-5	8LIZNYUK,B 4-5-4 25-5-4 22-5-3 32-7-4 7-9-4 22-9-11 32-7-7 31-12-0	8-8-3 0-0-0 4-4-0 1-2-0 0-0-1 0-1-0 3-0-0 0-0-1	2-1-0 DNP 2-1-0 DNP DNP DNP DNP DNP 0-0-0	SOTO,MARIO 0-0-1 DNP 0-0-0 0-0-0 0-0-0 0-0-0 0-0-0 5-2-2	VON HOFE,F 21-4-1 6-3-0 8-3-0 5-1-0 17-3-2 23-0-2 21-2-1 19-7-1
LINFIELD at Northwestern at Texas BRYANT SEATTLE DENVER SAN FRANCISCO	11/11/16 11/14/16 11/17/16 11/21/16 11/22/16 11/26/16 11/27/16 12/04/16 12/8/16	70-47 W 72-86 L 52-85 L 81-77 W 80-76 W 85-80 W 96-90 W 93-88 W 103-76 W	BENZEL,COD 17-2-3 0-0-0 0-0-0 12-0-0 17-1-3 3-2-1 3-0-1 11-1-0 5-1-1	8-7-4 19-5-1 10-4-0 18-9-0 20-9-5 22-8-1 6-4-0 10-8-5 12-7-3	8LIZNYUK,B 4-5-4 25-5-4 22-5-3 32-7-4 7-9-4 22-9-11 32-7-7	8-8-3 0-0-0 4-4-0 1-2-0 0-0-1 0-1-0 3-0-0	2-1-0 DNP 2-1-0 DNP DNP DNP DNP DNP O-0-0	SOTO,MARIO 0-0-1 DNP 0-0-0 0-0-0 0-0-0 0-0-0 0-0-0	VON HOFE,F 21-4-1 6-3-0 8-3-0 5-1-0 17-3-2 23-0-2 21-2-1
AT NORTHEAD at Northwestern at Texas BRYANT SEATTLE DENVER SAN FRANCISCO at Seattle GREAT FALLS MOREHEAD STATE at Northern Kentucky	11/11/16 11/14/16 11/17/16 11/21/16 11/22/16 11/26/16 11/27/16 12/04/16 12/8/16 12/13/16 12/18/16	70-47 W 72-86 L 52-85 L 81-77 W 80-76 W 85-80 W 96-90 W 93-88 W 103-76 W 88-86 W 48-70 L	BENZEL,COD 17-2-3 0-0-0 0-0-0 12-0-0 17-1-3 3-2-1 3-0-1 11-1-0 5-1-1 6-3-1 0-0-0	8-7-4 19-5-1 10-4-0 18-9-0 20-9-5 22-8-1 6-4-0 10-8-5 12-7-3 12-12-1 14-12-1	8LIZNYUK,B 4-5-4 25-5-4 22-5-3 32-7-4 7-9-4 22-9-11 32-7-7 31-12-0 18-3-4 34-2-5 12-4-4	8-8-3 0-0-0 4-4-0 1-2-0 0-0-1 0-1-0 3-0-0 0-0-1 8-2-2 0-0-0 0-2-0	2-1-0 DNP 2-1-0 DNP DNP DNP DNP 0-0-0 0-0-0 8-5-0 DNP 3-1-0	SOTO,MARIO 0-0-1 DNP 0-0-0 0-0-0 0-0-0 0-0-0 5-2-2 3-1-1 DNP DNP	VON HOFE,F 21-4-1 6-3-0 8-3-0 5-1-0 17-3-2 23-0-2 21-2-1 19-7-1 13-3-1 15-4-1 9-4-0
LINFIELD at Northwestern at Texas BRYANT SEATTLE DENVER SAN FRANCISCO at Seattle GREAT FALLS MOREHEAD STATE at Northern Kentucky at Xavier	11/11/16 11/14/16 11/17/16 11/21/16 11/22/16 11/26/16 11/27/16 12/04/16 12/8/16 12/13/16 12/18/16 12/18/16	70-47 W 72-86 L 52-85 L 81-77 W 80-76 W 85-80 W 96-90 W 93-88 W 103-76 W 88-86 W 48-70 L 56-85 L	BENZEL,COD 17-2-3 0-0-0 0-0-0 12-0-0 17-1-3 3-2-1 3-0-1 11-1-0 5-1-1 6-3-1 0-0-0 3-1-1	8-7-4 19-5-1 10-4-0 18-9-0 20-9-5 22-8-1 6-4-0 10-8-5 12-7-3 12-12-1 14-12-1 16-6-4	8LIZNYUK,B 4-5-4 25-5-4 22-5-3 32-7-4 7-9-4 22-9-11 32-7-7 31-12-0 18-3-4 34-2-5 12-4-4 8-9-2	8-8-3 0-0-0 4-4-0 1-2-0 0-0-1 0-1-0 3-0-0 0-0-1 8-2-2 0-0-0 0-2-0 3-2-0	2-1-0 DNP 2-1-0 DNP DNP DNP DNP 0-0-0 0-0-0 8-5-0 DNP 3-1-0 3-4-0	SOTO,MARIO 0-0-1 DNP 0-0-0 0-0-0 0-0-0 0-0-0 5-2-2 3-1-1 DNP DNP DNP	21-4-1 6-3-0 8-3-0 5-1-0 17-3-2 23-0-2 21-2-1 19-7-1 13-3-1 15-4-1 9-4-0 9-2-3
at Northwestern at Texas BRYANT SEATTLE DENVER SAN FRANCISCO at Seattle GREAT FALLS MOREHEAD STATE at Northern Kentucky at Xavier at Colorado at Idaho	11/11/16 11/14/16 11/17/16 11/21/16 11/22/16 11/26/16 11/27/16 12/04/16 12/8/16 12/13/16 12/13/16 12/20/16 12/20/16 12/20/16	70-47 W 72-86 L 52-85 L 81-77 W 80-76 W 96-90 W 93-88 W 103-76 W 88-86 W 48-70 L 56-85 L 69-62 W	BENZEL,COD 17-2-3 0-0-0 0-0-0 12-0-0 17-1-3 3-2-1 3-0-1 11-1-0 5-1-1 6-3-1 0-0-0 3-1-1 0-0-0 3-2-0	8-7-4 19-5-1 10-4-0 18-9-0 20-9-5 22-8-1 6-4-0 10-8-5 12-7-3 12-12-1 14-12-1 16-6-4 10-8-1 23-9-1	8LIZNYUK,B 4-5-4 25-5-4 22-5-3 32-7-4 7-9-4 22-9-11 32-7-7 31-12-0 18-3-4 34-2-5 12-4-4 8-9-2 25-5-5 5-3-4	8-8-3 0-0-0 4-4-0 1-2-0 0-0-1 0-1-0 3-0-0 0-0-1 8-2-2 0-0-0 0-2-0 3-2-0 4-4-0 0-0-0	2-1-0 DNP 2-1-0 DNP DNP DNP 0-0-0 0-0-0 8-5-0 DNP 3-1-0 3-4-0 1-2-0 DNP	SOTO,MARIO 0-0-1 DNP 0-0-0 0-0-0 0-0-0 0-0-0 5-2-2 3-1-1 DNP DNP DNP DNP DNP	21-4-1 6-3-0 8-3-0 5-1-0 17-3-2 23-0-2 21-2-1 19-7-1 13-3-1 15-4-1 9-4-0 9-2-3 9-4-1 22-2-0
at Northwestern at Texas BRYANT SEATTLE DENVER SAN FRANCISCO at Seattle GREAT FALLS MOREHEAD STATE at Northern Kentucky at Xavier at Colorado at Idaho MONTANA STATE	11/11/16 11/14/16 11/17/16 11/21/16 11/22/16 11/26/16 11/27/16 12/04/16 12/8/16 12/13/16 12/18/16 12/20/16 12/20/16 12/20/16 12/30/16	70-47 W 72-86 L 52-85 L 81-77 W 80-76 W 96-90 W 93-88 W 103-76 W 88-86 W 48-70 L 56-85 L 68-76 L 69-62 W 82-64 W	BENZEL,COD 17-2-3 0-0-0 0-0-0 12-0-0 17-1-3 3-2-1 3-0-1 11-1-0 5-1-1 6-3-1 0-0-0 3-1-1 0-0-0 3-2-0 9-3-1	8-7-4 19-5-1 10-4-0 18-9-0 20-9-5 22-8-1 6-4-0 10-8-5 12-7-3 12-12-1 14-12-1 16-6-4 10-8-1 23-9-1 25-10-7	8LIZNYUK,B 4-5-4 25-5-4 22-5-3 32-7-4 7-9-4 22-9-11 32-7-7 31-12-0 18-3-4 34-2-5 12-4-4 8-9-2 25-5-5 5-3-4 8-2-3	8-8-3 0-0-0 4-4-0 1-2-0 0-0-1 0-1-0 3-0-0 0-0-1 8-2-2 0-0-0 0-2-0 3-2-0 4-4-0 0-0-0 13-7-0	2-1-0 DNP 2-1-0 DNP 2-1-0 DNP DNP 0-0-0 0-0-0 8-5-0 DNP 3-1-0 3-4-0 1-2-0 DNP	0-0-1 DNP 0-0-0 0-0-0 0-0-0 0-0-0 0-0-0 5-2-2 3-1-1 DNP	VON HOFE,F 21-4-1 6-3-0 8-3-0 5-1-0 17-3-2 23-0-2 21-2-1 19-7-1 13-3-1 15-4-1 9-4-0 9-2-3 9-4-1 22-2-0 19-2-1
at Northwestern at Texas BRYANT SEATTLE DENVER SAN FRANCISCO at Seattle GREAT FALLS MOREHEAD STATE at Northern Kentucky at Xavier at Colorado at Idaho MONTANA STATE MONTANA	11/11/16 11/14/16 11/17/16 11/21/16 11/22/16 11/26/16 11/27/16 12/04/16 12/8/16 12/13/16 12/18/16 12/20/16 12/20/16 12/20/16 12/30/16 11/5/17 1/7/17	70-47 W 72-86 L 52-85 L 81-77 W 80-76 W 96-80 W 96-80 W 93-88 W 103-76 W 88-86 W 48-70 L 56-85 L 68-76 L 69-62 W 59-65 L	BENZEL,COD 17-2-3 0-0-0 0-0-0 12-0-0 17-1-3 3-2-1 3-0-1 11-1-0 5-1-1 6-3-1 0-0-0 3-1-1 0-0-0 9-3-1 0-0-0	8-7-4 19-5-1 10-4-0 18-9-0 20-9-5 22-8-1 6-4-0 10-8-5 12-7-3 12-12-1 14-12-1 16-6-4 10-8-1 23-9-1 25-10-7 10-14-0	4-5-4 25-5-4 22-5-3 32-7-4 7-9-4 22-9-11 32-7-7 31-12-0 18-3-4 34-2-5 12-4-4 8-9-2 25-5-5 5-3-4 8-2-3 21-6-6	8-8-3 0-0-0 4-4-0 1-2-0 0-0-1 0-1-0 3-0-0 0-0-1 8-2-2 0-0-0 0-2-0 3-2-0 4-4-0 0-0-0 13-7-0 8-2-0	2-1-0 DNP 2-1-0 DNP 2-1-0 DNP DNP 0-0-0 0-0-0 8-5-0 DNP 3-1-0 3-4-0 1-2-0 DNP DNP	0-0-1 DNP 0-0-0 0-0-0 0-0-0 0-0-0 0-0-0 5-2-2 3-1-1 DNP	VON HOFE,F 21-4-1 6-3-0 8-3-0 5-1-0 17-3-2 23-0-2 21-2-1 19-7-1 13-3-1 15-4-1 9-4-0 9-2-3 9-4-1 22-2-0 19-2-1 3-1-1
At Northwestern at Texas BRYANT SEATTLE DENVER SAN FRANCISCO at Seattle GREAT FALLS MOREHEAD STATE at Northern Kentucky at Xavier at Colorado at Idaho MONTANA STATE MONTANA at Idaho State at Weber State	11/11/16 11/14/16 11/17/16 11/21/16 11/22/16 11/26/16 11/27/16 12/04/16 12/13/16 12/13/16 12/13/16 12/20/16 12/20/16 12/30/16 1/5/17 1/7/17	70-47 W 72-86 L 52-85 L 81-77 W 85-80 W 96-90 W 93-88 W 103-76 W 88-86 W 48-70 L 56-85 L 69-62 W 82-64 W 59-65 L 92-85 W 67-70 L	## BENZEL,COD ## 17-2-3 ## 0-0-0 ## 12-0-0 ## 12-0-0 ## 11-1-0 ## 5-1-1 ## 6-3-1 ## 0-0-0 ## 3-2-0 ## 9-3-1 ## 0-0-0 ## 0-0-0 ## 0-0-0 ## 0-0-0 ## 0-0-0 ## 0-0-0 ## 0-0-0 ## 0-0-0 ## 0-0-0 ## 0-0-0 ## 0-0-0 ## 0-0-0 ## 0-0-0 ## 0-0-0 ## 0-0-0 ## 0-0-0	8-7-4 19-5-1 10-4-0 18-9-0 20-9-5 22-8-1 6-4-0 10-8-5 12-7-3 12-12-1 14-12-1 16-6-4 10-8-1 23-9-1 25-10-7 10-14-0 27-7-4 36-9-3	8LIZNYUK,B 4-5-4 25-5-4 22-5-3 32-7-4 7-9-4 22-9-11 32-7-7 31-12-0 18-3-4 34-2-5 12-4-4 8-9-2 25-5-5 5-3-4 8-2-3 21-6-6 19-5-4 10-4-1	8-8-3 0-0-0 4-4-0 1-2-0 0-0-1 0-1-0 3-0-0 0-0-1 8-2-2 0-0-0 0-2-0 3-2-0 4-4-0 0-0-0 13-7-0 8-2-0 0-0-0 6-8-0	2-1-0 DNP 2-1-0 DNP DNP DNP 0-0-0 0-0-0 8-5-0 DNP 3-1-0 3-4-0 1-2-0 DNP DNP DNP	0-0-1 DNP 0-0-0 0-0-0 0-0-0 0-0-0 0-0-0 5-2-2 3-1-1 DNP	21-4-1 6-3-0 8-3-0 5-1-0 17-3-2 23-0-2 21-2-1 19-7-1 13-3-1 15-4-1 9-4-0 9-2-3 9-4-1 22-2-0 19-2-1 3-1-1 9-6-2 5-2-0
AT NORTHERN ARIZONA at Northwestern at Texas BRYANT SEATTLE DENVER SAN FRANCISCO at Seattle GREAT FALLS MOREHEAD STATE at Northern Kentucky at Xavier at Colorado at Idaho MONTANA STATE MONTANA at Idaho State at Weber State NORTHERN ARIZONA	11/11/16 11/14/16 11/17/16 11/21/16 11/22/16 11/27/16 11/27/16 12/04/16 12/8/16 12/18/16 12/18/16 12/18/16 12/20/16 12/20/16 12/30/16 1/5/17 1/7/17 1/12/17	70-47 W 72-86 L 52-85 L 81-77 W 80-76 W 96-90 W 93-88 W 103-76 W 88-86 W 48-70 L 56-85 L 68-76 L 69-62 W 82-64 W 59-65 L 92-85 W 67-70 L 84-62 W	BENZEL,COD 17-2-3 0-0-0 10-0-0 12-0-0 17-1-3 3-2-1 3-0-1 11-1-0 5-1-1 6-3-1 0-0-0 3-1-1 0-0-0 3-2-0 9-3-1 0-0-0 0-0-0 0-0-1 6-0-0	8-7-4 19-5-1 10-4-0 18-9-0 20-9-5 22-8-1 6-4-0 10-8-5 12-7-3 12-12-1 14-12-1 16-6-4 10-8-1 23-9-1 25-10-7 10-14-0 27-7-4 36-9-3 30-8-4	8LIZNYUK,B 4-5-4 25-5-4 22-5-3 32-7-4 7-9-4 22-9-11 32-7-7 31-12-0 18-3-4 34-2-5 12-4-4 8-9-2 25-5-5 5-3-4 8-2-3 21-6-6 19-5-4 10-4-1 7-3-5	8-8-3 0-0-0 4-4-0 1-2-0 0-0-1 0-1-0 3-0-0 0-0-1 8-2-2 0-0-0 0-2-0 3-2-0 4-4-0 0-0-0 13-7-0 8-2-0 0-0-0 6-8-0 6-3-0	2-1-0 DNP 2-1-0 DNP DNP DNP O-0-0 0-0-0 8-5-0 DNP 3-1-0 3-4-0 1-2-0 DNP DNP DNP DNP DNP DNP DNP DNP DNP	SOTO,MARIO 0-0-1 DNP 0-0-0 0-0-0 0-0-0 5-2-2 3-1-1 DNP	VON HOFE,F 21-4-1 6-3-0 8-3-0 5-1-0 17-3-2 23-0-2 21-2-1 19-7-1 13-3-1 15-4-1 9-4-0 9-2-3 9-4-1 22-2-0 19-2-1 3-1-1 9-6-2 5-2-0 5-4-1
AT NORTHEND AT NOR	11/11/16 11/14/16 11/17/16 11/21/16 11/22/16 11/27/16 11/27/16 12/04/16 12/04/16 12/18/16 12/18/16 12/18/16 12/20/16 12/20/16 12/20/16 12/30/16 1/5/17 1/7/17 1/12/17 01/14/17 1/19/17	70-47 W 72-86 L 52-85 L 81-77 W 80-76 W 96-90 W 93-88 W 103-76 W 88-86 W 48-70 L 56-85 L 68-76 L 69-62 W 82-64 W 59-65 L 92-85 W 67-70 L 84-62 W 83-68 W	## BENZEL,COD ## 17-2-3 ## 17-0-0 ## 12-0-0 ## 12-0-0 ## 17-1-3 ## 3-2-1 ## 3-0-1 ## 11-1-0 ## 5-1-1 ## 6-3-1 ## 0-0-0 ## 3-2-0 ## 9-3-1 ## 0-0-0 ## 0-	8-7-4 19-5-1 10-4-0 18-9-0 20-9-5 22-8-1 6-4-0 10-8-5 12-7-3 12-12-1 14-12-1 16-6-4 10-8-1 23-9-1 25-10-7 10-14-0 27-7-4 36-9-3 30-8-4 21-8-5	8LIZNYUK,B 4-5-4 25-5-4 22-5-3 32-7-4 7-9-4 22-9-11 32-7-7 31-12-0 18-3-4 34-2-5 12-4-4 8-9-2 25-5-5 5-3-4 8-2-3 21-6-6 19-5-4 10-4-1 7-3-5 21-9-2	8-8-3 0-0-0 4-4-0 1-2-0 0-0-1 0-1-0 3-0-0 0-0-1 8-2-2 0-0-0 0-2-0 3-2-0 4-4-0 0-0-0 13-7-0 8-2-0 0-0-0 6-8-0 6-3-0 0-1-0	2-1-0 DNP 2-1-0 DNP DNP DNP O-0-0 0-0-0 8-5-0 DNP 3-1-0 3-4-0 1-2-0 DNP	SOTO,MARIO 0-0-1 DNP 0-0-0 0-0-0 0-0-0 5-2-2 3-1-1 DNP DNP DNP DNP DNP DNP DNP DNP 0-0-0 3-2-0 0-0-2	VON HOFE,F 21-4-1 6-3-0 8-3-0 5-1-0 17-3-2 23-0-2 21-2-1 19-7-1 13-3-1 15-4-1 9-4-0 9-2-3 9-4-1 22-2-0 19-2-1 3-1-1 9-6-2 5-2-0 5-4-1 12-1-0
at Northwestern at Texas BRYANT SEATTLE DENVER SAN FRANCISCO at Seattle GREAT FALLS MOREHEAD STATE at Northern Kentucky at Xavier at Colorado at Idaho MONTANA STATE MONTANA at Idaho State at Weber State NORTHERN ARIZONA SOUTHERN UTAH at Montana at Montana	11/11/16 11/14/16 11/17/16 11/21/16 11/22/16 11/22/16 11/26/16 12/04/16 12/8/16 12/13/16 12/13/16 12/13/16 12/20/16 12/20/16 12/20/16 12/30/16 1/5/17 1/7/17 1/12/17 01/14/17 1/21/17 1/26/17 1/28/17	70-47 W 72-86 L 52-85 L 81-77 W 80-76 W 96-90 W 93-88 W 103-76 W 88-86 W 48-70 L 56-85 L 69-62 W 82-64 W 59-65 L 92-85 W 67-70 L 84-60 W 72-60 W	BENZEL,COD 17-2-3 0-0-0 0-0-0 12-0-0 17-1-3 3-2-1 3-0-1 11-1-0 5-1-1 6-3-1 0-0-0 3-2-0 9-3-1 0-0-0 0-0-0 0-0-1 6-0-0 0-0-1 6-1-0 0-0-1 3-1-0	8-7-4 19-5-1 10-4-0 18-9-0 20-9-5 22-8-1 6-4-0 10-8-5 12-7-3 12-12-1 14-12-1 16-6-4 10-8-1 23-9-1 25-10-7 10-14-0 27-7-4 36-9-3 30-8-4 21-8-5 10-4-1 34-9-3	4-5-4 25-5-4 22-5-3 32-7-4 7-9-4 22-9-11 32-7-7 31-12-0 18-3-4 34-2-5 12-4-4 8-9-2 25-5-5 5-3-4 8-2-3 21-6-6 19-5-4 10-4-1 7-3-5 21-9-2 28-10-3 13-6-2	8-8-3 0-0-0 4-4-0 1-2-0 0-0-1 0-1-0 3-0-0 0-0-1 8-2-2 0-0-0 0-2-0 3-2-0 4-4-0 0-0-0 13-7-0 8-2-0 0-0-0 6-8-0 6-3-0 0-1-0 0-5-0 3-1-1	MCKAY,GERE 2-1-0 DNP 2-1-0 DNP DNP DNP 0-0-0 0-0-0 8-5-0 DNP 3-1-0 3-4-0 1-2-0 DNP	SOTO,MARIO 0-0-1 DNP 0-0-0 0-0-0 0-0-0 5-2-2 3-1-1 DNP DNP DNP DNP DNP DNP 0-0-0 DNP O-0-0 DNP DNP DNP DNP DNP DNP	21-4-1 6-3-0 8-3-0 5-1-0 17-3-2 23-0-2 21-2-1 19-7-1 13-3-1 15-4-1 9-4-0 9-2-3 9-4-1 22-2-0 19-2-1 3-1-1 9-6-2 5-2-0 5-4-1 12-1-0 0-2-0 8-1-1
at Northwestern at Texas BRYANT SEATTLE DENVER SAN FRANCISCO at Seattle GREAT FALLS MOREHEAD STATE at Northern Kentucky at Xavier at Colorado at Idaho MONTANA STATE MONTANA at Idaho State at Weber State NORTHERN ARIZONA SOUTHERN UTAH at Montana at Montana SACRAMENTO STATE	11/11/16 11/14/16 11/17/16 11/21/16 11/22/16 11/26/16 11/27/16 12/04/16 12/8/16 12/13/16 12/13/16 12/13/16 12/22/16 12/22/16 12/30/16 11/5/17 1/7/17 1/12/17 01/14/17 1/26/17 1/26/17	70-47 W 72-86 L 52-85 L 81-77 W 80-76 W 96-90 W 96-90 W 93-88 W 103-76 W 88-86 W 48-70 L 56-85 L 68-76 L 69-62 W 82-64 W 92-85 W 67-70 L 84-62 W 83-68 W 72-60 W 90-91 L 77-72 W	BENZEL,COD 17-2-3 0-0-0 0-0-0 12-0-0 17-1-3 3-2-1 3-0-1 11-1-0 5-1-1 6-3-1 0-0-0 3-2-0 9-3-1 0-0-0 0-0-1 6-0-0 6-1-0 0-0-1 3-1-0 6-0-0	8-7-4 19-5-1 10-4-0 18-9-0 20-9-5 22-8-1 6-4-0 10-8-5 12-7-3 12-12-1 14-12-1 16-6-4 10-8-1 23-9-1 25-10-7 10-14-0 27-7-4 36-9-3 30-8-4 21-8-5 10-4-1 34-9-3 38-12-3	4-5-4 25-5-4 22-5-3 32-7-4 7-9-4 22-9-11 32-7-7 31-12-0 18-3-4 34-2-5 12-4-4 8-9-2 25-5-5 5-3-4 8-2-3 21-6-6 19-5-4 10-4-1 7-3-5 21-9-2 28-10-3 13-6-2 11-4-6	8-8-3 0-0-0 4-4-0 1-2-0 0-0-1 0-1-0 3-0-0 0-0-1 8-2-2 0-0-0 0-2-0 3-2-0 4-4-0 0-0-0 13-7-0 8-2-0 0-0-0 6-8-0 6-3-0 0-1-0 0-5-0 3-1-1 0-1-0	MCKAY,GERE 2-1-0 DNP 2-1-0 DNP DNP DNP 0-0-0 0-0-0 8-5-0 DNP 3-1-0 3-4-0 1-2-0 DNP	SOTO,MARIO 0-0-1 DNP 0-0-0 0-0-0 0-0-0 0-0-0 5-2-2 3-1-1 DNP DNP DNP DNP DNP DNP DNP 0-0-0 DNP DNP 0-0-0 DNP DNP 0-0-0 0-0-2 DNP 0-0-2	VON HOFE,F 21-4-1 6-3-0 8-3-0 5-1-0 17-3-2 23-0-2 21-2-1 19-7-1 13-3-1 15-4-1 9-4-0 9-2-3 9-4-1 22-2-0 19-2-1 3-1-1 9-6-2 5-2-0 5-4-1 12-1-0 0-2-0 8-1-1 9-6-1
at Northwestern at Texas BRYANT SEATTLE DENVER SAN FRANCISCO at Seattle GREAT FALLS MOREHEAD STATE at Northern Kentucky at Xavier at Colorado at Idaho MONTANA STATE MONTANA at Idaho State at Weber State NORTHERN ARIZONA SOUTHERN UTAH at Montana at Montana	11/11/16 11/14/16 11/17/16 11/21/16 11/22/16 11/22/16 11/26/16 12/04/16 12/8/16 12/13/16 12/13/16 12/13/16 12/20/16 12/20/16 12/20/16 12/30/16 1/5/17 1/7/17 1/12/17 01/14/17 1/21/17 1/26/17 1/28/17	70-47 W 72-86 L 52-85 L 81-77 W 80-76 W 96-90 W 93-88 W 103-76 W 88-86 W 48-70 L 56-85 L 69-62 W 82-64 W 59-65 L 92-85 W 67-70 L 84-60 W 72-60 W	## SENZEL,COD ## 17-2-3 ## 0-0-0 ## 0-0-0 ## 12-0-0 ## 12-0-0 ## 11-1-0 ## 5-1-1 ## 6-3-1 ## 0-0-0 ## 3-2-0 ## 9-3-1 ## 0-0-0 ## 0-0-0 ## 0-0-1 ## 6-0-0 ## 0-0-1 ## 6-0-0 ## 12-0-0 ## 12-0-0	8-7-4 19-5-1 10-4-0 18-9-0 20-9-5 22-8-1 6-4-0 10-8-5 12-7-3 12-12-1 14-12-1 16-6-4 10-8-1 23-9-1 25-10-7 10-14-0 27-7-4 36-9-3 30-8-4 21-8-5 10-4-1 34-9-3 38-12-3 45-17-1 33-10-2	4-5-4 25-5-4 22-5-3 32-7-4 7-9-4 22-9-11 32-7-7 31-12-0 18-3-4 34-2-5 12-4-4 8-9-2 25-5-5 5-3-4 8-2-3 21-6-6 19-5-4 10-4-1 7-3-5 21-9-2 28-10-3 13-6-2 11-4-6 45-10-9 18-5-2	8-8-3 0-0-0 4-4-0 1-2-0 0-0-1 0-1-0 3-0-0 0-0-1 8-2-2 0-0-0 0-2-0 3-2-0 4-4-0 0-0-0 13-7-0 8-2-0 0-0-0 6-8-0 6-3-0 0-1-0 0-5-0 3-1-1 0-1-0 2-3-2 7-3-0	MCKAY,GERE 2-1-0 DNP 2-1-0 DNP DNP DNP 0-0-0 0-0-0 8-5-0 DNP 3-1-0 3-4-0 1-2-0 DNP	SOTO,MARIO 0-0-1 DNP 0-0-0 0-0-0 0-0-0 0-0-0 5-2-2 3-1-1 DNP DNP DNP DNP DNP DNP 0-0-0 DNP DNP 0-0-0 3-2-0 0-0-2 DNP 0-0-0 0-0-0 DNP	21-4-1 6-3-0 8-3-0 5-1-0 17-3-2 23-0-2 21-2-1 19-7-1 13-3-1 15-4-1 9-4-0 9-2-3 9-4-1 22-2-0 19-2-1 3-1-1 9-6-2 5-2-0 5-4-1 12-1-0 0-2-0 8-1-1 9-6-1 14-8-4 6-2-1
AT Northwestern at Texas BRYANT SEATTLE DENVER SAN FRANCISCO at Seattle GREAT FALLS MOREHEAD STATE at Northern Kentucky at Xavier at Colorado at Idaho MONTANA STATE MONTANA at Idaho State at Weber State NORTHERN ARIZONA SOUTHERN UTAH at Montana at Montana at Montana State SACRAMENTO STATE AT North Dakota at Northern Colorado	11/11/16 11/14/16 11/17/16 11/21/16 11/22/16 11/22/16 11/27/16 12/04/16 12/13/16 12/13/16 12/13/16 12/20/16 12/20/16 12/30/16 12/30/16 1/5/17 1/7/17 1/12/17 01/14/17 1/26/17 1/28/17 2/2/17 2/17	70-47 W 72-86 L 52-85 L 81-77 W 80-76 W 96-90 W 93-88 W 103-76 W 88-86 W 48-70 L 56-85 L 68-76 L 69-62 W 82-64 W 59-65 L 92-85 W 72-60 W 90-91 L 77-72 W 130-124 W	## SENZEL,COD ## 17-2-3 ## 17-0-0 ## 12-0-0 ## 12-0-0 ## 11-1-0 ## 11-1-0 ## 13-1-1 ## 10-0-0 ## 3-1-1 ## 0-0-0 ## 0-0-0 ## 0-0-0 ## 0-0-0 ## 0-0-1 ## 6-0-0 ## 12-0-0	8-7-4 19-5-1 10-4-0 18-9-0 20-9-5 22-8-1 6-4-0 10-8-5 12-7-3 12-12-1 14-12-1 16-6-4 10-8-1 23-9-1 25-10-7 10-14-0 27-7-4 36-9-3 30-8-4 21-8-5 10-4-1 34-9-3 38-12-3 45-17-1 33-10-2 21-8-0	4-5-4 25-5-4 22-5-3 32-7-4 7-9-4 22-9-11 32-7-7 31-12-0 18-3-4 34-2-5 12-4-4 8-9-2 25-5-5 5-3-4 8-2-3 21-6-6 19-5-4 10-4-1 7-3-5 21-9-2 28-10-3 13-6-2 11-4-6 45-10-9 18-5-2 10-6-1	8-8-3 0-0-0 4-4-0 1-2-0 0-0-1 0-1-0 3-0-0 0-0-1 8-2-2 0-0-0 0-2-0 3-2-0 4-4-0 0-0-0 13-7-0 8-2-0 0-0-0 6-8-0 6-3-0 0-1-0 0-5-0 3-1-1 0-1-0 2-3-2 7-3-0 8-2-1	MCKAY,GERE 2-1-0 DNP 2-1-0 DNP DNP DNP 0-0-0 8-5-0 DNP 3-1-0 3-4-0 1-2-0 DNP	SOTO,MARIO 0-0-1 DNP 0-0-0 0-0-0 0-0-0 0-0-0 5-2-2 3-1-1 DNP DNP DNP DNP DNP DNP 0-0-0 DNP DNP 0-0-0 3-2-0 0-0-2 DNP 0-0-0 0-0-0 DNP DNP	21-4-1 6-3-0 8-3-0 5-1-0 17-3-2 23-0-2 21-2-1 19-7-1 13-3-1 15-4-1 9-4-0 9-2-3 9-4-1 22-2-0 19-2-1 3-1-1 9-6-2 5-4-1 12-1-0 0-2-0 8-1-1 9-6-1 14-8-4 6-2-1 0-6-3
AT Northwestern at Texas BRYANT SEATTLE DENVER SAN FRANCISCO at Seattle GREAT FALLS MOREHEAD STATE at Northern Kentucky at Xavier at Colorado at Idaho MONTANA STATE MONTANA at Idaho State at Weber State NORTHERN ARIZONA SOUTHERN UTAH at Montana at Montana State SACRAMENTO STATE PORTLAND STATE at North Dakota at Northern Colorado IDAHO	11/11/16 11/14/16 11/17/16 11/27/16 11/22/16 11/27/16 11/27/16 12/04/16 12/04/16 12/13/16 12/13/16 12/13/16 12/22/16 12/22/16 12/30/16 1/5/17 1/7/17 1/12/17 01/14/17 1/19/17 1/26/17 1/28/17 2/2/17 2/4/17 02/09/17 2/11/17	70-47 W 72-86 L 52-85 L 81-77 W 80-76 W 96-90 W 93-88 W 103-76 W 88-86 W 48-70 L 56-85 L 68-76 L 69-62 W 82-64 W 59-65 L 92-85 W 67-70 L 84-62 W 83-68 W 72-60 W 90-91 L 77-72 W 130-124 W 86-95 L 77-74 W	## SENZEL,COD ## 17-2-3 ## 17-0-0 ## 12-0-0 ## 12-0-0 ## 11-1-3 ## 3-2-1 ## 3-0-1 ## 11-1-0 ## 6-3-1 ## 0-0-0 ## 3-1-1 ## 0-0-0 ## 0-0-0 ## 0-0-0 ## 0-0-0 ## 0-0-1 ## 6-0-0 ## 12-0	8-7-4 19-5-1 10-4-0 18-9-0 20-9-5 22-8-1 6-4-0 10-8-5 12-7-3 12-12-1 14-12-1 16-6-4 10-8-1 23-9-1 25-10-7 10-14-0 27-7-4 36-9-3 30-8-4 21-8-5 10-4-1 34-9-3 38-12-3 45-17-1 33-10-2 21-8-0 9-10-4	4-5-4 25-5-4 22-5-3 32-7-4 7-9-4 22-9-11 32-7-7 31-12-0 18-3-4 34-2-5 12-4-4 8-9-2 25-5-5 5-3-4 8-2-3 21-6-6 19-5-4 10-4-1 7-3-5 21-9-2 28-10-3 13-6-2 11-4-6 45-10-9 18-5-2 10-6-1 25-13-4	8-8-3 0-0-0 4-4-0 1-2-0 0-0-1 0-1-0 3-0-0 0-0-1 8-2-2 0-0-0 0-2-0 3-2-0 4-4-0 0-0-0 13-7-0 8-2-0 0-0-0 6-8-0 6-3-0 0-1-0 0-5-0 3-1-1 0-1-0 2-3-2 7-3-0 8-2-1 4-1-1	2-1-0 DNP 2-1-0 DNP DNP DNP O-0-0 8-5-0 DNP 3-1-0 3-4-0 1-2-0 DNP	SOTO, MARIO 0-0-1 DNP 0-0-0 0-0-0 0-0-0 0-0-0 5-2-2 3-1-1 DNP DNP DNP DNP DNP O-0-0 DNP O-0-0 0-0-2 DNP 0-0-0 0-0-0 0-0-0 0-0-0 DNP DNP	21-4-1 6-3-0 8-3-0 5-1-0 17-3-2 23-0-2 21-2-1 19-7-1 13-3-1 15-4-1 9-4-0 9-2-3 9-4-1 22-2-0 19-2-1 3-1-1 9-6-2 5-2-0 5-4-1 12-1-0 0-2-0 8-1-1 9-6-1 14-8-4 6-2-1 0-6-3 10-1-0
AT Northwestern at Texas BRYANT SEATTLE DENVER SAN FRANCISCO at Seattle GREAT FALLS MOREHEAD STATE at Northern Kentucky at Xavier at Colorado at Idaho MONTANA STATE MONTANA at Idaho State at Weber State NORTHERN ARIZONA SOUTHERN UTAH at Montana at Montana at Montana State SACRAMENTO STATE AT North Dakota at Northern Colorado	11/11/16 11/14/16 11/17/16 11/27/16 11/27/16 11/27/16 11/27/16 11/27/16 12/04/16 12/13/16 12/13/16 12/13/16 12/13/16 12/22/16 12/22/16 12/30/16 11/5/17 1/7/17 1/12/17 01/14/17 1/12/17 1/28/17 2/2/17 2/4/17 02/09/17 2/11/17 2/11/17	70-47 W 72-86 L 52-85 L 81-77 W 80-76 W 85-80 W 96-90 W 93-88 W 103-76 W 88-86 W 48-70 L 56-85 L 68-76 L 69-62 W 82-64 W 72-60 W 90-91 L 77-72 W 130-124 W 86-95 L 77-44 W 77-67 W 82-72 W	## SENZEL,COD ## 17-2-3 ## 17-0-0 ## 12-0-0 ## 12-0-0 ## 11-1-3 ## 3-2-1 ## 3-0-1 ## 11-1-0 ## 15-1-1 ## 6-3-1 ## 0-0-0 ## 3-2-0 ## 9-3-1 ## 0-0-0 ## 0-0-0 ## 0-0-0 ## 0-0-1 ## 6-0-0 ## 12-0-0 ## 12-0-0 ## 12-0-0 ## 12-0-0 ## 12-0-0	8-7-4 19-5-1 10-4-0 18-9-0 20-9-5 22-8-1 6-4-0 10-8-5 12-7-3 12-12-1 14-12-1 16-6-4 10-8-1 23-9-1 25-10-7 10-14-0 27-7-4 36-9-3 30-8-4 21-8-5 10-4-1 34-9-3 38-12-3 45-17-1 33-10-2 21-8-0 9-10-4 20-13-2 38-15-3	4-5-4 25-5-4 22-5-3 32-7-4 7-9-4 22-9-11 32-7-7 31-12-0 18-3-4 34-2-5 12-4-4 8-9-2 25-5-5 5-3-4 8-2-3 21-6-6 19-5-4 10-4-1 7-3-5 21-9-2 28-10-3 13-6-2 11-4-6 45-10-9 18-5-2 10-6-1 25-13-4 25-7-1 24-10-2	8-8-3 0-0-0 4-4-0 1-2-0 0-0-1 0-1-0 3-0-0 0-0-1 8-2-2 0-0-0 0-2-0 3-2-0 4-4-0 0-0-0 13-7-0 8-2-0 0-0-0 6-8-0 6-3-0 0-1-0 0-5-0 3-1-1 0-1-0 2-3-2 7-3-0 8-2-1	MCKAY,GERE 2-1-0 DNP 2-1-0 DNP DNP DNP 0-0-0 0-0-0 8-5-0 DNP 3-1-0 3-4-0 1-2-0 DNP	0-0-1 DNP 0-0-0 0-0-0 0-0-0 0-0-0 0-0-0 5-2-2 3-1-1 DNP DNP DNP DNP DNP DNP 0-0-0 0-0-0 0-0-0 DNP	21-4-1 6-3-0 8-3-0 5-1-0 17-3-2 23-0-2 21-2-1 19-7-1 13-3-1 15-4-1 9-4-0 9-2-3 9-4-1 22-2-0 19-2-1 3-1-1 9-6-2 5-2-0 5-4-1 12-1-0 0-2-0 8-1-1 9-6-1 14-8-4 6-2-1 0-6-3 10-1-0 6-5-0 14-3-2
AT Northwestern at Texas BRYANT SEATTLE DENVER SAN FRANCISCO at Seattle GREAT FALLS MOREHEAD STATE at Northern Kentucky at Xavier at Colorado at Idaho MONTANA STATE MONTANA at Idaho State at Weber State NORTHERN ARIZONA SOUTHERN UTAH at Montana at Montana State SACRAMENTO STATE PORTLAND STATE at North Dakota at Northern Colorado IDAHO WEBER STATE IDAHO STATE at Southern Utah	11/11/16 11/14/16 11/17/16 11/27/16 11/27/16 11/27/16 11/27/16 11/27/16 12/04/16 12/8/16 12/18/16 12/18/16 12/18/16 12/22/16 12/22/16 12/30/16 11/5/17 1/7/17 1/12/17 01/14/17 1/12/17 1/28/17 2/2/17 2/4/17 2/11/17 2/11/17 2/11/17 2/23/17 2/25/17 3/2/17	70-47 W 72-86 L 52-85 L 81-77 W 80-76 W 96-90 W 96-90 W 93-88 W 103-76 W 88-86 W 48-70 L 56-85 L 68-76 L 69-62 W 82-64 W 92-85 W 67-70 L 84-62 W 82-64 W 72-60 W 90-91 L 77-72 W 130-124 W 86-95 L 130-124 W 77-67 W 88-95 L	BENZEL,COD 17-2-3 0-0-0 0-0-0 12-0-0 17-1-3 3-2-1 3-0-1 11-1-0 5-1-1 6-3-1 0-0-0 3-1-1 0-0-0 3-2-0 9-3-1 0-0-0 0-0-1 6-0-0 6-0-0 6-1-0 0-0-1 3-1-0 6-3-0 0-1-1 2-0-0 0-0-1 3-1-0 6-3-0 0-1-1 2-0-0 0-0-0 3-2-0	8-7-4 19-5-1 10-4-0 18-9-0 20-9-5 22-8-1 6-4-0 10-8-5 12-7-3 12-12-1 14-12-1 16-6-4 10-8-1 23-9-1 25-10-7 10-14-0 27-7-4 36-9-3 30-8-4 21-8-5 10-4-1 34-9-3 38-12-3 45-17-1 33-10-2 21-8-0 9-10-4 20-13-2 38-15-3 18-13-1	4-5-4 25-5-4 22-5-3 32-7-4 7-9-4 22-9-11 32-7-7 31-12-0 18-3-4 34-2-5 12-4-4 8-9-2 25-5-5 5-3-4 8-2-3 21-6-6 19-5-4 10-4-1 7-3-5 21-9-2 28-10-3 13-6-2 11-4-6 45-10-9 18-5-2 10-6-1 25-13-4 25-7-1 24-10-2 32-8-6	8-8-3 0-0-0 4-4-0 1-2-0 0-0-1 0-1-0 3-0-0 0-0-1 8-2-2 0-0-0 0-2-0 3-2-0 4-4-0 0-0-0 13-7-0 8-2-0 0-0-0 6-8-0 6-3-0 0-1-0 0-5-0 3-1-1 0-1-0 2-3-2 7-3-0 8-2-1 4-1-1 0-0-0 DNP 0-0-0	MCKAY,GERE 2-1-0 DNP 2-1-0 DNP DNP DNP 0-0-0 0-0-0 8-5-0 DNP 3-1-0 3-4-0 1-2-0 DNP	0-0-1 DNP 0-0-0 0-0-0 0-0-0 0-0-0 0-0-0 5-2-2 3-1-1 DNP DNP DNP DNP DNP DNP 0-0-0 DNP DNP 0-0-0 0-0-2 DNP 0-0-0 0-0-0 DNP DNP DNP DNP DNP DNP DNP	21-4-1 6-3-0 8-3-0 5-1-0 17-3-2 23-0-2 21-2-1 19-7-1 13-3-1 15-4-1 9-4-0 9-2-3 9-4-1 22-2-0 19-2-1 3-1-1 9-6-2 5-2-0 5-4-1 12-1-0 0-2-0 8-1-1 9-6-1 14-8-4 6-2-1 0-6-3 10-1-0 6-5-0 14-3-2 20-5-0
AT Northwestern at Texas BRYANT SEATTLE DENVER SAN FRANCISCO at Seattle GREAT FALLS MOREHEAD STATE at Northern Kentucky at Xavier at Colorado at Idaho MONTANA STATE MONTANA at Idaho State at Weber State NORTHERN ARIZONA SOUTHERN UTAH at Montana at Montana State SACRAMENTO STATE PORTLAND STATE at North Dakota at Northern Colorado IDAHO WEBER STATE IDAHO STATE at Southern Utah at Northern Utah at Northern Arizona	11/11/16 11/14/16 11/17/16 11/12/16 11/22/16 11/26/16 11/27/16 12/04/16 12/8/16 12/13/16 12/13/16 12/13/16 12/20/16 12/20/16 12/30/16 11/5/17 1/7/17 1/12/17 01/14/17 1/26/17 1/28/17 2/2/17 2/4/17 02/09/17 2/11/17 2/17/17 2/23/17 2/23/17 03/04/17	70-47 W 72-86 L 52-85 L 81-77 W 80-76 W 96-90 W 96-90 W 93-88 W 103-76 W 88-86 W 48-70 L 56-85 L 68-76 L 69-62 W 82-64 W 59-65 L 92-85 W 67-70 L 84-62 W 83-68 W 72-60 W 90-91 L 77-72 W 130-124 W 86-95 L 77-72 W 130-124 W 77-67 W 82-72 W 89-77 W 91-75 W 61-76 L	BENZEL,COD 17-2-3 0-0-0 0-0-0 12-0-0 17-1-3 3-2-1 3-0-1 11-1-0 5-1-1 6-3-1 0-0-0 3-2-0 9-3-1 0-0-0 0-0-1 6-0-0 0-0-1 6-0-0 12-0-0 12-0-0 12-0-0 12-0-0 12-0-0 12-0-0 13-1	8-7-4 19-5-1 10-4-0 18-9-0 20-9-5 22-8-1 6-4-0 10-8-5 12-7-3 12-12-1 14-12-1 16-6-4 10-8-1 23-9-1 25-10-7 10-14-0 27-7-4 36-9-3 30-8-4 21-8-5 10-4-1 34-9-3 38-12-3 45-17-1 33-10-2 21-8-0 9-10-4 20-13-2 38-15-3 18-13-1 5-10-2	8LIZNYUK,B 4-5-4 25-5-4 22-5-3 32-7-4 7-9-4 22-9-11 32-7-7 31-12-0 18-3-4 34-2-5 12-4-4 8-9-2 25-5-5 5-3-4 8-2-3 21-6-6 19-5-4 10-4-1 7-3-5 21-9-2 28-10-3 13-6-2 11-4-6 45-10-9 18-5-2 10-6-1 25-13-4 25-7-1 24-10-2 32-8-6 28-7-5	8-8-3 0-0-0 4-4-0 1-2-0 0-0-1 0-1-0 3-0-0 0-0-1 8-2-2 0-0-0 0-2-0 3-2-0 4-4-0 0-0-0 13-7-0 8-2-0 0-0-0 6-8-0 6-3-0 0-1-0 0-5-0 3-1-1 0-1-0 2-3-2 7-3-0 8-2-1 4-1-1 0-0-0 DNP 0-0-0	MCKAY,GERE 2-1-0 DNP 2-1-0 DNP DNP DNP 0-0-0 0-0-0 8-5-0 DNP 3-1-0 3-4-0 1-2-0 DNP	0-0-1 DNP 0-0-0 0-0-0 0-0-0 0-0-0 0-0-0 5-2-2 3-1-1 DNP DNP DNP DNP DNP DNP 0-0-0 DNP DNP 0-0-0 0-0-2 DNP 0-0-0 0-0-0 DNP	21-4-1 6-3-0 8-3-0 5-1-0 17-3-2 23-0-2 21-2-1 19-7-1 13-3-1 15-4-1 9-4-0 9-2-3 9-4-1 22-2-0 19-2-1 3-1-1 9-6-2 5-2-0 5-4-1 12-1-0 0-2-0 8-1-1 9-6-1 14-8-4 6-2-1 0-6-3 10-1-0 6-5-0 14-3-2 20-5-0 15-5-2
AT Northwestern at Texas BRYANT SEATTLE DENVER SAN FRANCISCO at Seattle GREAT FALLS MOREHEAD STATE at Northern Kentucky at Xavier at Colorado at Idaho MONTANA STATE MONTANA at Idaho State at Weber State NORTHERN ARIZONA SOUTHERN UTAH at Montana at Montana State SACRAMENTO STATE PORTLAND STATE at North Dakota at Northern Colorado IDAHO WEBER STATE IDAHO STATE at Southern Utah	11/11/16 11/14/16 11/17/16 11/27/16 11/27/16 11/27/16 11/27/16 11/27/16 12/04/16 12/8/16 12/18/16 12/18/16 12/18/16 12/22/16 12/22/16 12/30/16 11/5/17 1/7/17 1/12/17 01/14/17 1/12/17 1/28/17 2/2/17 2/4/17 2/11/17 2/11/17 2/11/17 2/23/17 2/25/17 3/2/17	70-47 W 72-86 L 52-85 L 81-77 W 80-76 W 96-90 W 96-90 W 93-88 W 103-76 W 88-86 W 48-70 L 56-85 L 68-76 L 69-62 W 82-64 W 92-85 W 67-70 L 84-62 W 82-64 W 72-60 W 90-91 L 77-72 W 130-124 W 86-95 L 130-124 W 77-67 W 88-95 L	## BENZEL,COD 17-2-3 0-0-0 0-0-0 12-0-0 17-1-3 3-2-1 3-0-1 11-1-0 5-1-1 6-3-1 0-0-0 3-2-0 9-3-1 0-0-0 0-0-1 6-0-0 6-1-0 0-0-1 3-1-0 6-3-0 12-0-0 3-1-0 6-3-0 9-1-1	8-7-4 19-5-1 10-4-0 18-9-0 20-9-5 22-8-1 6-4-0 10-8-5 12-7-3 12-12-1 14-12-1 16-6-4 10-8-1 23-9-1 25-10-7 10-14-0 27-7-4 36-9-3 30-8-4 21-8-5 10-4-1 34-9-3 38-12-3 45-17-1 33-10-2 21-8-0 9-10-4 20-13-2 38-15-3 18-13-1	4-5-4 25-5-4 22-5-3 32-7-4 7-9-4 22-9-11 32-7-7 31-12-0 18-3-4 34-2-5 12-4-4 8-9-2 25-5-5 5-3-4 8-2-3 21-6-6 19-5-4 10-4-1 7-3-5 21-9-2 28-10-3 13-6-2 11-4-6 45-10-9 18-5-2 10-6-1 25-13-4 25-7-1 24-10-2 32-8-6	8-8-3 0-0-0 4-4-0 1-2-0 0-0-1 0-1-0 3-0-0 0-0-1 8-2-2 0-0-0 0-2-0 3-2-0 4-4-0 0-0-0 13-7-0 8-2-0 0-0-0 6-8-0 6-3-0 0-1-0 0-5-0 3-1-1 0-1-0 2-3-2 7-3-0 8-2-1 4-1-1 0-0-0 DNP 0-0-0	MCKAY,GERE 2-1-0 DNP 2-1-0 DNP DNP DNP 0-0-0 0-0-0 8-5-0 DNP 3-1-0 3-4-0 1-2-0 DNP	0-0-1 DNP 0-0-0 0-0-0 0-0-0 0-0-0 0-0-0 5-2-2 3-1-1 DNP DNP DNP DNP DNP DNP 0-0-0 DNP DNP 0-0-0 0-0-2 DNP 0-0-0 0-0-0 DNP DNP DNP DNP DNP DNP DNP	21-4-1 6-3-0 8-3-0 5-1-0 17-3-2 23-0-2 21-2-1 19-7-1 13-3-1 15-4-1 9-4-0 9-2-3 9-4-1 22-2-0 19-2-1 3-1-1 9-6-2 5-2-0 5-4-1 12-1-0 0-2-0 8-1-1 9-6-1 14-8-4 6-2-1 0-6-3 10-1-0 6-5-0 14-3-2 20-5-0

Team Game-by-Game

	_			Total	ı	3-Point	ore I	Free thi	rows I		Rebou	inde	J							
Opponent	Date	Score		fg-fga	pct	3fg-fga	pct	ft-fta	pct	off	def	tot	avq	pf	а	t/o	blk	stl	pts	avg
LINFIELD	11/11/16	70-47	W	25-47	.532	16-32	.500	4-5	.800	10	25	35	35.0	14	19	21	9	5	70	70.0
at Northwestern	11/14/16	72-86	L	27-55	.491	7-18	.389	11-13	.846	9	22	31	33.0	23	13	14	3	3	72	71.0
at Texas	11/17/16	52-85	L	22-61	.361	3-21	.143	5-6	.833	8	23	31	32.3	23	6	16	3	3	52	64.7
BRYANT	11/21/16	81-77	W	22-50	.440	7-19	.368	30-34	.882	9	27	36	33.2	19	8	12	3	3	81	68.8
SEATTLE	11/22/16	80-76	Wot	25-62	.403	12-34	.353	18-24	.750	9	29	38	34.2	15	17	15	10	8	80	71.0
DENVER	11/26/16	85-80	Wot	33-75	.440	8-27	.296	11-15	.733	16	23	39	35.0	17	15	3	9	5	85	73.3
SAN FRANCISCO	11/27/16	96-90	W	30-55	.545	13-20	.650	23-26	.885	5	20	25	33.6	17	13	7	6	4	96	76.6
at Seattle	12/04/16	93-88	Wot	31-74	.419	11-31	.355	20-22	.909	11	33	44	34.9	26	13	11	6	7	93	78.6
GREAT FALLS	12/8/16	103-76	W	37-63	.587	12-22	.545	17-21	.810	8	21	29	34.2	18	17	8	2	8	103	81.3
MOREHEAD STATE	12/13/16	88-86	Wot	30-62	.484	7-30	.233	21-27	.778	8	28	36	34.4	16	14	13	5	2	88	82.0
at Northern Kentucky	12/18/16	48-70	L	19-58	.328	4-21	.190	6-10	.600	12	22	34	34.4	13	9	15	5	4	48	78.9
at Xavier	12/20/16	56-85	L	20-51	.392	7-23	.304	9-18	.500	9	21	30	34.0	22	12	15	6	4	56	77.0
at Colorado	12/22/16	68-76	L	23-60	.383	7-23	.304	15-24	.625	11	25	36	34.2	27	10	4	3	2	68	76.3
at Idaho	12/30/16	69-62	W	22-44	.500	11-22	.500	14-20	.700	5	30	35	34.2	19	15	21	10	5	69	75.8
MONTANA STATE	1/5/17	82-64	W	29-48	.604	10-16	.625	14-19	.737	8	26	34	34.2	18	17	11	4	6	82	76.2
MONTANA	1/7/17	59-65	L	23-57	.404	6-19	.316	7-8	.875	3	31	34	34.2	21	9	11	3	5	59	75.1
at Idaho State	1/12/17	92-85	W	33-56	.589	8-18	.444	18-23	.783	6	22	28	33.8	18	13	13	2	8	92	76.1
at Weber State	01/14/17	67-70	L	28-67	.418	4-15	.267	7-7	1.000	13	19	32	33.7	20	7	6	3	2	67	75.6
NORTHERN ARIZONA	1/19/17	84-62	W	35-65	.538	5-21	.238	9-14	.643	10	26	36	33.8	20	15	6	6	7	84	76.1
SOUTHERN UTAH	1/21/17	83-68	W	30-58	.517	10-20	.500	13-23	.565	9	29	38	34.0	19	18	12	10	6	83	76.4
at Montana	1/26/17	72-60	W	26-52	.500	6-17	.353	14-20	.700	13	23	36	34.1	21	6	11	3	6	72	76.2
at Montana State	1/28/17	90-91	Lot	34-63	.540	10-25	.400	12-17	.706	9	30	39	34.4	19	13	15	4	2	90	76.8
SACRAMENTO STATE	2/2/17	77-72	W	26-58	.448	4-12	.333	21-31	.677	13	25	38	34.5	17	15	11	6	8	77	76.8
PORTLAND STATE	2/4/17	130-124	Wot	44-78	.564	8-20	.400	34-43	.791	14	35	49	35.1	30	21	21	3	7	130	79.0
at North Dakota	02/09/17	86-95	L	31-62	.500	7-14	.500	17-22	.773	15	20	35	35.1	28	10	14	4	6	86	79.3
at Northern Colorado	2/11/17	70-44	W	24-50	.480	10-17	.588	12-15	.800	4	36	40	35.3	20	11	14	4	4	70	79.0
IDAHO	2/17/17	77-67	W	25-47	.532	8-17	.471	19-26	.731	6	31	37	35.4	17	12	16	7	4	77	78.9
WEBER STATE	2/23/17	82-72	W	29-58	.500	6-12	.500	18-22	.818	11	27	38	35.5	20	8	11	3	3	82	79.0
IDAHO STATE	2/25/17	89-77	W	28-57	.491	6-27	.222	27-34	.794	10	28	38	35.6	17	10	10	3	5	89	79.3
at Southern Utah	3/2/17	91-75	W	28-49	.571	12-26	.462	23-24	.958	4	33	37	35.6	17	13	13	4	0	91	79.7
at Northern Arizona	03/04/17	61-76	L	20-58	.345	11-34	.324	10-12	.833	5	24	29	35.4	22	13	13	2	3	61	79.1
vs Sacramento State	3/9/17	89-70	W	32-58	.552	9-24	.375	16-21	.762	10	29	39	35.5	26	12	12	4	3	89	79.4
vs Weber State	3/10/17	72-80	L	27-58	.466	5-18	.278	13-16	.813	12	24	36	35.5	23	5	13	4	5	72	79.2
at Wyoming Cowboys	03/15/17	81-91	L	29-59	.492	11-26	.423	12-13	.923	5	19	24	35.2	17	12	7	3	5	81	79.3
Eastern Washington		2695		947-1975	.479	281-741	.379	520-675	.770	310	886	1196	35.2	679	421	415	162	158	2695	79.3
Opponents		2592		897-2031	.442	271-731	.371	527-733	.719	348	806	1154	33.9	660	464	359	91	218	2592	76.2

EWU TOP **SCORING HALVES**

(4 in 1st/10 in 2nd - total 14 of 45+)

57 (2nd) San Fran. 11/27/16

54 (2nd) Sac State 2/2/17

52 (2nd) Great Falls 12/8/16 51 (1st) Great Falls 12/8/16

49 (2nd) Wyoming 3/15/17

49 (2nd) Sacramento St. 3/9/17

48 (2nd) Idaho State 1/12/17

48 (2nd) Montana St. 1/5/17

47 (2nd) Portland St. 2/4/17

47 (1st) So. Utah 1/21/17

47 (2nd) Northern Ariz. 1/19/17

47 (1st) Morehead St. 12/13/16 46 (2nd) Idaho State 2/25/17

45 (2nd) Idaho 2/17/17

45 (1st) North Dakota 2/9/17

EWU LOW **SCORING HALVES**

(7 in 1st/3 in 2nd - total 10 of 29-)

20 (1st) Northern Ariz. 3/4/17

22 (1st) Seattle 11/22/16

23 (1st) Sac. State 2/2/17

24 (1st) N. Kentucky 12/18/16

24 (2nd) N. Kentucky 12/18/16

24 (1st) Texas 11/17/16

25 (1st) Montana 1/7/17

26 (2nd) Xavier 12/20/16

28 (1st) No. Colo. 2/11/17

28 (2nd) Texas 11/17/16

Opponent Game-by-Game

		_		Total		3-Point	ers	Free thre	ows		Rebou	ınds								
Opponent	Date	Score		fg-fga	pct	3fg-fga	pct	ft-fta	pct	off	def	tot	avg	pf	а	t/o	blk	stl	pts	avg
LINFIELD	11/11/16	70-47	W	19-57	.333	2-17	.118	7-10	.700	14	13	27	27.0	16	12	12	1	12	47	47.0
at Northwestern	11/14/16	72-86	L	29-60	.483	5-13	.385	23-26	.885	11	20	31	29.0	16	17	5	6	6	86	66.5
at Texas	11/17/16	52-85	L	28-62	.452	11-29	.379	18-25	.720	12	32	44	34.0	13	17	11	6	6	85	72.7
BRYANT	11/21/16	81-77	W	27-55	.491	7-21	.333	16-21	.762	3	22	25	31.8	28	11	9	2	4	77	73.8
SEATTLE	11/22/16	80-76	Wot	26-65	.400	14-37	.378	10-13	.769	9	30	39	33.2	23	21	13	2	6	76	74.2
DENVER	11/26/16	85-80	Wot	32-66	.485	10-21	.476	6-9	.667	12	28	40	34.3	18	18	11	1	2	80	75.2
SAN FRANCISCO	11/27/16	96-90	W	29-53	.547	18-31	.581	14-22	.636	7	23	30	33.7	25	16	10	0	4	90	77.3
at Seattle	12/04/16	93-88	Wot	31-73	.425	5-25	.200	21-34	.618	17	32	49	35.6	19	17	13	3	6	88	78.6
GREAT FALLS	12/8/16	103-76	W	27-57	.474	9-24	.375	13-15	.867	10	20	30	35.0	25	15	19	2	5	76	78.3
MOREHEAD STATE	12/13/16	88-86	Wot	35-78	.449	7-20	.350	9-14	.643	18	27	45	36.0	21	20	12	2	9	86	79.1
at Northern Kentucky	12/18/16	48-70	L	26-58	.448	11-26	.423	7-9	.778	10	29	39	36.3	15	22	11	1	4	70	78.3
at Xavier	12/20/16	56-85	L	28-56	.500	11-25	.440	18-24	.750	10	26	36	36.2	16	20	8	3	11	85	78.8
at Colorado	12/22/16	68-76	L	23-51	.451	6-19	.316	24-33	.727	9	29	38	36.4	19	15	9	8	1	76	78.6
at Idaho	12/30/16	69-62	W	18-59	.305	4-14	.286	22-30	.733	14	21	35	36.3	16	13	10	1	15	62	77.4
MONTANA STATE	1/5/17	82-64	W	22-58	.379	9-28	.321	11-15	.733	12	14	26	35.6	22	11	12	1	5	64	76.5
MONTANA	1/7/17	59-65	L	22-52	.423	5-18	.278	16-24	.667	4	32	36	35.6	14	9	10	0	6	65	75.8
at Idaho State	1/12/17	92-85	W	32-63	.508	10-30	.333	11-17	.647	11	16	27	35.1	22	8	15	2	6	85	76.4
at Weber State	01/14/17	67-70	L	22-47	.468	6-17	.353	20-22	.909	7	26	33	35.0	12	8	11	4	3	70	76.0
NORTHERN ARIZONA	1/19/17	84-62	W	21-53	.396	9-20	.450	11-19	.579	10	23	33	34.9	16	11	14	2	2	62	75.3
SOUTHERN UTAH	1/21/17	83-68	W	24-67	.358	6-21	.286	14-22	.636	19	26	45	35.4	23	11	14	5	9	68	74.9
at Montana	1/26/17	72-60	W	20-47	.426	4-14	.286	16-24	.667	8	19	27	35.0	20	9	8	3	8	60	74.2
at Montana State	1/28/17	90-91	Lot	32-70	.457	13-26	.500	14-17	.824	9	24	33	34.9	15	20	4	4	9	91	75.0
SACRAMENTO STATE	2/2/17	77-72	W	27-62	.435	5-13	.385	13-17	.765	13	22	35	34.9	22	10	11	9	5	72	74.8
PORTLAND STATE	2/4/17	130-124	Wot	45-84	.536	11-26	.423	23-36	.639	9	25	34	34.9	31	14	13	2	9	124	76.9
at North Dakota	02/09/17	86-95	L	30-56	.536	7-15	.467	28-34	.824	9	18	27	34.6	25	13	10	3	7	95	77.6
at Northern Colorado	2/11/17	70-44	W	15-53	.283	3-21	.143	11-16	.688	7	25	32	34.5	15	8	12	2	7	44	76.3
IDAHO	2/17/17	77-67	W	23-63	.365	9-25	.360	12-16	.750	12	20	32	34.4	21	9	11	2	4	67	76.0
WEBER STATE	2/23/17	82-72	W	22-54	.407	9-21	.429	19-28	.679	10	22	32	34.3	18	12	11	3	6	72	75.8
IDAHO STATE	2/25/17	89-77	W	27-59	.458	6-17	.353	17-24	.708	7	24	31	34.2	26	8	13	2	6	77	75.9
at Southern Utah	3/2/17	91-75	W	25-66	.379	12-35	.343	13-16	.813	11	18	29	34.0	19	14	5	0	8	75	75.8
at Northern Arizona	03/04/17	61-76	L	25-58	.431	6-15	.400	20-24	.833	11	35	46	34.4	18	15	11	2	8	76	75.8
vs Sacramento State	3/9/17	89-70	W	23-55	.418	3-13	.231	21-36	.583	9	19	28	34.2	21	7	6	3	6	70	75.7
vs Weber State	3/10/17	72-80	L	27-54	.500	7-16	.438	19-27	.704	6	20	26	33.9	15	12	6	3	8	80	75.8
at Wyoming Cowboys	03/15/17	81-91	L	35-60	.583	11-18	.611	10-14	.714	8	26	34	33.9	15	21	9	1	5	91	76.2
Opponents		2592		897-2031	.442	271-731	.371	527-733	.719	348	806	1154	33.9	660	464	359	91	218	2592	76.2
Eastern Washington		2695		947-1975	.479	281-741	.379	520-675	.770	310	886	1196	35.2	679	421	415	162	158	2695	79.3

OPPONENT TOP SCORING HALVES

(4 in 1st/6 in 2nd - total 10 of 45+)

60 (2nd) Portland St. 2/4/17

54 (2nd) Great Falls 12/8/16

53 (1st) North Dakota 2/9/17

47 (2nd) Wyoming 3/15/17

46 (2nd) Sac State 2/2/17

46 (2nd) So. Utah 1/21/17

46 (1st) Xavier 12/20/16

46 (1st) San Fran. 11/27/16

46 (2nd) Texas 11/17/16

46 (1st) Northwestern 11/14/16

OPPONENT LOW SCORING HALVES

(14 in 1st/2 in 2nd - total 16 of 29-)

19 (1st) Seattle 11/22/16

20 (1st) No. Colo. 2/11/17

22 (1st) So. Utah 1/21/17

22 (1st) Montana St. 1/5/17

22 (1st) Great Falls 12/8/16

23 (1st) Montana 1/7/17

23 (1st) Linfield 11/11/16

28 (2nd) No. Colo. 2/11/17

24 (2nd) Linfield 11/11/16

25 (1st) Idaho 12/30/16

26 (1st) Portland St. 2/4/17

26 (1st) Sac State 2/2/17

27 (1st) Montana 1/26/17

28 (1st) Weber State 1/14/17

29 (1st) Idaho 2/17/17

29 (1st) N. Kentucky 12/18/16

EV	VU S	EASON LE	ADERS
Sco	rina		
1.	738	Tyler Harvey	2015
2.	726	Rodney Stuckey	2006
3.	712	Rodney Stuckey	2007
4.	701	Bogdan Bliznyuk	2017
5.	694	Jacob Wiley	2017
6.	692		2016
7.	677	Tyler Harvey	2014
8.	626		1989
9.	595) =	1972
10.	560		1978
11.	554	Ron Cox	1976
12.	527		2012
13.	525		2016
14.	521) =	1971
15.	518	Venky Jois	2015
16.	507		1945
17.	498		1990
18.	485	Ron Cox	1977
Sco	ring Ave	rage	
1.	24.55	Rodney Stuckey	2007
2.	24.20	Rodney Stuckey	2006
3.	23.06	Tyler Harvey	2015
4.	21.84	Tyler Harvey	2014
5.	20.96	Austin McBroom	2016
6.	20.87	David Peed	1989

7.	20.62	Bogdan Bliznyuk	2017
8.	20.52	Ron Cox	1976
	20.52	Randy Buss	1972
10.	20.41	Jacob Wiley	2017
11.	20.00	Paul Hungenberg	1978
12.	19.00	Dick Edwards	1954
13.	18.75	Dave Lofton	1969
14.	18.61	Randy Buss	1971
15.	18.50	Dick Edwards	1955
3-Po	int Field	d Goals Made	
1.	128	Tyler Harvey	2015
2.	115	Austin McBroom	2016
3.	109	Tyler Harvey	2014
4.	105	Felix Von Hofe	2016
5.	103	Shannon Taylor	1999
6.	96	Felix Von Hofe	2017
7.	88	Collin Chiverton	2012
3-Po	int Field	d Goals Attempts	
1.	297	Tyler Harvey	2015
2.	286	Austin McBroom	2016
3.	264	Shannon Taylor	1999
4.	252	Tyler Harvey	2014
5.	250	Felix Von Hofe	2017
6.	248	Felix Von Hofe	2016
7.	217	Collin Chiverton	2012

Fiel	d Goal P	ercentage	
(Mir	n. 5 Atten	npts Per Game)	
1.	67.90	Venky Jois	2016
2.	66.01	Ron Cox	1977
3.	64.32	Jacob Wiley (#16 Big Sky)	2017
4.	64.00	Paul Butorac	2007
5.	63.37	Ron Cox	1976
6.	62.35	Martin Seiferth	2013
7.	61.96	Laron Griffin	2012
-		Jeff McAlister	1976
9.	61.32	Ron Cox	1974
10.	61.05	Venky Jois	2015
11.	60.48	Mike Cranston	1980
Bloc	cked Sho	ots	
1.	94	Jacob Wiley (#2 Big Sky)	2017
2.	69	Venky Jois	2015
3.	68	Martin Seiferth	2013
4.	66	Venky Jois	2013
5.	56	Venky Jois	2016
Wile	y finishe	ed one blocked shot behind t	he Big
		nce record of 95 set by Brian Q	vale of
Mon	itana in tl	he 2010-11 season	

Records Broken

Below are the five Big Sky and 17 EWU records set during the 2016-17 season

Big Sky – 10 overtime periods (previous record 5 set on seven occasions)

EWU -- 15 home victories (also achieved in 1985-86, 1977-78, 1976-77)

EWU - 10 overtime periods (previous record 5 set in the 1998-99 season)

EWU -- 265 Field Goals Made, Jacob Wiley (previous record 205 by Rodney Stuckey in 2006)

EWU -- 529 Field Goal Attempts, Bogdan Bliznyuk (previous record 510 by Rodney Stuckey in 2006)

EWU -- 94 Blocked Shots, Jacob Wiley (previous record 69 set by Venky Jois in 2015)

EWU -- 1,395 Combined Points, Bogdan Bliznyuk (701) and Jacob Wiley (694)

EWU -- 128 Career Games Played, Felix Von Hofe (previous record by Parker Kelly from 2012-15)

EWU -- 262 Career 3-Pointers Made, Felix Von Hofe (previous record 260 by Tyler Harvey from 2013-15)

EWU -- 657 Career 3-Point Attempts, Felix Von Hofe (previous record 602 by Tyler Harvey from 2013-15)

Team Records Broken in EWU's 130-124 Victory Over Portland State . . .

Big Sky - 130 points (previous record 128, Weber State vs. Chaminade, 1975)

Big Sky - 254 combined points (previous record 245, set by Weber State when it lost 159-86 to LSU on 12/28/91).

EWU – 130 points (previous record 126, EWU vs. George Fox, 11/15/15)

EWU – 254 combined points (previous record 225, 118-107 loss to Carroll, 12/8/67; most combined in an EWU victory was 124-94 win over Eastern Montana. 1/20/69).

Individual Records Broken in EWU's 130-124 Victory Over Portland State . . .

Big Sky – 90 combined points, Bogdan Bliznyuk & Jacob Wiley (previous record unknown, but no two players have scored 41 or more each in the same game)

Big Sky – 83 points in back-to-back Big Sky games, Jacob Wiley with 38 vs. Sacramento State on 2/2/17 and 45 vs. Portland State on 2/4/17 (previous record 75 set by Damian Lillard with 40 vs. Portland State 2/2/12 and 35 vs. Northern Colorado 2/4/12).

EWU – 90 combined points, Bogdan Bliznyuk & Jacob Wiley (previous record unknown, but no two Eastern players have scored 31 or more each in the same game).

EWU - 45 points, Bogdan Bliznyuk (ties record previously set by Rodney Stuckey vs. Northern Arizona, 1/5/06)

EWU - 45 points, Jacob Wiley (ties record previously set by Rodney Stuckey vs. Northern Arizona, 1/5/06)

EWU – 53 minutes, Bogdan Bliznyuk (ties record previously set by Shannon Taylor vs. Weber State, 1/16/99)

EWU – 53 minutes, Boguari Bilizhytik (ties record previously set by Shannon Taylor vs. Weber State, 1/16/99)

EWU - 29 field goal attempts, Bogdan Bliznyuk (previous record 28 set by Adris DeLeon vs. Northern Colorado, 1/17/08)

EWU - 18 field goals made, Jacob Wiley (previous record 18 set by David Peed vs. UC Irvine, 12/13/88)

EWU – 83 points in back-to-back games, Jacob Wiley with 38 vs. Sacramento State on 2/2/17 and 45 vs. Portland State on 2/4/17 (previous record 76 set by Venky Jois with 38 vs. Eastern Oregon on 11/30/14 and 38 vs. Seattle on 12/6/14)

More Milestones from EWU's 130-124 Victory Over Portland State . . .


- * The combined 90 points by Bliznyuk and Wiley was easily a school and Big Sky Conference record, and came just two points from the NCAA Division I mark of 92 set by Kevin Bradshaw (72) & Isaac Brown (20) for U.S. International (now Alliant International) vs. Loyala Marymount on Jan. 5, 1991. Interestingly, they combined for 68 (Bradshaw 37, Brown 31) in a 118-83 loss to Eastern on Feb. 2, 1991, and 39 the year before (Bradshaw 30, Brown 9) in a 102-93 victory over EWU on Dec. 21, 1989.
- * The 17 rebounds by Jacob Wiley equaled the eighth most in school history.
- * The 20 free throws attempted by Bogdan Bliznyuk equaled the second-most in school history behind the record of 21, and his 17 free throws made were second behind the record of 20 (Tyler Harvey was 20-of-20 on 1/23/14 vs. Southern Utah, and Matt Piper was 17-of-21 on 12/28/82 vs. Humboldt State).
- * With 92 being the NCAA record for combined points, it is the first time in NCAA history two players have scored at least 45 points in the same game. Notre Dame had two players also score 90 on Feb. 23, 1970, in a 121-114 non-overtime win over Butler (Austin Carr with 50 and Collis James with 40). Loyola Marymount's Bo Kimble and the late Hank Gathers each scored 40 against Gonzaga in 1989, and the Bulldogs also had a 40-point scorer in that game, Doug Spradley. On Feb. 20, 1971, Idaho State's Willie Humes scored 58 points and MSU's Bill Brickhouse and Willie Weeks each scored 38 in a 105-92 Bobcat win, also in regulation.
- * On Big Sky Conference lists, the 45 points both Bliznyuk and Wiley scored equaled the 12th-most in the 54-year history of the league. Only three players in NCAA Division I (at the time) had scored more than 45 in the 2016-17 season, and Wiley's 18 field goals
- *At the time, Eastern's 130 points had been exceeded just three times by NCAA Division I schools this season, including twice by The Citadel (146, 144) and once by Troy (135).

EAGLES IN NCAA & & BSC RANKINGS (FINAL)												
TEAM RPI (through 3/12 (high of #57 on 1)		2nd										
Scoring FG Pct. Free Throw Pct. 3-pointers PG 3-pt. Pct. Blocks pg	45th 27th 14th 95th 55th 35th	5th 4th 1st 5th 3rd 1st	79.3 .479 .770 8.3 .379 4.8									
Turnovers PG Turnover Margin A-to-TO ratio	96th 284th 188th	5th 11th 7th	12.2 -1.6 1.0									
Jacob Wiley FG Pct. Blocks PG Scoring Rebounding Free Throw Pct.	6th 8th 29th 48th 112th	1st 1st 6th 1st 9th	.643 2.76 20.4 9.1 .828									
Bogdan Blizny Scoring Rebounding Assists FG Pct. Free Throw Pct. Steals	25th NR 149th 161st 131st NR		20.6 6.5 4.0 .474 .821 1.1									
Felix Von Hofe Scoring 3-pointers PG 3-pt. Pct.	NR 44th 58th	27th 5th NR	11.2 2.82 .384									
Ty Gibson 3-pt. Pct.	NR	2nd	.485									
Cody Benzel 3-pt. Pct.	NR	3rd	.448									

Eagle Dunks

Jacob Wiley 30 Jesse Hunt 2, Luka Vulikic 2, Mason Peatling 1, Bogdan Bliznyuk 1.

2017-18 Eastern Washington Univ. Men's Basketball



#24 **Kim Aiken** Redlands, Calif.



#20 **Cody Benzel** Spokane, Wash.



#32 **Bogdan Bliznyuk** Lutsk, Ukraine



#10 %Jacob Davison Montebello, Calif.



Shantay Legans - Head Coach



Nick Booker Associate Head Coach



#12 **Grant Gibb** Longview, Wash.



#2 **Ty Gibson** Issaquah, Wash.



#15 **Benas Griciunas** Silute, Lithuania



#35 **Tanner Groves** Spokane, Wash.



David RileyBobby Suarez Assistant Coaches



#34 **Jesse Hunt** Geraldton, Australia



#23 **Brendan Howard** Great Falls, Mont.



#0 **Tyler Kidd** Seattle, Wash.



14 **Mason Peatling** Melbourne, Australia




#11 **Jack Perry** Melbourne, Australia



#5 **Richard Polanco** Santiago, Dominican Rep.



#15 **Joshua Thomas** Spokane, Wash



#13 **Luka Vulikic** Belgrade, Serbia



#4 Sir Washington Las Vegas, Nevada



#25 Steven Beo ('17-18 redshirt) Richland, Wash.

Pronunciations

Bogdan Bliznyuk. Bawg-dun Bliz-nook Benas Griciunas Greh-see-own-us & first name rhymes with Dennis Luka Vulikic Lou-kah Vool-ih-kich Shantay Legans Shawn-tay Leg-uhns