

A PLAYER'S PROGRAM

PAST

CURRENT

FUTURE

2018-19 SCHEDULE/RESULTS

201	O 17 SCHEDOLL/RESOLIS
DATE	OPPONENT (TV) TIME/RESULT
10/30	Western New Mexico (Ex.) W, 95-44
11/4	Chaminade (Ex.) W, 75-64
11/7	Houston BaptistW, 90-60
11/11	Cal Poly W, 82-61
11/14	UTEP W, 79-46
	Maui Jim Maui Invitational (Lahaina, Hawai'i)
11/19	vs. Iowa State
11/20	vs. No. 3 GonzagaL, 91-74
11/21	vs. No. 8 AuburnL, 73-57
11/29	Georgia Southern W, 100-70
12/2	at UConnW, 76-72
12/6	Utah Valley W, 80-69
12/9	at Alabama L, 76-73
12/15	Baylor L, 58-49
12/19	Montana W, 61-42
12/22	UC Davis W, 70-68
1/3	Colorado* W, 64-56
1/5	Utah* W, 84-81 (OT)
1/9	at Stanford* (Pac-12 Networks) 9 p.m.
1/12	at California* (Pac-12 Networks) 8:30 p.m.
1/17	Oregon* (ESPN/2) 7 p.m.
1/19	Oregon State* (Pac-12 Networks) 5 p.m.
1/24	at USC* (FS1) 7 p.m.
1/26	at UCLA* (ESPN2) 8 p.m.
1/31	at Arizona State* (ESPN/2/U) 7 p.m.
2/7	Washington* (ESPN/2) 7 p.m.
2/9	Washington State* (Pac-12 Networks) 5:30 p.m.
2/14	at Utah* (ESPNU/2) 7 p.m.
2/17	at Colorado* (ESPNU) 6 p.m.
2/21	California* (FS1) 7 p.m.
2/24	Stanford* (ESPNU) 6 p.m.
2/28	at Oregon State* (FS1) 7 p.m.
3/1	at Oregon* (ESPN/2)TBA
3/9	Arizona State* (CBS) 2 p.m.
	Pac-12 Conference Tournament (Las Vegas, Nev.)
3/13	First Round TBA
3/14	Ouarterfinals
3/17	Quarter mais

Semifinals......TBA

Championship...... TBA

3/15

3/16

GAME 16: ARIZONA AT STANFORD

JANUARY 9, 2019 » 9 P.M. MST » PALO ALTO, CALIF. » MAPLES PAVILION (7,233)





7-7, 0-2 PAC-12 11-4, 2-0 PAC-12 Record NA/NA Rankings NA/NA NA RPI NA Sean Miller **Head Coach** Jerod Haase 258-78 (10th yr) Record at School 40-40 (3rd yr) 378-125 (15th yr) 120-93 (7th vr) Career Record

MEDIA INFORMATION

Tip Time: 9:10 p.m. (MST)

TV: Pac-12 Network (Robinson/MacLean/Savage)

Radio: Arizona IMG Sports Network (Jeffries/Hansen)

Satellite Radio: Sirius 126, XM 198

Audio Stream: arizonawildcats.com
Live Stats: arizonalivestats.com

INSIDE THE SERIES

Overall: Arizona leads 65-29 In Tucson: Arizona leads 36-8 In Stanford: Arizona leads 25-18 At Neutral Sites: Arizona leads 4-3

Current Streak: Arizona has won 17 in a row

Miller vs. Stanford: 16-0

Last Meeting: Arizona won 75-67 on March 1, 2018

OFF THE TOP

- Arizona will head to the Bay Area for its first Pac-12 trip of the season. The Cats open with Stanford
 on Wednesday night, before traveling to Cal to take on the Golden Bears on Saturday.
- The Wildcats have won 17 straight games against Stanford dating back to 2009. Arizona's last lost to Stanford came on Jan. 4, 2009 in Palo Alto.
- Arizona has started 2-0 in Pac-12 play for the sixth time in the past seven seasons.
- Following Wednesday's game at Stanford, Arizona will join Gonzaga and Mississippi Valley State as
 the only programs in the country to have played at least one game in five different time zones. The
 Cats have played in the Maui Invitational, at Connecticut, at Alabama and will play its first game in
 the Pacific Time Zone on Wednesday. Tucson is in the Mountain Standard Time Zone.
- Under Coach Sean Miller, Arizona is 123-41 in Pac-12 play. His .748 winning percentage is the third-best all-time in the conference for coaches with a minimum of six seasons in the Pac-12. The Wildcats are 50-31 (.617) in Pac-12 road games under Miller.
- Sophomore Brandon Randolph scored 21 points in Saturday's overtime win over Utah. He has scored in double figures in all 15 games this season, joining Kris Wilkes (UCLA) and Tres Tinkle (Oregon State) as the only players in the Pac-12 to have scored in double figures in each of their team's games this season.
- Randolph leads the Pac-12 in free throw shooting at .902.
- Redshirt junior Chase Jeter tied his career high with 21 points Saturday and established new career highs in rebounds (13) minutes (39) and assists (4).
- Jeter is second in the Pac-12 in field goal percentage at .650.

ARIZONA'S LAST GAME STARTERS

No.	Name	Pos.	CI.	Ht.	Wt.	PPG	RPG	APG	Hometown
2	Brandon Williams	G	Fr.	6-2	190	11.2	2.9	3.9	Los Angeles, Calif.
12	Justin Coleman	G	Sr.	5-10	170	9.0	1.9	3.1	Birmingham, Ala.
5	Brandon Randolph	G	So.	6-6	175	16.5	3.1	0.9	Yonkers, N.Y.
4	Chase Jeter	C	R-Jr.	6-10	230	13.0	7.5	0.6	Las Vegas, Nev.
24	Emmanuel Akot	F	So.	6-7	200	3.7	2.8	0.9	Winnipeg, Manitoba

OFF THE BENCH

No.	Name	Pos.	CI.	Ht.	Wt.	PPG	RPG	APG	Hometown
1	Devonaire Doutrive	G	Fr.	6-5	175	3.2	1.4	0.4	Dallas, Texas
3	Dylan Smith	G	R-Jr.	6-5	175	5.6	4.1	0.9	Mobile, Ala.
10	Ryan Luther	F	Sr.	6-9	225	5.8	4.2	8.0	Gibsonia, Pa.
11	Ira Lee	F	So.	6-7	235	4.6	3.6	0.5	Los Angeles, Calif.
23	Alex Barcello	G	So.	6-2	180	2.6	0.6	0.5	Chandler, Ariz.
50	Alec Spence	G	Fr.	6-6	195	0.0	0.0	0.0	St. Louis, Mo.
52	Kory Jones	G	R.So.	6-3	170	0.0	0.0	0.0	Herndon, Va.
54	Matt Weyand	F	So.	6-5	190	1.0	0.5	0.0	Irvine, Calif.
55	Jake DesJardins	F	Jr.	6-6	215	1.3	2.0	0.1	Henderson, Nev.

^{*} indicates Pac-12 conference game All times shown are MST

PRONUNCIATION GUIDE

Emmanuel AKOT	A-COT
Alex BARCELLO	Bar-Sell-O
Jake DESJARDINS	Des-JAR-dins
DEVONAIRE DOUTRIVE	Devin-Air DOO-Tree-v

ARIZONA'S CURRENT STREAKS

All games	4W
At McKale Center	
On the road	1L
At neutral sites	2L
Non-conference home games	2W
Non-conference road games	1L
Non-conference neutral site games	2L
Pac-12 games overall	4 W
Pac-12 home games	5 W
Pac-12 road games	1 L
3	

2018-19 HONORS

Justin Coleman:

2018 Maui Jim Maui Invitational All-Tournament Team

PAC-12 STANDINGS

(As of Jan. 8)

Rank	Team	Pac-12	Overall
1.	Arizona	2-0	11-4
	UCLA	2-0	9-6
	USC	2-0	9-6
4.	Washington	1-0	10-4
	Oregon State	1-0	9-4
6.	Utah	1-1	7-7
	Arizona State	1-1	10-4
8.	Oregon	0-1	9-5
	Washington State	0-1	7-7
10.	Colorado	0-2	9-5
	Stanford	0-2	7-7
	California	0-2	5-9

JETER STRONG FROM THE FLOOR

Chase Jeter arrived at Arizona prior to the 2017-18 season after transferring from Duke, but had to sit out the season per NCAA rules. In his first 15 games as a Wildcat, Jeter has been a presence in the paint and a threat down low. Jeter is averaging 13.0 points per game and 7.5 rebounds a contest with four double-doubles. Jeter is shooting 65 percent from the floor, having connected on 78 of 120 shot attempts. He entered Pac-12 play with a percentage of 65.7, which is the best by any Arizona player in pre-conference play since Jordan Hill also shot 65.7 percent on 99 attempts in 2007. Jeter has scored in double figures in 11 of the 15 games. Jeter had one of the finest games of his career in Saturday's overtime win over Utah. The junior tied his career high with 21 points, and established new career highs in rebounds (13) and assists (4). He also played a career-high 39 minutes against the Utes. In the final non-conference game of the season, Jeter posted 16 points and five rebounds in a two-point win over UC Davis. The game prior, against Montana, Jeter had 21 points on 9 of 15 shooting. He knocked in three of four free throws and added six rebounds. He registered a then career-high 19 points against Alabama and grabbed nine rebounds, missing a double-double by one board.

Pac-12 Leaders in Field Goal Percentage

Player	Team	Field Goal Percentage
Moses Brown	UCLA	.678 (82-121)
Chase Jeter	Arizona	.650 (78-120)
Romello White	Arizona State	.641 (50-78)
Kylor Kelley	Oregon State	.638 (44-69)
Josh Sharma	Stanford	.625 (45-72)

Top Field Goal Percentages by an Arizona Wildcat in Pre-Conference Play Since 2007

Player	Season	Field Goal Percentage
Chase Jeter	2018-19	.657 (67-102)
Jordan Hill	2007-08	.657 (65-99)
Kaleb Tarczewski	2014-15	.642 (43-67)
Derrick Williams	2010-11	.632 (74-117)
Deandre Avton	2017-18	.617 (100-162)

CHASE IN CHARGE

Not only has Chase Jeter been productive scoring and rebounding, he's also been Arizona's top charge-getter this season. A play Coach Sean Miller values as much as any in basketball, Jeter has taken 19 charges in 15 games this season. Jeter took four charges in the finale in Maui against Auburn. Jeter had taken at least one charge in every game this season, until the Montana game. He also has at least two charges in four of the 15 games. Jeter has taken more than half of Arizona's charges this season. As a team, the Wildcats have drawn 37 charges, with Jeter drawing 19.

A LOOK AT ARIZONA'S STREAKS

Not only does Arizona have the longest intra-conference winning in the Pac-12 with 17 consecutive wins versus Stanford, but UA owns the top two active head-to-head winning streaks within the Pac-12 Conference.

1. Arizona over Stanford	17 consecutive wins
2. Arizona over Washington St.	13 consecutive wins
3. Colorado over Stanford	9 consecutive wins
Utah over Washington St.	9 consecutive wins
5. Oregon over Arizona St.	8 consecutive wins

RANDOLPH'S IMPROVEMENT

Sophomore Brandon Randolph has started his sophomore season in style. Randolph has scored in double figures in all 15 games this season and is averaging a team-leading 16.5 points per game. He's one of three players in the Pac-12 to have scored in double figures in each of his team's games this season, joining Tres Tinkle (Oregon State) and Kris Wilkes (UCLA). As a freshman last season, Randolph played in 31 games, drawing four starting assignments. He averaged 3.7 points per game, scoring a total of 116 points. Randolph's scoring increase of 12.8 points per game is the biggest of any player in a Power 5 Conference. Jordan Nwora from Louisville is second with an increase of 12.2. It's also the largest increase from one season to the next by any Arizona player since at least 1977. The previous best was a a 12-point increase by Khalid Reeves in 1993-94. Randolph has also surpassed his rebounding total as a freshman. He had 26 rebounds last season and already has 47 this year. Randolph is the first Arizona guard to score in double figures in each of the first 15 games of the season since Hassan Adams in 2005-06. He's the first Wildcat, regardless of position, to score in double figures in the first 15 games since Derrick Williams in 2010-11. Here's a closer look at Randolph's production so far as a sophomore versus his time as a freshman.

2018-19 (Sophomore)	16.5 ppg	3.1 rpg	23 3-pointers	.450 FG%	248 total points
2017-18 (Freshman)	3.7 ppg	0.8 rpg	14 3-pointers	.383 FG%	116 total points
L	argest Scor	ing Increase	by a Power 5 Play	er Averaging 13	or more PPG
Player		School	Scori	ing Increase Fron	n Previous Year
Brandon Randolph		Arizona	+12.8	3	
Jordan Nwora		Louisville	+12.2	!	
Marial Shayok		Iowa State	+11.2		
	Largest	Scoring Inc	rease by an Arizo	na Wildcat since	1977-78
Player		Year	Scori	ing Increase Fron	n Previous Year
Brandon Randolph		2018-19	+12.8	3	
Khalid Reeves		1993-94	+12.0	1	
Luke Walton		2001-02	+10.2		

GETTING HOT FROM 3

A pair of upperclassmen have given Arizona a lift from deep over the past three games. Combined, senior Ryan Luther and Dylan Smith have connected on 10 of their last 16 3-point attempts. Luther is 5 for his last 6 over the past three games, while Smith is 5 of 10. Smith is actually 5 of his last 8 in the past two games after going 0 for 2 from 3-point range against UC Davis in the non-conference finale. In two conference games, Smith is averaging nine poitns per game with his 5 of 8 shooting from deep. Luther connected on three of four 3-point attempts in last weekend's conference games and hit two big 3s in the second half of Arizona's 84-81 overtime win over Utah.

ONE OF THE WINNINGEST PROGRAMS OVER THE LAST FIVE YEARS

With the 2018-19 season underway, Arizona has solidified itself as one of the winningest programs in the nation in the past five seasons. Arizona, Villanova, Gonzaga and Kentucky have jockeyed for the title of winningest program in the nation during this five-year span.

ASSOCIATED PRESS POLL

	(Week 10)	
Rank	Team	Record	Points
1	Duke (37)	12-1	1535
2	Michigan (9)	15-0	1499
3	Tennessee (13)	12-1	1481
4	Virginia (5)	13-0	1471
5	Gonzaga	14-2	1319
6	Michigan State	13-2	1291
7	Kansas	12-2	1159
8	Texas Tech	13-1	1109
9	Virginia Tech	13-1	1093
10	Nevada	14-1	920
11	Auburn	11-2	919
12	North Carolina	11-3	889
13	Florida State	12-2	879
14	Mississippi State	12-1	683
15	North Carolina State	13-1	674
16	Ohio State	12-2	620
17	Houston	15-0	565
18	Kentucky	10-3	520
19	Buffalo	13-1	434
20	Iowa State	12-2	344
21	Marquette	12-3	340
22	Indiana	12-3	245
23	Oklahoma	12-2	243
24	St. John's	14-1	221
25	TCU	12-1	99

Others receiving votes: Villanova 56, Wisconsin 45, Iowa 40, Minnesota 23, Purdue 20, Nebraska 15, Maryland 14, Seton Hall 14, Alabama 7, UCF 6, Louisville 3, Texas 2, Arizona St 1, Florida 1, North Texas 1.

Dropped from rankings: Wisconsin 22, Nebraska 24, Iowa 25

USA TODAY COACHES POLL

	(Week 10)						
Rank	Team	Record	Pts.				
1	Virginia (11)	13-0	741				
2	Duke (8)	12-1	735				
3	Tennessee (6)	12-1	721				
4	Michigan (6)	15-0	714				
5	Michigan State	13-2	621				
6	Gonzaga	14-2	618				
7	Virginia Tech	13-1	559				
8	Texas Tech	13-1	527				
9	Kansas	12-2	517				
10	Auburn	11-2	453				
11	Nevada	14-1	428				
12	North Carolina	11-3	405				
13	Florida State	12-2	393				
14	Mississippi State	12-1	363				
15	Houston	15-0	337				
16	NC State	13-1	325				
17	Ohio State	12-2	295				
18	Kentucky	10-3	225				
19	Marquette	12-3	190				
20	Buffalo	13-1	157				
21	Iowa State	12-2	145				
22	Oklahoma	12-2	128				
23	St. John's	14-1	96				
24	Indiana	12-3	94				
25	lowa	12-3	68				

Others receiving votes: Wisconsin 49, Villanova 45, TCU 44, Nebraska 20, UCF 14, Arizona State 13, Seton Hall 11, North Texas 9, Minnesota 7, Furman 5, Texas 2, Kansas State 1

Dropped from rankings: Nebraska 23, Wisconsin 23

Most wins in the NCAA since start of 2013-14 season (as of Jan.8)

Tst	Villanova	1/6 wins
	Gonzaga	175 wins
3rd	Kentucky	162 wins
	Arizona	162 wins
5th	Kansas	159 wins
6th	Virginia	156 wins
7th	Duke	155 wins
8th	Wichita State	154 wins

In Miller's nine seasons entering this year, UA has averaged 27.4 wins per season. Since the start of the 2010- 11 season, the Wildcats have a 232-59 (.797) record, both the most wins and best winning percentage in the Pac-12 in that span.

DOUTRIVE DOES IT

Freshman Devonaire Doutrive saw extended action in Arizona's Pac-12 opener Thursday versus Colorado. Doutrive played a career-high 12 minutes, scoring 8 points and grabbing four rebounds. He had three offensive rebounds and was 2 of 2 from the free throw line. The Cats were plus-11 when Doutrive was in the game, the highest mark of any Wildcat against the Buffs. Doutrive played more than 10 minutes in just one of Arizona's 13 non-conference games. Doutrive followed that up against Utah with two points and an offensive rebound in six minutes. He has four offensive rebounds in his last 16 minutes played.

BRANDON FIVE-ZERO

Freshman Brandon Williams entered conference play with exactly 50 assists in 13 games. He's the first Arizona player to have 50 or more assists in pre-conference play since Jason Gardner posted 73 assists in 1999, before opening conference play. Williams is the only freshman in the Pac-12 this season to have 50 or more assists on the season and has 59 after a six-assist performance in the Pac-12 opener versus Colorado and three more dimes against Utah. The freshman has 59 assists to just 23 turnovers and is the team's third-leading scorer at 11.2 points per game. Williams has especially excelled in eight games at McKale Center, where he has 46 assists to just 10 turnovers.

Top Assist-To-Turnover Ratios by Power 5 Freshmen

Player	School	Assist-to-Turnover Ratio
Tre Jones	Duke	5.8
Tyrese Hailiburton	Iowa State	4.5
Andrew Nembhard	Florida	2.9
Connor McCaffrey	lowa	2.8
Bradon Williams	Arizona	2.6

PROTECTING HOME COURT

Arizona's home record of 91-4 (.958) since the start of the 2013-14 season is impressive in its' own right. Furthermore, its four home losses rank as the fewest in the country during that time.

Programs With Eight or Fewer Home Losses Since Start of 2013-14 season (As of Jan. 4)

School	Recor
Arizona	91-4
Kentucky	91-6
Kansas	86-6
Duke	85-6
Villanova	78-6
Stephen F. Austin	78-6
Gonzaga	82-7
Wichita State	80-7
Virginia	81-8

MR. 500

Arizona coach Sean Miller coached his 500th game last month versus Montana. Miller's record in his first 500 games puts him up with some of the game's elite coaches in their first 500. Below is how Miller stands up against some of the top coaches in the game, both past and present.

coaches in the game, both past and present.			
Coach	Record at 500th Game Coached		
Roy Williams	402-98		
Mark Few	401-99		
Thad Matta	385-115		
Jim Boeheim	383-117		
Dean Smith	377-123		
Sean Miller	375-125		
Eddie Sutton	372-128		
Bob Huggins	369-131		
Bob Knight	368-132		
John Calipari	367-133		
Tubby Smith	367-133		
Rick Pitino	366-134		
Jamie Dixon	362-138		
Bill Self	360-140		
John Wooden	359-141		
Tom Izzo	357-143		
John Chaney	354-143		
Billy Donovan	353-147		
Lute Olson	345-155		
Mike Krzyzewski	333-167		

GETTING DEFENSIVE

In Arizona's 61-42 win over Montana, the Wildcats held their opponent under 45 points for the 13th time under Sean Miller. The Wildcats hadn't held an opponent under 45 since beating NAU 92-37 on Dec. 13, 2015. Arizona's previous low this season had been 46 points allowed against UTEP in a November win. The Wildcats are allowing 65.9 points per game, which is third-best in the Pac-12. KenPom.com ranks the Wildcats 35th in adjusted defensive efficiency at 94.1. That mark is second in the Pac-12 to Oregon. The Wildcats have also forced 231 turnovers, which is the most in the Pac-12. The next closest is USC at 209.

ARIZONA IN THE ASSOCIATION

18 UA Players and Coaches On Opening Day NBA Rosters

Deandre Ayton Phoenix Suns Rawle Alkins* Chicago Bulls Jerryd Bayless Minnesota Timberwolves Channing Frye **Cleveland Cavaliers** Aaron Gordon Orlando Magic Solomon Hill New Orleans Pelicans Rondae Hollis-Jefferson **Brooklyn Nets** Andre Iguodala Golden State Warriors Stanley Johnson **Detroit Pistons** Lauri Markkanen Chicago Bulls T.J. McConnell Philadelphia 76ers Allonzo Trier New York Knicks

*Signed Two-Way NBA/G-League contract

Steve Kerr Golden State Warriors Head Coach Luke Walton Los Angeles Lakers Head Coach Bret Brielmaier Brooklyn Nets Assistant Coach Jud Buechler New York Knicks Assistant Coach **Bruce Fraser** Golden State Player Development Coach Miles Simon Los Angeles Lakers Assistant Coach

ARIZONA IN THE NCAA

As of Jan. 8

713 01 34111 0			
Category	Rank (Avg.)		
Winning percentage	62nd (73.3)		
Scoring offense	174th (74.0)		
Scoring defense	58th (65.9)		
Scoring margin	93rd (+8.1)		
Field goal percentage			
Field goal percentage defense	145th (.428)		
Three-point field goals per game	243rd (7.0)		
Three-point field goal percentage	245th (.327)		
Three-point field goal percentage defense	55th (.303)		
Free throw percentage	61st (.738)		
Rebound margin	198th (0.5)		
Assists per game	269th (12.3)		
Assist-to-turnover ratio	151st (1.05)		
Blocks per game	266th (2.6)		
Steals per game	291st (5.3)		
Turnovers per game	54th (11.7)		
Turnover margin	33rd (3.7)		
Free Throws Attempted	154th (302)		
Free Throws Made	109th (223)		
<u>UA Players in Top 100 Nationally</u>			
Free Throw Percentage			

Free Inrows Made109th (223)
UA Players in Top 100 Nationally Free Throw Percentage Brandon Randolph18th (.902)
Field Goal Percentage Chase Jeter17th (.650)
Assist Turnover Ratio Brandon Williams69th (2.48)
Double Doubles Chase Jeter87th (4)

Last 5 Times Arizona Allowed Under 45 Points

Opponent	Date	Final Score
Montana	12-19-18	61-42
NAU	12-16-15	92-37
Northwestern St.	11-22-15	61-42
Oregon State	1-30-15	57-34
Colorado	3-14-14	63-43

FREQUENT FLYERS

Arizona's non-conference schedule is taking the Wildcats all over the country. The Wildcats first hit the road last month for the Maui Jim Maui Invitational, traveling to Lahaina in Maui. The Cats then made the trek to Hartford to take on UConn and will travel to Alabama next weekend to take on the Crimson Tide.

Mileage Breakdown of Arizona's Non-Conference Travel

Tucson to Maui (round trip): 5,798 miles Tucson to Hartford (round trip): 5,054 miles Tucson to Tuscaloosa (round trip): 3,074 miles Total Miles Traveled in Non-Conference Play: 13,926

AKOT IMPROVING AS A STARTER

Sophomore forward Emmanuel Akot came off the bench for the first six games this year for the Wildcats before being inserted into the starting lineup. In the six games as a reserve, Akot averaged 2.8 points per game, 2.7 rebounds a contest and was 1 of 9 from 3-point range and 6 of 20 overall from the floor. In nine games as a starter, Akot has seen an increase in production. He's averaging 4.3 points per game, 2.9 rebounds per game and is 5 for 11 from 3-point range and 16 of 37 overall from the floor. He's averaging 21.2 minutes per game as a starter, up from 16.9 as a reserve.

MCKALE CENTER DOING WHAT IT ALWAYS DOES

The 2017-18 Arizona Basketball season was yet another year of UA leading the Pac-12 Conference in attendance as Arizona averaged 14,434 fans per home game. Arizona has led the conference in average attendance for 34 consecutive seasons and did so by over 2,000 fans per game last season. Arizona ranked 16th nationally in the 2017-18 season.

School	# Of Home Games	Average Home Crowd
Arizona	16	14,434
Utah	17	11,710
Arizona State	17	10,603
UCLA	16	8,620
Oregon	19	8,348
Colorado	15	7,449
California	17	7,376
Washington	20	6,807
Oregon State	17	5,066
Stanford	18	4,169
USC	18	4,151
Washington Stat	te 16	2,886

COLEMAN WOWS IN MAUI

In three games at the Maui Invitational, senior guard Justin Coleman averaged 20.7 points per game and landed on the All-Tournament team. Coleman's 20.7 points per game at the Maui Invitational are the most by an Arizona player since Khalild Reeves averaged 27 a game in 1993. The previous five trips to Maui, no Arizona player averaged better than Nic Wise's 17.3 points per game in 2009. Coleman was extremely efficient in his time in Maui. He was 20 for 35 from the field (.571) and 14 of 24 from 3-point range (.583). He had nine assists to five turnovers and played 99 of a possible 120 minutes in three games in three days. On the season now, Coleman is averaging 13.3 points per game and is 15 of 30 from 3-point range and 11 of 13 from the free throw line.

Arizona's Leading Scorers at the Maui Invitational

2018: Justin Coleman, 20.7 **2014:** Stanley Johnson, 15.3 **2009:** Nic Wise, 17.3 2005: Hassan Adams, 15.0 2000: Michael Wright, 16.3 1997: Miles Simon, 17.0 1993: Khalid Reeves, 27.0

TOP 10 OPPONENTS

Not only did Arizona play three games in three days at the Maui Invitational, they played a pair of Top 10 teams in backto-back games against then No. 3 Gonzaga and No. 8 Auburn. Arizona hadn't played multiple Top 10 teams in their nonconference portion of the regular season schedule since 2007 when the Wildcats played No. 2 Memphis, No. 4 Kansas and No. 9 Texas A&M. Arizona hadn't played two Top 10 teams in November since 2001 when the Cats beat No. 2 Maryland and No. 5 Florida in back-to-back games at the Coaches vs. Cancer IKON Classic in New York.

MILLER HITS 250 WINS AT ARIZONA

In his 10th season at the helm of the Arizona Basketball program, head coach Sean Miller has amassed wins at an impressive rate. Miller has 252 wins at Arizona in 327 games, which ranks among the fastest in college basketball to reach 250 wins at one institution. Here is where Miller ranks among other prominent active head coaches with 250 wins at their current school.

Bill Self (Kansas)		an. 11, 2012 at Texas Tech
John Calipari (Kentucky)		2017-18 season opener
Mark Few (Gonzaga)	314 games Ja	an. 15, 2009 vs. Santa Clara
Roy Williams (North Carolina)	316 games F	eb. 25, 2012 at Virginia
Sean Miller (Arizona)	324 games N	lov. 14, 2018 vs. UTEP
Jim Boeheim (Syracuse)	331 games F	eb. 16, 1987 vs. Villanova
Dave Rose (BYU)	335 games Ja	an. 29, 2015 vs. San Francisco
Gregg Marshall (Wichita State)	339 games F	eb. 4, 2017 vs. Illinois State
Tom Izzo (Michigan State)	352 games F	eb. 4, 2006 at Northwestern
Mike Krzyewski (Duke)	355 games F	eb. 7, 1991 vs. Virginia

ARIZONA IN THE PAC-12

As of Jan. 8				
Category	Overall	Conf. Only		
Scoring offense	7th (74.0)	8th (74.0)		
Scoring defense	3rd (65.5)	2nd (68.5)		
Scoring margin	3rd (+8.1)	5th (+5.5)		
Free throw %	5th (.738)	7th (.762)		
Field goal %	9th (.453)	8th (.468)		
Field goal % defense	7th (.428)	5th (.462)		
Three-point field goal %	9th (.327)	T-7th (.333)		
Three-point field goal % defense	3rd (.303)	11th (.447)		
Rebounding offense	9th (34.7)	9th (30.0)		
Rebounding defense	6th (34.3)	5th (31.0)		
Rebounding margin Blocked shots	8th (+0.5) 11th (2.6)	7th (-1.0) T-6th (3.0)		
Assists	10th (12.3)	9th (14.0)		
Steals	10th (5.3)	10th (4.5)		
Turnover margin	1st (+3.7)	2nd (+6.5)		
Assist-to-turnover ratio	7th (1.1)	4th (1.3)		
Offensive rebounds	11th (8.7)	8th (7.5)		
Defensive rebounds	7th (26.0)	7th (22.5)		
Defensive rebound %	3rd (.740)	3rd (.776)		
Offensive rebound %	11th (.258)	9th (.234)		
Three-point field goals made	7th (7.0)	T-9th (6.0)		
Scoring	Overall	Conf. Only		
Brandon Randolph	7th (16.5)	T-14th (16.0)		
Chase Jeter	17th (13.0)	T-20th (14.0)		
Brandon Williams	30th (11.2)	T-30th (12.5)		
Rebounding	Overall	Conf. Only		
Chase Jeter	8th (7.5)	1st (10.5)		
Field Goal Percentage	Overall	Conf. Only		
Chase Jeter	2nd (.650)	12th (.611)		
Assists	0	Court Oute		
Assists Brandon Williams	Overall	Conf. Only T-8th (4.5)		
Justin Coleman	10th (3.8) 15th (3.1)	1-6(11 (4.5)		
Justin Coleman	15(11(5.1)			
Free Throw Percentage	Overall	Conf. Only		
Brandon Randolph	1st (.902)	T-1st (1.000)		
Steals	Overall	Conf. Only		
Three-Point Field Goal Percentage	Overall	Conf. Only		
Justin Coleman	13th (.391)	com. omy		
Dylan Smith		10th (.625)		
3EC Made Day Came	Overall	Conf Only		
3FG Made Per Game Dylan Smith	Overali 	Conf. Only T-12th (2.5)		
Assist To Townson Datio	0	Conf Only		
Assist-To-Turnover Ratio Brandon Williams	Overall 2nd (2.5)	Conf. Only T-4th (3.0)		
Justin Coleman	8th (1.7)	1-4(11 (3.0)		
Justin Coleman	otii (1.7)			
Blocked Shots	Overall	Conf. Only		
Chase Jeter	15th (0.8)	T-11th (1.0)		
Ira Lee		T-11th (1.0)		
Offensive Rebounds	Overall	Conf. Only		
Chase Jeter	12th (1.9)	T-5th (2.5)		
Defensive Dehour 1-	0	Corf Only		
Defensive Rebounds Chase Jeter	Overall	Conf. Only		
Chase Jetel	7th (5.5)	T-1st (8.0)		

Minutes Per Game

A Breakdown of Miller's 250 wins

Non-conference record: 116-26
Pac-12 record: 121-41

Pac-12 record: 121-41
Postseason record: 13-7

1st Win: 87-70 over Northern Arizona in McKale Center on Nov. 15, 2009

100th Win: 100-50 over Fairleigh Dickinson on Nov. 18, 2013

150th Win: 86-62 at Washington on Feb. 13, 2015 **200th Win:** 67-62 at California on Dec. 30, 2016

FOUR SIGN NATIONAL LETTERS OF INTENT WITH ARIZONA

Head Coach Sean Miller and the Wildcats put together a highly regarded recruiting class this fall, having four Top-100 national recruits sign letters of intent with Arizona. Here's a closer look at those four:

Terry Armstrong // Guard // 6-6, 185 // Scottsdale, Ariz.

- * Ranked as a top-ten shooting guard in the country by national recruiting services
- * Consensus four-star recruit
- * Ranked as a top-60 overall prospect in the 2019 class by national recruiting services

"Terry brings a toughness to our program that I think all of us love to have as coaches. He also has great size for a wing and guard. It's not that he does one thing well, it's the versatility that jumps off the page when you watch him and I think the best is yet to come." -- Miller

Josh Green // Guard // 6-6, 190 // Bradenton, Fla.

- * Consensus five-star recruit
- * Ranked as a top-20 prospect in the nation by national recruiting services
- * Ranked as the third best prospect in the state of Florida
- * Averaged 27.9 points per game as a junior with 7.7 rebounds

"He has a 6-11 wingspan, he's physically strong right now, an excellent defensive player, and is someone who has limitless potential. A lot like Terry and Christian, he is a great teammate, somebody who loves the game that we've known for a long time." – Miller

Christian Koloko // Center // 7-0, 195 // Chatsworth, Calif.

- * Three-star recruit
- * Ranked as a top-ten prospect in California by national recruiting services

Ranked as a top-20 center in the country by national recruiting services

"Christian is a player we targeted almost from Day 1 for two reasons: One, he's 7 feet tall and he's got great hands. He started playing basketball in middle school and he's an international student that comes from a great family and also is an excellent student. " – Miller

Nico Mannion // Guard // 6-3, 180 // Phoenix, Ariz.

- * Ranked as a top-ten prospect in the country by national recruiting services
- * Consensus five-star recruit
- * Ranked as the No.1 point guard in the country by national recruiting services
- "I give Nico a lot of credit because he was the first to jump on board. And true to being a great point guard, you lead from both on offense and defense but often times you lead off the court as well...He paved the way for others to join him. Obviously, him and Josh Green are very good friends because they play on the summer circuit together but Nico is somebody that walks in the door with great size and athleticism." -- Miller

THE MILLER TREE

There are currently seven Division I head coaches who served as assistants for Sean Miller at some point in their career. Of the six, two are at Power 5 programs and another in the Big East.

Here's a look at the seven coaches:

Chris Mack, Louisville: Assistant for Miller from 2004-09 at Xavier Archie Miller, Indiana: Assistant for Miller from 2009-11 at Arizona Joe Pasternack, UCSB: Assistant for Miller from 2011-17 at Arizona Lorenzo Romar, Pepperdine: Assistant for Miller from 2017-18 at Arizona

Travis Steele, Xavier: Director of Basketball Ops for Miller from 2008-09 at Xavier

Damon Stoudamire. Pacific: Assistant for Miller from 2013-15 at Arizona

James Whitford, Ball State: Assistant for Miller from 2005-13 at Xavier and Arizona

"C" IS FOR CAPTAIN

Conf. Only

Overall

Senior guard Justin Coleman and junior big man Chase Jeter were elected co-captains of the Wildcats prior to the season. And in a new wrinkle, both players will wear a "C" on their jerseys to display the honor. Jeter missed the opening exhibition game with an injury that coach Sean Miller labeled as "short-term." Coleman started and played 22 minutes, leading the team with six assists. He also added five rebounds and four points in the win. Interestingly, both players are transfers and have yet to play a regular season game for the Wildcats.

PETERS AND GAINEY JOIN STAFF

Arizona added two new assistants to Coach Sean Miller's staff this season in Danny Peters and Justin Gainey. Peters is in his second stint with Arizona. He served as a graduate manager for two seasons and the assistant director of basketball operations for two. He was a four-year letterwinner at Ohio State, where he played for head coach Thad Matta. After his time at Arizona, Peters joined former Miller assistant James Whitford at Ball State as an assistant, where he helped the Cardinals earn their first postseason bid in 14 years. Gainey played at NC State, where Miller was an assistant at the time. He played for the Wolf Pack from 1996 to 2000. Gainey then spent time at NC State as an administrative coordinator and director of basketball operations. He joined the Elon University staff in 2009, before moving on to Appalachian State from 2010 to 2014. He also spent time at Marquette, before spending last season at Santa Clara as an assistant.

ARIZONA: A FREQUENT HOME FOR MCDONALD'S ALL-AMERICANS

A pair of McDonald's All-Americans joined Arizona as part of the 2017 recruiting class. Deandre Ayton, an incoming freshman and top recruit nationally for the class, is joined by Duke transfer Chase Jeter. Jeter was a McDonald's All-American as part of the 2015 recruiting class. Ayton and Jeter give UA 24 McDonald's All-Americans in program history. After landing 15 All-Americans from 1984 to 2007, Arizona has inked nine since 2012.

The list of McDonald's All-Americans to play at Arizona is as follows (alphabetical order): Hassan Adams (2002), Brandon Ashley (2012), Deandre Ayton (2017), Jerryd Bayless (2007), Mike Bibby (1996), Chase Budinger (2006), Ben Davis (1991), Sean Elliott (1985), Jason Gardner (1999), Aaron Gordon (2013), Rondae Hollis-Jefferson (2013), Richard Jefferson (1998), Grant Jerrett (2012), Chase Jeter (2015), Stanley Johnson (2014), Jawann McClellan (2004), Craig McMillan (1984), Chris Mills (1988), Khalid Reeves (1990), Mustafa Shakur (2003), Kobi Simmons (2016), Allonzo Trier (2015), Brian Williams (1987) and Loren Woods (1996).

TRACKING THE WILDCATS

TRACKING THE WILD	<u>CAT</u>	<u>S</u>
Category	18-19	Miller Era
Overall	11-4	258-78
In the Pac-12	2-0	123-41
In non-conference games	9-4	107-24
In postseason games At McKale Center	0-0 9-1	28-13 147-15
On the road	9-1 1-1	63-36
At a neutral site	1-2	48-25
Leads at halftime	9-2	207-27
Trails at halftime	1-2	45-49
Tied at halftime	1-0	6-3
In overtime	1-0	13-8
Shoots .500 or better	3-0	105-7
Shoots less than .500	8-4	150-71
Leads in FG %	7-0	198-18
Trails in FG %	4-4	59-60
Same FG % Leads in three-point FG %	0-0 4-2	0-0 179-28
Trails in three-point FG %	6-3	75-52
Same three-point FG %	0-0	3-0
Makes 10 or more three-point FG	1-1	41-6
Leads in FT made	9-1	196-29
Trails in FT made	2-3	50-47
Tied in FT made	0-0	12-2
Leads in FT attempts	9-1	195-28
Trails in FT attempts	2-3	62-44
Tied in FT attempts	0-0	9-7
Leads in rebounds Trails in rebounds	8-0 2-4	203-38 46-35
Tied in rebounds	1-0	9-4
Fewer turnovers than opponent	7-2	145-25
More turnovers than opponent	3-2	92-49
Same amount of turnovers as opponent	1-0	21-4
Leads in bench points	7-2	161-28
Trails in bench points	3-2	90-48
Tied in bench points	1-0	7-2
Has a player score 20 or more points	5-1	120-34
Has a player score 30 or more points	0-0 9-3	12-0 186-47
No Arizona player fouls out One Arizona player fouls out	9-3 2-1	66-20
Two or more Arizona players foul out	0-0	3-9
Plays a ranked opponent	0-2	22-20
Plays in a non-conference multi-game even	t 1-2	25-11
In day games	4-1	72-24
In night games	7-3	186-53
In November	5-2	51-12
In December	4-2	58-12
In January	2-0	59-16
In February	0-0	46-21
In March In April	0-0 0-0	45-17 0-0
On Sunday	2-1	33-7
On Monday	1-0	11-2
On Tuesday	0-1	18-2
On Wednesday	3-1	31-10
On Thursday	3-0	76-19
On Friday	0-0	22-8
On Saturday	2-1	67-30
Final margin is five points or less	4-1	54-36
Final margin is 6-10 points	1-1	52-23
Final margin is 11-20 points Final margin is 21 points or more	2-2 4-0	79-12 73-7
Scores 59 points or less	0-2	6-18
Scores 60-69 points	2-0	57-27
Scores 70-79 points	4-1	90-25
Scores 80-89 points	3-0	62-4
Scores 90-99 points	1-0	32-1
Scores 100 points or more	1-0	9-1

STATISTICAL COMPARISON

Arizona	Category	Stanford
74.0	Points per Game	72.5
65.9	Opponent Points per Game	73.7
.453	Field Goal PercentageField Goal Percentage	439
.427	Opponent Field Goal Percentage	439
.327	Three-Point Field Goal Percentage	335
.303	Opponent Three-Point Field Goal Percentage	295
7.0	Three-Point Field Goals per Game	7.6
	Opponent Three-Point Field Goals per Game	
.738	Free Throw Percentage	669
+0.4	Rebound Margin	1.5
2.6	Blocks per Game	4.6
5.3	Steals per Game	6.2
12.4	Assists per Game	12.8
11.7	Turnovers per Game	15.4

PREVIOUS GAMES VS. STANFORD

Date	Location	Result	UA High Scorer
1/29/14	Stanford, Calif.	W, 60-57	Nick Johnson, 16
3/2/14	Tucson, Ariz.	W, 79-66	Aaron Gordon, 19
1/22/15	Stanford, Calif.	W, 89-82	Stanley Johnson, 19
3/7/15	Tucson, Ariz.	W, 91-69	Brandon Ashley, 15
1/21/16	Stanford, Calif.	W, 71-57	Gabe York, 19
3/5/16	Tucson, Ariz.	W, 94-62	Gabe York, 32
1/1/17	Stanford, Calif.	W, 91-52	Rawle Alkins, 19
2/7/17	Tucson, Ariz.	W, 74-67	Allonzo Trier, 22
1/20/18	Stanford, Calif.	W, 73-71	Allonzo Trier, 21
3/1/18	Tucson, Ariz.	W, 75-67	Dusan Ristic, 21

ARIZONA 2018-19 RECORD BY STARTING LINEUP

Luther, Jeter, Randolph, Williams, Coleman	4-2 (.667)
Akot, Jeter, Randolph, Williams, Coleman	5-2 (.714)
Akot, Jeter, Randolph, Smith, Coleman	1-0 (1.000)
Akot, Jeter, Randolph, Smith, Williams	1-0 (1.000)

2018-19 SPECIALTY STATS COMPARISON

Opponent	Paint	Off TO	2nd Chance	Fast Break	Bench
Houston Baptist	42/33	13/4	10/19	18/7	27/30
Cal Poly	38/20	21/5	9/7	15/0	27/18
UTEP	40/20	15/2	8/13	15/7	12/16
Iowa State	26/40	16/11	8/9	16/20	6/0
Gonzaga	26/42	9/18	2/16	14/21	9/8
Auburn	16/32	8/24	6/9	9/14	4/33
Georgia Southern	52/42	20/7	13/4	18/19	47/33
at UConn	42/34	16/18	2/9	16/13	24/24
Utah Valley	28/32	16/24	10/11	14/11	23/12
at Alabama	30/36	13/17	16/18	4/8	6/29
Baylor	18/32	11/2	2/19	11/9	10/13
Montana	42/16	15/8	5/4	9/0	17/9
UC Davis	28/28	4/3	7/7	3/6	21/4
Colorado	38/18	14/9	11/13	7/11	18/12
Utah	36/34	18/18	7/4	14/5	27/33

SINGLE GAME HIGHS

Arizona

Points: 28 - Justin Coleman vs. Gonzaga (11-20-18) FG Made: 9 (of 15) - Chase Jeter vs. UC Davis (12-19-18) FG Att: 20 (made 7) - Brandon Randolph at Alabama (12-9-18)

FG %: .778 (7-9) - Chase Jeter vs. UTEP (11-14-18)

3FG Made: 6 - Justin Coleman vs. Gonzaga (11-20-18)

3FG Att: 9 (made 6) - Justin Coleman vs. Gonzaga (11-20-18)

3FG %: 1.000 (3-3) - Dylan Smith vs. Utah (1-5-19)

FT Made: 10 (of 12) - Chase Jeter vs. Georgia Southern (11-29-18) **FT Att:** 12 (made 10) - Chase Jeter vs. Georgia Southern (11-29-18)

FT %: 1.000 (9-9) - Brandon Randolph at UConn (12-2-18)

Rebounds: 13 - Chase Jeter vs. Utah (1-5-19) Assists: 8 - Brandon Williams vs. Cal Poly (11-11-18) Steals: 4 - Brandon Williams vs. Cal Poly (11-11-18) Blocks: 2 - Chase Jeter 5x, last time vs. Colorado (1-3-19)

Opponents

3

4

Career

4

1

Points: 26 - Sedrick Barefield, Utah (1-5-19)

FG Made: 10 (of 16) - Rui Hachimura, Gonzaga (11-20-18)
FG Att: 19 (made 8) - Marial Shayok, Iowa State (11-19-18)
FG %: .889 (8-9) - Brandon Clarke, Gonzaga (11-20-18)
3FG Made: 4 (of 5) - Donnie Tillman, Utah (1-5-19)
3FG Att: 13 (made 3) - Zach Norvell Jr., Gonzaga (11-20-18)
3FG %: 1.000 (3-3) - Damion Squire, UC Davis (12-22-18)
FT Made: 7 (of 7) - Jake Toolson, Utah Valley (12-6-18)
FT Att: 9 (made 6) - Tookie Brown, Georgia Southern (11-29-18)

FT %: 1.000 (7-7) - Jake Toolson, Utah Valley (12-6-18)

Justin Coleman

Rebounds: 17- Mark Vital, Baylor (12-15-18) Assists: 9 - Josh Perkins, Gonzaga (11-20-18) Steals: 4 - Nick Weiler-Babb, Iowa State (11-19-18) Blocks: 4- Brandon Clarke, Gonzaga (11-20-18)

Total

BY THE NUMBERS

TIMES I	ED ARIZONA	IN SCORING	(incl. ties)

Player	18-19	Career
Dylan Smith	0	1
Brandon Randolph	7	8
Ryan Luther	1	1
Brandon Williams	2	2
Justin Coleman	2	2
Chase Jeter	5	5
Chase Jeter	J	5

TIMES LED ARIZONA IN REBOUNDS (incl. ties)

Player	18-19	Career
Chase Jeter	9	9
Ira Lee	4	4
Brandon Randolph	2	2
Ryan Luther	2	2
Brandon Williams	1	1
Emmanuel Akot	1	1

TIMES LED ARIZONA IN ASSISTS (incl. ties)

Player	18-19	Career
Dylan Smith	0	1
Alex Barcello	0	1
Brandon Williams	10	10
Justin Coleman	4	4
Chase Jeter	1	1

TIMES LED ARIZONA IN STEALS (incl. ties)

Player	18-19	Career
Brandon Randolph	4	7
Dylan Smith	0	2
Emmanuel Akot	3	5
Ira Lee	1	2
Alex Barcello	1	2
Justin Coleman	4	4
Ryan Luther	4	4
Brandon Williams	4	4
Chase Jeter	4	4

TIMES LED ARIZONA IN BLOCKS (incl. ties)

Player	18-19	Career
Ira Lee	4	9
Dylan Smith	3	5
Brandon Randolph	5	7
Chase Jeter	7	7
Brandon Williams	2	2
Ryan Luther	1	1
Emmanuel Akot	2	2

DOUBLE-FIGURE SCORING GAMES

Player	18-19	Career
Dylan Smith	5	9
Brandon Randolph	15	19
Ira Lee	0	2
Alex Barcello	1	2
Chase Jeter	11	11
Brandon Williams	9	9

SCORING MARGIN TRACKER

Total	1	2	3	4	5	6	7	8	9	10	11-15	16-20	21+
Win	0	1	1	1	1	0	0	1	0	0	1	1	4
Loss	0	0	1	0	0	0	0	0	1	0	0	2	0

DOUBLE-FIGURE REBOUNDING GAMES

DOODLE TIGOTIE REDOONDING GAMES						
Player	18-19	Caree				
Chase Jeter	4	4				
DOUBLE-DOUBLES						

3

18-19

Player

20-POINT GAMES

Chase Jeter

Rvan Luther

Justin Coleman

20-FOINT GAMES		
Player	18-19	Career
Brandon Randolph	4	4
Chase Jeter	2	2
Brandon Williams	1	1

Justin Coleman 30-POINT GAMES

Plaver 18-19 Care		18-19	Career
-------------------	--	-------	--------

ARIZONA'S FIRST SUB

Player	18-19	Caree
Dylan Smith	8	29
Emmanuel Akot	4	20
Ira Lee	6	20
Brandon Randolph	0	9
Alex Barcello	6	12
Ryan Luther	8	8
Brandon Williams	1	1
Justin Coleman	1	1

OPENING TIPS

Player	Taken	Won
Chase Jeter	15	1

DUNKS IN ARIZONA GAMES

Player	18-19	Career
Ira Lee	6	9
Brandon Randolph	2	6
Chase Jeter	14	14
Ryan Luther	2	2
Brandon Williams	1	1
Emmanuel Akot	1	1
Devonaire Doutrive	1	1
Total	27	_

CHARGES TAKEN IN ARIZONA GAMES

Player	18-19	Caree
Dylan Smith	5	10
Alex Barcello	3	5
Brandon Randolph	2	4
Emmanuel Akot	2	3
Chase Jeter	19	19
Jake DesJardins	1	1
Brandon Williams	3	3
0 10 11 15	16 20 21.	

3-POINT PLAYS IN ARIZONA GAMES

Player	Attempted	Successful
Chase Jeter	8	6
Ryan Luther	2	1
Justin Coleman	1	0
Brandon Randolph	5	3
Ira Lee	2	1
Brandon Williams	1	1
Total	19	12

2

35

2

*Career is Arizona career marks only

ARIZONA WINS VS. LOSSES

ARIZONA WINS	<u>vs.</u>	TO22F2
Category	Wins	Losses
Points per game	77.9	63.2
Opponent points per game	62.8	74.5
Field goal percentage	.470	.403
Opponent field goal percentage	.404	.493
3FG percentage	.317	.350
Opponent 3FG percentage	.295	.323
Free throw percentage	.738	.741
Rebounds per game	37.1	28.3
Rebound margin	+4.5	-11.0
Assists per game	13.5	9.3
Turnovers per game	10.8	14.0
Turnover margin	+4.5	+1.5
Steals per game	5.3	5.3
Blocks per game	2.9	1.8

Had 5+ Steals:

Had 5+ Blocks:

Made 10+ Free Throws:

THE EAST HIME	<u>. •••</u>		
	<u>ARIZONA</u>	<u>v</u>	ERSUS ARIZ
As A Team:		As A Team:	
Scored 100 Points:	100 vs. Georgia Southern (11-29-18)	Scored 100 Points:	103 (4OT) - USC
Scored 90 Points:	90 vs. Houston Baptist (11-7-18)	Scored 90 Points:	91 - Gonzaga (1
Scored 80 Points: Scored Less Than 50 Points:	84 vs. Utah (1-5-19) 49 vs. Baylor (12-15-18)	Scored 80 Points:	81 - Utah (1-5-1
Scored Less Than 40 Points:	39 at UTEP (2-6-65)	Scored Less Than 50 Points:	42- Montana (1)
Won By 50 Points:	W, 92-37 vs. Northern Arizona (12-16-15)	Scored Less Than 40 Points:	37 - Northern A
Won By 40 Points:	W, 93-50 vs. Northern Arizona (11-28-12)	Shot 65% Or Better:	65.2% (30-46) -
Won By 30 Points:	W, 100-70 vs. Georgia Southern (11-29-18)	Shot 60% Or Better:	61.1% (33-54) -
Lost By 20 Points:	L, 68-89 vs. Buffalo (3-15-18)	Shot 55% Or Better:	56.6% (30-53) -
Lost By 30 Points:	L, 69-99 vs. BYU (12-28-09)	Shot 50% Or Better:	51.0% (26-51) -
Shot 65% Or Better: Shot 60% Or Better:	65.2% (30-46) vs. Santa Clara (11-25-08) 61.9% (39-63) at Washington State	Shot Less Than 35%:	33.3% (16-48) -
Shot Less Than 35%:	33.3% (17-51) at Utah (2-27-15)	Shot Less Than 30%:	26.9% (14-52) -
Shot Less Than 30%:	29.8% (14-47) vs. Arizona State (1-21-09)	Shot Less Than 25%:	21.8% (12-55) -
Shot 70% 3FG Or Better:	71.4% (10-14) at Stanford 1-1-17	Shot 60% 3FG Or Better:	64.0% (16-25) -
Shot 60% 3FG Or Better:	62.5% (10-16) vs. Utah (1-27-18)	Shot 50% 3FG Or Better:	52.4% (11-21) -
Shot Less Than 30% 3FG:	28.6% (8-28) vs. Iowa State (11-19-18)	Shot Less Than 20% 3FG:	16.7% (3-18) - G
Shot Less Than 20% 3FG: Shot Less Than 15% 3FG:	16.7% (2-12) vs. Montana (12-19-18) 11.1% (2-18) vs. Buffalo (3-15-18)	Shot Less Than 10% 3FG:	7.7% (1-13) - Ca
Made 10 Three-Pointers	12 (of 22) - Utah Valley (12-6-18)	Made 15 Three-Pointers:	15 (of 30) - Buffa
Shot 90% On Free Throws:	95.7% (22-23) vs. Colorado (1-25-18)	Made 10 Three-Pointers:	11 (of 21) - Utah
Shot 85% On Free Throws:	87.5% (14-16) vs. Utah Valley (12-6-18)	Shot 90% On Free Throws:	90.0% (9-10) - N
Shot Less Than 50% On FTs:	33.3% (2-6) vs. Baylor (12-15-18)	Shot 85% On Free Throws:	85.7% (12-14) -
Had 50 Rebounds:	50 vs. Houston Baptist (11-7-18)	Shot Less Than 50% On FT's:	40.7% (11-27) -
Had 20 Offensive Rebounds: Had 20 Assists:	27 vs. Oregon (3-11-16)	Had 50 Rebounds:	51 - Baylor (12-1
Had 20 Assists: Had 20 Turnovers:	22 vs. Georgia Southern (11-29-18) 20 at Arizona State (2-15-18)	Had 20 Offensive Rebounds:	20 - SMU (11-23
Had Less Than 10 Turnovers:		Had 25 Assists:	26 - Oregon (2-4
Had 10 Steals:	11 vs. Colorado (3-8-18)	Had 20 Assists: Had 20 Turnovers:	22 - Gonzaga (1 20 - Baylor (12-1
Had 10 Blocks:	10 vs. Texas A&M (12-17-16)	Had Less Than 10 Turnovers:	8 - Stanford (3-1
Had Pair of 20-Point Scorers:		Had 10 Steals:	11 - USC (3-10-1
Had & Daubla Dinit Converse	Chase Jeter (21) vs. Utah (1-5-19)	Had 10 Blocks:	11 - Osc (5-10-1
Had 6 Double-Digit Scorers: Had 5 Double-Digit Scorers:	vs. Long Beach State (11-29-17) vs. Georgia Southern (11-29-18)	Had 30-Point & 20-Point Scorers:	
Had No Double-Digit Scorers:		riad 50 1 oille & 20 1 oille 5corers.	Oregon (2-24-1)
Had Two 10+ Rebounders:	vs. UCLA (3-9-18)	Had Pair of 20-Point Scorers:	Sedrick Barefiel
	Deandre Ayton (14) & Dusan Ristic (10)		Utah (1-5-19)
	at Washington State (2-3-16)	Had 6 Double-Digit Scorers:	Kansas (11-27-1
	Anderson (12), Kaleb Tarczewski (10) & Mark Tollefsen (10)	Had 5 Double-Digit Scorers:	Oregon (2-24-1
Scored 50 Points In 1st Half: Scored 50 Points In 2nd Half:	53 at Washington State 51 vs. Litab Valloy (12-6-18)	Had 1 Double-Digit Scorer:	Cal Poly - (11-11
Scored 20 Or Fewer In 1st Half:		Had No Double-Digit Scorers:	Missouri (12-13-
Scored 20 Or Fewer In 2nd Half:	19 at UCLA (2-21-11)	Had Two 10+ Rebounders:	Michael Humph
	(0-8) at Stanford (1-4-09)		Stanford (1-20-1
Erased a 10+ point deficit:	12 vs. Utah Valley (12-6-18)	Scored 50+ Points In 1st Half:	50 - Purdue (11-
	W, 84-81 vs. Utah (1-5-19)	Scored 50+ Points In 2nd Half:	50 - Utah (1-4-1
Lost an OT Game: Won a 2OT Game:	L, 93-98 at Oregon (2-24-18) W, 86-84 vs. USC (3-6-10)	Scored 20 Or Less In 1st Half:	20 - Baylor (12-1
	L, 66-69 at Arizona State (2-14-14)	Scored 20 Or Less In 2nd Half:	19 - California (3
Won a 3OT Game:	W, 107-105 at California (2-5-11)	Did Not Score in OT period:	UCLA (3-9-18)
Lost a 3OT Game:	L, 73-77 vs. Colorado (12-20-65)	Failed To Make a 3FG:	(0-7) UCLA (1-18
Won a 4OT Game:	Never		
Lost a 40T Game:	L, 101-103 at USC (1-9-16)	As An Individual:	
Defeated a Ranked Team: Lost To a Ranked Team:	W, 84-68 vs. No. 3/4 Arizona State (12-30-17)	Had a Triple-Double:	Jason Kidd - Cal
Ranked AP No. 1:	L, 73-57 vs. No. 8/9 Auburn (11-21-18) Jan. 27, 2014		17 pts, 11 rebs,
Ranked in AP Top 5:	2nd (11-23-17)	Had a Dbl-Dbl (Pts/Reb):	Zach Norvell Jr.
Ranked in AP Top 10:	9th (1-29-18)	11- 4- Db1 Db1/Dt-(0t):	20 pts, 10 rebs
Ranked in AP 11-25:	13th (3-12-18)	Had a Dbl-Dbl (Pts/Asst):	Malachi Flynn -
A - A - Lo distilació		Had 20 Doints 9 10 Dohaunder	11 pts, 11 assts
As An Individual: Had a Triple-Double:	Andre Iguodala (14 pts, 11 rebs, 10 assts)	Had 30+ Points & 10+ Rebounds:	33 pts, 10 rebs
riad a rripie-bouble.	vs. UCLA (2-14-04)	Had 20+ Points & 15+ Rebounds:	
Had a DblDbl. (Pts/Reb):	Chase Jeter (21 pts, 13 rebs)	riad 20+ Foliits & 15+ Rebouilds.	20 pts, 15 rebs
•	vs. Utah (1-5-19)	Had 20+ Points & 10+ Rebounds:	
Had a DblDbl. (Pts/Asst):	Parker Jackson-Cartwright (15 pts & 11 assts)	riad 20+1 ollits & 10+ neboulids.	20 pts, 10 rebs
	vs. Northern Colorado (11-21-16)	Two Double-Doubles: Reid Travis (
Scored 20+ Pts w/ 10+ Rebs:	Chase Jeter (21 pts, 13 rebs) vs. Utah (1-5-19)	Two Double Doubles: Held Havis (.	Stanford (1-20-1
Scored 30+ Pts w/ 10+ Rebs:	Deandre Ayton (32 pts, 18 rebs)	Scored 30+ Points in Back-to-Bac	
Scored SOFT to W/ TOF Nebs.	vs. USC (3-10-18)		e, BYU - 49 point
Scored 20+ Pts w/ 20+ Rebs:	Deandre Ayton (26 pts, 20 rebs)	Scored 40 Points:	Jared Brownride
	vs. California (3-5-18)	Scored 30 Points:	Collin Sexton (3
Two Doubles-Doubles:	Deandre Ayton (25 pts, 16 rebs) & Dusan Ristic (12 pts, 10 rebs)	Scored 30 Points (P12 Only):	Elijah Brown (30
Conved 20 Delector	at Arizona State (2-15-18)	Scored 20 Points:	Sedrick Barefiel
Scored 30 Points: Scored 30 Points (P12 Only):	Allonzo Trier (32) vs. USC (3-10-18) Gabe York (32) vs. Stanford (3-5-16)	Scored 20 Points (P12 Only):	Sedrick Barefiel
Scored 20 Points:	Chase Jeter (21) vs. UC Davis (12-19-18)	Had 20+ Rebounds:	Curtis Borchard
Scored 20 Points (P12 Only):	Deandre Ayton (26) vs. California (3-5-18)	Had 15-19 Rebounds:	Thomas Welsh (
Had 20+ Rebounds:	Deandre Ayton (20) vs. California (3-5-18)	Had 7+ Offensive Rebounds:	Mark Vital (9) - E
	Deandre Ayton (18) vs. USC (3-10-18)	Had 10+ Assists:	Malachi Flynn (1
	Deandre Ayton (8) vs. USC (3-10-18)	Had 5+ Steals:	Brandon Taylor
Had 10+ Assists: Had 5+ Steals:	Parker Jackson-Cartwright (11) vs. Northern Colorado (11-21-16) Kadeem Allen (5) vs. Texas A&M (12-17-16)	Had 5+ Blocks:	Matt Haarms (5)

Kadeem Allen (5) vs. Texas A&M (12-17-16)

Chase Jeter (10) vs. Georgia Southern (11-29-18)

Deandre Ayton (6) at Stanford (1-20-18)

SC (1-9-16) (11-20-18) -19) (12-19-18) Arizona (12-16-15) - Oregon (2-4-17) - USC (2-27-13) - Utah (1-5-19) - UC Davis (12-22-18) - UTEP (11-14-18) - Montana (12-18-19) - Northern Arizona (12-16-15) - Oregon (2-4-17) - Utah (1-5-19) Georgia Southern (11-29-18) California (1-17-18) ffalo (3-15-18) ah (1-5-19) Montana (12-19-18) - Colorado (1-3-19) - Houston Baptist (11-7-18) 2-15-18) 23-17) 2-4-17) (11-20-18) . 2-15-18) 3-1-18))-18) 3-11-16) 30) & Mikyle McIntosh (20) eld (26) and Donnie Tillman (21) -10) -18) . 11-18) 3-15) ohrey (12) & Reid Travis (10))-18) 1-24-17) -18) 2-15-18) (3-5-18) 18-97) California (1-13-94) s, 11 assts lr. - Gonzaga (11-20-18) - Washington State (1-31-18) oy - UNLV (12-2-17) e - North Dakota (3-16-17) lr. - Gonzaga (11-20-18) Michael Humphrey (13 pts, 12 rebs))-18) A: nts (12-28-09) & 31 points (12-11-10) dge (44) - Santa Clara (11-26-15) (30) - Alabama (12-9-17) 30) - Oregon (2-24-18) eld (26) - Utah (1-5-19) eld (26) - Utah (1-5-19) rdt (21) - Stanford (2-2-02) (17) - UCLA (3-9-18) Baylor (12-15-18) (11) - Washington State (1-31-18) Brandon Taylor (5) - Utah (2-27-16) Had 5+ Blocks: Matt Haarms (5) - Purdue (11-24-17) Made 10+ Free Throws: Allerick Freeman (10) - NC State (11-22-17) Made 15+ Free Throws: Elijah Brown (15) -Oregon (2-24-18)

Official Basketball Box Score -- Game Totals -- Final Statistics Utah vs Arizona 01/05/19 12:00 pm at

Utah 81 ● 7-7

		Total	3-Ptr		Rel	boun	ıds							
##	Player	FG-FGA	FG-FGA	FT-FTA	Off	Def	Tot	PF	TP	Α	TO	Blk	Stl	Min
20	Timmy Allen f	4-5	0-0	3-4	0	2	2	4	11	3	4	0	2	42
21	Riley Battin f	0-3	0-2	0-0	0	3	3	0	0	1	0	0	0	13
34	Jayce Johnson f	3-6	0-0	2-3	0	7	7	5	8	1	2	1	0	29
02	Sedrick Barefield g	10-17	5-9	1-2	0	1	1	5	26	4	3	0	3	33
05	Parker Van Dyke g	1-3	1-2	0-0	0	2	2	2	3	0	2	0	0	20
01	Charles Jones	1-2	0-0	0-0	0	1	1	3	2	0	1	0	0	24
03	Donnie Tillman	7-10	3-5	4-5	0	3	3	3	21	4	2	0	1	35
11	Both Gach	2-3	2-3	0-0	0	0	0	0	6	1	0	0	0	13
13	Novak Topalovic	2-4	0-0	0-0	2	2	4	0	4	0	3	0	0	16
	Team				1	2	3				1			
	Totals	30-53	11-21	10-14	3	23	26	22	81	14	18	1	6	225

2nd half: 13-23 56.5% 42.9% FG % 1st Half: 14-23 60.9% OT: 3-7 Game: 30-53 56.6% Deadball 4-8 50.0% Game: 11-21 52.4% 3FG % 1st Half: 6-11 54.5% 2nd half: OT: 1-2 50.0% Rebounds 66.7% 75.0% FT % 1st Half: 2-3 66.7% 2nd half: 6-8 OT: 2-3 Game: 10-14 71.4%

Arizona 84 • 11-4

			Total	3-Ptr		Reb	oun	ıds		_				_	
##	Player		FG-FGA	FG-FGA	FT-FTA	Off	Def	Tot	PF	TP	Α	TO	Blk	Stl	Min
04	Chase Jeter	С	8-12	0-0	5-7	4	9	13	3	21	4	2	0	0	39
02	Brandon Williams	g	2-3	1-1	6-8	0	1	1	0	11	3	1	1	1	28
05	Brandon Randolph	g	7-19	1-9	6-6	0	2	2	3	21	1	1	0	1	39
12	Justin Coleman	g	1-8	0-3	2-3	0	3	3	2	4	3	3	0	1	33
24	Emmanuel Akot	g	0-1	0-0	0-0	1	1	2	1	0	1	0	1	0	20
01	Devonaire Doutrive		1-1	0-0	0-0	1	0	1	0	2	0	0	0	0	6
03	Dylan Smith		4-4	3-3	0-0	0	4	4	3	11	3	2	0	0	29
10	Ryan Luther		2-2	2-2	2-4	1	1	2	3	8	0	2	0	1	18
11	Ira Lee		2-3	0-0	2-2	0	0	0	0	6	0	0	1	1	13
	Team					0	2	2							
	Totals		27-53	7-18	23-30	7	23	30	15	84	15	11	3	5	225

55.6% FG % 1st Half: 15-27 2nd half: 10-22 45.5% OT: 2-4 50.0% Game: 27-53 50.9% Deadball 3FG % 1st Half: 2-7 28.6% 2nd half: 5-10 50.0% OT: 0.0% Game: 7-18 38.9% Rebounds 0-1 72.7% 3 FT % 1st Half: 100.0 2nd half: 11-15 73.3% OT: 8-11 4-4 Game: 23-30 76.7%

Officials: Bo Boroski, Mike Scyphers, Gregory Nixon

Technical fouls: Utah-None. Arizona-None.

Attendance: 13764

2018-19 Men's Basketball. Round: 0. Arizona vs Utah. Played at .

Score by periods	1st	2nd	ОТ	Total		In	Off	2nd	Fast	
Utah	36	36	9	81	Points	Paint	T/O	Chance	Break	Bench
Arizona	36	36	12	84	UTAH ARIZ	34 36	20 18	4 7	5 14	33 27

Last FG - UTAH OT-01:12, ARIZ OT-00:54. Largest lead - UTAH by 10 1st-13:19, ARIZ by 6 2nd-12:44. UTAH led for 21:39. ARIZ led for 13:35. Game was tied for 09:46. Score tied - 15 times. Lead changed - 12 times.

Official Basketball Box Score -- Game Totals -- Final Statistics STANFORD vs Arizona 03/01/18 8:00 p.m. at Olson Court, McKale Center

STANFORD 67 • 16-14 (10-7 P12)

			Total	3-Ptr		_. Rel	ooun	ıds ˌ							
##	Player	F	FG-FGA	FG-FGA	FT-FTA	Off	Def	Tot	PF	TP	Α	TO	Blk	Stl	Min
00	Okpala, KZ	:	2-5	0-1	4-4	0	2	2	4	8	3	1	0	1	22
22	Travis, Reid	:	8-18	1-1	6-8	4	6	10	4	23	1	1	0	1	35
10	Humphrey, Michael	:	3-10	0-2	0-0	1	2	3	4	6	0	0	0	1	24
01	Davis, Daejon	,	4-7	1-2	1-2	1	2	3	3	10	5	5	0	3	38
11	Pickens, Dorian	,	3-10	2-6	3-4	0	4	4	1	11	1	0	0	1	39
02	Cartwright, Robert		0-2	0-0	0-0	0	0	0	1	0	2	0	0	0	6
04	White, Isaac		0-0	0-0	0-0	0	0	0	0	0	0	0	0	0	3
13	Da Silva, Oscar		2-5	1-2	0-0	2	1	3	1	5	0	0	0	0	19
20	Sharma, Josh		2-2	0-0	0-0	1	0	1	2	4	0	0	0	0	14
	Team					1	2	3				1			
	Totals		24-59	5-14	14-18	10	19	29	20	67	12	8	0	7	200

FG % 1st Half: 12-25 48.0% 2nd half: 12-34 35.3% Game: 24-59 40.7% Deadball 3FG % 1st Half: 1-5 20.0% 2nd half: 4-9 44.4% Game: 5-14 35.7% Rebounds FT % 1st Half: 3-6 50.0% 2nd half: 11-12 91.7% Game: 14-18 77.8%

Arizona 75 • 23-7 (13-4 P12)

	_		Total	3-Ptr		Reb	ooun	ds							
##	Player		FG-FGA	FG-FGA	FT-FTA	Off	Def	Tot	PF	TP	Α	ТО	Blk	Stl	Min
13	Ayton, Deandre	f	4-6	0-0	4-8	5	5	10	3	12	4	3	2	0	31
14	Ristic, Dusan	С	10-15	0-1	1-3	0	5	5	1	21	0	2	0	0	29
00	Jackson-Cartwright,P	g	2-5	1-2	0-0	0	2	2	1	5	3	4	0	1	33
01	Alkins, Rawle	g	2-8	0-1	1-1	2	7	9	4	5	4	3	0	0	26
35	Trier, Allonzo	g	4-10	1-5	9-10	0	2	2	0	18	4	2	0	0	35
03	Smith, Dylan		2-4	1-3	0-0	2	1	3	0	5	0	0	1	0	12
23	Barcello, Alex		0-0	0-0	0-0	0	0	0	0	0	0	0	0	0	2
24	Akot, Emmanuel		2-3	1-1	0-0	1	1	2	0	5	1	1	0	0	11
25	Pinder, Keanu		2-2	0-0	0-1	0	2	2	4	4	1	0	3	0	21
	Team					1	2	3							
	Totals		28-53	4-13	15-23	11	27	38	13	75	17	15	6	1	200

FG % 1st Half: 16-29 55.2% 2nd half: 12-24 50.0% Game: 28-53 52.8% Deadball 3FG % 1st Half: 2-7 28.6% 2nd half: 2-6 33.3% Game: 4-13 30.8% Rebounds FT % 1st Half: 3-4 75.0% 2nd half: 12-19 63.2% Game: 15-23 65.2%

Officials: Randy McCall, Verne Harris, Casey McClellen Technical fouls: STANFORD-None, Arizona-None.

Attendance: 14644

TV: FS1

re by periods	1st	2nd	Total		In	Off	2nd	Fa
NFORD	28	39	67	Points	Paint	T/O	Chance	Brea
a	27	38	75	STAN	28	18	8	4
	37	30	/5	ARIZ	28	6	12	0

Last FG - STAN 2nd-00:12, ARIZ 2nd-05:31. Largest lead - STAN by 1 1st-10:00, ARIZ by 12 1st-02:02. STAN led for 02:13. ARIZ led for 36:40. Game was tied for 01:07. Score tied - 3 times. Lead changed - 2 times.

SEASON STATS

RECORD:	OVERALL	HOME	AWAY	NEUTRAL
ALL GAMES	11-4	9-1	1-1	1-2
CONFERENCE	2-0	2-0	0-0	0-0
NON-CONFERENCE	9-4	7-1	1-1	1-2

					Total		3-Poir	nt	F-Thro	W		Rebou	ınds									
##	Player	gp-gs	min	avg	fg-fga	fg%	3fg-fga	3fg%	ft-fta	ft%	off	def	tot	avg	pf	dq	а	to	blk	stl	pts	avg
05	Brandon Randolph	15-15	447	29.8	85-189	.450	23-73	.315	55-61	.902	7	40	47	3.1	36	0	13	24	7	14	248	16.5
04	Chase Jeter	15-15	400	26.7	78-120	.650	0-0	.000	39-62	.629	29	83	112	7.5	46	2	9	20	12	10	195	13.0
02	Brandon Williams	15-14	443	29.5	52-148	.351	19-72	.264	45-59	.763	5	38	43	2.9	27	0	59	23	2	13	168	11.2
12	Justin Coleman	15-14	413	27.5	44-101	.436	18-46	.391	29-35	.829	1	28	29	1.9	33	0	46	27	0	13	135	9.0
10	Ryan Luther	15-6	320	21.3	32-69	.464	15-36	.417	8-12	.667	24	39	63	4.2	34	0	12	15	3	14	87	5.8
03	Dylan Smith	15-2	326	21.7	26-80	.325	18-53	.340	14-23	.609	10	52	62	4.1	31	0	14	24	6	5	84	5.6
11	Ira Lee	14-0	195	13.9	24-43	.558	0-2	.000	17-21	.810	13	37	50	3.6	26	1	7	20	7	3	65	4.6
24	Emmanuel Akot	15-9	292	19.5	22-57	.386	6-20	.300	6-14	.429	9	33	42	2.8	17	0	14	12	2	3	56	3.7
01	Devonaire Doutrive	9-0	63	7.0	13-20	.650	1-3	.333	2-4	.500	7	6	13	1.4	2	0	4	4	0	0	29	3.2
23	Alex Barcello	14-0	110	7.9	13-31	.419	5-16	.313	6-7	.857	0	9	9	0.6	15	0	7	4	0	4	37	2.6
55	Jake DesJardins	3-0	10	3.3	1-5	.200	0-0	.000	2-4	.500	4	2	6	2.0	2	0	1	0	0	0	4	1.3
54	Matt Weyand	2-0	4	2.0	1-1	1.000	0-0	.000	0-0	.000	1	0	1	0.5	0	0	0	0	0	0	2	1.0
50	Alec Spence	1-0	1	1.0	0-0	.000	0-0	.000	0-0	.000	0	0	0	0.0	0	0	0	0	0	0	0	0.0
52	Kory Jones	1-0	1	1.0	0-0	.000	0-0	.000	0-0	.000	0	0	0	0.0	0	0	0	0	0	0	0	0.0
	Team										21	23	44					2				
	Total	15	3025		391-864	.453	105-321	.327	223-302	.738	131	390	521	34.7	269	3	186	175	39	79	1110	74.0
	Opponents	15	3024		361-845	.427	96-317	.303	171-267	.640	138	377	515	34.3	304	9	161	231	44	73	989	65.9

TEAM STATISTICS	ARIZ	OPP
SCORING	1110	989
Points per game	74.0	65.9
Scoring margin	+8.1	-
FIELD GOALS-ATT	391-864	361-845
Field goal pct	.453	.427
3 POINT FG-ATT	105-321	96-317
3-point FG pct	.327	.303
3-pt FG made per game	7.0	6.4
FREE THROWS-ATT	223-302	171-267
Free throw pct	.738	.640
F-Throws made per game	14.9	11.4
REBOUNDS	521	515
Rebounds per game	34.7	34.3
Rebounding margin	+0.4	-
ASSISTS	186	161
Assists per game	12.4	10.7
TURNOVERS	175	231
Turnovers per game	11.7	15.4
Turnover margin	+3.7	-
Assist/turnover ratio	1.1	0.7
STEALS	79	73
Steals per game	5.3	4.9
BLOCKS	39	44
Blocks per game	2.6	2.9
ATTENDANCE	135439	31384
Home games-Avg/Game	10-13544	2-12092
Neutral site-Avg/Game	-	3-2400

Score by Periods	1st	2nd	OT	Totals
Arizona	509	589	12	1110
Opponents	457	523	9	989

Date	Opponent		Score	Att.
11/07/18	HOUSTON BAPTIST	W	90-60	13749
11/11/18	CAL POLY	W	82-61	13995
11/14/18	UTEP	W	79-46	13651
11/19/18	vs Iowa St.	W	71-66	2400
11/20/18	vs Gonzaga	L	74-91	2400
11/21/18	vs Auburn	L	57-73	2400
11/29/18	GA. SOUTHERN	W	100-70	13486
12/02/18	at UConn	W	76-72	14603
12/06/18	UTAH VALLEY	W	80-69	13724
12/9/18	at Alabama	L	73-76	9581
12/15/18	BAYLOR	L	49-58	13058
12/19/18	MONTANA	W	61-42	12925
12/22/18	UC DAVIS	W	70-68	13576
01/03/19	COLORADO	W	64-56	13511
01/05/19	UTAH	Wot	84-81	13764

^{* -} Conference game

CONFERENCE STATS

RECORD:	OVERALL	HOME	AWAY	NEUTRAL
ALL GAMES	2-0	2-0	0-0	0-0
CONFERENCE	2-0	2-0	0-0	0-0
NON-CONFERENCE	0-0	0-0	0-0	0-0

				Tota	al	3-Poi	nt	F-Thr	OW	1	Rebou	nds									
##	Player	gp-gs	min a	vg fg-fga	fg%	3fg-fga	3fg%	ft-fta	ft%	off	def	tot	avg	pf	dq	а	to	blk	stl	pts	avg
05	Brandon Randolph	2-2	65 32	2.5 11-27	.407	2-11	.182	8-8	1.000	0	4	4	2.0	7	0	2	2	0	1	32	16.0
04	Chase Jeter	2-2	70 35	5.0 11-18	.611	0-0	.000	6-8	.750	5	16	21	10.5	6	0	4	2	2	1	28	14.0
02	Brandon Williams	2-2	61 30	.5 8-20	.400	1-5	.200	8-12	.667	1	2	3	1.5	1	0	9	3	1	2	25	12.5
03	Dylan Smith	2-1	58 29	0.0 6-13	.462	5-8	.625	1-2	.500	0	7	7	3.5	5	0	3	4	0	0	18	9.0
10	Ryan Luther	2-0	38 19	0.0 3-5	.600	3-4	.750	2-4	.500	2	2	4	2.0	5	0	2	2	0	3	11	5.5
11	Ira Lee	2-0	26 13	3.0 4-6	.667	0-1	.000	3-3	1.000	1	2	3	1.5	0	0	1	0	2	1	11	5.5
01	Devonaire Doutrive	2-0	18 9	0.0 4-6	.667	0-1	.000	2-2	1.000	4	1	5	2.5	1	0	0	3	0	0	10	5.0
24	Emmanuel Akot	2-2	44 22	2.0 3-4	.750	1-1	1.000	0-0	.000	1	2	3	1.5	3	0	2	2	1	0	7	3.5
23	Alex Barcello	1-0	8 8	3.0 1-3	.333	0-2	.000	0-0	.000	0	2	2	2.0	0	0	0	0	0	0	2	2.0
12	Justin Coleman	2-1	37 18	3.5 1-9	.111	0-3	.000	2-3	.667	0	4	4	2.0	2	0	5	4	0	1	4	2.0
	Team									1	3	4									
	Total	2	425	52-111	.468	12-36	.333	32-42	.762	15	45	60	30.0	30	0	28	22	6	9	148	74.0
	Opponents	2	425	49-106	.462	17-38	.447	22-28	.786	13	49	62	31.0	38	2	21	35	7	9	137	68.5

TEAM STATISTICS	ARIZ	OPP
SCORING	148	137
Points per game	74.0	68.5
Scoring margin	+5.5	-
FIELD GOALS-ATT	52-111	49-106
Field goal pct	.468	.462
3 POINT FG-ATT	12-36	17-38
3-point FG pct	.333	.447
3-pt FG made per game	6.0	8.5
FREE THROWS-ATT	32-42	22-28
Free throw pct	.762	.786
F-Throws made per game	16.0	11.0
REBOUNDS	60	62
Rebounds per game	30.0	31.0
Rebounding margin	-1.0	-
ASSISTS	28	21
Assists per game	14.0	10.5
TURNOVERS	22	35
Turnovers per game	11.0	17.5
Turnover margin	+6.5	-
Assist/turnover ratio	1.3	0.6
STEALS	9	9
Steals per game	4.5	4.5
BLOCKS	6	7
Blocks per game	3.0	3.5
ATTENDANCE	27275	0
Home games-Avg/Game	2-13638	0-0
Neutral site-Avg/Game	-	0-0

Score by Periods	1st	2nd	OT	Totals
Arizona	75	61	12	148
Opponents	60	68	9	137

	Date	Opponent		Score	Att.
*	01/03/19	COLORADO	W	64-56	13511
*	01/05/19	UTAH	Wot	84-81	13764

^{* -} Conference game

TEAM HIGHS AND LOWS

ARIZONA HIGHS

POINTS	100		GA. SOUTHERN (11/29/18)
	90		HOUSTON BAPTIST (11/07/18)
	84		UTAH (01/05/19)
	82		CAL POLY (11/11/18)
	80		UTAH VALLEY (12/06/18)
FIELD GOALS MADE	35		GA. SOUTHERN (11/29/18)
	32		CAL POLY (11/11/18)
FIELD GOAL ATTEMPTS	70		at Alabama (12/9/18)
	70		CAL POLY (11/11/18)
FIELD GOAL PERCENTAGE	.509	(27-53)	
	.507		GA. SOUTHERN (11/29/18)
3 PT FIELD GOALS MADE	12	,	UTAH VALLEY (12/06/18)
	10		vs Auburn (11/21/18)
3 PT FG ATTEMPTS	28		BAYLOR (12/15/18)
	28		vs Iowa St. (11/19/18)
3 PT FG PERCENTAGE	.545	(12-22)	UTAH VALLEY (12/06/18)
	.400	(10-25)	vs Auburn (11/21/18)
FREE THROWS MADE	28	,	HOUSTON BAPTIST (11/07/18)
	25		vs Gonzaga (11/20/18)
FREE THROW ATTEMPTS	36		HOUSTON BAPTIST (11/07/18)
	30		UTAH (01/05/19)
	30		vs Gonzaga (11/20/18)
FREE THROW PERCENTAGE	.875	(14-16)	UTAH VALLEY (12/06/18)
	.864	(19-22)	at UConn (12/02/18)
REBOUNDS	50		HOUSTON BAPTIST (11/07/18)
	43		CAL POLY (11/11/18)
ASSISTS	22		GA. SOUTHERN (11/29/18)
	16		UTAH VALLEY (12/06/18)
	16		CAL POLY (11/11/18)
STEALS	8		vs Iowa St. (11/19/18)
	8		UTEP (11/14/18)
	8		CAL POLY (11/11/18)
BLOCKED SHOTS	6		UTEP (11/14/18)
	5		MONTANA (12/19/18)
TURNOVERS	19		vs Auburn (11/21/18)
	16		MONTANA (12/19/18)
	16		UTAH VALLEY (12/06/18)
	16		vs Gonzaga (11/20/18)
FOULS	24		UTAH VALLEY (12/06/18)
	22		vs Auburn (11/21/18)

ARIZONA LOWS

POINTS	49		BAYLOR (12/15/18)
. 01.1.0	57		vs Auburn (11/21/18)
	61		MONTANA (12/19/18)
	64		COLORADO (01/03/19)
	70		UC DAVIS (12/22/18)
FIELD GOALS MADE	19		BAYLOR (12/15/18)
	20		vs Auburn (11/21/18)
FIELD GOAL ATTEMPTS	47		vs Auburn (11/21/18)
	51		vs Gonzaga (11/20/18)
	51		UC DAVIS (12/22/18)
FIELD GOAL PERCENTAGE	.358	(19-53)	BAYLOR (12/15/18)
	.407	(24-59)	
3 PT FIELD GOALS MADE	2	(/	MONTANA (12/19/18)
	3		at UConn (12/02/18)
3 PT FG ATTEMPTS	12		MONTANA (12/19/18)
	16		UTEP (11/14/18)
3 PT FG PERCENTAGE	.167	(2-12)	MONTANA (12/19/18)
	.176	(3-17)	at UConn (12/02/18)
FREE THROWS MADE	2	` ,	BAYLOR (12/15/18)
	6		at Alabama (12/9/18)
FREE THROW ATTEMPTS	6		BAYLOR (12/15/18)
	9		vs Auburn (11/21/18)
	9		at Alabama (12/9/18)
FREE THROW PERCENTAGE	.333	(2-6)	BAYLOR (12/15/18)
	.586	(17-29)	UTEP (11/14/18)
REBOUNDS	19		BAYLOR (12/15/18)
	25		vs Auburn (11/21/18)
ASSISTS	3		vs Gonzaga (11/20/18)
	9		vs Auburn (11/21/18)
STEALS	1		UC DAVIS (12/22/18)
	3		vs Auburn (11/21/18)
	3		UTAH VALLEY (12/06/18)
BLOCKED SHOTS	0		CAL POLY (11/11/18)
	0		vs Gonzaga (11/20/18)
	0		vs Auburn (11/21/18)
TURNOVERS	6		UTEP (11/14/18)
	6		GA. SOUTHERN (11/29/18)
FOULS	12		vs Iowa St. (11/19/18)
	12		MONTANA (12/19/18)

OPPONENT HIGHS

POINTS	91		vs Gonzaga (11/20/18)
	81		UTAH (01/05/19)
	76		at Alabama (12/9/18)
	73		vs Auburn (11/21/18)
	72		at UConn (12/02/18)
FIELD GOALS MADE	34		vs Gonzaga (11/20/18)
	30		UTAH (01/05/19)
FIELD GOAL ATTEMPTS	69		HOUSTON BAPTIST (11/07/18)
	64		GA. SOUTHERN (11/29/18)
	64		vs Gonzaga (11/20/18)
FIELD GOAL PERCENTAGE	.566	(30-53)	UTAH (01/05/19)
	.540	(27-50)	vs Auburn (11/21/18)
3 PT FIELD GOALS MADE	11		UTAH (01/05/19)
	10		CAL POLY (11/11/18)
3 PT FG ATTEMPTS	29		vs Gonzaga (11/20/18)
	26		UTAH VALLEY (12/06/18)
	26		vs Auburn (11/21/18)
3 PT FG PERCENTAGE	.524	(11-21)	
	.421	(8-19)	at Alabama (12/9/18)
FREE THROWS MADE	17		UTAH VALLEY (12/06/18)
	17		GA. SOUTHERN (11/29/18)
FREE THROW ATTEMPTS	28		at Alabama (12/9/18)
	27		HOUSTON BAPTIST (11/07/18)
FREE THROW PERCENTAGE	.900	(9-10)	MONTANA (12/19/18)
	.857	(12-14)	
REBOUNDS	51		BAYLOR (12/15/18)
	40		at Alabama (12/9/18)
	40		vs Iowa St. (11/19/18)
ASSISTS	22		vs Gonzaga (11/20/18)
	14		UTAH (01/05/19)
STEALS	8		vs Gonzaga (11/20/18)
	8		vs Iowa St. (11/19/18)
BLOCKED SHOTS	6		COLORADO (01/03/19)
	5		UTAH VALLEY (12/06/18)
	5		at UConn (12/02/18)
TURNOVERS	22		UTEP (11/14/18)
	20		BAYLOR (12/15/18)
FOULS	30		HOUSTON BAPTIST (11/07/18)
	26		UTEP (11/14/18)

OPPONENT LOWS

	-		12.11. 20110
POINTS	42		MONTANA (12/19/18)
	46		UTEP (11/14/18)
	56		COLORADO (01/03/19)
	58		BAYLOR (12/15/18)
	60		HOUSTON BAPTIST (11/07/18)
FIELD GOALS MADE	14		MONTANA (12/19/18)
11225 00/12011/152	16		UTEP (11/14/18)
FIELD GOAL ATTEMPTS	48		UTEP (11/14/18)
11225 00/12/11/21 11/5	50		vs Auburn (11/21/18)
FIELD GOAL PERCENTAGE	.269	(14-52)	
TEED COMETERCENTION	.319	(22-69)	
3 PT FIELD GOALS MADE	3	(22 05)	GA. SOUTHERN (11/29/18)
	4		UTEP (11/14/18)
	4		vs Iowa St. (11/19/18)
	4		BAYLOR (12/15/18)
	4		UC DAVIS (12/22/18)
3 PT FG ATTEMPTS	11		UC DAVIS (12/22/18)
31110711211113	13		UTEP (11/14/18)
3 PT FG PERCENTAGE	.167	(3-18)	
3 T T G T ENGELTHIOE	.167	(4-24)	
FREE THROWS MADE	5	()	CAL POLY (11/11/18)
THEE THRONG THEE	8		at UConn (12/02/18)
FREE THROW ATTEMPTS	9		CAL POLY (11/11/18)
	10		MONTANA (12/19/18)
FREE THROW PERCENTAGE	.407	(11-27)	
	.500	(10-20)	
REBOUNDS	26	()	UTAH VALLEY (12/06/18)
	26		UTAH (01/05/19)
ASSISTS	7		COLORADO (01/03/19)
	8		HOUSTON BAPTIST (11/07/18)
	8		MONTANA (12/19/18)
STEALS	2		CAL POLY (11/11/18)
	3		GA. SOUTHERN (11/29/18)
	3		UC DAVIS (12/22/18)
	3		COLORADO (01/03/19)
BLOCKED SHOTS	0		HOUSTON BAPTIST (11/07/18)
	0		CAL POLY (11/11/18)
TURNOVERS	8		UC DAVIS (12/22/18)
	12		HOUSTON BAPTIST (11/07/18)
	12		vs Gonzaga (11/20/18)
FOULS	14		at Alabama (12/9/18)
	16		vs Iowa St. (11/19/18)
	16		COLORADO (01/03/19)

GAME-BY-GAME COMPARISON

Opponent	1st	2nd	Score	Mar	Total FG	FG Pct	3-Pointers	3FG Pct	Free Throws	FT Pct	Rebou	ınds	Assist	T/Over	Block	Steal	Fouls
HOUSTON BAPTIST	33/24	57/36	90-60	+30	28-57/22-69	.491/.319	6-22/5-22	.273/.227	28-36/11-27	.778/.407	50/39	+11	13/8	13/12	3/0	6/5	20/30
CAL POLY	41/34	41/27	82-61	+21	32-70/23-60	.457/.383	9-23/10-25	.391/.400	9-14/5-9	.643/.556	43/33	+10	16/9	7/17	0/0	8/2	17/17
UTEP	34/23	45/23	79-46	+33	29-59/16-48	.492/.333	4-16/4-13	.250/.308	17-29/10-16	.586/.625	36/35	+1	12/9	6/22	6/1	8/4	18/26
Iowa St.	27/36	44/30	71-66	+5	24-59/26-62	.407/.419	8-28/4-24	.286/.167	15-18/10-13	.833/.769	34/40	(6)	10/12	10/14	2/4	8/8	12/16
Gonzaga	45/37	29/54	74-91	(17)	21-51/34-64	.412/.531	7-23/9-29	.304/.310	25-30/14-21	.833/.667	31/36	(5)	3/22	16/12	0/4	5/8	19/22
Auburn	22/28	35/45	57-73	(16)	20-47/27-50	.426/.540	10-25/9-26	.400/.346	7-9/10-15	.778/.667	25/30	(5)	9/10	19/15	0/2	3/4	22/19
GA. SOUTHERN	45/32	55/38	100-70	+30	35-69/25-64	.507/.391	8-27/3-18	.296/.167	22-29/17-23	.759/.739	42/34	+8	22/9	6/13	3/3	5/3	19/23
UConn	42/38	34/34	76-72	+4	27-59/28-58	.458/.483	3-17/8-24	.176/.333	19-22/8-13	.864/.615	32/32	-	12/12	14/19	4/5	6/4	15/21
UTAH VALLEY	29/41	51/28	80-69	+11	27-54/23-54	.500/.426	12-22/6-26	.545/.231	14-16/17-24	.875/.708	36/26	+10	16/9	16/13	2/5	3/5	24/17
Alabama	30/39	43/37	73-76	(3)	29-70/26-56	.414/.464	9-24/8-19	.375/.421	6-9/16-28	.667/.571	38/40	(2)	10/11	11/15	4/4	6/5	19/14
BAYLOR	23/20	26/38	49-58	(9)	19-53/22-51	.358/.431	9-28/4-19	.321/.211	2-6/10-20	.333/.500	19/51	(32)	15/10	10/20	3/3	7/7	21/17
MONTANA	22/15	39/27	61-42	+19	24-54/14-52	.444/.269	2-12/5-23	.167/.217	11-17/9-10	.647/.900	40/30	+10	10/8	16/16	5/2	4/6	12/20
UC DAVIS	41/30	29/38	70-68	+2	24-51/26-51	.471/.510	6-18/4-11	.333/.364	16-25/12-20	.640/.600	35/27	+8	10/11	9/8	1/4	1/3	21/24
COLORADO	39/24	25/32	64-56	+8	25-58/19-53	.431/.358	5-18/6-17	.278/.353	9-12/12-14	.750/.857	30/36	(6)	13/7	11/17	3/6	4/3	15/16
UTAH	36/36	36/36	84-81	+3	27-53/30-53	.509/.566	7-18/11-21	.389/.524	23-30/10-14	.767/.714	30/26	+4	15/14	11/18	3/1	5/6	15/22

Note: Game totals are displayed in the format TEAM/OPPONENT for each category



McKALE YEAR-BY-YEAR

<u>IVICK</u>	<u> </u>	EAN-DI-ILAN				
Year	Games	Record	Total	Avg.		
1972-73	5	4-1	64,975	12,995		
1973-74	15	14-1	184,275	12,285		
1974-75	14	13-1	159,096	11,364		
1975-76	16	16-0	179,523	11,220		
1976-77	16	16-0	199,130	12,446		
1977-78	15	12-3	172,428	11,495		
1978-79	15	13-2	174,831	11,655		
1979-80	16	10-6	181,428	11,339		
1980-81	17	10-7	160,651	9,450		
1981-82	14	6-8	115,272	8,234		
1982-83	14	4-10	87,136	6,224		
1983-84	14	7-7	102,163	7,297		
1984-85	15	12-3	163,980	10,932		
1985-86	16	16-0	179,008	11,188		
1986-87	15	10-5	190,800	12,720		
1987-88	19	19-0	252,649	#13,297		
1988-89	14	14-0	190,675	#13,620		
1989-90	14	14-0	190,949	#13,639		
1990-91	17	17-0	235,051	#13,826		
1991-92	16	15-1	222,347	#13,884		
1992-93	15	14-1	208,185	#13,879		
1993-94	15	14-1	209,592	#13,973		
1994-95	14	11-3	199,589	#14,257		
1995-96	16	13-3	228,064	#14,254		
1996-97	14	13-1	199,899	#14,279		
1997-98	15	15-0	217,953	#14,530		
1998-99	14	14-0	200,885	#14,349		
1999-00	17	16-1	246,237	#14,485		
2000-01	15	13-2	217,996	#14,533		
2001-02	13	9-4	189,072	#14,544		
2002-03	15	14-1	218,427	#14,562		
2003-04	15	13-2	218,418	#14,561		
2004-05	16	15-1	232,926	#14,558		
2005-06	14	12-2	204,213	#14,587		
2006-07	16	11-5	227,239	14,202		
2007-08+	17	0-6	241,703	14,218		
2008-09	17	14-3	232,576	13,681		
2009-10	16	11-5	221,047	13,815		
2010-11	17	17-0	232,561	13,680		
2011-12	18	14-4	244,829	13,602		
2012-13	16	14-2	226,505	14,157		
2013-14	18	18-0	258,749	14,375		
2014-15	17	17-0	248,046	14,591		
2015-16	18	17-1	261,748	14,527		
2016-17	16	15-1	230,650	14,410		
2017-18	16	15-1	230,947	14,434		
2018-19	10	9-1	135,439	13,543		
Totals	706	+600-106	9,366,011	13,296		
		(.850)				

Full Capacity

+11 victories were vacated due to NCAA infractions. Actual on-court record was 11-6. Facility win/loss record and winning percentage reflects those vacated victories.

MCKALE CENTER

46TH SEASON » 600-106 (.850) OVERALL

Season	Overall	Pac-12
2009-10	11-5	6-3
2010-11	17-0	9-0
2011-12	14-4	7-2
2012-13	14-2	7-2
2013-14	18-0	9-0
2014-15	17-0	9-0
2015-16	17-1	8-1
2016-17	15-1	8-1
2017-18	15-1	8-1
2018-19	9-1	2-0
Total	146-15	73-10
	(.907)	(.879)

RECORD HOMECOURT STREAKS

Arizona is the only school in the nation to have two homecourt winning streaks rank among the top 10 in NCAA Division I history. UA's 81-game win streak in Bear Down Gym from 1945-51 ranks fifth, while the 71-game win streak in McKale Center from 1987-92 ranks 10th.

LONGEST NCAA HOMECOURT WIN STREAKS

Wins	School	Years
129	Kentucky	1943-55
99	St. Bonaventure	1948-61
98	UCLA	1970-76
86	Cincinnati	1957-64
81	Arizona	1945-51
81	Marquette	1967-73
80	Lamar	1978-84
75	Long Beach State	1968-74
72	UNLV	1974-78
71	Arizona	1987-92

LONGEST UA HOMECOURT WIN STREAKS

Wins	Years
81	1945-1951
71	1987-1992
49	2013-2016
38	1975-1977
37	1997-1999
25	1913-1918

HOME RECORD UNDER MILLER | PAC-12'S TOP HOME COURT DEFENSE

Since the start of the 2010-11 season, Arizona has compiled a 127-9 record at McKale Center for a .933 winning percentage that ranks in the top ten nationally and first in the Pac-12. That timeframe includes three undefeated home seasons in 2010-11, 2013-14 and 2014-15.

PAC-12 HOME-COURT WINNING PERCENTAGE SINCE 2011 (ENTERING THE 2018-19 SEASON)

	(L1	ILLUING THE ZOTO 19 3	LAJON)
	School	Record	Win Pct.
1.	Arizona	127-9	.933
2.	Oregon	132-21	.863
3.	UCLA	118-21	.849
4.	Colorado	113-22	.837
5.	Stanford	105-34	.756
6.	Utah	104-33	.759
7.	California	103-39	.725
8.	Washington	101-40	.716
9.	Arizona State	95-42	.693
10.	Oregon State	91-48	.655
11.	USC	85-49	.634
12.	Washington Stat	te 77-53	.592

MORE ON MCKALE

- Led Pac-12 in attendance in last 33 consecutive seasons
- Ranked in Top 25 in NCAA in attendance in last 32 straight years \$30 million dollar renovation completed during 2014-15 season
- By the end of the 2015-16 season. total attendance in 44 seasons stood at 8,792,556
- UA has posted 12 undefeated seasons at home
- Hosted NCAA Tournament Regionals in 1974 and 1980, first and second rounds on ten different occasions and played host to the 2011 NCAA Tournament second and third rounds.



THE MILLER FILE

Date of Birth: Nov. 17, 1968 Hometown: Beaver Falls, Pa. Education: Pittsburgh '92 (B.A.)

Hired at Arizona: April 7, 2009 Career Record: 378-125 (.751) **Record at Arizona: 258-78 (.768)** Pac-12 Record: 123-41 (.750)

Playing Experience: Pittsburgh, 1987-91

Coaching Experience

Wisconsin, assistant coach - 1992-93 Miami (Ohio), assistant coach - 1993-95 Pittsburgh, assistant coach - 1995-96 N.C. State, associate head coach - 1996-2001 Xavier, associate head coach - 2001-04 Xavier, head coach - 2004-09 Arizona, head coach - 2009-present

Coaching Honors

NABC District 10 Coach of the Year - 2008 Atlantic-10 Coach of the Year - 2008 Pac-10 Coach of the Year - 2011 NABC District 20 Coach of the Year - 2011, 2014 Pac-12 Coach of the Year - 2014 USBWA District IX Coach of the Year - 2014 Jim Phelan Award finalist - 2015 USA Basketball National Co-Coach of the Year - 2015 Pac-12 Coach of the Year - 2017

MILLER'S CAREER RECORD

Year	W	L	Pct.	Postseason					
Xavier									
2004-05	17	12	.586						
2005-06	21	11	.656	NCAA 1st Rd.					
2006-07	25	9	.735	NCAA 2nd Rd.					
2007-08	30	7	.811	NCAA Elite Eight					
2008-09	27	8	.771	NCAA Sweet 16					
Total	120	47	.719	Four apps.					
Arizona									
2009-10	16	15	.516						
2010-11	30	8	.789	NCAA Elite Eight					
2011-12	23	12	.657	NIT 1st Rd.					
2012-13	27	8	.771	NCAA Sweet 16					
2013-14	33	5	.868	NCAA Elite Eight					
2014-15	34	4	.895	NCAA Elite Eight					
2015-16	25	9	.735	NCAA 1st Rd.					
2016-17	32	5	.865	NCAA Sweet 16					
2017-18	27	8	.771	NCAA 1st Rd.					
2018-19	11	4	.733						
Total	258	78	.768	Seven apps.					
Head Coach Total									
Total	378	125	.751	11 apps.					

SEAN MILLER

HEAD COACH » 10TH SEASON (PITTSBURGH '92)

MILLER AMONG ELITE FEW WITH NO LOSING SEASONS AS A HEAD COACH

In 14 seasons as a Division I head coach, Sean Miller has yet to suffer through a losing season, making him one of just seven current Division I head coaches with at least 10 years of experience who can make that claim. He is the only Pac-12 head coach on the list.

NO LOSING SEASONS, CURRENT DIVISION I HEAD COACHES WITH AT LEAST 10 SEASONS EXPERIENCE $Mike\ Anderson\ (Arkansas), Jim\ Boeheim\ (Syracuse), Jamie\ Dixon\ (TCU), Mark\ Few\ (Gonzaga), Tom\ Izzo\ (Mlchigan\ State), \textbf{Sean}$ Miller (Arizona), Roy Williams (North Carolina)

A HISTORY OF GOLD MEDALS WITH TEAM USA AS A PLAYER AND A COACH

Sean Miller led Team USA to a gold medal to the 2015 FIBA U-19 World Championships as head coach with a roster that included Arizona Wildcat Allonzo Trier. This came one summer after he helped guide the U.S. U-18 National Team to a gold medal at the FIBA Americas Championship as an assistant coach. The pair of gold medals he has earned as a coach are team with a third that he won one as a player at the 1991 World University Games in England.

MILLER AMONG NATION'S ELITE AT ADVANCING IN NCAA TOURNAMENT

Head coach Sean Miller has directed Arizona to its 18th Sweet 16 appearance in 2017, marking the program's fourth Sweet 16 appearance in the last five seasons. He led Xavier to Sweet 16 appearances in 2008 and 2009, giving him seven for his career. Since 2008, Miller is one of five coaches nationally to lead a team to seven Sweet 16 berths. He also has a 15-2 (.882) career record in the NCAA Tournament against lower-seeded teams.

CWEET 16 ADDEADANCES SINCE 2000

JVVL	LI TO AFFEARANCES SINCE 2000	
1.	John Calipari (Memphis/Kentucky)	8
	Bill Self (Kansas)	8
3.	Sean Miller (Xaver/Arizona)	7
	Tom Izzo (Michigan State)	7
	Roy Williams (North Carolina)	7
6.	Mike Krzyzewski (Duke)	7
о.	Mike Krzyżewski (Duke)	

GRADUATION AND FOCUS ON ACADEMICS

Kadeem Allen, the lone senior on the 2016-17 roster, extended the program's impressive graduation streak. All 20 of the UA seniors who have completed their eligibility under Sean Miller has earned their college diploma. The impressive streak extends beyond Arizona for Sean Miller. Every one of the 37 college seniors that have played for Miller at Xavier or Arizona have fulfilled the requirements for their undergraduate degrees.

MILLER'S NBA DRAFT PICKS MILLER'S ALL-AMERICANS

2009

Derrick Brown, 40th overall to Charlotte

2011

Derrick Williams, 2nd overall to Minnesota

Solomon Hill, 23rd overall to Indiana

Grant Jerrett, 40th overall to Oklahoma City (via Portland)

Aaron Gordon, 4th overall to Orlando Nick Johnson, 42nd overall to Houston

2015

Stanley Johnson, 8th overall to Detroit

Rondae Hollis-Jefferson, 23rd overall to Brooklyn (via Portland)

Lauri Markkanen, 7th overall to Chicago (via Minnesota) Kadeem Allen, 53rd overall to Boston

2018

Deandre Ayton, 1st overall to Phoenix

MILLER ON UA COACHING **WINS LIST**

1.	Lute Olson (1983-2007)	589
2.	Fred Enke (1925-61)	509
3.	Sean Miller (2009-present)	258
4.	Fred Snowden (1972-82)	167
5.	Bruce Larson (1961-72)	136

UA COACHES, AVERAGE WINS PER SEASON

(After the 2017-18 season)

1.	Sean Miller (2009-present)	28.2
2.	Lute Olson (1983-2007)	24.5
3.	Fred Snowden (1972-82)	16.7
4.	Fred Enke (1925-61)	14.1
5.	Bruce Larson (1961-72)	12.4
/A4:n:	mum four coscons at Arizonal	

(Minimum four seasons at Arizona)

Nick Johnson, 1st (Sporting News, NABC, USBWA, Wooden)/2nd (AP)

Aaron Gordon, 3rd (Sporting News)

2015

Stanley Johnson, 3rd (NABC)

Lauri Markkanen, 3rd (AP, USA Today, NABC & Sporting News)

Derrick Williams, 1st (Wooden)/2nd (AP, USBWA, NABC, Sporting News)

Deandre Ayton, 1st (Consensus) Allonzo Trier, HM (AP)

WINNING IN THE PAC-12

Winn	ing percentage in Pac-12 games, minimum 6	seaso
1.	John Wooden (27 seasons)	810
2.	Lute Olson (24 seasons)	764
3.	Sean Miller (9+ seasons)	750
4.	Jim Harrick (8 seasons)	743
5	Pete Newell (6 seasons)	708

MILLER VS. THE PAC

•	
Arizona State	15-5
California	13-4
Colorado	15-5
Oregon	10-7
Oregon State	12-4
Stanford	16-0
UCLA	12-11
USC	13-4
Utah	13-1
Washington	10-6
Washington State	13-2
(Includes tenure as head coach at Arizona & 2	Xavier)

THE 2018-19 ARIZONA WILDCATS

No.	Name	Pos	Height	Weight	Year	Previous School	Hometown
1	Devonaire Doutrive	G	6-5	175	Fr.	Birmingham HS (Calif.)	Dallas, Texas
2	Brandon Williams	G	6-2	190	Fr.	Crespi Carmelite HS	Los Angeles, Calif.
3	Dylan Smith	G	6-5	170	R-Jr.	UNC Asheville	Mobile, Ala.
4	Chase Jeter	C	6-10	230	R-Jr.	Duke University	Las Vegas, Nev.
5	Brandon Randolph	G	6-6	175	So.	Westtown School (Pa.)	Yonkers, N.Y.
10	Ryan Luther	F	6-9	225	Sr.	University of Pittsburgh	Gibsonia, Pa.
11	Ira Lee	F	6-7	235	So.	Crossroads School	Los Angeles, Calif.
12	Justin Coleman	G	5-10	170	Sr.	Samford University	Birmingham, Ala.
23	Alex Barcello	G	6-2	180	So.	Corona del Sol HS	Chandler, Ariz.
24	Emmanuel Akot	G	6-7	200	So.	Wasatch Academy (Utah)	Winnipeg, Manitoba
50	Alex Spence	G	6-6	195	Fr.	Saint Louis Country Day HS	St. Louis, Mo.
52	Kory Jones	G	6-3	170	R-So.	Westfield HS	Herndon, Va.
54	Matt Weyand	F	6-5	190	So.	Mater Dei HS	Irvine, Calif.
55	Jake DesJardins	F	6-6	215	Jr.	Coronado HS	Henderson, Nev.

Head Coach: Sean Miller (10th Season -- Pittsburgh '92) **Assistant Coaches:** Mark Phelps, Justin Gainey, Danny Peters

Director of Operations: Ryan Reynolds

Athletic Trainer: Justin Kokoskie

Assistant Director of Operations: Austin Carroll **Strength and Conditioning Coach:** Chris Rounds

BY HEIGHT

6′10″

Chase Jeter

6'9"

Ryan Luther

6′7″

Emmanuel Akot

Ira Lee

6'6"

Jake DesJardins Brandon Randolph

Alec Spence

6′5″

Dylan Smith Devonaire Doutrive

Matt Weyand

6'3"

Kory Jones

6'2"

Alex Barcello Brandon Williams

5'10"

Justin Coleman

BY CLASS

(14 Total)

BY POSITION

(14 Total)

Seniors: (2) Centers: (1)
Juniors: (3) Forwards: (4)
Sophomores: (6) Guards: (9)

Freshmen: (3)

ALPHABETICAL ROSTER

			 		
No.	Name	Pos	Height	Weight	Year
24	Emmanuel Akot	G	6-7	200	Sophomore
23	Alex Barcello	G	6-2	180	Sophomore
12	Justin Coleman	G	5-10	170	Senior
55	Jake DesJardins	F	6-6	215	Junior
1	Devonaire Doutrive	G	6-5	175	Freshman
4	Chase Jeter	C	6-10	230	RS-Junior
52	Kory Jones	G	6-3	170	RS-Sophomore
11	Ira Lee	F	6-7	235	Sophomore
10	Ryan Luther	F	6-9	225	Senior
5	Brandon Randolph	G	6-6	175	Sophomore
3	Dylan Smith	G	6-5	170	RS-Junior
50	Alec Spence	G	6-6	195	Freshman
54	Matt Weyand	F	6-5	190	Sophomore
2	Brandon Williams	G	6-2	190	Freshman



#24 EMMANUEL AKOT

SOPHOMORE » FORWARD » 6-7 » 200 WINNIPEG, MANITOBA (WASATCH ACADEMY)

- Has appeared in all 15 games this season; averaging 19.5 minutes per game
- Made his fifth career start and first of the season against Georgia Southern
- Grabbed season-high five rebounds at UConn in season-best 28 minutes
- Dished out four assists versus Utah Valley
 - Posted an impressive mark of 18 reps on the bench press at 185 pounds this summer

GAME-BY-GAME

				Tota	al	3-Poin	ters	Free th	rows											
Opponent	Date	gs	min	fg-fga	pct	3fg-fga	pct	ft-fta	pct	off	def	tot	avg	pf	а	t/o	blk	stl	pts	avg
HOUSTON BAPTIST	11/07/18		22	2-3	.667	1-2	.500	2-2	1.000	2	1	3	3.0	1	1	3	0	0	7	7.0
CAL POLY	11/11/18		16	2-4	.500	0-0	.000	0-2	.000	1	3	4	3.5	1	0	0	0	0	4	5.5
UTEP	11/14/18		21	1-5	.200	0-3	.000	0-0	.000	0	1	1	2.7	2	0	0	0	0	2	4.3
vs Iowa St.	11/19/18		9	0-2	.000	0-2	.000	0-0	.000	0	4	4	3.0	0	1	0	0	0	0	3.3
vs Gonzaga	11/20/18		17	0-3	.000	0-1	.000	2-2	1.000	0	3	3	3.0	0	0	0	0	1	2	3.0
vs Auburn	11/21/18		16	1-3	.333	0-1	.000	0-0	.000	0	1	1	2.7	1	1	3	0	0	2	2.8
GA. SOUTHERN	11/29/18	*	24	1-4	.250	0-1	.000	0-2	.000	2	1	3	2.7	1	1	1	0	1	2	2.7
at UConn	12/02/18	*	28	3-6	.500	0-1	.000	0-0	.000	2	3	5	3.0	0	1	1	0	0	6	3.1
UTAH VALLEY	12/06/18	*	23	3-5	.600	1-1	1.000	0-0	.000	0	3	3	3.0	2	4	1	0	1	7	3.6
at Alabama	12/9/18	*	21	2-7	.286	2-4	.500	1-2	.500	1	4	5	3.2	3	0	0	0	0	7	3.9
BAYLOR	12/15/18	*	15	2-5	.400	1-2	.500	0-0	.000	0	0	0	2.9	2	2	0	0	0	5	4.0
MONTANA	12/19/18	*	18	0-1	.000	0-0	.000	0-2	.000	0	6	6	3.2	1	0	1	1	0	0	3.7
UC DAVIS	12/22/18	*	18	2-5	.400	0-1	.000	1-2	.500	0	1	1	3.0	0	1	0	0	0	5	3.8
COLORADO	01/03/19	*	24	3-3	1.000	1-1	1.000	0-0	.000	0	1	1	2.9	2	1	2	0	0	7	4.0
UTAH	01/05/19	*	20	0-1	.000	0-0	.000	0-0	.000	1	1	2	2.8	1	1	0	1	0	0	3.7
Totals		9	292	22-57	.386	6-20	.300	6-14	.429	9	33	42	2.8	17	14	12	2	3	56	3.7

Games played: 15 Minutes/game: 19.5 Points/game: 3.7 FG Pct: 38.6 3FG Pct: 30.0 FT Pct: 42.9 Rebounds/game: 2.8 Assists/game: 0.9 Turnovers/game: 0.8 Assist/turnover ratio: 1.2 Steals/game: 0.2 Blocks/game: 0.1

SEASON HIGHS

Points	7 (4x) last time vs. Colorado (1-3-19)
Total Rebounds	6 vs. Montana (12-19-18)
Offensive Rebs	2 (3x) last time at UConn (12-2-18)
Defensive Rebs	6 vs. Montana (12-19-18)
Field Goals	3 (3x) last time vs. Colorado (1-3-19)
	7 at Alabama (12-9-18)
3-Point Field Goals	2 at Alabama (12-9-18)
3-Point Field Goal Att	4 at Alabama (12-9-18)
Free Throws	2 (2x) last time vs. Gonzaga (11-20-18)
Free Throw Att	2 (7x) last time vs. UC Davis (12-22-18)
Assists	4 vs. Utah Valley (12-6-18)
Blocks	1 vs. Montana (12-19-18)
Steals	1(3x) last time vs. Utah Valley (12-6-18)
Minutes	28 at UConn (12-2-18)

CAREER HIGHS

Points	7 (5x) last time vs. Colorado (1-3-19)
Total Rebounds	6 vs. Montana (12-19-18)
Offensive Rebs	
Defensive Rebs	6 vs. Montana (12-19-18)
Field Goals	
Field Goal Att	
3-Point Field Goals	
3-Point Field Goal Att	5 vs. Northern Arizona (11-10-17)
Free Throws	2 (4x) last time vs. Gonzaga (11-20-18)
Free Throw Att	3 vs. Utah (1-27-18)
Assists	5 vs. UMBC (11-12-17)
Blocks	1 (4x) last time vs. Montana (12-19-18)
Steals	1 (6x) last time vs. Utah Valley (12-6-18)
Minutes	

SPECIALTY STATS

Season Career
Led UA in steals 1 3

CONFERENCE CAREER STATS

			Total		3-Poin	t	F-Throw	F-Throws Rebounds								Scori	ng			
Season	gp-gs	min/avg	fg-fga	pct	fg-fga	pct	ft-fta	pct	off	def	tot	avg	pf	fo	ast	to	blk	stl	pts	avg
2017-18	16-0	163/10.2	12-23	.522	4-5	.800	5-10	.500	7	10	17	1.1	13	0	15	9	1	3	33	2.1
2018-19	2-2	44/22.0	3-4	.750	1-1	1.000	0-0	.000	1	2	3	1.5	3	0	2	2	1	0	7	3.5
TOTAL	18-2	207/11.5	15-27	.556	5-6	.833	5-10	.500	8	12	20	1.1	16	0	17	11	2	3	40	2.2

			Total		3-Point	3-Point		F-Throws		Rebounds									Scori	ng
Season	gp-gs	min/avg	fg-fga	pct	fg-fga	pct	ft-fta	pct	off	def	tot	avg	pf	fo	ast	to	blk	stl	pts	avg
2017-18	31-4	321/10.4	21-54	.389	9-24	.375	5-11	.455	11	23	34	1.1	26	0	26	19	3	6	56	1.8
2018-19	15-9	292/19.5	22-57	.386	6-20	.300	6-14	.429	9	33	42	2.8	17	0	14	12	2	3	56	3.7
TOTAL	46-13	613/13.3	43-111	.387	15-44	.341	11-25	.440	20	56	76	1.7	43	0	40	31	5	9	112	2.4



#23 ALEX BARCELLO

SOPHOMORE » GUARD » 6-2 » 180 CHANDLER, ARIZ. (CORONA DEL SOL HS)

- Scored a career-high 16 points versus Georgia Southern
- Has appeared in every game this season
- Given title of best shooter on the team by head coach Sean Miller
- 2015 and 2017 Arizona Gatorade Player of the Year
- Helped guide Corona del Sol to a pair of 6A state championships

GAME-BY-GAME

			Tot	al	3-Poir	iters	Free th	rows		Rebou	nds								
Opponent	Date	gs min	fg-fga	pct	3fg-fga	pct	ft-fta	pct	off	def	tot	avg	pf	а	t/o	blk	stl	pts	avg
HOUSTON BAPTIST	11/07/18	15	1-5	.200	1-3	.333	4-4	1.000	0	3	3	3.0	2	2	0	0	0	7	7.0
CAL POLY	11/11/18	12	1-4	.250	0-3	.000	0-0	.000	0	0	0	1.5	3	2	0	0	1	2	4.5
UTEP	11/14/18	13	0-0	.000	0-0	.000	0-0	.000	0	2	2	1.7	0	0	1	0	0	0	3.0
vs Iowa St.	11/19/18	5	0-1	.000	0-1	.000	0-0	.000	0	0	0	1.3	2	0	0	0	1	0	2.3
vs Gonzaga	11/20/18	5	0-0	.000	0-0	.000	0-0	.000	0	0	0	1.0	1	0	0	0	0	0	1.8
vs Aubum	11/21/18	2	0-0	.000	0-0	.000	0-0	.000	0	0	0	0.8	0	0	0	0	0	0	1.5
GA. SOUTHERN	11/29/18	13	6-10	.600	2-3	.667	2-3	.667	0	1	1	0.9	3	1	0	0	1	16	3.6
at UConn	12/02/18	4	1-1	1.000	0-0	.000	0-0	.000	0	0	0	0.8	0	1	0	0	0	2	3.4
UTAH VALLEY	12/06/18	11	1-3	.333	1-2	.500	0-0	.000	0	0	0	0.7	3	0	1	0	0	3	3.3
at Alabama	12/9/18	2	0-0	.000	0-0	.000	0-0	.000	0	0	0	0.6	0	0	0	0	0	0	3.0
BAYLOR	12/15/18	8	0-2	.000	0-1	.000	0-0	.000	0	0	0	0.5	0	1	0	0	0	0	2.7
MONTANA	12/19/18	6	1-1	1.000	0-0	.000	0-0	.000	0	0	0	0.5	1	0	1	0	1	2	2.7
UC DAVIS	12/22/18	6	1-1	1.000	1-1	1.000	0-0	.000	0	1	1	0.5	0	0	1	0	0	3	2.7
COLORADO	01/03/19	8	1-3	.333	0-2	.000	0-0	.000	0	2	2	0.6	0	0	0	0	0	2	2.6
Totals		0 110	13-31	.419	5-16	.313	6-7	.857	0	9	9	0.6	15	7	4	0	4	37	2.6

Games played: 14 Minutes/game: 7.9 Points/game: 2.6 FG Pct: 41.9 3FG Pct: 31.3 FT Pct: 85.7 Rebounds/game: 0.6 Assists/game: 0.5 Turnovers/game: 0.3 Assist/turnover ratio: 1.8 Steals/game: 0.3

SEASON HIGHS

Points	16 vs. Georgia Southern (11-29-18)
Total Rebounds	3 vs. Houston Baptist (11-7-18)
Offensive Rebs	N/A
Defensive Rebs	3 vs. Houston Baptist (11-7-18)
Field Goals	6 vs. Georgia Southern (11-29-18)
Field Goal Att	10 vs. Georgia Southern (11-29-18)
3-Point Field Goals	2 vs. Georgia Southern (11-29-18)
3-Point Field Goal Att. 3 (2x) last t	time vs. Georgia Southern (11-29-18)
Free Throws	4 vs. Houston Baptist (11-7-18)
Free Throw Att	4 vs. Houston Baptist (11-7-18)
Assists 2	2 (2x) last time vs. Cal Poly (11-11-18)
Blocks	N/A
Steals 1	(4x) last time vs. Montana (12-19-18)
Minutes	15 vs. Houston Baptist (11-7-18)

CAREER HIGHS

Points	
Total Rebounds	5 vs. UMBC (11-12-17)
Offensive Rebs	1 (2x) last time at UNLV (12-2-17)
Defensive Rebs	4 vs. UMBC (11-12-17)
Field Goals	6 vs. Georgia Southern (11-29-18)
Field Goal Att	10 vs. Georgia Southern (11-29-18)
3-Point Field Goals	3 vs. Long Beach State (11-29-17)
3-Point Field Goal Att	4 (3x) last time vs. Texas A&M (12-5-17)
Free Throws	5 vs. Northern Arizona (11-10-17)
Free Throw Att	6 vs. Northern Arizona (11-10-17)
Assists	6 vs. UMBC (11-12-17)
Blocks	N/A
Steals	1 (7x) last time vs. Montana (12-19-18)
Minutes	28 vs. Northern Arizona (11-10-17)


SPECIALTY STATS

Double-digit scoring games Led UA in assists Led UA in steals Season 1 0 <u>Career</u> 2 1 1

CONFERENCE CAREER STATS

			Total		3-Point		F-Throw	s											Scorii	ng
Season	gp-gs	min/avg	fg-fga	pct	fg-fga	pct	ft-fta	pct	off	def	tot	avg	pf	fo	ast	to	blk	stl	pts	avg
2017-18	9-0	40/4.4	4-9	.444	0-2	.000	1-2	.500	0	3	3	0.3	10	0	1	3	0	1	9	1.0
TOTAL	9-0	40/4.4	4-9	.444	0-2	.000	1-2	.500	0	3	3	0.3	10	0	1	3	0	1	9	1.0

			Total		3-Point		F-Throw												Scori	ng
Season	gp-gs	min/avg	fg-fga	pct	fg-fga	pct	ft-fta	pct	off	def	tot	avg	pf	fo	ast	to	blk	stl	pts	avg
2017-18	21-0	202/9.6	18-46	.391	8-26	.308	6-8	.750	3	19	22	1.0	26	0	20	8	0	3	50	2.4
2018-19	14-0	110/7.9	13-31	.419	5-16	.313	6-7	.857	0	9	9	0.6	15	0	7	4	0	4	37	2.6
TOTAL	35-0	312/8.9	31-77	.403	13-42	.310	12-15	.800	3	28	31	0.9	41	0	27	12	0	7	87	2.5



#12 JUSTIN COLEMAN

SENIOR » GUARD » 5-10 » 170 BIRMINGHAM, ALA. (SAMFORD UNIVERSITY)

- Has started 14 games for Arizona this season; 2nd on team with 46 assists
- All-Tournament Team selection at Maui Invitational; Averaged 20.7 PPG in tourney
- Voted captain for the season by his teammates and coaches
- Second Team All-Southern Conference last season
 - Finished 2017-18 season with 210 assists, two shy of Samford record

GAME-BY-GAME

				Tota	ı	3-Point	ters	Free th	rows		Rebou	nds								
Opponent	Date	gs	min	fg-fga	pct	3fg-fga	pct	ft-fta	pct	off	def	tot	avg	pf	а	t/o	blk	stl	pts	avg
HOUSTON BAPTIST	11/07/18	*	25	3-4	.750	0-0	.000	2-2	1.000	0	3	3	3.0	2	2	4	0	2	8	8.0
CAL POLY	11/11/18	*	23	1-7	.143	1-3	.333	0-0	.000	0	1	1	2.0	2	3	0	0	1	3	5.5
UTEP	11/14/18	*	26	3-8	.375	0-3	.000	1-3	.333	0	3	3	2.3	3	4	1	0	0	7	6.0
vs Iowa St.	11/19/18	*	34	7-13	.538	4-8	.500	0-0	.000	0	1	1	2.0	0	3	1	0	1	18	9.0
vs Gonzaga	11/20/18	*	32	7-12	.583	6-9	.667	8-8	1.000	1	0	1	1.8	0	1	3	0	1	28	12.8
vs Auburn	11/21/18	*	34	6-10	.600	4-7	.571	0-0	.000	0	1	1	1.7	3	5	1	0	0	16	13.3
GA. SOUTHERN	11/29/18	*	26	2-4	.500	0-1	.000	1-2	.500	0	1	1	1.6	3	3	1	0	1	5	12.1
at UConn	12/02/18	*	28	3-7	.429	0-3	.000	0-0	.000	0	3	3	1.8	3	2	4	0	3	6	11.4
UTAH VALLEY	12/06/18	*	24	3-6	.500	1-2	.500	8-8	1.000	0	0	0	1.6	4	3	1	0	0	15	11.8
at Alabama	12/9/18	*	35	2-5	.400	0-1	.000	4-4	1.000	0	5	5	1.9	4	6	5	0	3	8	11.4
BAYLOR	12/15/18	*	34	2-6	.333	1-4	.250	2-2	1.000	0	1	1	1.8	1	3	0	0	0	7	11.0
MONTANA	12/19/18	*	30	3-6	.500	0-0	.000	0-1	.000	0	3	3	1.9	2	4	2	0	0	6	10.6
UC DAVIS	12/22/18	*	25	1-4	.250	1-2	.500	1-2	.500	0	2	2	1.9	4	2	0	0	0	4	10.1
COLORADO	01/03/19		4	0-1	.000	0-0	.000	0-0	.000	0	1	1	1.9	0	2	1	0	0	0	9.4
UTAH	01/05/19	*	33	1-8	.125	0-3	.000	2-3	.667	0	3	3	1.9	2	3	3	0	1	4	9.0
Totals		14	413	44-101	.436	18-46	.391	29-35	.829	1	28	29	1.9	33	46	27	0	13	135	9.0

Games played: 15 Minutes/game: 27.5 Points/game: 9.0 FG Pct: 43.6 3FG Pct: 39.1 FT Pct: 82.9 Rebounds/game: 1.9 Assists/game: 3.1 Turnovers/game: 1.8 Assist/turnover ratio: 1.7 Steals/game: 0.9

3-Point

SEASON HIGHS

Points	28 vs. Gonzaga (11-20-18)
Total Rebounds	5 at Alabama (12-9-18)
Offensive Rebs	1 vs. Gonzaga (11-20-18)
Defensive Rebs	5 at Alabama (12-9-18)
Field Goals	
Field Goal Att	13 vs. Iowa State (11-19-18)
3-Point Field Goals	6 vs. Gonzaga (11-20-18)
3-Point Field Goal Att	9 vs. Gonzaga (11-20-18)
Free Throws	
Free Throw Att	
Assists	6 at Alabama (12-9-18)
Blocks	N/A
Steals	3 (2x) last time at Alabama (12-9-18)
Minutes	35 at Alabama (12-9-18)

CAREER HIGHS (With Samford University and Arizona)

Points	28 (2x) last time vs. Gonzaga (11-20-18)
Total Rebounds	8 at East Tennessee State (2-1-18)
Offensive Rebs	2 (2x) last time at Memphis (12-5-17)
Defensive Rebs7 (2x) last time at East Tennessee State (2-1-18)
Field Goals	12 vs. Chattanooga (12-30-17)
Field Goal Att	17 at East Tennessee State (2-1-18)
3-Point Field Goals	6 vs. Gonzaga (11-20-18)
3-Point Field Goal Att	
Free Throws	9 vs. Chattanooga (3-2-18)
Free Throw Att	11 vs. Chattanooga (3-2-18)
Assists	15 vs. Chattanooga (3-2-18)
Blocks	N/A
Steals	3 (6x) last time at UConn (12-2-18)
Minutes	40 at East Tennessee State (2-1-18)

SPECIALTY STATS

	<u>Season</u>	Career
20-Point games	1	8
Double-Doubles		4
Double-digit scoring games	4	40

CONFERENCE CAREER STATS

				3-Point				Re	ebs								
Year G-S	Min/Avg	FG-FGA	Pct	FG-FGA	Pct	FT-FTA	Pct	0	D	Tot	AVG	AST	TO	BLK	STL	PF-D	PTS/AVG
2014-15 (SEC) 18-3	298/16.5	15-72	.208	12-54	.222	27-36	.750	4	14	18	1.0	21	15	0	10	20-0	69/3.8
2015-16 (SEC) 18-2	463/25.7	34-117	.291	19-69	.275	34-39	.872	2	30	32	1.8	54	28	0	10	27-0	121/6.7
2017-18 (SoCon)18-17	619/34.4	84-194	.433	32-89	.360	57-68	.838	5	48	53	2.9	128	51	0	18	23-0	257/14.3

CONFERENCE CAREER STATS (With University of Arizona)

			Total		3-Point		F-Throws	S		Rebo	unds								Scori	ng
Season	gp-gs	min/avg	fg-fga	pct	fg-fga	pct	ft-fta	pct	off	def	tot	avg	pf	fo	ast	to	blk	stl	pts	avg
2018-19	2-1	37/18.5	1-9	.111	0-3	.000	2-3	.667	0	4	4	2.0	2	0	5	4	0	1	4	2.0
TOTAL	2-1	37/18.5	1-9	.111	0-3	.000	2-3	.667	0	4	4	2.0	2	0	5	4	0	1	4	2.0


Rebs

CAREER STATS

Year	G-S	Min/Avg	FG-FGA	Pct	FG-FGA	Pct	FT-FTA	Pct	0	D	Tot	AVG	AST	TO	BLK	STL	PF-D	PTS/AVG
2014-15	34-9	614/18.1	41-158	.259	26-109	.239	39-52	.750	8	28	36	1.1	48	37	0	19	33-0	147/4.3
2015-16	33-7	866/26.2	73-243	.300	41-147	.272	73-82	.890	8	57	65	2.0	110	65	0	23	47-0	259/7.8
2017-18	32-27	1040/32.5	146-336	.435	57-157	.370	83-103	.806	11	78	89	2.8	210	87	0	37	41-0	432/13.5
TOTAL	99-43	2520/25.5	260-737	.353	124-413	.300	195-237	.823	27	163	190	1.9	368	189	0	79	121-0	838-8.5

CAREER STATS (With University of Arizona)

			Total		3-Point		F-Throws			Rebo	unds								Scori	ng
Season	gp-gs	min/avg	fg-fga	pct	fg-fga	pct	ft-fta	pct	off	def	tot	avg	pf	fo	ast	to	blk	stl	pts	avg
2018-19	15-14	413/27.5	44-101	.436	18-46	.391	29-35	.829	1	28	29	1.9	33	0	46	27	0	13	135	9.0
TOTAL	15-14	413/27.5	44-101	.436	18-46	.391	29-35	.829	1	28	29	1.9	33	Λ	46	27	Λ	13	135	9.0



#55 JAKE DESJARDINS

JUNIOR » FORWARD » 6-6 » 215 HENDERSON, NEV. (CORONADO HS)

- Posted a career high three points and four rebounds in opener versus HBU
- Awarded a scholarship prior to the 2018-19 season by head coach Sean Miller
- Walked on for two seasons at Arizona in 2016-17 and 2017-18
 - 2015-16 First Team All-State selection by the Las Vegas Review-Journal

GAME-BY-GAME

				Tota	1	3-Point	ers	Free th	rows		Rebou	nds								
Opponent	Date	gs	min	fg-fga	pct	3fg-fga	pct	ft-fta	pct	off	def	tot	avg	pf	а	t/o	blk	stl	pts	avg
HOUSTON BAPTIST	11/07/18		5	1-2	.500	0-0	.000	1-2	.500	2	2	4	4.0	1	0	0	0	0	3	3.0
CAL POLY	11/11/18		4	0-3	.000	0-0	.000	1-2	.500	2	0	2	3.0	1	0	0	0	0	1	2.0
GA. SOUTHERN	11/29/18		1	0-0	.000	0-0	.000	0-0	.000	0	0	0	2.0	0	1	0	0	0	0	1.3
Totals		0	10	1-5	.200	0-0	.000	2-4	.500	4	2	6	2.0	2	1	0	0	0	4	1.3

Games played: 3 Minutes/game: 3.3 Points/game: 1.3 FG Pct: 20.0 FT Pct: 50.0 Rebounds/game: 2.0 Assists/game: 0.3 Assist/turnover ratio: 99.9

SEASON HIGHS

Points	3 vs. Houston Baptist (11-7-18)
Total Rebounds	4 vs. Houston Baptist (11-7-18)
Offensive Rebs	2 (2x) last time vs. Cal Poly (11-11-18)
Defensive Rebs	2 vs. Houston Baptist (11-7-18)
Field Goals	1 vs. Houston Baptist (11-7-18)
Field Goal Att	3 vs. Cal Poly (11-11-18)
3-Point Field Goals	N/A
3-Point Field Goal Att	N/A
Free Throws	1 vs. Houston Baptist (11-7-18)
Free Throw Att	2 vs. Houston Baptist (11-7-18)
Assists	1 vs. Georgia Southern (11-29-18)
Blocks	N/A
Steals	N/A
Minutes	5 vs. Houston Baptist (11-7-18)

CAREER HIGHS

Doints	2 vs. Houston Pantist (11 7 10)
	3 vs. Houston Baptist (11-7-18)
Total Rebounds	4 vs. Houston Baptist (11-7-18)
Offensive Rebs	2 (2x) last time vs. Cal Poly (11-11-18)
Defensive Rebs	
Field Goals	1 (2x) last time vs. Houston Baptist (11-7-18)
Field Goal Att	3 vs. Cal Poly (11-11-18)
3-Point Field Goals	N/A
3-Point Field Goal Att.	N/A
Free Throws	2 vs. New Mexico (12-20-16)
Free Throw Att	2 (2x) last time vs. Houston Baptist (11-7-18)
Assists	1(2x) last time vs. Georgia Southern (11-29-18)
Blocks	N/A
Steals	N/A
Minutes	5 (2x) last time vs. Houston Baptist (11-7-18)

SPECIALTY STATS

<u>Season</u> <u>Career</u>

CONFERENCE CAREER STATS

		- 1	Lotal	ĺ	3-Point	- 1	F-Ihrow	'S		Rebo	ounds								Scori	ng
Season	gp-gs	min/avg	fg-fga	pct	fg-fga	pct	ft-fta	pct	off	def	tot	avg	pf	fo	ast	to	blk	stl	pts	avg
2016-17	2-0	3/1.5	0-0	.000	0-0	.000	0-0	.000	0	0	0	0.0	1	0	0	0	0	0	0	0.0
2017-18	1-0	1/1.0	0-1	.000	0-0	.000	0-0	.000	0	0	0	0.0	0	0	0	0	0	0	0	0.0
TOTAL	3-0	4/1.3	0-1	.000	0-0	.000	0-0	.000	0	0	0	0.0	1	0	0	0	0	0	0	0.0

		_	Total		3-Point		F-Throv	VS		Rebo	unds								Scori	ng
Season	gp-gs	min/avg	fg-fga	pct	fg-fga	pct	ft-fta	pct	off	def	tot	avg	pf	fo	ast	to	blk	stl	pts	avg
2016-17	7-0	12/1.7	0-2	.000	0-0	.000	2-2	1.000	0	1	1	0.1	3	0	0	2	0	0	2	0.3
2017-18	3-0	7/2.3	1-2	.500	0-0	.000	0-0	.000	0	3	3	1.0	2	0	1	1	0	0	2	0.7
2018-19	3-0	10/3.3	1-5	.200	0-0	.000	2-4	.500	4	2	6	2.0	2	0	1	0	0	0	4	1.3
TOTAL	13-0	29/2.2	2-9	.222	0-0	.000	4-6	.667	4	6	10	0.8	7	0	2	3	0	0	8	0.6



#1 DEVONAIRE DOUTRIVE

FRESHMAN » GUARD » 6-5 » 175 DALLAS, TEXAS (BIRMINGHAM HS (CALIF.))

- Saw extended action against Georgia Southern; scoring 8 points in 11 minutes Played a career-high 12 minutes in Pac-12 opener versus Colorado
- Consensus Top 100 recruit for the 2018 recruiting class by major scouting service
 - Considered a top ten prospect for the state of California
 - From a Pac-12 family with brothers playing basketball at California and Utah.

GAME-BY-GAME

				Tota	al	3-Pointers		Free th	rows		Rebou	nds								
Opponent	Date	gs	min	fg-fga	pct	3fg-fga	pct	ft-fta	pct	off	def	tot	avg	pf	а	t/o	blk	stl	pts	avg
HOUSTON BAPTIST	11/07/18		7	2-2	1.000	1-1	1.000	0-0	.000	0	0	0	0.0	0	1	0	0	0	5	5.0
CAL POLY	11/11/18		8	1-2	.500	0-0	.000	0-2	.000	0	3	3	1.5	0	0	0	0	0	2	3.5
UTEP	11/14/18		6	1-1	1.000	0-0	.000	0-0	.000	0	0	0	1.0	0	0	0	0	0	2	3.0
vs Auburn	11/21/18		1	0-0	.000	0-0	.000	0-0	.000	0	0	0	0.8	0	0	0	0	0	0	2.3
GA. SOUTHERN	11/29/18		11	4-6	.667	0-0	.000	0-0	.000	1	2	3	1.2	1	2	0	0	0	8	3.4
at Alabama	12/9/18		dnp	-	-	-	-	-	-	-	-	-	-	-	-	-	-	-	-	-
MONTANA	12/19/18		8	1-2	.500	0-0	.000	0-0	.000	0	0	0	1.0	0	0	1	0	0	2	3.2
UC DAVIS	12/22/18		4	0-1	.000	0-1	.000	0-0	.000	2	0	2	1.1	0	1	0	0	0	0	2.7
COLORADO	01/03/19		12	3-5	.600	0-1	.000	2-2	1.000	3	1	4	1.5	1	0	3	0	0	8	3.4
UTAH	01/05/19		6	1-1	1.000	0-0	.000	0-0	.000	1	0	1	1.4	0	0	0	0	0	2	3.2
Totals		0	63	13-20	.650	1-3	.333	2-4	.500	7	6	13	1.4	2	4	4	0	0	29	3.2

Games played: 9 Minutes/game: 7.0 Points/game: 3.2 FG Pct: 65.0 3FG Pct: 33.3 FT Pct: 50.0

Rebounds/game: 1.4 Assists/game: 0.4 Turnovers/game: 0.4 Assist/turnover ratio: 1.0

SEASON HIGHS

Points	8 (2x) last time vs. Colorado (1-3-19)
Total Rebounds	4 vs. Colorado (1-3-19)
Offensive Rebs	3 vs. Colorado (1-3-19)
Defensive Rebs	3 vs. Cal Poly (11-11-18)
Field Goals	4 vs. Georgia Southern (11-29-18)
Field Goal Att	6 vs. Georgia Southern (11-29-18)
3-Point Field Goals	
3-Point Field Goal Att	1 (3x) last time vs. Colorado (1-3-19)
Free Throws	2 vs. Colorado (1-3-19)
Free Throw Att	2 (2x) last time vs. Colorado (1-3-19)
Assists	2 vs. Georgia Southern (11-29-18)
Blocks	N/A
Steals	N/A
Minutes	

CAREER HIGHS

Points	8 (2x) last time vs. Colorado (1-3-19)
Total Rebounds	4 vs. Colorado (1-3-19)
Offensive Rebs	3 vs. Colorado (1-3-19)
Defensive Rebs	3 vs. Cal Poly (11-11-18)
Field Goals	4 vs. Georgia Southern (11-29-18)
Field Goal Att	6 vs. Georgia Southern (11-29-18)
3-Point Field Goals	1 vs. Houston Baptist (11-7-18)
3-Point Field Goal Att	1 vs. Houston Baptist (11-7-18)
Free Throws	2 vs. Colorado (1-3-19)
Free Throw Att	2 vs. Cal Poly (11-11-18)
Assists	2 vs. Georgia Southern (11-29-18)
Blocks	N/A
Steals	N/A
Minutes	12 vs. Colorado (1-3-19)

SPECIALTY STATS

Season Career

CONFERENCE CAREER STATS

			Total		3-Point		F-Throv	VS		Rebo	unds								Scori	ng
Season	gp-gs	min/avg	fg-fga	pct	fg-fga	pct	ft-fta	pct	off	def	tot	avg	pf	fo	ast	to	blk	stl	pts	avg
2018-19	2-0	18/9.0	4-6	.667	0-1	.000	2-2	1.000	4	1	5	2.5	1	0	0	3	0	0	10	5.0
TOTAL	2-0	18/9.0	4-6	.667	0-1	.000	2-2	1.000	4	1	5	2.5	1	0	0	3	0	0	10	5.0

			Total		3-Point		F-Throw	s		Rebo	unds								Scori	ng
Season	gp-gs	min/avg	fg-fga	pct	fg-fga	pct	ft-fta	pct	off	def	tot	avg	pf	fo	ast	to	blk	stl	pts	avg
2018-19	9-0	63/7.0	13-20	.650	1-3	.333	2-4	.500	7	6	13	1.4	2	0	4	4	0	0	29	3.2
TOTAL	9-0	63/7.0	13-20	.650	1-3	.333	2-4	.500	7	6	13	1.4	2	0	4	4	0	0	29	3.2



#4 CHASE JETER

RS-JUNIOR » CENTER » 6-10 » 230 LAS VEGAS, NEV. (DUKE)

- Has scored in double figures in 11 of the first 15 games this season
- Notched four double-doubles in first 15
- Leads the team in rebounds and is second in field goals made
- Voted captain for the 2018-19 season by players and coaches
 - Redshirted in 2017-18 after transferring from Duke but practiced every day with the team

GAME-BY-GAME

				Tota	al	3-Point	ers	Free th	rows		Rebou	inds								
Opponent	Date	gs	min	fg-fga	pct	3fg-fga	pct	ft-fta	pct	off	def	tot	avg	pf	а	t/o	blk	stl	pts	avg
HOUSTON BAPTIST	11/07/18	*	20	4-5	.800	0-0	.000	3-5	.600	1	9	10	10.0	2	0	1	0	1	11	11.0
CAL POLY	11/11/18	*	23	6-10	.600	0-0	.000	4-4	1.000	3	3	6	8.0	1	0	3	0	1	16	13.5
UTEP	11/14/18	*	25	7-9	.778	0-0	.000	1-3	.333	1	4	5	7.0	3	0	0	2	0	15	14.0
vs Iowa St.	11/19/18	*	32	5-7	.714	0-0	.000	0-2	.000	3	9	12	8.3	4	0	0	2	0	10	13.0
vs Gonzaga	11/20/18	*	19	1-4	.250	0-0	.000	1-2	.500	1	4	5	7.6	5	0	1	0	0	3	11.0
vs Auburn	11/21/18	*	30	5-9	.556	0-0	.000	4-6	.667	3	2	5	7.2	4	1	3	0	1	14	11.5
GA. SOUTHERN	11/29/18	*	18	4-4	1.000	0-0	.000	10-12	.833	1	9	10	7.6	1	0	2	2	1	18	12.4
at UConn	12/02/18	*	25	6-9	.667	0-0	.000	2-4	.500	1	6	7	7.5	5	0	2	1	1	14	12.6
UTAH VALLEY	12/06/18	*	25	2-3	.667	0-0	.000	0-0	.000	1	8	9	7.7	3	2	0	1	1	4	11.7
at Alabama	12/9/18	*	34	9-16	.563	0-0	.000	1-3	.333	4	5	9	7.8	4	0	0	2	0	19	12.4
BAYLOR	12/15/18	*	26	3-4	.750	0-0	.000	0-3	.000	1	1	2	7.3	4	1	2	0	3	6	11.8
MONTANA	12/19/18	*	25	9-15	.600	0-0	.000	3-4	.750	2	4	6	7.2	0	0	3	0	0	21	12.6
UC DAVIS	12/22/18	*	28	6-7	.857	0-0	.000	4-6	.667	2	3	5	7.0	4	1	1	0	0	16	12.8
COLORADO	01/03/19	*	31	3-6	.500	0-0	.000	1-1	1.000	1	7	8	7.1	3	0	0	2	1	7	12.4
UTAH	01/05/19	*	39	8-12	.667	0-0	.000	5-7	.714	4	9	13	7.5	3	4	2	0	0	21	13.0
Totals		15	400	78-120	.650	0-0	.000	39-62	.629	29	83	112	7.5	46	9	20	12	10	195	13.0

Games played: 15 Minutes/game: 26.7 Points/game: 13.0 FT Pct: 62.9

Rebounds/game: 7.5 Assists/game: 0.6 Turnovers/game: 1.3 Steals/game: 0.7 Blocks/game: 0.8

SEASON HIGHS

Points	
Total Rebounds	
Offensive Rebs	4 (2x) last time vs. Utah (1-5-19)
Defensive Rebs	
Field Goals	9 (2x) last time vs. Montana (12-19-18)
Field Goal Att	16 at Alabama (12-9-18)
3-Point Field Goals	N/A
3-Point Field Goal Att	N/A
Free Throws	
Free Throw Att	
Assists	4 vs. Utah (1-5-19)
Blocks	2 (5x) last time vs. Colorado (1-3-19)
Steals	3 vs. Baylor (12-15-18)
Minutes	

CAREER HIGHS

Points	21 (2x) last time vs. Utah (1-5-19)
Total Rebounds	13 vs. Utah (1-5-19)
Offensive Rebs	5 vs. Marist (11-11-16)
Defensive Rebs	
Field Goals	9 (2x) last time vs. Montana (12-19-18)
Field Goal Att	16 at Alabama (12-9-18)
3-Point Field Goals	N/A
3-Point Field Goal Att	N/A
Free Throws	
Free Throw Att	
Assists	4 vs. Utah (1-5-19)
Blocks	3 (2x) last time vs. Kansas (11-15-16)
Steals	3 (2x) last time 3 vs. Baylor (12-15-18)
Minutes	39 vs. Utah (1-5-19)

SPECIALTY STATS

Double-digit scoring games Double-digit rebounding games Double-Doubles

Season

Arizona Career 4

CONFERENCE CAREER STATS

					3-Point				Re	ebs								
Year G	i-S	Min/Avg	FG-FGA	Pct	FG-FGA	Pct	FT-FTA	Pct	0	D	Tot	AVG	AST	TO	BLK	STL	PF-D	PTS/AVG
2015-16 (ACC) 16	6-0	100/6.3	5-10	.500	0-0	.000	7-13	.538	7	12	19	1.2	1	6	2	1	29-1	17/1.1
2016-17 (ACC) 3	3-0	48/16.0	0-2	.000	0-0	.000	1-3	.333	4	5	9	3.0	0	3	4	1	6-0	1/0.3

CONFERENCE CAREER STATS (With University of Arizona)

Season	gp-gs	min/avg	fg-fga	pct	fg-fga	pct	ft-fta	pct	off	def	tot	avg	pf	fo	ast	to	blk	stl	pts	avg
2018-19	2-2	70/35.0	11-18	.611	0-0	.000	6-8	.750	5	16	21	10.5	6	0	4	2	2	1	28	14.0
TOTAL	2-2	70/35.0	11-18	.611	0-0	.000	6-8	.750	5	16	21	10.5	6	0	4	2	2	1	28	14.0

CAREER STATS

					3-Point				Re	ebs								
Year	G-S	Min/Avg	FG-FGA	Pct	FG-FGA	Pct	FT-FTA	Pct	0	D	Tot	AVG	AST	TO	BLK	STL	PF-D	PTS/AVG
2015-16	31-0	245/7.9	20-36	.556	0-0	.000	20-37	.541	24	34	58	1.9	4	19	9	3	57-2	60/1.9
2016-17	16-6	238/14.9	13-26	.500	0-0	.000	15-27	.556	18	25	43	2.7	6	17	17	7	31-0	41/2.6
TOTAL	47-6	483/10.3	33-62	.532	0-0	.000	35-64	.547	42	59	111	2.4	10	36	26	10	88-2	101/2.1

CAREER STATS (With University of Arizona)

			Total		3-Point		F-Throw	'S		Rebo	unds								Scori	ng
Season	gp-gs	min/avg	fg-fga	pct	fg-fga	pct	ft-fta	pct	off	def	tot	avg	pf	fo	ast	to	blk	stl	pts	avg
2018-19	15-15	400/26.7	78-120	.650	0-0	.000	39-62	.629	29	83	112	7.5	46	2	9	20	12	10	195	13.0
TOTAL	15-15	400/26.7	78-120	.650	0-0	.000	39-62	.629	29	83	112	7.5	46	2	9	20	12	10	195	13.0



#11 IRA LEE

SOPHOMORE » FORWARD » 6-7 » 235 LOS ANGELES, CALIF. (CROSSROADS SCHOOL)

- Played a season-high 22 minutes against Georgia Southern
- Posted a career-high four assists against Georgia Southern
- Member of the ESPN Top 100 of the 2017 recruiting class Rated as a top ten prospect at his position in the nation
- His father, Zeph Lee, played running back and defensive back for the Los Angeles Raiders

GAME-BY-GAME

			Tot	al	3-Point	ers	Free th	rows		Rebou	nds								
Opponent	Date	gs min	fg-fga	pct	3fg-fga	pct	ft-fta	pct	off	def	tot	avg	pf	а	t/o	blk	stl	pts	avg
CAL POLY	11/11/18	14	3-6	.500	0-0	.000	0-0	.000	2	6	8	8.0	5	0	0	0	0	6	6.0
UTEP	11/14/18	15	3-5	.600	0-1	.000	1-2	.500	3	4	7	7.5	2	0	2	1	0	7	6.5
vs Iowa St.	11/19/18	14	1-1	1.000	0-0	.000	2-2	1.000	1	1	2	5.7	2	0	1	0	1	4	5.7
vs Gonzaga	11/20/18	17	1-3	.333	0-0	.000	5-6	.833	0	6	6	5.8	4	0	4	0	0	7	6.0
vs Auburn	11/21/18	19	0-1	.000	0-0	.000	2-2	1.000	0	1	1	4.8	2	0	3	0	0	2	5.2
GA. SOUTHERN	11/29/18	22	2-3	.667	0-0	.000	1-2	.500	1	5	6	5.0	2	4	0	1	0	5	5.2
at UConn	12/02/18	11	1-2	.500	0-0	.000	0-0	.000	2	1	3	4.7	2	1	2	1	1	2	4.7
UTAH VALLEY	12/06/18	8	0-0	.000	0-0	.000	0-0	.000	1	0	1	4.3	1	0	4	0	0	0	4.1
at Alabama	12/9/18	5	1-2	.500	0-0	.000	0-0	.000	0	0	0	3.8	1	0	2	0	0	2	3.9
BAYLOR	12/15/18	20	2-5	.400	0-0	.000	0-0	.000	0	5	5	3.9	3	0	1	1	0	4	3.9
MONTANA	12/19/18	12	3-3	1.000	0-0	.000	1-2	.500	0	6	6	4.1	0	0	1	1	0	7	4.2
UC DAVIS	12/22/18	12	3-6	.500	0-0	.000	2-2	1.000	2	0	2	3.9	2	1	0	0	0	8	4.5
COLORADO	01/03/19	13	2-3	.667	0-1	.000	1-1	1.000	1	2	3	3.8	0	1	0	1	0	5	4.5
UTAH	01/05/19	13	2-3	.667	0-0	.000	2-2	1.000	0	0	0	3.6	0	0	0	1	1	6	4.6
Totals		0 195	24-43	.558	0-2	.000	17-21	.810	13	37	50	3.6	26	7	20	7	3	65	4.6

Games played: 14 Minutes/game: 13.9 Points/game: 4.6 FG Pct: 55.8 3FG Pct: 0.0 FT Pct: 81.0

Rebounds/game: 3.6 Assists/game: 0.5 Turnovers/game: 1.4 Assist/turnover ratio: 0.4 Steals/game: 0.2 Blocks/game: 0.5

SEASON HIGHS

Points	8 vs. UC Davis (12-22-18)
Total Rebounds	8 vs. Cal Poly (11-11-18)
Offensive Rebs	3 vs. UTEP (11-14-18)
Defensive Rebs	6 (3x) last time vs. Montana (12-19-18)
Field Goals	3 (4x) last time vs. UC Davis (12-22-18)
Field Goal Att	6 (2x) last time vs. UC Davis (12-22-18)
3-Point Field Goals	N/A
3-Point Field Goal Att	1 vs. UTEP (11-14-18)
Free Throws	5 vs. Gonzaga (11-20-18)
	6 vs. Gonzaga (11-20-18)
Assists	4 vs. Georgia Southern (11-29-18)
Blocks	1 (7x) last time vs. Utah (1-5-19)
Steals	1 (2x) last time at UConn (12-2-18)
Minutes	22 vs. Georgia Southern (11-29-18)

CAREER HIGHS

3 (2x) last time vs. UTEP (11-14-18)
6 (3x) last time vs. Montana (12-19-18)
5 vs. Long Beach State (11-29-17)
5 vs. Gonzaga (11-20-18)
6 (2x) last time vs. Gonzaga (11-20-18)
2 (3x) last time at Stanford (1-20-18)
last time vs. Georgia Southern (11-29-18)

SPECIALTY STATS

Double-digit scoring games Led UA in blocks Led UA in steals Led UA in rebounds


<u>Season</u> 2

Career

CONFERENCE CAREER STATS

			Total		3-Point		F-Throv	WS		Rebo	unds								Scori	ng
Season	gp-gs	min/avg	fg-fga	pct	fg-fga	pct	ft-fta	pct	off	def	tot	avg	pf	fo	ast	to	blk	stl	pts	avg
2017-18	13-0	86/6.6	4-8	.500	0-0	.000	6-11	.545	2	15	17	1.3	19	1	2	2	5	0	14	1.1
2018-19	2-0	26/13.0	4-6	.667	0-1	.000	3-3	1.000	1	2	3	1.5	0	0	1	0	2	1	11	5.5

			Total		3-Point		F-Throw	/S		Rebo	unds								Scori	ng
Season	gp-gs	min/avg	fg-fga	pct	fg-fga	pct	ft-fta	pct	off	def	tot	avg	pf	fo	ast	to	blk	stl	pts	avg
2017-18	27-0	276/10.2	24-52	.462	1-2	.500	15-25	.600	19	43	62	2.3	50	2	10	13	12	5	64	2.4
2018-19	14-0	195/13.9	24-43	.558	0-2	.000	17-21	.810	13	37	50	3.6	26	1	7	20	7	3	65	4.6
TOTAL	41-0	471/11.5	48-95	.505	1-4	.250	32-46	.696	32	80	112	2.7	76	3	17	33	19	8	129	3.1



#10 RYAN LUTHER

SENIOR » FORWARD » 6-9 » 225 GIBSONIA, PA. (PITTSBURGH)

- Has appeared in all 15 games this season, with six starts
- Grad transfer who averaged 12.7 points and 10.1 rebounds per game last year before injury
 - Set a UA record on bench press with 25 reps of 185 pounds
- Two-time Academic All-ACC selection and NABC Honors Court selection
 - Set a Pitt Basketball record with 15 consecutive made field goals in 2016-17

GAME-BY-GAME

				Tota	al	3-Poin	iters	Free th	rows		Rebou	nds								
Opponent	Date	gs	min	fg-fga	pct	3fg-fga	pct	ft-fta	pct	off	def	tot	avg	pf	а	t/o	blk	stl	pts	avg
HOUSTON BAPTIST	11/07/18	*	25	3-7	.429	0-3	.000	0-1	.000	2	6	8	8.0	4	2	2	0	1	6	6.0
CAL POLY	11/11/18	*	20	7-9	.778	3-5	.600	0-0	.000	2	3	5	6.5	0	1	1	0	3	17	11.5
UTEP	11/14/18	*	24	1-2	.500	1-2	.500	0-0	.000	1	5	6	6.3	2	1	0	1	1	3	8.7
vs Iowa St.	11/19/18	*	29	4-8	.500	2-5	.400	2-2	1.000	3	5	8	6.8	3	0	1	0	3	12	9.5
vs Gonzaga	11/20/18	*	30	0-2	.000	0-1	.000	0-0	.000	1	7	8	7.0	4	0	3	0	1	0	7.6
vs Auburn	11/21/18	*	22	0-3	.000	0-1	.000	0-0	.000	1	2	3	6.3	1	1	0	0	0	0	6.3
GA. SOUTHERN	11/29/18		15	3-5	.600	2-3	.667	0-0	.000	1	0	1	5.6	2	1	1	0	1	8	6.6
at UConn	12/02/18		20	3-7	.429	0-2	.000	4-5	.800	2	2	4	5.4	2	1	0	0	0	10	7.0
UTAH VALLEY	12/06/18		21	3-5	.600	1-2	.500	0-0	.000	1	2	3	5.1	2	0	1	0	0	7	7.0
at Alabama	12/9/18		19	2-6	.333	0-2	.000	0-0	.000	4	2	6	5.2	1	0	2	1	1	4	6.7
BAYLOR	12/15/18		19	0-1	.000	0-1	.000	0-0	.000	0	1	1	4.8	4	1	1	0	0	0	6.1
MONTANA	12/19/18		22	1-6	.167	1-3	.333	0-0	.000	4	2	6	4.9	2	2	1	1	0	3	5.8
UC DAVIS	12/22/18		16	2-3	.667	2-2	1.000	0-0	.000	0	0	0	4.5	2	0	0	0	0	6	5.8
COLORADO	01/03/19		20	1-3	.333	1-2	.500	0-0	.000	1	1	2	4.4	2	2	0	0	2	3	5.6
UTAH	01/05/19		18	2-2	1.000	2-2	1.000	2-4	.500	1	1	2	4.2	3	0	2	0	1	8	5.8
Totals		6	320	32-69	.464	15-36	.417	8-12	.667	24	39	63	4.2	34	12	15	3	14	87	5.8

Games played: 15 Minutes/game: 21.3 Points/game: 5.8 FG Pct: 46.4 3FG Pct: 41.7 FT Pct: 66.7 Rebounds/game: 4.2 Assists/game: 0.8 Turnovers/game: 1.0 Assist/turnover ratio: 0.8 Steals/game: 0.9 Blocks/game: 0.2

SPECIALTY STATS

20-Point Games
Double-digit scoring games 3
10+ Rebounds
Double-Doubles
Led UA in scoring 1

CONFERENCE CAREER STATS

SEASON HIGHS

Points	17 vs. Cal Poly (11-11-18)
Total Rebounds	8 (3x) last time vs. Gonzaga (11-20-18)
Offensive Rebs	4 (2x) last time vs. Montana (12-19-18)
Defensive Rebs	7 vs. Gonzaga (11-20-18)
Field Goals	7 vs. Cal Poly (11-11-18)
Field Goal Att	9 vs. Cal Poly (11-11-18)
3-Point Field Goals	3 vs. Cal Poly (11-11-18)
3-Point Field Goal Att	5 (2x) last time vs. Iowa State (11-19-18)
Free Throws	4 at UConn (12-2-18)
Free Throw Att	5 at UConn (12-2-18)
Assists	
Blocks	1 (3x) last time vs. Montana (12-19-18)
Steals	3 (2x) last time vs. Iowa State (11-19-18)
Minutes	30 vs. Gonzaga (11-20-18)

CAREER HIGHS

Points	20 vs. Rice (12-17-16)
Total Rebounds	16 vs. Mount St. Mary's (12-5-17)
Offensive Rebs	8 vs. Mount St. Mary's (12-5-17)
Defensive Rebs	8 (3x) last time vs. West Virginia (12-9-17)
Field Goals	8 (2x) last time vs. Montana (11-13-17)
Field Goal Att	15 (2x) last time vs. Duquesne (12-1-17)
3-Point Field Goals	
3-Point Field Goal Att	5 (3x) last time vs. lowa State (11-19-18)
Free Throws	8 vs. Lehigh (11-25-17)
Free Throw Att	9 vs. Lehigh (11-25-17)
Assists	5 vs. High Point (11-28-17)
Blocks	3 (3x) last time vs. High Point (11-28-17)
Steals	3 (4x) last time vs. lowa State (11-19-18)
Minutes	37 vs. Duquesne (12-1-17)

					3-Point Rebs													
Year	G-S	Min/Avg	FG-FGA	Pct	FG-FGA	Pct	FT-FTA	Pct	0	D	Tot	AVG	AST	TO	BLK	STL	PF-D	PTS/AVG
2014-15 (AC	C) 10-0	39/3.9	1-5	.200	0-1	.000	0-0	.000	3	4	7	0.7	0	1	1	0	6-0	2/0.2
2015-16 (AC	C) 17-0	238/14.0	36-61	.590	7-10	.700	12-15	.800	23	22	45	2.6	9	18	4	10	28-0	91/5.4
2016-17 (AC	C) 6-1	111/18.5	8-18	.444	2-5	.400	7-10	.700	9	10	19	3.2	3	13	3	2	15-0	25/4.2
2017-18 (AC	C) -	-	-	-	-	-	-	-	-	-	-	-	-	-	-	-	-	-

CAREER STATS (With University of Arizona) Season gp-gs min/avgl fg-fga pctl ft-fta pctl off def tot avgl pf fo ast to blk stl pts av 2018 19 2.0 38/19 0 3.5 600 3.4 750 2.4 500 2.2 4.2 2.0 5.0 2.2 2.0 31 11 5.0

2 2.0 2 .750 2-4 .500 2 5 0 2 2018-19 38/19.0 3-5 .600 3-4 4 0 11 5.5 2-0 38/19.0 2 2 3 TOTAL 3-5 .600 3-4 .750 2-4 .500 2.0 5 0 0 5.5 11 **CAREER STATS**

					3-Point Rebs													
Year	G-S	Min/Avg	FG-FGA	Pct	FG-FGA	Pct	FT-FTA	Pct	0	D	Tot	AVG	AST	TO	BLK	STL	PF-D	PTS/AVG
2014-15	23-0	185/8.0	18-35	.514	5-11	.455	3-7	.429	13	11	24	1.0	7	5	4	1	22-0	44/1.9
2015-16	32-0	421/13.2	63-108	.583	8-18	.444	26-39	.667	44	49	93	2.9	14	29	11	13	51-0	160/5.0
2016-17	21_2	406/103	12-78	538	0_22	400	27-36	750	25	57	ดว	3 0	15	33	1/	5	18-2	120/5.7

19-29

CAREER STATS (With University of Arizona)

325/32.5

48-105

171-326

.457

12-31

34-82

.387

2017-18

10-10

			Total		3-Point F-Throws				Rebo	unds								Scori	ng	
Season	gp-gs	min/avg	fg-fga	pct	fg-fga	pct	ft-fta	pct	off	def	tot	avg	pf	fo	ast	to	blk	stl	pts	avç
2018-19	15-6	320/21.3	32-69	.464	15-36	.417	8-12	.667	24	39	63	4.2	34	0	12	15	3	14	87	5.8
TOTAL	15-6	320/21.3	32-69	.464	15-36	.417	8-12	.667	24	39	63	4.2	34	0	12	15	3	14	87	5.8

.655

36

65 101

182

10.1

28

19

16

28-1

127/12.7

451/5.2



#5 BRANDON RANDOLPH

SOPHOMORE » GUARD » 6-6 » 175 YONKERS, N.Y. (WESTTOWN SCHOOL (PA.)

- Has scored in double figures in each of the first 15 games of the season
- Established a new career high in points in season opener vs. HBU with 25 points
- Has started the season 49 of 55 from the free throw line
- Went 9 for 10 from 3-point range in Arizona's two exhibition games
- MVP of the 2017 Jordan Brand Classic regional game with after scoring 32 points

GAME-BY-GAME

				Tota	۱ ۱	3-Poin	ers	Free th	rows		Rebou	nds								
Opponent	Date	gs	min	fg-fga	pct	3fg-fga	pct	ft-fta	pct	off	def	tot	avg	pf	а	t/o	blk	stl	pts	avg
HOUSTON BAPTIST	11/07/18	*	31	8-12	.667	2-5	.400	7-8	.875	1	3	4	4.0	2	0	2	1	1	25	25.0
CAL POLY	11/11/18	*	26	3-8	.375	0-2	.000	4-4	1.000	0	2	2	3.0	2	0	1	0	0	10	17.5
UTEP	11/14/18	*	26	7-12	.583	1-2	.500	6-6	1.000	2	2	4	3.3	3	3	1	1	1	21	18.7
vs Iowa St.	11/19/18	*	32	5-14	.357	1-3	.333	0-0	.000	0	4	4	3.5	0	0	3	0	1	11	16.8
vs Gonzaga	11/20/18	*	32	9-15	.600	0-5	.000	1-3	.333	0	2	2	3.2	2	0	1	0	2	19	17.2
vs Auburn	11/21/18	*	27	6-10	.600	5-8	.625	1-1	1.000	0	5	5	3.5	4	0	3	0	1	18	17.3
GA. SOUTHERN	11/29/18	*	22	4-10	.400	0-6	.000	6-6	1.000	0	4	4	3.6	1	2	0	0	0	14	16.9
at UConn	12/02/18	*	36	5-15	.333	1-4	.250	9-9	1.000	0	2	2	3.4	1	1	0	1	0	20	17.3
UTAH VALLEY	12/06/18	*	32	5-11	.455	4-6	.667	2-2	1.000	1	1	2	3.2	4	0	3	1	0	16	17.1
at Alabama	12/9/18	*	30	7-20	.350	3-9	.333	0-0	.000	1	1	2	3.1	1	3	2	0	2	17	17.1
BAYLOR	12/15/18	*	28	6-16	.375	3-8	.375	0-0	.000	0	0	0	2.8	3	1	0	1	2	15	16.9
MONTANA	12/19/18	*	27	5-9	.556	0-1	.000	5-6	.833	1	3	4	2.9	3	1	2	1	2	15	16.8
UC DAVIS	12/22/18	*	33	4-10	.400	1-3	.333	6-8	.750	1	7	8	3.3	3	0	4	1	1	15	16.6
COLORADO	01/03/19	*	26	4-8	.500	1-2	.500	2-2	1.000	0	2	2	3.2	4	1	1	0	0	11	16.2
UTAH	01/05/19	*	39	7-19	.368	1-9	.111	6-6	1.000	0	2	2	3.1	3	1	1	0	1	21	16.5
Totals		15	447	85-189	.450	23-73	.315	55-61	.902	7	40	47	3.1	36	13	24	7	14	248	16.5

Games played: 15 Minutes/game: 29.8 Points/game: 16.5 FG Pct: 45.0 3FG Pct: 31.5 FT Pct: 90.2 Rebounds/game: 3.1 Assists/game: 0.9 Turnovers/game: 1.6 Assist/turnover ratio: 0.5 Steals/game: 0.9 Blocks/game: 0.5

SEASON HIGHS

Points	25 vs. Houston Baptist (11-7-18)
Total Rebounds	8 vs. UC Davis (12-22-18)
Offensive Rebs	2 vs. UTEP (11-14-18)
Defensive Rebs	7 vs. UC Davis (12-22-18)
Field Goals	9 vs. Gonzaga (11-20-18)
Field Goal Att	20 at Alabama (12-9-18)
3-Point Field Goals	5 vs. Auburn (11-21-18)
3-Point Field Goal Att	9 at Alabama (12-9-18)
Free Throws	9 at UConn (12-2-18)
Free Throw Att	9 at UConn (12-2-18)
Assists	3 vs. UTEP (11-14-18)
Blocks	1 (7x) last time vs. UC Davis (12-22-18)
Steals	2 (4x) last time vs. Montana (12-19-18)
Minutes	39 vs. Utah (1-5-19)

CAREER HIGHS

Points	25 vs. Houston Baptist (11-7-18)
Total Rebounds	8 vs. UC Davis (12-22-18)
Offensive Rebs	2 vs. UTEP (11-14-18)
Defensive Rebs	7 vs. UC Davis (12-22-18)
Field Goals	9 vs. Gonzaga (11-20-18)
Field Goal Att	20 at Alabama (12-9-18)
3-Point Field Goals	5 vs. Auburn (11-21-18)
3-Point Field Goal Att	9 at Alabama (12-9-18)
Free Throws	9 at UConn (12-2-18)
Free Throw Att	at UConn (12-2-18)
Assists	4 vs. Oregon State (1-11-18)
Blocks	1 (11x) last time vs. UC Davis (12-22-18)
Steals	3 vs. Oregon State (1-11-18)
Minutes	39 vs. Utah (1-5-19)

SPECIALTY STATS

	<u>Season</u>	Career
Double-digit scoring games	15	19
Led UA in scoring	7	8
Led UA in blocks	0	3
Led UA in steals	4	7
Led UA in rebounding	1	1

CONFERENCE CAREER STATS

			Total		3-Point	3-Point F-Throws				Rebo	unds								Scori	ng
Season	gp-gs	min/avg	fg-fga	pct	fg-fga	pct	ft-fta	pct	off	def	tot	avg	pf	fo	ast	to	blk	stl	pts	avg
2017-18	17-0	157/9.2	12-42	.286	3-19	.158	5-7	.714	3	10	13	0.8	22	0	14	14	2	3	32	1.9
2018-19	2-2	65/32.5	11-27	.407	2-11	.182	8-8	1.000	Λ	1	1	2.0	7	Λ	2	2	Λ	1	32	16.0

			Total				F-Throw	/S		Rebo	unds								Scori	ng
Season	gp-gs	min/avg	fg-fga	pct	fg-fga	pct	ft-fta	pct	off	def	tot	avg	pf	fo	ast	to	blk	stl	pts	avg
2017-18	31-4	361/11.6	41-107	.383	15-46	.326	19-26	.731	4	22	26	0.8	37	0	26	21	4	12	116	3.7
2018-19	15-15	447/29.8	85-189	.450	23-73	.315	55-61	.902	7	40	47	3.1	36	0	13	24	7	14	248	16.5
TOTAL	46-19	808/17.6	126-296	.426	38-119	.319	74-87	.851	11	62	73	1.6	73	0	39	45	11	26	364	7.9



#3 DYLAN SMITH

RS-JUNIOR » GUARD » 6-5 » 170 MOBILE, ALA. (UNC ASHEVILLE)

- Earned Defender of the Game honors for Arizona's first two games of the season
- Third on the team in rebounds from the guard spot with 58 total boards
- Scored season highs in a pair of starts at Cal and vs. Colorado in January
 - Sat out the 2016-17 season after transferring from UNC Asheville
 - Member of 2015-16 Big South All-Freshmen Team

GAME-BY-GAME

				Tota	al	3-Poin	ters	Free throws			Rebou	nds								
Opponent	Date	gs	min	fg-fga	pct	3fg-fga	pct	ft-fta	pct	off	def	tot	avg	pf	а	t/o	blk	stl	pts	avg
HOUSTON BAPTIST	11/07/18		19	1-5	.200	0-2	.000	1-3	.333	3	6	9	9.0	3	0	1	2	1	3	3.0
CAL POLY	11/11/18		19	4-8	.500	4-7	.571	0-0	.000	2	5	7	8.0	0	2	2	0	0	12	7.5
UTEP	11/14/18		18	0-5	.000	0-2	.000	1-6	.167	0	4	4	6.7	2	1	1	1	2	1	5.3
vs Iowa St.	11/19/18		11	0-2	.000	0-2	.000	2-2	1.000	0	2	2	5.5	0	0	2	0	0	2	4.5
vs Gonzaga	11/20/18		14	0-2	.000	0-2	.000	0-0	.000	0	2	2	4.8	1	0	1	0	0	0	3.6
vs Auburn	11/21/18		19	0-4	.000	0-3	.000	0-0	.000	1	1	2	4.3	3	0	1	0	0	0	3.0
GA. SOUTHERN	11/29/18		24	4-11	.364	2-7	.286	0-0	.000	1	5	6	4.6	3	1	0	0	0	10	4.0
at UConn	12/02/18		21	3-6	.500	2-5	.400	2-2	1.000	1	4	5	4.6	0	2	1	0	1	10	4.8
UTAH VALLEY	12/06/18		26	4-8	.500	2-3	.667	3-4	.750	0	4	4	4.6	4	2	3	0	0	13	5.7
at Alabama	12/9/18		23	0-3	.000	0-1	.000	0-0	.000	1	3	4	4.5	3	0	0	1	0	0	5.1
BAYLOR	12/15/18		21	3-5	.600	3-5	.600	0-0	.000	0	2	2	4.3	1	2	3	1	0	9	5.5
MONTANA	12/19/18	*	29	0-4	.000	0-4	.000	2-2	1.000	0	3	3	4.2	2	0	3	1	1	2	5.2
UC DAVIS	12/22/18		24	1-4	.250	0-2	.000	2-2	1.000	1	4	5	4.2	4	1	2	0	0	4	5.1
COLORADO	01/03/19	*	29	2-9	.222	2-5	.400	1-2	.500	0	3	3	4.1	2	0	2	0	0	7	5.2
UTAH	01/05/19		29	4-4	1.000	3-3	1.000	0-0	.000	0	4	4	4.1	3	3	2	0	0	11	5.6
Totals		2	326	26-80	.325	18-53	.340	14-23	.609	10	52	62	4.1	31	14	24	6	5	84	5.6

Games played: 15 Minutes/game: 21.7 Points/game: 5.6 FG Pct: 32.5 3FG Pct: 34.0 FT Pct: 60.9 Rebounds/game: 4.1 Assists/game: 0.9 Turnovers/game: 1.6 Assist/turnover ratio: 0.6 Steals/game: 0.3 Blocks/game: 0.4

SPECIALTY STATS

	Season
20-Point Games	
Double-Doubles	
10+ rebounds	
Double-digit scoring games	5
Led UA in scoring	
Led UA in blocks	1
Led UA in assists	
Lad LIA in stools	

SEASON HIGHS

Points	13 vs. Utah Valley (12-6-18)
Total Rebounds	9 vs. Houston Baptist (11-7-18)
Offensive Rebs	3 vs. Houston Baptist (11-7-18)
Defensive Rebs	6 vs. Houston Baptist (11-7-18)
Field Goals	4 (4x) last time vs. Utah (1-5-19)
Field Goal Att	11 vs. Georgia Southern (11-29-18)
3-Point Field Goals	4 vs. Cal Poly (11-11-18)
3-Point Field Goal Att.	7 (2x) last time vs. Georgia Southern (11-29-18)
Free Throws	3 vs. Utah Valley (12-6-18)
Free Throw Att	6 vs. UTEP (11-14-18)
Assists	3 vs. Utah (1-5-19)
Blocks	2 vs. Houston Baptist (11-7-18)
Steals	2 vs. UTEP (11-14-18)
Minutes	

CAREER HIGHS

Points	24 vs. Johnson & Wales (12-5-15)*
Total Rebounds	10 at Coastal Carolina (1-27-16)*
Offensive Rebs	3 vs. Houston Baptist (11-7-18)
Defensive Rebs	8 at Coastal Carolina (1-27-16)*
Field Goals	9 at Charleston Southern (1-9-16)*
Field Goal Att	22 at Coastal Carolina (1-27-16)*
3-Point Field Goals	6 vs. Johnson & Wales (12-5-15)*
3-Point Field Goal Att	14 at Coastal Carolina (1-27-16)*
Free Throws	11 vs. Campbell (12-13-15)*
Free Throw Att	12 vs. Campbell (12-13-15)*
Assists	5 (4x) last time vs. Villanova (3-18-16)*
Blocks	2 (2x) last time vs. Houston Baptist (11-7-18)
Steals	
Minutes	40 at Radford (1-14-16)*

^{*}Career mark set with UNC Asheville


Career 4 1
1 35
1
3 1
2

CONFERENCE CAREER STATS (With UNC Asheville)

					3-Point				- Re	ebs										
Year	G-S	Min/Avg	FG-FGA	Pct	FG-FGA	Pct	FT-FTA	Pct	0	D	Tot	AVG	AST	TO	BLK	STL	PF-	-D	PTS/	/AVG
2014-15	18-15	542/30.1	73-227	.322	37-137	.270	74-89	.831	9	41	50	2.8	28	54	7	20	50	-2	257/	/14.3
CONFE	ERENC	E CARE	ER STAT	S _(With	n University	of Ariz	ona)													
			Tota		3-Poin	t	F-Thr	OWS		Re	ebound	ls							Scori	ng
Season	gp-c	js min/avç	fg-fga	pct	fg-fga	pc*	t ft-f	ta po	t o	ff de	ef t	ot av	g pf	fo	ast	to	blk	stl	pts	avg
2017-18	18-	-6 275/15.3	29-72	.403	22-55	.400	6-	-7 .85	7	8 2	1 2	29 1.0	3 27	1	20	19	3	4	86	4.8
2018-19	2-	-1 58/29.0	6-13	.462	5-8	.625	j 1-	-2 .500	0	0	7	7 3.5	5 5	0	3	4	0	0	18	9.0
TOTAL	20-				27-63	.429	7-	-9 .778	8	8 2	8 3	36 1.8	32	1	23	23	3	4	104	5.2
CAREE	R STA	TS (With UI	NC Asheville)	•		•		•				•					•		
					3-Point				Re	ebs										
Year	G-S	Min/Avg	FG-FGA	Pct	FG-FGA	Pct	FT-FTA	Pct	0	D	Tot	AVG	AST	TO	BLK	STL	PF-	·D	PTS/	AVG
2014-15	34-19	929/27.3	134-363	.369	81-232	.349	111-135	.822	13	77	90	2.6	63	88	11	34	81-	-3	460/	13.5
CADEE	D CTV	TC (MELLIN																		

CAREER STATS (With University of Arizona)

			Total		3-Point		F-Throw	/S		Rebo	unds								Scori	ng
Season	gp-gs	min/avg	fg-fga	pct	fg-fga	pct	ft-fta	pct	off	def	tot	avg	pf	fo	ast	to	blk	stl	pts	avg
2017-18	34-8	498/14.6	49-135	.363	32-97	.330	17-21	.810	12	41	53	1.6	49	1	36	31	7	5	147	4.3
2018-19	15-2	326/21.7	26-80	.325	18-53	.340	14-23	.609	10	52	62	4.1	31	0	14	24	6	5	84	5.6
TOTAL	49-10	824/16.8	75-215	.349	50-150	.333	31-44	.705	22	93	115	2.3	80	1	50	55	13	10	231	4.7



#2 BRANDON WILLIAMS

FRESHMAN » GUARD » 6-2 » 190 LOS ANGELES, CALIF. (CRESPI CARMELITE HS)

- Has scored in double figures in nine of 15 games
- Has led Arizona in assists in nine games this season
- First Arizona freshman since Khalid Reeves in 1990 to post 8 assists/0 turnovers in a game
- Scored 21 points in win over UTEP
- Consensus Top 40 recruit for the class of 2018 by major recruiting services

GAME-BY-GAME

				Tota		3-Poin	ters	Free th	rows		Rebou	nds								
Opponent	Date	gs	min	fg-fga	pct	3fg-fga	pct	ft-fta	pct	off	def	tot	avg	pf	а	t/o	blk	stl	pts	avg
HOUSTON BAPTIST	11/07/18	*	29	2-11	.182	1-6	.167	8-9	.889	0	2	2	2.0	3	5	0	0	0	13	13.0
CAL POLY	11/11/18	*	31	4-9	.444	1-3	.333	0-0	.000	0	2	2	2.0	2	8	0	0	2	9	11.0
UTEP	11/14/18	*	26	6-12	.500	2-3	.667	7-9	.778	0	1	1	1.7	1	3	0	0	4	21	14.3
vs Iowa St.	11/19/18	*	34	2-11	.182	1-7	.143	9-10	.900	0	1	1	1.5	1	6	2	0	1	14	14.3
vs Gonzaga	11/20/18	*	34	3-10	.300	1-5	.200	8-9	.889	0	1	1	1.4	2	2	3	0	0	15	14.4
vs Auburn	11/21/18	*	30	2-7	.286	1-5	.200	0-0	.000	0	3	3	1.7	4	1	5	0	1	5	12.8
GA. SOUTHERN	11/29/18	*	24	5-12	.417	2-6	.333	2-2	1.000	2	3	5	2.1	2	6	1	0	0	14	13.0
at UConn	12/02/18	*	27	2-6	.333	0-2	.000	2-2	1.000	0	1	1	2.0	2	3	3	1	0	6	12.1
UTAH VALLEY	12/06/18	*	30	6-13	.462	2-6	.333	1-2	.500	2	8	10	2.9	1	5	2	0	1	15	12.4
at Alabama	12/9/18	*	31	6-11	.545	4-7	.571	0-0	.000	0	4	4	3.0	2	1	0	0	0	16	12.8
BAYLOR	12/15/18	*	29	1-9	.111	1-7	.143	0-1	.000	0	3	3	3.0	3	4	3	0	2	3	11.9
MONTANA	12/19/18		23	1-7	.143	1-4	.250	0-0	.000	0	5	5	3.2	1	3	1	0	0	3	11.2
UC DAVIS	12/22/18	*	34	4-10	.400	1-6	.167	0-3	.000	0	2	2	3.1	2	3	0	0	0	9	11.0
COLORADO	01/03/19	*	33	6-17	.353	0-4	.000	2-4	.500	1	1	2	3.0	1	6	2	0	1	14	11.2
UTAH	01/05/19	*	28	2-3	.667	1-1	1.000	6-8	.750	0	1	1	2.9	0	3	1	1	1	11	11.2
Totals		14	443	52-148	.351	19-72	.264	45-59	.763	5	38	43	2.9	27	59	23	2	13	168	11.2

Games played: 15 Minutes/game: 29.5 Points/game: 11.2 FG Pct: 35.1 3FG Pct: 26.4 FT Pct: 76.3 Rebounds/game: 2.9 Assists/game: 3.9 Turnovers/game: 1.5 Assist/turnover ratio: 2.6 Steals/game: 0.9 Blocks/game: 0.1

SEASON HIGHS

Points	21 vs. UTEP (11-14-18)
Total Rebounds	10 vs. Utah Valley (12-6-18)
Offensive Rebs	2 (2x) last time vs. Utah Valley (12-6-18)
Defensive Rebs	8 vs. Utah Valley (12-6-18)
Field Goals	6 (3x) last time at Alabama (12-9-18)
Field Goal Att	17 vs. Colorado (1-3-19)
3-Point Field Goals	4 at Alabama (12-9-18)
3-Point Field Goal Att	7 (3x) last time 3 vs. Baylor (12-15-18)
Free Throws	9 vs. Iowa State (11-19-18)
Free Throw Att	10 vs. Iowa State (11-19-18)
Assists	8 vs. Cal Poly (11-11-18)
Blocks	
Steals	4 vs. UTEP (11-14-18)
Minutes	34 (3x) last time vs. UC Davis (12-22-18)

CAREER HIGHS

Points	21 vs. UTEP (11-14-18)
Total Rebounds	10 vs. Utah Valley (12-6-18)
Offensive Rebs	2 (2x) last time vs. Utah Valley (12-6-18)
Defensive Rebs	8 vs. Utah Valley (12-6-18)
Field Goals	6 (3x) last time at Alabama (12-9-18)
Field Goal Att	
3-Point Field Goals	4 at Alabama (12-9-18)
3-Point Field Goal Att	7 (3x) last time 3 vs. Baylor (12-15-18)
Free Throws	9 vs. Iowa State (11-19-18)
Free Throw Att	10 vs. Iowa State (11-19-18)
Assists	8 vs. Cal Poly (11-11-18)
Blocks	
Steals	4 vs. UTEP (11-14-18)
Minutes	34 (3x) last time vs. UC Davis (12-22-18)

SPECIALTY STATS

SeasonCareerDouble-Digit Scoring99Led UA in assists99

CONFERENCE CAREER STATS

			Total		3-Point	- 1	F-Throw	S		Rebo	unds								Scori	ng
Season	gp-gs	min/avg	fg-fga	pct	fg-fga	pct	ft-fta	pct	off	def	tot	avg	pf	fo	ast	to	blk	stl	pts	avg
2018-19	2-2	61/30.5	8-20	.400	1-5	.200	8-12	.667	1	2	3	1.5	1	0	9	3	1	2	25	12.5
TOTAL	2-2	61/30 5	8-20	400	1-5	200	8-12	667	1	2	3	1.5	1	0	9	3	1	2	25	12.5

			Total		3-Point	:	F-Throw	'S		Rebo	unds								Scoring	
Season	gp-gs	min/avg	fg-fga	pct	fg-fga	pct	ft-fta	pct	off	def	tot	avg	pf	fo	ast	to	blk	stl	pts avg	
2018-19	15-14	443/29.5	52-148	.351	19-72	.264	45-59	.763	5	38	43	2.9	27	0	59	23	2	13	168 11.2	
TOTAL	15-14	443/29.5	52-148	.351	19-72	.264	45-59	.763	5	38	43	2.9	27	Λ	59	23	2	13	168 11.2	



#52 KORY JONES

RS-SOPHOMORE » GUARD » 6-3 » 170 HERNDON, VA. (WESTFIELD HS)

- Recorded first NCAA points on made three-pointer at Stanford (1-1-2017)
- Walked on to Arizona prior to the 2016-17 season

GAME-BY-GAME

Opponent	Date gs	min	fg-fga	pct	3fg-fga	pct	ft-fta	pct	off	def	tot	avg	pf	а	t/o	blk	stl	pts	avg
CAL POLY	11/11/18	1	0-0	.000	0-0	.000	0-0	.000	0	0	0	0.0	0	0	0	0	0	0	0.0
Totals	0	1	0-0	.000	0-0	.000	0-0	.000	0	0	0	0.0	0	0	0	0	0	0	0.0


Games played: 1 Minutes/game: 1.0

CAREER HIGHS

Daints	3 at Stanford (1-1-17)
	,
Total Rebounds	N/A
Offensive Rebs	N/A
Defensive Rebs	N/A
Field Goals	1 at Stanford (1-1-17)
Field Goal Att.	1 at Stanford (1-1-17)
3-Point Field Goals	1 at Stanford (1-1-17)
3-Point Field Goal Att	1 at Stanford (1-1-17)
Free Throws	N/A
Free Throw Att	N/A
Assists	N/A
Blocks	N/A
Steals	N/A
Minutes	. 2 (3x) last time at Stanford (1-1-17)

CAREER STATS

Season	gp-gs	min/avg	fg-fga	pct	fg-fga	pct	ft-fta	pct	off	def	tot	avg	pf	fo	ast	to	blk	stl	pts	avg
2016-17	4-0	7/1.8	1-1	1.000	1-1	1.000	0-0	.000	0	0	0	0.0	0	0	0	0	1	0	3	8.0
2018-19	1-0	1/1.0	0-0	.000	0-0	.000	0-0	.000	0	0	0	0.0	0	0	0	0	0	0	0	0.0
TOTAL	5-0	8/1.6	1-1	1.000	1-1	1.000	0-0	.000	0	0	0	0.0	0	0	0	0	1	0	3	0.6



#50 ALEC SPENCE

FRESHMAN » GUARD » 6-6 » 195

ST. LOUIS, MO (SAINT LOUIS COUNTRY DAY SCHOOL)

Joined Arizona as a walk-on prior to the 2018-19 season

GAME-BY-GAME

				Total	Total 3-Pointers Free throws			rows	Rebounds											
Opponent	Date	gs	min	fg-fga	pct	3fg-fga	pct	ft-fta	pct	off	def	tot	avg	pf	а	t/o	blk	stl	pts	avg
CAL POLY	11/11/18		1	0-0	.000	0-0	.000	0-0	.000	0	0	0	0.0	0	0	0	0	0	0	0.0
Totale		Λ	1	0-0	nnn	0-0	nnn	0-0	nnn	Λ	n	n	0.0	n	0	Λ				0.0

CAREER HIGHS

Points	N/A
Total Rebounds	N/A
Offensive Rebs	N/A
Defensive Rebs	N/A
Field Goals	N/A
Field Goal Att.	
3-Point Field Goals	N/A
3-Point Field Goal Att.	N/A
Free Throws	N/A
Free Throw Att	N/A
Assists	N/A
Blocks	N/A
Steals	N/A
Minutes	N/A

Season	gp-gs	min/avg	fg-fga	pct	fg-fga	pct	ft-fta	pct	off	def	tot	avg	pf	fo	ast	to	blk	stl	pts	avg
2018-19	1-0	1/1.0	0-0	.000	0-0	.000	0-0	.000	0	0	0	0.0	0	0	0	0	0	0	0	0.0
TOTAL	1-0	1/1.0	0-0	.000	0-0	.000	0-0	.000	0	0	0	0.0	0	0	0	0	0	0	0	0.0



#54 MATT WEYAND

SOPHOMORE » FORWARD » 6-5 » 195 IRVINE, CALIF. (MATER DEI HS)

Joined program as a walk-on from Mater Dei HS, the same high school as Stanley Johnson

GAME-BY-GAME

				Tota	al	3-Point	ters	Free throws		Rebounds										
Opponent	Date	gs	min	fg-fga	pct	3fg-fga	pct	ft-fta	pct	off	def	tot	avg	pf	а	t/o	blk	stl	pts	avg
HOUSTON BAPTIST	11/07/18	3	2	1-1	1.000	0-0	.000	0-0	.000	1	0	1	1.0	0	0	0	0	0	2	2.0
CAL POLY	11/11/18	3	2	0-0	.000	0-0	.000	0-0	.000	0	0	0	0.5	0	0	0	0	0	0	1.0
Totals		0	4	1-1	1.000	0-0	.000	0-0	.000	1	0	1	0.5	0	0	0	0	0	2	1.0

Games played: 2 Minutes/game: 2.0 Points/game: 1.0 FG Pct: 100.0 Rebounds/game: 0.5

CAREER HIGHS

Points	2 vs. Houston Baptist (11-7-18)
Total Rebounds	1 vs. Houston Baptist (11-7-18)
Offensive Rebs	1 vs. Houston Baptist (11-7-18)
Defensive Rebs	N/A
Field Goals	1 vs. Houston Baptist (11-7-18
Field Goal Att	1 vs. Houston Baptist (11-7-18)
3-Point Field Goals	N/A
3-Point Field Goal Att	N/A
	N/A
Free Throw Att	N/A
Assists	N/A
Blocks	N/A
Steals	N/A
Minutes	2 (2x) last time vs. Cal Poly (11-11-18)

Season	gp-gs	min/avg	fg-fga	pct	fg-fga	pct	ft-fta	pct	off	def	tot	avg	pf	fo	ast	to	blk	stl	pts	avg
2017-18	1-0	1/1.0	0-0	.000	0-0	.000	0-0	.000	0	0	0	0.0	0	0	0	0	0	0	0	0.0
2018-19	2-0	4/2.0	1-1	1.000	0-0	.000	0-0	.000	1	0	1	0.5	0	0	0	0	0	0	2	1.0
TOTAL	3-0	5/1.7	1-1	1.000	0-0	.000	0-0	.000	1	0	1	0.3	0	0	0	0	0	0	2	0.7

HEADSHOT LINEUP



#1 DEVONAIRE DOUTRIVE 6-5 // 175 // Fr. // G Dallas, Texas



#2 BRANDON WILLIAMS 6-2 // 190 // Fr. // G Los Angeles, Calif.



#3 DYLAN SMITH 6-5 // 170 // R-Jr. // G Mobile, Ala.



#4 CHASE JETER 6-10 // 230 // R-Jr. // C/F Las Vegas, Nev.



#5 BRANDON RANDOLPH 6-6 // 175 // So. // G Yonkers, N.Y.



#10 RYAN LUTHER 6-9 // 225 // Sr. // F Gibsonia, Pa.



#11 IRA LEE 6-7 // 235 // So. // F Los Angeles, Calif.



#12 JUSTIN COLEMAN 5-10 // 190 // Sr. // G Birmingham, Ala.



#23 ALEX BARCELLO 6-2 // 180 // So. // G Chandler, Ariz.



#24 EMMANUEL AKOT 6-7 // 200 // So. // G Winnipeg, Manitoba




#50 ALEC SPENCE 6-6 // 195 // Fr. // G St. Louis, Mo.



#52 KORY JONES 6-3 // 170 // R-So. // G Herndon, Va.



#54 MATT WEYAND 6-5 // 190 // Fr. // F Irvine, Calif.



#55 JAKE DESJARDINS 6-6 // 215 // Jr. // F Henderson, Nev.