

# **STANFORD MEN'S BASKETBALL**

VS.







@STANFORDMBB #GOSTANFORD

CONTACT: Zach Reynolds | 541.419.0615 | zreynold@stanford.edu

#### 2021-22 SCHEDULE AND RESULTS

NOVEMBER								
9 (Tue)	Tarleton State	W, 62-50	P12NET					
12 (Fri)	at Santa Clara	L, 72-88	CBSSN					
15 (Mon)	San Jose State	W, 76-62	P12NET					
17 (Wed)	Valparaiso	W, 74-60	P12NET					
20 (Sat)	at #9/8 Baylor	L, 48-86	ESPN+					
23 (Tue)	North Carolina A&T	W, 79-65	P12NET					
28 (Sun)	at Colorado *	L, 76-80	P12NET					

#### **DECEMBER**

12 (Sun)	Oregon *	W, 72-69	P12NET
16 (Thu)	Dartmouth	W, 89-78 (ot)	P12NET
19 (Sun)	vs. #17/17 Texas (1)	L, 53-60	ABC
22 (Wed)	vs. Wyoming (2)	W, 66-63	ESPNU
23 (Thu)	vs. Liberty (2)	W, 79-76	ESPN2
25 (Sat)	vs. Vanderbilt (2)	Canceled	ESPN2

#### **JANUARY**

11 (Tue)	#5/7 USC *&	W, 75-69	ESPN2
13 (Thu)	at Washington State **	W, 62-57	ESPNU
15 (Sat)	at Washington *	L, 64-67	P12NET
20 (Thu)	#3/3 Arizona *	L, 57-85	ESPNU
22 (Sat)	Arizona State *	W, 79-76	FS1
27 (Thu)	at #15/15 USC *	W, 64-61	FS1
29 (Sat)	at #7/8 UCLA *	L, 43-66	P12NET

#### FEBRUARY

1 (Tue) 3 (Thu) 6 (Sun)	California *& Washington State * Washington *	W, 57-50 L, 60-66 1 p.m.	P12NET P12NET ESPNU
8 (Tue)	UCLA *&	8 p.m.	ESPN2
10 (Thu)	at Oregon *	6 p.m.	ESPN2
12 (Sat)	at Oregon State *	7:30 p.m.	P12NET
17 (Thu)	Utah *	8 p.m.	<b>ESPNU</b>
19 (Sat)	Colorado *	7 p.m.	ESPN2/U
26 (Sat)	at California *	5:30 p.m.	P12NET

#### MARCH

3 (Thu)	at Arizona *	6 p.m.	ESPN2/U
5 (Sat)	at Arizona State *	12 p.m.	P12NET

#### \* Pac-12 game

#### **Bold indicates home game**

(1) Pac-12 Coast-to-Coast Challenge, Las Vegas, Nev.(2) Diamond Head Classic, Honolulu, Hawaii

Moved from original date: California (Jan. 2), UCLA (Jan. 6), USC (Jan. 8), Washington State (Jan. 12)

All times listed PT





WASHINGTON 12-8, 7-3 Pac-12

#### **GAME INFORMATION**

Date	Feb. 6, 2022
Tip-Off Time	1 p.m.
Venue	Maples Pavilion
TV	ESPNU
Talent	Dave Feldman, Corey Williams
Stanford Radio	Cardinal Sports Network
Talent	Scott Reiss, John Platz
All-Time Series	Stanford leads, 81-74
Last Meeting	L, 64-67 (Jan. 15, 2022)
_	L1

#### **SETTING THE SCENE**

13-8, 6-5 Pac-12

Stanford welcomes Washington to Maples Pavilion on Sunday afternoon in the third of four-straight games at home and the fifth of eight games over a 17-day stretch. The action tips at 1 p.m. on ESPNU.

#### THE OPENING TIP

- Stanford is 13-8 (6-5 Pac-12) overall, with conference wins over Oregon, USC (twice), Washington State, Arizona State and Cal. Harrison Ingram leads the team with 11.0 points and 6.5 rebounds per game, while Jaiden Delaire scores 10.9 points per night. Michael O'Connell paces the squad with 3.8 assists per night.
- The Cardinal earned its fourth quadrant one win on Jan. 27 vs. USC, and is one of 18 teams nationally to meet that threshold. Stanford is the only Pac-12 team with four wins in the top tier.
- Stanford is 9-2 at home this season, with five of the wins coming in double-digit fashion. The Cardinal remained unbeaten in November home games since 2018 (12-0), and got off to a 7-0 start at home for the second time in three seasons. The Cardinal is 4-2 in home Pac-12 games, including a buzzer-beating win over Oregon on Dec. 12 and an upset over then-No. 5 USC on Jan. 11.
- The Cardinal has outrebounded its opponent in 19 of 21 games this season, posting a plus-7.7 margin on the glass, which is 14th-best nationally. Stanford ranks in the top-25 nationally in offensive rebound 25th, 34.4%) and defensive rebound percentage (7th, 78.1%) per KenPom.
- Stanford has won four of the last five meetings with the Huskies, and four of the last five in the Bay Area, but the Huskies edged the Cardinal in January in Seattle, 67-64.

#### **CLIMBING THE LADDER**

Spencer Jones has established himself as one of the best 3-point shooters in program history, and the sniper moved into the top-15 in program history in made threes against Arizona. Jones enters the bout with the Cougars with 158 triples, good for 13th on the Stanford list. He now sits 11 treys away from tying David Moseley '00 and Matt Lottich '04 for 11th on the Stanford list, and 20 away from moving into the top-10. Jones had four triples last time out against Washington State on Thursday.

		P	OSSIBLE	START	ERS			
No.	Player	Pos	. Ht.	Wt.	Yr.	PPG	RPG	APG
5	Michael O'Connell	G	6-2	190	So.	7.0	2.6	3.8
11	Jaiden Delaire	F	6-9	215	Sr.	10.9	4.3	1.0
14	Spencer Jones	F	6-7	225	Jr.	10.2	4.5	1.2
22	James Keefe	F	6-9	235	Jr.	4.7	4.6	0.6
55	Harrison Ingram	F	6-7	230	Fr.	11.0	6.5	2.6
OFF THE BENCH								
0	Neal Begovich	F	6-9	230	R-So.	0.7	0.0	0.0
1	Isa Silva	G	6-4	190	Fr.	3.9	1.4	1.4
3	Jarvis Moss	G	6-4	190	Fr.	0.0	0.3	0.3
10	Max Murrell	F	6-9	225	So.	3.0	1.1	0.4
12	Keenan Fitzmorris	С	7-0	235	R-Jr.	-	-	-
20	Noah Taitz	G	6-3	185	So.	4.5	1.6	0.7
21	Daniel Begovich	G	6-5	215	5th	0.0	0.3	0.0
23	Brandon Angel	F	6-8	230	So.	7.9	2.6	0.5
24	Sam Beskind	G	6-4	190	R-Jr.	0.3	0.8	0.3
32	Lukas Kisunas	F	6-10	265	Sr.	2.4	2.7	0.3
42	Maxime Raynaud	F	7-1	240	Fr.	4.2 *Starters h	3.8 based on prev	0.8
						Carters	acca on pre-	Burne

#### ANNE AND TONY JOSEPH DIRECTOR OF MEN'S BASKETBALL JEROD HAASE

In his first five seasons as Stanford's Anne and Tony Joseph Director of Men's Basketball, Jerod Haase has instilled an invested, tough and selfless attitude into the program.

Since arriving on The Farm, the Cardinal has won 92 games, recorded its best conference finish and most league wins in a decade and earned a postseason berth for the first time since 2015. The 2020 team was set to be postseason bound before the cancellation of the postseason.

The 2020-21 campaign was turned upside down by the COVID-19 global outbreak and subsequent restrictions in Santa Clara County, and Stanford showed its resilience and tenacity with a 14-13 overall record and 10 Pac-12 wins. The season included three wins over eventual Sweet 16 teams, two over Elite Eight programs, and a sweep of Arizona for the first time since 2008. Oscar da Silva established himself as one of the top forwards in the country - He was named the Pac-12 Scholar Athlete of the Year and an Academic All-American.

The Cardinal signed its third top-20 recruiting class in four seasons, led by five-star forward Harrison Ingram. Ingram gives the program a McDonald's All-American for the second-straight year, the first time in Stanford history the feat has been accomplished.

Stanford finished 20-12 overall in 2019-20, and remained solidly in contention for an NCAA Tournament berth throughout a season shortened by the COVID-19 global pandemic. Boasting the nation's No. 16-ranked scoring defense (KenPom No. 7), the Cardinal also shot its highest field goal percentage (.469) since 2003-04. The 20 wins marked Stanford's first such season since the 2014-15 campaign.

Haase and his staff capped the season with a top-10 national recruiting class for 2020 - it's second top-10 class since Haase joined the Cardinal - including top-five signee Ziaire Williams and four players rated at least four stars by one outlet.

Fueled by back-to-back top-25 recruiting classes, Haase's 2018-19 squad featured freshmen and sophomores accounting for 80 percent of the scoring and rebounding. With one of the youngest rosters in the nation, Stanford won 15 games facing one of the toughest road schedules in Division I. In 2017-18, Haase guided Stanford to a third-place finish in the Pac-12 with 11 conference wins, the program's highest finish and most league victories in 10 seasons and earned a postseason berth with a second-round appearance in the NIT.

Haase was appointed Stanford's 18th head coach in school history on March 25, 2016. During Haase's first season in 2016-17, Stanford posted 14 wins against a challenging schedule and finished among the nation's top-10 percent in the classroom.

At UAB, Haase led the Blazers to a regular-season Conference USA championship in 2016 and the program's 15th all-time NCAA Tournament berth in 2015.

YEAR	SCHOOL	OVERALL	<u>POSTSEASON</u>
2012-13	UAB	16-17	-
2013-14	UAB	18-13	-
2014-15	UAB	20-16	NCAA Third Round
2015-16	UAB	26-7	NIT First Round
2016-17	Stanford	14-17	-
2017-18	Stanford	19-16	NIT Second Round
2018-19	Stanford	15-16	-
2019-20	Stanford	20-12	Postseason Canceled
2020-21	Stanford	14-13	-
2021-22	Stanford	13-8	<u>-</u>
	OVR at Stanford at UAB	175-135 95-82 80-53	3 appearances 1 appearance 2 appearances

#### **RANKINGS REPORT**

Stanford has won six games against ranked opponents since the calendar turned to 2020, with victories coming over Oregon, Colorado, Alabama, UCLA and USC. The Cardinal is 2-3 against ranked teams this year, beating No. 5 and No. 15 USC but falling to then-No. 3 Arizona, No. 9 Baylor and No. 17 Texas. The Cardinal's first win over USC was its first over a top-five opponent since 2007 (UCLA), and the second was its first over a top-25 team on the road since 2014 (Texas). Stanford played four ranked opponents in a calendar month in January 2022 for the first time since January 2017.

#### THE NET RESULT

Stanford enters the matchup ranked No. 92 in the NET rankings on Feb. 5, and has been ranked as high as No. 71 this season on Jan. 14. The win over USC on Jan. 27 gave Stanford its fourth quadrant one victory, which leads the Pac-12. The Cardinal is one of 18 teams in the country with four quadrant one wins - each of those are ranked in the NET top-45. Stanford's NET strength of schedule is the 16th-toughest in the country, with 14 of Stanford's 21 games coming in quadrant one or two. Washington enters the Sunday afternoon matchup at No. 126, making this another quadrant three opportunity.

- vs. Quad 1: 4-4 (wins over Wyoming, USC (twice) & Washington State)
- vs. Quad 2: 2-4 (wins over Oregon & Liberty)
- vs. Quad 3: 2-0 (wins over Arizona State & Cal)
- vs. Quad 4: 5-0 (wins over Tarleton, San Jose State, Valpo, NC A&T & Dartmouth)

#### **THAT'S HI PRAISE**

Harrison Ingram continued his candidacy for the Pac-12's top rookie, winning the Freshman of the Week honor for the fifth time on Jan. 31. He previously won in three consecutive weeks from Dec. 13-27, becoming only the second to accomplish the feat since award's debut in 2019-20, joining Washington's Isaiah Stewart (2019-20). His five total honors are already second-most in league history, behind only USC's Evan Mobley (2020-21), who won the honor seven times last season.

He is the only true freshman in the Pac-12 averaging double-figure points (11.0) per game, 2.8 more than second-place Lazar Stefanovic (Utah, 8.2). Ingram leads all Pac-12 freshmen in rebounds and assists as well, ranking ninth in the conference in rebounds per game among all players, as well as 19th in assists.

Ingram was also named a finalist for the Julius Erving Small Forward of the Year Award on Feb. 2. He is one of three freshmen on the list and one of two players in the Pac-12.

#### **HOME OF CHAMPIONS**

19 schools have victories over AP top-five opponents in football, men's basketball and women's basketball in the same year since 1999-00, with Stanford joining the group on Jan. 11. The Cardinal is one of two Pac-12 programs on the list, joining Oregon in 2019-20, and the only Pac-12 program to post top-five wins in each of the three sports, plus women's volleyball.

#### **PLAYER DEVELOPMENT**

Stanford is one of five power conference programs not to take a transfer this year (Stanford, Colorado, UConn, Villanova, Purdue). Only Stanford, Colorado and Purdue don't have a transfer on their entire roster, while Stanford hasn't taken a transfer since Andrew Zimmerman in 2009-10, the longest gap nationally without taking a transfer among power conference teams by 10 years. More than 300 Division I programs took a transfer for the 2021-22 campaign.

						2021-22 R	OSTER	
No.	Player	Pos.	Ht.	Wt.	Yr.	Major	Hometown (High Sch	ool)
0	Neal Begovich	F	6-9	230	R-So.	Economics	San Francisco, Calif. (St. Ignatius College P	rep)
1	Isa Silva	G	6-4	190	Fr.	Undeclared	Sacramento, Calif. (Je	suit)
3	Jarvis Moss	G	6-4	190	Fr.	Undeclared	Concord, N.C. (Cannon Sch	(looi
5	Michael O'Conne	ll G	6-2	190	So.	Undeclared	Mineola, N.Y. (Blair Academy (N	I.J.))
10	Max Murrell	F	6-9	225	So.	Undeclared	Omaha, Neb. (Millard No	orth)
11	Jaiden Delaire	F	6-9	215	Sr.	Communica	ation North Granby, Conn. (Granby Memo	rial)
12	Keenan Fitzmorri	s F	7-0	235	R-Jr.	Psychology	Overland Park, Kan. (New Hampton School (N	.H.))
14	Spencer Jones	F	6-7	225	Jr.	Managemen	t Sci. and Engineering Roeland Park, Kan. (Bishop Mi	ege)
20	Noah Taitz	G	6-3	185	So.	Undeclared	Las Vegas, Nev. (Bishop Gorn	nan)
21	Daniel Begovich	G	6-5	215	5th	Economics	San Francisco, Calif. (St. Ignatius College P	rep)
22	James Keefe	F	6-9	235	Jr.	Economics	Los Angeles, Calif. (Loy	ola)
23	Brandon Angel	F	6-8	230	So.	Undeclared	San Diego, Calif. (Torrey Pi	nes)
24	Sam Beskind	G	6-4	190	R-Jr.	MS Managen	nent Sci. and Engineering Tucson, Ariz. (Catalina Footh	nills)
32	Lukas Kisunas	F	6-10	265	Sr.	Psychology	Vilnius, Lithuania (Brewster Academy (N	.H.))
42	Maxime Raynaud	F	7-1	240	Fr.	Undeclared	Paris, France (Lycee Hen	ri IV)
55	Harrison Ingram	F	6-7	230	Fr.	Undeclared	Dallas, Texas (St. Ma	rk's)
					PF	RONUNCIAT	TION GUIDE	
ISA	ROD HAASE Silva ah TAITZ		Jare	ed   rh	ymes w	rith pass EE-suh Tates	Rob <b>EHSAN</b> EE-sahn Max <b>MURRELL</b> Mearl (rhymes with pearl) Lukas <b>KISUNAS</b> kah-SOON-us	

MAXIME RAYNAUD

Max-eem Ray-no

BEG-oh-vitch

Daniel & Neal BEGOVICH

#### **CHIEF KEEFE**

The team's leader in floor burns, James Keefe has emerged as a key contributor as a junior. Since entering the starting lineup on Dec. 12, Keefe holds averages of 5.4 points and 5.4 rebounds per game on 63.6 percent shooting from the floor. He has continued his improvement over the past five games, posting averages of 7.0 points and 7.4 boards per outing.

#### **BENCH & BALANCE**

Showcasing the program's depth and balance, 11 Cardinal players have reached double figures in a game this season. The Cardinal is one of two Pac-12 programs to meet that standard, joining Washington State, while no school has more than 13 in this category (Bowling Green, Texas A&M-CC).

#### **CARDIAC CARDINAL**

Jaiden Delaire drained a 3-pointer at the buzzer on Dec. 12 to lead Stanford past Oregon, 72-69. Delaire gave Stanford its first win at the buzzer since Oscar da Silva scored at the horn against UCLA on Jan. 23. 2021, stepping into a deep 3-pointer on the left wing, scoring over Oregon's Eric Williams Jr. The 20 points for Delaire came in a season-best output, as he also pitched in six rebounds and two blocks. Four days later, Harrison Ingram scored inside with 0.7 seconds left on the clock against Dartmouth to send the game to overtime. Three Stanford players tied or set new career-highs in the 89-78 win, as the Cardinal blitzed the Big Green in the extra period, 15-4, to claim an 11-point victory.

#### HAWAII 2-0

Stanford advanced past Wyoming with a 66-63 victory in the opener at the Diamond Head Classic, Jaiden Delaire led the Cardinal in scoring for the third time in the last four games, scoring 17 points with seven rebounds, while Spencer Jones matched his then-season-high with 15 points and six rebounds. In the semifinal, Jones led the way with a career-high 25 points, going 8-for-11 from the field with five 3-pointers, to lead the Cardinal past Liberty, 79-76.

The Cardinal was slated to face Vanderbilt in the championship game, but health and safety protocols began a stretch of four straight postponed or canceled games for the program. Jones was named to the All-Tournament Team.

#### WELCOME TO THE FARM

Stanford signed a pair of four-star forwards when the early signing period opened in the class of 2022. Jaylen Thompson, from Oakland and rated as high as No. 62 nationally by 247 Sports, and Ryan Agarwal, a four star Rivals shooting guard from Coppell, Texas, join a program that has signed top-20 classes nationally in three of the past four seasons, while this year's class begins with Stanford signing two four-star players for the third consecutive year.

#### **SUSTAINED SUCCESS**

Stanford has had a first team All-Pac-12 player in each of the last nine years, while no other program has an active streak of more than four years (Arizona State, Oregon State, USC).

#### **NBA DRAFT**

Ziaire Williams was selected with the 10th overall selection in the 2021 NBA Draft, eventually heading to the Memphis Grizzlies via trade. Stanford is one of 12 programs nationally with a player drafted in each of the last three seasons, while Williams is the fifth top-10 and lottery pick in program history, joining Josh Childress (6th, 2004), Rich Kelley (7th, 1975), Adam Keefe (10th, 1992) and Brook Lopez (10th, 2008). Williams started his first NBA game for Memphis on Jan. 6, and scored a career-high 21 points Feb. 2 in a win over New York. Since moving into the starting lineup for the last 13 games, Williams is averaging 10.6 points per game.

Stanford currently has six players suiting up in the NBA: Brook Lopez (Milwaukee Bucks), Robin Lopez (Orlando Magic), KZ Okpala (Miami Heat), Dwight Powell (Dallas Mavericks), Tyrell Terry (Memphis Grizzlies) and Williams.

#### **FLOOR BURNS**

During his playing career at Kansas, Jerod Haase was known for his energy and passion on the court. Whether it be diving for loose balls or taking charges, Haase's trademark hustle was always on display. During his time with the Jayhawks, the "floor burns" statistic was created in his honor and is still tracked by the program. Haase totaled 167 floor burns during the 1996-97 season. Stanford's individual 2021-22 totals (219 combined, 10.4 per game) are as follows:

James Keefe	44	Isa Silva	11
Harrison Ingram	37	Brandon Angel	10
Michael O'Connell	34	Noah Taitz	7
Spencer Jones	23	Maxime Raynaud	3
Jaiden Delaire		Max Murrelĺ	
Sam Beskind			
Lukas Kisunas	13		

#### **2021-22 PAC-12 STANDINGS**

	CON	IFER	ENCE	01	VERALL
TEAM	W	L	PCT.	W	L PCT
1Arizona	8	1	889	18	2 900
2UCLA	8	2	800	16	3 842
3USC	9	3	750	19	3 864
4Oregon	7	3	700	14	7 667
Washington	7	3	700	12	8 600
6Washington St	6	3	667	13	7 650
7Stanford	6	5	. 545	13	8 619
8Colorado	5	7	. 417	13	9 591
9Arizona St	2	7	. 222	6	13 316
10California	2	10	167	9	14391
11Utah	2	11	154	9	14 391
12Oregon St *Through Feb. 3	1	8	111	3	16 158

#### **INSIDE THE SERIES - WASHINGTON**

Series History	Stanford leads, 81-74
Streak	L1
Last 5 Meetings	4-1
Last 10 Meetings	7-3
Under Jerod Haase	
Biggest Win	43 (105-60), 2001-02
Biggest Loss	33 (61-94), 2009-10
Most Points Scored	105, 2001-02
Most Points Allowed	98, 1976-77

#### STANFORD QUICK FACTS

Home Arena Maples Pavilion
Opened
Capacity
Record at Maples564-228 (.712)
Conference Record at Maples 285-176 (.618)
Anne and Tony Joseph Director of
Men's BasketballJerod Haase
Alma MaterKansas '97
Record at Stanford 95-82 (6th year)
Overall
Oscar da Silva Associate Head Men's Basketball
CoachAdam Cohen (6th year)
James C. Gaither Assistant Men's Basketball
CoachJesse Pruitt (6th year)
Assistant CoachRob Ehsan (1st year)
Assistant Athletics Director, Men's Basketball
David Berkun (6th year)
Player DevelopmentCamryn Crocker (3rd year)
Athletic TrainerDominic Vincentini (6th year)
Sports Performance Mike Chatman (3rd year)
Assistant to the Head CoachJack Frost (3rd year)
Assistant Ops Director Michael Reutt (1st year)
<b>First Season</b> 1913-14 (105th season)
<b>All-Time Record</b>
<b>NCAA Championships</b> 1 (1942)
<b>NCAA Final Four</b>
NCAA Appearances 17 (1942, '89, '92, '95, '96, '97,
'98, '99, '00, '01, '02, '03, '04, '05, '07, '08, '14)
NIT Championships3 (1991, 12, '15)
NIT Appearances 9 (1988, '90, '91, '94, '06, '12, '13,
'15, '18)
Conference Championships 7 (1920 (PCC),
'21(PCC), '63 (co-AAWU), 1999, '00, '01, '04)
Pac-12 Championships4 (1999, '00, '01, '04)

### STANFORD IN 2021-22 WHEN...

Overall
When Trailing At Halftime6-8When Tied At Halftime1-0In Overtime1-0
When Scoring Less Than 60 Points       1-4         When Scoring 60-69 Points       4-2         When Scoring 70-79 Points       7-2         When Scoring 80+ Points       1-0
When Opponent Scores Less Than 40 Points
When Shooting 50% or Better2-1When Shooting Under 50%11-7When Shooting 35% or Better From 36-1When Shooting Under 35% From 37-7When Shooting 75% or Better From FT Line2-2When Shooting Under 75% From FT Line11-6
When Outrebounding Opponent11-8When Being Outrebounded1-0When Rebounds are Even1-0
When Committing Less Than 15 Turnovers8-1 When Committing 15 or More Turnovers5-7
In Games Decided By 1-3 Points5-1In Games Decided By 4-9 Points3-3In Games Decided By 10-19 Points5-1In Games Decided By 20 Or More Points0-3
In Morning Games1-0In Afternoon Games4-4In Night Games8-4
On Monday       1-0         On Tuesday       4-0         On Wednesday       2-0         On Thursday       4-2         On Friday       0-1         On Saturday       1-3         On Sunday       1-2
November       4-3         December       4-1         January       4-3         February       1-1         March       0-0
When Wearing White8-3When Wearing Cardinal1-2When Wearing Black1-2When Wearing Gray3-1

BY THE NUM	MBERS	
DOUBLE-DOUBLES	2021-22	
Harrison Ingram	4 1	4 1
Maxime Raynaud Lukas Kisunas	1	1
20+ POINT GAMES	<b>2021-22</b>	
Spencer Jones Jaiden Delaire	2	3 7
Harrison Ingram	1	1
Michael O'Connell	-	1
DOUBLE-DIGIT POINTS	2021-22	CAREER
Harrison Ingram	12	12
Jaiden Delaire Spencer Jones	9 8	30 29
Brandon Angel	7	7
Lukas Kisunas	3	5
Michel O'Connell	3	12
James Keefe	2	2
Maxime Raynaud	2	2
Noah Taitz Isa Silva	1	4 1
Max Murrell	1	1
DOUBLE-DIGIT REBOUNDS	2021-22	CAREER
Harrison Ingram	4	4
James Keefe	2	3
Lukas Kisunas	1	2
Maxime Raynaud	1	1
<b>DOUBLE-DIGIT ASSISTS</b> N/A	2021-22	CAREER
LED TEAM IN SCORING (includes ties)	2021-22	CAREER
Jaiden Delaire	7	16
Spencer Jones	7	11
Harrison Ingram	7	7
Brandon Angel Michael O'Connell	4 1	5 2
Maxime Raynaud	1	1
Isa Silva	1	1
LED TEAM IN REBOUNDING (includes ties)	2021-22	CAREER
Harrison Ingram	10	10
James Keefe	6	8
Lukas Kisunas	2	12
Jaiden Delaire	2	5
Maxime Raynaud Spencer Jones	2 1	2 7
Brandon Angel	1	1
Michael O'Connell	-	3
LED IN ASSISTS	2021-22	CAREER
(includes ties) Michael O'Connell	14	26
Harrison Ingram	8	8
Isa Silva	3	3
Spencer Jones	2	7
Maxime Raynaud	2	2
James Keefe Jaiden Delaire	2 1	2
Noah Taitz	-	3 2
Max Murrell	-	1

#### **2021-22 STANFORD TEAM HIGHS**

Points	89, vs. Dartmouth (12-16-21)
FG made	35, vs. Dartmouth (12-16-21)
FG att.	71, vs. Santa Clara (11-12-21)
FG%	56.8, vs. Liberty (12-23-21)
3-pt. FG made	12, vs. Liberty (12-23-21)
3-pt. FG att.	31, vs. Washington State (2-3-22)
FT made	32, vs. Arizona State (1-22-22)
FT att.	42, vs. Arizona State (1-22-22)
Rebounds	51, vs. North Carolina A&T (11-23-21)
Assists	19, vs. North Carolina A&T (11-23-21)
Steals	10, three times
Blocks	6, at Washington (1-15-22)
<b>Fewest Turnovers</b>	8, twice
Fewest Fouls	11, vs. Tarleton State (11-9-21)
First Half pts.	42, vs. Arizona State (1-22-22)
Second Half pts.	47, vs. San Jose State (11-15-21)

#### **2021-22 STANFORD TEAM LOWS**

Points	43, at UCLA (1-29-22)
FG made	13, at UCLA (1-29-22)
FG att.	45, at Baylor (11-20-21)
FG%	27.1, at UCLA (1-29-22)
3-pt. FG made	3, twice
3-pt. FG att.	13, at Baylor (11-20-21)
FT made	7, vs. Washington State (2-3-22)
FT att.	10, twice
Rebounds	29, at USC (1-27-22)
Assists	5, vs. California (2-1-22)
Steals	2, at Colorado (11-28-21)
Blocks	0, three times
Most Turnovers	23, vs. Liberty (12-23-21)
Most Fouls	25, vs. Liberty (12-23-21)
First Half pts.	18, at UCLA (1-29-22)
Second Half pts.	20, at Baylor (11-20-21)

#### **2021-22 OPPONENT TEAM HIGHS**

Points	88, vs. Santa Clara (11-12-21)
FG made	34, vs. Santa Clara (11-12-21)
FG att.	68, vs. North Carolina A&T (11-23-21)
FG%	59.6, vs. Santa Clara (11-12-21)
3-pt. FG made	12, vs. Santa Clara (11-12-21)
3-pt. FG att.	34, vs. North Carolina A&T (11-23-21)
FT made	21, vs. USC (1-11-22)
FT att.	32, vs. USC (1-11-22)
Rebounds	39, vs. Arizona (1-20-22)
Assists	27, vs. Santa Clara (11-12-21)
Steals	16, at Baylor (11-20-21)
Blocks	8, twice
Fewest Turnovers	6, at Colorado (11-28-21)
Fewest Fouls	12, vs. Santa Clara (11-12-21)
First Half pts.	45, vs. Santa Clara (11-12-21)
Second Half pts.	52, at Baylor (11-20-21)

#### **2021-22 OPPONENT TEAM LOWS**

Points	50, twice
FG made	18, vs. California (2-1-22)
FG att.	49, three times
FG%	33.8, vs. North Carolina A&T (11-23-21)
3-pt. FG made	3, vs. California (2-1-22)
3-pt. FG att.	14, vs. California (2-1-22)
FT made	1, vs. Tarleton State (11-9-21)
FT att.	3, vs. Tarleton State (11-9-21)
Rebounds	22, vs. Liberty (12-23-21)
Assists	5, twice
Steals	2, vs. California (2-1-22)
Blocks	0, vs. California (2-1-22)
Most Turnovers	19, vs. Valparaiso (11-17-21)
Most Fouls	29, vs. Arizona State (1-22-22)
First Half pts.	20, vs. California (2-1-22)
Second Half pts	• 22, at Washington State (1-13-22)

#### THE LAST TIME - TEAM

Scored 100 points

 Stanford
 104, vs. UCLA (2-16-19)

 Opponent
 108, Florida (11-23-17)

Scored less than 50 points

 Stanford
 48, at Baylor (11-20-21)

 Opponent
 46, at North Carolina A&T (12-6-20)

Scored less than 40 points

Stanford 39, at Washington State (2-25-06) Opponent 38, vs. Carroll College (12-27-15)

Overtime game

Stanford win vs. Dartmouth (89-78 on 12-16-21)
Stanford loss at Washington State (85-76 in 3OT on 2-20-21)

**Double Overtime game** 

Stanford win vs. UCLA (107-99 in 2OT on 1-4-18)
Stanford loss at Washington State (85-76 in 3OT on 2-20-21)

**Three or More Overtimes** 

Stanford win at Oregon State (103-101 in 4OT on 1-7-12)
Stanford loss at Washington State (85-76 in 3OT on 2-20-21)

40-point win

Stanford Stanford 98, Washington State 50 (2-28-19)
Opponent Oregon State 81, Stanford 38 (1-11-82)

50-point win

Stanford Stanford 111, Harvard 56 (11-9-07)
Opponent never

60 points in a half

 Stanford
 63 (1st half), vs. Harvard (11-9-07)

 Opponent
 60 (2nd half), at USC (1-26-02)

Between 16-20 points in a half

Stanford 18 (1st half), at UCLA (1-29-22) Opponent 20 (1st half), vs.California (2-1-22)

15 points or less in a half

Stanford 13 (1st half), vs. Florida (11-22-18)
Opponent 15 (1st half), Washington State (2-28-19)

50 rebounds by a team

 Stanford
 51, vs. North Carolina A&T (11-23-21)

 Opponent
 51, Portland State (11-28-18)

12 or more three-pointers in a game

Stanford 12, at Colorado (2-8-20) Opponent 12, at Santa Clara (11-12-21)

10 or more steals in a game

 Stanford
 10, vs. USC (1-11-22)

 Opponent
 11, at UCLA (1-29-22)

25 turnovers in a game

Stanford 28, vs. Portland State (11-26-17)
Opponent 25, vs. Arkansas-Pine Bluff (12-29-14)

Five players scoring in double digits

Stanford 5, at Washington State (2-20-21)
Opponent 5, vs. Arizona (1-20-22)

More than five players scoring in double digits

Stanford 6, vs. Green Bay (11-13-15)
Opponent 6, at Colorado (3-2-17)

#### THE LAST TIME - INDIVIDUAL

Player recorded a double-double

Stanford Harrison Ingram (13 pts/10 reb), vs. Arizona State (1-22-22)
Opponent Mouhamed Gueye (16 pts/11 reb), at Washington State (1-13-22)

Two players recorded a double-double

Stanford Oscar da Silva (17 pts/10 reb)/Ziaire Williams (12 pts/12 reb/10 ast), vs. Washington (1-7-21) Opponent Branden Carlsen (14 pts/12 rebs), Riley Battin (11 pts/10 rebs), at Utah (2-6-20)

Player recorded a triple-double

Stanford Ziaire Williams (12 pts/12 reb/10 ast), vs. Washington (1-7-21)
Opponent Kyle Weaver (14 pts/13 reb/10 ast), vs. Washington State (1-13-07)

Game decided by buzzer-beater

Stanford win Jaiden Delaire, vs. Oregon (12-12-21)
Stanford loss Lamont Jones, vs. Arizona (2-27-10)

30 points

Stanford Oscar da Silva (31), at Oregon State (1-4-21) Opponent Darius McGhee (41), vs. Liberty (12-23-21)

40 points

Stanford Casey Jacobsen (41), vs. Oregon (2-7-02)
Opponent Darius McGhee (41), vs. Liberty (12-23-21)

Two players with 20 or more points

Stanford Harrison Ingram (21)/Spencer Jones (21), vs. USC (1-11-22) Opponent Taurus Samuels (22)/Brendan Barry (20), vs. Dartmouth (12-16-21)

Three players with 20 or more points

Stanford Brown (21)/Randle (21)/Nastic (20), vs. Arizona State (1-24-15)
Opponent Moore (25)/Brown (23)/Carmichael (21), vs. Illinois State (3-19-12)

No double digit scorer

Stanford vs. Arizona (1-20-22) Opponent vs. Carroll College (12-27-15)

12 field goals

Stanford Oscar da Silva (12), at North Carolina A&T (12-6-20)
Opponent Darius McGhee (13), vs. Liberty (12-23-21)

7 three-pointers

Stanford Tyrell Terry (7) vs. Utah (2-26-20) Opponent Darius McGhee (7), vs. Liberty (12-23-21)

15 free throws

Stanford Reid Travis (19), at Kansas (12-3-16)
Opponent Jared Cunningham (15), vs. Oregon State (3-9-11)

15 rebounds

Stanford Oscar da Silva (15), vs. Oregon (2-1-20) Opponent Jaden McDaniels (15), Washington (1-9-20)

20 rebounds

Stanford Michael Humphrey (20), at Oklahoma State (3-19-18) Opponent Andre Roberson (20), at Colorado (1-24-13)

Three players with 10 or more rebounds

Stanford Travis (12)/R. Allen (10)/Pickens (10), vs. Villanova (11-26-15)
Opponent McCoy (12)/Bailey (11)/Johnson (10), vs. UCLA (1-17-98)

10 assists

Stanford Ziaire Williams (10), vs. Washington (1-7-21) Opponent James Akinjo (11), at Baylor (11-20-21)



# #0 NEAL BEGOVICH \_\_\_\_\_

Redshirt Sophomore | Forward | 6-9 | 230 San Francisco, Calif. | St. Ignatius College Prep | Economics

### Three things to know...

- 1: Two brothers at Stanford, including Daniel, a fifth-year senior on the men's basketball team
- 2: Can play either forward position, excellent shooter
- 3: Spent the summer as a Business Developments and Capital Markets Intern at Altamont Capital Partners

Career Accolades: Pac-12 Academic Honor Roll (2021)

**Trending:** Hasn't missed a shot in his collegiate career.

### **BEGOVICH'S CAREER HIGHS**

Points 3, at North Carolina A&T 12/6/20
FG
FGA
3FG 1, at North Carolina A&T 12/6/20
3FGA
FT
FTA
Rebounds 1, at North Carolina A&T 12/6/20
Assists
Blocks
Steals
Minutes3, three times


### **BEGOVICH'S SEASON HIGHS**

Points2, vs. Arizona 1/20/22
FG1, vs. Arizona 1/20/22
FGA1, vs. Arizona 1/20/22
3FG
3FGA
FT
FTA
Rebounds
Assists
Blocks
Steals
Minutes3, twice

### **2021-22 GAME-BY-GAME**

ı	Opponent	Date	GS	Min	FG-FGA	Pct	3FG-FGA	Pct	FT-FTA	Pct	O/D/T	Avg	PF	FO	A/T	В	S	P	Avg
ı	Tarleton State	11/09/21	DNP																
ı	at Santa Clara	11/12/21	DNP																
ı	San Jose State	11/15/21	DNP																
ı	Valparaiso	11/17/21		3	0-0	.000	0-0	.000	0-0	.000	0/0/0	0.0	1	0	0/0	0	0	0	0.0
ı	at Baylor	11/20/21	DNP																
ı	NC A&T	11/23/21		2	0-0	.000	0-0	.000	0-0	.000	0/0/0	0.0	1	0	0/0	0	0	0	0.0
ı	at Colorado	11/28/21	DNP																
ı	Oregon	12/12/21	DNP																
ı	Dartmouth	12/16/21	DNP																
ı	vs. Texas	12/19/21	DNP																
ı	vs. Wyoming	12/22/21	DNP																
ı	vs. Liberty	12/23/21	DNP																
ı	vs. USC	01/11/22	DNP																
ı	at Washington St.	01/13/22	DNP																
ı	at Washington	01/15/22	DNP																
ı	vs. Arizona	01/20/22		3	1-1	1.000	0-0	.000	0-0	.000	0/0/0	0.0	0	0	0/0	0	0	2	0.7
ı	vs. Arizona St.	01/22/22	DNP																
ı	at USC	01/27/22	DNP																
	at UCLA	01/29/22	DNP																
	vs. California	02/01/22	DNP																
	vs. Washington St.	02/03/22	DNP																

								3-P	OINT	•				REE	BOUN	DING									
YEAR	GP	GS	Min	Avg	FG	FG/	Рст Р	FG	FG/	<u>Рст</u>	FT	FTA	Рст	OFF	DEF	Тот	Avg	PF	FO	Ast	TO	BLK	STL	PTS	Avg
2020-21	3	0	7	2.3	3	3	1.000	1	1	1.000	0	0	.000	0	1	1	0.3	0	0	0	0	0	0	7	2.3
2021-22	3	0	8	2.7	1	1	1.000	0	0	.000	0	0	.000	0	0	0	0.0	2	0	0	0	0	0	2	0.7
TOTAL	6	0	15	2.5	4	4	1.000	1	1	1.000	0	0	.000	0	1	1	0.2	2	0	0	0	0	0	9	1.5



#### SILVA'S CAREER HIGHS

Points12, at Santa Clara 11/12/21
FG5, at Santa Clara 11/12/21
FGA9, at Santa Clara 11/12/21
3FG
3FGA4, at Santa Clara 11/12/21
FT
FTA 3, vs. Texas 12/19/21
Rebounds4, twice
Assists5, vs. Valparaiso 11/17/21
Blocks1, at Washington State 1/13/22
Steals3, twice
Minutes24, twice

#### **SILVA'S SEASON HIGHS**

Points	12, at Santa Clara 11/12/21
FG	5, at Santa Clara 11/12/21
FGA	9, at Santa Clara 11/12/21
3FG	2, twice
3FGA	4, at Santa Clara 11/12/21
FT	2, twice
FTA	3, vs. Texas 12/19/21
Rebounds	4, twice
Assists	5, vs. Valparaiso 11/17/21
Blocks	1, at Washington State 1/13/22
Steals	3, twice

### #1 ISA SILVA \_\_\_\_\_

Freshman | Guard | 6-4 | 190 Sacramento, Calif. | Jesuit | Undeclared

#### Three things to know...

- 1: Consensus four-star recruit, rated No. 53 nationally by ESPN, No. 66 by 247Sports and No. 73 by Rivals
- 2: True point guard with an excellent feel for the game and high basketball IQ
- 3: Five relatives graduated from Stanford, and cousin, Josue, is a manager for the team. Grandfather, Rafael, had his oral history as a bracero immigrant archived at Stanford's Special Collections and University Archives.

Career Accolades: N/A


**Trending:** Led the team in assists in first career game, with four against Tarleton State, added 12 points against Santa Clara ... Had a career-high five assists on Nov. 17 vs. Valparaiso ... Ranks third in the Pac-12 among freshmen with 1.5 assists and third with 0.8 steals per game. Leads all Pac-12 freshmen with 1.2 steals per game in Pac-12 play ... Shooting 54.2 percent from 3-point range ... Career-best three steals at Washington State (Jan. 13) and at USC (Jan. 27), eight steals in last six games, 11 in last eight.

Diamond Head Classic: 3.0 pts, 0.5 reb, 1.0 ast

#### **2021-22 GAME-BY-GAME**

ı	Opponent	Date	GS	Min	FG-FGA	Pct	3FG-FGA	Pct	FT-FTA	Pct	O/D/T	Avg	PF	FO	A/T	В	S	P	Avg
ı	Tarleton State	11/09/21		19	2-3	.667	1-2	.500	0-0	.000	0/1/1	1.0	2	0	4/3	0	0	5	5.0
ı	at Santa Clara	11/12/21		23	5-9	.556	2-4	.500	0-0	.000	0/1/1	1.0	3	0	0/2	0	0	12	8.5
ı	San Jose State	11/15/21		7	0-0	.000	0-0	.000	0-0	.000	0/0/0	0.7	3	0	1/0	0	0	0	5.7
ı	Valparaiso	11/17/21		22	1-4	.250	1-1	1.000	0-0	.000	0/4/4	1.5	1	0	5/3	0	1	3	5.0
ı	at Baylor	11/20/21		19	1-4	.250	0-1	.000	1-2	.500	2/0/2	1.6	2	0	2/3	0	2	3	4.6
ı	NC A&T	11/23/21		14	0-2	.000	0-0	.000	1-2	.500	1/3/4	2.0	1	0	1/2	0	0	1	4.0
ı	at Colorado	11/28/21		8	1-2	.500	1-1	1.000	0-0	.000	0/2/2	2.0	2	0	0/1	0	0	3	3.9
ı	Oregon	12/12/21		11	2-6	.333	1-1	1.000	0-0	.000	1/0/1	1.9	1	0	1/1	0	1	5	4.0
ı	Dartmouth	12/16/21		10	0-1	.000	0-0	.000	0-0	.000	0/1/1	1.8	1	0	1/0	0	0	0	3.6
ı	vs. Texas	12/19/21		15	2-4	.500	1-2	.500	1-3	.333	0/0/0	1.6	2	0	2/1	0	1	6	3.8
ı	vs. Wyoming	12/22/21		11	1-3	.333	0-0	.000	2-2	1.000	0/0/0	1.5	1	0	2/0	0	0	4	3.8
ı	vs. Liberty	12/23/21		8	1-2	.500	0-0	.000	0-0	.000	0/1/1	1.4	2	0	0/1	0	0	2	3.7
ı	vs. USC	01/11/22		16	1-3	.333	0-1	.000	0-0	.000	0/0/0	1.3	1	0	2/3	0	1	2	3.5
ı	at Washington St.	01/13/22		19	0-1	.000	0-0	.000	0-1	.000	0/2/2	1.4	2	0	2/2	1	3	0	3.3
ı	at Washington	01/15/22		9	2-2	1.000	1-1	1.000	2-2	1.000	0/2/2	1.4	3	0	2/3	0	0	7	3.5
ı	vs. Arizona	01/20/22		24	3-8	.375	1-3	.333	0-1	.000	2/1/3	1.5	2	0	2/2	0	2	7	3.8
ı	vs. Arizona St.	01/22/22		7	2-4	.500	0-1	.000	0-0	.000	0/0/0	1.4	0	0	0/2	0	2	4	3.8
ı	at USC	01/27/22		17	2-5	.400	1-1	1.000	0-0	.000	0/2/2	1.4	1	0	0/1	0	3	5	3.8
	at UCLA	01/29/22		24	3-5	.600	2-3	.667	0-0	.000	0/1/1	1.4	3	0	2/3	0	1	8	4.1
	vs. California	02/01/22		6	0-1	.000	0-0	.000	0-0	.000	0/0/0	1.4	0	0	0/2	0	0	0	3.9
	vs. Washington St.	02/03/22		14	2-4	.500	1-2	.500	0-0	.000	1/1/2	1.4	1	0	0/0	0	0	5	3.9

								3-P	OINT					REE	BOUN	DING									
YEAR	GP	GS	Min	Avg	FG	FGA	Рст	FG	FGA	Рст	FT	FTA	Рст	OFF	DEF	Тот	Avg	PF	FO	Ast	TO	BL	K STL	PTS	Avg
2021-22	21	0	303	14.4	31	73	.425	13	24	.542	7	13	.538	7	22	29	1.4	34	0	29	35	1	17	82	3.9
TOTAL	21	0	303	14.4	31	73	.425	13	24	.542	7	13	.538	7	22	29	1.4	34	0	29	35	1	17	82	3.9



# #3 JARVIS MOSS \_\_\_\_\_

Freshman | Guard | 6-4 | 190 Concord, N.C. | Cannon School | Undeclared

### Three things to know...

- 1: All-around guard and one of the best shooters in the 2021 recruiting class
- 2: Consensus three-star recruit, averaged 26 points per game as a senior for Cannon
- 3: Led Cannon to back-to-back NCASAA state championships

Career Accolades: N/A

Trending: N/A

### **MOSS' CAREER HIGHS**

Points
FG
FGA2, twice
3FG
3FGA2, at UCLA 1/29/22
FT
FTA
Rebounds1, at UCLA 1/29/22
Assists 1, vs. North Carolina A&T 11/23/21
Blocks
Steals
Minutes4, vs. Arizona 1/20/22

### **MOSS' SEASON HIGHS**

Points
FG
FGA
3FG
3FGA2, at UCLA 1/29/22
FT
FTA
Rebounds1, at UCLA 1/29/22
Assists 1, vs. North Carolina A&T 11/23/21
Blocks
Steals
Minutes4, vs. Arizona 1/20/22

### 2021-22 GAME-BY-GAME

	Opponent	Date	GS	Min	FG-FGA	Pct	3FG-FGA	Pct	FI-FIA	Pct	O/D/ I	Avg	PF	FO	A/ I	B	5	Р	Avg
ı	Tarleton State	11/09/21	DNP																
ı	at Santa Clara	11/12/21	DNP																
ı	San Jose State	11/15/21	DNP																
ı	Valparaiso	11/17/21		3	0-1	.000	0-1	.000	0-0	.000	0/0/0	0.0	1	0	0/1	0	0	0	0.0
ı	at Baylor	11/20/21	DNP																
ı	NC A&T	11/23/21		2	0-1	.000	0-1	.000	0-0	.000	0/0/0	0.0	0	0	1/0	0	0	0	0.0
ı	at Colorado	11/28/21	DNP																
ı	Oregon	12/12/21	DNP																
ı	Dartmouth	12/16/21	DNP																
ı	vs. Texas	12/19/21	DNP																
ı	vs. Wyoming	12/22/21	DNP																
ı	vs. Liberty	12/23/21	DNP																
ı	vs. USC	01/11/22	DNP																
ı	at Washington St.	01/13/22	DNP																
ı	at Washington	01/15/22	DNP																
ı	vs. Arizona	01/20/22		4	0-2	.000	0-0	.000	0-0	.000	0/0/0	0.0	0	0	0/0	0	0	0	0.0
ı	vs. Arizona St.	01/22/22	DNP																
ı	at USC	01/27/22	DNP																
	at UCLA	01/29/22		3	0-2	.000	0-2	.000	0-0	.000	0/1/1	0.3	0	0	0/0	0	0	0	0.0
	vs. California	02/01/22	DNP																
	vs. Washington St.	02/03/22	DNP																

	3-P													REE	BOUN	DING									
YEAR	GP	GS	Min	Avg	FG	FGA	Рст	FG	FGA	Рст	FT	FTA	Рст	Off	DEF	Тот	Avg	PF	FO	Ast	TO	BLK	< STL	<u>PTS</u>	<u>Avg</u>
2021-22	4	0	12	3.0	0	6	.000	0	4	.000	0	0	.000	0	1	1	0.3	1	0	1	1	0	0	0	0.0
TOTAL	4	0	12	3.0	0	6	.000	0	4	.000	0	0	.000	0	1	1	0.3	1	0	1	1	0	0	0	0.0



#### O'CONNELL'S CAREER HIGHS

Points	20, vs. USC 2/2/21
FG	7, twice
FGA	13, at Santa Clara 11/12/19
3FG	2, three times
3FGA	5, vs. USC 2/2/21
FT	
FTA	8, twice
Rebounds	9, vs. California 2/7/21
Assists	8, twice
Blocks	1, four times
Steals	4, twice
Minutes	52, at Washington State 2/20/21

### O'CONNELL'S SEASON HIGHS

Points	16, VS. Arizona State 1/22/22
FG	
FGA	13, twice
3FG	2, twice
3FGA	4, four times
FT	4, three times
FTA	8, vs. Liberty 12/23/21
Rebounds	5, vs. Wyoming 12/22/21
Assists	8, vs. Liberty 12/23/21
Blocks	1, vs. Liberty 12/23/21
Steals	4, at Santa Clara 11/12/21
Minutes	33 vs. San Jose State 11/15/21

### #5 MICHAEL O'CONNELL \_\_\_\_\_

Sophomore | Guard | 6-2 | 190 Mineola, N.Y. | Blair Academy (N.J.) | Undeclared

#### Three things to know...

- 1: First prospect since recruiting databases began to be rated a top-100 recruit in both basketball (247 Sports) and lacrosse (Inside Lacrosse) at the time of his signing.
- 2: Was committed to Maryland for lacrosse before electing to play basketball at Stanford
- 3: Averaged 7.5 points, 3.6 rebounds, 3.4 assists and 1.6 steals per game with 17 starts in Pac-12 play as a freshman

Career Accolades: Pac-12 Freshman of the Week (Feb. 1, 2021).


**Trending:** Ranks sixth in the Pac-12 with 3.8 assists per game, seventh with 3.5 assists per game in conference play ... Tied career-high with eight assists against Liberty ... Ranked third among all returners in conference play with 3.4 assists per game and second with 1.6 steals last season ... Played a program-record 52 minutes at Washington State on Feb. 20 last year ... Scored a season-high 16 points against Arizona State (Jan. 22).

**Diamond Head Classic:** 8.5 pts, 4.0 reb, 6.5 ast. Ranked second in tournament in assists, first in assist to turnover ratio.

#### **2021-22 GAME-BY-GAME**

ı	Орроненс	Date	<u> </u>	IVIIII	FG-FGA	PCL	SFG-FGA	PCL	FI-FIA	PUL	0/0/1	Avg	<u> </u>	ГU	- A/ I		<u> </u>	<u> </u>	AVg
ı	Tarleton State	11/09/21	*	21	2-8	.250	0-4	.000	0-0	.000	0/1/1	1.0	1	0	2/2	0	1	4	4.0
ı	at Santa Clara	11/12/21	*	29	6-13	.462	1-3	.333	0-0	.000	0/3/3	2.0	1	0	4/1	0	4	13	8.5
ı	San Jose State	11/15/21	*	33	2-9	.222	0-1	.000	4-4	1.000	1/3/4	2.7	1	0	5/0	0	2	8	8.3
ı	Valparaiso	11/17/21	*	15	2-5	.400	1-2	.500	0-0	.000	1/1/2	2.5	2	0	3/1	0	1	5	7.5
ı	at Baylor	11/20/21	*	21	1-3	.333	1-1	1.000	0-1	.000	0/0/0	2.0	2	0	1/5	0	0	3	6.6
ı	NC A&T	11/23/21	*	26	1-7	.143	0-4	.000	0-1	.000	0/1/1	1.8	2	0	5/2	0	1	2	5.8
ı	at Colorado	11/28/21	*	27	4-8	.500	0-2	.000	0-0	.000	0/1/1	1.7	4	0	5/2	0	0	8	6.1
ı	Oregon	12/12/21	*	29	5-8	.625	1-3	.333	4-4	1.000	0/2/2	1.8	2	0	3/4	0	1	15	7.3
ı	Dartmouth	12/16/21	*	28	4-8	.500	1-2	.500	0-1	.000	0/3/3	1.9	4	0	4/3	0	2	9	7.4
ı	vs. Texas	12/19/21	*	25	1-3	.333	1-2	.500	0-0	.000	1/3/4	2.1	0	0	3/4	0	0	3	7.0
ı	vs. Wyoming	12/22/21	*	29	4-13	.308	0-4	.000	1-2	.500	3/2/5	2.4	0	0	5/1	0	1	9	7.2
ı	vs. Liberty	12/23/21	*	31	2-4	.500	1-1	1.000	3-8	.375	0/3/3	2.4	1	0	8/1	1	0	8	7.3
ı	vs. USC	01/11/22	*	24	1-5	.200	0-1	.000	1-2	.500	0/1/1	2.3	3	0	7/1	0	0	3	6.9
ı	at Washington St.	01/13/22	*	21	1-4	.250	0-1	.000	0-1	.000	0/3/3	2.4	1	0	4/3	0	1	2	6.6
ı	at Washington	01/15/22	*	21	2-6	.333	0-2	.000	0-0	.000	0/4/4	2.5	1	0	1/2	0	0	4	6.4
ı	vs. Arizona	01/20/22	*	24	3-9	.333	1-4	.250	1-3	.333	0/4/4	2.6	0	0	3/1	0	1	8	6.5
ı	vs. Arizona St.	01/22/22	*	29	5-8	.625	2-3	.667	4-4	1.000	0/1/1	2.5	2	0	3/2	0	3	16	7.1
ı	at USC	01/27/22	*	31	3-7	.429	2-2	1.000	0-0	.000	0/3/3	2.5	4	0	4/0	0	0	8	7.1
ı	at UCLA	01/29/22	*	21	2-8	.250	0-2	.000	2-3	.667	0/3/3	2.5	1	0	3/3	0	1	6	7.1
I	vs. California	02/01/22	*	32	3-9	.333	0-3	.000	3-6	.500	0/3/3	2.6	2	0	3/0	0	1	9	7.2
ı	vs. Washington St.	02/03/22	*	26	2-6	.333	1-4	.250	0-0	.000	0/3/3	2.6	2	0	3/4	0	2	5	7.0

	3-POINT											REE	OUN	DING											
YEAR	GP	GS	Min	Avg	FG	FGA	Рст	FG	FGA	Рст	FT	FTA	Рст	Off	DEF	Тот	Avg	PF	FO	Ast	TO	BLK	(STL	. PTS	Avg
2020-21	25	18	666	26.6	59	126	.468	12	36	.333	37	47	.787	11	64	75	3.0	37	1	71	39	3	32	167	6.7
2021-22	21	21	543	25.9	56	151	.371	13	51	.255	23	40	.575	6	48	54	2.6	36	0	79	42	1	22	148	7.0
TOTAL	46	39	1209	26.3	115	277	.415	25	87	.287	60	87	.690	17	112	129	2.8	73	1	150	81	4	54	315	6.8



#### **MURRELL'S CAREER HIGHS**

Points 18, vs. North Carolina A&T 11/23/21
FG 6, vs. North Carolina A&T 11/23/21
FGA 8, vs. North Carolina A&T 11/23/21
3FG 4, vs. North Carolina A&T 11/23/21
3FGA6, vs. North Carolina A&T 11/23/21
FT 4, twice
FTA6, at Washington 1/15/22
Rebounds4, at Washington 1/15/22
Assists2, twice
Blocks 2, vs. North Carolina A&T 11/23/21
Steals
Minutes21, at Colorado 1/16/21

### **MURRELL'S SEASON HIGHS**

Points 18, vs. North Carolina A&T 11/23/21
FG 6, vs. North Carolina A&T 11/23/21
FGA 8, vs. North Carolina A&T 11/23/21
3FG 4, vs. North Carolina A&T 11/23/21
3FGA6, vs. North Carolina A&T 11/23/21
FT4, at Washington 1/15/22
FTA6, at Washington 1/15/22
Rebounds4, at Washington 1/15/22
Assists2, vs. Oregon 12/12/21
Blocks2, vs. North Carolina A&T 11/23/21
Steals
Minutes

### #10 MAX MURRELL \_\_\_\_\_

Sophomore | Forward | 6-9 | 225 Omaha, Neb. | Millard North | Undeclared

#### Three things to know...

- 1: 247Sports (#79) and Rivals (#116) four-star recruit. Ranked 14th and 23rd nationally at his position, respectively.
- 2: Reached Nebraska state championship game with Millard North. Broke school record for blocks in a game, season and career, and career field goal percentage.
- 3: Selected Stanford over Creighton, Iowa, Minnesota and TCU.

Career Accolades: N/A

**Trending:** Burst out for a career-high 18 points on Nov. 23 against North Carolina A&T, including a four-for-six mark from 3-point range ... Led the nation in free throws made without a miss (16-for-16) in 2020-21, is an 84.8% FT shooter for his career ... Earned first career start in the season opener against Tarleton State, has started three games this season.

**Diamond Head Classic:** 1.5 pts, 0.0 reb, 0.0 ast

#### **2021-22 GAME-BY-GAME**

					_				-									
Opponent	Date	GS	Min	FG-FGA	Pct	3FG-FGA	Pct	FT-FTA	Pct	O/D/T	Avg	PF	FO	A/T	В	S	Р	Avg
Tarleton State	11/09/21	*	18	1-7	.143	1-4	.250	0-0	.000	1/0/1	1.0	0	0	1/1	0	0	3	3.0
at Santa Clara	11/12/21		11	1-5	.200	0-2	.000	0-0	.000	2/0/2	1.5	2	0	0/0	0	0	2	2.5
San Jose State	11/15/21		4	0-1	.000	0-0	.000	0-0	.000	0/0/0	1.0	0	0	0/1	0	0	0	1.7
Valparaiso	11/17/21	*	17	2-6	.333	1-4	.250	1-2	.500	0/2/2	1.3	0	0	0/1	1	0	6	2.8
at Baylor	11/20/21		10	0-1	.000	0-1	.000	2-2	1.000	0/0/0	1.0	0	0	0/0	0	1	2	2.6
NC A&T	11/23/21		12	6-8	.750	4-6	.667	2-2	1.000	0/2/2	1.2	3	0	1/1	2	0	18	5.2
at Colorado	11/28/21		6	0-1	.000	0-1	.000	0-0	.000	0/2/2	1.3	2	0	1/0	0	0	0	4.4
Oregon	12/12/21		15	1-6	.167	1-4	.250	0-0	.000	0/1/1	1.3	1	0	2/0	0	1	3	4.3
Dartmouth	12/16/21	*	8	2-3	.667	1-2	.500	0-0	.000	0/0/0	1.1	0	0	0/1	0	0	5	4.3
vs. Texas	12/19/21		1	0-0	.000	0-0	.000	0-0	.000	0/0/0	1.0	1	0	0/0	0	0	0	3.9
vs. Wyoming	12/22/21		3	0-1	.000	0-1	.000	0-0	.000	0/0/0	0.9	0	0	0/1	0	1	0	3.5
vs. Liberty	12/23/21		3	1-1	1.000	1-1	1.000	0-0	.000	0/0/0	0.8	2	0	0/2	0	0	3	3.5
vs. USC	01/11/22		6	0-0	.000	0-0	.000	0-0	.000	0/2/2	0.9	2	0	0/0	0	0	0	3.2
at Washington St.	01/13/22		9	0-1	.000	0-1	.000	0-0	.000	0/0/0	0.9	0	0	1/0	1	0	0	3.0
at Washington	01/15/22		15	1-5	.200	0-3	.000	4-6	.667	1/3/4	1.1	0	0	0/1	1	1	6	3.2
vs. Arizona	01/20/22		14	1-4	.250	0-1	.000	0-1	.000	1/2/3	1.2	3	0	1/0	1	0	2	3.1
vs. Arizona St.	01/22/22		5	0-2	.000	0-0	.000	0-0	.000	0/0/0	1.1	0	0	0/0	0	0	0	2.9
at USC	01/27/22		8	0-1	.000	0-1	.000	3-4	.750	1/0/1	1.1	0	0	0/2	1	0	3	2.9
at UCLA	01/29/22		12	1-4	.250	0-3	.000	0-0	.000	0/0/0	1.1	0	0	0/0	0	0	2	2.9
vs. California	02/01/22		7	1-2	.500	1-2	.500	0-0	.000	0/1/1	1.1	4	0	0/0	1	0	3	2.9
vs. Washington St.	. 02/03/22		14	2-5	.400	1-4	.250	0-0	.000	0/3/3	1.1	0	0	1/1	0	0	5	3.0

3-POINT												REE	BOUN	DING											
YEAR	GP	GS	Min	Avg	FG	FGA	Рст	FG	FGA	Рст	FT	FTA	Рст	Off	DEF	Тот	Avg	PF	FO	Ast	TO	BL	<u>(STL</u>	<u>. Pts</u>	Avg
2020-21	21	0	166	7.9	15	30	.500	2	9	.222	16	16	1.000	5	13	18	0.9	17	0	4	11	7	5	48	2.3
2021-22	21	3	198	9.4	20	64	.313	11	41	.268	12	17	.706	6	18	24	1.1	20	0	8	12	8	4	63	3.0
TOTAL	42	3	364	8.7	35	94	.372	13	50	.260	28	33	.848	11	31	42	1.0	37	0	12	23	15	9	111	2.6



#### **DELAIRE'S CAREER HIGHS**

Points 22, twice
FG 10, vs. USC 2/2/21
FGA 16, vs. USC 2/2/21
3FG
3FGA7, vs. Wyoming 12/22/21
FT9, vs. Tarleton State 11/9/21
FTA12, vs. Dartmouth 12/16/21
Rebounds
Assists4, vs. UCLA 1/23/21
Blocks2, seven times
Steals 3, vs. California 2/7/21
Minutes

#### **DELAIRE'S SEASON HIGHS**

Points	22, Vs. Dartmouth 12/16/21
FG	9, vs. Oregon 12/12/21
FGA	15, twice
3FG	2, three times
3FGA	7, vs. Wyoming 12/22/21
FT	9, vs. Tarleton State 11/9/21
FTA	12, vs. Dartmouth 12/16/21
Rebounds	8, vs. Liberty 12/23/21
Assists	3, twice
Blocks	2, vs. Oregon 12/12/21
Steals	2, twice
Minutes	32 vs California 2/1/22

### #11 JAIDEN DELAIRE \_\_\_\_\_

Senior | Forward | 6-9 | 215 North Granby, Conn. | Granby Memorial | Communication

#### Three things to know...

- 1: Can play both forward positions, athletic driver with a 7-2 wingspan
- 2: Reigning Pac-12 Most Improved Player
- 3: Was a consensus top-100 prospect becore reclassifying to 2018. Picked Stanford over UCLA and Georgetown

**Career Accolades:** 2021 Pac-12 Most Improved Player of the Year ... All-Pac-12 honorable mention (2021) ... 2021-22 Preseason All-Pac-12 honorable mention.

**Trending:** Stanford is 7-0 when Delaire scores at least 14 points ... Beat the buzzer with a 3-pointer against Oregon, leading Stanford to a 72-69 win with 20 points ... Matched career high Dec. 16 against Dartmouth with 22 points, has two 20-point outings this year ... Averaging 13.1 points per game in wins, against 7.4 points per game in losses ... Ranks third in the Pac-12 in free throw attempts.

Delaire's 13.4 points per night in Pac-12 action last season ranked fourth among all returners league-wide, trailing only Johnny Juzang (UCLA), Noah Williams (WSU) and Azuolas Tubelis (ARI) ... One of three players to more than double their scoring average from 2019-20 to 2020-21 among the top-20 scorers in the conference, along with Williams and Jarod Lucas (OSU).

**Diamond Head Classic:** 12.5 pts, 7.5 reb, 1.0 ast. 11th in tournament in scoring, fourth in rebounding, seventh in free throw percentage

#### **2021-22 GAME-BY-GAME**

ı	Opponent	Date	65	IVIII	FG-FGA	PCt	3FG-FGA	PCt	FI-FIA	PCt	U/U/ I	Avg	PF	FU	A/ I	В		P	AVg
	Tarleton State	11/09/21		29	2-5	.400	1-2	.500	9-11	.818	2/4/6	6.0	0	0	3/1	0	1	14	14.0
ı	at Santa Clara	11/12/21	*	22	2-8	.250	0-1	.000	2-2	1.000	1/4/5	5.5	1	0	1/5	0	0	6	10.0
ı	San Jose State	11/15/21		23	7-13	.538	2-3	.667	3-9	.333	1/1/2	4.3	2	0	1/1	0	1	19	13.0
ı	Valparaiso	11/17/21		13	3-5	.600	0-1	.000	2-4	.500	0/4/4	4.3	0	0	2/1	1	0	8	11.8
ı	at Baylor	11/20/21		26	4-5	.800	0-1	.000	2-4	.500	2/2/4	4.2	1	0	0/2	1	1	10	11.4
ı	NC A&T	11/23/21	*	24	3-10	.300	0-1	.000	2-3	.667	4/0/4	4.2	1	0	0/1	0	1	8	10.8
ı	at Colorado	11/28/21	*	22	2-4	.500	0-1	.000	2-2	1.000	0/1/1	3.7	2	0	1/2	0	0	6	10.1
ı	Oregon	12/12/21	*	26	9-14	.643	1-2	.500	1-2	.500	2/4/6	4.0	3	0	0/3	2	1	20	11.4
ı	Dartmouth	12/16/21	*	31	8-15	.533	0-2	.000	6-12	.500	3/3/6	4.2	2	0	2/1	1	0	22	12.6
ı	vs. Texas	12/19/21	*	21	3-6	.500	0-0	.000	3-3	1.000	2/2/4	4.2	3	0	0/4	1	0	9	12.2
ı	vs. Wyoming	12/22/21	*	24	5-13	.385	2-7	.286	5-6	.833	4/3/7	4.5	0	0	0/3	1	0	17	12.6
ı	vs. Liberty	12/23/21	*	29	2-6	.333	1-2	.500	3-4	.750	0/8/8	4.8	2	0	2/4	0	1	8	12.3
ı	vs. USC	01/11/22	*	22	1-6	.167	0-1	.000	4-7	.571	1/4/5	4.8	3	0	0/2	0	2	6	11.8
ı	at Washington St.	01/13/22	*	18	4-7	.571	1-1	1.000	5-7	.714	2/1/3	4.6	3	0	0/1	0	1	14	11.9
ı	at Washington	01/15/22	*	23	2-5	.400	0-0	.000	1-4	.250	1/1/2	4.5	3	0	3/4	0	0	5	11.5
ı	vs. Arizona	01/20/22	*	22	2-8	.250	0-0	.000	4-5	.800	2/2/4	4.4	3	0	0/3	0	1	8	11.3
ı	vs. Arizona St.	01/22/22	*	25	1-9	.111	1-1	1.000	5-5	1.000	1/4/5	4.5	2	0	1/1	0	2	8	11.1
ı	at USC	01/27/22	*	21	6-15	.400	2-3	.667	0-0	.000	0/4/4	4.4	0	0	1/1	0	0	14	11.2
ı	at UCLA	01/29/22	*	19	1-5	.200	0-1	.000	5-5	1.000	1/2/3	4.4	3	0	1/2	0	0	7	11.0
	vs. California	02/01/22	*	32	5-10	.500	0-2	.000	2-3	.667	1/3/4	4.4	2	0	1/2	1	0	12	11.1
	vs. Washington St.	02/03/22	*	26	1-6	.167	0-1	.000	6-7	.857	0/3/3	4.3	1	0	1/0	0	1	8	10.9
1																			

								3-P	OINT					REE	OUN	DING									
YEAR	GP	GS	Min	Avg	FG	FGA	Рст	FG	FGA	Рст	FT	FTA	Рст	Off	DEF	Тот	Avg	PF	FO	Ast	TO	BL	STL	. Pts	Avg
2018-19	31	2	393	12.7	41	118	.347	6	34	.176	29	48	.604	14	47	61	2.0	43	1	12	20	9	7	117	3.8
2019-20	31	1	521	16.8	71	149	.477	8	28	.286	40	58	.690	17	57	74	2.4	48	0	14	36	12	14	190	6.1
2020-21	24	21	661	27.5	111	237	.468	14	43	.326	65	86	.756	23	76	99	4.1	47	1	24	53	9	22	301	12.5
2021-22	21	17	498	23.7	73	175	.417	11	33	.333	72	105	.686	30	60	90	4.3	37	0	20	44	8	13	229	10.9
TOTAL	107	41	2073	19.4	296	679	.436	39	138	.283	206	297	.694	84	240	324	3.0	175	2	70	153	38	56	837	7.8



# **#12 KEENAN FITZMORRIS** \_

Redshirt Junior | Center | 7-0 | 235 Overland Park, Kan. | New Hampton School (N.H.) | Psychology

#### Three things to know...

- 1: Stretch five, redshirted 2018-19 season. Top-15 recruit at center by 247 Sports and Rivals
- 2: Plays the tuba
- 3: Sister, Audriana, class of 2020, played volleyball at Stanford, where she earned multiple All-America nods and won three national championships.

Career Accolades: Two-time Pac-12 Academic Honor Roll (2020, 2021) ... NABC Honors Court (2021).

Trending: N/A

### FITZMORRIS' CAREER HIGHS

Points	2, three times
FG	1, three times
FGA	4, vs. Long Beach St. 11/12/19
3FG	
3FGA	2, twice
FT	
FTA1, v	s. Maryland Eastern Shore 11/19/19
,	s. Maryland Eastern Shore 11/19/192, twice
Rebounds	, ,
Rebounds	2, twice
Rebounds Assists Blocks	2, twice

### **FITZMORRIS' SEASON HIGHS**

Points
FG
FGA
3FG
3FGA
FT
FTA
Rebounds
Assists
Blocks
Steals
Minutes

#### 2021-22 GAME-BY-GAME

Opponent	Date	GS	Min	FG-FGA	Pct	3FG-FGA	Pct	FT-FTA	Pct	O/D/T	Avg	PF	FO	A/T	В	S	P	Avg
Tarleton State	11/09/21	DNP																
at Santa Clara	11/12/21	DNP																
San Jose State	11/15/21	DNP																
Valparaiso	11/17/21	DNP																
at Baylor	11/20/21	DNP																
NC A&T	11/23/21	DNP																
at Colorado	11/28/21	DNP																
Oregon	12/12/21	DNP																
Dartmouth	12/16/21	DNP																
vs. Texas	12/19/21	DNP																
vs. Wyoming	12/22/21	DNP																
vs. Liberty	12/23/21	DNP																
vs. USC	01/11/22	DNP																
at Washington St.	01/13/22	DNP																
at Washington	01/15/22	DNP																
vs. Arizona	01/20/22	DNP																
vs. Arizona St.	01/22/22	DNP																
at USC	01/27/22	DNP																
at UCLA	01/29/22	DNP																
vs. California	02/01/22	DNP																
vs. Washington St.	. 02/03/22	DNP																

								3-P	OINT					REE	BOUN	DING									
YEAR	GP	GS	Min	Avg	FG	FGA	Рст	FG	FGA	Рст	FT	FTA	Рст	Off	DEF	Тот	Avg	PF	FO	Ast	TO	BLI	k Stl	<u>PTS</u>	Avg
2019-20	13	0	25	1.9	3	11	.273	0	4	.000	0	1	.000	3	4	7	0.5	7	0	0	5	0	0	6	0.5
2020-21	5	0	8	1.6	0	2	.000	0	1	.000	0	0	.000	0	1	1	0.2	0	0	0	0	0	0	0	0.0
2021-22	0	0	0	0.0	0	0	.000	0	0	.000	0	0	.000	0	0	0	0.0	0	0	0	0	0	0	0	0.0
TOTAL	10	0	33	1 2	2	12	221	0	5	000	0	1	000	2	5	Q	0.4	7	0	0	5	0	0	6	0.3



#### JONES' CAREER HIGHS

Points25, vs. Liberty 12/23/21
FG10, vs. Washington State 2/3/22
FGA 15, vs. USC 1/11/22
3FG6, at USC 1/18/20
3FGA10, at USC 1/18/20
FT4, three times
FTA 6, twice
Rebounds
Assists4, three times
Blocks3, three times
Steals3, seven times
Minutes47, at Washington State 2/20/21

#### JONES' SEASON HIGHS

Points25, vs. Liberty 12/23/21
FG 10, vs. Washington State 2/3/22
FGA 15, vs. USC 1/11/22
3FG5, vs. Liberty 12/23/21
3FGA
FT 4, twice
FTA 6, vs. Arizona State 1/22/22
Rebounds8, at Baylor 11/20/21
Assists 4, vs. North Carolina A&T 11/23/21
Blocks3, at Washington 1/15/22
Steals 3, vs. USC 1/11/22
Minutes33, twice

### #14 SPENCER JONES \_\_\_\_\_

Junior | Forward | 6-7 | 225

Roeland Park, Kan. | Bishop Miege | Management Science & Engineering

#### Three things to know...

- 1: Elite shooter on the wing, great defender. Emerging leader on the team.
- 2: Commited to Stanford two weeks after first recruiting call.
- 3: Ranked second in the Pac-12 as a freshman in made threes per game, while posting the 13th-best percentage (43.1) in the country. Entered junior season a career 40.7 percent 3-point shooter, which would rank 10th all-time at Stanford.

Career Accolades: Diamond Head Classic All-Tournament Team.

**Trending:** 13th all-time in made 3-pointers at Stanford (158). 11 away from tying for 11th (David Moseley '00, Matt Lottich '04) ... 23 for last 55 from 3-point range over last 10 games (41.8%) ... Scored a career-high 25 points against Liberty (Dec. 23) on 8-for-11 shooting with five threes ... Had a career-best 10 field goals Feb. 3 against Washington State ... Averaging team-best 12.8 points to go with 4.7 rebounds per game over last 11 outings on 49.5% shooting from the field, 41.4% from three ... Leads Stanford in scoring (10.9) in Pac-12 play.

**Diamond Head Classic:** 20.0 pts, 6.0 reb, 0.5 ast. Fourth in tournament in scoring, eighth in rebounds, first in field goal percentage and second in 3-point percentage.

#### **2021-22 GAME-BY-GAME**

									-									
Opponent	Date	GS	Min	FG-FGA	Pct	3FG-FGA	Pct	FT-FTA	Pct	O/D/T	Avg	PF	FO	A/T	В	S	Р	Avg
Tarleton State	11/09/21	*	23	2-6	.333	2-5	.400	0-0	.000	1/3/4	4.0	2	0	0/1	1	1	6	6.0
at Santa Clara	11/12/21	*	30	1-8	.125	0-5	.000	0-0	.000	1/2/3	3.5	2	0	1/1	1	2	2	4.0
San Jose State	11/15/21	*	25	4-7	.571	0-3	.000	0-0	.000	2/2/4	3.7	4	0	2/0	0	2	8	5.3
Valparaiso	11/17/21	*	20	3-5	.600	1-2	.500	0-0	.000	1/4/5	4.0	3	0	0/1	2	1	7	5.8
at Baylor	11/20/21	*	22	4-8	.500	0-1	.000	2-4	.500	1/7/8	4.8	3	0	1/2	0	0	10	6.6
NC A&T	11/23/21	*	23	1-6	.167	1-5	.200	3-4	.750	2/3/5	4.8	1	0	4/1	0	0	6	6.5
at Colorado	11/28/21	*	16	5-6	.833	3-4	.750	2-2	1.000	0/2/2	4.4	4	0	1/1	0	0	15	7.7
Oregon	12/12/21	*	33	1-4	.250	0-3	.000	2-2	1.000	2/1/3	4.3	2	0	1/0	0	2	4	7.3
Dartmouth	12/16/21	DNP																
vs. Texas	12/19/21	*	22	2-7	.286	0-4	.000	0-1	.000	1/2/3	4.1	2	0	3/1	0	2	4	6.9
vs. Wyoming	12/22/21	*	29	7-11	.636	1-3	.333	0-0	.000	0/6/6	4.3	3	0	0/0	1	0	15	7.7
vs. Liberty	12/23/21	*	29	8-11	.727	5-8	.625	4-4	1.000	1/5/6	4.5	3	0	1/6	0	1	25	9.3
vs. USC	01/11/22	*	28	8-15	.533	3-8	.375	2-2	1.000	0/2/2	4.3	3	0	1/2	0	3	21	10.3
at Washington St.	01/13/22	*	32	6-11	.545	3-7	.429	1-2	.500	2/3/5	4.3	0	0	1/2	0	1	16	10.7
at Washington	01/15/22	*	28	1-5	.200	1-5	.200	0-0	.000	0/2/2	4.1	5	1	1/1	3	0	3	10.1
vs. Arizona	01/20/22	*	23	3-10	.300	3-6	.500	0-0	.000	5/1/6	4.3	3	0	1/2	0	0	9	10.1
vs. Arizona St.	01/22/22	*	31	2-7	.286	1-5	.200	4-6	.667	2/2/4	4.3	4	0	3/2	1	1	9	10.0
at USC	01/27/22	*	24	3-5	.600	2-3	.667	2-3	.667	1/4/5	4.3	2	0	1/0	0	1	10	10.0
at UCLA	01/29/22	*	18	0-7	.000	0-3	.000	0-2	.000	2/3/5	4.3	4	0	0/1	0	0	0	9.4
vs. California	02/01/22	*	31	4-9	.444	1-2	.500	0-0	.000	2/5/7	4.5	2	0	0/0	0	1	9	9.4
vs. Washington St.	. 02/03/22	*	33	10-14	.714	4-8	.500	0-0	.000	3/1/4	4.5	4	0	1/5	0	0	24	10.2

								3-P	OINT					REB	OUN	DING									
YEAR	GP	GS	Min	Avg	FG	FGA	Рст	FG	FGA	Рст	FT	FTA	Рст	Off	DEF	Тот	Avg	PF	FO	Ast	TO	BL	(STL	<u>PTS</u>	Avg
2019-20	32	29	913	28.5	93	221	.421	81	188	.431	16	23	.696	16	85	101	3.2	59	0	27	27	28	19	283	8.8
2020-21	26	25	735	28.3	72	173	.416	46	124	.371	22	33	.667	21	80	101	3.9	81	1	27	31	17	32	212	8.2
2021-22	20	20	520	26.0	75	162	.463	31	90	.344	22	32	.688	29	60	89	4.5	56	1	23	29	9	18	203	10.2
TOTAL	78	74	2168	27.8	240	556	.432	158	402	.393	60	88	.682	66	225	291	3.7	196	2	77	87	54	69	698	8.9



### **TAITZ'S CAREER HIGHS**

Points	13, at Arizona State 1/30/21
FG	5, at California 2/4/21
FGA	8, twice
3FG	3, vs. Valparaiso 11/17/21
3FGA	6, at CSUN 12/15/20
FT	4, at Arizona State 1/30/21
FTA	4, twice
Rebounds	5, at CSUN 12/15/20
Assists	3, twice
Blocks	
Steals	3, twice
Minutes	34, at Arizona State 1/30/21

#### **TAITZ'S SEASON HIGHS**

Points11, vs. Valparaiso 11/17/21
FG4, vs. Valparaiso 11/17/21
FGA7, vs. Valparaiso 11/17/21
3FG3, vs. Valparaiso 11/17/21
3FGA
FT2, vs. Dartmouth 12/16/21
FTA2, three times
Rebounds4, vs. Dartmouth 12/16/21
Assists3, vs. USC 1/11/22
Blocks
Steals
Minutes26, vs. Texas 12/19/21

### #20 NOAH TAITZ \_\_\_\_\_

Sophomore | Guard | 6-3 | 185 Las Vegas, Nev. | Bishop Gorman | Undeclared

#### Three things to know...

- 1: ESPN four-star recruit, ranked #99 nationally. 22nd-ranked shooting guard nationally
- 2: Captured four consecutive state championships with Bishop Gorman
- 3: Sweet shooting combo guard, selected Stanford over Saint Mary's, San Diego State, USC and Washington

#### Career Accolades: N/A


**Trending:** Shooting 43.2 percent from 3-point range and 41.7 percent in Pac-12 play ... Hit a career-high three triples against Valparaiso (Nov. 17), has multiple threes in six games ... Shooting 45.7 percent from deep over his last 12 games ... Missed the last six games with lower leg injury.

Diamond Head Classic: 2.5 pts, 0.5 reb, 1.0 ast

#### 2021-22 GAME-BY-GAME

Opponent	Date	GS	Min	FG-FGA	Pct	3FG-FGA	Pct	FT-FTA	Pct	O/D/T	Avg	PF	FO	A/T	В	S	P	Avg
Tarleton State	11/09/21	DNP																
at Santa Clara	11/12/21		1	0-0	.000	0-0	.000	0-0	.000	0/0/0	0.0	0	0	0/0	0	0	0	0.0
San Jose State	11/15/21		4	0-2	.000	0-2	.000	0-0	.000	0/1/1	0.5	0	0	0/1	0	0	0	0.0
Valparaiso	11/17/21		15	4-7	.571	3-5	.600	0-0	.000	0/2/2	1.0	1	0	1/0	0	1	11	3.7
at Baylor	11/20/21		14	3-6	.500	2-3	.667	0-0	.000	1/1/2	1.3	1	0	0/3	0	0	8	4.8
NC A&T	11/23/21		15	3-6	.500	2-4	.500	0-0	.000	0/2/2	1.4	1	0	2/2	0	1	8	5.4
at Colorado	11/28/21		15	2-5	.400	2-3	.667	1-2	.500	0/0/0	1.2	2	0	1/0	0	0	7	5.7
Oregon	12/12/21		9	1-2	.500	1-2	.500	0-0	.000	0/0/0	1.0	2	0	0/0	0	0	3	5.3
Dartmouth	12/16/21		25	2-6	.333	2-5	.400	2-2	1.000	0/4/4	1.4	2	0	1/1	0	1	8	5.6
vs. Texas	12/19/21		26	2-5	.400	1-2	.500	0-0	.000	0/2/2	1.4	0	0	0/0	0	0	5	5.6
vs. Wyoming	12/22/21		16	1-4	.250	0-1	.000	0-2	.000	0/1/1	1.4	0	0	2/0	0	1	2	5.2
vs. Liberty	12/23/21		10	1-3	.333	1-3	.333	0-0	.000	0/0/0	1.3	2	0	0/1	0	0	3	5.0
vs. USC	01/11/22		19	2-6	.333	2-4	.500	0-0	.000	0/3/3	1.4	2	0	3/0	0	1	6	5.1
at Washington St.	01/13/22		13	0-3	.000	0-2	.000	0-0	.000	0/2/2	1.5	1	0	0/1	0	0	0	4.7
at Washington	01/15/22		17	1-3	.333	0-1	.000	0-0	.000	1/2/3	1.6	0	0	0/2	0	0	2	4.5
vs. Arizona	01/20/22	DNP																
vs. Arizona St.	01/22/22	DNP																
at USC	01/27/22	DNP																
at UCLA	01/29/22	DNP																
vs. California	02/01/22	DNP																
vs. Washington St.	02/03/22	DNP																

								3-P	OINT					REE	BOUN	DING									
YEAR	GP	GS	Min	Avg	FG	FGA	Рст	FG	FGA	Рст	FT	FTA	Рст	Off	DEF	Тот	Avg	PF	FO	Ast	TO	BLK	STL	PTS	Avg
2020-21	24	0	358	14.9	29	82	.354	11	42	.262	11	15	.733	5	22	27	1.1	15	0	9	24	0	13	80	3.3
2021-22	14	0	199	14.2	22	58	.379	16	37	.432	3	6	.500	2	20	22	1.6	14	0	10	11	0	5	63	4.5
TOTAL	38	0	557	14.7	51	140	.364	27	79	.342	14	21	.667	7	42	49	1.3	29	0	19	35	0	18	143	3.8



# #21 DANIEL BEGOVICH \_\_\_\_\_

5th | Guard | 6-5 | 215

San Francisco, Calif. | St. Ignatius College Prep | Economics

### Three things to know...

- 1: Manager for first two seasons, earned spot on the team starting in 2019-20
- 2: Two brothers at Stanford, including Neal, a redshirt sophomore on the men's basketball team
- 3: Spent the summer as an Analyst with the Tech Media and Telecom Investment Banking Team at Bank of America

Career Accolades: Two-time Pac-12 Academic Honor Roll (2020, 2021) ... Two-time NABC Honors Court (2020, 2021).

Trending: N/A

### **BEGOVICH'S CAREER HIGHS**

Points	
FG	
FGA	1, vs. Arizona 1/20/22
3FG	
3FGA	1, vs. Arizona 1/20/22
FT	
FTA	
Rebounds	1, three times
Assists	
Blocks	
Steals	
Minutes	3, vs. North Carolina A&T 12/6/20

### **BEGOVICH'S SEASON HIGHS**

Points
FG
FGA1, vs. Arizona 1/20/22
3FG
3FGA1, vs. Arizona 1/20/22
FT
FTA
Rebounds
Assists
Blocks
Steals
Minutes2, twice

### **2021-22 GAME-BY-GAME**

ı	Opponent	Date	GS	Min	FG-FGA	Pct	3FG-FGA	Pct	FT-FTA	Pct	O/D/T	Avg	PF	FO	A/T	В	S	P	Avg
ı	Tarleton State	11/09/21	DNP																
ı	at Santa Clara	11/12/21	DNP																
ı	San Jose State	11/15/21	DNP																
ı	Valparaiso	11/17/21		2	0-0	.000	0-0	.000	0-0	.000	0/1/1	1.0	0	0	0/0	0	0	0	0.0
ı	at Baylor	11/20/21	DNP																
ı	NC A&T	11/23/21		2	0-0	.000	0-0	.000	0-0	.000	0/0/0	0.5	0	0	0/1	0	0	0	0.0
ı	at Colorado	11/28/21	DNP																
ı	Oregon	12/12/21	DNP																
ı	Dartmouth	12/16/21	DNP																
ı	vs. Texas	12/19/21	DNP																
ı	vs. Wyoming	12/22/21	DNP																
ı	vs. Liberty	12/23/21	DNP																
ı	vs. USC	01/11/22	DNP																
ı	at Washington St.	01/13/22	DNP																
ı	at Washington	01/15/22	DNP																
ı	vs. Arizona	01/20/22		1	0-1	.000	0-1	.000	0-0	.000	0/0/0	0.3	0	0	0/0	0	0	0	0.0
ı	vs. Arizona St.	01/22/22	DNP																
ı	at USC	01/27/22	DNP																
I	at UCLA	01/29/22	DNP																
I	vs. California	02/01/22	DNP																
I	vs. Washington St.	02/03/22	DNP																

								3-P	OINT					REE	OUN	DING									
YEAR	GP	GS	Min	Avg	FG	FGA	Рст	FG	FGA	Рст	FT	FTA	Рст	Off	DEF	Тот	Avg	PF	FO	Ast	TO	BL	(STL	. PTS	Avg
2019-20	4	0	5	1.3	0	0	.000	0	0	.000	0	0	.000	1	0	1	0.3	1	0	0	1	0	0	0	0.0
2020-21	5	1	7	1.4	0	0	.000	0	0	.000	0	0	.000	0	1	1	0.2	0	0	0	1	0	0	0	0.0
2021-22	3	0	5	1.7	0	1	.000	0	1	.000	0	0	.000	0	1	1	0.3	0	0	0	1	0	0	0	0.0
TOTAL	12	1	17	1.4	0	1	.000	0	1	.000	0	0	.000	1	2	3	0.3	1	0	0	3	0	0	0	0.0



#### **KEEFE'S CAREER HIGHS**

Points12	, vs. Dartmouth 12/16/21
FG5	, vs. Dartmouth 12/16/21
FGA8	, vs. Dartmouth 12/16/21
3FG	
3FGA	
FT 6,	vs. Arizona State 1/22/22
FTA	7, three times
FTARebounds	-
	. 11, vs. California 2/1/22
Rebounds	. 11, vs. California 2/1/22 , vs. Dartmouth 12/16/21
Rebounds4	. 11, vs. California 2/1/22 , vs. Dartmouth 12/16/21 3, vs. USC 1/11/22

#### **KEEFE'S SEASON HIGHS**

Points	12, vs. Dartmouth 12/16/21
FG	5, vs. Dartmouth 12/16/21
FGA	8, vs. Dartmouth 12/16/21
3FG	
3FGA	
FT	6, vs. Arizona State 1/22/22
FTA	
Rebounds	11, vs. California 2/1/22
Assists	4, vs. Dartmouth 12/16/21
Blocks	3, vs. USC 1/11/22
Steals	2, vs. Arizona 1/20/22
	32, vs. Dartmouth 12/16/21

### **#22 JAMES KEEFE**

Junior | Forward | 6-9 | 235 Los Angeles, Calif. | Loyola | Economics

#### Three things to know...

- 1: Physical rim-running forward, tireless worker. Can defend both post positions.
- 2: Son of Adam Keefe, a nine-year NBA veteran and Stanford's all-time leading rebounder (1,119) and third-leading scorer (2,319), and Kristin Klein Keefe, an Olympian and four-time All-American on the Stanford volleyball team. Sisters Caitlin and Michaela, class of 2020, played for Stanford's volleyball team, and won three national titles.
- 3: Spent the summer as an Equity Analyst Intern for Nuveen NWQ Investment Management

Career Accolades: 2021 Pac-12 Academic Honor Roll.

**Trending:** Scored a career-high 12 points with nine rebounds and a career-high four assists against Dartmouth (Dec. 16) ... Career-high 11 rebounds Feb. 1 against Cal, back-to-back games with double digit rebounds ... Started last 14 games, first starts of his career. Stanford is 9-5 in games Keefe starts ... Scored 10 points with a career-best 6-for-7 mark at the free throw line vs. Arizona State (Jan. 22) ... Card is 7-2 when Keefe grabs multiple offensive rebounds ... Averaging 7.0 points and 7.4 rebounds over the last five games.

Diamond Head Classic: 1.0 pts, 2.5 reb, 0.0 ast

#### 2021-22 GAME-BY-GAME

ı	Opponent	Date	65	MILLI	FG-FGA	PCt	3FG-FGA	PCt	FI-FIA	PCt	U/U/ I	Avg	<u> </u>	FU	A/ I	в_		P	Avg
ı	Tarleton State	11/09/21		4	0-0	.000	0-0	.000	0-0	.000	0/1/1	1.0	0	0	0/0	0	0	0	0.0
ı	at Santa Clara	11/12/21		4	0-0	.000	0-0	.000	0-0	.000	1/0/1	1.0	0	0	0/0	0	0	0	0.0
l	San Jose State	11/15/21	DNP																
ı	Valparaiso	11/17/21		8	2-4	.500	0-0	.000	0-0	.000	1/2/3	1.7	0	0	0/0	0	0	4	1.3
ı	at Baylor	11/20/21	DNP																
ı	NC A&T	11/23/21		20	4-4	1.000	0-0	.000	0-3	.000	2/4/6	2.8	2	0	1/1	0	0	8	3.0
l	at Colorado	11/28/21		10	0-0	.000	0-0	.000	2-2	1.000	0/1/1	2.4	0	0	0/0	0	0	2	2.8
l	Oregon	12/12/21	*	25	0-1	.000	0-0	.000	3-7	.429	3/5/8	3.3	2	0	0/2	1	1	3	2.8
ı	Dartmouth	12/16/21	*	32	5-8	.625	0-0	.000	2-5	.400	6/3/9	4.1	2	0	4/0	1	0	12	4.1
ı	vs. Texas	12/19/21	*	12	0-0	.000	0-0	.000	0-0	.000	0/2/2	3.9	2	0	0/3	0	0	0	3.6
l	vs. Wyoming	12/22/21	*	24	1-3	.333	0-0	.000	0-2	.000	2/1/3	3.8	5	1	0/0	0	0	2	3.4
ı	vs. Liberty	12/23/21	*	20	0-1	.000	0-0	.000	0-0	.000	1/1/2	3.6	4	0	0/0	1	0	0	3.1
ı	vs. USC	01/11/22	*	26	3-5	.600	0-0	.000	2-3	.667	0/3/3	3.5	1	0	0/1	3	1	8	3.5
ı	at Washington St.	01/13/22	*	25	4-4	1.000	0-0	.000	0-1	.000	1/5/6	3.8	3	0	1/1	0	1	8	3.9
l	at Washington	01/15/22	*	16	3-5	.600	0-0	.000	1-2	.500	2/1/3	3.7	0	0	0/3	0	1	7	4.2
ı	vs. Arizona	01/20/22	*	11	0-0	.000	0-0	.000	1-2	.500	2/0/2	3.6	2	0	1/3	0	2	1	3.9
ı	vs. Arizona St.	01/22/22	*	25	2-2	1.000	0-0	.000	6-7	.857	2/3/5	3.7	2	0	1/1	0	0	10	4.3
ı	at USC	01/27/22	*	25	2-2	1.000	0-0	.000	0-0	.000	4/2/6	3.8	1	0	1/0	0	1	4	4.3
ı	at UCLA	01/29/22	*	23	2-3	.667	0-0	.000	3-4	.750	1/4/5	3.9	1	0	0/1	0	0	7	4.5
ı	vs. California	02/01/22	*	28	3-4	.750	0-0	.000	2-2	1.000	1/10/11	4.3	1	0	0/1	0	0	8	4.7
ı	vs. Washington St.	02/03/22	*	23	3-6	.500	0-0	.000	0-1	.000	7/3/10	4.6	1	0	3/0	0	0	6	4.7
ı																			

	3-POINT							REE	BOUN	DING															
YEAR	GP	GS	Min	Avg	FG	FGA	Рст	FG	FGA	Рст	FT	FTA	Рст	Off	DEF	Тот	Avg	PF	FO	Ast	TO	BL	(STL	. PTS	Avg
2019-20	30	0	272	9.1	27	51	.529	0	0	.000	12	32	.375	16	44	60	2.0	42	0	4	11	7	5	66	2.2
2020-21	24	0	182	7.6	9	26	.346	0	0	.000	12	20	.600	14	28	42	1.8	18	0	6	7	3	4	30	1.3
2021-22	19	14	361	19.0	34	52	.654	0	0	.000	22	41	.537	36	51	87	4.6	29	1	12	17	6	7	90	4.7
TOTAL	73	14	815	11.2	70	129	.543	0	0	.000	46	93	.495	66	123	189	2.6	89	1	22	35	16	16	186	2.5



### **ANGEL'S CAREER HIGHS**

Points18, vs. Dartmouth 12/16/21
FG7, vs. Dartmouth 12/16/21
FGA 11, at Washington State 1/13/22
3FG 3, three times
3FGA 6, vs. Arizona State 1/22/22
FT 7, vs. Arizona State 1/22/22
FTA 7, vs. Arizona State 1/22/22
Rebounds 6, four times
Assists2, three times
Blocks1, three times
Steals 3, at Washington State 1/13/22
Minutes29, at Colorado 11/28/21

### **ANGEL'S SEASON HIGHS**

Points
FG7, vs. Dartmouth 12/16/21
FGA 11, at Washington State 1/13/22
3FG
3FGA 6, vs. Arizona State 1/22/22
FT 7, vs. Arizona State 1/22/22
FTA 7, vs. Arizona State 1/22/22
Rebounds
Assists2, twice
Blocks1, twice
Steals3, at Washington State $1/13/22$
Minutes29, at Colorado 11/28/21

### **#23 BRANDON ANGEL**

Sophomore | Forward | 6-8 | 230 San Diego, Calif. | Torrey Pines | Undeclared

#### Three things to know...

- 1: 247Sports four-star recruit (#123). Top-25 rated forward nationally
- 2: Elite shooter who can line up at either forward position. Chose Stanford over California and Wisconsin
- 3: All-CIF first team selection as a senior at Torrey Pines

#### Career Accolades: N/A

**Trending:** Career-high 18 points on 7-for-7 shooting Dec. 16 against Dartmouth ... Multiple field goals in 13 of last 17 games ... Averaging 9.7 points per game over the last 13 games ... Four games of 13 or more points in the last 10 outings.

**Diamond Head Classic:** 12.0 pts, 6.0 reb, 0.5 ast. 13th in tournament in scoring, eighth in rebounds, fourth in defensive rebounds, sixth in free throw percentage.

#### **2021-22 GAME-BY-GAME**

Opponent	Date	GS	Min	FG-FGA	Pct	3FG-FGA	Pct	FT-FTA	Pct	O/D/T	Avg	PF	FO	A/T	В	S	P	Avg
Tarleton State	11/09/21		14	0-1	.000	0-1	.000	0-2	.000	1/0/1	1.0	0	0	0/0	0	0	0	0.0
at Santa Clara	11/12/21		12	0-2	.000	0-1	.000	0-0	.000	1/1/2	1.5	2	0	1/0	0	0	0	0.0
San Jose State	11/15/21		8	1-2	.500	0-0	.000	1-1	1.000	1/2/3	2.0	2	0	0/2	0	0	3	1.0
Valparaiso	11/17/21		19	4-5	.800	3-4	.750	2-2	1.000	0/1/1	1.8	1	0	1/1	0	0	13	4.0
at Baylor	11/20/21		19	2-3	.667	1-2	.500	0-0	.000	1/1/2	1.8	4	0	1/0	1	0	5	4.2
NC A&T	11/23/21		12	2-6	.333	0-2	.000	1-3	.333	0/3/3	2.0	1	0	0/0	0	0	5	4.3
at Colorado	11/28/21		29	3-7	.429	1-4	.250	6-6	1.000	2/2/4	2.3	1	0	1/3	0	2	13	5.6
Oregon	12/12/21		7	0-2	.000	0-2	.000	0-0	.000	0/0/0	2.0	2	0	0/1	0	0	0	4.9
Dartmouth	12/16/21		25	7-7	1.000	1-1	1.000	3-5	.600	1/3/4	2.2	1	0	0/0	0	0	18	6.3
vs. Texas	12/19/21		17	3-6	.500	1-2	.500	0-0	.000	1/1/2	2.2	3	0	1/2	0	0	7	6.4
vs. Wyoming	12/22/21		27	2-7	.286	1-2	.500	2-2	1.000	0/6/6	2.5	1	0	0/0	0	0	7	6.5
vs. Liberty	12/23/21		25	6-8	.750	2-3	.667	3-4	.750	0/6/6	2.8	4	0	1/1	1	0	17	7.3
vs. USC	01/11/22		15	3-6	.500	2-4	.500	0-0	.000	0/2/2	2.8	4	0	0/2	0	1	8	7.4
at Washington St.	01/13/22		22	6-11	.545	2-4	.500	2-2	1.000	0/3/3	2.8	2	0	0/0	0	3	16	8.0
at Washington	01/15/22		25	5-8	.625	2-4	.500	1-3	.333	0/1/1	2.7	0	0	2/1	0	0	13	8.3
vs. Arizona	01/20/22		24	2-10	.200	0-4	.000	0-0	.000	1/1/2	2.6	3	0	0/1	0	0	4	8.1
vs. Arizona St.	01/22/22		28	3-9	.333	3-6	.500	7-7	1.000	2/4/6	2.8	2	0	0/1	0	1	16	8.5
at USC	01/27/22		26	3-7	.429	0-4	.000	2-2	1.000	0/0/0	2.7	1	0	2/1	0	0	8	8.5
at UCLA	01/29/22		21	1-4	.250	0-2	.000	4-4	1.000	1/5/6	2.8	2	0	0/2	0	1	6	8.4
vs. California	02/01/22		16	1-4	.250	1-2	.500	1-2	.500	0/0/0	2.7	1	0	0/0	0	1	4	8.2
vs. Washington St.	02/03/22		15	1-5	.200	0-4	.000	0-0	.000	0/0/0	2.6	1	0	0/0	0	0	2	7.9

								3-P	OINT					REE	BOUN	DING									
YEAR	GP	GS	Min	Avg	FG	FGA	Рст	FG	FGA	Рст	FT	FTA	Рст Р	Off	DEF	Тот	Avg	PF	FO	Ast	TO	BLI	< STL	<u>. Pts</u>	Avg
2020-21	17	0	154	9.1	11	36	.306	5	20	.250	4	4	1.000	2	18	20	1.2	19	0	4	10	1	4	31	1.8
2021-22	21	0	406	19.3	55	120	.458	20	58	.345	35	45	.778	12	42	54	2.6	38	0	10	18	2	9	165	7.9
TOTAL	38	0	560	14.7	66	156	.423	25	78	.321	39	49	.796	14	60	74	1.9	57	0	14	28	3	13	196	5.2



# #24 SAM BESKIND \_\_\_\_\_

Redshirt Junior | Guard | 6-4 | 190

Tuscon, Ariz. | Catalina Foothills | Masters: Management Science & Engineering

#### Three things to know...

- 1: Walk-on, but earned scholarship for 2019-20 season on team's foreign trip to Italy. Hard-nosed guard, good defender
- 2: Led Stanford's efforts on #AllVoteNoPlay, on the NCAA's mandatory off-day on Election Day
- 3: Spent the summer as an Intern on the Global Consumer Planning Team at Nike

Career Accolades: Two-time Pac-12 Winter Academic Honor Roll (2020, 2021) ... 2021 NABC Honors Court.

**Trending:** Earned first-career start against San Jose State (Nov. 15), and played a career-high 23 minutes ... Already has a career-high for minutes played in a season ... Career-best four rebounds Dec. 16 vs. Dartmouth ... Spotlighted in 'My Stanford Story' feature on GoStanford.com in December.

Diamond Head Classic: 0.0 pts, 0.0 reb, 0.0 ast

### **BESKIND'S CAREER HIGHS**

Points	3, vs. Long Beach St. 11/12/19
FG	1, three times
FGA	4, vs. San Jose State 11/15/21
3FG	1, vs. Long Beach St. 11/12/19
3FGA	1, eight times
FT	2, vs. Valparaiso 11/17/21
FTA	2, twice
Rebounds	4, vs. Dartmouth 12/16/21
Assists	2, at UCLA 1/29/22
Blocks	1, vs. William & Mary 11/21/19
Steals	2, vs. Valparaiso 11/17/21
Minutes	23, vs. San Jose State 11/15/21

#### **BESKIND'S SEASON HIGHS**

Points	2, three times
FG	1, twice
FGA	4, vs. San Jose State 11/15/21
3FG	
3FGA	1, six times
FT	2, vs. Valparaiso 11/17/21
FTA	2, vs. Valparaiso 11/17/21
Rebounds	4, vs. Dartmouth 12/16/21
Assists	2, at UCLA 1/29/22
Blocks	
Steals	2, vs. Valparaiso 11/17/21
Minutes	23, vs. San Jose State 11/15/21

#### **2021-22 GAME-BY-GAME**

ı	Opponent	Date	65	IVIII	FG-FGA	PCt	3FG-FGA	PCt	FI-FIA	PCt	U/U/ I	Avg	PF	FU	A/ I	в_		P	Avg
	Tarleton State	11/09/21		8	0-1	.000	0-1	.000	0-0	.000	0/1/1	1.0	0	0	1/0	0	0	0	0.0
	at Santa Clara	11/12/21		5	0-1	.000	0-0	.000	0-0	.000	0/0/0	0.5	1	0	0/0	0	1	0	0.0
	San Jose State	11/15/21	*	23	1-4	.250	0-1	.000	0-0	.000	2/1/3	1.3	1	0	0/0	0	0	2	0.7
	Valparaiso	11/17/21	*	12	0-1	.000	0-0	.000	2-2	1.000	0/0/0	1.0	0	0	0/1	0	2	2	1.0
	at Baylor	11/20/21	*	8	0-1	.000	0-0	.000	0-0	.000	0/0/0	0.8	1	0	0/1	0	0	0	0.8
	NC A&T	11/23/21		1	0-0	.000	0-0	.000	0-0	.000	0/0/0	0.7	0	0	0/0	0	0	0	0.7
	at Colorado	11/28/21		4	0-0	.000	0-0	.000	0-0	.000	0/1/1	0.7	1	0	1/1	0	0	0	0.6
	Oregon	12/12/21	DNP																
	Dartmouth	12/16/21		15	0-1	.000	0-1	.000	0-0	.000	1/3/4	1.1	2	0	0/1	0	1	0	0.5
	vs. Texas	12/19/21		1	0-0	.000	0-0	.000	0-0	.000	0/0/0	1.0	0	0	0/0	0	0	0	0.4
	vs. Wyoming	12/22/21		3	0-0	.000	0-0	.000	0-0	.000	0/0/0	0.9	1	0	0/0	0	0	0	0.4
	vs. Liberty	12/23/21		2	0-0	.000	0-0	.000	0-0	.000	0/0/0	0.8	1	0	0/1	0	0	0	0.4
	vs. USC	01/11/22		0	0-0	.000	0-0	.000	0-0	.000	0/0/0	0.8	1	0	0/0	0	0	0	0.3
	at Washington St.	01/13/22	DNP																
	at Washington	01/15/22		2	0-0	.000	0-0	.000	0-0	.000	0/1/1	0.8	1	0	0/0	0	0	0	0.3
	vs. Arizona	01/20/22		4	1-2	.500	0-1	.000	0-0	.000	0/2/2	0.9	1	0	1/0	0	0	2	0.4
	vs. Arizona St.	01/22/22		1	0-0	.000	0-0	.000	0-0	.000	0/0/0	0.8	0	0	0/0	0	0	0	0.4
	at USC	01/27/22	DNP																
	at UCLA	01/29/22		15	0-1	.000	0-1	.000	0-0	.000	0/1/1	0.8	2	0	2/1	0	0	0	0.4
	vs. California	02/01/22		8	0-1	.000	0-0	.000	0-0	.000	0/1/1	0.8	0	0	0/0	0	0	0	0.4
	vs. Washington St.	02/03/22		10	0-1	.000	0-1	.000	0-0	.000	0/0/0	0.8	2	0	1/1	0	0	0	0.3
1																			

### **CAREER STATS -**

								3-P	OINT					REE	BOUN	DING									
YEAR	GP	GS	Min	Avg	FG	FGA	Рст	FG	FGA	Рст	FT	FTA	Рст	Off	DEF	Тот	Avg	PF	FO	Ast	TO	BLI	к <u> </u>	L PTS	Avg
2018-19	1	0	1	1.0	0	0	.000	0	0	.000	0	0	.000	0	0	0	0.0	0	0	0	0	0	0	0	0.0
2019-20	14	0	30	2.1	1	3	.333	1	3	.333	0	0	.000	0	3	3	0.2	4	0	1	1	1	0	3	0.2
2020-21	11	0	18	1.6	1	2	.500	0	0	.000	1	3	.333	0	1	1	0.1	1	0	0	2	0	0	3	0.3
2021-22	18	3	122	6.8	2	14	.143	0	6	.000	2	2	1.000	3	11	14	0.8	15	0	6	7	0	_4_	6	0.3
TOTAL	44	3	171	3.9	4	19	.211	1	9	.111	3	5	.600	3	15	18	0.4	20	0	7	10	1	4	12	0.3



# #32 LUKAS KISUNAS \_\_\_\_\_

Senior | Forward | 6-10 | 265 Vilnius, Lithuania | Brewster Academy (N.H.) | Psychology

### Three things to know...

- 1: Hard-nosed forward/center, terrific rebounder and screen setter
- 2: Competed at 2017 FIBA U18 European Champioships in Slovakia, helping Lithuania to a third-place finish
- 3: Chose Stanford over Arizona and UConn

Career Accolades: Two-time Pac-12 Academic Honor Roll (2020, 2021) ... NABC Honors Court (2021)

**Trending:** Tied his career high in the season opener against Tarleton with 12 points ... First-career double-double Jan. 15 at Washington with 10 points and 12 rebounds.

Diamond Head Classic: 1.0 pts, 2.0 reb, 0.0 ast

### **KISUNAS' CAREER HIGHS**

Points	12, three times
FG	5, three times
FGA	8, vs. Oregon State 2/27/21
3FG	
3FGA	
FT	6, vs. Tarleton State 11/9/21
FTA	8, vs. Tarleton State 11/9/21
Rebounds	12, at Washington 1/15/22
Assists	3, vs. Washington St. 1/11/20
Blocks	2, three times
Steals	3, vs. UNC Wilmington 12/1/19
Minutes	33, vs. UCLA 1/23/21

### **KISUNAS' SEASON HIGHS**

Points 12, vs. Tarleton State 11/9/21
FG 5, at Colorado 11/28/21
FGA 5, at Colorado 11/28/21
3FG
3FGA
FT6, vs. Tarleton State 11/9/21
FTA 8, vs. Tarleton State 11/9/21
Rebounds12, at Washington 1/15/22
Assists
Blocks1, four times
Steals1, at Baylor 11/20/21
Minutes22, vs. Tarleton State 11/9/21

#### **2021-22 GAME-BY-GAME**

Opponent	Date	GS	Min	FG-FGA	Pct	3FG-FGA	Pct	FT-FTA	Pct	O/D/T	Avg	PF	FO	A/T	В	S	Р	Avg
Tarleton State	11/09/21	*	22	3-3	1.000	0-0	.000	6-8	.750	1/4/5	5.0	4	0	0/3	0	0	12	12.0
at Santa Clara	11/12/21	*	12	1-3	.333	0-0	.000	0-0	.000	1/1/2	3.5	0	0	0/2	0	0	2	7.0
San Jose State	11/15/21		12	2-3	.667	0-0	.000	2-4	.500	1/3/4	3.7	3	0	0/0	1	0	6	6.7
Valparaiso	11/17/21		11	1-2	.500	0-0	.000	0-2	.000	2/1/3	3.5	3	0	0/2	0	0	2	5.5
at Baylor	11/20/21		11	0-2	.000	0-0	.000	0-0	.000	1/0/1	3.0	2	0	1/1	0	1	0	4.4
NC A&T	11/23/21		8	1-1	1.000	0-0	.000	0-0	.000	0/3/3	3.0	1	0	1/0	1	0	2	4.0
at Colorado	11/28/21		18	5-5	1.000	0-0	.000	1-1	1.000	3/6/9	3.9	1	0	0/1	0	0	11	5.0
Oregon	12/12/21		4	0-0	.000	0-0	.000	0-0	.000	1/0/1	3.5	1	0	1/1	0	0	0	4.4
Dartmouth	12/16/21		7	1-3	.333	0-0	.000	0-0	.000	1/2/3	3.4	1	0	0/0	0	0	2	4.1
vs. Texas	12/19/21		5	0-0	.000	0-0	.000	0-0	.000	0/0/0	3.1	2	0	0/0	0	0	0	3.7
vs. Wyoming	12/22/21		11	1-1	1.000	0-0	.000	0-0	.000	0/2/2	3.0	0	0	0/1	0	0	2	3.5
vs. Liberty	12/23/21		7	0-0	.000	0-0	.000	0-0	.000	0/2/2	2.9	1	0	0/0	0	0	0	3.3
vs. USC	01/11/22		11	0-0	.000	0-0	.000	0-0	.000	0/2/2	2.8	2	0	1/0	0	0	0	3.0
at Washington St.	01/13/22		11	1-1	1.000	0-0	.000	0-0	.000	0/4/4	2.9	3	0	1/2	1	0	2	2.9
at Washington	01/15/22		21	3-4	.750	0-0	.000	4-4	1.000	3/9/12	3.5	2	0	1/0	1	0	10	3.4
vs. Arizona	01/20/22		5	0-0	.000	0-0	.000	0-0	.000	0/2/2	3.4	2	0	0/1	0	0	0	3.2
vs. Arizona St.	01/22/22		7	0-0	.000	0-0	.000	0-1	.000	0/0/0	3.2	1	0	0/2	0	0	0	3.0
at USC	01/27/22		3	0-0	.000	0-0	.000	0-0	.000	0/0/0	3.1	2	0	0/0	0	0	0	2.8
at UCLA	01/29/22		7	0-1	.000	0-0	.000	0-2	.000	1/1/2	3.0	0	0	0/2	0	0	0	2.7
vs. California	02/01/22		6	0-0	.000	0-0	.000	0-0	.000	0/0/0	2.9	1	0	0/0	0	0	0	2.6
vs. Washington St.	02/03/22		1	0-0	.000	0-0	.000	0-0	.000	0/0/0	2.7	1	0	0/0	0	0	0	2.4

								3-P	OINT					REE	OUN	DING									
YEAR	GP	GS	Min	Avg	FG	FGA	Рст	FG	FGA	Рст	FT	FTA	Рст	Off	DEF	Тот	Avg	PF	FO	Ast	TO	BL	( STL	PTS	Avg
2018-19	28	0	172	6.1	17	33	.515	0	0	.000	11	18	.611	16	33	49	1.8	30	0	4	10	7	1	45	1.6
2019-20	32	5	354	11.1	34	63	.540	0	0	.000	10	24	.417	38	53	91	2.8	50	1	19	39	9	7	78	2.4
2020-21	26	14	410	15.8	34	62	.548	0	0	.000	17	37	.459	27	61	88	3.4	49	0	13	24	10	6	85	3.3
2021-22	21	2	200	9.5	19	29	.655	0	0	.000	13	22	.591	15	42	57	2.7	33	0	6	18	4	1	51	2.4
TOTAL	107	21	1136	10.6	104	187	.556	0	0	.000	51	101	.505	96	189	285	2.7	162	1	42	91	30	15	259	2.4



#### **RAYNAUD'S CAREER HIGHS**

Points16, at Santa Clara 11/12/21
FG7, at Santa Clara 11/12/21
FGA9, at Santa Clara 11/12/21
3FG
3FGA
FT 2, twice
FTA4, vs. San Jose State 11/15/21
Rebounds10, at Santa Clara 11/12/21
Assists4, at Santa Clara 11/12/21
Blocks2, vs. Texas 12/19/21
Steals2, vs. Valparaiso 11/17/21
Minutes24, vs. Texas 12/19/21

### **RAYNAUD'S SEASON HIGHS**

Points	16, at Santa Clara 11/12/21
FG	7, at Santa Clara 11/12/21
FGA	9, at Santa Clara 11/12/21
3FG	1, six times
3FGA	2, three times
FT	2, twice
FTA	4, vs. San Jose State 11/15/21
	4, vs. San Jose State 11/15/21 10, at Santa Clara 11/12/21
Rebounds	, ,
Rebounds	10, at Santa Clara 11/12/21
Rebounds Assists	

# #42 MAXIME RAYNAUD \_\_\_\_\_

Freshman | Forward | 7-1 | 240 Paris, France | Lycee Henri IV | Undeclared

#### Three things to know...

- 1: Played for Espoirs Nanterre before Stanford, where he averaged 12.8 points and 8.7 rebounds per game. Can stretch his game to the 3-point line. Teammate of projected 2023 NBA top pick Victor Wembanyama.
- 2: Part of French national team system. Won a silver medal at the FIBA U16 European Championships in 2019 in Italy.
- 3: Attended the prestigious Lycee Henri IV in Paris, interested in astrophysics

Career Accolades: N/A

**Trending:** First-career double-double in second-career game, with 16 points and 10 rebounds against Santa Clara (Nov. 12) ... Fourth among all Pac-12 freshmen with 3.8 rebounds per game, sixth at 4.2 points per game, eighth at 0.8 assists per game.

**Diamond Head Classic:** 1.5 pts, 2.0 reb, 0.5 ast

#### 2021-22 GAME-BY-GAME

	Opponent	Date	GS	Min	FG-FGA	Pct	3FG-FGA	Pct	FT-FTA	Pct	O/D/T	Avg	PF	FO	A/T	B_	S	P	Avg
ı	Tarleton State	11/09/21		11	1-2	.500	0-0	.000	0-0	.000	1/5/6	6.0	0	0	0/1	0	0	2	2.0
ı	at Santa Clara	11/12/21		22	7-9	.778	1-2	.500	1-1	1.000	5/5/10	8.0	5	1	4/2	1	0	16	9.0
ı	San Jose State	11/15/21	*	23	5-7	.714	0-1	.000	1-4	.250	2/4/6	7.3	1	0	0/2	1	0	11	9.7
ı	Valparaiso	11/17/21	*	21	3-6	.500	1-1	1.000	2-2	1.000	0/3/3	6.3	0	0	1/2	0	2	9	9.5
ı	at Baylor	11/20/21	*	20	1-5	.200	0-2	.000	1-2	.500	1/1/2	5.4	0	0	2/5	0	0	3	8.2
ı	NC A&T	11/23/21	*	12	3-4	.750	1-1	1.000	0-0	.000	3/3/6	5.5	0	0	0/2	0	0	7	8.0
ı	at Colorado	11/28/21	*	12	1-1	1.000	1-1	1.000	0-0	.000	0/5/5	5.4	3	0	0/0	0	0	3	7.3
ı	Oregon	12/12/21		8	1-3	.333	0-0	.000	1-1	1.000	1/0/1	4.9	2	0	0/0	0	0	3	6.8
ı	Dartmouth	12/16/21		6	0-1	.000	0-0	.000	0-0	.000	0/1/1	4.4	0	0	0/1	0	1	0	6.0
ı	vs. Texas	12/19/21		24	2-4	.500	0-0	.000	0-1	.000	1/6/7	4.7	1	0	1/1	2	1	4	5.8
ı	vs. Wyoming	12/22/21		5	1-2	.500	1-2	.500	0-0	.000	1/2/3	4.5	3	0	1/1	1	0	3	5.5
ı	vs. Liberty	12/23/21		4	0-0	.000	0-0	.000	0-0	.000	1/0/1	4.3	0	0	0/1	0	0	0	5.1
ı	vs. USC	01/11/22	DNP																
ı	at Washington St.	01/13/22	DNP																
ı	at Washington	01/15/22	DNP																
ı	vs. Arizona	01/20/22		14	3-8	.375	1-1	1.000	2-2	1.000	4/2/6	4.4	2	0	0/3	1	0	9	5.4
ı	vs. Arizona St.	01/22/22		8	1-2	.500	0-0	.000	1-1	1.000	0/2/2	4.2	2	0	1/1	0	0	3	5.2
ı	at USC	01/27/22		9	0-2	.000	0-1	.000	0-0	.000	0/2/2	4.1	1	0	2/1	0	0	0	4.9
ı	at UCLA	01/29/22		8	1-1	1.000	0-0	.000	0-0	.000	1/3/4	4.1	4	0	0/1	0	0	2	4.7
	vs. California	02/01/22		3	0-0	.000	0-0	.000	0-0	.000	0/1/1	3.9	0	0	0/0	0	0	0	4.4
	vs. Washington St.	02/03/22		7	0-1	.000	0-0	.000	0-0	.000	1/2/3	3.8	3	0	2/0	0	0	0	4.2

								3-P	OINT					REE	BOUN	DING									
YEAR	GP	GS	Min	Avg	FG	FGA	Рст	FG	FGA	Рст	FT	FTA	Рст	Off	DEF	Тот	Avg	PF	FO	Ast	TO	BL	<u>к Sтl</u>	. PTS	Avg
2021-22	18	5	217	12.1	30	58	.517	6	12	.500	9	14	.643	22	47	69	3.8	27	1	14	24	6	4	75	4.2
TOTAL	18	5	217	12.1	30	58	.517	6	12	.500	9	14	.643	22	47	69	3.8	27	1	14	24	6	4	75	4.2



#### **INGRAM'S CAREER HIGHS**

Points21, vs. USC 1/11/22
FG 8, vs. San Jose State 11/15/21
FGA15, vs. Dartmouth 12/16/21
3FG 3, three times
3FGA
FT 6, three times
FTA 10, vs. Arizona State 1/22/22
Rebounds11, vs. San Jose State 11/15/21
Assists6, vs. San Jose State 11/15/21
Blocks
Steals 3, vs. Texas 12/19/21
Minutes38, twice

#### **INGRAM'S SEASON HIGHS**

Points	21, vs. USC 1/11/22
FG	8, vs. San Jose State 11/15/21
FGA	15, vs. Dartmouth 12/16/21
3FG	3, three times
3FGA	7, four times
FT	6, three times
FTA	10, vs. Arizona State 1/22/22
Rebounds	11, vs. San Jose State 11/15/21
Assists	6, vs. San Jose State 11/15/21
Blocks	1, four times
Steals	3, vs. Texas 12/19/21
Minutes	

### **#55 HARRISON INGRAM** \_

Freshman | Forward | 6-7 | 230 Dallas, Texas | St. Mark's | Undeclared

#### Three things to know...

- 1: Consensus five-star recruit, rated No. 12 nationally by Rivals, No. 16 by 247Sports and No. 20 by ESPN
- 2: Ninth McDonald's All-American in program history, gives Stanford a participant for the second-straight year for the first time in program history
- 3: Won a gold medal at the FIBA U19 World Cup with the United States, where head coach Jerod Haase was an assistant coach

**Career Accolades:** Preseason All-Pac-12 honorable mention ... Julius Erving Small Forward of the Year Finalist ... Five-time Pac-12 Freshman of the Week (Nov. 15, Dec. 13, Dec. 20, Dec. 27, Jan. 31).

**Trending:** Stanford is 10-0 when Ingram shoots 40% or better from the field ... Pac-12's leading scorer among freshmen (11.0), only one averaging double figures ... One of three true freshmen in the country to average at least 11.0 points, 6.0 rebounds and 2.5 assists per game (Paolo Banchero, Duke; Dillon Jones, Weber State) ... One of seven players in the league with at least four double doubles, one of six with multiple in conference play ... Scored with 0.7 seconds left against Dartmouth to send the game to OT, which Stanford won 89-78.

**Diamond Head Classic:** 9.0 pts, 7.0 reb, 1.5 ast. Sixth in tournament in rebounding, third in offensive rebounds.

#### **2021-22 GAME-BY-GAME**

							****		-									
Opponent	Date	GS	Min	FG-FGA	Pct	3FG-FGA	Pct	FT-FTA	Pct	O/D/T	Avg	PF	FO	A/T	В	S	Р	Avg
Tarleton State	11/09/21	*	31	7-11	.636	1-2	.500	1-1	1.000	3/4/7	7.0	2	0	1/1	0	0	16	16.0
at Santa Clara	11/12/21	*	29	5-13	.385	3-7	.429	6-7	.857	3/3/6	6.5	1	0	2/2	1	0	19	17.5
San Jose State	11/15/21	*	38	8-13	.615	2-3	.667	1-3	.333	4/7/11	8.0	3	0	6/1	0	1	19	18.0
Valparaiso	11/17/21		19	0-3	.000	0-2	.000	4-4	1.000	0/2/2	6.5	1	0	5/0	0	2	4	14.5
at Baylor	11/20/21	*	30	2-7	.286	0-1	.000	0-1	.000	2/7/9	7.0	2	0	2/0	1	0	4	12.4
NC A&T	11/23/21	*	27	4-9	.444	0-1	.000	6-7	.857	5/5/10	7.5	0	0	3/2	1	2	14	12.7
at Colorado	11/28/21	*	33	3-13	.231	2-7	.286	0-0	.000	1/1/2	6.7	2	0	5/3	0	0	8	12.0
Oregon	12/12/21	*	33	5-11	.455	3-7	.429	3-4	.750	2/6/8	6.9	2	0	5/2	0	1	16	12.5
Dartmouth	12/16/21	*	38	6-15	.400	1-4	.250	0-0	.000	0/7/7	6.9	1	0	2/1	0	1	13	12.6
vs. Texas	12/19/21	*	31	5-13	.385	0-4	.000	5-5	1.000	2/5/7	6.9	2	0	3/4	0	3	15	12.8
vs. Wyoming	12/22/21	*	18	1-4	.250	0-2	.000	3-4	.750	4/3/7	6.9	2	0	1/1	0	0	5	12.1
vs. Liberty	12/23/21	*	32	4-8	.500	1-2	.500	4-7	.571	2/5/7	6.9	3	0	2/5	0	1	13	12.2
vs. USC	01/11/22	*	33	6-11	.545	3-5	.600	6-7	.857	5/5/10	7.2	2	0	2/0	0	1	21	12.8
at Washington St.	01/13/22	*	30	1-6	.167	0-3	.000	2-3	.667	0/4/4	6.9	2	0	3/3	0	0	4	12.2
at Washington	01/15/22	*	23	2-6	.333	2-4	.500	1-2	.500	1/6/7	6.9	2	0	2/4	1	1	7	11.9
vs. Arizona	01/20/22	*	27	2-7	.286	1-2	.500	0-1	.000	3/4/7	6.9	2	0	1/0	0	2	5	11.4
vs. Arizona St.	01/22/22	*	34	3-7	.429	2-3	.667	5-10	.500	6/4/10	7.1	1	0	3/4	0	0	13	11.5
at USC	01/27/22	*	36	4-10	.400	2-6	.333	2-2	1.000	1/2/3	6.9	1	0	5/0	0	1	12	11.6
at UCLA	01/29/22	*	29	2-7	.286	1-3	.333	0-0	.000	0/5/5	6.8	1	0	0/4	0	0	5	11.2
vs. California	02/01/22	*	31	4-10	.400	0-4	.000	4-4	1.000	0/4/4	6.7	2	0	1/1	0	2	12	11.3
vs. Washington St.	02/03/22	*	31	2-11	.182	0-7	.000	1-2	.500	2/2/4	6.5	1	0	1/2	0	1	5	11.0

								3-P	OINT					REE	OUN	DING									
YEAR	GP	GS	Min	Avg	FG	FGA	Рст	FG	FGA	Рст	FT	FTA	Рст	Off	DEF	Тот	Avg	PF	FO	Ast	TO	BL	( STL	<u>PTS</u>	Avg
2021-22	21	20	633	30.1	76	195	.390	24	79	.304	54	74	.730	46	91	137	6.5	35	0	55	40	4	19	230	11.0
TOTAL	21	20	633	30.1	76	195	.390	24	79	.304	54	74	.730	46	91	137	6.5	35	0	55	40	4	19	230	11.0



### 2021-22 Stanford Men's Basketball Team Game-by-Game All games

Page 1/1 **as of Feb 04, 2022** 

				Total		3-Pointe	ers	Free thi	rows		Rebo	unds	;							
Opponent	Date	Score		FG-FGA	PCT	3FG-3FGA	PCT	FT-FTA	PCT	OFF	DEF	TOT	AVG	PF	Α	то	BLK	STL	PTS	AVG
Tarleton St.	11/09/2021	62-50	W	20-47	.426	6-21	.286	16-22	.727	11	25	36	36.0	11	12	14	1	3	62	62.0
at Santa Clara	11/12/2021	72-88	L	28-71	.394	7-25	.280	9-10	.900	17	21	38	37.0	18	13	15	3	7	72	67.0
San Jose St.	11/15/2021	76-62	W	30-61	.492	4-14	.286	12-25	.480	17	25	42	38.7	20	15	9	2	6	76	70.0
Valparaiso	11/17/2021	74-60	W	25-54	.463	11-23	.478	13-18	.722	5	27	32	37.0	14	18	14	4	10	74	71.0
at Baylor	11/20/2021	48-86	L	18-45	.400	4-13	.308	8-16	.500	11	21	32	36.0	18	10	22	3	5	48	66.4
N.C. A&T	11/23/2021	79-65	W	28-64	.438	8-25	.320	15-25	.600	18	33	51	38.5	14	19	16	4	5	79	68.5
at Colorado	11/28/2021	76-80	L	26-52	.500	10-24	.417	14-15	.933	7	25	32	37.6	24	16	15	0	2	76	69.6
Oregon	12/12/2021	72-69	W	25-57	.439	8-24	.333	14-20	.700	14	22	36	37.4	20	13	17	3	8	72	69.9
Dartmouth	12/16/2021	89-78	Wot	35-68	.515	6-17	.353	13-25	.520	15	30	45	38.2	16	14	10	2	6	89	72.0
vs Texas	12/19/2021	53-60	L	20-48	.417	4-16	.250	9-13	.692	10	23	33	37.7	18	13	22	3	7	53	70.1
vs Wyoming	12/22/2021	66-63	W	24-62	.387	5-22	.227	13-20	.650	14	27	41	38.0	16	11	8	3	3	66	69.7
vs Liberty	12/23/2021	79-76	W	25-44	.568	12-20	.600	17-27	.630	6	32	38	38.0	25	14	23	3	3	79	70.5
Southern California	01/11/2022	75-69	W	25-57	.439	10-24	.417	15-21	.714	7	25	32	37.5	24	16	11	3	10	75	70.8
at Washington St.	01/13/2022	62-57	W	23-49	.469	6-19	.316	10-17	.588	7	27	34	37.3	17	13	19	3	10	62	70.2
at Washington	01/15/2022	64-67	L	22-49	.449	6-20	.300	14-23	.609	15	32	47	37.9	17	12	21	6	3	64	69.8
Arizona	01/20/2022	57-85	L	21-70	.300	7-23	.304	8-15	.533	21	21	42	38.2	23	10	17	2	8	57	69.0
Arizona St.	01/22/2022	79-76	W	19-50	.380	9-19	.474	32-41	.780	14	22	36	38.1	16	12	18	1	9	79	69.6
at Southern California	01/27/2022	64-61	W	23-54	.426	9-21	.429	9-11	.818	9	20	29	37.6	13	16	9	1	6	64	69.3
at UCLA	01/29/2022	43-66	L	13-48	.271	3-20	.150	14-20	.700	8	31	39	37.6	21	8	22	0	3	43	67.9
California	02/01/2022	57-50	W	21-50	.420	3-15	.200	12-17	.706	6	29	35	37.5	15	5	7	2	5	57	67.4
Washington St.	02/03/2022	60-66	L	23-59	.390	7-31	.226	7-10	.700	16	20	36	37.4	17	13	13	0	4	60	67.0
Total		1407		494-1159	.426	145-436	.333	274-411	.667	248	538	786	37.4	377	273	322	49	123	1407	67.0
Opponents		1434		517-1167	.443	157-491	.320	243-356	.683	151	473	624	29.7	381	247	248	76	153	1434	68.3

### **Stanford Averages**

Games Played	Points/ game	FG Pct	3FG Pct	FT Pct	Rebounds/ game	Assists/ game	Turnovers/ game	Assist/Turnover ratio	Steals/ game	Blocks/ game
21	67.0	42.6	33.3	66.7	37.4	13.0	15.3	0.8	5.9	2.3



### 2021-22 Stanford Men's Basketball Opponents Game-by-Game All games

Page 1/1 **as of Feb 04, 2022** 

				Total		3-Pointe	ers	Free the	ows		Rebo	unds	;							
Opponent	Date	Score		FG-FGA	PCT	3FG-3FGA	PCT	FT-FTA	PCT	OFF	DEF	TOT	AVG	PF	Α	то	BLK	STL	PTS	AVG
Tarleton St.	11/09/2021	62-50	W	21-52	.404	7-25	.280	1-3	.333	7	18	25	25.0	20	8	14	1	6	50	50.0
at Santa Clara	11/12/2021	72-88	L	34-57	.596	12-25	.480	8-15	.533	5	26	31	28.0	12	27	12	5	6	88	69.0
San Jose St.	11/15/2021	76-62	W	21-46	.457	6-20	.300	14-25	.560	6	21	27	27.7	23	5	14	4	5	62	66.7
Valparaiso	11/17/2021	74-60	W	21-51	.412	8-27	.296	10-12	.833	2	23	25	27.0	16	6	19	3	9	60	65.0
at Baylor	11/20/2021	48-86	L	33-60	.550	10-26	.385	10-17	.588	10	21	31	27.8	16	20	9	3	16	86	69.2
N.C. A&T	11/23/2021	79-65	W	23-68	.338	10-34	.294	9-12	.750	10	21	31	28.3	21	10	11	2	12	65	68.5
at Colorado	11/28/2021	76-80	L	27-55	.491	7-19	.368	19-26	.731	9	19	28	28.3	14	12	6	3	8	80	70.1
Oregon	12/12/2021	72-69	W	23-56	.411	7-20	.350	16-23	.696	13	17	30	28.5	18	7	12	3	8	69	70.0
Dartmouth	12/16/2021	89-78	Wot	28-61	.459	10-22	.455	12-14	.857	4	27	31	28.8	21	11	12	4	6	78	70.9
vs Texas	12/19/2021	53-60	L	24-56	.429	4-16	.250	8-12	.667	9	20	29	28.8	17	10	13	2	8	60	69.8
vs Wyoming	12/22/2021	66-63	W	26-61	.426	4-23	.174	7-13	.538	10	25	35	29.4	16	11	7	2	3	63	69.2
vs Liberty	12/23/2021	79-76	W	23-56	.411	10-26	.385	20-28	.714	3	19	22	28.8	22	9	10	2	6	76	69.8
Southern California	01/11/2022	75-69	W	21-49	.429	6-21	.286	21-32	.656	4	29	33	29.1	19	12	11	8	5	69	69.7
at Washington St.	01/13/2022	62-57	W	23-57	.404	7-26	.269	4-10	.400	11	23	34	29.4	16	10	17	3	8	57	68.8
at Washington	01/15/2022	64-67	L	21-59	.356	10-28	.357	15-22	.682	11	15	26	29.2	19	11	8	4	8	67	68.7
Arizona	01/20/2022	57-85	L	31-56	.554	6-21	.286	17-21	.810	6	33	39	29.8	17	20	14	8	5	85	69.7
Arizona St.	01/22/2022	79-76	W	31-59	.525	7-25	.280	7-9	.778	7	23	30	29.8	28	9	16	6	9	76	70.1
at Southern California	01/27/2022	64-61	W	22-49	.449	9-21	.429	8-10	.800	7	20	27	29.7	14	17	14	4	5	61	69.6
at UCLA	01/29/2022	43-66	L	22-59	.373	4-29	.138	18-24	.750	8	28	36	30.0	18	15	9	5	11	66	69.4
California	02/01/2022	57-50	W	18-51	.353	3-14	.214	11-12	.917	4	24	28	29.9	16	5	9	0	2	50	68.4
Washington St.	02/03/2022	60-66	L	24-49	.490	10-23	.435	8-16	.500	5	21	26	29.7	18	12	11	4	7	66	68.3
Total		1434		517-1167	.443	157-491	.320	243-356	.683	151	473	624	29.7	381	247	248	76	153	1434	68.3
Stanford		1407		494-1159	.426	145-436	.333	274-411	.667	248	538	786	37.4	377	273	322	49	123	1407	67.0

### **Opponents Averages**

Games Played	Points/ game	FG Pct	3FG Pct	FT Pct	Rebounds/ game	Assists/ game	Turnovers/ game	Assist/Turnover ratio	Steals/ game	Blocks/ game
21	68.3	44.3	32.0	68.3	29.7	11.8	11.8	1.0	7.3	3.6



### 2021-22 Stanford Men's Basketball Combined Team Statistics All games

Page 1/1 **as of Feb 04, 2022** 

**Game Records** 

Record	Overall	Home	Away	Neutral
ALL GAMES	13-8	9-2	2-5	2-1
CONFERENCE	6-5	4-2	2-3	0-0
NON-CONFERENCE	7-3	5-0	0-2	2-1

core	by	Per	iods
------	----	-----	------

Team	1st	2nd	ОТ	тот
Stanford	631	761	15	1407
Opponents	712	718	4	1434

**Team Box Score** 

NI.	Diamar				Total		3-Point		F-Throw		Rebounds											
NO.	Player	GP-GS	MIN	AVG	FG-FGA	FG%	3FG-3FGA	3FG%	FT-FTA	FT%	OFF	DEF	TOT	AVG	PF	DQ	Α	то	BLK	STL	PTS	AVG
55	INGRAM, Harrison	21-20	634:24	30.2	76-195	.390	24-79	.304	54-74	.730	46	91	137	6.5	35	0	55	40	4	19	230	11.0
11	DELAIRE, Jaiden	21-17	495:48	23.6	73-175	.417	11-33	.333	72-105	.686	30	60	90	4.3	37	0	20	44	8	13	229	10.9
14	JONES, Spencer	20-20	522:36	26.1	75-162	.463	31-90	.344	22-32	.688	29	60	89	4.5	56	1	23	29	9	18	203	10.2
23	ANGEL, Brandon	21-0	404:05	19.2	55-120	.458	20-58	.345	35-45	.778	12	42	54	2.6	38	0	10	18	2	9	165	7.9
5	O'CONNELL, Michael	21-21	546:05	26.0	56-151	.371	13-51	.255	23-40	.575	6	48	54	2.6	36	0	79	42	1	22	148	7.0
22	KEEFE, James	19-14	362:16	19.1	34-52	.654	0-0	.000	22-41	.537	36	51	87	4.6	29	1	12	17	6	7	90	4.7
20	TAITZ, Noah	14-0	198:09	14.2	22-58	.379	16-37	.432	3-6	.500	2	20	22	1.6	14	0	10	11	0	5	63	4.5
42	RAYNAUD, Maxime	18-5	216:57	12.1	30-58	.517	6-12	.500	9-14	.643	22	47	69	3.8	27	1	14	24	6	4	75	4.2
1	SILVA, Isa	21-0	301:12	14.3	31-73	.425	13-24	.542	7-13	.538	7	22	29	1.4	34	0	29	35	1	17	82	3.9
10	MURRELL, Max	21-3	199:04	9.5	20-64	.313	11-41	.268	12-17	.706	6	18	24	1.1	20	0	8	12	8	4	63	3.0
32	KISUNAS, Lukas	21-2	199:41	9.5	19-29	.655	0-0	.000	13-22	.591	15	42	57	2.7	33	0	6	18	4	1	51	2.4
0	BEGOVICH, Neal	3-0	08:06	2.7	1-1	1.000	0-0	.000	0-0	.000	0	0	0	0.0	2	0	0	0	0	0	2	0.7
24	BESKIND, Sam	18-3	120:50	6.7	2-14	.143	0-6	.000	2-2	1.000	3	11	14	0.8	15	0	6	7	0	4	6	0.3
3	MOSS, Jarvis	4-0	11:14	2.8	0-6	.000	0-4	.000	0-0	.000	0	1	1	0.3	1	0	1	1	0	0	0	0.0
21	BEGOVICH, Daniel	3-0	04:33	1.5	0-1	.000	0-1	.000	0-0	.000	0	1	1	0.3	0	0	0	1	0	0	0	0.0
Tea	ım										34	24	58					23				
Tot	:al	21	4225		494-1159	.426	145-436	.333	274-411	.667	248	538	786	37.4	377	3	273	322	49	123	1407	67.0
Op	ponents	21	4225		517-1167	.443	157-491	.320	243-356	.683	151	473	624	29.7	381	6	247	248	76	153	1434	68.3

#### **Team Statistics**

	STAN	OPI
Scoring	1407	1434
Points per game	67.0	68.3
Scoring margin	-1.3	-
Field goals-att	494-1159	517-1167
Field goal pct	.426	.443
3 point fg-att	145-436	157-491
3-point FG pct	.333	.320
3-pt FG made per game	6.9	7.5
Free throws-att	274-411	243-356
Free throw pct	.667	.683
F-Throws made per game	13.0	11.6
Rebounds	786	624
Rebounds per game	37.4	29.7
Rebounding margin	+7.7	
Assists	273	247
Assists per game	13.0	11.8
Turnovers	322	248
Turnovers per game	15.3	11.8
Turnover margin	-3.5	
Assist/turnover ratio	0.8	1.0
Steals	123	153
Steals per game	5.9	7.3
Blocks	49	76
Blocks per game	2.3	3.6
Winning streak	0	
Home win streak	0	
Attendance	22750	39120
Home games-Avg/Game	11-2068	7-5589
Neutral site-Avg/Game	- 1	3-3197

#### **Team Results**

Date	Opponent	,	Score	Att.
11/09/2021	Tarleton St.	W	62-50	3080
11/12/2021	at Santa Clara	L	72-88	2181
11/15/2021	San Jose St.	w	76-62	2492
11/17/2021	Valparaiso	W	74-60	2722
11/20/2021	at Baylor	L	48-86	7048
11/23/2021	N.C. A&T	W	79-65	2379
11/28/2021	at Colorado	L	76-80	6221
12/12/2021	Oregon	W	72-69	4181
12/16/2021	Dartmouth	Wot	89-78	2352
12/19/2021	vs Texas	L	53-60	1600
12/22/2021	vs Wyoming	w	66-63	4041
12/23/2021	vs Liberty	W	79-76	3951
01/11/2022	Southern California	w	75-69	100
01/13/2022	at Washington St.	W	62-57	2612
01/15/2022	at Washington	L	64-67	6627
01/20/2022	Arizona	L	57-85	100
01/22/2022	Arizona St.	W	79-76	100
01/27/2022	at Southern California	W	64-61	4148
01/29/2022	at UCLA	L	43-66	10283
02/01/2022	California	W	57-50	3072
02/03/2022	Washington St.	L	60-66	2172



### 2021-22 Stanford Men's Basketball Combined Team Statistics In Conference games

Page 1/1 **as of Feb 04, 2022** 

**Game Records** 

Record	Overall	Home	Away	Neutral
ALL GAMES	6-5	4-2	2-3	0-0
CONFERENCE	6-5	4-2	2-3	0-0
NON-CONFERENCE	0-0	0-0	0-0	0-0

Score by Periods

Team	1st	2nd	ОТ	тот
Stanford	313	396	0	709
Opponents	376	370	0	746

Team Box Score

					Tota	al .	3-Poi	nt	F-Thr	ow		Rebo	ounds	3								
No.	Player	GP-GS	MIN	AVG	FG-FGA	FG%	3FG-3FGA	3FG%	FT-FTA	FT%	OFF	DEF	тот	AVG	PF	DQ	Α	то	BLK	STL	PTS	AVG
14	JONES, Spencer	11-11	298:01	27.1	43-93	.462	21-54	.389	13-19	.684	19	26	45	4.1	33	1	11	16	4	9	120	10.9
55	INGRAM, Harrison	11-11	340:35	31.0	34-99	.343	16-51	.314	24-35	.686	21	43	64	5.8	18	0	28	23	1	9	108	9.8
11	DELAIRE, Jaiden	11-11	253:19	23.0	34-89	.382	5-13	.385	35-47	.745	11	29	40	3.6	25	0	9	21	3	8	108	9.8
23	ANGEL, Brandon	11-0	228:36	20.8	28-73	.384	11-40	.275	23-26	.885	6	18	24	2.2	19	0	5	12	0	9	90	8.2
5	O'CONNELL, Michael	11-11	286:55	26.1	31-78	.397	7-27	.259	15-23	.652	0	28	28	2.5	22	0	39	22	0	10	84	7.6
22	KEEFE, James	11-10	238:34	21.7	22-32	.688	0-0	.000	20-31	.645	23	37	60	5.5	14	0	7	13	4	7	64	5.8
1	SILVA, Isa	11-0	152:46	13.9	18-41	.439	8-14	.571	2-4	.500	4	11	15	1.4	16	0	11	20	1	13	46	4.2
20	TAITZ, Noah	5-0	72:44	14.5	6-19	.316	5-12	.417	1-2	.500	1	7	8	1.6	7	0	4	3	0	1	18	3.6
42	RAYNAUD, Maxime	8-1	68:01	8.5	7-18	.389	2-3	.667	4-4	1.000	7	17	24	3.0	17	0	5	6	1	0	20	2.5
10	MURRELL, Max	11-0	112:23	10.2	7-31	.226	3-20	.150	7-11	.636	3	14	17	1.5	12	0	6	4	5	2	24	2.2
32	KISUNAS, Lukas	11-0	94:54	8.6	9-11	.818	0-0	.000	5-8	.625	8	24	32	2.9	16	0	4	9	2	0	23	2.1
0	BEGOVICH, Neal	1-0	03:01	3.0	1-1	1.000	0-0	.000	0-0	.000	0	0	0	0.0	0	0	0	0	0	0	2	2.0
24	BESKIND, Sam	8-0	42:59	5.4	1-5	.200	0-3	.000	0-0	.000	0	6	6	0.8	8	0	5	3	0	0	2	0.3
3	MOSS, Jarvis	2-0	06:09	3.1	0-4	.000	0-2	.000	0-0	.000	0	1	1	0.5	0	0	0	0	0	0	0	0.0
21	BEGOVICH, Daniel	1-0	01:03	1.1	0-1	.000	0-1	.000	0-0	.000	0	0	0	0.0	0	0	0	0	0	0	0	0.0
Tea	im										21	13	34					17				
Tot	:al	11	2200		241-595	.405	78-240	.325	149-210	.710	124	274	398	36.2	207	1	134	169	21	68	709	64.5
Ор	ponents	11	2200		263-599	.439	76-247	.308	144-205	.702	85	252	337	30.6	197	3	130	127	48	76	746	67.8

#### **Team Statistics**

	STAN	OPP
Scoring	709	746
Points per game	64.5	67.8
Scoring margin	-3.4	
Field goals-att	241-595	263-599
Field goal pct	.405	.439
3 point fg-att	78-240	76-247
3-point FG pct	.325	.308
3-pt FG made per game	7.1	6.9
Free throws-att	149-210	144-205
Free throw pct	.710	.702
F-Throws made per game	13.5	13.1
Rebounds	398	337
Rebounds per game	36.2	30.6
Rebounding margin	+5.5	-
Assists	134	130
Assists per game	12.2	11.8
Turnovers	169	127
Turnovers per game	15.4	11.5
Turnover margin	-3.8	-
Assist/turnover ratio	0.8	1.0
Steals	68	76
Steals per game	6.2	6.9
Blocks	21	48
Blocks per game	1.9	4.4
Winning streak	0	-
Home win streak	0	-
Attendance	9725	29891
Home games-Avg/Game	6-1621	5-5978
Neutral site-Avg/Game	-	0-0

#### **Team Results**

realli Results					
Date Opponent		Score	Att.		
11/28/2021	at Colorado	L	76-80	6221	
12/12/2021	Oregon	W	72-69	4181	
01/11/2022	Southern California	w	75-69	100	
01/13/2022	at Washington St.	W	62-57	2612	
01/15/2022	at Washington	L	64-67	6627	
01/20/2022	Arizona	L	57-85	100	
01/22/2022	Arizona St.	w	79-76	100	
01/27/2022	at Southern California	W	64-61	4148	
01/29/2022	at UCLA	L	43-66	10283	
02/01/2022	California	W	57-50	3072	
02/03/2022	Washington St.	L	60-66	2172	



0 Neal Begovich

F•6-9•230•R-So. San Francisco, Calif. St. Ignatius College Prep



1 Isa

G • 6-4 • 190 • Fr. Sacramento, Calif. Jesuit



3 Jarvis Moss

G•6-4•190•Fr. Concord, N.C. Cannon School



5 Michael O'Connell

G•6-2•190•So. Mineola, N.Y. Blair Academy (N.J.)




10 Max Murrell

F•6-9•225•So. Omaha, Neb. Millard North



11 Jaiden Delaire

F•6-9•215•Sr. North Granby, Conn. Granby Memorial



12 Keenan Fitzmorris

C•7-0•235•R-Jr. Overland Park, Kan. New Hampton School (N.H.)



14 Spencer Jones

F•6-7•225•Jr. Roeland Park, Kan. Bishop Miege



20 Noah Taitz

G•6-3•185•So. Las Vegas, Nev. Bishop Gorman



21 Daniel Begovich

G•6-5•215•5th San Francisco, Calif. St. Ignatius College Prep



22 James Keefe

F•6-9•235•Jr. Los Angeles, Calif. Loyola



23 Brandon Angel

F•6-8•230•So. San Diego, Calif. Torrey Pines



24 Sam Beskind

G•6-4•190•R-Jr. Tucson, Ariz. Catalina Foothills




32 Lukas Kisunas

F•6-10•265•Sr. Vilnius, Lithuania Brewster Academy (N.H.)



42 Maxime Raynaud

F•7-1•240•Fr. Paris, France Lycee Henri IV



55 Harrison Ingram

F•6-7•230•Fr. Dallas, Texas St. Mark's



Jerod Haase

Anne and Tony Joseph Director of Men's Basketball



Adam Cohen

Oscar da Silva Associate Head Men's Basketball Coach



Jesse Pruitt

James C. Gaither Assistant Men's Basketball Coach



Rob Ehsan

**Assistant Coach** 



David Berkun

Assistant Athletics Director, Men's Basketball



Camryn Crocker

Director of Player Development



Michael Chatman

Sports Performance Coach



Jack Frost

Assistant to the Head Coach



Dominic Vincentini

Associate Athletic Trainer