

# **STANFORD** MEN'S BASKETBALL





**NOVEMBER** 



**@STANFORDMBB #GOSTANFORD** 

CONTACT: Zach Reynolds | 541.419.0615 | zreynold@stanford.edu

#### 2020-21 SCHEDULE AND RESULTS

25 (Wed.)	Utah Valley	Canceled	P12NET
30 (Mon.)	#RV/25 Alabama (1)	W, 82-64	ESPN2
<u>DECEMBE</u>	<u>R</u>		
1 (Tue.)	#14/16 North Carolina (	1) L, 63-67	ESPN
2 (Wed.)	Indiana (1)	L, 63-79	ESPN
6 (Sun)	at North Carolina A&T	W, 78-46	ESPN3
7 (Mon.)	Cal Poly	Canceled	P12NET
9 (Wed.)	Loyola Marymount	Canceled	P12NET
15 (Tue.)	at CSU Northridge	W, 82-71	ESPN3
19 (Sat.)	Arizona (2)	W, 78-75	P12NET
21 (Mon.)	Sacramento State	Canceled	P12NET
21 (Mon.)	CSU Bakersfield (2)	W, 63-50	P12NET

#### **JANUARY**

2 (Sat.)	• at #21/17 Oregon	L, 56-73	ESPN2
4 (Mon)	<ul> <li>at Oregon State ^</li> </ul>	W, 81-71	P12NET
7 (Thu)	<ul> <li>Washington (2)</li> </ul>	W, 91-75	FS1
9 (Sat)	<ul> <li>Washington Stat</li> </ul>	e (2) W, 75-60	P12NET
14 (Thu)	<ul><li>at Utah ^</li></ul>	L, 65-79	ESPN2
16 (Sat)	<ul> <li>at Colorado</li> </ul>	L, 64-77	P12NET
23 (Sat)	• #24/20 UCLA (2)	W, 73-72 (ot)	FOX
28 (Thu)	<ul> <li>at Arizona</li> </ul>	W, 73-64	ESPN2
30 (Sat)	<ul> <li>at Arizona State</li> </ul>	L, 75-79	ESPN2

#### **FEBRUARY**

2 (Tue)	• USC ^	L, 66-72	FS1
4 (Thu.)	<ul> <li>at California</li> </ul>	6 p.m.	ESPN2
7 (Sun.)	<ul> <li>California ^</li> </ul>	7 p.m.	FS1
11 (Thu.)	<ul> <li>Colorado</li> </ul>	4 p.m.	ESPNU
13 (Sat)	• Utah	7 p.m.	P12NET
18 (Thu)	<ul> <li>at Washington</li> </ul>	8 p.m.	FS1
20 (Sat)	<ul> <li>at Washington State ^</li> </ul>	1 p.m.	ESPNU
22 (Mon.)	• at USC ^	TBA	FS1
25 (Thu)	<ul> <li>Oregon</li> </ul>	6 p.m.	ESPN/2/U
27 (Sat)	<ul> <li>Oregon State</li> </ul>	4 p.m.	P12NET

#### MARCH

10-13 Pac-12 Tournament (3) ESPN/2/P12NET

#### • Pac-12 game

#### **Bold indicates home game** (1) Camping World Maui Invitational at Asheville, N.C.

- (2) at Kaiser Permanente Arena, Santa Cruz, Calif. (3) Pac-12 Tournament at Las Vegas, Nev. ^ postponed or moved from original date: at USC (Dec.
- 13), at OSU (Dec. 31), at Utah (Jan. 13), vs. USC (Jan. 21), at WSU (Feb. 21), vs. Cal (March 6)

All times listed PT





**STANFORD CALIFORNIA** 

10-7, 6-5 Pac-12 7-12, 2-10 Pac-12

#### **GAME INFORMATION**

DateFeb. 4, 2020	
Tip-Off Time	
VenueHaas Pavilion	
TV ESPN2	
Talent Roxy Bernstein, Adrian Branch	
Stanford Radio GoStanford.com & TuneIn App	
Talent Scott Reiss, John Platz	
All-Time Series Stanford trails, 125-150	
Last MeetingL, 51-63 (March 11, 2020)	
StreakL2	

#### **SETTING THE SCENE**

The first of two consecutive rivalry games begins in Berkeley, as Stanford men's basketball travels to Cal on Thursday, Feb. 4. The 6 p.m. contest will be broadcast on ESPN2.

#### THE OPENING TIP

- Stanford is off to an 10-7 start (6-5 Pac-12), with league wins vs. Arizona (twice), Oregon State, Washington, Washington State and UCLA.
- Senior captain Oscar da Silva is stating his case as the Pac-12's top player through 11 games, averaging 19.1 points, 7.7 rebounds and 2.6 assists per night in conference play.
- The Cardinal opened conference action with a 78-75 win over Arizona, which snapped a streak of 20 straight defeats in the series. Stanford finished its Wildcat sweep last Thursday in Tucson, 73-64.
- Through 17 games, Stanford ranks 21st nationally in defensive efficiency (per KenPom, as of Feb. 3) while limiting opponents to 40.5 percent shooting from the field this season. Stanford ranked seventh nationally in defensive efficiency a year ago, while boasting the nation's 16th-ranked scoring defense.
- Michael O'Connell became the second Stanford player this season to earn Pac-12 Freshman of the Week honors on Feb. 1. He averaged 13.0 points, 3.5 rebounds and 3.5 assists per game against Arizona and Arizona State, with a 7 to 1 assist to turnover ratio.
- Stanford was the final power conference program to play at its home facility this season. Prior to Tuesday's clash with USC, the Cardinal's only "home" games had been played in Santa Cruz. The Cardinal is also one of two power conference teams to boast multiple road wins in non-conference play, joining Oklahoma State.

#### **BASKETBALL'S BIG GAME**

Stanford and Cal have played a competitive series in the Jerod Haase era, with both teams winning five contests. Cal leads the all-time series, which dates back to 1913-14, but Stanford has a 28-17 advantage since the turn of the Millennium. Stanford beat Cal at home last year to open Pac-12 play.

		P	OSSIBLE	START	ERS			
No.	Player	Pos.	Ht.	Wt.	Yr.	PPG	RPG	APG
5	Michael O'Connell	G	6-2	185	Fr.	6.3	2.7	2.5
11	Jaiden Delaire	F	6-9	210	Jr.	13.3	4.5	0.9
13	Oscar da Silva	F	6-9	230	Sr.	18.9	7.1	2.5
14	Spencer Jones	F	6-7	225	So.	7.5	4.0	0.9
32	Lukas Kisunas	F	6-10	260	Jr.	1.9	2.6	0.6
			OFF TH	E BENC	Н			
0	Neal Begovich	F	6-9	225	R-Fr.	3.0	1.0	0.0
1	Daejon Davis	G	6-3	190	Sr.	13.1	4.1	3.0
2	Bryce Wills	G	6-6	205	Jr.	9.3	4.3	2.6
3	Ziaire Williams	F	6-8	185	Fr.	12.5	5.7	2.8
10	Max Murrell	F	6-9	210	Fr.	2.4	0.8	0.0
12	Keenan Fitzmorris	С	7-0	230	R-So.	0.0	0.3	0.0
20	Noah Taitz	G	6-3	185	Fr.	3.4	1.3	0.4
21	Daniel Begovich	G	6-5	205	Sr.	0.0	0.3	0.0
22	James Keefe	F	6-9	225	So.	1.6	2.2	0.3
23	Brandon Angel	F	6-8	215	Fr.	1.6	1.2	0.3
24	Sam Beskind	G	6-4	190	R-So.	0.3	0.1	0.0
						*Sta	rters based or	n last game

#### ANNE AND TONY JOSEPH DIRECTOR OF MEN'S BASKETBALL JEROD HAASE

In four seasons as Stanford's Anne and Tony Joseph Director of Men's Basketball, Jerod Haase has instilled an invested, tough and selfless attitude into the program.



Since arriving on The Farm, the Cardinal has won 68 games, recorded its best conference finish and most league wins in a decade and earned a postseason berth for the first time in three years.

Stanford finished 20-12 overall in 2019-20, and remained solidly in contention for an NCAA Tournament berth throughout a season shortened by the COVID-19 global pandemic. Boasting the nation's No. 16-ranked scoring defense (KenPom No. 7), the Cardinal also shot its highest field goal percentage (.469) since 2003-04.

Fueled by back-to-back top-25 recruiting classes, Haase's 2018-19 squad featured freshmen and sophomores accounting for 80 percent of the scoring and rebounding. With one of the youngest rosters in the nation, Stanford won 15 games facing one of the toughest road schedules in Division I.

In 2017-18, Haase guided Stanford to a third-place finish in the Pac-12 with 11 conference wins, the program's highest finish and most league victories in 10 seasons. Competing without two starters for half the season, Stanford won 19 games overall and earned a postseason berth for the first time in three years with a second-round appearance in the NIT.

Several players have flourished under Haase's tutelage. KZ Okpala became Stanford's latest NBA Draft pick in 2019. Along with Okpala's first team all-conference selection and Josh Sharma's All-Pac-12 nod, Reid Travis was a two-time First Team All-Pac-12 selection in 2018 and a two-time NABC All-District pick. Dorian Pickens was named an all-conference player for his performance on the court and the Pac-12 Scholar-Athlete of the Year for his efforts in the classroom in 2018.

During Haase's first season in 2016-17, Stanford posted 14 wins against a challenging schedule and finished among the nation's top-10 percent in the classroom. Haase was appointed Stanford's 18th head coach in school history on March 25, 2016.

At UAB, Haase led the Blazers to the 2016 regularseason Conference USA championship and the program's 15th all-time NCAA Tournament berth in 2015. Haase was 80-53 overall in four seasons while improving the Blazers' win total every year.

Prior to UAB, Haase played for Roy Williams at Kansas and spent 13 years on Williams' staff with the Jayhawks and Tar Heels. Haase is a 1997 graduate of Kansas with a degree in business administration.

YEAR	SCHOOL	OVERALL	. POSTSEASON
2012-13	UAB	16-17	-
2013-14	UAB	18-13	-
2014-15	UAB	20-16	NCAA Third Round
2015-16	UAB	26-7	NIT First Round
2016-17	Stanford	14-17	-
2017-18	Stanford	19-16	NIT Second Round
2018-19	Stanford	15-16	-
2019-20	Stanford	20-12	Postseason Canceled
2020-21	Stanford	10-7	
	OVR at Stanford at UAB	158-121 78-68 80-53	3 appearances 1 appearance 2 appearances

#### THE NET RESULT

Stanford debuted at No. 55 in the first edition of the NCAA's NET rankings released on Jan. 4, and currently stands at No. 58 as of Feb. 1. Stanford is the sixth-highest rated team in the Pac-12, following Colorado (21), USC (23), UCLA (36), Arizona (43), and Oregon (49).

- vs. Quad 1: 2-4 (wins over Alabama and Arizona (A))
- vs. Quad 2: 2-3 (wins over UCLA and Arizona (H))
- vs. Quad 3: 3-0 (wins over Washington State, CSU Bakersfield, Oregon State)
- vs. Quad 4: 3-0 (wins over Washington, CSUN and NC A&T)

#### AT THE BUZZER

Taking down #24/20 UCLA, 73-72 (ot), on Jan. 23, Stanford earned its first win at the buzzer since Jan. 7, 2018, when Daejon Davis scored from beyond midcourt against USC. Underneath the basket with 0.8 seconds to go, Oscar da Silva scored the final two of his 26 points when he scored on a layup as time expired.

#### **EXTENDED ROAD TRIP**

Stanford played its first 16 games away from Maples Pavilion & Stanford's campus to start the season, doing so for the first time in program history. Stanford's previous road trip lasted 24 days, as the team has temporarily relocated out of Santa Clara County, and the second trip stood at 35 days, with the team staying on the road for 59 of 64 days, from Nov. 27 to Jan. 30.

#### THE OSCAR GOES TO...

Oscar da Silva, the Pac-12's leading scorer, is the only Pac-12 player this season to have two 30-point outings (32 at CSUN, Dec. 15 & 31 at Oregon State, Jan. 4) and he co-leads the league with seven 20-point outings. da Silva has finished in double figures in every game this season. He is the first Stanford player with multiple 30-point outings in the same season since Chasson Randle had four in 2014-15, and he joins Landry Fields (3, 2009-10), Brook Lopez (4, 2007-08) and Anthony Goods (2, 2006-07) in having multiple 30-point games since 2006.

He is one of four players in the country averaging at least 18 points while shooting over 58 percent from the floor, joining Iowa's Luka Garza, Gonzaga's Drew Timme and Vermont's Ryan Davis, and he joins Timme as the only two in that group dishing multiple assists per game.

da Silva ranks in the top five in the conference in scoring, rebounding and field goal percentage, and he leads the league in scoring, field goals made and free throws made.

#### **PAC-12 WEEKLY HONORS**

Michael O'Connell became the third Stanford player honored with a Pac-12 weekly award on Feb. 1, earning Freshman of the Week after his strong performances at Arizona and Arizona State. He averaged 13.0 points, 3.5 rebounds and 3.5 assists per game against Arizona and Arizona State, with a 7 to 1 assist to turnover ratio. He joins Oscar da Silva (Player of the Week, twice) and Ziaire Williams (Rookie of the Week, once) with Pac-12 accolades this season.

O'Connell has been one of the top freshman guards in the conference this season, improving his Pac-12 average to 8.3 points per game. Only Josh Christopher (ASU) and Bennedict Mathurin (ARI) average more per game in league play among first year guards, while O'Connell ranks ninth among all freshmen.

						2020-21 RO	OSTER	
No.	. Player	Pos.	Ht.	Wt.	Yr.	Major	Hometown (High School)	)
0	Neal Begovich	F	6-9	225	R-Fr.	Undeclared	San Francisco, Calif. (St. Ignatius College Prep)	)
1	Daejon Davis	G	6-3	190	Sr.	Communicati	ion Seattle, Wash. (Garfield)	)
2	Bryce Wills	G	6-6	205	Jr.	Sociology	White Plains, N.Y. (Iona Preparatory School)	)
3	Ziaire Williams	F	6-8	185	Fr.	Undeclared	Lancaster, Calif. (Sierra Canyon)	)
5	Michael O'Conne	ll G	6-2	185	Fr.	Undeclared	Mineola, N.Y. (Blair Academy (N.J.))	)
10	Max Murrell	F	6-9	210	Fr.	Undeclared	Omaha, Neb. (Millard North)	)
11	Jaiden Delaire	F	6-9	210	Jr.	Communicati	ion North Granby, Conn. (Granby Memorial)	)
12	Keenan Fitzmorri	s F	7-0	230	R-So.	Psychology	Overland Park, Kan. (New Hampton School (N.H.))	)
13	Oscar da Silva	F	6-9	230	Sr.	Biology	Munich, Germany (Ludwig Gymnasium)	)
14	Spencer Jones	F	6-7	225	So.	Undeclared	Roeland Park, Kan. (Bishop Miege)	)
20	Noah Taitz	G	6-3	185	Fr.	Undeclared	Las Vegas, Nev. (Bishop Gorman)	)
21	Daniel Begovich	G	6-5	205	Sr.	Economics	San Francisco, Calif. (St. Ignatius College Prep)	,
22	James Keefe	F	6-9	225	So.	Undeclared	Los Angeles, Calif. (Loyola)	)
23	Brandon Angel	F	6-8	215	Fr.	Undeclared	San Diego, Calif. (Torrey Pines)	)
24	Sam Beskind	G	6-4	190	R-So.	Management S	Sci. and Engineering Tucson, Ariz. (Catalina Foothills)	)
32	Lukas Kisunas	F	6-10	260	Jr.	Psychology	Vilnius, Lithuania (Brewster Academy (N.H.))	)
					PF	RONUNCIATIO	ON GUIDE	
-	ROD HAASE IRE Williams		Jare	ed   rh	ymes w		DAEJON Davis DAY-jhon Max MURRELL Mearl (rhymes with pearl)	

Tates

BEG-oh-vitch

Lukas KISUNAS

kah-SOON-us

Noah TAITZ

Daniel & Neal BEGOVICH

#### FRESH PRINCE OF DELAIRE

Jaiden Delaire has made the most of his opportunity in Pac-12 play, averaging 15.2 points and 4.9 rebounds per game, including six outings with at least 19 points. Delaire, who has tallied three straight games with 20 or more points, has improved to 13.3 points per game on the season. He ranks eighth in the Pac-12 in scoring in conference play.

#### **TRIPLE DOUBLE**

Ziaire Williams led a high octane offensive effort against Washington with the second triple-double in program history, and the first using assists as one of the categories. He finished with 12 points, 12 rebounds and 10 assists, becoming the fifth freshman in Pac-12 history to tally a triple-double. The first Stanford triple-double came on Jan. 25, 2007, when Brook Lopez had 18 points, 11 rebounds and 12 blocks vs. USC. Williams' triple-double is the first in any conference matchup since Lopez's effort in 2007, and he earned the Naismith Trophy Player of the Week Award for the performance.

#### O'CONNELL EMERGES

Pressed into action following injuries in the backcourt, freshman guard Michael O'Connell has been a steady floor general over the past nine games, averaging 9.2 points, 4.0 rebounds and 3.8 assists while posting a 3.8:1 assist-to-turnover ratio. He went 99 minutes without a turnover against Oregon State, Washington and Washington State, and had a streak of 109 minutes without end against Arizona State.

#### ATTACK FOR MY TEAMMATE

Stanford is 9-1 this season when multiple players tally at least three assists - a mark that has held true in all but one of its wins. Stanford has recorded at least 15 assists in four of its six Pac-12 wins, including a season-high 20 as a team against Washington on Jan. 7.

## **HERE COMES JONES**

Spencer Jones has returned to form since departing Asheville, North Carolina, shooting 39.3 percent from 3-point range while averaging 8.5 points per game. He ranks 16th in the Pac-12 in conference play with a 39.5 percent clip from 3-point range, and he tied a career-high on Jan. 7 with 18 points against Washington. He has finished in double figures four times in conference play.

#### **HISTORY AT AN HBCU**

Stanford's matchup on Sunday, Dec. 6 marked the first time in program history that Stanford traveled to a historically black college or university (HBCU), earning a win at North Carolina A&T, 78-46. It was also the first time in North Carolina A&T history that it hosted a power five opponent. The Cardinal moved to 12-0 all-time against HBCUs, which is spread across nine opponents. Stanford has faced an HBCU in back-to-back seasons, while men's basketball was the first Stanford team to travel to an HBCU since women's volleyball played at Howard in 2018, and the first men's basketball program in the Pac-12 to do so since Oregon State went to Howard in 2010.

#### **NBA UPDATE**

Brook Lopez - 10.7 pts, 5.0 reb, 1.5 blk per game. Six of last eight games in double figures for 12-8 Bucks. Robin Lopez - 7.1 pts, 4.0 reb per game. Five of last eight games in double figures for the Wizards. KZ Okpala - 2.8 pts, 1.7 reb per game. First NBA start Jan. 16 vs. Detroit, five starts this year for the Heat. Dwight Powell - 4.9 pts, 3.5 reb, 1.1 stl per game. Had season-high 11 points on Christmas vs. LA Lakers. Tyrell Terry - 1.0 pts, 0.5 ast per game. Played career-high 15 min on Jan. 17 vs. Chicago, had four points.

#### SIGNING DAY

The Cardinal has continued its strong recruiting, adding a pair of top-35 RSCI prospects in the class of 2025. Harrison Ingram gives Stanford a five-star recruit for the second-consecutive season, joining the Cardinal as the consensus No. 12 recruit, though he is ranked as high as ninth in the country by Rivals, and the top-ranked signee from the state of Texas. A crafty point guard and gifted passer with a supreme feel for the game, Isael Silva is a four-star recruit and the consensus No. 31 signing in the country, though is ranked as high as No. 26 by Rivals. Stanford is one of seven programs nationally to have signed two top-35 prospects, joining Duke, Kentucky, Oregon, Florida State, Michigan and Baylor.

## **FLOOR BURNS**

During his playing career at Kansas, Jerod Haase was known for his energy and passion on the court. Whether it be diving for loose balls or taking charges, Haase's trademark hustle was always on display. During his time with the Jayhawks, the "floor burns" statistic was created in his honor and is still tracked by the program. Haase totaled 167 floor burns during the 1996-97 season. Stanford's individual 2020-21 totals (174 combined) are as follows:

Oscar da Silva	49	James Keefe	9
Spencer Jones	28	Michael O'Connell	4
Bryce Wills	18	Brandon Angel	4
Jaiden Delaire		Max Murrell	3
Lukas Kisunas	14	Noah Taitz	2
Daejon Davis	13	Sam Beskind	1
Ziaire Williams	13	Keenan Fitzmorris	1

#### 2020-21 PAC-12 STANDINGS

	CON	IFER	ENCE	01	/ERA	LL
TEAM	W	L	PCT.	W	L	PCT
1UCLA	9	1	900	13	3	813
2USC	8	2	800	14	3	824
3Oregon	4	2	667	9	3	750
4Arizona	7	4	636	13	4	765
Colorado	7	4	636	13	5	722
6 Stanford	6	5 .	545	10	7 .	. 588
7Oregon St	4	5	444	8	7	533
8Utah	4	6	400	7	7	500
9Arizona St	3	5	375	6	8	429
10Washington St	3	7	300	10	7	588
11Washington	2	8	200	3	12.	200
12California	2	10	167	7	12.	368
*Through Feb. 3						

## **INSIDE THE SERIES - CAL**

Series History	
Streak	
Last 5 Meetings	2-3
Last 10 Meetings	5-5
Under Jerod Haase	5-5
Biggest Win	51 (101-50), 1990-00
Biggest Loss	40 (48-88), 1946-47
Most Points Scored	101 (1999-00)
Most Points Allowed	101 (1976-77)

## **STANFORD QUICK FACTS**

Home Arena Maples Pavilion
Opened
•
Capacity
Conference Record at Maples278-171 (.621)
Anne and Tony Joseph Director of
Men's Basketball
Alma Mater
Record at Stanford
Overall
James C. Gaither Associate Head Coach of
Men's Basketball Jeff Wulbrun (5th year)
Associate Head CoachAdam Cohen (5th year)
Assistant CoachJesse Pruitt (5th year)
<b>Assistant to the Head Coach</b> . Tom Orlich (5th year)
<b>Director of Operations</b> David Berkun (5th year)
<b>Player Development</b> Camryn Crocker (2nd year)
Athletic TrainerDominic Vincentini (5th year)
<b>Sports Performance</b> Mike Chatman (2nd year)
Program Assistant Jack Frost (2nd year)
<b>Asst. Dir. of Operations</b> Caleb Feist (2nd year)
Captains Oscar da Silva, Daejon Davis, Bryce Wills
<b>First Season</b> 1913-14 (105th season)
<b>All-Time Record</b>
<b>NCAA Championships</b> 1 (1942)
<b>NCAA Final Four</b>
NCAA Appearances 17 (1942, '89, '92, '95, '96, '97,
'98, '99, '00, '01, '02, '03, '04, '05, '07, '08, '14)
NIT Championships 3 (1991, 12, '15)
NIT Appearances . 9 (1988, '90, '91, '94, '06, '12, '13,
'15, '18)
Conference Championships7 (1920 (PCC),
'21(PCC), '63 (co-AAWU), 1999, '00, '01, '04)
<b>Pac-12 Championships</b> 4 (1999, '00, '01, '04)

# STANFORD IN 2020-21 WHEN...

Overall10-7
Pac-12
Non-Conference
Home Games5-1
At Maples Pavilion0-1
In Santa Cruz5-0
On The Road4-4
On Neutral Courts1-2
vs. AP Ranked Opponents 1-2
vs. Coaches Ranked Opponents2-2
vs. coaches Ranked Opponents2-2
When Leading At Halftime
When Leading At Halftime
When Trailing At Halftime0-4
When Tied At Halftime2-0
In Overtime 0-0
When Scoring Less Than 60 Points0-1
When Scoring 60-69 Points1-5
When Scoring 70-79 Points5-1
When Scoring 80+ Points4-0
When Scotling 80 Folints4-0
When Opponent Scores Less Than 40 Points0-0
When Opponent Scores 40-49 Points1-0
When Opponent Scores 50-59 Points1-0
When Opponent Scores 60-69 Points3-1
When Opponent Scores 70+ Points5-6
When Shooting 50% or Better5-1
When Shooting Under 50%5-6
When Shooting 35% or Better From 34-2
When Shooting Under 35% From 36-5
When Shooting 75% or Better From FT Line5-4
When Shooting Under 75% From FT Line5-3
When Outrebounding Opponent8-1
When Outrebounding Opponent8-1 When Being Outrebounded2-6
When Outrebounding Opponent
When Being Outrebounded2-6
When Being Outrebounded2-6 When Rebounds are Even0-0
When Being Outrebounded
When Being Outrebounded2-6 When Rebounds are Even0-0
When Being Outrebounded
When Being Outrebounded       2-6         When Rebounds are Even       0-0         When Committing Less Than 15 Turnovers       6-3         When Committing 15 or More Turnovers       4-4         In Games Decided By 1-3 Points       2-0         In Games Decided By 4-9 Points       1-3         In Games Decided By 10-19 Points       6-4         In Games Decided By 20 Or More Points       1-0         In Morning Games       0-0         In Afternoon Games       6-4         In Night Games       4-3
When Being Outrebounded       2-6         When Rebounds are Even       0-0         When Committing Less Than 15 Turnovers       6-3         When Committing 15 or More Turnovers       4-4         In Games Decided By 1-3 Points       2-0         In Games Decided By 4-9 Points       1-3         In Games Decided By 10-19 Points       6-4         In Games Decided By 20 Or More Points       1-0         In Morning Games       0-0         In Afternoon Games       6-4         In Night Games       4-3
When Being Outrebounded       2-6         When Rebounds are Even       0-0         When Committing Less Than 15 Turnovers       6-3         When Committing 15 or More Turnovers       4-4         In Games Decided By 1-3 Points       2-0         In Games Decided By 4-9 Points       1-3         In Games Decided By 10-19 Points       6-4         In Games Decided By 20 Or More Points       1-0         In Morning Games       0-0         In Afternoon Games       6-4         In Night Games       4-3         Weekday Games (Monday-Thursday)       6-4
When Being Outrebounded       2-6         When Rebounds are Even       0-0         When Committing Less Than 15 Turnovers       6-3         When Committing 15 or More Turnovers       4-4         In Games Decided By 1-3 Points       2-0         In Games Decided By 4-9 Points       1-3         In Games Decided By 10-19 Points       6-4         In Games Decided By 20 Or More Points       1-0         In Morning Games       0-0         In Night Games       4-3         Weekday Games (Monday-Thursday)       6-4         Friday Games       0-0
When Being Outrebounded       2-6         When Rebounds are Even       0-0         When Committing Less Than 15 Turnovers       6-3         When Committing 15 or More Turnovers       4-4         In Games Decided By 1-3 Points       2-0         In Games Decided By 4-9 Points       1-3         In Games Decided By 10-19 Points       6-4         In Games Decided By 20 Or More Points       1-0         In Morning Games       0-0         In Night Games       4-3         Weekday Games (Monday-Thursday)       6-4         Friday Games       0-0         Saturday Games       3-3
When Being Outrebounded       2-6         When Rebounds are Even       0-0         When Committing Less Than 15 Turnovers       6-3         When Committing 15 or More Turnovers       4-4         In Games Decided By 1-3 Points       2-0         In Games Decided By 4-9 Points       1-3         In Games Decided By 10-19 Points       6-4         In Games Decided By 20 Or More Points       1-0         In Morning Games       0-0         In Night Games       4-3         Weekday Games (Monday-Thursday)       6-4         Friday Games       0-0
When Being Outrebounded       2-6         When Rebounds are Even       0-0         When Committing Less Than 15 Turnovers       6-3         When Committing 15 or More Turnovers       4-4         In Games Decided By 1-3 Points       2-0         In Games Decided By 4-9 Points       1-3         In Games Decided By 10-19 Points       6-4         In Games Decided By 20 Or More Points       1-0         In Morning Games       0-0         In Night Games       4-3         Weekday Games (Monday-Thursday)       6-4         Friday Games       0-0         Saturday Games       3-3         Sunday Games       1-0
When Being Outrebounded       2-6         When Rebounds are Even       0-0         When Committing Less Than 15 Turnovers       6-3         When Committing 15 or More Turnovers       4-4         In Games Decided By 1-3 Points       2-0         In Games Decided By 4-9 Points       1-3         In Games Decided By 10-19 Points       6-4         In Games Decided By 20 Or More Points       1-0         In Morning Games       0-0         In Afternoon Games       6-4         In Night Games       4-3         Weekday Games (Monday-Thursday)       6-4         Friday Games       0-0         Saturday Games       3-3         Sunday Games       1-0         November       1-0
When Being Outrebounded       2-6         When Rebounds are Even       0-0         When Committing Less Than 15 Turnovers       6-3         When Committing 15 or More Turnovers       4-4         In Games Decided By 1-3 Points       2-0         In Games Decided By 4-9 Points       1-3         In Games Decided By 10-19 Points       6-4         In Morning Games       0-0         In Afternoon Games       6-4         In Night Games       4-3         Weekday Games (Monday-Thursday)       6-4         Friday Games       3-3         Sunday Games       1-0         November       1-0         December       4-2
When Being Outrebounded       2-6         When Rebounds are Even       0-0         When Committing Less Than 15 Turnovers       6-3         When Committing 15 or More Turnovers       4-4         In Games Decided By 1-3 Points       2-0         In Games Decided By 4-9 Points       1-3         In Games Decided By 10-19 Points       6-4         In Games Decided By 20 Or More Points       1-0         In Morning Games       0-0         In Afternoon Games       6-4         In Night Games       4-3         Weekday Games (Monday-Thursday)       6-4         Friday Games       0-0         Saturday Games       3-3         Sunday Games       1-0         November       1-0         December       4-2         January       5-4
When Being Outrebounded       2-6         When Rebounds are Even       0-0         When Committing Less Than 15 Turnovers       6-3         When Committing 15 or More Turnovers       4-4         In Games Decided By 1-3 Points       2-0         In Games Decided By 4-9 Points       1-3         In Games Decided By 10-19 Points       6-4         In Games Decided By 20 Or More Points       1-0         In Morning Games       0-0         In Night Games       6-4         In Night Games       4-3         Weekday Games (Monday-Thursday)       6-4         Friday Games       0-0         Saturday Games       3-3         Sunday Games       1-0         November       1-0         December       4-2         January       5-4         February       0-1
When Being Outrebounded       2-6         When Rebounds are Even       0-0         When Committing Less Than 15 Turnovers       6-3         When Committing 15 or More Turnovers       4-4         In Games Decided By 1-3 Points       2-0         In Games Decided By 4-9 Points       1-3         In Games Decided By 10-19 Points       6-4         In Games Decided By 20 Or More Points       1-0         In Morning Games       0-0         In Afternoon Games       6-4         In Night Games       4-3         Weekday Games (Monday-Thursday)       6-4         Friday Games       0-0         Saturday Games       3-3         Sunday Games       1-0         November       1-0         December       4-2         January       5-4
When Being Outrebounded       2-6         When Rebounds are Even       0-0         When Committing Less Than 15 Turnovers       6-3         When Committing 15 or More Turnovers       4-4         In Games Decided By 1-3 Points       2-0         In Games Decided By 4-9 Points       1-3         In Games Decided By 10-19 Points       6-4         In Games Decided By 20 Or More Points       1-0         In Morning Games       0-0         In Night Games       6-4         In Night Games       4-3         Weekday Games (Monday-Thursday)       6-4         Friday Games       0-0         Saturday Games       3-3         Sunday Games       1-0         November       1-0         December       4-2         January       5-4         February       0-1
When Being Outrebounded       2-6         When Rebounds are Even       0-0         When Committing Less Than 15 Turnovers       6-3         When Committing 15 or More Turnovers       4-4         In Games Decided By 1-3 Points       2-0         In Games Decided By 4-9 Points       1-3         In Games Decided By 10-19 Points       6-4         In Games Decided By 20 Or More Points       1-0         In Morning Games       0-0         In Afternoon Games       6-4         In Night Games       4-3         Weekday Games (Monday-Thursday)       6-4         Friday Games       0-0         Saturday Games       1-0         November       1-0         November       1-0         January       5-4         February       0-1         March       0-0         When Wearing White       2-2
When Being Outrebounded       2-6         When Rebounds are Even       0-0         When Committing Less Than 15 Turnovers       6-3         When Committing 15 or More Turnovers       4-4         In Games Decided By 1-3 Points       2-0         In Games Decided By 4-9 Points       1-3         In Games Decided By 10-19 Points       6-4         In Morning Games       0-0         In Afternoon Games       6-4         In Night Games       4-3         Weekday Games (Monday-Thursday)       6-4         Friday Games       3-3         Sunday Games       1-0         November       1-0         December       4-2         January       5-4         February       0-1         March       0-0         When Wearing White       2-2         When Wearing Cardinal       2-3
When Being Outrebounded       2-6         When Rebounds are Even       0-0         When Committing Less Than 15 Turnovers       6-3         When Committing 15 or More Turnovers       4-4         In Games Decided By 1-3 Points       2-0         In Games Decided By 4-9 Points       1-3         In Games Decided By 10-19 Points       6-4         In Morning Games       0-0         In Afternoon Games       6-4         In Night Games       4-3         Weekday Games (Monday-Thursday)       6-4         Friday Games       3-3         Sunday Games       1-0         November       1-0         December       4-2         January       5-4         February       0-1         March       0-0         When Wearing White       2-2         When Wearing Cardinal       2-3
When Being Outrebounded       2-6         When Rebounds are Even       0-0         When Committing Less Than 15 Turnovers       6-3         When Committing 15 or More Turnovers       4-4         In Games Decided By 1-3 Points       2-0         In Games Decided By 4-9 Points       1-3         In Games Decided By 10-19 Points       6-4         In Morning Games       0-0         In Afternoon Games       6-4         In Night Games       4-3         Weekday Games (Monday-Thursday)       6-4         Friday Games       3-3         Sunday Games       1-0         November       1-0         December       4-2         January       5-4         February       0-1         March       0-0         When Wearing White       2-2         When Wearing Black       3-1
When Being Outrebounded       2-6         When Rebounds are Even       0-0         When Committing Less Than 15 Turnovers       6-3         When Committing 15 or More Turnovers       4-4         In Games Decided By 1-3 Points       2-0         In Games Decided By 4-9 Points       1-3         In Games Decided By 10-19 Points       6-4         In Morning Games       0-0         In Afternoon Games       6-4         In Night Games       4-3         Weekday Games (Monday-Thursday)       6-4         Friday Games       3-3         Sunday Games       1-0         November       1-0         December       4-2         January       5-4         February       0-1         March       0-0         When Wearing White       2-2         When Wearing Cardinal       2-3

BY THE NUM	IRERS	
DOUBLE-DOUBLES	2020-21	
Oscar da Silva Daejon Davis	5	12 3
,		-
TRIPLE-DOUBLES	2020-21	CAREER
Ziaire Williams	1	1
20+ POINT GAMES	2020-21	CAREER
Oscar da Silva	7	18
Jaiden Delaire	4	5
Michael O'Connell Daejon Davis	1	1 5
Bryce Wills	-	1
<b>DOUBLE-DIGIT POINTS</b> Oscar da Silva	<b>2020-21</b> 16	CAREER 60
Ziaire Williams	10	10
Jaiden Delaire	8	15
Daejon Davis	5	54
Bryce Wills	5	26 17
Spencer Jones Michel O'Connell	5 5	17 5
Noah Taitz	2	2
TOUR TURE	-	_
<b>DOUBLE-DIGIT REBOUNDS</b> Oscar da Silva	2020-21	CAREER 17
Ziaire Williams	5 2	2
James Keefe	1	1
Daejon Davis	-	2
Lukas Kisunas	-	1
DOUBLE-DIGIT ASSISTS	2020-21	CAREER
Ziaire Williams	1	1
Daejon Davis	-	2
LED TEAM IN SCORING	2020-21	CAREER
(includes ties)		
Oscar da Silva	7	24
Jaiden Delaire Daejon Davis	4 3	7 16
Ziaire Williams	2	2
Bryce Wills	1	5
Spencer Jones	1	2
LED TEAM IN REBOUNDING	2020-21	CAREER
(includes ties)	2020-21	CARLLR
Oscar da Silva	6	35
Ziaire Williams	4	4
Spencer Jones Bryce Wills	3 2	6 10
Lukas Kisunas	2	6
James Keefe	2	2
Daejon Davis	1	7
Jaiden Delaire	1	2
Michael O'Connell	1	1
LED IN ASSISTS	2020-21	CAREER
(includes ties)	-	10
Oscar da Silva Michael O'Connell	5 5	13 5
Daejon Davis	4	66
Bryce Wills	3	14
Ziaire Williams	3	3
Spencer Jones	2	3
Noah Taitz Jaiden Delaire	1	1 1
JUINCHI DCIUII C	-	1

# 2020-21 STANFORD TEAM HIGHS

Points	91, vs. Washington (1-7-21)
FG made	34, vs. Washington (1-7-21)
FG att.	78, at North Carolina A&T (12-6-20)
FG%	60.0, at CSUN (12-15-20)
3-pt. FG made	9, at Utah (1-14-21)
3-pt. FG att.	28, at North Carolina A&T (12-6-20)
FT made	31, at Arizona State (1-30-21)
FT att.	34, twice
Rebounds	58, at North Carolina A&T (12-6-20)
Assists	20, vs. Washington (1-7-21)
Steals	14, vs. North Carolina (12-1-20)
Blocks	7, vs. North Carolina (12-1-20)
Fewest Turnovers	11, twice
Fewest Fouls	12, vs. UCLA (1-23-21)
First Half pts.	41, twice
Second Half pts.	53, vs. Washington (1-7-21)

# 2020-21 STANFORD TEAM LOWS

Points	56, at Oregon (1-2-21)
FG made	17, at Utah (1-14-21)
FG att.	44, vs. CSU Bakersfield (12-21-20)
FG%	35.4, at Utah (1-14-21)
3-pt. FG made	2, twice
3-pt. FG att.	12, vs. CSU Bakersfield (12-21-20)
FT made	5, vs. USC (2-2-21)
FT att.	7, at North Carolina A&T (12-6-20)
Rebounds	23, vs. North Carolina (12-2-20)
Assists	6, vs. Indiana (12-2-20)
Steals	3, at Oregon State (1-4-21)
Blocks	1, vs. USC (2-2-21)
Most Turnovers	22, twice
Most Fouls	27, at Utah (1-14-21)
First Half pts.	25, at Utah (1-14-21)
Second Half pts.	24, at Oregon (1-2-21)

# 2020-21 OPPONENT TEAM HIGHS

Points	79, three times
FG made	29, at Arizona State (1-30-21)
FG att.	70, vs. Washington (1-7-21)
FG%	52.9, vs. Indiana (12-2-20)
3-pt. FG made	13, at Oregon (1-2-21)
3-pt. FG att.	34, at Oregon State (1-4-21)
FT made	25, at Utah (1-14-21)
FT att.	30, at Utah (1-14-21)
Rebounds	43, vs. North Carolina (12-1-20)
Assists	20, vs. Indiana (12-2-20)
Steals	12, twice
Blocks	8, vs. Indiana (12-2-20)
<b>Fewest Turnovers</b>	7, at Oregon State (1-4-21)
Fewest Fouls	11, at North Carolina A&T (12-6-20)
First Half pts.	42, at Arizona State (1-30-21)
Second Half pts.	54, vs. Washington (1-7-21)

# **2020-21 OPPONENT TEAM LOWS**

Points	46, at North Carolina A&T (12-6-20)
FG made	16, vs. CSU Bakersfield (12-21-20)
FG att.	51, at Utah (1-14-21)
FG%	27.1, vs. CSU Bakersfield (12-21-20)
3-pt. FG made	4, three times
3-pt. FG att.	12, vs. North Carolina (12-1-20)
FT made	4, twice
FT att.	7, at Oregon (1-2-21)
Rebounds	24, at Arizona State (1-30-21)
Assists	8, twice
Steals	2, vs. Indiana (12-2-20)
Blocks	0, at CSUN (12-15-20)
Most Turnovers	24, vs. North Carolina (12-1-20)
Most Fouls	35, vs. CSU Bakersfield (12-21-20)
First Half pts.	21, vs. Washington (1-7-21)
Second Half pts.	23. at North Carolina A&T (12-6-20)

## THE LAST TIME - TEAM

Scored 100 points

 Stanford
 104, vs. UCLA (2-16-19)

 Opponent
 108, Florida (11-23-17)

Scored less than 50 points

Stanford 46, at Oregon (2-10-19)
Opponent 46, at North Carolina A&T (12-6-20)

Scored less than 40 points

Stanford 39, at Washington State (2-25-06) Opponent 38, vs. Carroll College (12-27-15)

Overtime game

 Stanford win
 vs. UCLA (73-72 on 1-23-21)

 Stanford loss
 at Utah (64-56 on 2-6-20)

**Double Overtime game** 

Stanford win vs. UCLA (107-99 in 2OT on 1-4-18)
Stanford loss at UCLA (86-61 in 2OT on 1-8-15)

40-point win

Stanford Stanford 98, Washington State 50 (2-28-19)
Opponent Oregon State 81, Stanford 38 (1-11-82)

50-point win

Stanford Stanford 111, Harvard 56 (11-9-07)
Opponent never

60 points in a half

 Stanford
 63 (1st half), vs. Harvard (11-9-07)

 Opponent
 60 (2nd half), at USC (1-26-02)

Between 16-20 points in a half

Stanford 20 (1st half), vs. California (3-11-20) Opponent 18 (1st half), vs. Washington State (1-11-20)

15 points or less in a half

Stanford 13 (1st half), vs. Florida (11-22-18)
Opponent 15 (1st half), Washington State (2-28-19)

50 rebounds by a team

Stanford 58, at North Carolina A&T (12-6-20)
Opponent 51, Portland State (11-28-18)

12 or more three-pointers in a game

 Stanford
 12, at Colorado (2-8-20)

 Opponent
 13, at Oregon (1-2-21)

10 or more steals in a game

Stanford 10, vs. Washington State (1-9-21)
Opponent 12, at Arizona State (1-30-21)

25 turnovers in a game

Stanford 28, vs. Portland State (11-26-17) Opponent 25, vs. Arkansas-Pine Bluff (12-29-14)

Five players scoring in double digits

Stanford 5, vs. Washington (1-7-21) Opponent 5, at Arizona State (1-30-21)

More than five players scoring in double digits

Stanford 6, vs. Green Bay (11-13-15)
Opponent 6, at Colorado (3-2-17)

## THE LAST TIME - INDIVIDUAL

Player recorded a double-double

Stanford Oscar da Silva (18 pts/11 reb), at Arizona State (1-30-21) Opponent Evan Mobley (23 pts/11 reb), vs. USC (2-2-21)

Two players recorded a double-double

Stanford Oscar da Silva (17 pts/10 reb)/Ziaire Williams (12 pts/12 reb/10 ast), vs. Washington (1-7-21) Opponent Branden Carlsen (14 pts/12 rebs), Riley Battin (11 pts/10 rebs), at Utah (2-6-20)

Player recorded a triple-double

Stanford Ziaire Williams (12 pts/12 reb/10 ast), vs. Washington (1-7-21)
Opponent Kyle Weaver (14 pts/13 reb/10 ast), vs. Washington State (1-13-07)

Game decided by buzzer-beater

Stanford win Oscar da Silva, vs. UCLA (1-23-21)
Stanford loss Lamont Jones, vs. Arizona (2-27-10)

30 points

Stanford Oscar da Silva (31), at Oregon State (1-4-21) Opponent Trayce Jackson-Davis (31), vs. Indiana (12-2-20)

40 points

Stanford Casey Jacobsen (41), vs. Oregon (2-7-02) Opponent Damon Stoudamire (45), Arizona (1-14-95)

Two players with 20 or more points

Stanford Jaiden Delaire (22)/Michael O'Connell (20), vs. USC (2-2-21)
Opponent McKinley Wright (21)/D'Shawn Schwartz (20), at Colorado (2-8-20)

Three players with 20 or more points

Stanford Brown (21)/Randle (21)/Nastic (20), vs. Arizona State (1-24-15)
Opponent Moore (25)/Brown (23)/Carmichael (21), vs. Illinois State (3-19-12)

No double digit scorer

Stanford at USC (1-20-11)
Opponent vs. Carroll College (12-27-15)

12 field goals

Stanford Oscar da Silva (12), at North Carolina A&T (12-6-20) Opponent Aaron Holiday (12), UCLA (3-8-18)

7 three-pointers

Stanford Tyrell Terry (7) vs. Utah (2-26-20) Opponent Jermarl Baker Jr. (8), vs. Arizona (12-19-20)

15 free throws

Stanford Reid Travis (19), at Kansas (12-3-16)
Opponent Jared Cunningham (15), vs. Oregon State (3-9-11)

15 rebounds

Stanford Oscar da Silva (15), vs. Oregon (2-1-20)
Opponent Jaden McDaniels (15), Washington (1-9-20)

20 rebounds

Stanford Michael Humphrey (20), at Oklahoma State (3-19-18)
Opponent Andre Roberson (20), at Colorado (1-24-13)

Three players with 10 or more rebounds

Stanford Travis (12)/R. Allen (10)/Pickens (10), vs. Villanova (11-26-15)
Opponent McCoy (12)/Bailey (11)/Johnson (10), vs. UCLA (1-17-98)

10 assists

Stanford Ziaire Williams (10), vs. Washington (1-7-21) Opponent Chris Chiozza (11), Florida (11-23-17)



# **BEGOVICH'S CAREER HIGHS**

 Points
 3, at North Carolina A&T 12/6/20

 FG
 1, at North Carolina A&T 12/6/20

 FGA
 1, at North Carolina A&T 12/6/20

 3FG
 1, at North Carolina A&T 12/6/20

 FT

 FTA

 Rebounds
 1, at North Carolina A&T 12/6/20

 Assists

 Blocks

 Steals

 Minutes
 3, at North Carolina A&T 12/6/20

# **BEGOVICH'S SEASON HIGHS**

Points 3, at North Carolina A&T 12/6/20
FG 1, at North Carolina A&T 12/6/20
FGA 1, at North Carolina A&T 12/6/20
3FG 1, at North Carolina A&T 12/6/20
3FGA
FT
FTA
Rebounds 1, at North Carolina A&T 12/6/20
Assists
Blocks
Steals
Minutes3, at North Carolina A&T 12/6/20

# **#0 NEAL BEGOVICH -**

Redshirt Freshman | Forward | 6-9 | 225 San Francisco, Calif. | St. Ignatius College Prep | Undeclared

# Three things to know...

- 1: Redshirted 2019-20 season
- 2: Two brothers at Stanford, including Daniel, a senior on the men's basketball team
- 3: Can play either forward position, excellent shooter

#### **FAST FIVE**

Favorite class at Stanford: Math 51

Favorite TV show: Power

**Jersey number:** 0 is his third jersey number - Wore 21, which is the same number worn by late father, Dan, who played at California in the late 1970's, and shifted to 23 last season when Daniel joined the team.

**Most people might not know:** Played doubles in tennis with brother in high school and won a state champion-

Worked on during offseason: My body. Trying to get stronger and faster. Also continuing to work on defense.

# **2020-21 GAME-BY-GAME**

Opponent	Date	GS	Min	FG-FGA	Pct	3FG-FGA	Pct	FT-FTA	Pct	O/D/T	Avg	PF	FO	A/T	В	S	Р	Avg
vs. Alabama	11/30/20	DNP																_
vs. North Carolina	12/01/20	DNP																
vs. Indiana	12/02/20	DNP																
at N.C. A&T	12/06/20		3	1-1	1.000	1-1	1.000	0-0	.000	0/1/1	1.0	0	0	0/0	0	0	3	3.0
at CSUN	12/15/20	DNP																
vs. Arizona	12/19/20	DNP																
vs. CSU Bakersfield	12/21/20	DNP																
at Oregon	01/02/21	DNP																
at Oregon State	01/04/21	DNP																
vs. Washington	01/07/21	DNP																
vs. Washington St.	01/09/21	DNP																
at Utah	01/14/21	DNP																
at Colorado	01/16/21	DNP																
vs. UCLA	01/23/21	DNP																
at Arizona	01/28/21	DNP																
at Arizona State	01/30/21	DNP																
vs. USC	02/02/21	DNP																

					3-POINT									REBOUNDING											
YEAR	GP	GS	Min	Avg	FG	FG <i>P</i>	Рст Р	FG	FGA	Рст	FT	FTA	Рст	Off	DEF	Тот	Avg	PF	FO	Ast	TO	BLK	<u>(STL</u>	PTS	Avg
2020-21	1	0	3	3.0	1	1	1.000	1	1	1.000	0	0	.000	0	1	1	1.0	0	0	0	0	0	0	3	3.0
TOTAL	1	•	2	2.0	1	1	1 000	1	4	1 000	•	•	000	•	1	1	1.0	^	•	•	•	•	•	2	2.0



#### **DAVIS' CAREER HIGHS**

Points	
FG 9, at UCLA 1/27/18	
FGA 19, at UCLA, 1/27/18	
3FG3, five times	
3FGA7, twice	
FT	
FTA12, vs. Oregon State 2/1/18	
FTA12, vs. Oregon State 2/1/18 Rebounds10, twice	
, , , , , , , , , , , , , , , , , , , ,	
Rebounds10, twice	
Rebounds	

# **DAVIS' SEASON HIGHS**

Points 19, at Utah 1/14/21
FG6, vs. North Carolina 12/1/20
FGA15, vs. Indiana 12/2/20
3FG 3, at Utah 1/14/21
3FGA 6, vs. Indiana 12/2/20
FT 8, at Utah 1/14/21
FTA 11, at Utah 1/14/21
Rebounds
Assists7, vs. Arizona 12/19/20
Blocks
Steals4 vs. North Carolina 12/1/20
Minutes39, vs. North Carolina 12/1/20

# **#1 DAEJON DAVIS**-

Senior | Captain | Guard | 6-3 | 190 Seattle, Wash. | Garfield | Communication

## Three things to know...

- 1: Elite defender and playmaker consensus top-60 recruit in 2017
- 2: Holds Stanford's freshman record for assists (160), topping the mark set by Brevin Knight in 1993-94
- 3: On track to be a four-year starter would become 11th player in program history to start 100 career games.

 $\textbf{Career Accolades:}\ 2019-20\ \textbf{Preseason}\ \textbf{All-Pac-12}\ \textbf{second team}\ \dots\ 2018\ \textbf{Pac-12}\ \textbf{All-Freshman}\ \textbf{Team}\ \dots\ \textbf{Pac-12}\ \textbf{Player}$  of the Week (Jan. 15, 2018)

**Trending:** Ranks sixth in program history with 412 career assists, 62 shy of moving into the top five ... Fifth in program history in career steals with 144, 13 shy of passing Todd Lichti for fourth ... 55 steals last season is T-7th for most in a single season by a Stanford player ... 49th Stanford player to reach 1,000 career points, currently ranks 46th all-time at Stanford in scoring ... Missed last four games due to injury (knee).

#### **FAST FIVE**

Nicknames: Zoc, Dae, Swaggy D, Jon Jon

Most people might not know: If I could be one animal, I would be a wolf, just to be a part of the pack.


Favorite class at Stanford: Drawing 1

**Significance behind jersey number:** Mentor, Mitch Johnson, wore No. 1 when he played at Stanford (2006-09) **First basketball interest:** Mom surprised him one day with tickets to a Seattle Sonics game against LeBron James and the Cleveland Cavaliers

# **2020-21 GAME-BY-GAME**

Opponent	Date	GS	Min	FG-FGA	Pct	3FG-FGA	Pct	FT-FTA	Pct	O/D/T	Avg	PF	FO	A/T	В	S	Р	Avg
vs. Alabama	11/30/20	*	34	4-9	.444	1-2	.500	4-5	.800	2/2/4	4.0	0	0	4/3	0	1	13	13.0
vs North Carolina	12/01/20	*	39	6-13	.462	1-2	.500	5-5	1.000	0/4/4	4.0	3	0	4/2	0	4	18	15.5
vs Indiana	12/02/20	*	36	5-15	.333	2-6	.333	6-8	.750	1/3/4	4.0	3	0	0/1	0	1	18	16.3
at N.C. A&T	12/06/20	*	25	4-8	.500	1-5	.200	0-0	.000	1/6/7	4.8	1	0	4/2	0	0	9	14.5
at CSUN	12/15/20	DNP																
vs. Arizona	12/19/20	*	27	5-9	.556	0-2	.000	1-2	.500	0/2/2	4.2	1	0	7/3	0	1	11	13.8
vs. CSU Bakersfield	12/21/20	DNP																
at Oregon	01/02/21	DNP																
at Oregon State	01/04/21	DNP																
vs. Washington	01/07/21	DNP																
vs. Washington St.	01/09/21	DNP																
at Utah	01/14/21		25	4-11	.364	3-6	.500	8-11	.727	1/4/5	4.3	5	1	2/2	0	3	19	14.7
at Colorado	01/16/21	*	23	1-5	.200	0-3	.000	2-2	1.000	1/2/3	4.1	2	0	0/3	0	0	4	13.1
vs. UCLA	01/23/21	DNP																
at Arizona	01/28/21	DNP																
at Arizona State	01/30/21	DNP																
vs. USC	02/02/21	DNP																
	vs. Alabama vs North Carolina vs North Carolina vs Indiana at N.C. A&T at CSUN vs. Arizona vs. CSU Bakersfield at Oregon State vs. Washington vs. Washington St. at Utah at Colorado vs. UCLA at Arizona at Arizona	vs. Alabama 11/30/20 vs North Carolina 12/01/20 vs Indiana 12/02/20 at N.C. A&T 12/06/20 at CSUN 12/15/20 vs. Arizona 12/19/20 vs. CSU Bakersfield 12/21/20 at Oregon 01/02/21 at Oregon State 01/04/21 vs. Washington Vs. 01/09/21 at Utah 01/14/21 at Colorado 01/16/21 vs. UCLA 01/23/21 at Arizona 01/28/21 at Arizona State 01/30/21	vs. Alabama 11/30/20 * vs North Carolina 12/01/20 * vs North Carolina 12/01/20 * vs Indiana 12/02/20 * at N.C. A&T 12/06/20 * at CSUN 12/15/20 DNP vs. Arizona 12/19/20 * vs. Arizona 12/19/20 DNP at Oregon 01/02/21 DNP at Oregon State 01/04/21 DNP vs. Washington 01/07/21 DNP vs. Washington St 01/09/21 DNP at Utah 01/14/21 at Colorado 01/16/21 * vs. UCLA 01/23/21 DNP at Arizona 01/28/21 DNP at Arizona 01/28/21 DNP	vs. Alabama 11/30/20 * 34 vs. North Carolina 12/01/20 * 39 vs. Indiana 12/02/20 * 36 at N.C. A&T 12/06/20 * 25 at CSUN 12/15/20 DNP vs. Arizona 12/19/20 * 27 vs. CSU Bakersfield 12/21/20 DNP at Oregon 01/02/21 DNP at Oregon State 01/04/21 DNP vs. Washington 01/07/21 DNP vs. Washington St. 01/09/21 DNP at Utah 01/14/21 25 at Colorado 01/16/21 * 23 vs. UCLA 01/23/21 DNP at Arizona 01/28/21 DNP at Arizona 01/28/21 DNP at Arizona State 01/30/21 DNP	vs. Alabama 11/30/20 * 34 4-9 vs North Carolina 12/01/20 * 39 6-13 vs Indiana 12/02/20 * 36 5-15 at N.C. A&T 12/06/20 * 25 4-8 at CSUN 12/15/20 DNP vs. Arizona 12/19/20 * 27 5-9 vs. CSU Bakersfield 12/21/20 DNP at Oregon 01/02/21 DNP at Oregon State 01/04/21 DNP vs. Washington 01/07/21 DNP vs. Washington St. 01/09/21 DNP at Utah 01/14/21 25 4-11 at Colorado 01/16/21 * 23 1-5 vs. UCLA 01/23/21 DNP at Arizona 01/28/21 DNP at Arizona 01/28/21 DNP at Arizona State 01/30/21 DNP	vs. Alabama 11/30/20 * 34 4-9 .444 vs North Carolina 12/01/20 * 39 6-13 .462 vs Indiana 12/02/20 * 36 5-15 .333 at N.C. A&T 12/06/20 * 25 4-8 .500 at CSUN 12/15/20 DNP vs. Arizona 12/19/20 * 27 5-9 .556 vs. CSU Bakersfield 12/21/20 DNP at Oregon 01/02/21 DNP at Oregon State 01/04/21 DNP vs. Washington vs. Washington St. 01/09/21 DNP at Utah 01/14/21 DNP at Utah 01/14/21 25 4-11 .364 at Colorado 01/16/21 * 23 1-5 .200 vs. UCLA 01/28/21 DNP at Arizona 01/28/21 DNP at Arizona 01/28/21 DNP at Arizona State 01/30/21 DNP at Arizona State 01/30/21 DNP	vs. Alabama 11/30/20 * 34 4-9 .444 1-2 vs North Carolina 12/01/20 * 39 6-13 .462 1-2 vs Indiana 12/02/20 * 36 5-15 .333 2-6 at N.C. A&T 12/06/20 * 25 4-8 .500 1-5 at CSUN 12/15/20 DNP vs. Arizona 12/19/20 * 27 5-9 .556 0-2 vs. CSU Bakersfield 12/21/20 DNP at Oregon 01/02/21 DNP at Oregon State 01/04/21 DNP vs. Washington 01/07/21 DNP vs. Washington St. 01/09/21 DNP at Utah 01/14/21 25 4-11 .364 3-6 at Colorado 01/16/21 * 23 1-5 .200 0-3 vs. UCLA 01/23/21 DNP at Arizona 01/28/21 DNP at Arizona 01/28/21 DNP at Arizona State 01/30/21 DNP at Arizona State 01/30/21 DNP	vs. Alabama 11/30/20 * 34 4-9 .444 1-2 .500 vs North Carolina 12/01/20 * 39 6-13 .462 1-2 .500 vs North Carolina 12/02/20 * 36 5-15 .333 2-6 .333 at N.C. A&T 12/06/20 * 25 4-8 .500 1-5 .200 at CSUN 12/15/20 DNP vs. Arizona 12/19/20 * 27 5-9 .556 0-2 .000 vs. CSU Bakersfield 12/21/20 DNP at Oregon 01/02/21 DNP at Oregon 01/02/21 DNP vs. Washington 01/07/21 DNP vs. Washington 5t 01/09/21 DNP at Utah 01/14/21 25 4-11 .364 3-6 .500 at Arizona 01/28/21 DNP at Arizona 01/28/21 DNP at Arizona 01/28/21 DNP at Arizona 01/28/21 DNP at Arizona 12/18/21 DNP at Arizona 12/18/21 DNP at Arizona 15tate 01/30/21 DNP at Arizona 15tate 01/30/21 DNP	vs. Alabama 11/30/20 * 34 4-9 .444 1-2 .500 4-5 vs. North Carolina 12/01/20 * 39 6-13 .462 1-2 .500 5-5 vs. Indiana 12/02/20 * 36 5-15 .333 2-6 .333 6-8 at N.C. A&T 12/06/20 * 25 4-8 .500 1-5 .200 0-0 at CSUN 12/15/20 DNP vs. Arizona 12/19/20 * 27 5-9 .556 0-2 .000 1-2 vs. CSU Bakersfield 12/21/20 DNP at Oregon 01/02/21 DNP at Oregon State 01/04/21 DNP vs. Washington vs. Washington St. 01/09/21 DNP vs. Washington St. 01/09/21 DNP at Utah 01/14/21 25 4-11 .364 3-6 .500 8-11 at Colorado 01/16/21 * 23 1-5 .200 0-3 .000 2-2 vs. UCLA 01/28/21 DNP at Arizona 01/28/21 DNP at Arizona State 01/03/21 DNP at Arizona 12/18/21 DNP at Arizona State 01/03/21 DNP at Arizona 13/10/21 DNP at Arizona 13/10/21 DNP at Arizona 14/120na DNP	vs. Alabama 11/30/20 * 34 4-9 .444 1-2 .500 4-5 .800 vs North Carolina 12/01/20 * 39 6-13 .462 1-2 .500 5-5 1.000 vs Indiana 12/02/20 * 36 5-15 .333 2-6 .333 2-6 .350 6-8 .750 at N.C. A&T 12/06/20 * 25 4-8 .500 1-5 .200 0-0 .000 at CSUN 12/15/20 DNP vs. Arizona 12/19/20 * 27 5-9 .556 0-2 .000 1-2 .500 vs. CSU Bakersfield 12/21/20 DNP at Oregon 01/02/21 DNP at Oregon State 01/04/21 DNP vs. Washington vs. Washington St. 01/09/21 DNP vs. Washington St. 01/09/21 DNP at Utah 01/14/21 25 4-11 .364 3-6 .500 8-11 .727 at Colorado 01/16/21 * 23 1-5 .200 0-3 .000 2-2 1.000 vs. UCLA 01/28/21 DNP at Arizona 01/28/21 DNP at Arizona 01/28/21 DNP at Arizona 01/28/21 DNP at Arizona 12/81/21 DNP at Arizona 12/81/21 DNP at Arizona State 01/30/21 DNP	vs. Alabama 11/30/20 * 34 4-9 .444 1-2 .500 4-5 .800 2/2/4 vs North Carolina 12/01/20 * 39 6-13 .462 1-2 .500 5-5 1.000 0/4/4 vs Indiana 12/02/20 * 36 5-15 .333 2-6 .333 6-8 .750 1/3/4 at N.C. A&T 12/06/20 * 25 4-8 .500 1-5 .200 0-0 .000 1/6/7 at CSUN 12/15/20 DNP vs. Arizona 12/19/20 * 27 5-9 .556 0-2 .000 1-2 .500 0/2/2 vs. CSU Bakersfield 12/21/20 DNP at Oregon 01/02/21 DNP at Oregon State 01/04/21 DNP vs. Washington vs. Washington St. 01/09/21 DNP vs. Washington St. 01/09/21 DNP at Utah 01/14/21 25 4-11 .364 3-6 .500 8-11 .727 1/4/5 at Colorado 01/16/21 * 23 1-5 .200 0-3 .000 2-2 1.000 1/2/3 vs. UCLA 01/23/21 DNP at Arizona 01/28/21 DNP at Arizona 01/28/21 DNP at Arizona State 01/03/21 DNP at Arizona 01/28/21 DNP at Arizona 15 .000 1/30/21 DNP	vs. Alabama 11/30/20 * 34 4-9 .444 1-2 .500 4-5 .800 2/2/4 4.0 vs North Carolina 12/01/20 * 39 6-13 .462 1-2 .500 5-5 1.000 0/4/4 4.0 vs North Carolina 12/02/20 * 36 5-15 .333 2-6 .333 6-8 .750 1/3/4 4.0 at N.C. A&T 12/06/20 * 25 4-8 .500 1-5 .200 0-0 .000 1/6/7 4.8 at CSUN 12/15/20 DNP vs. Arizona 12/19/20 * 27 5-9 .556 0-2 .000 1-2 .500 0/2/2 4.2 vs. CSU Bakersfield 12/21/20 DNP at Oregon 01/02/21 DNP at Oregon State 01/04/21 DNP vs. Washington 01/07/21 DNP vs. Washington St. 01/09/21 DNP at Utah 01/14/21 25 4-11 .364 3-6 .500 8-11 .727 1/4/5 4.3 at Colorado 01/16/21 * 23 1-5 .200 0-3 .000 2-2 1.000 1/2/3 4.1 vs. UCLA 01/23/21 DNP at Arizona 01/28/21 DNP at Arizona 01/28/21 DNP at Arizona 01/28/21 DNP at Arizona State 01/30/21 DNP	vs. Alabama 11/30/20 * 34 4-9 .444 1-2 .500 4-5 .800 2/2/4 4.0 0 vs North Carolina 12/01/20 * 39 6-13 .462 1-2 .500 5-5 1.000 0/4/4 4.0 3 vs Indiana 12/02/20 * 36 5-15 .333 2-6 .333 6-8 .750 1/3/4 4.0 3 at N.C. A&T 12/06/20 * 25 4-8 .500 1-5 .200 0-0 .000 1/6/7 4.8 1 at CSUN 12/15/20 DNP vs. Arizona 12/19/20 * 27 5-9 .556 0-2 .000 1-2 .500 0/2/2 4.2 1 vs. CSU Bakersfield 12/21/20 DNP at Oregon 0 10/2/21 DNP at Oregon State 01/04/21 DNP vs. Washington 01/07/21 DNP vs. Washington St. 01/09/21 DNP at Utah 01/14/21 25 4-11 .364 3-6 .500 8-11 .727 1/4/5 4.3 5 at Colorado 01/16/21 * 23 1-5 .200 0-3 .000 2-2 1.000 1/2/3 4.1 2 vs. UCLA 01/23/21 DNP at Arizona 01/28/21 DNP at Arizona 01/28/21 DNP at Arizona 01/28/21 DNP at Arizona State 01/30/21 DNP	vs. Alabama 11/30/20 * 34 4-9 .444 1-2 .500 4-5 .800 2/2/4 4.0 0 0 0 vs North Carolina 12/01/20 * 39 6-13 .462 1-2 .500 5-5 1.000 0/4/4 4.0 3 0 vs North Carolina 12/02/20 * 36 5-15 .333 2-6 .333 6-8 .750 1/3/4 4.0 3 0 vs Indiana 12/02/20 * 36 5-15 .333 2-6 .333 6-8 .750 1/3/4 4.0 3 0 vs Indiana 12/02/20 * 25 4-8 .500 1-5 .200 0-0 .000 1/6/7 4.8 1 0 at CSUN 12/15/20 DNP vs. Arizona 12/19/20 * 27 5-9 .556 0-2 .000 1-2 .500 0/2/2 4.2 1 0 vs. CSU Bakersfield 12/21/20 DNP at Oregon 0 10/2/21 DNP at Oregon State 01/04/21 DNP vs. Washington 01/07/21 DNP vs. Washington St. 01/09/21 DNP at Utah 01/14/21 25 4-11 .364 3-6 .500 8-11 .727 1/4/5 4.3 5 1 at Colorado 01/16/21 * 23 1-5 .200 0-3 .000 2-2 1.000 1/2/3 4.1 2 0 vs. UCLA 01/23/21 DNP at Arizona 01/28/21 DNP	vs. Alabama 11/30/20 * 34 4-9 .444 1-2 .500 4-5 .800 2/2/4 4.0 0 0 4/3 vs North Carolina 12/01/20 * 39 6-13 .462 1-2 .500 5-5 1.000 0/4/4 4.0 3 0 4/2 vs Indiana 12/02/20 * 36 5-15 .333 2-6 .333 6-8 .750 1/3/4 4.0 3 0 4/2 vs Indiana 12/06/20 * 35 5-15 .333 2-6 .333 6-8 .750 1/3/4 4.0 3 0 0/2 at N.C. A&T 12/06/20 * 25 4-8 .500 1-5 .200 0-0 .000 1/6/7 4.8 1 0 4/2 at CSUN 12/15/20 DNP vs. Arizona 12/19/20 * 27 5-9 .556 0-2 .000 1-2 .500 0/2/2 4.2 1 0 7/3 vs. CSU Bakersfield 12/21/20 DNP at Oregon 01/02/21 DNP at Oregon State 01/04/21 DNP vs. Washington vs. Washington St. 01/09/21 DNP vs. Washington St. 01/09/21 DNP at Utah 01/14/21 25 4-11 .364 3-6 .500 8-11 .727 1/4/5 4.3 5 1 2/2 at Colorado 01/16/21 * 23 1-5 .200 0-3 .000 2-2 1.000 1/2/3 4.1 2 0 0/3 vs. UCLA 01/23/21 DNP at Arizona 01/28/21 DNP at Arizona 01/28/21 DNP at Arizona 01/28/21 DNP at Arizona 10/30/21 DNP	vs. Alabama 11/30/20 * 34 4-9 .444 1-2 .500 4-5 .800 2/2/4 4.0 0 0 0 4/3 0 vs North Carolina 12/01/20 * 39 6-13 .462 1-2 .500 5-5 1.000 0/4/4 4.0 3 0 4/2 0 vs North Carolina 12/02/20 * 36 5-15 .333 2-6 .333 6-8 .755 1.000 0/4/4 4.0 3 0 0/1 0 at N.C. A&T 12/06/20 * 25 4-8 .500 1-5 .200 0-0 .000 1/6/7 4.8 1 0 4/2 0 at CSUN 12/15/20 DNP vs. Arizona 12/19/20 * 27 5-9 .556 0-2 .000 1-2 .500 0/2/2 4.2 1 0 7/3 0 vs. CSU Bakersfield 12/21/20 DNP at Oregon 10/02/21 DNP at Oregon 01/02/21 DNP vs. Washington 01/07/21 DNP vs. Washington St. 01/09/21 DNP at Utah 01/14/21 25 4-11 .364 3-6 .500 8-11 .727 1/4/5 4.3 5 1 2/2 0 at Colorado 01/16/21 * 23 1-5 .200 0-3 .000 2-2 1.000 1/2/3 4.1 2 0 0 0/3 0 vs. UCLA 01/23/21 DNP at Arizona 01/28/21 DNP	vs. Alabama 11/30/20 * 34 4-9 .444 1-2 .500 4-5 .800 2/2/4 4.0 0 0 0 4/3 0 1 vs North Carolina 12/01/20 * 39 6-13 .462 1-2 .500 5-5 1.000 0/4/4 4.0 3 0 4/2 0 4 vs Indiana 12/02/20 * 36 5-15 .333 2-6 .333 6-8 .750 1/3/4 4.0 3 0 0/1 0 1 0 1 vs Indiana 12/02/20 * 36 5-15 .333 2-6 .333 6-8 .750 1/3/4 4.0 3 0 0/1 0 1 0 1 0 1 0 1 0 1 0 1 0 1 0 1 0	vs. Alabama 11/30/20 * 34 4-9 .444 1-2 .500 4-5 .800 2/2/4 4.0 0 0 0 4/3 0 1 13 vs North Carolina 12/01/20 * 39 6-13 .462 1-2 .500 5-5 1.000 0/4/4 4.0 3 0 4/2 0 4 18 vs Indiana 12/02/20 * 36 5-15 .333 2-6 .333 6-8 .750 1/3/4 4.0 3 0 0/1 0 1 18 vs Indiana 12/06/20 * 25 4-8 .500 1-5 .200 0-0 .000 1/6/7 4.8 1 0 4/2 0 0 9 at CSUN 12/15/20 DNP vs. Arizona 12/19/20 * 27 5-9 .556 0-2 .000 1-2 .500 0/2/2 4.2 1 0 7/3 0 1 11 vs. CSU Bakersfield 12/21/20 DNP at Oregon 10/02/21 DNP at Oregon State 01/04/21 DNP vs. Washington 01/07/21 DNP vs. Washington St. 01/09/21 DNP at Utah 01/14/21 25 4-11 .364 3-6 .500 8-11 .727 1/4/5 4.3 5 1 2/2 0 3 19 at Clorado 01/16/21 * 23 1-5 .200 0-3 .000 2-2 1.000 1/2/3 4.1 2 0 0/3 0 0 4 vs. UCLA 01/23/21 DNP at Arizona 01/28/21 DNP

TOTAL	98	95	3060	31.2	352	812	.433	89	257	.346	229	326	.702	58	296	354	3.6	240	5	412	314	25	144	1022	10.4
2020-21	7	6	209	29.9	29	70	.414	8	26	.308	26	33	.788	6	23	29	4.1	15	1	21	16	0	10	92	13.1
2019-20	32	31	1051	32.8	108	263	.411	28	87	.322	38	60	.633	13	90	103	3.2	74	0	117	84	12	55	282	8.8
2018-19	26	25	787	30.3	98	230	.426	28	82	.341	72	95	.758	15	63	78	3.0	69	1	114	82	7	39	296	11.4
2017-18	33	33	1013	30.7	117	249	.470	25	62	.403	93	138	.674	24	120	144	4.4	82	3	160	132	6	40	352	10.7
Year	GP	GS	Min	Avg	FG	FGA	Рст		OINT FGA	Рст	FT	FTA	Рст		OUN Def		Avg	PF	FO	Ast	то	Вьк	STL	Ртѕ	Avg



# #2 BRYCE WILLS —

Junior | Captain | Guard | 6-6 | 205 White Plains, N.Y. | Iona Prep | Sociology

# Three things to know...

- 1: Versatile, boucy guard can play & defend 1-4. Came to Stanford as a four-star recruit
- 2: One of the top defensive players in the country. Pac-12 All-Defensive Team in 2020
- 3: Part of Cardinal BLCK on campus a group of student-athletes dedicated to promoting social justice, highlighting the community and serving those in need.

Career Accolades: 2020 Pac-12 All-Defensive Team ... 2020 Pac-12 Academic Honor Roll ... 2020 NABC Honors Court.

**Trending:** Scored in double figures twice in three outings at the Maui Invitational ... Stanford is 5-1 when Wills dishes at least two assists ... Missed last eight games due to injury (knee).

# **WILLS' CAREER HIGHS**

Points	25, vs. Arizona 2/15/20
FG	10, vs. Arizona 2/15/20
FGA	13, three times
3FG	2, three times
3FGA	4, vs. Long Beach St. 11/12/19
FT	5, vs. Arizona 2/15/20
FTA	10, vs. CSU Bakersfield 12/21/20
Rebounds	9, vs. California 3/7/19
Assists	6, at Oregon 1/2/21
Blocks	3, vs. Oregon 2/1/20
Steals	4, twice
Minutes	20 tuice

# WILLS' SEASON HIGHS

Points 15, vs. Alabama 11/30/20	
FG 7, vs. Alabama 11/30/20	
FGA13, vs. Arizona 12/19/20	
3FG 1, vs. Alabama 11/30/20	
3FGA2, twice	
FT4, vs. CSU Bakersfield 12/21/20	
FTA10, vs. CSU Bakersfield 12/21/20	
Rebounds8, at CSUN 12/15/20	
Assists6, at Oregon 1/2/21	
Blocks2, vs. CSU Bakersfield 12/21/20	
Steals3, twice	
Minutes 37 at CSUN 12/15/20	

## **FAST FIVE**

Nickname: B-Wills, Beasty

Favorite class at Stanford: Introduction to Finance and Investment

Working on specific area of his game: Gaining weight and my body, along with the consistency of my jumper.


Most people might not know: In elementary school, I played the violin, saxophone and piano.

Favorite TV show: If Game of Thrones is ruled out because it ended, I would choose Power or The 100.

# **2020-21 GAME-BY-GAME**

Opponent	Date	GS	Min	FG-FGA	Pct	3FG-FGA	Pct	FT-FTA	Pct	O/D/T	Avg	PF	FO	A/T	В	S	P	Avg
vs. Alabama	11/30/20	*	31	7-12	.583	1-2	.500	0-4	.000	0/6/6	6.0	2	0	2/3	0	0	15	15.0
vs North Carolina	12/01/20	*	36	5-9	.556	0-1	.000	2-4	.500	0/1/1	3.5	2	0	1/1	1	3	12	13.5
vs Indiana	12/02/20	*	27	1-4	.250	0-0	.000	0-1	.000	0/3/3	3.3	2	0	1/2	0	1	2	9.7
at N.C. A&T	12/06/20	*	16	2-3	.667	0-0	.000	0-0	.000	0/3/3	3.3	1	0	4/1	0	0	4	8.3
at CSUN	12/15/20	*	37	3-3	1.000	0-0	.000	3-7	.429	2/6/8	4.2	3	0	2/5	0	1	9	8.4
vs. Arizona	12/19/20	*	35	5-13	.385	0-0	.000	3-6	.500	3/4/7	4.7	1	0	4/3	0	1	13	9.2
vs. CSU Bakersfield	12/21/20	*	30	5-7	.714	0-0	.000	4-10	.400	0/7/7	5.0	2	0	3/2	2	3	14	9.9
at Oregon	01/02/21	*	36	5-9	.556	0-2	.000	2-2	1.000	0/4/4	4.9	3	0	6/3	1	1	12	10.1
at Oregon State	01/04/21	*	4	1-1	1.000	0-0	.000	1-1	1.000	0/0/0	4.3	0	0	0/1	0	1	3	9.3
vs. Washington	01/07/21	DNP																
vs. Washington St.	01/09/21	DNP																
at Utah	01/14/21	DNP																
at Colorado	01/16/21	DNP																
vs. UCLA	01/23/21	DNP																
at Arizona	01/28/21	DNP																
at Arizona State	01/30/21	DNP																
vs. USC	02/02/21	DNP																

																DING									
YEAR	GP	GS	Min	Avg	FG	FGA	Рст	FG	FGA	Рст	FT	FTA	Рст	Off	DEF	Тот	Avg	PF	FO	Ast	TO	BLK	<u>(STL</u>	. PTS	Avg
2018-19	30	23	753	25.1	66	155	.426	8	30	.267	40	72	.556	23	83	106	3.5	56	1	60	65	17	29	180	6.0
2019-20	31	31	910	29.4	97	208	.466	5	34	.147	43	71	.606	10	113	123	4.0	63	0	61	57	22	29	242	7.8
2020-21	9	9	252	28.0	34	61	.557	1	5	.200	15	35	.429	5	34	39	4.3	16	0	23	21	4	_11_	84	9.3
TOTAL	70	63	1915	27.4	197	424	.465	14	69	.203	98	178	.551	38	230	268	3.8	135	1	144	143	43	69	506	7.2



# **WILLIAMS' CAREER HIGHS**

Points	19, vs. Alabama 11/30/20
FG	8, vs. Alabama 11/30/20
FGA	15, vs. Alabama 11/30/20
3FG	4, at Utah 1/14/21
3FGA	8, at Utah 1/14/21
FT	9, vs. CSU Bakersfield 12/21/20
FTA	.10, vs. CSU Bakersfield 12/21/20
Rebounds	12, vs. Washington 1/7/21
Assists	10, vs. Washington 1/7/21
Blocks	2, twice
Steals	2, five times
Minutes	. 36, vs. CSU Bakersfield 12/21/20

# **WILLIAMS' SEASON HIGHS**

Points	19, vs. Alabama 11/30/20
FG	8, vs. Alabama 11/30/20
FGA	15, twice
3FG	4, at Utah 1/14/21
3FGA	8, at Utah 1/14/21
FT	9, vs. CSU Bakersfield 12/21/20
FTA	10, vs. CSU Bakersfield 12/21/20
Rebounds	12, vs. Washington 1/7/21
Assists	10, vs. Washington 1/7/21
Blocks	2, twice
Steals	2, five times
Minutes	36 vs CSII Bakersfield 12/21/20

# **#3 ZIAIRE WILLIAMS -**

Freshman | Forward | 6-8 | 185 Lancaster, Calif. | Sierra Canyon | Undeclared

# Three things to know...

- 1: Top small forward prospect in the class of 2020, and a consensus top-five recruit nationally. Highest-rated prospect to choose Stanford in program history.
- 2: Versatile, three-level scorer and defender. Led Sierra Canyon to CIF-SS Open Division title as a senior.
- 3: Selected as a McDonalds All-American, and was set to participate at the Jordan Brand Classic, Nike Hoop Summit and Iverson Classic in 2020.

**Career Accolades:** Naismith and Wooden Trophy Watch Lists ... Julius Erving Small Forward of the Year Top-10 Finalist ... 2020-21 Preseason All-Pac-12 first team ... Pac-12 Freshman of the Week (Dec. 21).

**Trending:** Opened with 19-point outburst against Alabama, most points in a Stanford debut since 1977, second-most all-time... Second triple-double in program history vs. Washington, one of seven players to post a triple-double this season ... Averaging 16.7 points over the last three games ... Missed last four games (family funeral + quarantine).

#### **FAST FIVE**

**Why Stanford?** Best of both worlds. The opportunity to be set up for life through Stanford's alumni and connections, while still achieving all my goals on the court.

What inspires you? My family


**Favorite TV show:** Spongebob Squarepants **Favorite Album:** Graduation, by Kanye West

Something people might not know: I love to jet ski, and would almost consider myself a pro

# **2020-21 GAME-BY-GAME**

Opponent	Date	GS	Min	FG-FGA	Pct	3FG-FGA	Pct	FT-FTA	Pct	O/D/T	Avg	_PF_	F0	_A/T_	<u>B</u>	<u>S</u>	P	Avg	
vs. Alabama	11/30/20	*	29	8-15	.533	3-5	.600	0-0	.000	0/8/8	8.0	3	0	3/6	0	1	19	19.0	
vs North Carolina	12/01/20	*	30	4-9	.444	2-4	.500	0-0	.000	2/2/4	6.0	4	0	1/3	1	2	10	14.5	
vs Indiana	12/02/20	*	23	1-10	.100	0-5	.000	2-2	1.000	0/4/4	5.3	5	1	0/1	2	1	4	11.0	
at N.C. A&T	12/06/20	*	26	2-12	.167	0-5	.000	2-2	1.000	2/8/10	6.5	1	0	2/1	0	0	6	9.8	
at CSUN	12/15/20	*	29	5-12	.417	0-1	.000	2-2	1.000	1/5/6	6.4	2	0	2/3	1	1	12	10.2	
vs. Arizona	12/19/20	*	35	5-11	.455	3-5	.600	3-4	.750	0/2/2	5.7	3	0	4/2	0	0	16	11.2	
vs. CSU Bakersfield	12/21/20	*	36	4-12	.333	0-2	.000	9-10	.900	1/6/7	5.9	2	0	3/6	0	0	17	12.0	
at Oregon	01/02/21	*	34	3-12	.250	1-5	.200	3-4	.750	0/5/5	5.8	2	0	2/3	0	2	10	11.8	
at Oregon State	01/04/21	*	25	2-7	.286	2-5	.400	0-0	.000	0/4/4	5.6	4	0	3/2	0	0	6	11.1	
vs. Washington	01/07/21	*	35	4-9	.444	1-3	.333	3-4	.750	3/9/12	6.2	1	0	10/7	2	2	12	11.2	
vs. Washington St.	01/09/21	*	32	5-10	.500	0-3	.000	6-8	.750	0/3/3	5.9	1	0	2/1	0	2	16	11.6	
at Utah	01/14/21	*	31	4-13	.308	4-8	.500	5-6	.833	0/4/4	5.8	5	1	2/4	1	1	17	12.1	
at Colorado	01/16/21	*	34	7-15	.467	2-5	.400	1-1	1.000	1/4/5	5.7	1	0	2/6	1	2	17	12.5	
vs. UCLA	01/23/21	DNP																	
at Arizona	01/28/21	DNP																	
at Arizona State	01/30/21	DNP																	
vs. USC	02/02/21	DNP																	

								3-P	OINT				REE	BOUN	DING										
YEAR	GP	GS	Min	Avg	FG	FGA	Рст	FG	FGA	Рст	FT	FTA	Рст	Off	DEF	Тот	Avg	PF	FO	Ast	TO	BLK	K STL	PTS	Avg
2020-21	13	13	399	30.7	54	147	.367	18	56	.321	36	43	.837	10	64	74	5.7	34	2	36	45	8	14	162	12.5
TOTAL	13	13	399	30.7	54	147	.367	18	56	.321	36	43	.837	10	64	74	5.7	34	2	36	45	8	14	162	12.5



# O'CONNELL'S CAREER HIGHS

Points 20, vs. USC 2/2/21
FG7, vs. USC 2/2/21
FGA12, vs. USC 2/2/21
3FG 2, vs. USC 2/2/21
3FGA 5, vs. USC 2/2/21
FT 8, at Arizona State 1/30/21
FTA 8, at Arizona State 1/30/21
Rebounds7, at Oregon State 1/4/21
Assists
Blocks
Steals3, at Arizona State 1/30/21
Minutes41, vs. UCLA 1/23/21

# O'CONNELL'S SEASON HIGHS

Points	20, vs. USC 2/2/21
FG	7, vs. USC 2/2/21
FGA	12, vs. USC 2/2/21
3FG	2, vs. USC 2/2/21
3FGA	5, vs. USC 2/2/21
FT	. 8, at Arizona State 1/30/21
FTA	. 8, at Arizona State 1/30/21
Rebounds	7, at Oregon State 1/4/21
Assists	8, at Oregon State 1/4/21
Blocks	1, twice
Steals	3, at Arizona State 1/30/21
Minutes	41, vs. UCLA 1/23/21

# **#5 MICHAEL O'CONNELL**-

Freshman | Guard | 6-2 | 185 Mineola, N.Y. | Blair Academy (N.J.) | Undeclared

# Three things to know...

- 1: First prospect since recruiting databases began to be rated a top-100 recruit in both basketball (247 Sports) and lacrosse (Inside Lacrosse)
- 2: Was committed to Maryland for lacrosse before electing to play basketball at Stanford
- 3: Averaged 18 points, five rebounds and five assists per game as a senior for Blair Academy

Career Accolades: Pac-12 Freshman of the Week (Feb. 1, 2021)

**Trending:** First Stanford player with at least 12 points, seven rebounds and eight assists (vs. Oregon State) in a game since Brevin Knight had 18-7-10 on March 14, 1997 (joined by Ziaire Williams vs. Washington) ... Averaging 9.2 points, 4.0 rebounds and 3.8 assists while posting a 3.8:1 assist-to-turnover ratio over the last nine games.

## **FAST FIVE**

Why Stanford? To play under Coach Haase & the staff, while also receiving a world class education.

Nickname: OC

Favorite Movie: Inception

Favorite Album: Take Care, by Drake

First Basketball Experience: While my brother was at a camp at a nearby gym, I would sit on the sideline

dribbling a ball & watching the workouts

## **2020-21 GAME-BY-GAME**

Opponent	Date	GS	MIN	FG-FGA	PCT	3FG-FGA	PCT	FI-FIA	PCT	U/U/ I	Avg	PF	FU	A/I	B	S	Р	Avg
vs. Alabama	11/30/20		4	1-1	1.000	1-1	1.000	0-0	.000	0/0/0	0.0	1	0	0/2	0	0	3	3.0
vs. North Carolina	12/01/20	DNP																
vs Indiana	12/02/20		2	0-0	.000	0-0	.000	0-0	.000	0/0/0	0.0	0	0	0/0	0	0	0	1.5
at N.C. A&T	12/06/20		14	2-7	.286	1-3	.333	2-2	1.000	2/2/4	1.3	0	0	1/0	1	1	7	3.3
at CSUN	12/15/20	*	14	1-2	.500	0-1	.000	0-0	.000	1/0/1	1.3	1	0	2/1	0	0	2	3.0
vs. Arizona	12/19/20	DNP																
vs. CSU Bakersfield	12/21/20		8	0-2	.000	0-1	.000	0-0	.000	0/0/0	1.0	1	0	0/2	0	0	0	2.4
at Oregon	01/02/21		3	0-0	.000	0-0	.000	0-0	.000	0/0/0	0.8	0	0	0/1	0	0	0	2.0
at Oregon State	01/04/21		30	4-7	.571	0-1	.000	4-5	.800	2/5/7	1.7	2	0	8/0	1	0	12	3.4
vs. Washington	01/07/21	*	37	3-7	.429	1-2	.500	4-4	1.000	0/3/3	1.9	1	0	5/0	0	2	11	4.4
vs. Washington St.	01/09/21	*	32	3-5	.600	1-3	.333	0-0	.000	0/1/1	1.8	2	0	1/0	0	2	7	4.7
at Utah	01/14/21	*	30	0-4	.000	0-0	.000	2-2	1.000	1/4/5	2.1	2	0	2/3	0	1	2	4.4
at Colorado	01/16/21	*	23	0-1	.000	0-1	.000	0-0	.000	0/4/4	2.3	1	0	2/1	0	1	0	4.0
vs. UCLA	01/23/21	*	41	2-8	.250	1-4	.250	0-0	.000	0/3/3	2.3	3	0	5/0	0	2	5	4.1
at Arizona	01/28/21	*	37	5-6	.833	1-2	.500	3-4	.750	0/3/3	2.4	0	0	4/0	0	2	14	4.8
at Arizona State	01/30/21	*	31	2-6	.333	0-3	.000	8-8	1.000	0/4/4	2.5	5	1	3/1	0	3	12	5.4
vs. USC	02/02/21	*	38	7-12	.583	2-5	.400	4-4	1.000	2/4/6	2.7	1	0	4/4	0	1	20	6.3

							REE	BOUN	DING																
YEAR	GP	GS	Min	Avg	FG	FGA	Рст	FG	FGA	Рст	FT	FTA	Рст	Off	DEF	Тот	Avg	PF	FO	Ast	TO	BL	(STL	. Pts	Avg
2020-21	15	9	344	22.9	30	68	.441	8	27	.296	27	29	.931	8	33	41	2.7	20	1	37	15	2	15	95	6.3
TOTAL	15	9	344	22.9	30	68	.441	8	27	.296	27	29	.931	8	33	41	2.7	20	1	37	15	2	15	95	6.3



# #10 MAX MURRELL —

Freshman | Forward | 6-9 | 210 Omaha, Neb. | Millard North | Undeclared

# Three things to know...

- 1: 247Sports (#79) and Rivals (#116) four-star recruit. Ranked 14th and 23rd nationally at his position, respectively.
- 2: Reached Nebraska state championship game with Millard North. Broke school record for blocks in a game, season and career, and career field goal percentage.
- 3: Selected Stanford over Creighton, Iowa, Minnesota and TCU.

#### **FAST FIVE**

**Why Stanford?** Because of the balanca between high level academics and athletics **Significance of jersey number:** My cousin wore #10 in college, and I looked up to him a lot

Favorite Movie: Deadpool

Favorite Album: Death Race for Love, by Juice WRLD

**What he's working on:** A lot on his perimeter game - outside shooting and ball handling

# **MURRELL'S CAREER HIGHS**

Points	8, at North Carolina A&T 12/6/20
FG	3, at North Carolina A&T 12/6/20
FGA	5, at North Carolina A&T 12/6/20
3FG	1, at North Carolina A&T 12/6/20
3FGA	1, three times
FT	4, vs. Alabama 11/30/20
FTA	4, vs. Alabama 11/30/20
Rebounds	3, at North Carolina A&T 12/6/20
Assists	
Blocks	1, three times
Steals	1, vs. Washington 1/7/21
Minutes	21, at Colorado 1/16/21


# **MURRELL'S SEASON HIGHS**

_				
Points	8, at North	Carolina A&T	12/6/2	0
FG	3, at North	Carolina A&T	12/6/2	0
FGA	5, at North	Carolina A&T	12/6/2	0
3FG	1, at North	Carolina A&T	12/6/2	0
3FGA		1, thr	ee time	S
FT	4,	vs. Alabama	11/30/2	0
FTA	4,	vs. Alabama	11/30/2	0
Rebounds	3, at North	Carolina A&T	12/6/2	0
Assists				
Blocks		1, thr	ee time	S
Steals	1, \	/s. Washingto	n 1/7/2	1
Minutes	21	L, at Colorado	1/16/2	1

# **2020-21 GAME-BY-GAME**

ı	Opponent	Date	GS	Min	FG-FGA	Pct	3FG-FGA	Pct	FT-FTA	Pct	O/D/T	Avg	PF	FO	A/T	В	S	Р	Avg
ı	vs. Alabama	11/30/20		7	1-1	1.000	0-0	.000	4-4	1.000	0/2/2	2.0	0	0	0/1	0	0	6	6.0
ı	vs North Carolina	12/01/20		5	0-1	.000	0-1	.000	0-0	.000	0/0/0	1.0	0	0	0/1	0	0	0	3.0
ı	vs Indiana	12/02/20		2	0-1	.000	0-0	.000	0-0	.000	0/0/0	0.7	0	0	0/0	0	0	0	2.0
ı	at N.C. A&T	12/06/20		7	3-5	.600	1-1	1.000	1-1	1.000	2/1/3	1.3	2	0	0/0	1	0	8	3.5
ı	at CSUN	12/15/20		8	0-1	.000	0-1	.000	0-0	.000	0/0/0	1.0	1	0	0/0	0	0	0	2.8
ı	vs. Arizona	12/19/20	DNP																
ı	vs. CSU Bakersfield	12/21/20		1	0-0	.000	0-0	.000	0-0	.000	0/0/0	0.8	1	0	0/1	0	0	0	2.3
ı	at Oregon	01/02/21		2	0-0	.000	0-0	.000	0-0	.000	0/0/0	0.7	0	0	0/0	0	0	0	2.0
ı	at Oregon State	01/04/21	DNP																
ı	vs. Washington	01/07/21		9	2-2	1.000	0-0	.000	2-2	1.000	0/2/2	0.9	0	0	0/1	0	1	6	2.5
ı	vs. Washington St.	01/09/21	DNP																
ı	at Utah	01/14/21		7	1-2	.500	0-0	.000	0-0	.000	0/0/0	0.8	1	0	0/1	1	0	2	2.4
ı	at Colorado	01/16/21		21	1-1	1.000	0-0	.000	3-3	1.000	0/0/0	0.7	2	0	0/0	1	0	5	2.7
ı	vs. UCLA	01/23/21		9	0-0	.000	0-0	.000	0-0	.000	0/2/2	0.8	0	0	0/2	0	0	0	2.5
ı	at Arizona	01/28/21	DNP																
ı	at Arizona State	01/30/21		3	0-0	.000	0-0	.000	2-2	1.000	1/0/1	0.8	0	0	0/0	0	0	2	2.4
ı	vs. USC	02/02/21	DNP																

								3-P	OINT					REE	BOUN	DING									
YEAR	GP	GS	Min	Avg	FG	FGA	Рст	FG	FGA	Рст	FT	FT/	<del>Рст Рст Регория</del>	OFF	DEF	Тот	Avg	PF	FO	Ast	TO	BL	(STL	<u>PTS</u>	Avg
2020-21	12	0	81	6.8	8	14	.571	1	3	.333	12	12	1.000	3	7	10	0.8	7	0	0	7	3	1	29	2.4
TOTAL	12	0	81	6.8	8	14	.571	1	3	.333	12	12	1.000	3	7	10	0.8	7	0	0	7	3	1	29	2.4



# **DELAIRE'S CAREER HIGHS**

22, vs. USC 2/2/21
10, vs. USC 2/2/21
16, vs. USC 2/2/21
2, three times
4, three times
8, at Arizona State 1/30/21
9, twice
9, twice
4, vs. UCLA 1/23/21
2, six times
2, nine times
39, vs. UCLA 1/23/21

# **DELAIRE'S SEASON HIGHS**

Points	22, vs. USC 2/2/21
FG	10, vs. USC 2/2/21
FGA	16, vs. USC 2/2/21
3FG	2, vs. USC 2/2/21
3FGA	4, twice
FT	8, at Arizona State 1/30/21
FTA	9, at Oregon State 1/4/21
Rebounds	9, twice
Assists	4, vs. UCLA 1/23/21
Blocks	1, seven times
Steals	2, five times
Minutes	39 vs. UCI A 1/23/21

# **#11 JAIDEN DELAIRE -**

Junior | Forward | 6-9 | 210 North Granby, Conn. | Granby Memorial | Communication

# Three things to know...

- 1: Can play both forward positions, athletic driver with a 7-2 wingspan
- 2: Was a consensus top-100 prospect becore reclassifying to 2018
- 3: Picked Stanford over UCLA and Georgetown

**Trending:** Averaging 15.2 points and 4.9 rebounds per game in Pac-12 play, and 17.2 points and 4.6 rebounds over the last nine games ... Ranks 8th in scoring in the Pac-12 in conference play ... Three-straight 20-point outings, including a career-high 22 on Feb. 2 against USC.

## **FAST FIVE**

**Nickname:** Quis (middle name is Marquis) **Favorite class at Stanford:** Frosh 101

**Significance behind jersey number:** Grandfather, Frank Mingel, ran track in high school wearing No. 11. Frank ran a 49-second 400 meters in high school.

Most people might not know: Really good in ceramics, pottery, sculpting

**Who/what inspires you:** Parents because of how hard they work to support my family and how much they believe in me.

# **2020-21 GAME-BY-GAME**

ı	Opponent	Date	GS	Min	FG-FGA	Pct	3FG-FGA	Pct	FT-FTA	Pct	O/D/T	Avg	PF	FO	A/T	В	S	P	Avg
ı	vs. Alabama	11/30/20		14	1-4	.250	0-0	.000	3-4	.750	1/0/1	1.0	2	0	2/0	0	2	5	5.0
ı	vs. North Carolina	12/01/20	DNP																
ı	vs. Indiana	12/02/20	DNP																
ı	at NC A&T	12/06/20	DNP																
ı	at CSUN	12/15/20		13	2-3	.667	0-0	.000	1-2	.500	0/4/4	2.5	0	0	0/1	0	1	5	5.0
ı	vs. Arizona	12/19/20		15	2-3	.667	0-0	.000	1-2	.500	2/4/6	3.7	3	0	1/1	1	0	5	5.0
ı	vs. CSU Bakersfield	12/21/20	*	15	4-6	.667	1-1	1.000	0-0	.000	1/3/4	3.8	4	0	1/2	1	0	9	6.0
ı	at Oregon	01/02/21	*	25	2-7	.286	0-1	.000	3-4	.750	0/7/7	4.4	0	0	0/4	1	0	7	6.2
ı	at Oregon State	01/04/21	*	28	6-11	.545	0-2	.000	7-9	.778	2/7/9	5.2	3	0	0/2	0	2	19	8.3
ı	vs. Washington	01/07/21	*	24	9-14	.643	0-1	.000	3-3	1.000	3/6/9	5.7	3	0	1/5	0	0	21	10.1
ı	vs. Washington St.	01/09/21	*	33	4-14	.286	0-4	.000	2-2	1.000	1/3/4	5.5	0	0	0/1	0	2	10	10.1
ı	at Utah	01/14/21	*	27	3-5	.600	1-1	1.000	2-2	1.000	1/3/4	5.3	5	1	2/0	1	1	9	10.0
ı	at Colorado	01/16/21	*	30	5-15	.333	1-1	1.000	2-2	1.000	1/2/3	5.1	3	0	0/0	1	0	13	10.3
ı	vs. UCLA	01/23/21	*	39	6-14	.429	1-3	.333	6-8	.750	0/4/4	5.0	2	0	4/2	1	2	19	11.1
ı	at Arizona	01/28/21	*	31	7-12	.583	1-1	1.000	6-8	.750	1/2/3	4.8	1	0	1/3	0	2	21	11.9
ı	at Arizona State	01/30/21	*	32	6-11	.545	1-3	.333	8-8	1.000	0/5/5	4.8	4	0	0/8	1	0	21	12.6
ı	vs. USC	02/02/21	*	32	10-16	.625	2-4	.500	0-1	.000	0/0/0	4.5	2	0	1/2	0	0	22	13.3

				3-POINT N AVG FG FGA PCT FG FGA PCT FT FTA PCT										REE	BOUN	DING									
YEAR	GP	GS	Min	Avg	FG	FGA	Рст	FG	FGA	Рст	FT	FTA	Рст	Off	DEF	Тот	Avg	PF	FO	Ast	TO	BL	STL	. Pts	Avg
2018-19	31	2	393	12.7	41	118	.347	6	34	.176	29	48	.604	14	47	61	2.0	43	1	12	20	9	7	117	3.8
2019-20	31	1	521	16.8	71	149	.477	8	28	.286	40	58	.690	17	57	74	2.4	48	0	14	36	12	14	190	6.1
2020-21	14	11	358	25.6	67	135	.496	8	22	.364	44	55	.800	13	50	63	4.5	32	1	13	31	7	12	186	13.3
TOTAL	76	14	1272	16.7	179	402	.445	22	84	.262	113	161	.702	44	154	198	2.6	123	2	39	87	28	33	493	6.5



# FITZMORRIS' CAREER HIGHS

Points	2, three times
FG	1, three times
FGA4, vs. L	ong Beach St. 11/12/19
3FG	
3FGA	2, twice
FT	
FTA 1, vs. Maryland	Eastern Shore 11/19/19
FTA 1, vs. Maryland Rebounds	
	2, twice
Rebounds	2, twice
Rebounds	2, twice
Rebounds	2, twice

# **FITZMORRIS' SEASON HIGHS**

Points
FG
FGA
3FG
3FGA
FT
FTA
Rebounds1, vs. Washington State 1/9/21
Assists
Blocks
Steals
Minutes 3, at North Carolina A&T 12/06/20

# **#12 KEENAN FITZMORRIS** -

Redshirt Sophomore | Center | 7-0 | 230 Overland Park, Kan. | New Hampton School (N.H.) | Undeclared

# Three things to know...

- 1: Stretch five, redshirted 2018-19 season. Top-15 recruit at center by 247 Sports and Rivals
- 2: Plays the tuba
- 3: Sister, Audriana, class of 2020, played volleyball at Stanford, where she earned multiple All-America nods and won three national championships.

Career Accolades: 2020 Pac-12 Academic Honor Roll.

#### **FAST FIVE**

**Most people might not know:** Has family in Peru and speaks some Spanish. **Favorite class at Stanford:** Genes, Memes and Behavior, or Public Speaking

**Who/what inspires you:** I'm inspired by my family, and by people who have stood up for their beliefs and values despite adversity, such as Muhammad Ali, Mahatma Gandhi and Martin Luther King Jr.

**Significance behind jersey number:** In honor of his sister, Audriana Fitzmorris, an All-American on the Stanford women's volleyball team.

## **2020-21 GAME-BY-GAME**

ı	Opponent	Date	GS	Min	FG-FGA	Pct 3	FG-FGA	Pct I	FT-FTA	Pct	O/D/T	Avg	PF	FO	A/T	В	S	Р	Avg
l	vs. Alabama	11/30/20		1	0-0	.000	0-0	.000	0-0	.000	0/0/0	0.0	0	0	0/0	0	0	0	0.0
l	vs. North Carolina	12/01/20	DNP																
ı	vs. Indiana	12/02/20	DNP																
ı	at N.C. A&T	12/06/20		3	0-0	.000	0-0	.000	0-0	.000	0/0/0	0.0	0	0	0/0	0	0	0	0.0
ı	at CSUN	12/15/20	DNP																
ı	vs. Arizona	12/19/20	DNP																
ı	vs. CSU Bakersfield	12/21/20	DNP																
l	at Oregon	01/02/21	DNP																
ı	at Oregon State	01/04/21	DNP																
ı	vs. Washington	01/07/21		0	0-0	.000	0-0	.000	0-0	.000	0/0/0	0.0	0	0	0/0	0	0	0	0.0
ı	vs. Washington St.	01/09/21		0	0-0	.000	0-0	.000	0-0	.000	0/1/1	0.3	0	0	0/0	0	0	0	0.0
l	at Utah	01/14/21	DNP																
ı	at Colorado	01/16/21	DNP																
ı	vs. UCLA	01/23/21	DNP																
ı	at Arizona	01/28/21	DNP																
ı	at Arizona State	01/30/21	DNP																
ı	vs. USC	02/02/21	DNP																

					3-POINT AVG FG FGA PCT FG FGA PCT FT FTA PCT																				
YEAR	GP	GS	Min	Avg	FG	FGA	Рст	FG	FGA	Рст	FT	FTA	Рст	OFF	DEF	Тот	Avg	PF	FO	Ast	TO	BLI	<u>κ                                    </u>	<u> PTS</u>	Avg
2019-20	13	0	25	1.9	3	11	.273	0	4	.000	0	1	.000	3	4	7	0.5	7	0	0	5	0	0	6	0.5
2020-21	4	0	4	1.0	0	0	.000	0	0	.000	0	0	.000	0	1	1	0.3	0	0	0	0	0	0	0	0.0
TOTAL	17	0	29	1.7	3	11	.273	0	4	.000	0	1	.000	3	5	8	0.5	7	0	0	5	0	0	6	0.4



## DA SILVA'S CAREER HIGHS

Points 32, at CSUN 12/15/20
FG 12, at North Carolina A&T 12/6/20
FGA18, vs. Washington State 1/9/21
3FG 6, vs. San Jose St. 12/18/18
3FGA11, vs. San Jose St. 12/18/18
FT14, at CSUN 12/15/20
FTA14, at CSUN 12/15/20
Rebounds17, vs. Eastern Washington 11/14/17
Assists7, at Oregon St. 2/7/19
Blocks4, twice
Steals 5, vs. San Diego 12/21/19
Minutes41, vs. UCLA 1/23/21

# **DA SILVA'S SEASON HIGHS**

Points	32, at CSUN 12/15/20
FG	12, at North Carolina A&T 12/6/20
FGA	18, vs. Washington State 1/9/21
3FG	2, twice
3FGA	3, five times
FT	14, at CSUN 12/15/20
FTA	14, at CSUN 12/15/20
Rebounds	13, vs. Washington State 1/9?21
Assists	4, five times
Blocks	3, vs. Alabama 11/30/20
Steals	2, twice
Minutes	41. vs. UCLA 1/23/21

# **#13 OSCAR DA SILVA -**

Senior | Captain | Forward | 6-9 | 230 Munich, Germany | Ludwig Gymnasium | Biology

# Three things to know...

- 1: Skilled forward who can defend multiple positions and stretch range to 3-point line
- 2: Stanford's leading scorer and rebounder in 2019-20. On every national player of the year watch list.
- 3: Studying in stem cell research lab with Dr. Michael Longaker, presented research at a conference

**Career Accolades:** 2020 Naismith and Wooden Trophy Watch Lists ... 2020 Karl Malone Power Forward of the Year Top-10 Finalist ... 2020-21 Preseason All-Pac-12 first team ... 2020 All-Pac-12 first team ... 2019 Pac-12 All-Academic honorable mention ... Three career Pac-12 Player of the Week honors (Feb. 3, 2020, Dec. 21, 2020, Jan. 11, 2021)

**Trending:** Became 48th member of Stanford's 1,000-point club, currently ranks 23rd all-time in scoring at Stanford ... Ninth all-time in career blocks at Stanford, 10 shy of passing Dwight Powell for eighth ... Paces Pac-12 in points per game, field goals made and free throws made ... Leads Pac-12 with five double-doubles in league play.

## **FAST FIVE**

Nicknames: O, Big O, Occy

**Most people might not know:** Fluent in six languages: English, German, French, Portuguese, Spanish and Latin. **Favorite class at Stanford:** Chemical Principles of Life I&II (Chem 141 & 143)

**Family:** Father is from Brazil and mother is from Germany. Father moved to Germany after a boxing career in Brazil. **Published Author:** Listed as published author in a research paper: "A Clearing Technique to Enhance Endogenous Fluorophores in Skin and Soft Tissue"

## **2020-21 GAME-BY-GAME**

ı	Opponent	Date	GS	Min	FG-FGA	Pct	3FG-FGA	Pct	FI-FIA	Pct	O/D/ I	Avg	PF	FO	A/ I	<u> </u>	5	Р	Avg
ı	vs. Alabama	11/30/20	*	29	6-10	.600	1-2	.500	0-0	.000	2/5/7	7.0	5	1	3/3	3	0	13	13.0
ı	vs North Carolina	12/01/20	*	22	4-8	.500	1-3	.333	4-5	.800	0/1/1	4.0	4	0	0/2	1	1	13	13.0
ı	vs Indiana	12/02/20	*	32	5-8	.625	1-2	.500	6-6	1.000	1/3/4	4.0	3	0	4/3	0	1	17	14.3
ı	at N.C. A&T	12/06/20	*	25	12-16	.750	2-2	1.000	0-0	.000	4/4/8	5.0	1	0	4/2	2	2	26	17.3
ı	at CSUN	12/15/20	*	36	9-11	.818	0-0	.000	14-14	1.000	3/6/9	5.8	2	0	2/3	2	0	32	20.2
ı	vs. Arizona	12/19/20	*	36	8-13	.615	0-1	.000	5-8	.625	1/6/7	6.0	3	0	1/2	1	2	21	20.3
ı	vs. CSU Bakersfield	12/21/20	*	35	4-6	.667	0-2	.000	2-5	.400	2/4/6	6.0	1	0	1/2	0	1	10	18.9
ı	at Oregon	01/02/21	*	32	4-7	.571	0-1	.000	3-5	.600	0/6/6	6.0	3	0	1/1	0	0	11	17.9
ı	at Oregon State	01/04/21	*	35	11-16	.688	0-2	.000	9-12	.750	3/7/10	6.4	2	0	4/2	1	0	31	19.3
ı	vs. Washington	01/07/21	*	31	8-16	.500	0-0	.000	1-4	.250	5/5/10	6.8	5	1	3/4	0	0	17	19.1
ı	vs. Washington St.	01/09/21	*	34	10-18	.556	1-3	.333	6-9	.667	3/10/13	7.4	3	0	2/4	2	1	27	19.8
ı	at Utah	01/14/21	*	31	3-5	.600	0-0	.000	5-9	.556	1/1/2	6.9	3	0	3/4	0	0	11	19.1
ı	at Colorado	01/16/21	*	33	7-14	.500	2-3	.667	6-6	1.000	5/7/12	7.3	2	0	2/4	0	0	22	19.3
ı	vs. UCLA	01/23/21	*	41	8-15	.533	1-3	.333	9-9	1.000	2/3/5	7.1	2	0	4/3	0	1	26	19.8
ı	at Arizona	01/28/21	*	32	6-13	.462	1-3	.333	4-6	.667	1/4/5	7.0	4	0	3/5	1	0	17	19.6
ı	at Arizona State	01/30/21	*	38	6-12	.500	0-1	.000	6-6	1.000	3/8/11	7.3	1	0	4/1	1	1	18	19.5
ı	vs. USC	02/02/21	*	24	4-9	.444	1-2	.500	0-0	.000	1/3/4	7.1	4	0	1/2	1	0	9	18.9

								3-P	OINT					REB	OUNI	DING									
YEAR	GP	GS	Min	Avg	FG	FGA	Рст	FG	FGA	Рст	FT	FTA	Рст	Off	DEF	Тот	Avg	PF	FO	Ast	TO	BLK	STL	PTS	Avg
2017-18	35	11	844	24.1	77	149	.517	29	52	.558	35	55	.636	53	110	163	4.7	96	6	40	54	30	15	218	6.2
2018-19	31	31	877	28.3	113	242	.467	29	113	.257	41	60	.683	47	140	187	6.0	81	1	56	62	40	21	296	9.5
2019-20	31	31	886	28.6	187	328	.570	13	41	.317	101	131	.771	55	142	197	6.4	86	2	48	80	26	35	488	15.7
2020-21	17	17	546	32.1	115	197	.584	11	30	.367	80	104	.769	37	83	120	7.1	48	2	42	47	15	10	321	18.9
TOTAL	114	90	3153	27.7	492	916	.537	82	236	.347	257	350	.734	192	475	667	5.9	311	11	186	243	111	81	1323	11.6



# **JONES' CAREER HIGHS**

Points
FG
FGA14, vs. Washington 1/9/20
3FG 6, at USC 1/18/20
3FGA 10, at USC 1/18/20
FT 4, vs. William & Mary 11/21/19
FTA 6, vs. William & Mary 11/21/19
Rebounds 8, vs. Alabama 11/30/20
Assists 4, vs. Utah 2/26/20
Blocks 3, vs. Oklahoma 11/25/19
Steals
Minutes

# **JONES' SEASON HIGHS**

Points 18, vs. Washington 1	1/7/21
FG 6, vs. Washington 1	1/7/21
FGA11, at Oregon 1	1/2/21
3FG 4, vs. Washington 1	1/7/21
3FGA9, vs. North Carolina 12	2/1/20
FT3, vs. UCLA 1/	/23/21
FTA4, at CSUN 12/	/15/20
Rebounds 8, vs. Alabama 11/	/30/20
Assists3,	twice
Blocks2,	, twice
Steals	times
Minutes 38 vs UCLA 1	/23/21

# **#14 SPENCER JONES —**

Sophomore | Forward | 6-7 | 225 Roeland Park, Kan. | Bishop Miege | Undeclared

# Three things to know...

- 1: Elite shooter on the wing, great defender.
- 2: Committed to Stanford two weeks after first recruiting call.
- 3: Ranked second in the Pac-12 as a freshman in made threes per game, while posting the 13th-best percentage (43.1) in the country.

**Trending:** One of Pac-12's leading marksmen, ranked second with 2.6 made threes per game and the league's third-best percentage last season... Finished second in program history for made 3s by a freshman (81), three shy of tying Chasson Randle (84) for first ... Shooting 39.3% from 3-point range since the Maui Invitational and 39.5% from deep in Pac-12 play.

## **FAST FIVE**

Nickname: Jonesy

**Working on specific area of his game:** Shooting, defense and physicality. Being able to contribute efficiently on both sides of the ball.

**Favorite class at Stanford:** My Thinking Matters class about the definition of love.

Most people might not know: I was a Boy Scout for about 10 years

Stranded on an island, can listen to one album: 2014 Forest Hills Drive by J. Cole

## **2020-21 GAME-BY-GAME**

ı	Opponent	Date	GS	Min	FG-FGA	Pct	3FG-FGA	Pct	FT-FTA	Pct	O/D/T	Avg	PF	FO	A/T	B	S	P	Avg
ı	vs. Alabama	11/30/20	*	31	1-4	.250	1-2	.500	0-0	.000	1/7/8	8.0	2	0	0/2	2	3	3	3.0
ı	vs North Carolina	12/01/20	*	35	1-9	.111	1-9	.111	0-0	.000	0/5/5	6.5	2	0	2/2	2	3	3	3.0
ı	vs Indiana	12/02/20	*	28	1-5	.200	0-3	.000	2-2	1.000	2/1/3	5.3	3	0	0/2	0	1	4	3.3
ı	at N.C. A&T	12/06/20	*	21	3-7	.429	2-6	.333	0-0	.000	0/3/3	4.8	1	0	1/0	1	2	8	4.5
ı	at CSUN	12/15/20	*	28	3-5	.600	2-4	.500	2-4	.500	0/1/1	4.0	4	0	3/0	1	2	10	5.6
ı	vs. Arizona	12/19/20	*	13	3-4	.750	3-4	.750	0-0	.000	1/0/1	3.5	4	0	0/0	0	0	9	6.2
ı	vs. CSU Bakersfield	12/21/20	*	31	1-4	.250	1-3	.333	3-4	.750	3/3/6	3.9	4	0	0/0	1	2	6	6.1
ı	at Oregon	01/02/21	*	35	5-11	.455	2-6	.333	0-2	.000	0/6/6	4.1	2	0	0/2	1	2	12	6.9
ı	at Oregon State	01/04/21	*	34	1-3	.333	1-2	.500	0-1	.000	0/1/1	3.8	4	0	1/0	0	0	3	6.4
ı	vs. Washington	01/07/21	*	33	6-9	.667	4-6	.667	2-2	1.000	2/3/5	3.9	4	0	1/2	1	0	18	7.6
ı	vs. Washington St.	01/09/21	*	26	3-7	.429	1-4	.250	0-0	.000	2/4/6	4.1	3	0	3/2	1	2	7	7.5
ı	at Utah	01/14/21	*	21	1-4	.250	1-3	.333	0-0	.000	1/1/2	3.9	2	0	1/0	0	1	3	7.2
ı	at Colorado	01/17/21	DNP																
ı	vs. UCLA	01/23/21	*	38	4-8	.500	2-6	.333	3-3	1.000	0/6/6	4.1	1	0	0/1	1	3	13	7.6
ı	at Arizona	01/28/21	*	34	4-10	.400	2-6	.333	0-0	.000	1/5/6	4.2	4	0	1/0	1	2	10	7.8
ı	at Arizona State	01/30/21	*	26	1-6	.167	0-4	.000	2-4	.500	1/2/3	4.1	4	0	1/2	0	1	4	7.5
ı	vs. USC	02/02/21	*	19	3-4	.750	1-2	.500	0-1	.000	0/2/2	4.0	5	1	1/1	0	0	7	7.5

	3-POINT													REE	BOUN	DING									
YEAR	GP	GS	Min	Avg	FG	FGA	Рст	FG	FGA	Рст	FT	FTA	Рст	Off	DEF	Тот	Avg	PF	FO	Ast	TO	BLK	STL	. PTS	Avg
2019-20	32	29	913	28.5	93	221	.421	81	188	.431	16	23	.696	16	85	101	3.2	59	0	27	27	28	19	283	8.8
2020-21	16	16	453	28.3	41	100	.410	24	70	.343	14	23	.609	14	50	64	4.0	49	1	15	16	12	24	120	7.5
TOTAL	40	46	1266	20 E	12/	221	417	105	250	407	20	46	652	20	125	16E	2 /	100	. 1	42	42	40	42	402	0 4



# **TAITZ'S CAREER HIGHS**

Points	. 13, at Arizona State 1/30/21
FG	4, twice
FGA	8, at CSUN 12/15/20
3FG	2, three times
3FGA	6, at CSUN 12/15/20
FT	4, at Arizona State 1/30/21
FTA	4, twice
Rebounds	5, at CSUN 12/15/20
Assists	3, at CSUN 12/15/20
Blocks	
Steals	3, twice
Minutes	34, at Arizona State 1/30/21

# **TAITZ'S SEASON HIGHS**

Points	13, at Arizona State 1/30/21
FG	4, twice
FGA	
3FG	2, three times
3FGA	6, at CSUN 12/15/20
FT	4, at Arizona State 1/30/21
FTA	4, twice
Rebounds	5, at CSUN 12/15/20
Assists	3, at CSUN 12/15/20
Blocks	
Steals	3, twice
Minutes	34, at Arizona State 1/30/21

# #20 NOAH TAITZ —

Freshman | Guard | 6-3 | 185 Las Vegas, Nev. | Bishop Gorman | Undeclared

# Three things to know...

- 1: ESPN four-star recruit, ranked #99 nationally. 22nd-ranked shooting guard nationally
- 2: Captured four consecutive state championships with Bishop Gorman
- 3: Sweet shooting combo guard, selected Stanford over Saint Mary's, San Diego State, USC and Washington

Trending: Tallied a career-best 13 points last time out at Arizona State (Jan. 31) in a career-high 34 minutes.

# **FAST FIVE**

**Why Stanford?** Provides the highest level of athletics and academics **Something People Might Not Know:** Math is my best subject

Favorite Movie: Space Jam
Favorite Album: Wunna, by Gunna

Who inspires you? People that work hard to achieve their dreams

# **2020-21 GAME-BY-GAME**

ı	Opponent	Date	GS	Min	FG-FGA	Pct	3FG-FGA	Pct	FT-FTA	Pct	O/D/T	Avg	PF	FO	A/T	В	S	P	Avg
ı	vs. Alabama	11/30/20		3	1-2	.500	0-0	.000	0-0	.000	0/0/0	0.0	1	0	0/0	0	0	2	2.0
ı	vs North Carolina	12/01/20		8	0-0	.000	0-0	.000	1-2	.500	0/1/1	0.5	1	0	0/1	0	0	1	1.5
ı	vs Indiana	12/02/20		15	3-7	.429	2-4	.500	0-1	.000	0/0/0	0.3	0	0	0/0	0	0	8	3.7
ı	at N.C. A&T	12/06/20		17	1-5	.200	0-3	.000	0-0	.000	0/0/0	0.3	1	0	1/0	0	1	2	3.3
ı	at CSUN	12/15/20		31	4-8	.500	2-6	.333	2-2	1.000	0/5/5	1.2	2	0	3/4	0	2	12	5.0
ı	vs. Arizona	12/19/20		21	1-1	1.000	1-1	1.000	0-0	.000	1/0/1	1.2	1	0	0/1	0	0	3	4.7
ı	vs. CSU Bakersfield	12/21/20		23	1-6	.167	0-3	.000	3-4	.750	1/1/2	1.3	0	0	0/3	0	3	5	4.7
ı	at Oregon	01/02/21		12	0-0	.000	0-0	.000	0-0	.000	0/1/1	1.3	2	0	0/1	0	1	0	4.1
ı	at Oregon State	01/04/21		16	1-4	.250	0-1	.000	0-0	.000	0/1/1	1.2	0	0	0/1	0	0	2	3.9
ı	vs. Washington	01/07/21		12	0-3	.000	0-3	.000	0-0	.000	0/0/0	1.1	1	0	0/1	0	0	0	3.5
ı	vs. Washington St.	01/09/21		12	0-0	.000	0-0	.000	0-0	.000	0/0/0	1.0	0	0	0/2	0	0	0	3.2
ı	at Utah	01/14/21		11	0-1	.000	0-0	.000	0-0	.000	0/1/1	1.0	1	0	0/0	0	0	0	2.9
ı	at Colorado	01/16/21		14	0-5	.000	0-3	.000	0-0	.000	0/0/0	0.9	0	0	0/0	0	1	0	2.7
ı	vs. UCLA	01/23/21		18	0-2	.000	0-2	.000	1-2	.500	0/2/2	1.0	0	0	0/1	0	0	1	2.6
ı	at Arizona	01/28/21		21	2-5	.400	2-3	.667	0-0	.000	0/4/4	1.2	1	0	1/2	0	0	6	2.8
ı	at Arizona State	01/30/21		34	4-7	.571	1-3	.333	4-4	1.000	1/1/2	1.3	2	0	0/3	0	3	13	3.4
ı	vs. USC	02/02/21		26	1-6	.167	1-3	.333	0-0	.000	0/2/2	1.3	1	0	1/1	0	2	3	3.4

			3-POINT												BOUN	DING									
YEAR	GP	GS	Min	Avg	FG	FGA	Рст	FG	FGA	Рст	FT	FTA	Рст	Off	DEF	Тот	Avg	PF	FO	Ast	TO	BLK	<u>(STL</u>	. PTS	Avg
2020-21	17	0	294	17.3	19	62	.306	9	35	.257	11	15	.733	3	19	22	1.3	14	0	6	21	0	13	58	3.4
TOTAL	17	0	294	17.3	19	62	.306	9	35	.257	11	15	.733	3	19	22	1.3	14	0	6	21	0	13	58	3.4



# BEGOVICH'S CAREER HIGHS

# **BEGOVICH'S SEASON HIGHS**

Points
FG
FGA
3FG
3FGA
FT
FTA
Rebounds 1, vs. North Carolina A&T 12/6/20
Assists
Blocks
Steals
Minutes 3, vs. North Carolina A&T 12/6/20

# **#21 DANIEL BEGOVICH-**

Senior | Guard | 6-5 | 205 San Francisco, Calif. | St. Ignatius College Prep | Economics

# Three things to know...

- 1: Manager for first two seasons, earned spot on the team starting in 2019-20
- 2: Two brothers at Stanford, including Neal, a redshirt freshman on the men's basketball team
- 3: Can line up at guard or forward

Career Accolades: 2020 Pac-12 Academic Honor Roll ... 2020 NABC Honors Court.

#### **FAST FIVE**

Favorite class at Stanford: Experimental Economics

Stranded on an island, can listen to one album: This One's For You by Luke Combs

**Most people might not know:** I played tennis in high school and our team won the Nor-Cal State Championship twice.

First basketball interest: Going to games at Maples and playing in the front yard with my brothers

Who/what inspires you: The love for my dad and living on his legacy

Favorite TV show: Chicago Fire

# **2020-21 GAME-BY-GAME**

Opponent	Date	GS	Min	FG-FGA	Pct	3FG-FGA	Pct	FT-FTA	Pct	O/D/T	Avg	PF	FO	A/T	В	S	Р	Avg
vs. Alabama	11/30/20	DNP																
vs. North Carolina	12/01/20	DNP																
vs. Indiana	12/02/20	DNP																
at N.C. A&T	12/06/20		3	0-0	.000	0-0	.000	0-0	.000	0/1/1	1.0	0	0	0/1	0	0	0	0.0
at CSUN	12/15/20	DNP																
vs. Arizona	12/19/20	DNP																
vs. CSU Bakersfield	12/21/20	DNP																
at Oregon	01/02/21	DNP																
at Oregon State	01/04/21	DNP																
vs. Washington	01/07/21		0	0-0	.000	0-0	.000	0-0	.000	0/0/0	0.5	0	0	0/0	0	0	0	0.0
vs. Washington St.	01/09/21		0	0-0	.000	0-0	.000	0-0	.000	0/0/0	0.3	0	0	0/0	0	0	0	0.0
at Utah	01/14/21	DNP																
at Colorado	01/16/21	DNP																
vs. UCLA	01/23/21	DNP																
at Arizona	01/28/21	DNP																
at Arizona State	01/30/21	DNP																
vs. USC	02/02/21	DNP																

3-POINT												REBOUNDING													
YEAR	GP	GS	Min	Avg	FG	FGA	Рст	FG	FGA	Рст	FT	FTA	Рст	Off	DEF	Тот	Avg	PF	FO	Ast	TO	BLI	k Stl	_ PTS	Avg
2019-20	4	0	5	1.3	0	0	.000	0	0	.000	0	0	.000	1	0	1	0.3	1	0	0	1	0	0	0	0.0
2020-21	3	0	3	1.0	0	0	.000	0	0	.000	0	0	.000	0	1	1	0.3	0	0	0	1	0	0	0	0.0
TOTAL	7	0	8	1.1	0	0	.000	0	0	.000	0	0	.000	1	1	2	0.3	1	0	0	2	0	0	0	0.0



# **KEEFE'S CAREER HIGHS**

Points 9, vs. Arizona State 2/13/20
FG 4, vs. Arizona State 2/13/20
FGA 7, at North Carolina A&T 12/6/20
3FG
3FGA
FT4, twice
FTA7, vs. San Francisco
Rebounds 10, at North Carolina A&T 12/6/20
·
Rebounds 10, at North Carolina A&T 12/6/20
Rebounds 10, at North Carolina A&T 12/6/20 Assists1, nine times

# **KEEFE'S SEASON HIGHS**

Points 8, vs. Indiana 12/2/20
FG 2, vs. Indiana 12/2/20
FGA7, at North Carolina A&T 12/6/20
3FG
3FGA
FT 4, vs. Indiana 12/2/20
FTA 6, vs. Indiana 12/2/20
Rebounds 10, at North Carolina A&T 12/6/20
Assists
Blocks
Steals
Minutes 27 vs Indiana 12/2/20

# **#22 JAMES KEEFE** —

Sophomore | Forward | 6-9 | 225 Los Angeles, Calif. | Loyola | Undeclared

# Three things to know...

- 1: Physical rim-running forward, tireless worker. Can defend both post positions.
- 2: Son of Adam Keefe, a nine-year NBA veteran and Stanford's all-time leading rebounder (1,119) and third-leading scorer (2,319), and Kristin Klein Keefe, an Olympian and four-time All-American on the Stanford volleyball team. Sisters Caitlin and Michaela, class of 2020, played for Stanford's volleyball team, and won three national titles.
- 3: Averged a double double as a senior at Loyola, chose Stanford over Princeton, San Francisco and UC Irvine.

**Trending:** First-career double-digit rebound game at NC A&T.

## **FAST FIVE**

Nickname: None

Favorite class at Stanford: Principles of Economics

**Part of game worked most on during offseason:** I worked most on my body and especially spent a lot of time in the weight room.

 $\textbf{Most people might not know:} \ \textbf{I} \ \textbf{was born in Oakland, Calif., and lived in Spain for two years.}$ 

Significance of jersey number: I idolize TJ Leaf who wears 22.

## **2020-21 GAME-BY-GAME**

ı	Opponent	Date	GS	Min	FG-FGA	PCT	3FG-FGA	PCT	FI-FIA	PCt	0/D/T	Avg	PF	FU	A/ I	B		_ Р	Avg
ı	vs. Alabama	11/30/20		9	1-1	1.000	0-0	.000	1-2	.500	0/2/2	2.0	1	0	1/0	0	1	3	3.0
ı	vs North Carolina	12/01/20		16	0-2	.000	0-0	.000	3-4	.750	0/2/2	2.0	2	0	1/1	1	1	3	3.0
ı	vs Indiana	12/02/20		27	2-2	1.000	0-0	.000	4-6	.667	1/5/6	3.3	3	0	1/0	1	0	8	4.7
ı	at N.C. A&T	12/06/20		13	0-7	.000	0-0	.000	0-0	.000	5/5/10	5.0	1	0	0/0	0	1	0	3.5
ı	at CSUN	12/15/20		4	0-0	.000	0-0	.000	0-0	.000	1/0/1	4.2	2	0	0/1	0	0	0	2.8
ı	vs. Arizona	12/19/20		12	0-1	.000	0-0	.000	0-0	.000	1/1/2	3.8	1	0	0/1	0	0	0	2.3
ı	vs. CSU Bakersfield	12/21/20		15	1-1	1.000	0-0	.000	0-1	.000	1/3/4	3.9	3	0	0/0	0	0	2	2.3
ı	at Oregon	01/02/21		2	0-0	.000	0-0	.000	0-0	.000	0/0/0	3.4	0	0	0/0	0	0	0	2.0
ı	at Oregon State	01/04/21		9	0-1	.000	0-0	.000	1-2	.500	1/1/2	3.2	0	0	0/1	0	0	1	1.9
ı	vs. Washington	01/07/21		1	0-1	.000	0-0	.000	0-0	.000	0/1/1	3.0	0	0	0/0	0	0	0	1.7
ı	vs. Washington St.	01/09/21		0	0-0	.000	0-0	.000	0-0	.000	0/0/0	2.7	0	0	0/0	0	0	0	1.5
ı	at Utah	01/14/21		2	0-0	.000	0-0	.000	0-0	.000	0/1/1	2.6	0	0	0/0	0	0	0	1.4
ı	at Colorado	01/16/21		2	1-1	1.000	0-0	.000	1-1	1.000	0/1/1	2.5	0	0	0/0	0	1	3	1.5
ı	vs. UCLA	01/23/21		3	0-0	.000	0-0	.000	0-0	.000	0/0/0	2.3	1	0	0/1	0	0	0	1.4
ı	at Arizona	01/28/21		8	1-1	1.000	0-0	.000	0-0	.000	0/1/1	2.2	2	0	1/0	1	0	2	1.5
ı	at Arizona State	01/30/21		6	1-1	1.000	0-0	.000	1-2	.500	1/1/2	2.2	0	0	0/0	0	0	3	1.6
ı	vs. USC	02/02/21		21	1-1	1.000	0-0	.000	0-0	.000	1/2/3	2.2	1	0	1/2	0	0	2	1.6

	3-POINT											REBOUNDING													
YEAR	GP	GS	Min	Avg	FG	FGA	Рст	FG	FGA	Рст	FT	FTA	Рст	OFF	DEF	Тот	AVG	PF	FO	Ast	TO	BL	<u>( STL</u>	_ PTS	Avg
2019-20	30	0	272	9.1	27	51	.529	0	0	.000	12	32	.375	16	44	60	2.0	42	0	4	11	7	5	66	2.2
2020-21	17	0	150	8.8	8	20	.400	0	0	.000	11	18	.611	12	26	38	2.2	17	0	5	7	3	4	27	1.6
TOTAL	47	0	422	9.0	35	71	.493	0	0	.000	23	50	.460	28	70	98	2.1	59	0	9	18	10	9	93	2.0



# **#23 BRANDON ANGEL** -

Freshman | Forward | 6-8 | 215 San Diego, Calif. | Torrey Pines | Undeclared

# Three things to know...

- 1: 247Sports four-star recruit (#123). Top-25 rated forward nationally
- 2: Elite shooter in high school, can line up at either forward position. Chose Stanford over California and Wisconsin
- 3: All-CIF first team selection as a senior

## **FAST FIVE**

**Why Stanford?** Gives me the best opportunity to achieve all my goals, both on and off the court **Significance of jersey number:** I have always worn a number with a 3 in it, or numbers that add up to 3 **Favorite Movie:** American Made

**Favorite Album:** Feed the Streets II, by Roddy Rich, or Drip Season 3, by Gunna **Something people might not know:** My favorite thing outside of basketball is golf

# **ANGEL'S CAREER HIGHS**

Points	6, vs. Washington 1/7/21
FG	2, twice
FGA	5, twice
3FG	
3FGA	3, at Oregon 1/2/21
FT	2, vs. Washington State 1/9/21
FTA	2, vs. Washington State 1/9/21
Rebounds	2, five times
Assists	2, vs. USC 2/2/21
Blocks	1, at North Carolina A&T 12/6/20
Steals	1, three times
Minutes	15, vs. Washington State 1/9/21

# **ANGEL'S SEASON HIGHS**

Points 6, vs. Washington 1/7/2	1
FG2, twic	e
FGA5, twic	e
3FG 1, vs. Washington 1/7/2	1
3FGA 3, at Oregon 1/2/2	1
FT2, vs. Washington State 1/9/2	1
FTA2, vs. Washington State 1/9/2	1
Rebounds2, five time	S
Assists2, vs. USC 2/2/2	1
Blocks1, at North Carolina A&T 12/6/2	0
Steals	S
Minutes15, vs. Washington State 1/9/2	1

# **2020-21 GAME-BY-GAME**

Opponent	Date	GS	Min	FG-FGA	Pct	3FG-FGA	Pct	FT-FTA	Pct	O/D/T	Avg	PF	FO	A/T	В	S	P	Avg
vs. Alabama	11/30/20		3	0-1	.000	0-1	.000	0-0	.000	0/1/1	1.0	0	0	0/0	0	0	0	0.0
vs. North Carolina	12/01/20	DNP																
vs. Indiana	12/02/20	DNP																
at N.C. A&T	12/06/20		12	1-5	.200	0-2	.000	1-1	1.000	1/0/1	1.0	1	0	0/2	1	0	3	1.5
at CSUN	12/15/20	DNP																
vs. Arizona	12/19/20	DNP																
vs. CSU Bakersfield	12/21/20	DNP																
at Oregon	01/02/21		14	1-5	.200	0-3	.000	0-0	.000	1/1/2	1.3	1	0	1/1	0	1	2	1.7
at Oregon State	01/04/21		14	2-2	1.000	0-0	.000	0-0	.000	0/2/2	1.5	1	0	0/1	0	0	4	2.3
vs. Washington	01/07/21		13	2-3	.667	1-2	.500	1-1	1.000	0/0/0	1.2	3	0	0/1	0	0	6	3.0
vs. Washington St.	01/09/21		15	0-0	.000	0-0	.000	2-2	1.000	0/1/1	1.2	3	0	0/0	0	1	2	2.8
at Utah	01/14/21		9	1-1	1.000	0-0	.000	0-0	.000	0/0/0	1.0	1	0	0/0	0	0	2	2.7
at Colorado	01/16/21		14	0-3	.000	0-2	.000	0-0	.000	0/2/2	1.1	1	0	0/0	0	0	0	2.4
vs. UCLA	01/23/21		3	0-0	.000	0-0	.000	0-0	.000	0/0/0	1.0	0	0	0/0	0	0	0	2.1
at Arizona	01/28/21		10	0-3	.000	0-2	.000	0-0	.000	0/2/2	1.1	0	0	0/0	0	1	0	1.9
at Arizona State	01/30/21		8	0-1	.000	0-1	.000	0-0	.000	0/1/1	1.1	0	0	0/2	0	0	0	1.7
vs. USC	02/02/21		6	0-1	.000	0-0	.000	0-0	.000	0/2/2	1.2	3	0	2/0	0	0	0	1.6

								3-P	OINT					RE	BOUN	DING									
YEAR	GP	GS	Min	Avg	FG	FGA	Рст	FG	FGA	Рст	FT	FT/	А Рст	OF	f Def	Тот	Avg	PF	FO	Ast	TO	BL	STL	PTS	Avg
2020-21	12	0	121	10.1	7	25	.280	1	13	.077	4	4	1.000	2	12	14	1.2	14	0	3	7	1	3	19	1.6
TOTAL	12	0	121	10.1	7	25	.280	1	13	.077	4	4	1.000	2	12	14	1.2	14	0	3	7	1	3	19	1.6



# BESKIND'S CAREER HIGHS

Points3, vs. Long Beach St. 11/12/19
FG1, twice
FGA1, four times
3FG1, vs. Long Beach St. 11/12/19
3FGA1, three times
FT
FTA1, at North Carolina A&T 12/6/2
Rebounds 2, vs. Maryland Eastern Shore 11/19/19
Assists
Blocks1, vs. William & Mary 11/21/19
Steals
${\sf Minutes$

# **BESKIND'S SEASON HIGHS**

Points 2, at North Carolina A&T 12/6/20
FG 1, at North Carolina A&T 12/6/20
FGA
3FG
3FGA
FT
FTA 1, at North Carolina A&T 12/6/20
Rebounds1, at North Carolina A&T 12/6/20
Assists
Blocks
Steals
Minutes4, at Arizona State 1/30/21

# **#24 SAM BESKIND -**

Redshirt Sophomore | Guard | 6-4 | 190 Tuscon, Ariz. | Catalina Foothills | Management Science & Engineering

# Three things to know...

- 1: Walk-on, but earned scholarship for 2019-20 season on team's foreign trip to Italy
- 2: Off-ball guard, tough, hard-nosed shooter
- 3: Completed internship over the summer in 2019 with Home Court, working with basketball shot tracking

Career Accolades: 2020 Pac-12 Winter Academic Honor Roll

## **FAST FIVE**

Favorite class at Stanford: Perspectives on the Good Life

Most people might not know: Favorite sport to watch on TV is tennis.

**Who/what inspires you:** My mom, who was a walk-on at the University of Washington. She still holds the high jump record and is a member of their Hall of Fame. She is also the kindest person I know.

# **2020-21 GAME-BY-GAME**

Opponent	Date	GS	Min	FG-FGA	Pct	3FG-FGA	Pct	FT-FTA	Pct	O/D/T	Avg	PF	FO	A/T	В	S	P	Avg
vs. Alabama	11/30/20		2	0-0	.000	0-0	.000	0-0	.000	0/0/0	0.0	1	0	0/0	0	0	0	0.0
vs. North Carolina	12/01/20	DNP																
vs. Indiana	12/02/20	DNP																
at N.C. A&T	12/06/20		3	1-1	1.000	0-0	.000	0-1	.000	0/1/1	0.5	0	0	0/0	0	0	2	1.0
at CSUN	12/15/20	DNP																
vs. Arizona	12/19/20	DNP																
vs. CSU Bakersfield	12/21/20	DNP																
at Oregon	01/02/21	DNP																
at Oregon State	01/04/21	DNP																
vs. Washington	01/07/21		0	0-0	.000	0-0	.000	0-0	.000	0/0/0	0.3	0	0	0/0	0	0	0	0.7
vs. Washington St.	01/09/21		0	0-0	.000	0-0	.000	0-0	.000	0/0/0	0.3	0	0	0/0	0	0	0	0.5
at Utah	01/14/21		1	0-0	.000	0-0	.000	0-0	.000	0/0/0	0.2	0	0	0/0	0	0	0	0.4
at Colorado	01/16/21		1	0-0	.000	0-0	.000	0-0	.000	0/0/0	0.2	0	0	0/0	0	0	0	0.3
vs. UCLA	01/23/21	DNP																
at Arizona	01/28/21	DNP																
at Arizona State	01/30/21		4	0-1	.000	0-0	.000	0-0	.000	0/0/0	0.1	0	0	0/1	0	0	0	0.3
vs. USC	02/02/21		3	0-0	.000	0-0	.000	0-0	.000	0/0/0	0.1	0	0	0/0	0	0	0	0.3

								3-P	OINT					REE	BOUN	DING									
YEAR	GP	GS	Min	Avg	FG	FGA	Рст	FG	FGA	Рст	FT	FTA	Рст	OFF	DEF	Тот	Avg	PF	FO	Ast	TO	BLI	κ Stl	_ PTS	Avg
2018-19	1	0	1	1.0	0	0	.000	0	0	.000	0	0	.000	0	0	0	0.0	0	0	0	0	0	0	0	0.0
2019-20	14	0	30	2.1	1	3	.333	1	3	.333	0	0	.000	0	3	3	0.2	4	0	1	1	1	0	3	0.2
2020-21	8	0	14	1.8	1	2	.500	0	0	.000	0	1	.000	0	1	1	0.1	1	0	0	1	0	0	2	0.3
ΤΟΤΔΙ	23	0	45	2.0	2	5	.400	1	3	.333	0	1	.000	0	4	4	0.2	5	0	1	2	1	0	5	0.2



# **KISUNAS' CAREER HIGHS**

Points
FG4, four times
FGA7, vs. Santa Clara 11/16/19
3FG
3FGA
FT3, vs. North Carolina 12/1/20
FTA4, twice
Rebounds 10, vs. Santa Clara 11/16/19
Assists3, vs. Washington St. 1/11/20
Blocks
Steals3, vs. UNC Wilmington 12/1/19
Minutes 33, vs. UCLA 1/23/21

# **KISUNAS' SEASON HIGHS**

Points	9, vs. UCLA 1/23/21
FG	4, vs. UCLA 1/23/21
FGA	6, vs. UCLA 1/23/21
3FG	
3FGA	
FT	3, vs. North Carolina 12/1/20
FTA	4, vs. North Carolina 12/1/20
Rebounds	7, twice
Assists	2, three times
Blocks	2, at Arizona 1/28/21
Steals	2, vs. UCLA 1/23/21
Minutes	33, vs. UCLA 1/23/21

# **#32 LUKAS KISUNAS -**

Junior | Forward | 6-10 | 260 Vilnius, Lithuania | Brewster Academy (N.H.) | Psychology

# Three things to know...

- 1: Hard-nosed forward/center, terrific rebounder
- 2: Competed at 2017 FIBA U18 European Champioships in Slovakia, helping Lithuania to a third-place finish
- 3: Chose Stanford over Arizona and UConn

**Trending:** Excelled in first start of the year vs. UCLA, tying a career-high with nine points ... Averaging 2.9 offensive rebounds per 40 minutes.

#### **FAST FIVE**

Nickname: As a freshman, assistant coach Jesse Pruitt named me "Lucash"

Favorite class at Stanford: Psychology 1

Languages: Speaks Lithuanian and English, in addition to some Russian

Who/what inspires you: The chance to grow and get better as a person and as a player. I love progressing in life and taking a step forward every day.

Stranded on an island, can listen to one album: Until Death Call My Name by NBA YoungBoy

# **2020-21 GAME-BY-GAME**

	Opponent	Date	GS	Min	FG-FGA	Pct	3FG-FGA	Pct	FI-FIA	Pct	O/D/ I	Avg	PF	FO	A/ I	<u> </u>	5	Р_	Avg
ı	vs. Alabama	11/30/20		3	0-0	.000	0-0	.000	0-0	.000	0/1/1	1.0	0	0	0/0	0	0	0	0.0
ı	vs North Carolina	12/01/20		9	0-0	.000	0-0	.000	3-4	.750	1/1/2	1.5	1	0	0/0	1	0	3	1.5
ı	vs Indiana	12/02/20		8	1-1	1.000	0-0	.000	0-0	.000	0/1/1	1.3	2	0	0/0	0	0	2	1.7
ı	at N.C. A&T	12/06/20		12	0-1	.000	0-0	.000	0-0	.000	1/3/4	2.0	4	0	2/4	0	1	0	1.3
ı	at CSUN	12/15/20	DNP																
ı	vs. Arizona	12/19/20		6	0-0	.000	0-0	.000	0-0	.000	0/1/1	1.8	2	0	0/1	0	0	0	1.0
ı	vs. CSU Bakersfield	12/21/20		6	0-0	.000	0-0	.000	0-0	.000	0/0/0	1.5	3	0	0/2	1	0	0	0.8
ı	at Oregon	01/02/21		5	1-1	1.000	0-0	.000	0-0	.000	0/2/2	1.6	0	0	0/1	1	0	2	1.0
ı	at Oregon State	01/04/21		5	0-2	.000	0-0	.000	0-0	.000	1/1/2	1.6	0	0	0/0	0	0	0	0.9
ı	vs. Washington	01/07/21		5	0-2	.000	0-0	.000	0-0	.000	1/3/4	1.9	0	0	0/1	0	0	0	0.8
ı	vs. Washington St.	01/09/21		16	3-3	1.000	0-0	.000	0-0	.000	2/1/3	2.0	3	0	2/0	0	0	6	1.3
ı	at Utah	01/14/21		5	0-2	.000	0-0	.000	0-0	.000	1/0/1	1.9	2	0	0/0	0	0	0	1.2
ı	at Colorado	01/16/21		5	0-0	.000	0-0	.000	0-0	.000	0/1/1	1.8	1	0	1/0	1	0	0	1.1
ı	vs. UCLA	01/23/21	*	33	4-6	.667	0-0	.000	1-2	.500	5/2/7	2.2	3	0	2/1	0	2	9	1.7
ı	at Arizona	01/28/21	*	27	1-3	.333	0-0	.000	1-3	.333	0/4/4	2.4	3	0	1/2	2	1	3	1.8
	at Arizona State	01/30/21	*	18	1-2	.500	0-0	.000	0-0	.000	1/1/2	2.3	1	0	1/0	0	0	2	1.8
	vs. USC	02/02/21	*	31	1-3	.333	0-0	.000	1-2	.500	1/6/7	2.6	1	0	1/1	0	0	3	1.9

								3-P	OINT					REE	BOUN	DING									
YEAR	GP	GS	Min	Avg	FG	FGA	Рст	FG	FGA	Рст	FT	FTA	Рст	OFF	DEF	Тот	Avg	PF	FO	Ast	TO	BL	STL	<u>PTS</u>	<u>Avg</u>
2018-19	28	0	172	6.1	17	33	.515	0	0	.000	11	18	.611	16	33	49	1.8	30	0	4	10	7	1	45	1.6
2019-20	32	5	354	11.1	34	63	.540	0	0	.000	10	24	.417	38	53	91	2.8	50	1	19	39	9	7	78	2.4
2020-21	16	4	194	12.1	12	26	.462	0	0	.000	6	11	.545	14	28	42	2.6	26	0	10	13	6	4	30	1.9
ΤΩΤΔΙ	76	9	720	9.5	63	122	.516	0	0	.000	27	53	509	68	114	182	2.4	106	: 1	33	62	22	12	153	2.0



# 2020-21 Stanford Men's Basketball Team Game-by-Game All games

Page 1/1 **as of Feb 03, 2021** 

				Tota	l	3-Point	ers	Free th	rows		Rebo	unds								
Opponent	Date	Score		FG-FGA	PCT	3FG-FGA	PCT	FT-FTA	PCT	OFF	DEF	тот	AVG	PF	Α	то	BLK	STL	PTS	AVG
vs Alabama	11/30/2020	82-64	W	31-60	.517	8-15	.533	12-19	.632	8	39	47	47.0	18	15	22	5	8	82	82.0
vs North Carolina	12/01/2020	63-67	L	20-51	.392	5-20	.250	18-24	.750	6	17	23	35.0	19	9	13	7	14	63	72.5
vs Indiana	12/02/2020	63-79	L	19-53	.358	5-20	.250	20-26	.769	6	20	26	32.0	21	6	11	3	5	63	69.3
at N.C. A&T	12/06/2020	78-46	W	32-78	.410	8-28	.286	6-7	.857	20	38	58	38.5	14	19	13	6	8	78	71.5
at CSUN	12/15/2020	82-71	W	27-45	.600	4-13	.308	24-31	.774	8	29	37	38.2	17	14	18	4	7	82	73.6
Arizona	12/19/2020	78-75	W	29-55	.527	7-13	.538	13-22	.591	10	20	30	36.8	19	17	14	2	4	78	74.3
CSU Bakersfield	12/21/2020	63-50	W	20-44	.455	2-12	.167	21-34	.618	11	30	41	37.4	21	8	21	5	9	63	72.7
at Oregon	01/02/2021	56-73	L	21-52	.404	3-18	.167	11-17	.647	3	33	36	37.3	13	10	19	4	7	56	70.6
at Oregon St.	01/04/2021	81-71	W	28-54	.519	3-13	.231	22-30	.733	12	31	43	37.9	16	16	12	2	3	81	71.8
Washington	01/07/2021	91-75	W	34-66	.515	7-17	.412	16-20	.800	14	33	47	38.8	18	20	22	3	5	91	73.7
Washington St.	01/09/2021	75-60	W	28-57	.491	3-17	.176	16-21	.762	10	27	37	38.6	15	10	11	3	10	75	73.8
at Utah	01/14/2021	65-79	L	17-48	.354	9-18	.500	22-30	.733	6	20	26	37.6	27	12	14	3	7	65	73.1
at Colorado	01/16/2021	64-77	L	22-60	.367	5-18	.278	15-15	1.000	10	26	36	37.5	13	7	15	4	5	64	72.4
UCLA	01/23/2021	73-72	Wot	24-53	.453	5-18	.278	20-24	.833	9	23	32	37.1	12	15	13	2	10	73	72.4
at Arizona	01/28/2021	73-64	W	26-53	.491	7-17	.412	14-21	.667	5	25	30	36.6	15	12	12	5	8	73	72.5
at Arizona St.	01/30/2021	75-79	L	21-47	.447	2-15	.133	31-34	.912	10	24	34	36.4	17	9	20	2	8	75	72.6
Southern California	02/02/2021	66-72	L	27-52	.519	7-16	.438	5-8	.625	6	22	28	35.9	18	12	15	1	3	66	72.2
Total		1228		426-928	.459	90-288	.313	286-383	.747	154	457	611	35.9	293	211	265	61	121	1228	72.2
Opponents		1174		413-1021	.405	133-401	.332	215-292	.736	184	385	569	33.5	343	215	251	70	131	1174	69.1

# **Stanford Averages**

	Games Played	Points/ game	FG Pct	3FG Pct	FT Pct	Rebounds/ game	Assists/ game	Turnovers/ game	Assist/Turnover ratio	Steals/ game	Blocks/ game
ĺ	17	72.2	45.9	31.3	74.7	35.9	12.4	15.6	0.8	7.1	3.6



# 2020-21 Stanford Men's Basketball Combined Team Statistics All games

Page 1/1 **as of Feb 03, 2021** 

**Game Records** 

Record	Overall	Home	Away	Neutral
ALL GAMES	10-7	5-1	4-4	1-2
CONFERENCE	6-5	4-1	2-4	0-0
NON-CONFERENCE	4-2	1-0	2-0	1-2

Score by Periods

Team	1st	2nd	ОТ	тот
Stanford	553	660	15	1228
Opponents	508	652	14	1174

**Team Box Score** 

No Dieves				Tota	I	3-Poi	nt	F-Thr	ow		Rebo	ounds									
No. Player	GP-GS	MIN	AVG	FG-FGA	FG%	3FG-FGA	3FG%	FT-FTA	FT%	OFF	DEF	TOT	AVG	PF	DQ	Α	то	BLK	STL	PTS	AVG
13 DA SILVA, Oscar	17-17	545:13	32.1	115-197	.584	11-30	.367	80-104	.769	37	83	120	7.1	48	2	42	47	15	10	321	18.9
11 DELAIRE, Jaiden	14-11	357:23	25.5	67-135	.496	8-22	.364	44-55	.800	13	50	63	4.5	32	1	13	31	7	12	186	13.3
1 DAVIS, Daejon	7-6	209:51	30.0	29-70	.414	8-26	.308	26-33	.788	6	23	29	4.1	15	1	21	16	0	10	92	13.1
3 WILLIAMS, Ziaire	13-13	398:43	30.7	54-147	.367	18-56	.321	36-43	.837	10	64	74	5.7	34	2	36	45	8	14	162	12.5
2 WILLS, Bryce	9-9	251:59	28.0	34-61	.557	1-5	.200	15-35	.429	5	34	39	4.3	16	0	23	21	4	11	84	9.3
14 JONES, Spencer	16-16	452:40	28.3	41-100	.410	24-70	.343	14-23	.609	14	50	64	4.0	49	1	15	16	12	24	120	7.5
5 O'CONNELL, Michael	15-9	343:43	22.9	30-68	.441	8-27	.296	27-29	.931	8	33	41	2.7	20	1	37	15	2	15	95	6.3
20 TAITZ, Noah	17-0	294:23	17.3	19-62	.306	9-35	.257	11-15	.733	3	19	22	1.3	14	0	6	21	0	13	58	3.4
0 BEGOVICH, Neal	1-0	03:12	3.2	1-1	1.000	1-1	1.000	0-0	.000	0	1	1	1.0	0	0	0	0	0	0	3	3.0
10 MURRELL, Max	12-0	82:27	6.9	8-14	.571	1-3	.333	12-12	1.000	3	7	10	0.8	7	0	0	7	3	1	29	2.4
32 KISUNAS, Lukas	16-4	192:05	12.0	12-26	.462	0-0	.000	6-11	.545	14	28	42	2.6	26	0	10	13	6	4	30	1.9
22 KEEFE, James	17-0	149:10	8.8	8-20	.400	0-0	.000	11-18	.611	12	26	38	2.2	17	0	5	7	3	4	27	1.6
23 ANGEL, Brandon	12-0	120:11	10.0	7-25	.280	1-13	.077	4-4	1.000	2	12	14	1.2	14	0	3	7	1	3	19	1.6
24 BESKIND, Sam	8-0	14:58	1.9	1-2	.500	0-0	.000	0-1	.000	0	1	1	0.1	1	0	0	1	0	0	2	0.3
12 FITZMORRIS, Keenan	4-0	05:14	1.3	0-0	.000	0-0	.000	0-0	.000	0	1	1	0.3	0	0	0	0	0	0	0	0.0
21 BEGOVICH, Daniel	3-0	03:49	1.3	0-0	.000	0-0	.000	0-0	.000	0	1	1	0.3	0	0	0	1	0	0	0	0.0
Team										27	24	51					17				
Total	17	3425		426-928	.459	90-288	.313	286-383	.747	154	457	611	35.9	293	8	211	265	61	121	1228	72.2
Opponents	17	3425		413-1021	.405	133-401	.332	215-292	.736	184	385	569	33.5	343	2	215	251	70	131	1174	69.1

# **Team Statistics**

	STAN	OPI
Scoring	1228	1174
Points per game	72.2	69.1
Scoring margin	+3.2	-
Field goals-att	426-928	413-1021
Field goal pct	.459	.405
3 point fg-att	90-288	133-401
3-point FG pct	.313	.332
3-pt FG made per game	5.3	7.8
Free throws-att	286-383	215-292
Free throw pct	.747	.736
F-Throws made per game	16.8	12.6
Rebounds	611	569
Rebounds per game	35.9	33.5
Rebounding margin	+2.5	-
Assists	211	215
Assists per game	12.4	12.6
Turnovers	265	251
Turnovers per game	15.6	14.8
Turnover margin	-0.8	-
Assist/turnover ratio	0.8	0.9
Steals	121	131
Steals per game	7.1	7.7
Blocks	61	70
Blocks per game	3.6	4.1
Winning streak	0	
Home win streak	0	
Attendance	4	C
Home games-Avg/Game	6-1	8-0
Neutral site-Avg/Game	-	3-0

## **Team Results**

eam Results				
Date	Opponent		Score	Att.
11/30/2020	vs Alabama	w	82-64	0
12/01/2020	vs North Carolina	L	63-67	0
12/02/2020	vs Indiana	L	63-79	0
12/06/2020	at N.C. A&T	w	78-46	0
12/15/2020	at CSUN	w	82-71	0
12/19/2020	Arizona	w	78-75	0
12/21/2020	CSU Bakersfield	w	63-50	0
01/02/2021	at Oregon	L	56-73	0
01/04/2021	at Oregon St.	w	81-71	0
01/07/2021	Washington	w	91-75	1
01/09/2021	Washington St.	w	75-60	1
01/14/2021	at Utah	L	65-79	0
01/16/2021	at Colorado	L	64-77	0
01/23/2021	UCLA	Wot	73-72	1
01/28/2021	at Arizona	w	73-64	0
01/30/2021	at Arizona St.	L	75-79	0
02/02/2021	Southern California	L	66-72	1



# 2020-21 Stanford Men's Basketball Combined Team Statistics In Conference games

Page 1/1 as of Feb 03, 2021

**Game Records** 

Record	Overall	Home	Away	Neutral
ALL GAMES	6-5	4-1	2-4	0-0
CONFERENCE	6-5	4-1	2-4	0-0
NON-CONFERENCE	0-0	0-0	0-0	0-0

Score by Periods

Team	1st	2nd	ОТ	тот
Stanford	356	426	15	797
Opponents	341	442	14	797

**Team Box Score** 

	<b>DI</b>				Tota	ıl	3-Poi	nt	F-Thr	ow		Rebo	ounds									
NO.	Player	GP-GS	MIN	AVG	FG-FGA	FG%	3FG-FGA	3FG%	FT-FTA	FT%	OFF	DEF	тот	AVG	PF	DQ	Α	то	BLK	STL	PTS	AVG
13	DA SILVA, Oscar	11-11	368:25	33.5	75-138	.543	6-19	.316	54-74	.730	25	60	85	7.7	32	1	28	32	7	5	210	19.1
11	DELAIRE, Jaiden	11-10	314:42	28.6	60-122	.492	7-21	.333	40-49	.816	11	43	54	4.9	26	1	10	28	6	9	167	15.2
3	WILLIAMS, Ziaire	7-7	225:04	32.2	30-77	.390	13-34	.382	21-27	.778	4	31	35	5.0	17	1	25	25	4	9	94	13.4
1	DAVIS, Daejon	3-2	76:08	25.4	10-25	.400	3-11	.273	11-15	.733	2	8	10	3.3	8	1	9	8	0	4	34	11.3
2	WILLS, Bryce	3-3	75:28	25.2	11-23	.478	0-2	.000	6-9	.667	3	8	11	3.7	4	0	10	7	1	3	28	9.3
14	JONES, Spencer	10-10	278:18	27.8	31-66	.470	17-43	.395	7-13	.538	8	30	38	3.8	33	1	9	10	5	11	86	8.6
5	O'CONNELL, Michael	10-8	301:14	30.1	26-56	.464	6-21	.286	25-27	.926	5	31	36	3.6	17	1	34	10	1	14	83	8.3
20	TAITZ, Noah	11-0	198:22	18.0	9-34	.265	5-19	.263	5-6	.833	2	12	14	1.3	9	0	2	13	0	7	28	2.5
10	MURRELL, Max	6-0	51:32	8.6	4-5	.800	0-0	.000	7-7	1.000	1	4	5	0.8	3	0	0	4	2	1	15	2.5
32	KISUNAS, Lukas	11-4	153:29	14.0	11-24	.458	0-0	.000	3-7	.429	12	22	34	3.1	16	0	8	7	4	3	25	2.3
23	ANGEL, Brandon	10-0	105:14	10.5	6-19	.316	1-10	.100	3-3	1.000	1	11	12	1.2	13	0	3	5	0	3	16	1.6
22	KEEFE, James	11-0	65:56	6.0	4-7	.571	0-0	.000	3-5	.600	4	9	13	1.2	5	0	2	5	1	1	11	1.0
12	FITZMORRIS, Keenan	2-0	00:37	0.3	0-0	.000	0-0	.000	0-0	.000	0	1	1	0.5	0	0	0	0	0	0	0	0.0
21	BEGOVICH, Daniel	2-0	00:37	0.3	0-0	.000	0-0	.000	0-0	.000	0	0	0	0.0	0	0	0	0	0	0	0	0.0
24	BESKIND, Sam	6-0	09:56	1.7	0-1	.000	0-0	.000	0-0	.000	0	0	0	0.0	0	0	0	1	0	0	0	0.0
Tea	m										17	14	31					12				
Tot	al	11	2225		277-597	.464	58-180	.322	185-242	.764	95	284	379	34.5	183	6	140	167	31	70	797	72.5
Op	ponents	11	2225		279-659	.423	94-268	.351	145-188	.771	112	246	358	32.5	211	1	144	150	46	83	797	72.5

## **Team Statistics**

	STAN	OPF
Scoring	797	797
Points per game	72.5	72.5
Scoring margin	0.0	-
Field goals-att	277-597	279-659
Field goal pct	.464	.423
3 point fg-att	58-180	94-268
3-point FG pct	.322	.351
3-pt FG made per game	5.3	8.5
Free throws-att	185-242	145-188
Free throw pct	.764	.771
F-Throws made per game	16.8	13.2
Rebounds	379	358
Rebounds per game	34.5	32.5
Rebounding margin	+1.9	-
Assists	140	144
Assists per game	12.7	13.1
Turnovers	167	150
Turnovers per game	15.2	13.6
Turnover margin	-1.5	-
Assist/turnover ratio	0.8	1.0
Steals	70	83
Steals per game	6.4	7.5
Blocks	31	46
Blocks per game	2.8	4.2
Winning streak	0	-
Home win streak	0	-
Attendance	4	0
Home games-Avg/Game	5-1	6-0
Neutral site-Avg/Game	-	0-0

## **Team Results**

realli nesults				
Date	Opponent		Score	Att.
12/19/2020	Arizona	W	78-75	0
01/02/2021	at Oregon	L	56-73	0
01/04/2021	at Oregon St.	w	81-71	0
01/07/2021	Washington	W	91-75	1
01/09/2021	Washington St.	w	75-60	1
01/14/2021	at Utah	L	65-79	0
01/16/2021	at Colorado	L	64-77	0
01/23/2021	UCLA	Wot	73-72	1
01/28/2021	at Arizona	w	73-64	0
01/30/2021	at Arizona St.	L	75-79	0
02/02/2021	Southern California	L	66-72	1




Neal 0 Begovich

F • 6-9 • 225 • R-Fr. San Francisco, Calif. St. Ignatius College Prep



Daejon 1 **Davis** 

G • 6-3 • 190 • Sr. © Seattle, Wash. Garfield



**Bryce** 2 Wills

G • 6-6 • 205 • Jr. © White Plains, N.Y. Iona Preparatory School




**Ziaire** 3 **Williams** 

F • 6-8 • 185 • Fr. Lancaster, Calif. Sierra Canyon




**Michael** 5 O'Connell

G • 6-2 • 185 • Fr. Mineola, N.Y. Blair Academy (N.J.)




Max 10 Murrell

F • 6-9 • 210 • Fr. Omaha, Neb. Millard North



**Jaiden** 11 **Delaire** 

F • 6-9 • 210 • Jr. North Granby, Conn. **Granby Memorial** 



Keenan 12 **Fitzmorris** 

C • 7-0 • 230 • R-So. Overland Park, Kan. New Hampton School (N.H.)



Oscar 13 da Silva

F • 6-9 • 230 • Sr. © Munich, Germany Ludwig Gymnasium



**Spencer** 14 **Jones** 

F • 6-7 • 225 • So. Roeland Park, Kan. Bishop Miege



Noah 20 **Taitz** 

G • 6-3 • 185 • Fr. Las Vegas, Nev. Bishop Gorman



**Daniel** 21 **Begovich** 

G • 6-5 • 205 • Sr. San Francisco, Calif. St. Ignatius College Prep



**James** 22 Keefe

F • 6-9 • 220 • So. Los Angeles, Calif. Loyola



**Brandon** 23 **Angel** 

F • 6-8 • 215 • Fr. San Diego, Calif. **Torrey Pines** 



Sam 24 **Beskind** 

G • 6-4 • 190 • R-So. Tucson, Ariz. Catalina Foothills



Lukas 32 **Kisunas** 

F • 6-10 • 260 • Jr. Vilnius, Lithuania Brewster Academy (N.H.)



**Jerod** Haase

Anne and Tony Joseph Director of Men's Basketball



Jeff Wulbrun

James C. Gaither Associate Head Coach of Men's Basketball



**Adam** Cohen

Associate **Head Coach** 



Jesse **Pruitt** 

Assistant Coach



**David Berkun** 

Director of Operations



Tom Orlich

Assistant to the **Head Coach** 




Camryn Crocker

Director of Player Development



Mike Chatman

Coach



Sports Performance Program Assistant