

STANFORD MEN'S BASKETBALL







@STANFORDMBB #GOSTANFORD

CONTACT: Zach Reynolds | 541.419.0615 | zreynold@stanford.edu

2020-21 SCHEDULE AND RESULTS

	ER Utah Valley #RV/25 Alabama (1)	Canceled W, 82-64	P12NET ESPN2
DECEMBE 1 (Tue.) 2 (Wed.) 6 (Sun) 7 (Mon.) 9 (Wed.) 15 (Tue.) 19 (Sat.) 21 (Mon.)	#14/16 North Carolina (: Indiana (1) at North Carolina A&T Cal Poly Loyola Marymount at CSU Northridge • Arizona (2)	1) L, 63-67 L, 63-79 W, 78-46 Canceled Canceled W, 82-71 W, 78-75 Canceled W, 63-50	ESPN ESPN3 P12NET P12NET ESPN3 P12NET P12NET
JANUARY 2 (Sat.) 4 (Mon) 7 (Thu) 9 (Sat) 14 (Thu) 16 (Sat) 23 (Sat) 28 (Thu) 30 (Sat)	• at #21/17 Oregon • at Oregon State ^ • Washington (2) • Washington State (2) • at Utah ^ • at Colorado	L, 56-73 W, 81-71 W, 91-75 W, 75-60 L, 65-79 L, 64-77 , 73-72 (ot) W, 73-64 L, 75-79	ESPN2 P12NET FS1 P12NET ESPN2 P12NET FOX ESPN2 ESPN2
FEBRUAR 2 (Tue) 4 (Thu.) 7 (Sun.) 11 (Thu.)	• USC ^ • at California • California ^	L, 66-72 W, 70-55 W, 76-70 L, 51-69	FS1 ESPN2 FS1 ESPN2

MARCH

3 (Wed.)	at #RV/24 USC ^	7:30 p.m.	FS1
10-13	Pac-12 Tournament (3)	ESPN,	/P12NET

20 (Sat) • at Washington State ^ L, 85-76 (3ot) ESPN2

W, 73-66 P12NET

L, 62-73 P12NET

ESPNU

W, 79-61

L. 68-71

• Pac-12 game

13 (Sat) • Utah

25 (Thu) • Oregon

18 (Thu) • at Washington

27 (Sat) • Oregon State

Bold indicates home game (1) Camping World Maui Invitational at Asheville, N.C.

(2) at Kaiser Permanente Arena, Santa Cruz, Calif. (3) Pac-12 Tournament at Las Vegas, Nev. ^ postponed or moved from original date: at USC (Dec. 13, Feb. 22), at OSU (Dec. 31), at Utah (Jan. 13), vs. USC (Jan. 21), at WSU (Feb. 21), vs. Cal (March 6)

All times listed PT



STANFORD

14-11, 10-9 Pac-12 VS.



#RV/24 USC 19-6, 13-5 Pac-12

GAME INFORMATION

Date	March 3, 2021
Tip-Off Time	7:30 p.m.
Venue	Galen Center
TV	FS1
Talent Jo	sh Appel, Doug Gottlieb
Stanford Radio GoStan	ford.com & TuneIn App
Talent	Scott Reiss, John Platz
All-Time Series	Stanford trails, 127-128
Last Meeting	L, 66-72 (Feb. 2, 2021)
Streak	L2

SETTING THE SCENE

Bringing a close to the regular season, Stanford men's basketball heads to Los Angeles for a Wednesday, March 3 contest with USC. The 7:30 p.m. contest will air on FS1.

THE OPENING TIP

- Stanford is 14-11 (10-9 Pac-12) on the season, with conference wins vs. Arizona (twice), Oregon State, Washington (twice), Washington State, UCLA, California (twice) and Utah.
- Senior captain Oscar da Silva is stating his case as the Pac-12's top player, averaging 18.9 points, 7.1 rebounds and 2.5 assists per night in league play.
- The team has controlled the paint in Pac-12 games, ranking first with a 54.8 percent mark from the field on two-point shots, while allowing just 45.7% on the opposite end, which ranks second in the league.
- The Cardinal leads the Pac-12 with four quadrant one wins, one more than USC, Oregon and Colorado.
- Stanford was the final power conference program to play at its home facility this season. The Cardinal is also one of two power conference teams to boast multiple road wins in non-conference play, joining Oklahoma State, and leads the power conferences in playing 19 road + neutral games.
- Jaiden Delaire has emerged as one of the most improved players in the Pac-12, averaging 13.8 points per game in conference action. He has reached double-figure scoring in 13 of the last 16 games, including threestraight with 20 or more points from Jan. 28-Feb. 2.

BUILDING A RESUME

Stanford is one of just 11 teams nationally with at least four O1 wins and six road wins, joining Gonzaga. Michigan, Baylor, Illinois, Iowa, Alabama, Ohio State, West Virginia, Creighton and Oklahoma State. In ESPN's most recent bracketology, each of the other 10 teams were seeded a five seed or higher. Only 26 teams have at least four Q1 wins in the country, while Stanford is the only program in the Pac-12 to reach the threshold. Wednesday's bout at USC gives the Cardinal an opportunity for its fifth Q1 win, which through games of March 1, give the team an opportunity to join 18 teams at that threshold.

		POSSIBLE STARTERS						
No.	Player	Pos	. Ht.	Wt.	Yr.	PPG	RPG	APG
1	Daejon Davis	G	6-3	190	Sr.	11.2	3.5	3.1
5	Michael O'Connell	G	6-2	185	Fr.	6.7	3.0	3.0
11	Jaiden Delaire	F	6-9	210	Jr.	12.8	4.0	1.0
14	Spencer Jones	F	6-7	225	So.	8.2	3.8	1.0
32	Lukas Kisunas	F	6-10	260	Jr.	3.3	3.4	0.5
OFF THE BENCH								
0	Neal Begovich	F	6-9	225	R-Fr.	2.5	0.5	0.0
2	Bryce Wills	G	6-6	205	Jr.	7.4	3.8	2.2
3	Ziaire Williams	F	6-8	185	Fr.	11.2	4.7	2.3
10	Max Murrell	F	6-9	210	Fr.	2.1	0.8	0.1
12	Keenan Fitzmorris	С	7-0	230	R-So.	0.0	0.3	0.0
13	Oscar da Silva	F	6-9	230	Sr.	18.8	6.8	2.4
20	Noah Taitz	G	6-3	185	Fr.	3.4	1.1	0.3
21	Daniel Begovich	G	6-5	205	Sr.	0.0	0.3	0.0
22	James Keefe	F	6-9	225	So.	1.3	1.9	0.3
23	Brandon Angel	F	6-8	215	Fr.	1.5	1.1	0.2
24	Sam Beskind	G	6-4	190	R-So.	0.3	0.1	0.0
						*Sta	arters based o	n last game

ANNE AND TONY JOSEPH DIRECTOR OF MEN'S BASKETBALL JEROD HAASE

In four seasons as Stanford's Anne and Tony Joseph Director of Men's Basketball, Jerod Haase has instilled an invested, tough and selfless attitude into the program.



Since arriving on The Farm, the Cardinal has won 68 games, recorded its best conference finish and most league wins in a decade and earned a postseason berth for the first time in three years.

Stanford finished 20-12 overall in 2019-20, and remained solidly in contention for an NCAA Tournament berth throughout a season shortened by the COVID-19 global pandemic. Boasting the nation's No. 16-ranked scoring defense (KenPom No. 7), the Cardinal also shot its highest field goal percentage (.469) since 2003-04.

Fueled by back-to-back top-25 recruiting classes, Haase's 2018-19 squad featured freshmen and sophomores accounting for 80 percent of the scoring and rebounding. With one of the youngest rosters in the nation, Stanford won 15 games facing one of the toughest road schedules in Division I.

In 2017-18, Haase guided Stanford to a third-place finish in the Pac-12 with 11 conference wins, the program's highest finish and most league victories in 10 seasons. Competing without two starters for half the season, Stanford won 19 games overall and earned a postseason berth for the first time in three years with a second-round appearance in the NIT.

Several players have flourished under Haase's tutelage. KZ Okpala became Stanford's latest NBA Draft pick in 2019. Along with Okpala's first team all-conference selection and Josh Sharma's All-Pac-12 nod, Reid Travis was a two-time First Team All-Pac-12 selection in 2018 and a two-time NABC All-District pick. Dorian Pickens was named an all-conference player for his performance on the court and the Pac-12 Scholar-Athlete of the Year for his efforts in the classroom in 2018.

During Haase's first season in 2016-17, Stanford posted 14 wins against a challenging schedule and finished among the nation's top-10 percent in the classroom. Haase was appointed Stanford's 18th head coach in school history on March 25, 2016.

At UAB, Haase led the Blazers to the 2016 regularseason Conference USA championship and the program's 15th all-time NCAA Tournament berth in 2015. Haase was 80-53 overall in four seasons while improving the Blazers' win total every year.

Prior to UAB, Haase played for Roy Williams at Kansas and spent 13 years on Williams' staff with the Jayhawks and Tar Heels. Haase is a 1997 graduate of Kansas with a degree in business administration.

YEAR	SCHOOL	OVERALL	POSTSEASON
2012-13	UAB	16-17	-
2013-14	UAB	18-13	-
2014-15	UAB	20-16	NCAA Third Round
2015-16	UAB	26-7	NIT First Round
2016-17	Stanford	14-17	-
2017-18	Stanford	19-16	NIT Second Round
2018-19	Stanford	15-16	-
2019-20	Stanford	20-12	Postseason Canceled
2020-21	Stanford	14-11	
	OVR at Stanford at UAB	162-125 82-72 80-53	3 appearances 1 appearance 2 appearances

THE NET RESULT

Stanford debuted at No. 55 in the first edition of the NCAA's NET rankings released on Jan. 4, and currently stands at No. 63 as of March 2. Stanford is the sixth-highest rated team in the Pac-12, following Colorado (12), USC (25), Oregon (36), UCLA (39) and Arizona (49).

- vs. Quad 1: 4-5 (wins over Alabama, UCLA and Arizona (2x))
- vs. Quad 2: 1-5 (win Oregon State)
- vs. Quad 3: 5-0 (wins over Washington State, Washington, Utah, CSU Bakersfield and Cal)
- vs. Quad 4: 4-0 (wins over Washington, Cal, CSUN and NC A&T)

ELITE COMPANY

Senior captain Oscar da Silva is posting numbers that rival the best in all of college basketball this season. He is the only player nationally averaging at least 18.0 points, 6.5 rebounds and 2.0 assists per game while shooting 55% or better from the field. He is one of seven players nationally averaging at least 18.5 points while shooting 55% or better, joining three likely All-Americans in Luka Garza (Iowa), Corey Kispert and Drew Timme (Gonzaga), Matthew Hurt (Duke) and mid-major stars Taevion Kinsey (Marshall) and Ryan Davis (Vermont). He has the second-highest field goal percentage in the group at 58.0 percent from the floor.

EXTENDED ROAD TRIP

Stanford played its first 16 games away from Maples Pavilion & Stanford's campus to start the season, doing so for the first time in program history. Stanford's previous road trip lasted 24 days, as the team has temporarily relocated out of Santa Clara County, and the second trip stood at 35 days, with the team staying on the road for 59 of 64 days, from Nov. 27 to Jan. 30.

MCDONALD'S ALL-AMERICAN GAME

Stanford signee Harrison Ingram became the ninth recruit in program history to earn a spot on the McDonald's All-American game roster, while the Cardinal has a participant for the second-straight year the first time in program history to accomplish the feat in back-to-back years. Ingram joins Ziaire Williams (2020), Reid Travis (2014), Brook and Robin Lopez (2006), Josh Childress (2001), Casey Jacobsen (1999) and Jarron and Jason Collins (1997) as Stanford athletes with the honor.

THE OSCAR GOES TO...

Oscar da Silva, the Pac-12's second-leading scorer, is one of three Pac-12 players this season to have two or more 30-point outings (32 at CSUN, Dec. 15 & 31 at Oregon State, Jan. 4) and he ranks third with 10 20-point outings. da Silva has finished in double figures in all but one game this season. He is the first Stanford player with multiple 30-point outings in the same season since Chasson Randle had four in 2014-15, and he joins Landry Fields (3, 2009-10), Brook Lopez (4, 2007-08) and Anthony Goods (2, 2006-07) in having multiple 30-point games since 2006.

da Silva ranks in the top five in the conference in scoring, rebounding and field goal percentage, and he leads the league in total points, field goals made and free throws made. He is the one of two players with six double-doubles in Pac-12 play, joining Evan Mobley (USC).

AT THE BUZZER

Noah TAITZ

Daniel & Neal BEGOVICH

Taking down #24/20 UCLA, 73-72 (ot), on Jan. 23, Stanford earned its first win at the buzzer since Jan. 7, 2018, when Daejon Davis scored from beyond midcourt against USC. Below the basket with 0.8 seconds to go, Oscar da Silva scored the final two of his 26 points when he scored on a layup as time expired.

	2020-21 ROSTER							
No.	Player	Pos.	Ht.	Wt.	Yr.	Major		Hometown (High School)
0	Neal Begovich	F	6-9	225	R-Fr.	Undeclared	San Francisco	o, Calif. (St. Ignatius College Prep)
1	Daejon Davis	G	6-3	190	Sr.	Communicati	on	Seattle, Wash. (Garfield)
2	Bryce Wills	G	6-6	205	Jr.	Sociology	White Plai	ins, N.Y. (Iona Preparatory School)
3	Ziaire Williams	F	6-8	185	Fr.	Undeclared		Lancaster, Calif. (Sierra Canyon)
5	Michael O'Connel	l G	6-2	185	Fr.	Undeclared	M	ineola, N.Y. (Blair Academy (N.J.))
10	Max Murrell	F	6-9	210	Fr.	Undeclared		Omaha, Neb. (Millard North)
11	Jaiden Delaire	F	6-9	210	Jr.	Communicati	on North	Granby, Conn. (Granby Memorial)
12	Keenan Fitzmorris	s F	7-0	230	R-So.	Psychology	Overland Park, K	Kan. (New Hampton School (N.H.))
13	Oscar da Silva	F	6-9	230	Sr.	Biology	Munic	h, Germany (Ludwig Gymnasium)
14	Spencer Jones	F	6-7	225	So.	Undeclared	F	Roeland Park, Kan. (Bishop Miege)
20	Noah Taitz	G	6-3	185	Fr.	Undeclared		Las Vegas, Nev. (Bishop Gorman)
21	Daniel Begovich	G	6-5	205	Sr.	Economics	San Francisco	o, Calif. (St. Ignatius College Prep)
22	James Keefe	F	6-9	225	So.	Undeclared		Los Angeles, Calif. (Loyola)
23	Brandon Angel	F	6-8	215	Fr.	Undeclared		San Diego, Calif. (Torrey Pines)
24	Sam Beskind	G	6-4	190	R-So.	Management :	Sci. and Engineering	Tucson, Ariz. (Catalina Foothills)
32	Lukas Kisunas	F	6-10	260	Jr.	Psychology	Vilnius, Lith	huania (Brewster Academy (N.H.))
					PF	RONUNCIATIO	ON GUIDE	
JEF	ROD HAASE		Jare	ed rh	ymes w	ith pass [DAEJON Davis	DAY-jhon
ZIA	IRE Williams					Zy-air N	Max MURRELL	Mearl (rhymes with pearl)

Tates

BEG-oh-vitch

Lukas KISUNAS

kah-SOON-us

ATTACK FOR MY TEAMMATE

Stanford is 12-3 this season when multiple players tally at least three assists - a mark that has held true in all but two of its wins. Stanford has recorded at least 15 assists in five of its Pac-12 wins, including a season-high 20 as a team against Washington on Jan. 7 and 19 last Saturday vs. Utah on Feb. 13. Five players average multiple assists per game, led by Daejon Davis' 3.4 per appearance.

HERE COMES JONES

Spencer Jones has returned to form since departing Asheville, North Carolina, shooting 42.9 percent from 3-point range while averaging 8.9 points per game. He ranks seventh in the Pac-12 in conference play with a 42.4 percent clip from 3-point range, and third among players with at least two made threes per game. Jones tied a career-high on Jan. 7 with 18 points against Washington, and has finished in double figures seven times in conference play. He's up to 38.4 percent from deep on the season.

FRESH PRINCE OF DELAIRE

Jaiden Delaire has made the most of his opportunity in Pac-12 play, averaging 13.8 points and 4.2 rebounds per game, including six outings with at least 19 points. Delaire, who tallied three straight games with 20 or more points from Jan. 28-Feb. 2, has improved to 12.8 points per game on the season. He ranks 15th in the Pac-12 in scoring in conference play, and 17th overall. Among the top-20 scorers in the conference, he joins Noah Williams (WSU) and Jarod Lucas (OSU) in doubling their scoring average from a season ago.

PAC-12 WEEKLY HONORS

Michael O'Connell became the third Stanford player honored with a Pac-12 weekly award on Feb. 1, earning Freshman of the Week after his strong performances at Arizona and Arizona State. He averaged 13.0 points, 3.5 rebounds and 3.5 assists per game against Arizona and Arizona State, with a 7 to 1 assist to turnover ratio. He joined Oscar da Silva (Player of the Week, twice) and Ziaire Williams (Rookie of the Week, once) with Pac-12 accolades this season.

O'Connell has been one of the top freshman guards in the conference this season, averaging 7.9 points per game against Pac-12 foes. Only Josh Christopher (ASU) and Bennedict Mathurin (ARI) average more per game in league play among first year guards, while O'Connell leads all freshman point guards.

CLIMBING THE RECORD BOOKS

Oscar da Silva has moved into 16th all-time in scoring at Stanford, and is just seven points from moving into 15th. He also stands eighth in blocks, 13th in made field goals, 13th in minutes played, 15th in rebounds, 15th in games started and is on pace to finish 14th in field goal percentage. Daejon Davis, meanwhile, ranks fifth all-time at Stanford in steals and sixth in assists, and will crack the top-15 for minutes played and games started by the end of the season.

TRIPLE DOUBLE

Ziaire Williams led a high octane offensive effort against Washington on Jan. 7 with the second triple-double in program history, and the first using assists as one of the categories. He finished with 12 points, 12 rebounds and 10 assists, becoming the fifth freshman in Pac-12 history to tally a triple-double. The first Stanford triple-double came on Jan. 25, 2007, when Brook Lopez had 18 points, 11 rebounds and 12 blocks vs. USC. Williams' triple-double is the first in any conference matchup since Lopez's effort in 2007, and he earned the Naismith Trophy Player of the Week Award on Jan. 11 for the performance.

TROJAN WAR

Stanford and USC have played tight contests in recent years, with five of the last six meetings decided by six points or fewer. USC has won the last two battles, while Stanford will look for its first win at the Galen Center since 2015. This is the fourth attempt to play the Trojans this year, as previous bouts were canceled due to positive tests within the USC program. The Cardinal was originally supposed to play USC in Los Angeles on Dec. 13, which would have been the Pac-12 opener for both programs.

FLOOR BURNS

During his playing career at Kansas, Jerod Haase was known for his energy and passion on the court. Whether it be diving for loose balls or taking charges, Haase's trademark hustle was always on display. During his time with the Jayhawks, the "floor burns" statistic was created in his honor and is still tracked by the program. Haase totaled 167 floor burns during the 1996-97 season. Stanford's individual 2020-21 totals (264 combined) are as follows:

Oscar da Silva	67	Michael O'Connell	13
Spencer Jones	35	James Keefe	10
Bryce Wills	29	Brandon Angel	5
Lukas Kisunas		Max Murrell	3
Daejon Davis	27	Noah Taitz	2
Ziaire Williams		Sam Beskind	1
Jaiden Delaire	20	Keenan Fitzmorris	1

2020-21 PAC-12 STANDINGS

	CON	IFER	ENCE	0	VERALL
TEAM	W	L	PCT.	W	L PCT
1UCLA	13.	4	765	17	6739
2Oregon	12 .	4	750	17	5773
3USC	13	5	722	19	6760
4Colorado	13	6	684	19	7731
5Arizona	11	9	550	17	9654
6 Stanford	10.	9 .	526 .	14	. 11 . 560
7Oregon St	9	9	500	13	11542
8Arizona St	7	8	467	10	11476
9Utah	7	10 .	412	10	11476
10Washington St	7	12 .	368	14	12538
11Washington	4	16 .	200	5	20200
12California	3	17 .	150	8	19296
*Through March 1					

INSIDE THE SERIES - USC

Series HistoryStreak	•
Last 5 Meetings	1-4
Last 10 Meetings	5-5
Under Jerod Haase	
Biggest Win	43 (111-68), 1999-00
Biggest Loss	37 (56-93), 1952-53
Most Points Scored	111 (1999-00)
Most Points Allowed	105 (1976-77)

STANFORD QUICK FACTS

Home Arena Maples Pavilion
Opened
Capacity
Record at Maples555-226 (.713)
Conference Record at Maples280-174 (.620)
Anne and Tony Joseph Director of
Men's Basketball Jerod Haase
Alma Mater Kansas '97
Record at Stanford82-72 (5th year)
Overall162-125 (9th year)
James C. Gaither Associate Head Coach of
Men's Basketball Jeff Wulbrun (5th year)
Associate Head Coach Adam Cohen (5th year)
Assistant CoachJesse Pruitt (5th year)
Assistant to the Head Coach . Tom Orlich (5th year)
Director of Operations David Berkun (5th year)
Player DevelopmentCamryn Crocker (2nd year)
Athletic TrainerDominic Vincentini (5th year)
Sports Performance Mike Chatman (2nd year)
Program Assistant Jack Frost (2nd year)
Asst. Dir. of Operations Caleb Feist (2nd year)
Captains Oscar da Silva, Bryce Wills
First Season
All-Time Record
NCAA Championships
NCAA Final Four
NCAA Appearances 17 (1942, '89, '92, '95, '96, '97,

NIT Championships 3 (1991, 12, '15)

NIT Appearances. 9 (1988, '90, '91, '94, '06, '12, '13,

'98, '99, '00, '01, '02, '03, '04, '05, '07, '08, '14)

STANFORD IN 2020-21 WHEN...

Overall14-11
Pac-12
Non-Conference4-2
Home Games2-4
On The Road6-5
On Neutral Courts6-2
In Santa Cruz5-0
vs. AP Ranked Opponents1-2
vs. Coaches Ranked Opponents2-2
When Leading At Halftime12-5
When Trailing At Halftime0-6
When Tied At Halftime2-0
In Overtime 0-0
When Scoring Less Than 60 Points0-2
When Scoring 60-69 Points1-7
When Scoring 70-79 Points9-2
When Scoring 80+ Points4-0
· ·
When Opponent Scores Less Than 40 Points0-0
When Opponent Scores 40-49 Points1-0
When Opponent Scores 50-59 Points2-0
When Opponent Scores 60-69 Points5-2
When Opponent Scores 70+ Points6-9
When Shooting 50% or Better9-2
When Shooting Under 50%5-9
When Shooting 35% or Better From 35-5
When Shooting Under 35% From 39-6
When Shooting 75% or Better From FT Line5-5
When Shooting Under 75% From FT Line9-6
When shooting onder 13/01101111 Entermining o
When Outrebounding Opponent11-2
When Being Outrebounded
When Rebounds are Even0-0
When Committing Less Than 15 Turnovers9-5
When Committing 15 or More Turnovers5-6
•
In Games Decided By 1-3 Points2-1
In Games Decided By 4-9 Points 3-4
In Games Decided By 10-19 Points8-6
In Games Decided By 20 Or More Points1-0
,
In Morning Games0-0
In Afternoon Games6-7
In Night Games8-4
Weekday Games (Monday-Thursday)8-6
Friday Games0-0
Saturday Games4-5
Sunday Games2-0
November1-0
December4-2
January5-4
February4-5
March
When Wearing White 3-4
When Wearing Cardinal3-5
When Wearing Black3-1
When Wearing Gray5-1
<u> </u>

BY THE NUM	IRFDS	
DOUBLE-DOUBLES	2020-21	
Oscar da Silva Daejon Davis	6	13 3
bacjon bavis		3
TRIPLE-DOUBLES	2020-21	CAREER
Ziaire Williams	1	1
20+ POINT GAMES	2020-21	CAREER
Oscar da Silva	10	21
Jaiden Delaire	4	5
Michael O'Connell	1	1
Daejon Davis	-	5
Bryce Wills	-	1
DOUBLE-DIGIT POINTS	2020-21	CAREER
Oscar da Silva	22	66
Jaiden Delaire	14	21
Ziaire Williams	12	12
Spencer Jones Daejon Davis	9 8	21 57
Michel O'Connell	8	8
Bryce Wills	5	26
Noah Taitz	3	3
Lukas Kisunas	2	2
DOUBLE-DIGIT REBOUNDS	2020-21	CAREER
Oscar da Silva	6	18
Ziaire Williams	2	2
James Keefe	1	1
Daejon Davis	-	2
Lukas Kisunas	-	1
DOUBLE-DIGIT ASSISTS	2020-21	CAREER
Ziaire WIlliams	1	1
Daejon Davis	-	2
LED TEAM IN SCORING	2020-21	CAREER
(includes ties)		
Oscar da Silva	11	28
Jaiden Delaire Daejon Davis	5 3	8 16
Ziaire Williams	3	3
Spencer Jones	2	3
Bryce Wills	1	5
Michael O'Connell	1	1
LED TEAM IN REBOUNDING	2020-21	CAREER
(includes ties)		
Oscar da Silva Lukas Kisunas	9 5	38 9
Ziaire Williams	4	4
Bryce Wills	3	11
Spencer Jones	3	6
Michael O'Connell	3	3
James Keefe	2	2
Daejon Davis Jaiden Delaire	1 1	7 2
Surach Detaile	-	-
LED IN ASSISTS	2020-21	CAREER
(includes ties) Michael O'Connell	11	11
Oscar da Silva	6	14
Daejon Davis	5	67
Bryce Wills	5	16
Spencer Jones	4	5
Ziaire Williams Jaiden Delaire	3 1	3 2
Noah Taitz	1	1
	-	•

2020-21 STANFORD TEAM HIGHS

Points	91, vs. Washington (1-7-21)
FG made	34, vs. Washington (1-7-21)
FG att.	78, at North Carolina A&T (12-6-20)
FG%	60.0, at CSUN (12-15-20)
3-pt. FG made	9, twice
3-pt. FG att.	28, at North Carolina A&T (12-6-20)
FT made	31, at Arizona State (1-30-21)
FT att.	34, twice
Rebounds	58, at North Carolina A&T (12-6-20)
Assists	20, twice
Steals	14, vs. North Carolina (12-1-20)
Blocks	7, vs. North Carolina (12-1-20)
Fewest Turnovers	10, vs. Oregon (2-25-21)
Fewest Fouls	9, twice
First Half pts.	42, at California (2-4-21)
Second Half pts.	53, vs. Washington (1-7-21)

2020-21 STANFORD TEAM LOWS

Points	51, vs. Colorado (2-11-21)
FG made	17, at Utah (1-14-21)
FG att.	44, vs. CSU Bakersfield (12-21-20)
FG%	35.4, at Utah (1-14-21)
3-pt. FG made	2, three times
3-pt. FG att.	9, vs. California (2-7-21)
FT made	3, vs. Utah (2-23-21)
FT att.	7, at North Carolina A&T (12-6-20)
Rebounds	23, twice
Assists	6, vs. Indiana (12-2-20)
Steals	3, at Oregon State (1-4-21)
Blocks	1, vs. USC (2-2-21)
Most Turnovers	23, at Washington State (2-20-21)
Most Fouls	27, at Utah (1-14-21)
First Half pts.	23, vs. Colorado (2-11-21)
Second Half pts.	24, at Oregon (1-2-21)

2020-21 OPPONENT TEAM HIGHS

Points	85, at Washington State (2-20-21)
FG made	29, at Arizona State (1-30-21)
FG att.	75, at Washington State (2-20-21)
FG%	52.9, vs. Indiana (12-2-20)
3-pt. FG made	13, twice
3-pt. FG att.	40, at Washington State (2-20-21)
FT made	25, at Utah (1-14-21)
FT att.	30, at Utah (1-14-21)
Rebounds	48, at Washington State (2-20-21)
Assists	20, vs. Indiana (12-2-20)
Steals	12, twice
Blocks	8, vs. Indiana (12-2-20)
Fewest Turnovers	7, at Oregon State (1-4-21)
Fewest Fouls	11, at North Carolina A&T (12-6-20)
First Half pts.	42, at Arizona State (1-30-21)
Second Half pts.	54, vs. Washington (1-7-21)

2020-21 OPPONENT TEAM LOWS

2020-21	OI I OILLII I LAM LOWS
Points	46, at North Carolina A&T (12-6-20)
FG made	16, vs. CSU Bakersfield (12-21-20)
FG att.	50, at California (2-4-21)
FG%	27.1, vs. CSU Bakersfield (12-21-20)
3-pt. FG made	4, three times
3-pt. FG att.	12, vs. North Carolina (12-1-20)
FT made	1, at Washington (2-18-21)
FT att.	1, at Washington (2-18-21)
Rebounds	24, at Arizona State (1-30-21)
Assists	8, twice
Steals	2, vs. Indiana (12-2-20)
Blocks	0, twice
Most Turnovers	24, vs. North Carolina (12-1-20)
Most Fouls	35, vs. CSU Bakersfield (12-21-20)
First Half pts.	21, vs. Washington (1-7-21)
Second Half pts.	23, at North Carolina A&T (12-6-20)

THE LAST TIME - TEAM

Scored 100 points

 Stanford
 104, vs. UCLA (2-16-19)

 Opponent
 108, Florida (11-23-17)

Scored less than 50 points

Stanford 46, at Oregon (2-10-19) Opponent 46, at North Carolina A&T (12-6-20)

Scored less than 40 points

Stanford 39, at Washington State (2-25-06) Opponent 38, vs. Carroll College (12-27-15)

Overtime game

Stanford win vs. UCLA (73-72 on 1-23-21)
Stanford loss at Washington State (85-76 in 3OT on 2-20-21)

Double Overtime game

Stanford win vs. UCLA (107-99 in 2OT on 1-4-18)
Stanford loss at Washington State (85-76 in 3OT on 2-20-21)

Three or More Overtimes

Stanford win at Oregon State (103-101 in 4OT on 1-7-12)
Stanford loss at Washington State (85-76 in 3OT on 2-20-21)

40-point win

Stanford Stanford 98, Washington State 50 (2-28-19)
Opponent Oregon State 81, Stanford 38 (1-11-82)

50-point win

Stanford Stanford 111, Harvard 56 (11-9-07)
Opponent never

60 points in a half

 Stanford
 63 (1st half), vs. Harvard (11-9-07)

 Opponent
 60 (2nd half), at USC (1-26-02)

Between 16-20 points in a half

Stanford 20 (1st half), vs. California (3-11-20)
Opponent 18 (1st half), vs. Washington State (1-11-20)

15 points or less in a half

Stanford 13 (1st half), vs. Florida (11-22-18)
Opponent 15 (1st half), Washington State (2-28-19)

50 rebounds by a team

Stanford 58, at North Carolina A&T (12-6-20)
Opponent 51, Portland State (11-28-18)

12 or more three-pointers in a game

Stanford 12, at Colorado (2-8-20) Opponent 13, at Washington State (2-20-21)

10 or more steals in a game

Stanford 10, at Washington State (2-20-21) Opponent 11, at Washington State (2-20-21)

25 turnovers in a game

Stanford 28, vs. Portland State (11-26-17)
Opponent 25, vs. Arkansas-Pine Bluff (12-29-14)

Five players scoring in double digits

Stanford 5, at Washington State (2-20-21)
Opponent 5, at Arizona State (1-30-21)

More than five players scoring in double digits

Stanford 6, vs. Green Bay (11-13-15)
Opponent 6, at Colorado (3-2-17)

THE LAST TIME - INDIVIDUAL

Player recorded a double-double

Stanford Oscar da Silva (24 pts/11 reb), at California (2-4-21)
Opponent Eugene Omoruyi (12 pts/10 reb), vs. Oregon (2-21-21)

Two players recorded a double-double

Stanford Oscar da Silva (17 pts/10 reb)/Ziaire Williams (12 pts/12 reb/10 ast), vs. Washington (1-7-21) Opponent Branden Carlsen (14 pts/12 rebs), Riley Battin (11 pts/10 rebs), at Utah (2-6-20)

Player recorded a triple-double

Stanford Ziaire Williams (12 pts/12 reb/10 ast), vs. Washington (1-7-21)
Opponent Kyle Weaver (14 pts/13 reb/10 ast), vs. Washington State (1-13-07)

Game decided by buzzer-beater

Stanford win Oscar da Silva, vs. UCLA (1-23-21)
Stanford loss Lamont Jones, vs. Arizona (2-27-10)

30 points

Stanford Oscar da Silva (31), at Oregon State (1-4-21) Opponent Noah Williams (40), at Washington State (2-20-21)

40 points

Stanford Casey Jacobsen (41), vs. Oregon (2-7-02) Opponent Noah Williams (40), at Washington State (2-20-21)

Two players with 20 or more points

Stanford Jaiden Delaire (22)/Michael O'Connell (20), vs. USC (2-2-21)
Opponent McKinley Wright (21)/D'Shawn Schwartz (20), at Colorado (2-8-20)

Three players with 20 or more points

Stanford Brown (21)/Randle (21)/Nastic (20), vs. Arizona State (1-24-15)
Opponent Moore (25)/Brown (23)/Carmichael (21), vs. Illinois State (3-19-12)

No double digit scorer

Stanford at USC (1-20-11)
Opponent vs. Carroll College (12-27-15)

12 field goals

Stanford Oscar da Silva (12), at North Carolina A&T (12-6-20) Opponent Noah Williams (12), at Washington State (2-20-21)

7 three-pointers

Stanford Tyrell Terry (7) vs. Utah (2-26-20) Opponent Noah Williams (8), at Washington State (2-20-21)

15 free throws

Stanford Reid Travis (19), at Kansas (12-3-16)
Opponent Jared Cunningham (15), vs. Oregon State (3-9-11)

15 rebounds

Stanford Oscar da Silva (15), vs. Oregon (2-1-20)
Opponent Jaden McDaniels (15), Washington (1-9-20)

20 rebounds


Stanford Michael Humphrey (20), at Oklahoma State (3-19-18)
Opponent Andre Roberson (20), at Colorado (1-24-13)

Three players with 10 or more rebounds

Stanford Travis (12)/R. Allen (10)/Pickens (10), vs. Villanova (11-26-15)
Opponent McCoy (12)/Bailey (11)/Johnson (10), vs. UCLA (1-17-98)

10 assists

Stanford Ziaire Williams (10), vs. Washington (1-7-21) Opponent Chris Chiozza (11), Florida (11-23-17)



BEGOVICH'S CAREER HIGHS

Points 3, at North Carolina A&T 12/6/20
FG
FGA
3FG
3FGA 1, at North Carolina A&T 12/6/20
FT
FTA
Rebounds 1, at North Carolina A&T 12/6/20
Assists
Blocks
Steals
Minutes3, at North Carolina A&T 12/6/20

BEGOVICH'S SEASON HIGHS

Points 3, at North Carolina A&T 12/6/20
FG1, twice
FGA1, twice
3FG 1, at North Carolina A&T 12/6/20
3FGA
FT
FTA
Rebounds 1, at North Carolina A&T 12/6/20
Assists
Blocks
Steals
Minutes3, at North Carolina A&T 12/6/20

#0 NEAL BEGOVICH -

Redshirt Freshman | Forward | 6-9 | 225 San Francisco, Calif. | St. Ignatius College Prep | Undeclared

Three things to know...

- 1: Redshirted 2019-20 season
- 2: Two brothers at Stanford, including Daniel, a senior on the men's basketball team
- 3: Can play either forward position, excellent shooter

FAST FIVE

Favorite class at Stanford: Math 51

Favorite TV show: Power

Jersey number: 0 is his third jersey number - Wore 21, which is the same number worn by late father, Dan, who played at California in the late 1970's, and shifted to 23 last season when Daniel joined the team.

Most people might not know: Played doubles in tennis with brother in high school and won a state championable.

Worked on during offseason: My body. Trying to get stronger and faster. Also continuing to work on defense.

2020-21 GAME-BY-GAME

Opponent	Date	65	MIN	FG-FGA	PCT 3	SFG-FGA	PCT I	-1-F1A	PCT	0/D/T	Avg	PF	FU	A/I	В	5	Р	Avg
vs. Alabama	11/30/20	DNP																
vs. North Carolina	12/01/20	DNP																
vs. Indiana	12/02/20	DNP																
at N.C. A&T	12/06/20		3	1-1	1.000	1-1	1.000	0-0	.000	0/1/1	1.0	0	0	0/0	0	0	3	3.0
at CSUN	12/15/20	DNP																
vs. Arizona	12/19/20	DNP																
vs. CSU Bakersfield	12/21/20	DNP																
at Oregon	01/02/21	DNP																
at Oregon State	01/04/21	DNP																
vs. Washington	01/07/21	DNP																
vs. Washington St.	01/09/21	DNP																
at Utah	01/14/21	DNP																
at Colorado	01/16/21	DNP																
vs. UCLA	01/23/21	DNP																
at Arizona	01/28/21	DNP																
at Arizona State	01/30/21	DNP																
vs. USC	02/02/21	DNP																
at California	02/04/21	DNP																
vs. California	02/07/21	DNP																
vs. Colorado	02/11/21	DNP																
vs. Utah	02/13/21	DNP																
at Washington	02/18/21		2	1-1	1.000	0-0	.000	0-0	.000	0/0/0	0.5	0	0	0/0	0	0	2	2.5
	02/20/21	DNP																
vs Oregon	02/25/21	DNP																
vs Oregon State	02/27/21	DNP																

								3-POINT							REBOUNDING										
YEAR	GP	GS	Min	Avg	FG	FGA	Рст	FG	FGA	Рст	FT	FTA	Рст	Off	DEF	Тот	Avg	PF	FO	Ast	TO	BL	<u>(STL</u>	PTS	Avg
2020-21	2	0	5	2.5	2	2	1.000	1	1	1.000	0	0	.000	0	1	1	0.5	0	0	0	0	0	0	5	2.5
TOTAL	2	0	5	2.5	2	2	1.000	1	1	1.000	0	0	.000	0	1	1	0.5	0	0	0	0	0	0	5	2.5



DAVIS' CAREER HIGHS

Points
20, 00 002 (1/2./10
FG
FGA 19, at UCLA, 1/27/18
3FG
3FGA7, twice
FT
FTA12, vs. Oregon State 2/1/18
FTA12, vs. Oregon State 2/1/18 Rebounds10, twice
Rebounds10, twice
Rebounds

DAVIS' SEASON HIGHS

Points 19, at Utah 1/14/21
FG6, vs. North Carolina 12/1/20
FGA15, vs. Indiana 12/2/20
3FG3, twice
3FGA 6, vs. Indiana 12/2/20
FT 8, at Utah 1/14/21
FTA 11, at Utah 1/14/21
Rebounds
Assists7, vs. Arizona 12/19/20
Blocks
Steals4 vs. North Carolina 12/1/20
Minutes39, vs. North Carolina 12/1/20

#1 DAEJON DAVIS-

Senior | Guard | 6-3 | 190 Seattle, Wash. | Garfield | Communication

Three things to know...

- 1: Elite defender and playmaker consensus top-60 recruit in 2017
- 2: Holds Stanford's freshman record for assists (160), topping the mark set by Brevin Knight in 1993-94
- 3: On track to be a four-year starter would become 11th player in program history to start 100 career games.

Career Accolades: 2019-20 Preseason All-Pac-12 second team ... 2018 Pac-12 All-Freshman Team ... Pac-12 Player of the Week (Jan. 15, 2018)

Trending: Ranks sixth in program history with 428 career assists, 46 shy of moving into the top five ... Fifth in program history in career steals with 146, 11 shy of passing Todd Lichti for fourth ... 55 steals last season is T-7th for most in a single season by a Stanford player ... 49th Stanford player to reach 1,000 career points, currently ranks 39th all-time at Stanford in scoring ... 10.5 points and 4.0 assists per game over four outings from Feb. 13-25.

FAST FIVE

Nicknames: Zoc, Dae, Swaggy D, Jon Jon

Most people might not know: If I could be one animal, I would be a wolf, just to be a part of the pack.


Favorite class at Stanford: Drawing 1

Significance behind jersey number: Mentor, Mitch Johnson, wore No. 1 when he played at Stanford (2006-09) **First basketball interest:** Mom surprised him one day with tickets to a Seattle Sonics game against LeBron James and the Cleveland Cavaliers

2020-21 GAME-BY-GAME

ı	Opponent	Date	GS	Min	FG-FGA	Pct	3FG-FGA	Pct	FI-FIA	Pct	O/D/ I	Avg	PF	FO	A/ I	В	5	Р	Avg
ı	vs. Alabama	11/30/20	*	34	4-9	.444	1-2	.500	4-5	.800	2/2/4	4.0	0	0	4/3	0	1	13	13.0
ı	vs North Carolina	12/01/20	*	39	6-13	.462	1-2	.500	5-5	1.000	0/4/4	4.0	3	0	4/2	0	4	18	15.5
ı	vs Indiana	12/02/20	*	36	5-15	.333	2-6	.333	6-8	.750	1/3/4	4.0	3	0	0/1	0	1	18	16.3
ı	at N.C. A&T	12/06/20	*	25	4-8	.500	1-5	.200	0-0	.000	1/6/7	4.8	1	0	4/2	0	0	9	14.5
ı	at CSUN	12/15/20	DNP																
ı	vs. Arizona	12/19/20	*	27	5-9	.556	0-2	.000	1-2	.500	0/2/2	4.2	1	0	7/3	0	1	11	13.8
ı	vs. CSU Bakersfield	12/21/20	DNP																
ı	at Oregon	01/02/21	DNP																
ı	at Oregon State	01/04/21	DNP																
ı	vs. Washington	01/07/21	DNP																
ı	vs. Washington St.	01/09/21	DNP																
ı	at Utah	01/14/21		25	4-11	.364	3-6	.500	8-11	.727	1/4/5	4.3	5	1	2/2	0	3	19	14.7
ı	at Colorado	01/16/21	*	23	1-5	.200	0-3	.000	2-2	1.000	1/2/3	4.1	2	0	0/3	0	0	4	13.1
ı	vs. UCLA	01/23/21	DNP																
ı	at Arizona	01/28/21	DNP																
ı	at Arizona State	01/30/21	DNP																
ı	vs. USC	02/02/21	DNP																
ı	at California	02/04/21	DNP																
ı	vs. California	02/07/21	DNP																
ı	vs. Colorado	02/11/21	DNP																
ı	vs. Utah	02/13/21		25	3-6	.500	1-3	.333	0-0	.000	0/2/2	3.9	2	0	5/1	0	0	7	12.4
ı	at Washington	02/18/21		26	5-7	.714	0-1	.000	2-2	1.000	0/1/1	3.6	1	0	4/2	0	1	12	12.3
ı	at Washington St.	02/20/21		28	4-7	.571	2-2	1.000	0-0	.000	0/4/4	3.6	5	1	4/6	0	1	10	12.1
ı	vs Oregon	02/25/21	*	33	4-6	.667	3-5	.600	2-2	1.000	0/5/5	3.7	4	0	3/1	0	0	13	12.2
ı	vs Oregon State	02/27/21	*	18	0-2	.000	0-2	.000	0-0	.000	0/1/1	3.5	1	0	0/0	0	0	0	11.2
ı																			

								3-P	OINT					REB	OUNI	DING									
YEAR	GP	GS	Min	Avg	FG	FGA	Рст	FG	FGA	Рст	FT	FTA	Рст	Off	DEF	Тот	Avg	PF	FO	Ast	TO	BLK	STL	PTS	Avg
2017-18	33	33	1013	30.7	117	249	.470	25	62	.403	93	138	.674	24	120	144	4.4	82	3	160	132	6	40	352	10.7
2018-19	26	25	787	30.3	98	230	.426	28	82	.341	72	95	.758	15	63	78	3.0	69	1	114	82	7	39	296	11.4
2019-20	32	31	1051	32.8	108	263	.411	28	87	.322	38	60	.633	13	90	103	3.2	74	0	117	84	12	55	282	8.8
2020-21	12	8	339	28.3	45	98	.459	14	39	.359	30	37	.811	6	36	42	3.5	28	2	37	26	0	12	134	11.2
TOTAL	103	97	3190	31.0	368	840	.438	95	270	.352	233	330	.706	58	309	367	3.6	253	6	428	324	25	146	1064	10.3



WILLS' CAREER HIGHS

Points25, vs. Arizona 2/15/20
FG10, vs. Arizona 2/15/20
FGA13, three times
3FG2, three times
3FGA4, vs. Long Beach St. 11/12/19
FT5, vs. Arizona 2/15/20
FTA10, vs. CSU Bakersfield 12/21/20
Rebounds9, vs. California 3/7/19
Assists6, at Oregon 1/2/21
Blocks 3, vs. Oregon 2/1/20
Steals4, twice
Minutes38, twice

WILLS' SEASON HIGHS

Points	15, vs. Alabama 11/30/20
FG	7, vs. Alabama 11/30/20
FGA	13, vs. Arizona 12/19/20
3FG	1, twice
3FGA	2, twice
FT	.4, vs. CSU Bakersfield 12/21/20
FTA	10, vs. CSU Bakersfield 12/21/20
Rebounds	8, at CSUN 12/15/20
Assists	6, at Oregon 1/2/21
Blocks	. 2, vs. CSU Bakersfield 12/21/20
Steals	3, twice
Minutes	37, at CSUN 12/15/20

#2 BRYCE WILLS -

Junior | Captain | Guard | 6-6 | 205 White Plains, N.Y. | Iona Prep | Sociology

Three things to know...

- 1: Versatile, boucy guard can play & defend 1-4. Came to Stanford as a four-star recruit
- 2: One of the top defensive players in the country. Pac-12 All-Defensive Team in 2020
- 3: Part of Cardinal BLCK on campus a group of student-athletes dedicated to promoting social justice, highlighting the community and serving those in need

Career Accolades: 2020 Pac-12 All-Defensive Team ... 2020 Pac-12 Academic Honor Roll ... 2020 NABC Honors Court.

Trending: Scored in double figures twice in three outings at the Maui Invitational ... Stanford is 7-2 when Wills dishes at least two assists ... Tallied a steal in 10 of last 12 appearances, averaging 1.1 per game this season ... Went viral on Thursday, Feb. 18 with a massive poster dunk over Washington's 7-4 Riley Sorn.

FAST FIVE

Opponent

Nickname: B-Wills, Beasty

Favorite class at Stanford: Introduction to Finance and Investment

Working on specific area of his game: Gaining weight and my body, along with the consistency of my jumper.

Most people might not know: In elementary school, I played the violin, saxophone and piano.


Favorite TV show: If Game of Thrones is ruled out because it ended, I would choose Power or The 100.

2020-21 GAME-BY-GAME

FG-FGA Pct 3FG-FGA Pct FT-FTA Pct O/D/T Avg PF FO A/T B S

vs. Alabama	11/30/20	*	31	7-12	.583	1-2	.500	0-4	.000	0/6/6	6.0	2	0	2/3	0	0	15	15.0
vs North Carolina	12/01/20	*	36	5-9	.556	0-1	.000	2-4	.500	0/1/1	3.5	2	0	1/1	1	3	12	13.5
vs Indiana	12/02/20	*	27	1-4	.250	0-0	.000	0-1	.000	0/3/3	3.3	2	0	1/2	0	1	2	9.7
at N.C. A&T	12/06/20	*	16	2-3	.667	0-0	.000	0-0	.000	0/3/3	3.3	1	0	4/1	0	0	4	8.3
at CSUN	12/15/20	*	37	3-3	1.000	0-0	.000	3-7	.429	2/6/8	4.2	3	0	2/5	0	1	9	8.4
vs. Arizona	12/19/20	*	35	5-13	.385	0-0	.000	3-6	.500	3/4/7	4.7	1	0	4/3	0	1	13	9.2
vs. CSU Bakersfield	12/21/20	*	30	5-7	.714	0-0	.000	4-10	.400	0/7/7	5.0	2	0	3/2	2	3	14	9.9
at Oregon	01/02/21	*	36	5-9	.556	0-2	.000	2-2	1.000	0/4/4	4.9	3	0	6/3	1	1	12	10.1
at Oregon State	01/04/21	*	4	1-1	1.000	0-0	.000	1-1	1.000	0/0/0	4.3	0	0	0/1	0	1	3	9.3
vs. Washington	01/07/21	DNP																
vs. Washington St.	01/09/21	DNP																
at Utah	01/14/21	DNP																
at Colorado	01/16/21	DNP																
vs. UCLA	01/23/21	DNP																
at Arizona	01/28/21	DNP																
at Arizona State	01/30/21	DNP																
vs. USC	02/02/21	DNP																
at California	02/04/21	DNP																
vs. California	02/07/21		15	3-3	1.000	0-0	.000	0-2	.000	0/1/1	4.0	0	0	2/1	0	1	6	9.0
vs. Colorado	02/11/21		25	2-4	.500	0-0	.000	0-0	.000	0/4/4	4.0	1	0	1/1	0	1	4	8.5
vs. Utah	02/13/21		29	3-5	.600	0-1	.000	0-4	.000	0/1/1	3.8	0	0	3/1	0	2	6	8.3
at Washington	02/18/21		19	2-3	.667	0-0	.000	0-2	.000	0/4/4	3.8	0	0	1/4	1	0	4	8.0
at Washington St.	02/20/21		27	2-5	.400	0-1	.000	0-0	.000	0/1/1	3.6	0	0	0/2	0	2	4	7.7
vs Oregon	02/25/21		19	2-7	.286	0-1	.000	0-0	.000	3/4/7	3.8	1	0	1/1	1	0	4	7.5
vs Oregon State	02/27/21		26	2-3	.667	1-1	1.000	2-2	1.000	2/1/3	3.8	2	0	4/2	0	1	7	7.4

		3-POINT													BOUN	DING									
YEAR	GP	GS	Min	Avg	FG	FGA	Рст	FG	FGA	Рст	FT	FTA	Рст	Off	DEF	Тот	Avg	PF	FO	Ast	TO	BLK	STL	. PTS	Avg
2018-19	30	23	753	25.1	66	155	.426	8	30	.267	40	72	.556	23	83	106	3.5	56	1	60	65	17	29	180	6.0
2019-20	31	31	910	29.4	97	208	.466	5	34	.147	43	71	.606	10	113	123	4.0	63	0	61	57	22	29	242	7.8
2020-21	16	9	412	25.8	50	91	.549	2	9	.222	17	45	.378	10	50	60	3.8	20	0	35	33	6	18	119	7.4
TOTAL	77	63	2075	26.9	213	454	.469	15	73	.205	100	188	.532	43	246	289	3.8	139	1	156	155	45	76	541	7.0



WILLIAMS' CAREER HIGHS

Points	19, vs. Alabama 11/30/20
FG	8, vs. Alabama 11/30/20
FGA	15, vs. Alabama 11/30/20
3FG	4, at Utah 1/14/21
3FGA	8, at Utah 1/14/21
FT	9, vs. CSU Bakersfield 12/21/20
FTA	10, vs. CSU Bakersfield 12/21/20
Rebounds	12, vs. Washington 1/7/21
Assists	10, vs. Washington 1/7/21
Blocks	2, three times
Steals	2, five times
Minutes	36, vs. CSU Bakersfield 12/21/20

WILLIAMS' SEASON HIGHS

Points	19, vs. Alabama 11/30/20
FG	8, vs. Alabama 11/30/20
FGA	15, twice
3FG	4, at Utah 1/14/21
3FGA	8, at Utah 1/14/21
FT	9, vs. CSU Bakersfield 12/21/20
FTA	10, vs. CSU Bakersfield 12/21/20
Rebounds	12, vs. Washington 1/7/21
Assists	10, vs. Washington 1/7/21
Blocks	2, three times
Steals	2, five times
Minutes	36, vs. CSU Bakersfield 12/21/20

#3 ZIAIRE WILLIAMS -

Freshman | Forward | 6-8 | 185 Lancaster, Calif. | Sierra Canyon | Undeclared

Three things to know...

- 1: Top small forward prospect in the class of 2020, and a consensus top-five recruit nationally. Highest-rated prospect to choose Stanford in program history.
- 2: Versatile, three-level scorer and defender. Led Sierra Canyon to CIF-SS Open Division title as a senior.
- 3: Selected as a McDonalds All-American, and was set to participate at the Jordan Brand Classic, Nike Hoop Summit and Iverson Classic in 2020.

Career Accolades: Naismith and Wooden Trophy Watch Lists ... Julius Erving Small Forward of the Year Top-10 Finalist ... 2020-21 Preseason All-Pac-12 first team ... Pac-12 Freshman of the Week (Dec. 21) ... Naismith Trophy Player of the Week (Jan. 11).

Trending: Opened with 19-point outburst against Alabama, most points in a Stanford debut since 1977, second-most all-time ... Second triple-double in program history vs. Washington, one of 14 players nationally to post a triple-double this season ... Six games with at least 16 points ... Averaged 13.0 points per game last weekend.

FAST FIVE

Why Stanford? Best of both worlds. The opportunity to be set up for life through Stanford's alumni and connections, while still achieving all my goals on the court.

What inspires you? My family


Favorite TV show: Spongebob Squarepants **Favorite Album:** Graduation, by Kanye West

Something people might not know: I love to jet ski, and would almost consider myself a pro

2020-21 GAME-BY-GAME

Opponent	Date	GS	Min	FG-FGA	Pct	3FG-FGA	Pct	FT-FTA	Pct	O/D/T	Avg	_PF_	FO	A/T	<u>B</u>	<u>S</u>	_P	Avg
vs. Alabama	11/30/20	*	29	8-15	.533	3-5	.600	0-0	.000	0/8/8	8.0	3	0	3/6	0	1	19	19.0
vs North Carolina	12/01/20	*	30	4-9	.444	2-4	.500	0-0	.000	2/2/4	6.0	4	0	1/3	1	2	10	14.5
vs Indiana	12/02/20	*	23	1-10	.100	0-5	.000	2-2	1.000	0/4/4	5.3	5	1	0/1	2	1	4	11.0
at N.C. A&T	12/06/20	*	26	2-12	.167	0-5	.000	2-2	1.000	2/8/10	6.5	1	0	2/1	0	0	6	9.8
at CSUN	12/15/20	*	29	5-12	.417	0-1	.000	2-2	1.000	1/5/6	6.4	2	0	2/3	1	1	12	10.2
vs. Arizona	12/19/20	*	35	5-11	.455	3-5	.600	3-4	.750	0/2/2	5.7	3	0	4/2	0	0	16	11.2
vs. CSU Bakersfield	12/21/20	*	36	4-12	.333	0-2	.000	9-10	.900	1/6/7	5.9	2	0	3/6	0	0	17	12.0
at Oregon	01/02/21	*	34	3-12	.250	1-5	.200	3-4	.750	0/5/5	5.8	2	0	2/3	0	2	10	11.8
at Oregon State	01/04/21	*	25	2-7	.286	2-5	.400	0-0	.000	0/4/4	5.6	4	0	3/2	0	0	6	11.1
vs. Washington	01/07/21	*	35	4-9	.444	1-3	.333	3-4	.750	3/9/12	6.2	1	0	10/7	2	2	12	11.2
vs. Washington St.	01/09/21	*	32	5-10	.500	0-3	.000	6-8	.750	0/3/3	5.9	1	0	2/1	0	2	16	11.6
at Utah	01/14/21	*	31	4-13	.308	4-8	.500	5-6	.833	0/4/4	5.8	5	1	2/4	1	1	17	12.1
at Colorado	01/16/21	*	34	7-15	.467	2-5	.400	1-1	1.000	1/4/5	5.7	1	0	2/6	1	2	17	12.5
vs. UCLA	01/23/21	DNP																
at Arizona	01/28/21	DNP																
at Arizona State	01/30/21	DNP																
vs. USC	02/02/21	DNP																
at California	02/04/21	DNP																
vs. California	02/07/21	DNP																
vs. Colorado	02/11/21		29	3-8	.375	1-5	.200	0-0	.000	0/3/3	5.5	1	0	1/3	1	0	7	12.1
vs. Utah	02/13/21		10	3-4	.750	0-0	.000	0-0	.000	0/4/4	5.4	3	0	1/2	0	1	6	11.7
at Washington	02/18/21		22	4-6	.667	0-0	.000	1-2	.500	0/3/3	5.3	0	0	2/0	2	0	9	11.5
at Washington St.	02/20/21		20	1-8	.125	0-3	.000	0-0	.000	0/1/1	5.0	1	0	1/1	0	0	2	10.9
vs Oregon	02/25/21		24	5-13	.385	1-5	.200	1-2	.500	0/2/2	4.8	3	0	0/0	0	0	12	11.0
vs Oregon State	02/27/21		28	5-9	.556	3-6	.500	1-2	.500	0/2/2	4.7	4	0	2/3	0	0	14	11.2

							REE	BOUN	DING																
YEAR	GP	GS	Min	Avg	FG	FGA	Рст	FG	FGA	Рст	FT	FTA	Рст	Off	DEF	Тот	Avg	PF	FO	Ast	TO	BLK	< STL	<u>PTS</u>	Avg
2020-21	19	13	532	28.0	75	195	.385	23	75	.307	39	49	.796	10	79	89	4.7	46	2	43	54	11	15	212	11.2
TOTAL	19	13	532	28.0	75	195	.385	23	75	.307	39	49	.796	10	79	89	4.7	46	2	43	54	11	15	212	11.2



O'CONNELL'S CAREER HIGHS

Points 20, vs. USC 2/2/21
FG
FGA12, vs. USC 2/2/21
3FG2, twice
3FGA 5, vs. USC 2/2/21
FT 8, at Arizona State 1/30/21
FTA 8, at Arizona State 1/30/21
Rebounds9, vs. California 2/7/21
Assists
Blocks1, three times
Steals4, at Washington 2/18/21
Minutes52, at Washington State 2/20/21

O'CONNELL'S SEASON HIGHS

Points	20, vs. USC 2/2/21
FG	7, twice
FGA	12, vs. USC 2/2/21
3FG	2, twice
3FGA	5, vs. USC 2/2/21
FT	
FTA	
Rebounds	9, vs. California 2/7/21
Assists	
Blocks	1, three times
Steals	4, at Washington 2/18/21
Minutes	52, at Washington State 2/20/21

#5 MICHAEL O'CONNELL

Freshman | Guard | 6-2 | 185 Mineola, N.Y. | Blair Academy (N.J.) | Undeclared

Three things to know...

- 1: First prospect since recruiting databases began to be rated a top-100 recruit in both basketball (247 Sports) and lacrosse (Inside Lacrosse)
- 2: Was committed to Maryland for lacrosse before electing to play basketball at Stanford
- 3: Averaged 18 points, five rebounds and five assists per game as a senior for Blair Academy

Career Accolades: Pac-12 Freshman of the Week (Feb. 1, 2021)

Trending: First Stanford player with at least 12 points, seven rebounds and eight assists (vs. Oregon State) in a game since Brevin Knight had 18-7-10 on March 14, 1997 (joined by Ziaire Williams vs. Washington) ... Averaging 8.4 points, 3.8 rebounds, 3.8 assists and 1.7 steals while posting a 2.2:1 assist-to-turnover ratio over the last 17 games ... In double figures six of the last 11 games ... 10 games with multiple steals ... Played a program-record 52 minutes at Washington State on Feb. 20.

FAST FIVE

 $\textbf{Why Stanford?} \ \text{To play under Coach Haase \& the staff, while also receiving a world class education.}$

Nickname: OC

Favorite Movie: Inception

Favorite Album: Take Care, by Drake

First Basketball Experience: While my brother was at a camp at a nearby gym, I would sit on the sideline

dribbling a ball & watching the workouts

2020-21 GAME-BY-GAME

ı	Opponent	Date	65	MILL	FG-FGA	PCL	3FG-FGA	PCt	FI-FIA	PCL	U/U/ I	Avg	<u> </u>	FU	_A/ I	в			Avg
ı	vs. Alabama	11/30/20		4	1-1	1.000	1-1	1.000	0-0	.000	0/0/0	0.0	1	0	0/2	0	0	3	3.0
ı	vs. North Carolina	12/01/20	DNP																
ı	vs Indiana	12/02/20		2	0-0	.000	0-0	.000	0-0	.000	0/0/0	0.0	0	0	0/0	0	0	0	1.5
ı	at N.C. A&T	12/06/20		14	2-7	.286	1-3	.333	2-2	1.000	2/2/4	1.3	0	0	1/0	1	1	7	3.3
ı	at CSUN	12/15/20	*	14	1-2	.500	0-1	.000	0-0	.000	1/0/1	1.3	1	0	2/1	0	0	2	3.0
ı	vs. Arizona	12/19/20	DNP																
ı	vs. CSU Bakersfield	12/21/20		8	0-2	.000	0-1	.000	0-0	.000	0/0/0	1.0	1	0	0/2	0	0	0	2.4
ı	at Oregon	01/02/21		3	0-0	.000	0-0	.000	0-0	.000	0/0/0	0.8	0	0	0/1	0	0	0	2.0
ı	at Oregon State	01/04/21		30	4-7	.571	0-1	.000	4-5	.800	2/5/7	1.7	2	0	8/0	1	0	12	3.4
ı	vs. Washington	01/07/21	*	37	3-7	.429	1-2	.500	4-4	1.000	0/3/3	1.9	1	0	5/0	0	2	11	4.4
ı	vs. Washington St.	01/09/21	*	32	3-5	.600	1-3	.333	0-0	.000	0/1/1	1.8	2	0	1/0	0	2	7	4.7
ı	at Utah	01/14/21	*	30	0-4	.000	0-0	.000	2-2	1.000	1/4/5	2.1	2	0	2/3	0	1	2	4.4
ı	at Colorado	01/16/21	*	23	0-1	.000	0-1	.000	0-0	.000	0/4/4	2.3	1	0	2/1	0	1	0	4.0
ı	vs. UCLA	01/23/21	*	41	2-8	.250	1-4	.250	0-0	.000	0/3/3	2.3	3	0	5/0	0	2	5	4.1
ı	at Arizona	01/28/21	*	37	5-6	.833	1-2	.500	3-4	.750	0/3/3	2.4	0	0	4/0	0	2	14	4.8
ı	at Arizona State	01/30/21	*	31	2-6	.333	0-3	.000	8-8	1.000	0/4/4	2.5	5	1	3/1	0	3	12	5.4
ı	vs. USC	02/02/21	*	38	7-12	.583	2-5	.400	4-4	1.000	2/4/6	2.7	1	0	4/4	0	1	20	6.3
ı	at California	02/04/21	*	31	0-2	.000	0-0	.000	3-4	.750	0/2/2	2.7	3	0	4/3	0	0	3	6.1
ı	vs. California	02/07/21	*	32	4-5	.800	0-0	.000	3-5	.600	1/8/9	3.1	1	0	2/3	0	2	11	6.4
ı	vs. Colorado	02/11/21	*	34	1-5	.200	0-1	.000	0-0	.000	0/4/4	3.1	0	0	3/1	0	1	2	6.2
ı	vs. Utah	02/13/21	*	26	4-7	.571	0-1	.000	3-5	.600	1/3/4	3.2	1	0	3/0	1	2	11	6.4
ı	at Washington	02/18/21	*	33	3-5	.600	1-1	1.000	0-0	.000	0/3/3	3.2	3	0	5/3	0	4	7	6.5
ı	at Washington St.	02/20/21	*	52	7-11	.636	2-4	.500	1-4	.250	0/6/6	3.3	2	0	7/5	0	2	17	7.0
ı	vs Oregon	02/25/21	*	26	2-5	.400	0-0	.000	0-0	.000	0/1/1	3.2	0	0	5/3	0	3	4	6.8
ı	vs Oregon State	02/27/21	*	31	2-5	.400	1-2	.500	0-0	.000	0/0/0	3.0	4	0	2/2	0	1	5	6.7

		3-POINT													BOUN	DING									
YEAR	GP	GS	Min	Avg	FG	FGA	Рст	FG	FGA	Рст	FT	FTA	Рст	Off	DEF	Тот	Avg	PF	FO	Ast	TO	BL	K STL	. PTS	Avg
2020-21	23	17	609	26.5	53	113	.469	12	36	.333	37	47	.787	10	60	70	3.0	34	1	68	35	3	30	155	6.7
TOTAL	23	17	609	26.5	53	113	.469	12	36	.333	37	47	.787	10	60	70	3.0	34	1	68	35	3	30	155	6.7



MURRELL'S CAREER HIGHS

Points 8, at North Carolina A&T 12/6/20
FG
FGA 5, at North Carolina A&T 12/6/20
3FG 1, at North Carolina A&T 12/6/20
3FGA2, vs. Colorado 2/11/21
FT 4, vs. Alabama 11/30/20
FTA 4, vs. Alabama 11/30/20
Rebounds
Assists1, twice
Blocks1, six times
Steals
Minutes21, at Colorado 1/16/21

MURRELL'S SEASON HIGHS

Points	8, at North Carolina A&T 12/6/20
FG	3, twice
FGA	5, at North Carolina A&T 12/6/20
3FG	1, at North Carolina A&T 12/6/20
3FGA	2, vs. Colorado 2/11/21
FT	4, vs. Alabama 11/30/20
FTA	4, vs. Alabama 11/30/20
Rebounds	3, at North Carolina A&T 12/6/20
Assists	1, twice
Blocks	1, six times
Steals	1, four times
Minutes	21. at Colorado 1/16/21

#10 MAX MURRELL —

Freshman | Forward | 6-9 | 210 Omaha, Neb. | Millard North | Undeclared

Three things to know...

- 1: 247Sports (#79) and Rivals (#116) four-star recruit. Ranked 14th and 23rd nationally at his position, respectively.
- 2: Reached Nebraska state championship game with Millard North. Broke school record for blocks in a game, season and career, and career field goal percentage.
- 3: Selected Stanford over Creighton, Iowa, Minnesota and TCU.

Trending: Only two players nationally have more made free throws this season without a miss: Bryce Aiken (Seton Hall, 23/23) and Nikola Djogo (Notre Dame, 16/16).

FAST FIVE

Why Stanford? Because of the balanca between high level academics and athletics **Significance of jersey number:** My cousin wore #10 in college, and I looked up to him a lot **Favorite Movie:** Deadpool


Favorite Album: Death Race for Love, by Juice WRLD

What he's working on: A lot on his perimeter game - outside shooting and ball handling

2020-21 GAME-BY-GAME

ı	Opponent	Date	GS	Min	FG-FGA	Pct	3FG-FGA	Pct	FT-FTA	Pct	O/D/T	Avg	PF	FO	A/T	<u>B</u>	S	Р	Avg
ı	vs. Alabama	11/30/20		7	1-1	1.000	0-0	.000	4-4	1.000	0/2/2	2.0	0	0	0/1	0	0	6	6.0
ı	vs North Carolina	12/01/20		5	0-1	.000	0-1	.000	0-0	.000	0/0/0	1.0	0	0	0/1	0	0	0	3.0
ı	vs Indiana	12/02/20		2	0-1	.000	0-0	.000	0-0	.000	0/0/0	0.7	0	0	0/0	0	0	0	2.0
ı	at N.C. A&T	12/06/20		7	3-5	.600	1-1	1.000	1-1	1.000	2/1/3	1.3	2	0	0/0	1	0	8	3.5
ı	at CSUN	12/15/20		8	0-1	.000	0-1	.000	0-0	.000	0/0/0	1.0	1	0	0/0	0	0	0	2.8
ı	vs. Arizona	12/19/20	DNP																
ı	vs. CSU Bakersfield	12/21/20		1	0-0	.000	0-0	.000	0-0	.000	0/0/0	0.8	1	0	0/1	0	0	0	2.3
ı	at Oregon	01/02/21		2	0-0	.000	0-0	.000	0-0	.000	0/0/0	0.7	0	0	0/0	0	0	0	2.0
ı	at Oregon State	01/04/21	DNP																
ı	vs. Washington	01/07/21		9	2-2	1.000	0-0	.000	2-2	1.000	0/2/2	0.9	0	0	0/1	0	1	6	2.5
ı	vs. Washington St.	01/09/21	DNP																
ı	at Utah	01/14/21		7	1-2	.500	0-0	.000	0-0	.000	0/0/0	0.8	1	0	0/1	1	0	2	2.4
ı	at Colorado	01/16/21		21	1-1	1.000	0-0	.000	3-3	1.000	0/0/0	0.7	2	0	0/0	1	0	5	2.7
ı	vs. UCLA	01/23/21		9	0-0	.000	0-0	.000	0-0	.000	0/2/2	0.8	0	0	0/2	0	0	0	2.5
ı	at Arizona	01/28/21	DNP																
ı	at Arizona State	01/30/21		3	0-0	.000	0-0	.000	2-2	1.000	1/0/1	0.8	0	0	0/0	0	0	2	2.4
ı	vs. USC	02/02/21	DNP																
ı	at California	02/04/21		14	3-4	.750	0-0	.000	0-0	.000	0/1/1	0.8	0	0	0/1	1	1	6	2.7
ı	vs. California	02/07/21		8	0-0	.000	0-0	.000	2-2	1.000	0/0/0	0.8	2	0	0/0	0	0	2	2.6
ı	vs. Colorado	02/11/21		3	1-3	.333	0-2	.000	0-0	.000	0/0/0	0.7	1	0	0/0	0	1	2	2.6
ı	vs. Utah	02/13/21		11	1-1	1.000	0-0	.000	0-0	.000	0/1/1	0.8	3	0	1/0	0	0	2	2.6
ı	at Washington	02/18/21		5	0-2	.000	0-1	.000	0-0	.000	1/1/2	0.8	0	0	0/0	1	0	0	2.4
ı	at Washington St.	02/20/21		7	0-1	.000	0-0	.000	0-0	.000	0/1/1	0.8	1	0	0/0	0	1	0	2.3
I	vs Oregon	02/25/21		7	0-1	.000	0-0	.000	0-0	.000	0/0/0	0.8	0	0	1/1	0	0	0	2.2
ı	vs Oregon State	02/27/21		13	0-0	.000	0-0	.000	0-0	.000	0/1/1	0.8	1	0	0/1	1	0	0	2.1

							REI	REBOUNDING																	
YEAR	GP	GS	Min	Avg	FG	FGA	Рст	FG	FGA	Рст	FT	FT/	Рст Рст Регория	OF	- Def	Тот	Avg	PF	FO	Ast	TO	BL	(STL	. Pts	Avg
2020-21	20	0	149	7.5	13	26	.500	1	6	.167	14	14	1.000	4	12	16	0.8	15	0	2	10	6	4	41	2.1
TOTAL	20	0	149	7.5	13	26	.500	1	6	.167	14	14	1.000	4	12	16	0.8	15	0	2	10	6	4	41	2.1



DELAIRE'S CAREER HIGHS

Points	22, vs. USC 2/2/21
FG	10, vs. USC 2/2/21
FGA	16, vs. USC 2/2/21
3FG	2, four times
3FGA	4, three times
FT	. 8, at Arizona State 1/30/21
FTA	9, twice
Rebounds	9, twice
Assists	4, vs. UCLA 1/23/21
Blocks	2, six times
Steals	3, vs. California 2/7/21
Minutes	39, vs. UCLA 1/23/21

DELAIRE'S SEASON HIGHS

Points	22, vs. USC 2/2/21
FG	10, vs. USC 2/2/21
FGA	16, vs. USC 2/2/21
3FG	2, twice
3FGA	4, twice
FT	8, at Arizona State 1/30/21
FTA	9, at Oregon State 1/4/21
Rebounds	9, twice
Assists	4, vs. UCLA 1/23/21
Blocks	1, nine times
Steals	3, vs. California 2/7/21
Minutes	39 vs. UCI A 1/23/21

#11 JAIDEN DELAIRE -

Junior | Forward | 6-9 | 210 North Granby, Conn. | Granby Memorial | Communication

Three things to know...

- 1: Can play both forward positions, athletic driver with a 7-2 wingspan
- 2: Was a consensus top-100 prospect becore reclassifying to 2018
- 3: Picked Stanford over UCLA and Georgetown

Trending: Averaging 13.8 points and 4.2 rebounds per game in Pac-12 play, and 14.7 points and 3.9 rebounds over the last 17 games ... Ranks 15th in scoring, 13th in FG% in the Pac-12 in conference play ... Three-straight 20-point outings from Jan. 28-Feb. 2, including a career-high 22 on Feb. 2 against USC ... In double figures in 11 of the last 13 and 14 out of the last 17 games.

FAST FIVE

Nickname: Quis (middle name is Marquis) **Favorite class at Stanford:** Frosh 101

Significance behind jersey number: Grandfather, Frank Mingel, ran track in high school wearing No. 11. Frank ran a 49-second 400 meters in high school.

Most people might not know: Really good in ceramics, pottery, sculpting

Who/what inspires you: Parents because of how hard they work to support my family and how much they believe in me.

2020-21 GAME-BY-GAME

<u>Opponent</u>	Date	GS	Min	FG-FGA	Pct	3FG-FGA	Pct	FT-FTA	Pct	O/D/T	Avg	PF	FO	A/T	В	S	Р	Avg
vs. Alabama	11/30/20		14	1-4	.250	0-0	.000	3-4	.750	1/0/1	1.0	2	0	2/0	0	2	5	5.0
vs. North Carolina	12/01/20	DNP																
vs. Indiana	12/02/20	DNP																
at NC A&T	12/06/20	DNP																
at CSUN	12/15/20		13	2-3	.667	0-0	.000	1-2	.500	0/4/4	2.5	0	0	0/1	0	1	5	5.0
vs. Arizona	12/19/20		15	2-3	.667	0-0	.000	1-2	.500	2/4/6	3.7	3	0	1/1	1	0	5	5.0
vs. CSU Bakersfield	12/21/20	*	15	4-6	.667	1-1	1.000	0-0	.000	1/3/4	3.8	4	0	1/2	1	0	9	6.0
at Oregon	01/02/21	*	25	2-7	.286	0-1	.000	3-4	.750	0/7/7	4.4	0	0	0/4	1	0	7	6.2
at Oregon State	01/04/21	*	28	6-11	.545	0-2	.000	7-9	.778	2/7/9	5.2	3	0	0/2	0	2	19	8.3
vs. Washington	01/07/21	*	24	9-14	.643	0-1	.000	3-3	1.000	3/6/9	5.7	3	0	1/5	0	0	21	10.1
vs. Washington St.	01/09/21	*	33	4-14	.286	0-4	.000	2-2	1.000	1/3/4	5.5	0	0	0/1	0	2	10	10.1
at Utah	01/14/21	*	27	3-5	.600	1-1	1.000	2-2	1.000	1/3/4	5.3	5	1	2/0	1	1	9	10.0
at Colorado	01/16/21	*	30	5-15	.333	1-1	1.000	2-2	1.000	1/2/3	5.1	3	0	0/0	1	0	13	10.3
vs. UCLA	01/23/21	*	39	6-14	.429	1-3	.333	6-8	.750	0/4/4	5.0	2	0	4/2	1	2	19	11.1
at Arizona	01/28/21	*	31	7-12	.583	1-1	1.000	6-8	.750	1/2/3	4.8	1	0	1/3	0	2	21	11.9
at Arizona State	01/30/21	*	32	6-11	.545	1-3	.333	8-8	1.000	0/5/5	4.8	4	0	0/8	1	0	21	12.6
vs. USC	02/02/21	*	32	10-16	.625	2-4	.500	0-1	.000	0/0/0	4.5	2	0	1/2	0	0	22	13.3
at California	02/04/21	*	34	5-7	.714	2-3	.667	2-5	.400	1/2/3	4.4	2	0	0/1	0	1	14	13.3
vs. California	02/07/21	*	32	3-9	.333	0-2	.000	4-6	.667	0/0/0	4.1	2	0	2/4	0	3	10	13.1
vs. Colorado	02/11/21	*	31	2-8	.250	0-1	.000	2-2	1.000	1/2/3	4.1	0	0	2/4	0	0	6	12.7
vs. Utah	02/13/21	*	25	5-11	.455	1-3	.333	0-0	.000	0/6/6	4.2	3	0	2/2	0	1	11	12.6
at Washington	02/18/21	*	22	6-11	.545	0-1	.000	3-4	.750	1/1/2	4.1	0	0	0/0	0	1	15	12.7
at Washington St.	02/20/21	*	39	6-11	.545	0-1	.000	3-4	.750	0/2/2	4.0	3	0	1/0	1	0	15	12.9
vs Oregon	02/25/21	*	29	7-14	.500	1-2	.500	0-0	.000	3/2/5	4.0	1	0	1/2	0	0	15	13.0
vs Oregon State	02/27/21	*	33	4-8	.500	1-2	.500	0-0	.000	0/4/4	4.0	1	0	0/3	1	2	9	12.8

					REBOUNDING																				
YEAR	GP	GS	Min	Avg	FG	FGA	Рст	FG	FGA	Рст	FT	FTA	Рст	Off	DEF	Тот	Avg	PF	FO	Ast	TO	BLK	STL	<u>PTS</u>	Avg
2018-19	31	2	393	12.7	41	118	.347	6	34	.176	29	48	.604	14	47	61	2.0	43	1	12	20	9	7	117	3.8
2019-20	31	1	521	16.8	71	149	.477	8	28	.286	40	58	.690	17	57	74	2.4	48	0	14	36	12	14	190	6.1
2020-21	22	19	603	27.4	105	214	.491	13	37	.351	58	76	.763	19	69	88	4.0	44	1	21	47	9	20	281	12.8
ΤΩΤΔΙ	24	22	1517	18.1	217	421	451	27	99	.273	127	182	698	50	173	223	2.7	135	2	47	103	30	41	588	7.0



FITZMORRIS' CAREER HIGHS

FITZMORRIS' SEASON HIGHS

Points
FG
FGA
3FG
3FGA
FT
FTA
Rebounds1, vs. Washington State 1/9/21
Assists
Blocks
Steals
Minutes 3, at North Carolina A&T 12/06/20

#12 KEENAN FITZMORRIS -

Redshirt Sophomore | Center | 7-0 | 230 Overland Park, Kan. | New Hampton School (N.H.) | Undeclared

Three things to know...

- 1: Stretch five, redshirted 2018-19 season. Top-15 recruit at center by 247 Sports and Rivals
- 2: Plays the tuba
- 3: Sister, Audriana, class of 2020, played volleyball at Stanford, where she earned multiple All-America nods and won three national championships.

Career Accolades: 2020 Pac-12 Academic Honor Roll.

FAST FIVE

Most people might not know: Has family in Peru and speaks some Spanish. **Favorite class at Stanford:** Genes, Memes and Behavior, or Public Speaking


Who/what inspires you: I'm inspired by my family, and by people who have stood up for their beliefs and values despite adversity, such as Muhammad Ali, Mahatma Gandhi and Martin Luther King Jr.

Significance behind jersey number: In honor of his sister, Audriana Fitzmorris, an All-American on the Stanford women's volleyball team.

2020-21 GAME-BY-GAME

Opponent	Date	GS	Min	FG-FGA	Pct	3FG-FGA	Pct	FT-FTA	Pct	O/D/T	Avg	PF	FO	A/T	В	S	Р	Avg
vs. Alabama	11/30/20		1	0-0	.000	0-0	.000	0-0	.000	0/0/0	0.0	0	0	0/0	0	0	0	0.0
vs. North Carolina	12/01/20	DNP																
vs. Indiana	12/02/20	DNP																
at N.C. A&T	12/06/20		3	0-0	.000	0-0	.000	0-0	.000	0/0/0	0.0	0	0	0/0	0	0	0	0.0
at CSUN	12/15/20	DNP																
vs. Arizona	12/19/20	DNP																
vs. CSU Bakersfield		DNP																
at Oregon	01/02/21	DNP																
at Oregon State	01/04/21	DNP																
vs. Washington	01/07/21		0	0-0	.000	0-0	.000	0-0	.000	0/0/0	0.0	0	0	0/0	0	0	0	0.0
vs. Washington St.			0	0-0	.000	0-0	.000	0-0	.000	0/1/1	0.3	0	0	0/0	0	0	0	0.0
at Utah	01/14/21	DNP																
at Colorado	01/16/21	DNP																
vs. UCLA	01/23/21	DNP																
at Arizona	01/28/21	DNP																
at Arizona State	01/30/21	DNP																
vs. USC	02/02/21	DNP																
at California	02/04/21	DNP																
vs. California	02/07/21	DNP																
vs. Colorado	02/11/21	DNP																
vs. Utah	02/13/21	DNP																
at Washington	02/18/21	DNP																
at Washington St.	02/20/21	DNP																
vs Oregon	02/25/21	DNP																
vs Oregon State	02/27/21	DNP																

			3-POINT													REBOUNDING											
YEAR	GP	GS	Min	Avg	FG	FGA	Рст	FG	FGA	Рст	FT	FTA	Рст	OFF	DEF	Тот	Avg	PF	FO	Ast	TO	BLI	<u>к Sті</u>	_ PTS	Avg		
2019-20	13	0	25	1.9	3	11	.273	0	4	.000	0	1	.000	3	4	7	0.5	7	0	0	5	0	0	6	0.5		
2020-21	4	0	4	1.0	0	0	.000	0	0	.000	0	0	.000	0	1	1	0.3	0	0	0	0	0	0	0	0.0		
TOTAL	17	0	29	1.7	3	11	.273	0	4	.000	0	1	.000	3	5	8	0.5	7	0	0	5	0	0	6	0.4		



DA SILVA'S CAREER HIGHS

Points	32, at CSUN 12/15/20
FG 12, at Nort	th Carolina A&T 12/6/20
FGA18, vs. W	ashington State 1/9/21
3FG6, vs	s. San Jose St. 12/18/18
3FGA11, v	s. San Jose St. 12/18/18
FT	14, at CSUN 12/15/20
FTA	14, at CSUN 12/15/20
Rebounds17, vs. Easter	n Washington 11/14/17
Assists	7, at Oregon St. 2/7/19
Blocks	4, three times
Steals	5, vs. San Diego 12/21/19
Minutes	41, vs. UCLA 1/23/21

DA SILVA'S SEASON HIGHS

Points32, at CSUN 12/	15/20
FG 12, at North Carolina A&T 12	/6/20
FGA18, vs. Washington State 1	/9/21
3FG2,	twice
3FGA	times
FT14, at CSUN 12/	15/20
FTA14, at CSUN 12/	15/20
Rebounds13, vs. Washington State 1	/9?21
Assists6, at Washington State 2/	20/21
Blocks4, vs. California 2	/7/21
Steals3, at Washington State 2/	20/21
Minutes	23/21

#13 OSCAR DA SILVA -

Senior | Captain | Forward | 6-9 | 230 Munich, Germany | Ludwig Gymnasium | Biology

Three things to know...

- 1: Skilled forward who can defend multiple positions and stretch range to 3-point line
- 2: Stanford's leading scorer and rebounder in 2019-20. On every national player of the year watch list.
- 3: Studying in stem cell research lab with Dr. Michael Longaker, presented research at a conference

Career Accolades: 2020 Naismith and Wooden Trophy Watch Lists, Naismith Trophy midseason team ... 2020 Karl Malone Power Forward of the Year Top-10 Finalist ... 2020-21 Preseason All-Pac-12 first team ... 2020 All-Pac-12 first team ... 2019 Pac-12 All-Academic honorable mention ... Three career Pac-12 Player of the Week honors (Feb. 3, 2020, Dec. 21, 2020, Jan. 11, 2021)

Trending: Became 48th member of Stanford's 1,000-point club, currently ranks 16th all-time in scoring at Stanford ... Eighth all-time in career blocks at Stanford, 1 shy of passing Howard Wright for seventh ... Paces Pac-12 in total points, field goals made and free throws made ... Co-leads Pac-12 with six double-doubles in league play ... Only player nationally averaging at least 18.0 points, 6.5 rebounds, 2.0 assists and shooting 55% or better from the field.

FAST FIVE

Nicknames: O, Big O, Occy

Most people might not know: Fluent in six languages: English, German, French, Portuguese, Spanish and Latin. **Favorite class at Stanford:** Chemical Principles of Life I&II (Chem 141 & 143)

Family: Father is from Brazil and mother is from Germany. Father moved to Germany after a boxing career in Brazil. Brother, Tristan, is a freshman on the men's basketball team at Colorado.

Published Author: Listed as published author in a research paper: "A Clearing Technique to Enhance Endogenous Fluorophores in Skin and Soft Tissue"

2020-21 GAME-BY-GAME

Opponent	Date	65	MIIU	FG-FGA	PCt	3FG-FGA	PCt	FI-FIA	PCt	U/U/ I	Avg	PF	FU	A/ I	В		_ Р	Avg
vs. Alabama	11/30/20	*	29	6-10	.600	1-2	.500	0-0	.000	2/5/7	7.0	5	1	3/3	3	0	13	13.0
vs North Carolina	12/01/20	*	22	4-8	.500	1-3	.333	4-5	.800	0/1/1	4.0	4	0	0/2	1	1	13	13.0
vs Indiana	12/02/20	*	32	5-8	.625	1-2	.500	6-6	1.000	1/3/4	4.0	3	0	4/3	0	1	17	14.3
at N.C. A&T	12/06/20	*	25	12-16	.750	2-2	1.000	0-0	.000	4/4/8	5.0	1	0	4/2	2	2	26	17.3
at CSUN	12/15/20	*	36	9-11	.818	0-0	.000	14-14	1.000	3/6/9	5.8	2	0	2/3	2	0	32	20.2
vs. Arizona	12/19/20	*	36	8-13	.615	0-1	.000	5-8	.625	1/6/7	6.0	3	0	1/2	1	2	21	20.3
vs. CSU Bakersfield	12/21/20	*	35	4-6	.667	0-2	.000	2-5	.400	2/4/6	6.0	1	0	1/2	0	1	10	18.9
at Oregon	01/02/21	*	32	4-7	.571	0-1	.000	3-5	.600	0/6/6	6.0	3	0	1/1	0	0	11	17.9
at Oregon State	01/04/21	*	35	11-16	.688	0-2	.000	9-12	.750	3/7/10	6.4	2	0	4/2	1	0	31	19.3
vs. Washington	01/07/21	*	31	8-16	.500	0-0	.000	1-4	.250	5/5/10	6.8	5	1	3/4	0	0	17	19.1
vs. Washington St.	01/09/21	*	34	10-18	.556	1-3	.333	6-9	.667	3/10/13	7.4	3	0	2/4	2	1	27	19.8
at Utah	01/14/21	*	31	3-5	.600	0-0	.000	5-9	.556	1/1/2	6.9	3	0	3/4	0	0	11	19.1
at Colorado	01/16/21	*	33	7-14	.500	2-3	.667	6-6	1.000	5/7/12	7.3	2	0	2/4	0	0	22	19.3
vs. UCLA	01/23/21	*	41	8-15	.533	1-3	.333	9-9	1.000	2/3/5	7.1	2	0	4/3	0	1	26	19.8
at Arizona	01/28/21	*	32	6-13	.462	1-3	.333	4-6	.667	1/4/5	7.0	4	0	3/5	1	0	17	19.6
at Arizona State	01/30/21	*	38	6-12	.500	0-1	.000	6-6	1.000	3/8/11	7.3	1	0	4/1	1	1	18	19.5
vs. USC	02/02/21	*	24	4-9	.444	1-2	.500	0-0	.000	1/3/4	7.1	4	0	1/2	1	0	9	18.9
at California	02/04/21	*	36	8-17	.471	0-3	.000	8-8	1.000	1/10/11	7.3	2	0	4/3	1	2	24	19.2
vs. California	02/07/21	*	38	9-15	.600	1-3	.333	4-5	.800	0/6/6	7.2	2	0	1/2	4	0	23	19.4
vs. Colorado	02/11/21	*	39	8-17	.471	0-3	.000	6-7	.857	2/4/6	7.2	2	0	0/1	3	1	22	19.5
vs. Utah	02/13/21	*	26	6-9	.667	1-1	1.000	0-0	.000	0/2/2	6.9	5	1	2/5	0	2	13	19.2
at Washington	02/18/21	*	31	6-9	.667	0-3	.000	6-6	1.000	1/5/6	6.9	1	0	1/2	0	2	18	19.1
at Washington St.	02/20/21	*	28	4-5	.800	0-0	.000	3-6	.500	0/5/5	6.8	5	1	6/1	1	3	11	18.8
vs Oregon	02/25/21	DNP																
vs Oregon State	02/27/21	DNP																

								3-P	OINT					REB	OUNI	DING									
YEAR	GP	GS	Min	Avg	FG	FGA	Рст	FG	FGA	Рст	FT	FTA	Рст	Off	DEF	Тот	Avg	PF	FO	Ast	TO	BLK	STL	PTS	Avg
2017-18	35	11	844	24.1	77	149	.517	29	52	.558	35	55	.636	53	110	163	4.7	96	6	40	54	30	15	218	6.2
2018-19	31	31	877	28.3	113	242	.467	29	113	.257	41	60	.683	47	140	187	6.0	81	1	56	62	40	21	296	9.5
2019-20	31	31	886	28.6	187	328	.570	13	41	.317	101	131	.771	55	142	197	6.4	86	2	48	80	26	35	488	15.7
2020-21	23	23	744	32.3	156	269	.580	13	43	.302	107	136	.787	41	115	156	6.8	65	4	56	61	24	20	432	18.8
TOTAL	120	96	3351	27.9	533	988	.539	84	249	.337	284	382	.743	196	507	703	5.9	328	13	200	257	120	91	1434	12.0



JONES' CAREER HIGHS

Points
FG
FGA14, vs. Washington 1/9/20
3FG 6, at USC 1/18/20
3FGA 10, at USC 1/18/20
FT 4, vs. William & Mary 11/21/19
FTA 6, vs. William & Mary 11/21/19
Rebounds 8, vs. Alabama 11/30/20
Assists4, twice
Blocks3, twice
Steals
Minutes 47, at Washington State 2/20/21

JONES' SEASON HIGHS

Points	18, vs. Washington 1/7/21
FG	6, twice
FGA	12, vs. Oregon State 2/27/21
3FG	5, vs. Utah 2/13/21
3FGA	9, twice
FT	3, twice
FTA	4, at CSUN 12/15/20
Rebounds	8, vs. Alabama 11/30/20
Assists	4, at California 2/4/21
Blocks	3, vs. Oregon 2/25/21
Steals	3, four times
Minutes	47, at Washington State 2/20/21

#14 SPENCER JONES -

Sophomore | Forward | 6-7 | 225 Roeland Park, Kan. | Bishop Miege | Undeclared

Three things to know...

- 1: Elite shooter on the wing, great defender.
- 2: Commited to Stanford two weeks after first recruiting call.
- 3: Ranked second in the Pac-12 as a freshman in made threes per game, while posting the 13th-best percentage (43.1) in the country.

Trending: One of Pac-12's leading marksmen, ranked second with 2.6 made threes per game and the league's third-best percentage last season... Finished second in program history for made 3s by a freshman (81), three shy of tying Chasson Randle (84) for first ... Shooting 42.9% from 3-point range since the Maui Invitational and 42.4% from deep in Pac-12 play ... Shooting 48.6% on threes over last six games (17-for-35).

FAST FIVE

Opponent

Nickname: Jonesy

Working on specific area of his game: Shooting, defense and physicality. Being able to contribute efficiently on both sides of the ball.

Favorite class at Stanford: My Thinking Matters class about the definition of love.

Most people might not know: I was a Boy Scout for about 10 years

Stranded on an island, can listen to one album: 2014 Forest Hills Drive by J. Cole

2020-21 GAME-BY-GAME

FG-FGA Pct 3FG-FGA Pct FT-FTA Pct O/D/T Avg PF FO A/T B S

vs. Alabama	11/30/20	*	31	1-4	.250	1-2	.500	0-0	.000	1/7/8	8.0	2	0	0/2	2	3	3	3.0
vs North Carolina	12/01/20	*	35	1-9	.111	1-9	.111	0-0	.000	0/5/5	6.5	2	0	2/2	2	3	3	3.0
vs Indiana	12/02/20	*	28	1-5	.200	0-3	.000	2-2	1.000	2/1/3	5.3	3	0	0/2	0	1	4	3.3
at N.C. A&T	12/06/20	*	21	3-7	.429	2-6	.333	0-0	.000	0/3/3	4.8	1	0	1/0	1	2	8	4.5
at CSUN	12/15/20	*	28	3-5	.600	2-4	.500	2-4	.500	0/1/1	4.0	4	0	3/0	1	2	10	5.6
vs. Arizona	12/19/20	*	13	3-4	.750	3-4	.750	0-0	.000	1/0/1	3.5	4	0	0/0	0	0	9	6.2
vs. CSU Bakersfield	12/21/20	*	31	1-4	.250	1-3	.333	3-4	.750	3/3/6	3.9	4	0	0/0	1	2	6	6.1
at Oregon	01/02/21	*	35	5-11	.455	2-6	.333	0-2	.000	0/6/6	4.1	2	0	0/2	1	2	12	6.9
at Oregon State	01/04/21	*	34	1-3	.333	1-2	.500	0-1	.000	0/1/1	3.8	4	0	1/0	0	0	3	6.4
vs. Washington	01/07/21	*	33	6-9	.667	4-6	.667	2-2	1.000	2/3/5	3.9	4	0	1/2	1	0	18	7.6
vs. Washington St.	01/09/21	*	26	3-7	.429	1-4	.250	0-0	.000	2/4/6	4.1	3	0	3/2	1	2	7	7.5
at Utah	01/14/21	*	21	1-4	.250	1-3	.333	0-0	.000	1/1/2	3.9	2	0	1/0	0	1	3	7.2
at Colorado	01/17/21	DNP																
vs. UCLA	01/23/21	*	38	4-8	.500	2-6	.333	3-3	1.000	0/6/6	4.1	1	0	0/1	1	3	13	7.6
at Arizona	01/28/21	*	34	4-10	.400	2-6	.333	0-0	.000	1/5/6	4.2	4	0	1/0	1	2	10	7.8
at Arizona State	01/30/21	*	26	1-6	.167	0-4	.000	2-4	.500	1/2/3	4.1	4	0	1/2	0	1	4	7.5
vs. USC	02/02/21	*	19	3-4	.750	1-2	.500	0-1	.000	0/2/2	4.0	5	1	1/1	0	0	7	7.5
at California	02/04/21	*	32	3-6	.500	2-5	.400	0-1	.000	0/2/2	3.9	3	0	4/1	0	3	8	7.5
vs. California	02/07/21	*	32	2-6	.333	0-2	.000	3-3	1.000	0/7/7	4.1	4	0	2/0	0	0	7	7.5
vs. Colorado	02/11/21	*	25	2-3	.667	2-3	.667	2-2	1.000	1/1/2	3.9	4	0	1/2	1	0	8	7.5
vs. Utah	02/13/21	*	22	6-11	.545	5-9	.556	0-0	.000	0/0/0	3.8	3	0	1/2	0	0	17	8.0
at Washington	02/18/21	*	18	2-7	.286	2-5	.400	0-0	.000	0/3/3	3.7	2	0	0/0	0	1	6	7.9
at Washington St.		*	47	3-6	.500	3-6	.500	1-2	.500	0/4/4	3.7	4	0	0/1	0	1	10	8.0
vs Oregon	02/25/21	*	29	4-5	.800	3-4	.750	0-0	.000	0/5/5	3.8	2	0	1/2	3	1	11	8.1
vs Oregon State	02/27/21		19	4-12	.333	2-8	.250	0-0	.000	3/2/5	3.8	4	0	1/2	1	0	10	8.2
I																		

								3-P	OINT					REE	BOUN	DING									
YEAR	GP	GS	Min	Avg	FG	FGA	Рст	FG	FGA	Рст	FT	FTA	Рст	Off	DEF	Тот	Avg	PF	FO	Ast	TO	BL	STL	. PTS	Avg
2019-20	32	29	913	28.5	93	221	.421	81	188	.431	16	23	.696	16	85	101	3.2	59	0	27	27	28	19	283	8.8
2020-21	24	23	677	28.2	67	156	.429	43	112	.384	20	31	.645	18	74	92	3.8	75	1	25	26	17	30	197	8.2
TOTAL	EG	E2	1500	20 4	160	277	424	124	200	412	26	E A	667	2.4	150	102	2.4	12/	4	E2	E2	45	40	400	0.6



TAITZ'S CAREER HIGHS

Points
FG 5, at California 2/4/21
FGA
3FG2, three times
3FGA6, at CSUN 12/15/20
FT 4, at Arizona State 1/30/21
FTA
Rebounds5, at CSUN 12/15/20
Assists 3, at CSUN 12/15/20
Blocks
Steals
Minutes34, at Arizona State 1/30/21

TAITZ'S SEASON HIGHS

Points	. 13, at Arizona State 1/30/21
FG	5, at California 2/4/21
FGA	8, twice
3FG	2, three times
3FGA	6, at CSUN 12/15/20
FT	4, at Arizona State 1/30/21
FTA	4, twice
	4, twice5, at CSUN 12/15/20
Rebounds	•
Rebounds	5, at CSUN 12/15/20
Rebounds Assists Blocks	

#20 NOAH TAITZ —

Freshman | Guard | 6-3 | 185 Las Vegas, Nev. | Bishop Gorman | Undeclared

Three things to know...

- 1: ESPN four-star recruit, ranked #99 nationally. 22nd-ranked shooting guard nationally
- 2: Captured four consecutive state championships with Bishop Gorman
- 3: Sweet shooting combo guard, selected Stanford over Saint Mary's, San Diego State, USC and Washington

Trending: Tallied a career-best 13 points at Arizona State (Jan. 31) in a career-high 34 minutes ... In double figures twice in Pac-12 play, three times this season.

FAST FIVE

Why Stanford? Provides the highest level of athletics and academics **Something People Might Not Know:** Math is my best subject

Favorite Movie: Space Jam
Favorite Album: Wunna, by Gunna

Who inspires you? People that work hard to achieve their dreams

2020-21 GAME-BY-GAME

	Opponent	Date	GS	Min	FG-FGA	Pct	3FG-FGA	Pct	FI-FIA	Pct	O/D/ I	Avg	PF	FO	A/ I	<u> </u>	5	Р	Avg
ı	vs. Alabama	11/30/20		3	1-2	.500	0-0	.000	0-0	.000	0/0/0	0.0	1	0	0/0	0	0	2	2.0
	vs North Carolina	12/01/20		8	0-0	.000	0-0	.000	1-2	.500	0/1/1	0.5	1	0	0/1	0	0	1	1.5
	vs Indiana	12/02/20		15	3-7	.429	2-4	.500	0-1	.000	0/0/0	0.3	0	0	0/0	0	0	8	3.7
	at N.C. A&T	12/06/20		17	1-5	.200	0-3	.000	0-0	.000	0/0/0	0.3	1	0	1/0	0	1	2	3.3
	at CSUN	12/15/20		31	4-8	.500	2-6	.333	2-2	1.000	0/5/5	1.2	2	0	3/4	0	2	12	5.0
	vs. Arizona	12/19/20		21	1-1	1.000	1-1	1.000	0-0	.000	1/0/1	1.2	1	0	0/1	0	0	3	4.7
	vs. CSU Bakersfield	12/21/20		23	1-6	.167	0-3	.000	3-4	.750	1/1/2	1.3	0	0	0/3	0	3	5	4.7
	at Oregon	01/02/21		12	0-0	.000	0-0	.000	0-0	.000	0/1/1	1.3	2	0	0/1	0	1	0	4.1
	at Oregon State	01/04/21		16	1-4	.250	0-1	.000	0-0	.000	0/1/1	1.2	0	0	0/1	0	0	2	3.9
	vs. Washington	01/07/21		12	0-3	.000	0-3	.000	0-0	.000	0/0/0	1.1	1	0	0/1	0	0	0	3.5
	vs. Washington St.	01/09/21		12	0-0	.000	0-0	.000	0-0	.000	0/0/0	1.0	0	0	0/2	0	0	0	3.2
	at Utah	01/14/21		11	0-1	.000	0-0	.000	0-0	.000	0/1/1	1.0	1	0	0/0	0	0	0	2.9
	at Colorado	01/16/21		14	0-5	.000	0-3	.000	0-0	.000	0/0/0	0.9	0	0	0/0	0	1	0	2.7
	vs. UCLA	01/23/21		18	0-2	.000	0-2	.000	1-2	.500	0/2/2	1.0	0	0	0/1	0	0	1	2.6
	at Arizona	01/28/21		21	2-5	.400	2-3	.667	0-0	.000	0/4/4	1.2	1	0	1/2	0	0	6	2.8
	at Arizona State	01/30/21		34	4-7	.571	1-3	.333	4-4	1.000	1/1/2	1.3	2	0	0/3	0	3	13	3.4
	vs. USC	02/02/21		26	1-6	.167	1-3	.333	0-0	.000	0/2/2	1.3	1	0	1/1	0	2	3	3.4
	at California	02/04/21		18	5-8	.625	0-1	.000	0-0	.000	0/1/1	1.3	0	0	0/1	0	0	10	3.8
	vs. California	02/07/21		17	2-4	.500	1-2	.500	0-0	.000	1/1/2	1.3	1	0	0/1	0	0	5	3.8
	vs. Colorado	02/11/21		1	0-0	.000	0-0	.000	0-0	.000	0/0/0	1.3	0	0	0/0	0	0	0	3.7
	vs. Utah	02/13/21	DNP																
	at Washington	02/18/21		2	0-0	.000	0-0	.000	0-0	.000	0/0/0	1.2	0	0	0/0	0	0	0	3.5
	at Washington St.	02/20/21	DNP																
	vs Oregon	02/25/21	DNP																
	vs Oregon State	02/27/21		3	1-3	.333	0-1	.000	0-0	.000	0/0/0	1.1	0	0	0/0	0	0	2	3.4

								REE	BOUN	DING															
YEAR	GP	GS	Min	Avg	FG	FGA	Рст	FG	FGA	Рст	FT	FTA	Рст	OFF	DEF	Тот	Avg	PF	FO	Ast	TO	BLK	(STL	<u>PTS</u>	Avg
2020-21	22	0	335	15.2	27	77	.351	10	39	.256	11	15	.733	4	21	25	1.1	15	0	6	23	0	13	75	3.4
TOTAL	22	0	335	15.2	27	77	.351	10	39	.256	11	15	.733	4	21	25	1.1	15	0	6	23	0	13	75	3.4



BEGOVICH'S CAREER HIGHS

Points.....FG....FGA...3FGA...3FGA...FT...FTA...Rebounds.....1, twice
Assists...Blocks...Steals...Minutes........3, vs. North Carolina A&T 12/6/20

BEGOVICH'S SEASON HIGHS

Points
FG
FGA
3FG
3FGA
FT
FTA
Rebounds1, vs. North Carolina A&T 12/6/20
Assists
Blocks
Steals
Minutes 3, vs. North Carolina A&T 12/6/20

#21 DANIEL BEGOVICH-

Senior | Guard | 6-5 | 205 San Francisco, Calif. | St. Ignatius College Prep | Economics

Three things to know...

- 1: Manager for first two seasons, earned spot on the team starting in 2019-20
- 2: Two brothers at Stanford, including Neal, a redshirt freshman on the men's basketball team
- 3: Can line up at guard or forward

Career Accolades: 2020 Pac-12 Academic Honor Roll ... 2020 NABC Honors Court.

FAST FIVE

Favorite class at Stanford: Experimental Economics

Stranded on an island, can listen to one album: This One's For You by Luke Combs

Most people might not know: I played tennis in high school and our team won the Nor-Cal State Championship twice.

First basketball interest: Going to games at Maples and playing in the front yard with my brothers

Who/what inspires you: The love for my dad and living on his legacy

Favorite TV show: Chicago Fire

2020-21 GAME-BY-GAME

ı	Opponent	Date	GS	Min	FG-FGA	Pct	3FG-FGA	Pct	FT-FTA	Pct	O/D/T	Avg	PF	FO	A/T	В	S	Р	Avg
ı	vs. Alabama	11/30/20	DNP																
ı	vs. North Carolina	12/01/20	DNP																
ı	vs. Indiana	12/02/20	DNP																
ı	at N.C. A&T	12/06/20		3	0-0	.000	0-0	.000	0-0	.000	0/1/1	1.0	0	0	0/1	0	0	0	0.0
ı	at CSUN	12/15/20	DNP																
ı	vs. Arizona	12/19/20	DNP																
ı	vs. CSU Bakersfield	12/21/20	DNP																
ı	at Oregon	01/02/21	DNP																
ı	at Oregon State	01/04/21	DNP																
ı	vs. Washington	01/07/21		0	0-0	.000	0-0	.000	0-0	.000	0/0/0	0.5	0	0	0/0	0	0	0	0.0
ı	vs. Washington St.	01/09/21		0	0-0	.000	0-0	.000	0-0	.000	0/0/0	0.3	0	0	0/0	0	0	0	0.0
ı	at Utah	01/14/21	DNP																
ı	at Colorado	01/16/21	DNP																
ı	vs. UCLA	01/23/21	DNP																
ı	at Arizona	01/28/21	DNP																
ı	at Arizona State	01/30/21	DNP																
ı	vs. USC	02/02/21	DNP																
ı	at California	02/04/21	DNP																
ı	vs. California	02/07/21	DNP																
ı	vs. Colorado	02/11/21	DNP																
ı	vs. Utah	02/13/21	DNP																
ı	at Washington	02/18/21	DNP																
	at Washington St.	02/20/21	DNP																
	vs Oregon	02/25/21	DNP *	_							- 1- 1-				- /-	_	_	_	
ı	vs Oregon State	02/27/21	*	2	0-0	.000	0-0	.000	0-0	.000	0/0/0	0.3	0	0	0/0	0	0	0	0.0

3-POINT												REBOUNDING													
YEAR	GP	GS	Min	Avg	FG	FGA	Рст	FG	FGA	Рст	FT	FTA	Рст	OFF	DEF	Тот	Avg	PF	FO	Ast	TO	BLI	k Sti	L PTS	Avg
2019-20	4	0	5	1.3	0	0	.000	0	0	.000	0	0	.000	1	0	1	0.3	1	0	0	1	0	0	0	0.0
2020-21	4	11	5	1.3	0	0	.000	0	0	.000	0	0	.000	0	1	1	0.3	0	0	0	1	0	0	0	0.0
TOTAL	8	1	10	1.3	0	0	.000	0	0	.000	0	0	.000	1	1	2	0.3	1	0	0	2	0	0	0	0.0



KEEFE'S CAREER HIGHS

Points	9, vs. Arizona State 2/13/20
FG	4, vs. Arizona State 2/13/20
FGA	. 7, at North Carolina A&T 12/6/20
3FG	
3FGA	
FT	4, twice
FTA	7, vs. San Francisco
Rebounds	10, at North Carolina A&T 12/6/20
Assists	1, 10 times
Blocks	
Steals	1, eight times
Minutes	27, vs. Indiana 12/2/20

KEEFE'S SEASON HIGHS

Points 8, vs. Indiana 12/2/20
FG 2, vs. Indiana 12/2/20
FGA 7, at North Carolina A&T 12/6/20
3FG
3FGA
FT 4, vs. Indiana 12/2/20
FTA 6, vs. Indiana 12/2/20
Rebounds 10, at North Carolina A&T 12/6/20
Assists
Blocks
Steals
Minutes27. vs. Indiana 12/2/20

#22 JAMES KEEFE –

Sophomore | Forward | 6-9 | 225 Los Angeles, Calif. | Loyola | Undeclared

Three things to know...

- 1: Physical rim-running forward, tireless worker. Can defend both post positions.
- 2: Son of Adam Keefe, a nine-year NBA veteran and Stanford's all-time leading rebounder (1,119) and third-leading scorer (2,319), and Kristin Klein Keefe, an Olympian and four-time All-American on the Stanford volleyball team. Sisters Caitlin and Michaela, class of 2020, played for Stanford's volleyball team, and won three national titles.
- 3: Averged a double double as a senior at Loyola, chose Stanford over Princeton, San Francisco and UC Irvine.

Trending: First-career double-digit rebound game at NC A&T.

FAST FIVE

Nickname: None

Favorite class at Stanford: Principles of Economics

Part of game worked most on during offseason: I worked most on my body and especially spent a lot of time in the weight room.

Most people might not know: I was born in Oakland, Calif., and lived in Spain for two years.

Significance of jersey number: I idolize TJ Leaf who wears 22.

2020-21 GAME-BY-GAME

ZUZU ZI GAME DI GA																			
ı	Opponent	Date	GS	Min	FG-FGA	Pct	3FG-FGA	Pct	FT-FTA	Pct	O/D/T	Avg	PF	FO	A/T	В	S	Р	Avg
ı	vs. Alabama	11/30/20		9	1-1	1.000	0-0	.000	1-2	.500	0/2/2	2.0	1	0	1/0	0	1	3	3.0
ı	vs North Carolina	12/01/20		16	0-2	.000	0-0	.000	3-4	.750	0/2/2	2.0	2	0	1/1	1	1	3	3.0
ı	vs Indiana	12/02/20		27	2-2	1.000	0-0	.000	4-6	.667	1/5/6	3.3	3	0	1/0	1	0	8	4.7
ı	at N.C. A&T	12/06/20		13	0-7	.000	0-0	.000	0-0	.000	5/5/10	5.0	1	0	0/0	0	1	0	3.5
ı	at CSUN	12/15/20		4	0-0	.000	0-0	.000	0-0	.000	1/0/1	4.2	2	0	0/1	0	0	0	2.8
ı	vs. Arizona	12/19/20		12	0-1	.000	0-0	.000	0-0	.000	1/1/2	3.8	1	0	0/1	0	0	0	2.3
ı	vs. CSU Bakersfield	12/21/20		15	1-1	1.000	0-0	.000	0-1	.000	1/3/4	3.9	3	0	0/0	0	0	2	2.3
ı	at Oregon	01/02/21		2	0-0	.000	0-0	.000	0-0	.000	0/0/0	3.4	0	0	0/0	0	0	0	2.0
ı	at Oregon State	01/04/21		9	0-1	.000	0-0	.000	1-2	.500	1/1/2	3.2	0	0	0/1	0	0	1	1.9
ı	vs. Washington	01/07/21		1	0-1	.000	0-0	.000	0-0	.000	0/1/1	3.0	0	0	0/0	0	0	0	1.7
ı	vs. Washington St.	01/09/21		0	0-0	.000	0-0	.000	0-0	.000	0/0/0	2.7	0	0	0/0	0	0	0	1.5
ı	at Utah	01/14/21		2	0-0	.000	0-0	.000	0-0	.000	0/1/1	2.6	0	0	0/0	0	0	0	1.4
ı	at Colorado	01/16/21		2	1-1	1.000	0-0	.000	1-1	1.000	0/1/1	2.5	0	0	0/0	0	1	3	1.5
ı	vs. UCLA	01/23/21		3	0-0	.000	0-0	.000	0-0	.000	0/0/0	2.3	1	0	0/1	0	0	0	1.4
ı	at Arizona	01/28/21		8	1-1	1.000	0-0	.000	0-0	.000	0/1/1	2.2	2	0	1/0	1	0	2	1.5
ı	at Arizona State	01/30/21		6	1-1	1.000	0-0	.000	1-2	.500	1/1/2	2.2	0	0	0/0	0	0	3	1.6
ı	vs. USC	02/02/21		21	1-1	1.000	0-0	.000	0-0	.000	1/2/3	2.2	1	0	1/2	0	0	2	1.6
ı	at California	02/04/21		0	0-0	.000	0-0	.000	0-0	.000	0/0/0	2.1	0	0	0/0	0	0	0	1.5
ı	vs. California	02/07/21		1	0-0	.000	0-0	.000	0-0	.000	0/0/0	2.0	0	0	0/0	0	0	0	1.4
ı	vs. Colorado	02/11/21		4	0-0	.000	0-0	.000	0-0	.000	0/1/1	2.0	0	0	0/0	0	0	0	1.4
ı	vs. Utah	02/13/21	DNP																
ı	at Washington	02/18/21		2	0-1	.000	0-0	.000	0-0	.000	0/0/0	1.9	0	0	0/0	0	0	0	1.3
ı	at Washington St.	02/20/21	DNP																
ı	vs Oregon	02/25/21		15	1-3	.333	0-0	.000	0-0	.000	1/1/2	1.9	0	0	1/0	0	0	2	1.3
ı	vs Oregon State	02/27/21	DNP																

								3-POINT						REE	BOUN	DING									
YEAR	GP	GS	Min	Avg	FG	FGA	Рст	FG	FGA	Рст	FT	FTA	Рст	Off	DEF	Тот	Avg	PF	FO	Ast	TO	BLK	<u>(STL</u>	. PTS	Avg
2019-20	30	0	272	9.1	27	51	.529	0	0	.000	12	32	.375	16	44	60	2.0	42	0	4	11	7	5	66	2.2
2020-21	22	0	172	7.8	9	24	.375	0	0	.000	11	18	.611	13	28	41	1.9	17	0	6	7	3	4	29	1.3
TOTAL	52	0	444	2.5	36	75	480	0	0	000	22	50	460	29	72	101	1 0	50	0	10	10	10	۵	95	1 2



#23 BRANDON ANGEL-

Freshman | Forward | 6-8 | 215 San Diego, Calif. | Torrey Pines | Undeclared

Three things to know...

- 1: 247Sports four-star recruit (#123). Top-25 rated forward nationally
- 2: Elite shooter in high school, can line up at either forward position. Chose Stanford over California and Wisconsin
- 3: All-CIF first team selection as a senior

FAST FIVE

Why Stanford? Gives me the best opportunity to achieve all my goals, both on and off the court **Significance of jersey number:** I have always worn a number with a 3 in it, or numbers that add up to 3 **Favorite Movie:** American Made

Favorite Album: Feed the Streets II, by Roddy Rich, or Drip Season 3, by Gunna **Something people might not know:** My favorite thing outside of basketball is golf

ANGEL'S CAREER HIGHS

Points	6, vs. Washington 1/7/21
FG	2, twice
FGA	5, twice
3FG	1, twice
3FGA	3, at Oregon 1/2/21
FT	2, vs. Washington State 1/9/21
FTA	2, vs. Washington State 1/9/21
Rebounds	2, six times
Assists	2, vs. USC 2/2/21
Blocks	.1, at North Carolina A&T 12/6/20
Steals	1, four times
Minutes	15, vs. Washington State 1/9/21

ANGEL'S SEASON HIGHS

Points 6, vs. Washington 1/7/21
FG
FGA5, twice
3FG
3FGA 3, at Oregon 1/2/21
FT2, vs. Washington State 1/9/21
FTA2, vs. Washington State 1/9/21
Rebounds
Assists2, vs. USC 2/2/21
Blocks1, at North Carolina A&T 12/6/20
Steals
Minutes15, vs. Washington State 1/9/21

2020-21 GAME-BY-GAME

Opponent	Date	GS	Min	FG-FGA	Pct	3FG-FGA	Pct	FT-FTA	Pct	O/D/T	Avg	PF	FO	A/T	В	S	Р	Avg
vs. Alabama	11/30/20		3	0-1	.000	0-1	.000	0-0	.000	0/1/1	1.0	0	0	0/0	0	0	0	0.0
vs. North Carolina	12/01/20	DNP																
vs. Indiana	12/02/20	DNP																
at N.C. A&T	12/06/20		12	1-5	.200	0-2	.000	1-1	1.000	1/0/1	1.0	1	0	0/2	1	0	3	1.5
at CSUN	12/15/20	DNP																
vs. Arizona	12/19/20	DNP																
vs. CSU Bakersfield	12/21/20	DNP																
at Oregon	01/02/21		14	1-5	.200	0-3	.000	0-0	.000	1/1/2	1.3	1	0	1/1	0	1	2	1.7
at Oregon State	01/04/21		14	2-2	1.000	0-0	.000	0-0	.000	0/2/2	1.5	1	0	0/1	0	0	4	2.3
vs. Washington	01/07/21		13	2-3	.667	1-2	.500	1-1	1.000	0/0/0	1.2	3	0	0/1	0	0	6	3.0
vs. Washington St.	01/09/21		15	0-0	.000	0-0	.000	2-2	1.000	0/1/1	1.2	3	0	0/0	0	1	2	2.8
at Utah	01/14/21		9	1-1	1.000	0-0	.000	0-0	.000	0/0/0	1.0	1	0	0/0	0	0	2	2.7
at Colorado	01/16/21		14	0-3	.000	0-2	.000	0-0	.000	0/2/2	1.1	1	0	0/0	0	0	0	2.4
vs. UCLA	01/23/21		3	0-0	.000	0-0	.000	0-0	.000	0/0/0	1.0	0	0	0/0	0	0	0	2.1
at Arizona	01/28/21		10	0-3	.000	0-2	.000	0-0	.000	0/2/2	1.1	0	0	0/0	0	1	0	1.9
at Arizona State	01/30/21		8	0-1	.000	0-1	.000	0-0	.000	0/1/1	1.1	0	0	0/2	0	0	0	1.7
vs. USC	02/02/21		6	0-1	.000	0-0	.000	0-0	.000	0/2/2	1.2	3	0	2/0	0	0	0	1.6
at California	02/04/21		5	0-0	.000	0-0	.000	0-0	.000	0/0/0	1.1	2	0	0/2	0	0	0	1.5
vs. California	02/07/21	DNP																
vs. Colorado	02/11/21	DNP																
vs. Utah	02/13/21	DNP																
at Washington	02/18/21		2	0-0	.000	0-0	.000	0-0	.000	0/0/0	1.0	0	0	0/0	0	1	0	1.4
at Washington St.	02/20/21	DNP																
vs Oregon	02/25/21	DNP																
vs Oregon State	02/27/21		5	1-1	1.000	1-1	1.000	0-0	.000	0/2/2	1.1	0	0	0/0	0	0	3	1.5

								3-P	OINT					RE	BOUN	DING									
YEAR	GP	GS	Min	Avg	FG	FGA	Рст	FG	FGA	Рст	FT	FT/	А Рст	OF	f Def	Тот	Avg	PF	FO	Ast	TO	BL	(STL	<u>. Pts</u>	Avg
2020-21	15	0	133	8.9	8	26	.308	2	14	.143	4	4	1.000	2	14	16	1.1	16	0	3	9	1	4	22	1.5
TOTAL	15	0	133	8.9	8	26	.308	2	14	.143	4	4	1.000	2	14	16	1.1	16	0	3	9	1	4	22	1.5



BESKIND'S CAREER HIGHS

 Points
 3, vs. Long Beach St. 11/12/19

 FG
 1, twice

 FGA
 1, four times

 3FG
 1, vs. Long Beach St. 11/12/19

 3FGA
 1, three times

 FT
 2/4/21

 FTA
 2, at California 2/4/21

 Rebounds
 2, vs. Maryland Eastern Shore 11/19/19

 Assists
 1, vs. Long Beach St. 11/12/19

 Blocks
 1, vs. William & Mary 11/21/19

 Steals

 Minutes
 5, vs. Maryland Eastern Shore 11/19/19

BESKIND'S SEASON HIGHS

Points 2, at North Carolina A&T 12/6/20
FG 1, at North Carolina A&T 12/6/20
FGA
3FG
3FGA
FT
FTA
Rebounds1, at North Carolina A&T 12/6/20
Assists
Blocks
Steals
Minutes4, at Arizona State 1/30/21

#24 SAM BESKIND -

Redshirt Sophomore | Guard | 6-4 | 190 Tuscon, Ariz. | Catalina Foothills | Management Science & Engineering

Three things to know...

- 1: Walk-on, but earned scholarship for 2019-20 season on team's foreign trip to Italy
- 2: Off-ball guard, tough, hard-nosed shooter
- 3: Completed internship over the summer in 2019 with Home Court, working with basketball shot tracking

Career Accolades: 2020 Pac-12 Winter Academic Honor Roll

FAST FIVE

Favorite class at Stanford: Perspectives on the Good Life

Most people might not know: Favorite sport to watch on TV is tennis.

Who/what inspires you: My mom, who was a walk-on at the University of Washington. She still holds the high jump record and is a member of their Hall of Fame. She is also the kindest person I know.

2020-21 GAME-BY-GAME

Opponent	Date	GS	Min	FG-FGA	Pct	3FG-FGA	Pct	FT-FTA	Pct	O/D/T	Avg	PF	FO	A/T	В	S	P	Avg
vs. Alabama	11/30/20		2	0-0	.000	0-0	.000	0-0	.000	0/0/0	0.0	1	0	0/0	0	0	0	0.0
vs. North Carolina	12/01/20	DNP																
vs. Indiana	12/02/20	DNP																
at N.C. A&T	12/06/20		3	1-1	1.000	0-0	.000	0-1	.000	0/1/1	0.5	0	0	0/0	0	0	2	1.0
at CSUN	12/15/20	DNP																
vs. Arizona	12/19/20	DNP																
vs. CSU Bakersfield	12/21/20	DNP																
at Oregon	01/02/21	DNP																
at Oregon State	01/04/21	DNP																
vs. Washington	01/07/21		0	0-0	.000	0-0	.000	0-0	.000	0/0/0	0.3	0	0	0/0	0	0	0	0.7
vs. Washington St.	01/09/21		0	0-0	.000	0-0	.000	0-0	.000	0/0/0	0.3	0	0	0/0	0	0	0	0.5
at Utah	01/14/21		1	0-0	.000	0-0	.000	0-0	.000	0/0/0	0.2	0	0	0/0	0	0	0	0.4
at Colorado	01/16/21		1	0-0	.000	0-0	.000	0-0	.000	0/0/0	0.2	0	0	0/0	0	0	0	0.3
vs. UCLA	01/23/21	DNP																
at Arizona	01/28/21	DNP																
at Arizona State	01/30/21		4	0-1	.000	0-0	.000	0-0	.000	0/0/0	0.1	0	0	0/1	0	0	0	0.3
vs. USC	02/02/21		3	0-0	.000	0-0	.000	0-0	.000	0/0/0	0.1	0	0	0/0	0	0	0	0.3
at California	02/04/21		1	0-0	.000	0-0	.000	1-2	.500	0/0/0	0.1	0	0	0/0	0	0	1	0.3
vs. California	02/07/21	DNP																
vs. Colorado	02/11/21	DNP																
vs. Utah	02/13/21	DNP																
at Washington	02/18/21		2	0-0	.000	0-0	.000	0-0	.000	0/0/0	0.1	0	0	0/1	0	0	0	0.3
at Washington St.	02/20/21	DNP																
vs Oregon	02/25/21	DNP																
vs Oregon State	02/27/21	DNP																

								3-P	OINT					REE	BOUN	DING									
YEAR	GP	GS	Min	Avg	FG	FGA	Рст	FG	FGA	Рст	FT	FTA	Рст	OFF	DEF	Тот	Avg	PF	FO	Ast	TO	BL	<u> </u>	<u>PTS</u>	AVG
2018-19	1	0	1	1.0	0	0	.000	0	0	.000	0	0	.000	0	0	0	0.0	0	0	0	0	0	0	0	0.0
2019-20	14	0	30	2.1	1	3	.333	1	3	.333	0	0	.000	0	3	3	0.2	4	0	1	1	1	0	3	0.2
2020-21	10	0	17	1.7	1	2	.500	0	0	.000	1	3	.333	0	1	1	0.1	1	0	0	2	0	0	3	0.3
TOTAL	25	0	48	1.9	2	5	.400	1	3	.333	1	3	.333	0	4	4	0.2	5	0	1	3	1	0	6	0.2



KISUNAS' CAREER HIGHS

Points
FG
FGA8, vs. Oregon State 2/27/21
3FG
3FGA
FT3, vs. North Carolina 12/1/20
FTA7, vs. California 2/7/21
Rebounds 10, vs. Santa Clara 11/16/19
Assists3, vs. Washington St. 1/11/20
Blocks
Steals3, vs. UNC Wilmington 12/1/19
Minutes 33, vs. UCLA 1/23/21

KISUNAS' SEASON HIGHS

Points	12, twice
FG	5, twice
FGA	8, vs. Oregon State 2/27/21
3FG	
3FGA	
FT	.3, vs. North Carolina 12/1/20
FTA	7, vs. California 2/7/21
Rebounds	8, twice
Assists	2, three times
Blocks	2, at Arizona 1/28/21
Steals	2, vs. UCLA 1/23/21
Minutes	33, vs. UCLA 1/23/21

#32 LUKAS KISUNAS -

Junior | Forward | 6-10 | 260 Vilnius, Lithuania | Brewster Academy (N.H.) | Psychology

Three things to know...

- 1: Hard-nosed forward/center, terrific rebounder and screen setter
- 2: Competed at 2017 FIBA U18 European Champioships in Slovakia, helping Lithuania to a third-place finish
- 3: Chose Stanford over Arizona and UConn

Trending: Set a new career high on Feb. 7 vs. Cal with 12 points, tied it vs. Oregon State on Feb. 27 ... Averaged 5.7 points and 5.1 rebounds per game in February ... One of the top offensive rebounders on the team, averaging 2.9 offensive rebounds per 40 minutes.

FAST FIVE

Opponent

Nickname: As a freshman, assistant coach Jesse Pruitt named me "Lucash"

Favorite class at Stanford: Psychology 1

Languages: Speaks Lithuanian and English, in addition to some Russian

Who/what inspires you: The chance to grow and get better as a person and as a player. I love progressing in life and taking a step forward every day.

Stranded on an island, can listen to one album: Until Death Call My Name by NBA YoungBoy

2020-21 GAME-BY-GAME FG-FGA Pct 3FG-FGA Pct FT-FTA Pct O/D/T Avg PF FO A/T B S

vs. Alabama	11/30/20		3	0-0	.000	0-0	.000	0-0	.000	0/1/1	1.0	0	0	0/0	0	0	0	0.0
vs North Carolina	12/01/20		9	0-0	.000	0-0	.000	3-4	.750	1/1/2	1.5	1	0	0/0	1	0	3	1.5
vs Indiana	12/02/20		8	1-1	1.000	0-0	.000	0-0	.000	0/1/1	1.3	2	0	0/0	0	0	2	1.7
at N.C. A&T	12/06/20		12	0-1	.000	0-0	.000	0-0	.000	1/3/4	2.0	4	0	2/4	0	1	0	1.3
at CSUN	12/15/20	DNP																
vs. Arizona	12/19/20		6	0-0	.000	0-0	.000	0-0	.000	0/1/1	1.8	2	0	0/1	0	0	0	1.0
vs. CSU Bakersfield	12/21/20		6	0-0	.000	0-0	.000	0-0	.000	0/0/0	1.5	3	0	0/2	1	0	0	0.8
at Oregon	01/02/21		5	1-1	1.000	0-0	.000	0-0	.000	0/2/2	1.6	0	0	0/1	1	0	2	1.0
at Oregon State	01/04/21		5	0-2	.000	0-0	.000	0-0	.000	1/1/2	1.6	0	0	0/0	0	0	0	0.9
vs. Washington	01/07/21		5	0-2	.000	0-0	.000	0-0	.000	1/3/4	1.9	0	0	0/1	0	0	0	0.8
vs. Washington St.	01/09/21		16	3-3	1.000	0-0	.000	0-0	.000	2/1/3	2.0	3	0	2/0	0	0	6	1.3
at Utah	01/14/21		5	0-2	.000	0-0	.000	0-0	.000	1/0/1	1.9	2	0	0/0	0	0	0	1.2
at Colorado	01/16/21		5	0-0	.000	0-0	.000	0-0	.000	0/1/1	1.8	1	0	1/0	1	0	0	1.1
vs. UCLA	01/23/21	*	33	4-6	.667	0-0	.000	1-2	.500	5/2/7	2.2	3	0	2/1	0	2	9	1.7
at Arizona	01/28/21	*	27	1-3	.333	0-0	.000	1-3	.333	0/4/4	2.4	3	0	1/2	2	1	3	1.8
at Arizona State	01/30/21	*	18	1-2	.500	0-0	.000	0-0	.000	1/1/2	2.3	1	0	1/0	0	0	2	1.8
vs. USC	02/02/21	*	31	1-3	.333	0-0	.000	1-2	.500	1/6/7	2.6	1	0	1/1	0	0	3	1.9
at California	02/04/21	*	29	2-4	.500	0-0	.000	0-4	.000	1/6/7	2.9	4	0	0/0	0	1	4	2.0
vs. California	02/07/21	*	25	5-6	.833	0-0	.000	2-7	.286	2/4/6	3.1	4	0	0/0	1	0	12	2.6
vs. Colorado	02/11/21	*	9	0-0	.000	0-0	.000	0-0	.000	0/0/0	2.9	0	0	0/0	0	0	0	2.4
vs. Utah	02/13/21	*	26	0-3	.000	0-0	.000	0-0	.000	4/4/8	3.2	3	0	1/2	1	0	0	2.3
at Washington	02/18/21	*	14	2-2	1.000	0-0	.000	2-4	.500	0/1/1	3.0	2	0	0/0	0	0	6	2.5
at Washington St.	02/20/21	*	27	3-4	.750	0-0	.000	1-2	.500	1/5/6	3.2	3	0	1/5	0	0	7	2.7
vs Oregon	02/25/21	*	18	3-3	1.000	0-0	.000	1-2	.500	1/2/3	3.2	4	0	1/0	0	0	7	2.9
vs Oregon State	02/27/21	*	22	5-8	.625	0-0	.000	2-3	.667	3/5/8	3.4	0	0	0/3	1	0	12	3.3

								3-P	OINT					REE	BOUN	DING									
YEAR	GP	GS	Min	Avg	FG	FGA	Рст	FG	FGA	Рст	FT	FTA	Рст	OFF	DEF	Тот	Avg	PF	FO	Ast	TO	BL	(STL	. PTS	Avg
2018-19	28	0	172	6.1	17	33	.515	0	0	.000	11	18	.611	16	33	49	1.8	30	0	4	10	7	1	45	1.6
2019-20	32	5	354	11.1	34	63	.540	0	0	.000	10	24	.417	38	53	91	2.8	50	1	19	39	9	7	78	2.4
2020-21	24	12	364	15.2	32	56	.571	0	0	.000	14	33	.424	26	55	81	3.4	46	0	13	23	9	5	78	3.3
TOTAL	84	17	890	10.6	83	152	.546	0	0	.000	35	75	.467	80	141	221	2.6	126	1	36	72	25	13	201	2.4



2020-21 Stanford Men's Basketball Team Game-by-Game All games

Page 1/1 **as of Feb 28, 2021**

				Total		3-Point	ers	Free th	rows		Rebo	unds	i							
Opponent	Date	Score		FG-FGA	PCT	3FG-FGA	PCT	FT-FTA	PCT	OFF	DEF	TOT	AVG	PF	Α	то	BLK	STL	PTS	AVG
vs Alabama	11/30/2020	82-64	W	31-60	.517	8-15	.533	12-19	.632	8	39	47	47.0	18	15	22	5	8	82	82.0
vs North Carolina	12/01/2020	63-67	L	20-51	.392	5-20	.250	18-24	.750	6	17	23	35.0	19	9	13	7	14	63	72.5
vs Indiana	12/02/2020	63-79	L	19-53	.358	5-20	.250	20-26	.769	6	20	26	32.0	21	6	11	3	5	63	69.3
at N.C. A&T	12/06/2020	78-46	W	32-78	.410	8-28	.286	6-7	.857	20	38	58	38.5	14	19	13	6	8	78	71.5
at CSUN	12/15/2020	82-71	W	27-45	.600	4-13	.308	24-31	.774	8	29	37	38.2	17	14	18	4	7	82	73.6
vs Arizona	12/19/2020	78-75	W	29-55	.527	7-13	.538	13-22	.591	10	20	30	36.8	19	17	14	2	4	78	74.3
vs CSU Bakersfield	12/21/2020	63-50	W	20-44	.455	2-12	.167	21-34	.618	11	30	41	37.4	21	8	21	5	9	63	72.7
at Oregon	01/02/2021	56-73	L	21-52	.404	3-18	.167	11-17	.647	3	33	36	37.3	13	10	19	4	7	56	70.6
at Oregon St.	01/04/2021	81-71	W	28-54	.519	3-13	.231	22-30	.733	12	31	43	37.9	16	16	12	2	3	81	71.8
vs Washington	01/07/2021	91-75	W	34-66	.515	7-17	.412	16-20	.800	14	33	47	38.8	18	20	22	3	5	91	73.7
vs Washington St.	01/09/2021	75-60	W	28-57	.491	3-17	.176	16-21	.762	10	27	37	38.6	15	10	11	3	10	75	73.8
at Utah	01/14/2021	65-79	L	17-48	.354	9-18	.500	22-30	.733	6	20	26	37.6	27	12	14	3	7	65	73.1
at Colorado	01/16/2021	64-77	L	22-60	.367	5-18	.278	15-15	1.000	10	26	36	37.5	13	7	15	4	5	64	72.4
vs UCLA	01/23/2021	73-72	Wot	24-53	.453	5-18	.278	20-24	.833	9	23	32	37.1	12	15	13	2	10	73	72.4
at Arizona	01/28/2021	73-64	W	26-53	.491	7-17	.412	14-21	.667	5	25	30	36.6	15	12	12	5	8	73	72.5
at Arizona St.	01/30/2021	75-79	L	21-47	.447	2-15	.133	31-34	.912	10	24	34	36.4	17	9	20	2	8	75	72.6
Southern California	02/02/2021	66-72	L	27-52	.519	7-16	.438	5-8	.625	6	22	28	35.9	18	12	15	1	3	66	72.2
at California	02/04/2021	70-55	W	26-48	.542	4-12	.333	14-24	.583	4	26	30	35.6	16	12	12	2	8	70	72.1
California	02/07/2021	76-70	W	28-48	.583	2-9	.222	18-30	.600	4	28	32	35.4	16	9	11	5	6	76	72.3
Colorado	02/11/2021	51-69	L	19-48	.396	3-15	.200	10-11	.909	4	19	23	34.8	9	8	12	5	4	51	71.3
Utah	02/13/2021	73-66	W	31-57	.544	8-18	.444	3-9	.333	6	28	34	34.8	23	19	15	2	8	73	71.3
at Washington	02/18/2021	79-61	W	31-54	.574	3-12	.250	14-20	.700	4	23	27	34.4	9	13	12	4	10	79	71.7
at Washington St.	02/20/2021	76-85	Lot3	30-58	.517	7-17	.412	9-18	.500	2	34	36	34.5	24	20	23	2	10	76	71.9
Oregon	02/25/2021	68-71	L	28-57	.491	8-17	.471	4-6	.667	10	24	34	34.5	15	14	10	4	4	68	71.7
Oregon St.	02/27/2021	62-73	L	24-51	.471	9-23	.391	5-7	.714	8	21	29	34.2	17	9	16	4	4	62	71.3
Total		1783		643-1349	.477	134-411	.326	363-508	.715	196	660	856	34.2	422	315	376	89	175	1783	71.3
Opponents		1724		610-1498	.407	197-599	.329	307-408	.752	262	567	829	33.2	467	308	361	89	177	1724	69.0

Stanford Averages

	Games Played	Points/ game	FG Pct	3FG Pct	FT Pct	Rebounds/ game	Assists/ game	Turnovers/ game	Assist/Turnover ratio	Steals/ game	Blocks/ game
ľ	25	71.3	47.7	32.6	71.5	34.2	12.6	15.0	0.8	7.0	3.6



2020-21 Stanford Men's Basketball Combined Team Statistics All games

Page 1/1 **as of Feb 28, 2021**

Game Records

Record	Overall	Home	Away	Neutral
ALL GAMES	14-11	2-4	6-5	6-2
CONFERENCE	10-9	2-4	4-5	4-0
NON-CONFERENCE	4-2	0-0	2-0	2-2

Score by Periods				
Team	1st	2nd	ОТ	тот
Stanford	809	946	28	1783
Opponents	732	956	36	1724

_	_	_
Team	Roy	Score

···	III BOX SCOLE																					
Nο.	Player				Tota		3-Poi		F-Thr				ounds									
	layer	GP-GS	MIN	AVG	FG-FGA	FG%	3FG-FGA	3FG%	FT-FTA	FT%	OFF	DEF	TOT	AVG	PF	DQ	Α	TO	BLK	STL	PTS	AVG
13	DA SILVA, Oscar	23-23	741:41	32.2	156-269	.580	13-43	.302	107-136	.787	41	115	156	6.8	65	4	56	61	24	20	432	18.8
11	DELAIRE, Jaiden	22-19	600:35	27.3	105-214	.491	13-37	.351	58-76	.763	19	69	88	4.0	44	1	21	47	9	20	281	12.8
1	DAVIS, Daejon	12-8	339:34	28.3	45-98	.459	14-39	.359	30-37	.811	6	36	42	3.5	28	2	37	26	0	12	134	11.2
3	WILLIAMS, Ziaire	19-13	532:01	28.0	75-195	.385	23-75	.307	39-49	.796	10	79	89	4.7	46	2	43	54	11	15	212	11.2
14	JONES, Spencer	24-23	675:30	28.1	67-156	.429	43-112	.384	20-31	.645	18	74	92	3.8	75	1	25	26	17	30	197	8.2
2	WILLS, Bryce	16-9	409:41	25.6	50-91	.549	2-9	.222	17-45	.378	10	50	60	3.8	20	0	35	33	6	18	119	7.4
5	O'CONNELL, Michael	23-17	610:37	26.5	53-113	.469	12-36	.333	37-47	.787	10	60	70	3.0	34	1	68	35	3	30	155	6.7
20	TAITZ, Noah	22-0	336:33	15.3	27-77	.351	10-39	.256	11-15	.733	4	21	25	1.1	15	0	6	23	0	13	75	3.4
32	KISUNAS, Lukas	24-12	364:40	15.2	32-56	.571	0-0	.000	14-33	.424	26	55	81	3.4	46	0	13	23	9	5	78	3.3
0	BEGOVICH, Neal	2-0	05:05	2.5	2-2	1.000	1-1	1.000	0-0	.000	0	1	1	0.5	0	0	0	0	0	0	5	2.5
10	MURRELL, Max	20-0	152:19	7.6	13-26	.500	1-6	.167	14-14	1.000	4	12	16	0.8	15	0	2	10	6	4	41	2.1
23	ANGEL, Brandon	15-0	132:24	8.8	8-26	.308	2-14	.143	4-4	1.000	2	14	16	1.1	16	0	3	9	1	4	22	1.5
22	KEEFE, James	22-0	170:57	7.8	9-24	.375	0-0	.000	11-18	.611	13	28	41	1.9	17	0	6	7	3	4	29	1.3
24	BESKIND, Sam	10-0	17:34	1.8	1-2	.500	0-0	.000	1-3	.333	0	1	1	0.1	1	0	0	2	0	0	3	0.3
12	FITZMORRIS, Keenan	4-0	05:14	1.3	0-0	.000	0-0	.000	0-0	.000	0	1	1	0.3	0	0	0	0	0	0	0	0.0
21	BEGOVICH, Daniel	4-1	05:35	1.4	0-0	.000	0-0	.000	0-0	.000	0	1	1	0.3	0	0	0	1	0	0	0	0.0
Tea	am										33	43	76					19				
Tot	tal	25	5100		643-1349	.477	134-411	.326	363-508	.715	196	660	856	34.2	422	11	315	376	89	175	1783	71.3
Op	ponents	25	5100		610-1498	.407	197-599	.329	307-408	.752	262	567	829	33.2	467	6	308	361	89	177	1724	69.0

Team Statistics

	STAN	OPP
Scoring	1783	1724
Points per game	71.3	69.0
Scoring margin	+2.4	-
Field goals-att	643-1349	610-1498
Field goal pct	.477	.407
3 point fg-att	134-411	197-599
3-point FG pct	.326	.329
3-pt FG made per game	5.4	7.9
Free throws-att	363-508	307-408
Free throw pct	.715	.752
F-Throws made per game	14.5	12.3
Rebounds	856	829
Rebounds per game	34.2	33.2
Rebounding margin	+1.1	-
Assists	315	308
Assists per game	12.6	12.3
Turnovers	376	361
Turnovers per game	15.0	14.4
Turnover margin	-0.6	-
Assist/turnover ratio	0.8	0.9
Steals	175	177
Steals per game	7.0	7.1
Blocks	89	89
Blocks per game	3.6	3.6
Winning streak	0	-
Home win streak	0	-
Attendance	5	200
Home games-Avg/Game	6-1	11-18
Neutral site-Avg/Game	-	8-4

Team Results

Date	Opponent		Score	Att.
11/30/2020	vs Alabama	l w	82-64	0
12/01/2020	vs North Carolina	L	63-67	0
12/02/2020	vs Indiana	L	63-79	0
12/06/2020	at N.C. A&T	W	78-46	0
12/15/2020	at CSUN	w	82-71	0
12/19/2020	vs Arizona	W	78-75	0
12/21/2020	vs CSU Bakersfield	w	63-50	30
01/02/2021	at Oregon	L	56-73	0
01/04/2021	at Oregon St.	w	81-71	0
01/07/2021	vs Washington	W	91-75	1
01/09/2021	vs Washington St.	w	75-60	1
01/14/2021	at Utah	L	65-79	0
01/16/2021	at Colorado	L	64-77	0
01/23/2021	vs UCLA	Wot	73-72	1
01/28/2021	at Arizona	W	73-64	0
01/30/2021	at Arizona St.	L	75-79	0
02/02/2021	Southern California	L	66-72	1
02/04/2021	at California	w	70-55	0
02/07/2021	California	w	76-70	1
02/11/2021	Colorado	L	51-69	0
02/13/2021	Utah	w	73-66	1
02/18/2021	at Washington	W	79-61	0
02/20/2021	at Washington St.	Lot3	76-85	200
02/25/2021	Oregon	L	68-71	1
02/27/2021	Oregon St.	L	62-73	1



2020-21 Stanford Men's Basketball Combined Team Statistics In Conference games

Page 1/1 as of Feb 28, 2021

 Game Records

 Record
 Overall
 Home
 Away
 Neutral

 ALL GAMES
 10-9
 2-4
 4-5
 4-0

 CONFERENCE
 10-9
 2-4
 4-5
 4-0

 NON-CONFERENCE
 0-0
 0-0
 0-0
 0-0

Score by Periods				
Team	1st	2nd	ОТ	тот
Stanford	612	712	28	1352
Opponents	565	746	36	1347

Team Box Score

ı ea	m box Score																					
No. Player					Tota	I	3-Poi	nt	F-Thr	ow		Rebo	ounds	3								
NO.	riayei	GP-GS	MIN	AVG	FG-FGA	FG%	3FG-FGA	3FG%	FT-FTA	FT%	OFF	DEF	TOT	AVG	PF	DQ	Α	то	BLK	STL	PTS	AVG
13	DA SILVA, Oscar	17-17	564:53	33.2	116-210	.552	8-32	.250	81-106	.764	29	92	121	7.1	49	3	42	46	16	15	321	18.9
11	DELAIRE, Jaiden	19-18	557:55	29.4	98-201	.488	12-36	.333	54-70	.771	17	62	79	4.2	38	1	18	44	8	17	262	13.8
3	WILLIAMS, Ziaire	13-7	358:22	27.6	51-125	.408	18-53	.340	24-33	.727	4	46	50	3.8	29	1	32	34	7	10	144	11.1
1	DAVIS, Daejon	8-4	205:51	25.7	26-53	.491	9-24	.375	15-19	.789	2	21	23	2.9	21	2	25	18	0	6	76	9.5
14	JONES, Spencer	18-17	501:07	27.8	57-122	.467	36-85	.424	13-21	.619	12	54	66	3.7	59	1	19	20	10	17	163	9.1
5	O'CONNELL, Michael	18-16	568:08	31.6	49-101	.485	10-30	.333	35-45	.778	7	58	65	3.6	31	1	65	30	2	29	143	7.9
2	WILLS, Bryce	10-3	233:10	23.3	27-53	.509	1-6	.167	8-19	.421	8	24	32	3.2	8	0	22	19	3	10	63	6.3
32	KISUNAS, Lukas	19-12	326:04	17.2	31-54	.574	0-0	.000	11-29	.379	24	49	73	3.8	36	0	11	17	7	4	73	3.8
20	TAITZ, Noah	16-0	240:32	15.0	17-49	.347	6-23	.261	5-6	.833	3	14	17	1.1	10	0	2	15	0	7	45	2.8
0	BEGOVICH, Neal	1-0	01:53	1.9	1-1	1.000	0-0	.000	0-0	.000	0	0	0	0.0	0	0	0	0	0	0	2	2.0
10	MURRELL, Max	14-0	121:24	8.7	9-17	.529	0-3	.000	9-9	1.000	2	9	11	0.8	11	0	2	7	5	4	27	1.9
23	ANGEL, Brandon	13-0	117:27	9.0	7-20	.350	2-11	.182	3-3	1.000	1	13	14	1.1	15	0	3	7	0	4	19	1.5
22	KEEFE, James	16-0	87:43	5.5	5-11	.455	0-0	.000	3-5	.600	5	11	16	1.0	5	0	3	5	1	1	13	0.8
24	BESKIND, Sam	8-0	12:32	1.6	0-1	.000	0-0	.000	1-2	.500	0	0	0	0.0	0	0	0	2	0	0	1	0.1
12	FITZMORRIS, Keenan	2-0	00:37	0.3	0-0	.000	0-0	.000	0-0	.000	0	1	1	0.5	0	0	0	0	0	0	0	0.0
21	BEGOVICH, Daniel	3-1	02:23	0.8	0-0	.000	0-0	.000	0-0	.000	0	0	0	0.0	0	0	0	0	0	0	0	0.0
Tea	am										23	33	56					14				
To	tal	19	3900		494-1018	.485	102-303	.337	262-367	.714	137	487	624	32.8	312	9	244	278	59	124	1352	71.2
Op	ponents	19	3900		476-1136	.419	158-466	.339	237-304	.780	190	428	618	32.5	335	5	237	260	65	129	1347	70.9

Team Statistics

	STAN	OP
Scoring	1352	1347
Points per game	71.2	70.9
Scoring margin	+0.3	
Field goals-att	494-1018	476-1136
Field goal pct	.485	.419
3 point fg-att	102-303	158-466
3-point FG pct	.337	.339
3-pt FG made per game	5.4	8.3
Free throws-att	262-367	237-304
Free throw pct	.714	.780
F-Throws made per game	13.8	12.5
Rebounds	624	618
Rebounds per game	32.8	32.
Rebounding margin	+0.3	
Assists	244	23
Assists per game	12.8	12.
Turnovers	278	260
Turnovers per game	14.6	13.
Turnover margin	-0.9	
Assist/turnover ratio	0.9	0.9
Steals	124	129
Steals per game	6.5	6.8
Blocks	59	6!
Blocks per game	3.1	3.4
Winning streak	0	
Home win streak	0	
Attendance	5	200
Home games-Avg/Game	6-1	9-2
Neutral site-Avg/Game	-	4-:

Team Results

Date	Opponent		Score	Att.
12/19/2020	vs Arizona	W	78-75	0
01/02/2021	at Oregon	L	56-73	0
01/04/2021	at Oregon St.	W	81-71	0
01/07/2021	vs Washington	W	91-75	1
01/09/2021	vs Washington St.	W	75-60	1
01/14/2021	at Utah	L	65-79	0
01/16/2021	at Colorado	L	64-77	0
01/23/2021	vs UCLA	Wot	73-72	1
01/28/2021	at Arizona	W	73-64	0
01/30/2021	at Arizona St.	L	75-79	0
02/02/2021	Southern California	L	66-72	1
02/04/2021	at California	W	70-55	0
02/07/2021	California	W	76-70	1
02/11/2021	Colorado	L	51-69	0
02/13/2021	Utah	W	73-66	1
02/18/2021	at Washington	W	79-61	0
02/20/2021	at Washington St.	Lot3	76-85	200
02/25/2021	Oregon	L	68-71	1
02/27/2021	Oregon St.	L	62-73	1



Neal 0 Begovich

F • 6-9 • 225 • R-Fr. San Francisco, Calif. St. Ignatius College Prep



Daejon 1 **Davis**

G • 6-3 • 190 • Sr. Seattle, Wash. Garfield



Bryce 2 Wills

G • 6-6 • 205 • Jr. © White Plains, N.Y. Iona Preparatory School




Ziaire 3 **Williams**

F • 6-8 • 185 • Fr. Lancaster, Calif. Sierra Canyon




Michael 5 O'Connell

G • 6-2 • 185 • Fr. Mineola, N.Y. Blair Academy (N.J.)



Max 10 Murrell

F • 6-9 • 210 • Fr. Omaha, Neb. Millard North



Jaiden 11 **Delaire**

F • 6-9 • 210 • Jr. North Granby, Conn. **Granby Memorial**



Keenan 12 **Fitzmorris**

C • 7-0 • 230 • R-So. Overland Park, Kan. New Hampton School (N.H.)



Oscar 13 da Silva

F • 6-9 • 230 • Sr. © Munich, Germany Ludwig Gymnasium



Spencer 14 **Jones**

F • 6-7 • 225 • So. Roeland Park, Kan. Bishop Miege



Noah 20 **Taitz**

G • 6-3 • 185 • Fr. Las Vegas, Nev. Bishop Gorman



Daniel 21 **Begovich**

G • 6-5 • 205 • Sr. San Francisco, Calif. St. Ignatius College Prep



James 22 Keefe

F • 6-9 • 220 • So. Los Angeles, Calif. Loyola



Brandon 23 **Angel**

F • 6-8 • 215 • Fr. San Diego, Calif. Torrey Pines



Sam 24 **Beskind**

G • 6-4 • 190 • R-So. Tucson, Ariz. Catalina Foothills



Lukas 32 **Kisunas**

F • 6-10 • 260 • Jr. Vilnius, Lithuania Brewster Academy (N.H.)



Jerod Haase

Anne and Tony Joseph Director of Men's Basketball



Jeff Wulbrun

James C. Gaither Associate Head Coach of Men's Basketball



Adam Cohen

Associate **Head Coach**



Jesse Pruitt

Assistant Coach



David Berkun

Director of Operations



Tom Orlich

Assistant to the **Head Coach**



Camryn Crocker

Director of Player Development



Mike Chatman

Sports Performance

Coach



Program Assistant