

STANFORD BASEBALL

🗘 🔿 @STANFORDBSB 🛛 🗗 @STANFORDBASEBALL

CONTACT: Tyler Geivett > 650.313.9338 > tgeivett@stanford.edu

STANFORD CARDINAL (16-5) vs. CALIFORNIA GOLDEN BEARS (16-10)

Klein Field at Sunken Diamond / Stanford, Calif.

TV: None | RADIO: KZSU 90.1 FM | LIVE STREAM: Stanford Live Stream

PROBABLE PITCHING MATCHUPS TRΔ TUESDAY TRΔ

		TBA TBA SA	FRIDAY ATURDAY SUNDAY	TBA (UCLA) TBA (UCLA) TBA (UCLA)	
All-Time: First Meeting: Last Meeting:	208-110 (.654) 4/17/59 (L, 7-5) 2/25/20 (L, 8-4)	SERIES HIST Current Streak Last 5: Last 10:	:	CE 1959) L1 3-2 LWLWW WWWLLWW	Notable: Stanford is 43-15 at hom- against Cal since 1999.

LEADING OFF

» STANFORD is currently ranked No. 23 in the USA Today Coaches Poll, No. 24 according to NCBWA and No. 25 by Collegiate Baseball ... is hitting .319 with 47 runs scored, 10 doubles and nine homers over the last five games and .309 with 79 runs scored, 22 doubles and 13 home runs over the last 10 games ... hit seven home runs in the first three games of the season, and has launched 31 through 21 games, after connecting for just two in 16 games a year ago ... is 20-10 in the month of February, 37-11 in March and 29-8 in April under the Clarke and Elizabeth Nelson Director of Baseball David Esquer ... welcomed the seventh-ranked recruiting class according to Perfect Game and Baseball America (11th according to D1Baseball) ... returned to campus on Jan. 23 to begin its mandatory 10-day travel quarantine and medical onboarding process in preparation for the 2021 season.

» DREW BOWSER is hitting .353 (12 for 34) with five runs scored, three doubles and 11 RBIs over the last 10 games.

» NICK BRUESER hit safely in 12 straight games from March 7 through April 1 (.435, 9 R, 3 2B, 2 HR, 8 RBIs) ... has driven in four runs while hitting .385 (15 for 39) over the last 10 games ... has amassed seven multi-hit games.

» ADAM CRAMPTON is hitting .524 (11 for 21) with five runs scored, two doubles, a home run and six RBIs over the last five games

» DAVID ESQUER won his 100th game at the helm of the program on March 4 as Stanford walked off with a 7-6 victory over San Francisco in 10 innings ... now in his fourth season, he has amassed a 112-42 overall record at Stanford and owns a 637-509-2 record as a Division I head coach (18 seasons at California).

» ZACH GRECH has made a team-best 13 appearances and has factored into the decisions in all 13 games - compiling a 4-2 record and a Pac-12-best seven saves to rank second in the nation for saves ... has compiled a .69 WHIP to lead the Pac-12 and rank sixth nationally.

» KODY HUFF hit safely in each of the first nine games to start the season (.361, 7 R, 2 2B, HR, 6 RBIs), and has a hit in 14 of the 20 games he has played so far ... has reached safely in all but three games he's played this year ... three-run home run vs. Santa Clara on Feb. 27 was the first of his career and came in the eighth inning to add insurance in a 10-6 victory.

» BROCK JONES was named Collegiate Baseball national player of the week on March 8 after going 8 for 18 (.444) with four runs scored, two doubles, a triple and three homers to the tune of 12 RBIs and a 1.167 slugging percentage in a series sweep over San Francisco ... hit a pair of home runs in the opening weekend series with Santa Clara before adding three more, including his first career multi-homer game on March 7, in the series vs. San Francisco... has reached safely in all 21 games this year and is hitting .329 with a Pac-12-best nine home runs, a team-high 27 RBIs and 20 runs scored ... has amassed 13 extra-base hits, including three doubles and a triple, while compiling a .750 slugging percentage ... has hit .389 (7 for 18) with five runs scored, two homers and eight RBIs over the last five games ... has connected for four home runs over the last 10 games while hitting .344 with 10 runs scored and 11 RBIs ... has recorded six multi-hit and six multi-RBI games ... has drawn more walks (20) than times he has struck out (19) this year.

» VINCENT MARTINEZ homered in three straight games beginning on March 7 at San Francisco and ending with game one of a doubleheader against UC Irvine on March 13 ... hit safely in eight straight games from March 6 to March 20 (.452, 9 R, 3 HR, 5 RBIs) ... is hitting .421 (16 for 38) with 14 runs scored, four doubles, a homer and seven RBIs over the last 10 games ... has hit safely in 16 of the 19 games with an at bat this year ... has amassed eight multi-hit games.

» CHRISTIAN ROBINSON has driven in 18 runs to rank third on the team ... has a hit in 13 of the 19 games with an at bat this year ... contributed a walk-off single in the 10th to beat San Francisco 7-6 on March 4 ... 4 for 4 with a double, a home run, two runs scored and three RBIs vs. San Francisco on March 6 ... has four multi-RBI games.

» TIM TAWA hit safely in nine straight games from March 4 to March 20 (.464, 8 R, 5 2B, 3 RBIs) ... has hit safely in 15 of the 20 games he's played this year ... is batting .435 (10 for 23) with eight runs scored, a double, three homers and 12 RBIs over the last five games and .359 (14 for 39) with 13 runs scored, three doubles, three homers and 13 RBIs over the last 10 games ... has amassed nine multi-hit games, including three straight and four of the last five.

» TOMMY TROY has hit a pair of home runs in his last five games played (three starts).



TBD

TBD

BY THE NUMBERS





Stanford is 16-2 this year when scoring at least three runs in a game.

OVERALL: 16-5 | PAC-12: 4-2 H: 11-2 | A: 5-3 | N: 0-0

2021 SCHEDULE

FEBR	UARY	(3-1)	
Thu.	25	Santa Clara	W, 10-7
Fri.	26	at Santa Clara	W, 8-0
Sat.	27	Santa Clara	W, 10-6
Sun.	28	at Santa Clara	L, 13-0
		2)	
MARC Thu.	<u>н (11</u> 4	- <u>3)</u> San Francisco	W, 7-6 (10)
Fri.	5	San Francisco	W, 7-0 (10) W, 3-2
Sat.	9	at San Francisco	W, 10-6
Sun.	7	at San Francisco	W, 15-13
Fri.	12	UC Irvine	W, 13-13 W, 4-1
Sat.	13	UC Irvine (1)	W, 4-1 W, 6-1
Jal.	13	UC Irvine (2)	L, 5-1
Sun.	14	UC Irvine	W, 8-6
Fri.	19	Utah *	W, 8-0 W, 4-2
Sat.	20	Utah *	L, 8-4
Sun.	20	Utah *	U, 8-4 W, 4-1
Sat.	27	Fresno State	W, 4-1 W, 12-4
Sun.	28	Fresno State	W, 12-4 W, 11-8
Mon.	29	at Sacramento State	L, 3-2
141011.	ZJ	at Sacramento State	L, J-Z
APRIL	. (2-1)		
Thu.	1	at Washington State *	W, 18-3 🗑
Fri.	2	at Washington State *	W, 7-5 🖉
Sat.	3	at Washington State *	L, 10-9 (10)
Tue.	6	California	6:05 p.m.
Fri.	9	UCLA *	2:05 p.m.
Sat.	10	UCLA *	2:05 p.m.
Sun.	11	UCLA *	1:05 p.m.
Wed.	14	Pacific	6:05 p.m.
Fri.	16	at Arizona State *	6:35 p.m.
Sat.	17	at Arizona State *	6:35 p.m.
Sun.	18	at Arizona State *	12:35 p.m.
Wed.	21	at Pacific	6:00 p.m.
Fri.	23	Washington *	6:05 p.m.
Sat.	24	Washington *	2:05 p.m.
Sun.	25	Washington *	1:05 p.m.
Wed.	28	Pacific	6:05 p.m.
Fri.	30	at USC *	6:00 p.m.
MAY (0-0)		
Sat.	1	at USC *	2:00 p.m.
Sun.	2	at USC *	1:00 p.m.
Fri.	7	Arizona *	6:05 p.m.
Sat.	8	Arizona *	2:05 p.m.
Sun.	9	Arizona *	1:05 p.m.
Fri.	14	at California *	6:00 p.m.
Sat.	15	at California *	3:00 p.m.
Sun.	16	at California *	1:00 p.m.
Mon.	17	California	6:05 p.m.
Fri.	21	at Oregon *	6:00 p.m. 💆
Sat.	22	at Oregon *	2:00 p.m. 🖉
Sun.	23	at Oregon *	12:00 p.m. 🖉
Thu.	27	Oregon State *	6:05 p.m. 🖉
Fri.	28	Oregon State *	6:05 p.m. 🕅
Sat.	29	Oregon State *	12:35 p.m. 🦁
JUNE	(0-0)		
FriMon.	4-7	NCAA Regionals	TBD
Fri Man	11.14	NCAA Super Degionale	тор

All times Pacific | Home Games in Bold

Fri - Mon 11-14

Sat -Wed 19-30

* Pac-12 Conference game | 🖗 Pac-12 Networks

NCAA Super Regionals

NCAA College World Series

career - the most for a Pac-12 team among all active players in the conference.

Stanford drew 15 walks and three hit-by-pitches in the April 3 game at for at least one home run this sea WSU. son. Seven players have hit multiple.

THIS WEEK

Stanford will host four games from Sunken Diamond this week, welcoming California to campus on Tuesday for a 6:05 p.m. first pitch in a non-conference game between the two Bay Area rivals. The Cardinal will then host UCLA in Pac-12 play beginning on Friday at 2:05 p.m. Game two with the Bruins is set for 2:05 p.m., while Sunday's finale will begin at 1:05 p.m.

A LOOK BACK

Stanford opened the week with a 3-2 setback on the road at Sacramento State on Monday of last week. The Cardinal remained on the road from there, visiting Washington State for a three-game Pac-12 series from Thursday through Saturday. Stanford took the first two games 18-3 and 7-5, but dropped the finale 10-9 in 10 innings. The Cardinal hit .347 as a team in the three-game series, led by Adam Crampton and Tommy Troy who both hit .500. Crampton, who collected six RBIs, contributed two doubles and his first career home run, while Troy connected for a go-ahead two-run homer in Friday night's victory. Senior Tim Tawa also drove in six runs while posting a double and a home run, while Brock Jones blasted two homers of his own and finished the series with eight RBIs.

ON TOP EARLY

The Cardinal is 12-3 when scoring first in a game this season, including 6-0 when scoring in the first inning. Stanford is outscoring opponents 46-11 in the first two innings of games this season – 24-9 in the first and 22-2 in the second.

FREE PASSES AND MISSED OPPORTUNITIES

Stanford drew 15 walks and three hit-by-pitches in a 10-9 setback in 10 innings at Washington State on April 3. The 15 walks are the most drawn by the Cardinal since at least 2000, with the previous high being 13 at Cal Poly on January 21, 2001. While the opportunities were there throughout the contest, Stanford stranded 20 runners in the loss – the most since at least 2000 (previous high over the span was 18 at California on May 25, 2012).

OFFENSIVE UPTICK

Stanford's offensive output has been impressive through 21 games this year, as the Cardinal has batted .291 with 153 runs scored on 213 hits – including 40 doubles, a triple and 31 home runs. In 16 games played in 2020, the Cardinal managed a 5-11 record and hit .207 with 47 runs scored, 29 doubles, two triples and two home runs. Stanford is averaging 7.29 runs per game this year after averaging 2.94 runs per game a year ago. The Cardinal has scored 10-plus runs in seven of the 21 games, and six-plus in 13 of 21, this year after finishing with eight or fewer in each of the 16 contests a year ago.

EARLY SEASON LONG BALLS

Stanford hit just two home runs over 16 games played in 2020, but connected for seven in the first three games this season – including four on Opening Day vs. Santa Clara. Held homerless just six times this year, the Cardinal has launched 31 through 21 games this season to rank first in the conference and 16th in the nation for home runs per game (1.48 per game). The 31 round-trippers are the most for the Cardinal through 21 games since at least 2000, as Stanford's previous high-water mark over that span was 28 in 2004. Stanford's game high for home runs this season is four – managing the feat twice (Feb. 25 vs. Santa Clara; March 7 at San Francisco). Stanford is 14-1 when hitting at least one home run in a game this season.

THIEVES ON THE BASES

Stanford has swiped 27 bases in 32 attempts this year to rank third in the Pac-12 for stolen bases. Senior Tim Tawa is 8 for 9 in steal attempts to lead the way for the Cardinal. Brock Jones is 6 for 9, Christian Robinson is 5 for 5, and Tommy Troy and Adam Crampton are 3 for 3 to round out the Cardinal with multiple steals. The Cardinal was successful on its first 14 attempts this year.

CASHING IN ON OPPORTUNITIES

The Cardinal is hitting .323 (72 for 223) with nine doubles, 11 home runs and 114 RBIs with runners in scoring position this season. Senior Tim Tawa is hitting .556 (10 for 18) with a pair of homers and 14 RBIs while hitting with runners in scoring position, while freshman Drew Bowser is 11 for 23 (.478) with two doubles, a home run and 15 RBIs. Senior Christian Robinson has delivered 17 RBIs while hitting .429 (9 for 21) in the situation, highlighted by a grand slam on February 25. Sophomore Brock Jones has also cashed in, hitting .417 (10 for 24) with two doubles, four homers and a team-best 20 RBIs in run-producing situations. The trend doesn't dip too much with two outs, as the Cardinal is hitting .258 (24 for 93) with five home runs while batting with two away and runners in scoring position. Overall, Stanford has produced 41 two-out RBIs – guided by eight apiece from Jones, Robinson and Tawa.

NATIONAL PLAYER OF THE WEEK

Sophomore Brock Jones was selected as one of *Collegiate Baseball*'s national players of the week on March 8 after leading Stanford to a four-game sweep of San Francisco from March 4-7. Jones was 8 for 18 (.444) with four runs scored, two doubles, a triple and three homers to the tune of 12 RBIs and a 1.167 slugging percentage over the four games against the Dons. The native of Fresno, Calif. managed a pair of homers in the series finale on Sunday – the first multi-homer game of his career.

2	021 PAC	12 STAN	IDINGS (AS OF 4/5)			I P	AC-12 PRESEASON P	DLL
SCHOOL	PAC-12	%	GB	OVERALL	%	STRK	NO	SCHOOL (1ST)	PTS
Oregon State	7-2	.778	-	20-6	.769	L1	1.	UCLA (10)	100
Stanford	4-2	.667	1.5	16-5	.762	L1	2.	Arizona	85
California	4-2	.667	1.5	16-10	.615	W2	3.	Arizona State	83
Arizona State	5-4	.556	2	16-7	.696	W1	4.	Oregon State	59
Arizona	5-4	.556	2	18-8	.692	L1	5.	Stanford	58
UCLA	5-4	.556	2	16-9	.640	W1	6.	USC	55
Southern California	5-4	.556	2	12-11	.522	L2	7.	Oregon	47
Oregon	3-3	.500	2.5	16-6	.727	W5	8.	Washington	45
Utah	3-6	.333	4	6-15	.286	W1	9.	California	39
Washington State	2-7	.222	5	13-10	.565	W1	10.	Washington State	20
Washington	2-7	.222	5	10-14	.417	L1	11.	Utah	14

STANFORD QUICK FACTS

UNIVERSITY INFORMATION

Location	Stanford, Calif.
Founded	
Enrollment	16,384 (6,994 undergraduate)
Nickname	Cardinal
Colors	Cardinal and White
Conference	Pac-12
President	Marc Tessier-Lavigne
Provost	Persis Drell
	Bernard Muir
Faculty Representative	Jeff Koseff
Ticket Office Phone	1-800-STANFORD
Home Field	Klein Field at Sunken Diamond
Capacity	
Dimensions	
	www.gostanford.com

BASEBALL STAFF

Clarke & Elizabeth Nelson Director of Baseball David Esquer
Seasons Fourth at Stanford, 22nd overall
Alma MaterStanford '87
Stanford Overall Record112-42
Stanford Pac-12 Record48-17
Career Record637-509-2
Career Pac-12 Record
Assistant Coach Thomas Eager (fourth season)
Assistant Coach Tommy Nicholson (fourth season)
Assistant Coach Steve Rodriguez (second season)
Director of OperationsJeanette Morganti
/ideo CoordinatorSky Valenzuela

TEAM FACTS

2020 Record	
2020 Pac-12 Record Finish	
Position Starters Returning Lost	7 2
Starting Pitchers Returning Lost	
Letterwinners Returning Lost	28 7
Newcomers	

BASEBALL HISTORY

NCAA Championships (2)

		 	 	19	87 1988
10.0	<i>c</i>		 (10)		

Pac-12 Conference Championships (18)
CWS Appearances (16) 40-29 Record
NCAA Super Regional Appearances (11) 13-12 Record
NCAA Regional Appearances (32) 90-34 Record
NCAA District-8 Appearances (3) 4-4 Record

ATHLETIC COMMUNICATIONS

Baseball Contact	Tyler Geivett
Cell Phone	
Email	tgeivett@stanford.edu
Mailing Address	Stanford Athletics Media Relations
-	641 East Campus Drive
	Arrillaga Family Sports Center
	Stanford, CA, 94305

CARDINAL RANKINGS

STILL B					
	BA	СВ	D1	NCBWA	USA
Preseason		50		RV	
Feb. 22				RV	
Mar. 1				RV	
Mar. 8				30	RV
Mar. 15				29	RV
Mar. 22		26		28	RV
Mar. 29		24		24	24
Apr. 5		25		24	23
Apr. 12					
Apr. 19					
Apr. 26					
May 3					
May 10					
May 17					
May 24					
May 31					

BA - Baseball America

CB - Collegiate Baseball

D1 - D1Baseball.com NCBWA - National Collegiate Baseball Writers Association

USA - USA Today Coaches Poll

CARDINAL HONORS

COLLEGIATE BASEBALL

NATIONAL PLAYER OF THE WEEKDATEBrock JonesMarch 8

BUSTER POSEY

CATCHER OF THE YEAR WATCH LIST Kody Huff

WELCOME TO THE FARM

Stanford's freshman class arrived on The Farm as the seventh-ranked recruiting class in the nation according to Perfect Game and Baseball America. The class features three of the top seven recruits in the Pac-12 according to Perfect Game, as Ryan Bruno, Drew Bowser and Tommy Troy enter ranked No. 2, No. 3 and No. 7, respectively. Eddie Park, Joey Dixon and Drew Dowd are also ranked in Perfect Game's Top 20. D1Baseball tabbed the class, which did not lose a player to the shortened 2020 MLB Draft, 11th overall and second in the Pac-12. The 2020 class is the first top-10 class under David Esquer at Stanford after taking over the program in 2018.

CARDINAL PICKED FIFTH IN PRESEASON POLL

Stanford was picked to finish fifth in the conference according to the Pac-12 Baseball Preseason Coaches Poll. UCLA, which opened the season ranked No. 2 nationally, emerged as the preseason favorite after receiving all 10 available first-place votes and totaling 100 points. Arizona was picked to finish second in the preseason poll with a total of 85 points. The Wildcats narrowly edged Arizona State (83 points) for the runner-up position. Oregon State came in fourth place with 59 points, closely followed by the Cardinal (58 points) in fifth and USC (55 points) in sixth. Oregon (47 points), Washington (45), California (39), Washington State (20) and Utah (14) rounded out the poll.

A STACKED PAC

Perennially one of the top conferences in the nation, the Pac-12 boasted three teams in the Top 25 rankings to open the season. UCLA, which won the most recent Pac-12 regular-season title in 2019, entered the year ranked No. 2 nationally, while Arizona was tabbed a top 10 team according to Collegiate Baseball's preseason poll. Arizona State also found a spot in the Collegiate Baseball preseason poll, checking in at No. 15. UCLA earned the national top seed in 2019, headlining five NCAA Tournament participants from the Conference (No. 11 seed Stanford, No. 16 seed Oregon State, Arizona State and California). UCLA and Stanford each reached Super Regional play, with the Cardinal's berth into the Supers serving as its 11th trip.

'PALISCH'ED PROSPECT

Senior left-handed pitcher Jacob Palisch is listed among Baseball America's top college draft prospects entering the 2021 season. The native of Richardson, Texas checks in at No. 97 on the list despite not taking the hill for the Cardinal in 2020. Palisch posted a 1.29 ERA over 35 innings with 38 strikeouts as a starter in the Cape Code League in 2019 after logging 56 1/3 innings over 26 appearances (seven starts) for the Cardinal that year. Palisch burst onto the scene as a reliever in 2018, pitching to a 3-1 record and a 1.72 ERA with four saves over 26 appearances and 47 innings of work to earn Freshman All-America honors.

THE 2020 SEASON

Stanford finished the 2020 campaign at 5-11 overall, completing nearly one month of nonconference play before the season was shortened by the COVID-19 global pandemic. The Cardinal maintained a top-25 ranking for the first two weeks of the season despite underclassmen accounting for 60 percent of its overall roster. Stanford took two of three against Grand Canyon for its lone series win, while its signature victory was a 5-4 upset of No. 16 Michigan on March 3 at Sunken Diamond. Stanford's season was then canceled prior to the Pac-12 opener against California following its annual break for final exams.

YOUTH MOVEMENT

There was a youth movement on The Farm in 2020, as 11 freshmen made their collegiate debuts, including six position players who made at least six starts. The group was led by Brock Jones, who was the only Cardinal player to start all 16 games. Jones finished with a share of the team lead in hits (13) and ranked second in total bases (18) while contributing one of two Cardinal home runs a year ago. Cole Hinkelman also enjoyed offensive success in his first season, finishing second on the team in average at .269 while contributing four doubles.

STARTING ROTATION

Stanford's pitching staff showed well in 2020, as the group combined for a 3.50 ERA to rank fourth in the Pac-12. The Cardinal boasted a consistent weekend rotation of right-hander Brendan Beck (3 GS, 2.82 ERA, 22 1/3 IP, 18 H, 6 BB, 25 K), left-hander Quinn Mathews (4 GS, 4.71 ERA, 21 IP, 4 BB, 14 K) and righty Alex Williams (3 GS, 0.51 ERA, 17 2/3 IP, 11 H, 4 BB, 18 K). Prior to being sidelined for the remainder of the season due to injury, Williams' 0.51 ERA led the Pac-12 and ranked 20th in the nation. After producing a quality start in a 2-1 victory over Cal State Fullerton during the season's opening weekend, Williams was named Pac-12 Pitcher of the Week. Working primarily as a midweek starter, Max Meier finished his inaugural campaign with a 3.07 ERA over six appearances (four starts) and 14 2/3 innings of work. The Cardinal returns 80% of its innings from 2020 (119 1/3 of 149) and all 16 starts.

DEPENDABLE BULLPEN

The Cardinal showcased a dependable bullpen in 2020, as five different relievers compiled sub-4.00 ERAs over the shortened 16-game season. Leading the pack were Nathan Fleischli (1.29 ERA, 14 IP, 9 H, 8 K) and Jackson Parthasarathy (1.69 ERA, 10 2/3 IP, 10 K), who both finished with ERAs below 2.00. Zach Grech (4.15 ERA, 13 IP, 11 K) led the Cardinal in appearances (9) and saves (2).

ACADEMIC HONOR ROLL

Eleven Stanford baseball players earned a spot on the Pac-12 Spring Academic Honor Roll after maintaining a cumulative grade-point average of 3.30 or above. Current Cardinal Brendan Beck, Zach Grech, Austin Kretzschmar, Justin Moore, Jacob Palisch, Zach Sehgal, Tim Tawa, Alex Williams and Jonathan Worley were among the group lauded.

NO PLACE LIKE HOME

Often called the most beautiful college baseball facility in the country, Klein Field at Sunken Diamond is the home to Stanford baseball. The "Sunken Diamond" name comes from the excavation to provide fill for the earthen berm within which Stanford Stadium was built in 1921, leaving a large, sunken field. The fixed seating capacity of Klein Field at Sunken Diamond is 2,113. With the addition of disabled seating and general admission lawn seating, the total capacity of the facility is 4,000. The original dimensions were 360 feet to left field, 350 to right, and 500 feet to center. In 1978, a new seven-foot high fence was installed, bringing the dimensions to the current 335 to both left and right field, and 400 to center. The outfield fence height was increased to 10 feet in 1995.

			PA	C-12 RANI	KINGS TH	IS WEEK					
Poll	ARIZ	ASU	CAL	ORE	OSU	STAN	UCLA	USC	UTAH	WASH	WSU
Baseball America	16			19	21						
Collegiate Baseball	16	18		20	13	25	14				
D1Baseball	22			19	20		21				
NCBWA	19	27	RV	21	13	24	17				
USA Today	22	RV		20	18	23	17				

	è			
1	-	-	3	
	4	-	10	
	C.C.	1	1	
1			17	-
	1		7	

BRENDAN BECK 4-0 | 3.63 ERA RHP | 6-2 | 205 | R/R | SR **CORONA, CALIF. / CORONA**



ca sho apr as 56 102 18 24 2018 2019 2020 2.43 3.63 2.82 3.63 8-0 5-4 0-3 4-0 66.2 91.2 22.1 38 83 25 43 18 37 7 14 17 17 12 16 0 0 0/3 0/1 19 41 18 16 12 25 0 0 0 0 0 6 10 4 3 5 0/0 2021 6 0/0 34.2 Õ 200 36 215.1

BECK'S SEASON / CAREER HIGHS

BECK NOTES

- » Start will be his sixth of the season and 37th of his career
- » Averaging 11.16 strikeouts per nine innings and a 4.30 strikeout-to-walk ratio this year ... 8+ strikeouts in three of his five starts this season
- » Owns a 3-0 record with a 2.01 ERA and 26 strikeouts over his last three starts (5 ER, 22.1 IP)
- » Has logged 5+ innings in 25 of his 36 career starts
- » Has made the Opening Day start in each of the last three seasons

CAREER ACCOLADES

- » Stanford Regional All-Tournament team (2019)
- » Pac-12 Pitcher of the Week (April 8, 2019)
- » D1 Baseball Freshman All-America second team (2018)
- » Collegiate Baseball Freshman All-America first team (2018)
- » NCBWA Freshman All-America first team (2018)
- » Perfect Game Freshman All-America first team (2018)
- » All-Pac-12 honorable mention (2018) » Pac-12 Academic Honor Roll (2020)
- » Pac-12 All-Academic second team (2019)

AS A SENIOR (2021)

» Picked up the victory over Santa Clara after allowing four runs (three earned) on four hits with nine strikeouts (Feb. 25)

» Allowed just two hits with eight strikeouts over 6 1/3 scoreless innings in a victory over UC Irvine (March 12)

» Matched career highs in innings pitched (8.0) and strikeouts (11), and did not allow a baserunner until the sixth inning, in a 4-2 victory over Utah (March 19)

» Went eight innings and allowed just three runs while striking out seven in a victory at Washington State (April 1)

AS A JUNIOR (2020)

» Made four appearances, including three starts, finishing 0-3 with a 2.82 earned-run average in 22.1 innings pitched and a 25-6 strikeout-to-walk ratio and a .212 batting average against

- » Struck out seven and allowed three hits in 8.0 innings against Grand Canyon (Feb. 28)
- » Tied a career high with 11 strikeouts against Kansas State, allowing one earned run in 6.0 IP (March 6)

AS A SOPHOMORE (2019)

- » Struck out a career-high 11 in 6.1 IP against Ball State (Feb. 15)
- » Struck out five and allowed two runs against UNLV (Feb. 23)
- » 5 K and 2 ER in 6.2 IP on a career-high 101 pitches at Cal State Fullerton (3/1/19)
- » Struck out five while allowing two runs in 8.0 IP against Texas (March 7)
- » Struck out five in 5.1 innings to earn the win against Utah (March 22) » 7.1 shutout innings against UCLA with five strikeouts and five hits (April 5)
- » Six strikeouts in 6.0 innings while allowing one run on three hits against Washington (April 12)
- » Earned the win in 5.0 innings at Oregon (April 18)
- » Earned the win in 5.0 IP at USC (May 3)
- » 7.0 shutout innings with five strikeouts and three hits against Sacramento State (May 31)
- » 3.1 perfect relief innings against Fresno State (June 3)

AS A FRESHMAN (2018)

- » Finished 8-0 in 17 appearances, including 12 starts, with a 2.43 ERA in 66.2 innings
 » Held opponents to a .225 batting average, issuing just 12 walks compared to 36 strikeouts
- » Allowed two runs on four hits, earning the win in 6.2 innings against Baylor (June 3)
- » Earned the win with one relief inning in Stanford's 4-3 win over Wright State (June 1)
- » Earned the win in a 9-0 win against Santa Clara, throwing 5.0 shutout innings (May 8)
- » Struck out five in 3.0 shutout relief innings against San Francisco (May 1)
- » First career save in Stanford's comeback, 8-7 win at Arizona (April 20)
- » Had a career-high six strikeouts while allowing three hits and no runs in a win over UC Davis (April 10)
- » Allowed two runs on four hits in 6.0 innings at Santa Clara (April 3)
- » Allowed two hits and no runs in 5.0 innings against San Diego (March 27)

» Took a perfect game into the sixth inning of Stanford's 11-1 win at Texas, finishing 6.0+ IP with 5 K, 2 H and 0 FR

» Got the win in his collegiate debut, a 3-2 win at UC Davis. Finished. 5.2 IP with 3 K, 5 H and 2 ER

PRIOR TO STANFORD

- » Two-time first-team all-league (2016, 2017)
- » 2017 Co-League MVP
- » 2017 third-team all-state
- » 2017 first-team all-section
- » 2017 Corona High School Athlete of the Year
- » Set school record for most saves in a season (8)
- » 6-0 record with 0.35 ERA and eight saves in 16 appearances as a senior » Team won 2017 league title and was sectional runner-up
- » Two-time team captain
- » Four-time first-team all-academic (2014-17)
- » Three-time team Top Scholar (2015-17)

PERSONAL

- » Son of Lucy and Ryan Beck
- » Has two older siblings, Megan and Tristan » Brother, Tristan, pitched for Stanford from 2016-18 before being drafted in the 4th Round of the MLB Draft by the Atlanta Braves
- » Mother (1984) and sister, Megan (2010), graduated from Stanford
- » Grandfather, Donald Piper, Welsh Cap for rugby (equivalent to national All-American)

	SEASON
Win Streak	4 - 2/25 - Present
Innings Pitche	8.0 - 2x, last: at WSU, 4/1
Hits Allowed	7, at Washington State, 4/1
Runs Allowed	5 - San Francisco, 3/4
Earned Runs Allo	5 - San Francisco, 3/4
Home Runs Allo	1 - 3x, last: at WSU, 4/1
Walks Allowe	6 - UC Irvine, 3/12
Strikeouts	11 - Utah, 3/19
Batters Faced	32 - at Washington State, 4/1
Number of Pitcl	104 - 2x, last: Utah, 3/19

ngs Pitched s Allowed 9 ns Allowed 8 Runs Allowed 6 Runs Allowed 2 ks Allowed 6 trikeouts 1 ters Faced 3 per of Pitches 1

CAREER
8 - 2/19/18 - 6/3/18
8.0 - 4x, last: 8.0 - at WSU, 4/1/21
9 - 3x, last: at California, 5/10/19
8 - vs. Houston, 2/21/20
6 - at #3 Oregon State, 5/13/18
2 - 3x, last: at California, 5/10/19
6 - UC Irvine, 3/12/21
11 - 3x, last: Utah, 3/19/21
32 - at Washington State, 4/1/21
108 - 2x, last: Kansas State, 3/6/20

			21 RI			•			NLY)				
	SCORED 0		1 :	2	3	4	5	6	7	8			0+
GAMES						2			1				2
BECK V	N-L					2-0			0-0			2	2-0
TEAM \	N-L					2-0			1-0			2	2-0
			2	021	GAM	E LOG	i						
DATE	OPPONENT	DEC	IP	н	R	ER	HR	BB	SO	BF	NP	ERA	QS
2/25	*Santa Clara	W	6.1	4	4	3	1	0	9	25	85	4.26	\$
3/4	*San Francisco	ND	5.0	5	5	5	0	1	5	21	87	6.35	
3/12	*UC Irvine	W	6.1	2	0	0	0	6	8	27	104	4.08	\$
3/19	*Utah	W	8.0	3	2	2	1	1	11	28	104	3.51	\$
3/28	Fresno State	ND	1.0	3	2	1	0	1	3	8	34	3.71	
4/1	*at Washington State	W	8.0	7	3	3	1	1	7	32	98	3.63	\$
	6 APP / 5 GS	4-0	34.2	24	16	14	3	10	43	141	512	3.63	4
* - Game	Started												

Complete Games

2020 GAME LOG													
DATE	OPPONENT	DEC	IP	н	R	ER	HR	BB	SO	BF	NP	ERA	QS
2/14	*Cal State Fullerton	L	4.2	2	3	1	0	2	3	19	78	1.93	
2/21	*vs. Houston	L	3.2	7	8	3	0	0	4	21	81	4.32	
2/28	*Grand Canyon	ND	8.0	3	2	2	1	2	7	29	106	3.31	\$
<u>3/6</u>	Kansas State	L	6.0	6	5	1	0	2	11	28	108	2.82	
	4 APP / 3 GS	0-3	22.1	18	18	7	1	6	25	97	373	2.82	1
* - Game	Started												

2019 GAME LOG													
DATE	OPPONENT	DEC	IP	Н	R	ER	HR	BB	so	BF	NP	ERA	os
2/15	*vs. Ball State	ND	6.1	4	1	1	0	0	11	22	87	1.42	\$
2/23	*UNLV	L	6.0	6	2	2	0	1	5	25	99	2.19	\$
3/1	*at #24 Cal State Fullerton	ND	6.2	9	3	2	0	0	7	28	101	2.37	\$
3/7	*#12 Texas	L	8.0	7	2	2	0	1	5	29	104	2.33	\$
3/22	*Utah	W	5.1	7	3	2	0	1	5	27	99	2.51	
3/29	*at Washington State	ND	4.1	8	1	1	0	0	3	20	83	2.45	
4/5	*#1 UCLA	ND	7.1	5	0	0	0	2	5	27	87	2.05	\$
4/12	*Washington	W	6.0	3	1	1	1	1	6	24	97	1.98	\$
4/18	*at Oregon	W	5.0	9	3	3	1	1	1	22	83	2.29	
4/26	*Arizona	L	5.2	6	4	3	1	2	6	26	96	2.52	
5/3	*at USC	W	5.0	6	3	3	0	2	6	23	98	2.74	
5/10	*at California	ND	4.0	9	6	5	2	2	4	23	93	3.23	
5/17	*#11 Oregon State	ND	4.1	6	5	5	1	3	4	21	85	3.65	
5/23	*at Arizona State	ND	4.1	7	2	2	0	3	5	24	108	3.68	
5/31	*Sacramento State	W	7.0	3	0	0	0	3	5	26	101	3.38	\$
6/3	Fresno State	ND	3.1	0	0	0	0	0	3	10	36	3.25	
<u>6/8 *at #5 Mississippi State L 3.0 7 5 5 0 3 2 18 69 3.63</u>													
	17 APP / 16 GS	5-4	91.2	102	41	37	6	25	83	395	1526	3.63	7
* - Game !	* - Game Started												

2018 GAME LOG DATE **OPPONENT** DEC IP BB BF NP FRA OS R FR HR SO 2/19 *at UC Davis W 5.2 25 89 3.18 5 2 2 1 2 3 2/25 *Rice ND 3.0 5 0 0 0 3 3 16 61 2.08 3/4 *Michigan ND 2.0 3 1 1 1 0 1 9 35 2.53 3/11 *at #23 Texas W 20 6.0 2 1 0 0 0 5 77 1.62 Ś *San Diego W 2 0 17 3/27 0 0 0 5.0 0 51 1.25 *at Santa Clara W 4 4/3 6.0 2 2 0 1 2 23 77 1.63 \$ 4/10 *UC Davis W 3 0 0 6 21 6.0 0 0 85 1.34 ND 4/21 at Arizona 1.0 0 0 0 0 0 0 3 11 1.30 4/22 at Arizona ND 2.2 3 0 0 0 0 2 11 38 1.21 3 2 2 3 4/26 *California ND 5.1 4 3 22 88 1.69 5/1 San Francisco ND 3.0 1 0 0 0 0 5 10 35 1.58 5/8 Santa Clara W 5.0 6 0 0 0 0 2 21 73 1.42 5/13 *at #3 Oregon State ND 3.0 7 6 6 0 2 2 18 57 2.35 2 5/20 *Washington State ND 4.1 6 2 2 0 0 18 64 2.48 5/25 at Washington ND 1.0 0 0 0 2 1 25 2.44 1 6 6/1 Wright State W 1.0 0 0 0 0 0 0 3 14 2.40 6/3 *Baylor W 23 71 2.43 17 APP / 12 GS 8-0 66.2 56 19 18 6 12 38 266 951 2.43 4 * - Game Started **BECK VS. UCLA** DATE H/A/N DEC IP BB BF ER HR SO NP

> Ω 0 0

0

0 0 27

27

87

87

4/5/19'

1 APP/ 1 GS

н

ND 7.1

0-0

7.1 5



QUINN MATHEWS 3-0 | 3.19 ERA LHP | 6-4 | 185 | L/L | SO ALISO VIEJO, CALIF. / ALISO NIGUEL

MATHEWS NOTES

» Start will be his seventh of the season and 11th of his career

» Has lasted 5+ innings in eight of his 10 career starts

» 2.83 strikeout-to-walk ratio this season

AS A SOPHOMORE (2021)

» Picked up the victory over Santa Clara after tossing five hitless innings while striking out a career-best eight batters as Stanford combined on a two-hit shutout (Feb. 26)

» Tossed a career-high eight innings while allowing just one run on four hits with six strikeouts to beat UC Irvine (March 13)

AS A FRESHMAN (2020)

- » Finished 1-2 with a 4.71 earned-run average in four starts, striking out 14 in 21.0 innings pitched
- » Collegiate debut against Cal State Fullerton (Feb. 15)
- » Career-high 7.0 innings pitched with a career-high six strikeouts against Kansas State (March 7)

PRIOR TO STANFORD

- » Prepped at Aliso Niguel High School in Aliso Viejo, California
- » Team captain (2019)
- » 2018 CIF State Champions
- » 2019 Team MVP

» 2019 All-League, All-County and Orange County South All-Star team

» Represented Saddleback Cowboys (2015-19) at the club level

PERSONAL

- » Born in Mission Viejo, California
- » Son of Susan and Robert Mathews
- » Has an older sister. Remv

CARFER STATS

Year	era	w-l	app	gs	cg	sho	sv	ip	h	r	er	bb	SO
2020	4.71	1-2	4	4	0	0/0	0	21.0	29	12	11	4	14
2021	3.19	3-0	6	6	0	0/1	0	36.2	28	15	13	12	34
TOTAL	3.75	4-2	10	10	0	0/1	0	57.2	57	27	24	16	48
		MATH	EWS'	SE/	١so	N / C	AREER	HIGHS					
	SE	ASON						CAREE	R				

3 - 2/26 - Present Win Streak 4 - 3/17/20 - Present 8.0 - UC Irvine, 3/13 Innings Pitched 8.0 - UC Irvine, 3/13/21 Hits Allowed 9 - Fresno State, 3/27 11 - Cal State Fullerton, 2/15/20 Runs Allowed 4 - 3x, last: at WSU, 4/2 4 - 5x, last: at WSU, 4/2/21 Earned Runs Allowed 4 - 2x, last: Fresno State, 3/27 4 - 4x, last: Fresno State, 3/27/21 1 - 4x, last: at WSU, 4/2 Home Runs Allowed 1 - 5x, last: at WSU, 4/2/21 4 - Utah, 3/20 Walks Allowed 4 - Utah, 3/20/21 9 - Utah, 3/20 Strikeouts 9 - Utah, 3/20/21 28 - 2x,last: Utah, 3/20 Batters Faced 29 - Kansas State, 3/7/20 106 - UC Irvine, 3/13 Number of Pitches 106 - UC Irvine, 3/13/21 Complete Games MATHEWS' 2021 RUN SUPPORT (STARTS ONLY) RUNS SCORED 0 1 2 3 4 5 6 7 8 9 10+ GAMES 1 1 1 1 1 1

0-0 1-0

1-0

1-0

TEAM \	W-L				1-0	0-1		1-0	1-0	1-	0	1	-0
			2	021	GAMI		i						
DATE	OPPONENT	DEC	IP	н	R	ER	HR	BB	SO	BF	NP	ERA	QS
2/26	*at Santa Clara	W	5.0	0	0	0	0	3	8	19	85	0.00	
3/5	*San Francisco	ND	6.1	5	2	2	1	0	4	23	92	1.59	\$
3/13	*UC Irvine (1)	W	8.0	4	1	1	1	1	6	28	106	1.40	\$
3/20	*Utah	ND	6.1	6	4	4	0	4	9	28	102	2.45	
3/27	*Fresno State	W	6.0	9	4	4	1	1	2	27	78	3.13	
4/2	*at Washington State	ND	5.0	4	4	2	1	3	5	24	85	3.19	
	6 APP / 6 GS	3-0	36.2	28	15	13	4	12	34	149	548	3.19	2
* Como	Ctartad												

0-0 0-0

	Started	

MATHEWS W-I

	2020 GAME LOG												
DATE	OPPONENT	DEC	IP	Н	R	ER	HR	BB	SO	BF	NP	ERA	QS
2/15	*Cal State Fullerton	L	4.1	11	4	4	0	0	3	24	87	8.31	
2/22	*vs. #6 Texas Tech	L	4.0	3	3	2	1	2	2	18	74	6.48	
2/29	*Grand Canyon	ND	5.2	8	1	1	0	1	3	27	88	4.50	
<u>3/7</u>	*Kansas State	W	7.0	7	4	4	0	1	6	29	94	4.71	
	4 APP / 4 GS	1-2	21.0	29	12	11	1	4	14	98	343	4.71	0
* Como	Ctortod												

STARTING PITCHER SUMMARY STARTER LAST START (DEC-IP-H-R-ER-HR-BB-K) GS QS R R/G TM W-L Brendan Beck 4/1 at Washington State (W-8.0-7-3-3-1-1-7) 5 4 43 8.60 5-0 Ryan Bruno 2/28 at Santa Clara (L-1.0-1-1-1-0-3-1) 1 0 0.00 0 0-1 3/6 at San Francisco (ND-1.0-2-3-3-0-1-0) Joey Dixon 2 0 20 10.00 2-0 Drew Dowd 4/3 at Washington State (ND-2.0-2-2-0-2-4) 5 0 40 8.00 3-2 Ouinn Mathews 4/2 at Washington State (ND-5.0-4-4-2-1-3-5) 6 2 40 6.67 5-1 Brandt Pancer 3/14 vs. UC Irvine (W-6.0-3-1-1-0-0-3) 1 8 8.00 1-0 1 Alex Williams 3/29 at Sacramento State (ND-1.0-0-0-0-0-1) 1 2.00 0 0-1 TOTALS 8-2 RECORD 21 7 153 7.29 16-5

ST	ARTING	5 PITC	HERS (GAME	LOG				
# OF STARTERS USED	ERA	W-L	IP	н	R	ER	HR	BB	SO
7 Beck, Bruno, Dixon, Dowd,	3.94	8-2	98.1	77	47	43	9	37	96
Mathews, Pancer, Williams									

STARTER	DATE	OPPONENT	DEC	IP	н	R	ER	HR	BB	<u>so</u>
Brendan Beck	2/25	Santa Clara	W	6.1	4	4	3	1	0	9
Quinn Mathews	2/26	at Santa Clara	W	5.0	0	0	0	0	3	8
Joey Dixon	2/27	Santa Clara	ND	2.1	3	3	3	0	4	2
Ryan Bruno	2/28	at Santa Clara	L	1.0	1	1	1	0	3	1
Brendan Beck	3/4	San Francisco	ND	5.0	5	5	5	0	1	5
Quinn Mathews	3/5	San Francisco	ND	6.1	5	2	2	1	0	4
Joey Dixon	3/6	at San Francisco	ND	1.0	2	3	3	0	1	0
Drew Dowd	3/7	at San Francisco	ND	3.0	3	3	3	0	4	0
Brendan Beck	3/12	UC Irvine	W	6.1	2	0	0	0	6	8
Quinn Mathews	3/13	UC Irvine (1)	W	8.0	4	1	1	1	1	6
Drew Dowd	3/13	UC Irvine (2)	L	5.0	5	3	3	1	0	7
Brandt Pancer	3/14	UC Irvine	W	6.0	3	1	1	0	0	3
Brendan Beck	3/19	Utah	W	8.0	3	2	2	1	1	11
Quinn Mathews	3/20	Utah	ND	6.1	6	4	4	0	4	9
Drew Dowd	3/21	Utah	ND	2.2	4	0	0	0	1	1
Quinn Mathews	3/27	Fresno State	W	6.0	9	4	4	1	1	2
Drew Dowd	3/28	Fresno State	ND	4.0	5	2	1	1	1	3
Alex Williams	3/29	at Sacramento State	ND	1.0	0	0	0	0	0	1
Brendan Beck	4/1	at Washington State	W	8.0	7	3	3	1	1	7
Quinn Mathews	4/2	at Washington State	ND	5.0	4	4	2	1	3	5
Drew Dowd	4/3	at Washington State	ND	2.0	2	2	2	0	2	4

			BUL	LPEN G	AME L	.OG						
BULLPEN TOTALS	;	ERA	W-L-S	IP	н	R		ER	HR	BE	3	SO
		5.28	8-3-7	90.1	93	63		53	5	53		91
								_				
# RELIEVERS	DATE		PONENT		DEC	IP	Н	R	ER	HR	BB	<u>SO</u>
2	2/25		ta Clara		S	2.2	3	3	1	1	0	4
3	2/26		anta Cla	ra	ND	4.0	2	0	0	0	4	5
5	2/27		ta Clara		W	6.2	5	3	1	0	2	8
5	2/28	at S	anta Cla	ra	ND	8.0	12	12	12	1	6	7
2	3/4	San	Franciso	0	W	5.0	4	1	0	0	0	7
2	3/5	San	Franciso	0	W	2.2	2	0	0	0	1	4
4	3/6	at S	an Franc	cisco	W/S	8.0	12	3	3	0	4	6
5	3/7	at S	an Franc	cisco	W/S	6.0	4	10	10	2	6	10
2	3/12	UC	Irvine		S	2.2	2	1	1	0	1	2
1	3/13	UC	Irvine (1))	ND	1.0	1	0	0	0	0	1
5	3/13	UC	Irvine (2))	ND	4.0	1	2	2	0	5	3
3	3/14	UC	Irvine		S	3.0	5	5	3	0	1	2
1	3/19	Uta	h		S	1.0	1	0	0	0	0	1
3	3/20	Uta	h		L	2.2	6	4	4	1	2	2
2	3/21	Uta	h		W/S	6.1	3	1	1	0	0	5
2	3/27	Free	sno State	è	ND	3.0	0	0	0	0	4	5
4	3/28	Free	sno State	è	W	5.0	7	6	5	0	4	6
4	3/29	at S	acramer	nto State	L	7.1	9	3	3	0	3	6
1	4/1	at V	/ashingt	on State	ND	1.0	0	0	0	0	0	2
4	4/2			on State	W	4.0	3	1	1	0	2	2
6	4/3		0	on State	L	7.1	11	8	6	0	8	3

PITCHERS' APPEARANCES

DATE	RENDAN BECK										
	OPPONENT	DEC	IP	н	R	ER	HR	BB	SO	BF	NP
2/25	*Santa Clara	W	6.1	4	4	3	1	0	9	25	85
3/4	*San Francisco	ND	5.0	5	5	5	0	1	5	21	87
3/12	*UC Irvine	W	6.1	2	0	0	0	6	8	27	104
3/19	*Utah	W	8.0	3	2	2	1	1	11	28	104
3/28	Fresno State	ND	1.0	3	2	1	0	1	3	8	34
4/1	*at Washington State	W	8.0	7	3	3	1	1	7	32	98
* - Game	Started										
<u>#34 RY</u> DATE	AN BRUNO OPPONENT	DFC	IP	н	R	ER	HR	BB	SO	BF	NP
2/26	at Santa Clara	ND	0.0	0	0	0	пк 0	1	0	ыг 1	5
/ -											
2/28	*at Santa Clara	L	1.0	1	1	1	0	3	1	7	34
3/28	Fresno State	ND	1.1	0 1	2	2	0	2	2	6 2	23
4/2 * - Game :	at Washington State Started	ND	0.0	1	1	1	0	1	0	Z	15
#23 JC	EY DIXON										
DATE 2/27	OPPONENT *Santa Clara	DEC ND	IP 2.1	Н 3	R 3	ER 3	HR 0	BB 4	SO 2	BF 14	NP 52
'	*at San Francisco		1.0	2 2	3	3	0	4	2		22
3/6		ND								7	
3/7	at San Francisco	ND	0.2	0	0	0	0	1	1	3	13
3/13	UC Irvine (2)	ND	1.0	0	0	0	0	1	0	3	9
3/29	at Sacramento State	ND	1.0	1	0	0	0	1	2	5	24
4/3 ' - Game :	at Washington State Started	ND	1.0	1	1	0	0	1	0	5	18
ים פע	REW DOWD										
DATE	OPPONENT	DEC	IP	н	R	ER	HR	BB	SO	BF	NP
2/28	at Santa Clara	ND	1.2	4	6	6	0	3	3	12	62
3/7	*at San Francisco	ND	3.0	3	3	3	0	4	0	15	67
3/13	*UC Irvine (2)	L	5.0	5	3	3	1	0	7	21	89
3/21	*Utah	ND	2.2	4	0	0	0	1	1	12	56
3/28	*Fresno State	ND	4.0	5	2	1	1	1	3	16	63
4/3	*at Washington State	ND	2.0	2	2	2	0	2	4	11	50
' - Game				-	-	-	-	-			
	THAN FLEISCHLI										
DATE	OPPONENT	DEC	IP	н	R	ER	HR	BB	SO	BF	NP
2/27	Santa Clara	ND	1.1	1	1	1	0	1	1	6	20
2/28	at Santa Clara	ND	1.0	0	0	0	0	0	0	3	11
3/7	at San Francisco	ND	0.1	0	3	3	0	2	0	4	15
3/13	UC Irvine (2)	ND	1.0	0	0	0	0	0	1	3	8
#30 ZA	CH GRECH										
DATE	OPPONENT	DEC	IP	н	R	ER	HR	BB	SO	BF	NP
2/25	Santa Clara	S	2.1	0	0	0	0	0	3	7	26
2/27	Santa Clara	W	1.2	1	1	0	0	0	3	8	33
3/4	San Francisco	W	3.0	3	1	0	0	0	4	14	46
3/6	San Francisco	S	2.0	1	0	0	0	0	1	6	14
3/7	San Francisco	S	1.0	0	0	0	0	0	1	3	14
3/12	UC Irvine	S	1.0	0	0	0	0	0	1	3	17
3/14	UC Irvine	S	2.0	0	0	0	0	0	2	6	22
3/19	Utah	S	1.0	1	0	0	0	0	1	4	11
3/21	Utah France State	S	2.0	1	0	0	0	0	1	7	24
3/28	Fresno State	W	1.2	3	2	2	0	1	1	8	32
3/29	Sacramento State	L	1.2	1	1	1	0	0	2	8	23
4/2	at Washington State	W	3.0	1	0	0	0	0	1	9	21
4/3	at Washington State	L	2.1	2	1	1	0	2	0	12	34
	JINN MATHEWS										
	OPPONENT	DEC	IP	H	R	ER	HR	BB	so	BF	NP
		W	5.0	0	0	0	0	3	8	19	85
2/26	*at Santa Clara	A 1 m	6.1	5	2	2	1	0	4	23	92
2/26 3/5	*San Francisco	ND			1	1	1	1	6	28	106
DATE 2/26 3/5 3/13	*San Francisco *UC Irvine (1)	W	8.0	4							
2/26 3/5 3/13	*San Francisco *UC Irvine (1) *Utah	W ND		4 6	4	4	0	4	9	28	102
2/26 3/5 3/13 3/20	*San Francisco *UC Irvine (1)	W	8.0 6.1 6.0			4	1	1	2		102 78
2/26 3/5 3/13 3/20 3/27 4/2	*San Francisco *UC Irvine (1) *Utah *Fresno State *at Washington State	W ND	8.0 6.1	6	4					28	102 78 85
2/26 3/5 3/13 3/20 3/27 4/2 * - Game :	*San Francisco *UC Irvine (1) *Utah *Fresno State *at Washington State started	W ND W	8.0 6.1 6.0	6 9	4 4	4	1	1	2	28 27	78
2/26 3/5 3/13 3/20 3/27 4/2 * - Game : # 45 M/	*San Francisco *UC Irvine (1) *Utah *Fresno State *at Washington State Started	W ND W ND	8.0 6.1 6.0 5.0	6 9 4	4 4 4	4	1	1 3	2 5	28 27 24	78 85
2/26 3/5 3/13 3/20 3/27 4/2 *-Game: #45 M/ DATE	*San Francisco *UC Irvine (1) *Utah *Fresno State *at Washington State Started AX MEIER OPPONENT	W ND W ND	8.0 6.1 5.0	6 9 4 H	4 4 4 R	4 2 ER	1 1 HR	1 3 BB	2 5 SO	28 27 24 BF	78 85 NP
2/26 3/5 3/13 3/20 3/27 4/2 * - Game t #45 M/ DATE 2/25	*San Francisco *UC Irvine (1) *Utah *Fresno State *at Washington State Started AX MEIER OPPONENT Santa Clara	W ND W ND DEC ND	8.0 6.1 5.0 IP 0.1	6 9 4 H 3	4 4 4 8 8 3	4 2 ER 3	1 1 HR 1	1 3 BB 0	2 5 SO 1	28 27 24 BF 4	78 85 NP 17
2/26 3/5 3/13 3/20 3/27 4/2 *- Game : #45 M/ DATE 2/25 2/28	*San Francisco *UC Irvine (1) *Utah *Fresno State *at Washington State started X MEIER OPPONENT Santa Clara at Santa Clara	W ND W ND DEC ND ND	8.0 6.1 6.0 5.0 IP 0.1 1.1	6 9 4 H 3 2	4 4 4 R 3 2	4 2 ER 3 2	1 1 HR 1 0	1 3 BB 0 2	2 5 SO 1 3	28 27 24 BF 4 8	78 85 NP 17 40
2/26 3/5 3/13 3/20 3/27 4/2 *-Game *-Game 2/25 2/28 3/6	*San Francisco *UC Irvine (1) *Utah *Fresno State *at Washington State Started AX MEIER OPPONENT Santa Clara	W ND W ND DEC ND	8.0 6.1 5.0 IP 0.1	6 9 4 H 3	4 4 4 8 8 3	4 2 ER 3	1 1 HR 1	1 3 BB 0	2 5 SO 1	28 27 24 BF 4	78 85 NP 17
2/26 3/5 3/13 3/20 3/27 4/2 * - Game : #45 M/ DATE 2/25 2/28 3/6 3/13	*San Francisco *UC Irvine (1) *Utah *Fresno State *at Washington State started X MEIER OPPONENT Santa Clara at Santa Clara at Santa Clara at Santa Clara Du Francisco UC Irvine (2)	W ND ND DEC ND ND ND	8.0 6.1 6.0 5.0 IP 0.1 1.1 3.1	6 9 4 H 3 2 9	4 4 4 8 8 3 2 3	4 2 ER 3 2 3	1 1 HR 1 0 0	1 3 BB 0 2 1	2 5 SO 1 3 3	28 27 24 BF 4 8 19	78 85 NP 17 40 58
2/26 3/5 3/13 3/20 3/27 4/2 * - Game : #45 M/ DATE 2/25 2/28 3/6 3/13	*San Francisco *UC Irvine (1) *Utah *Fresno State *at Washington State started XX MEIER OPPONENT Santa Clara at Santa Clara at San Francisco	W ND ND DEC ND ND ND	8.0 6.1 6.0 5.0 IP 0.1 1.1 3.1	6 9 4 H 3 2 9	4 4 4 8 8 3 2 3	4 2 ER 3 2 3	1 1 HR 1 0 0	1 3 BB 0 2 1	2 5 SO 1 3 3	28 27 24 BF 4 8 19	78 85 NP 17 40 58
2/26 3/5 3/13 3/20 3/27 4/2 *-Game 2/25 2/28 3/6 3/13 #13 JU DATE	*San Francisco *UC Irvine (1) *Utah *Fresno State *at Washington State started X MEIER OPPONENT Santa Clara at Santa Clara at Santa Clara at Santa Clara at San Francisco UC Irvine (2) STIN MOORE OPPONENT	W ND W ND DEC ND ND ND ND DEC	8.0 6.1 6.0 5.0 IP 0.1 1.1 3.1 0.2 IP	6 9 4 H 3 2 9 1 H	4 4 4 3 2 3 2 8	4 2 8 8 8 2 3 2 8 8 8	1 1 1 0 0 0 0	1 3 BB 0 2 1 2 1 2 BB	2 5 SO 1 3 3 0 SO	28 27 24 BF 4 8 19 5 BF	78 85 NP 17 40 58 14 NP
2/26 3/5 3/13 3/20 3/27 4/2 *-Game 2/25 2/28 3/6 3/13 #13 JU DATE 2/27	*San Francisco *UC Irvine (1) *Utah *Fresno State *at Washington State started X MEIER OPPONENT Santa Clara at Santa Clara at San Francisco UC Irvine (2) STIN MOORE OPPONENT Santa Clara	W ND W ND DEC ND ND ND ND ND ND	8.0 6.1 6.0 5.0 IP 0.1 1.1 3.1 0.2 IP 1.2	6 9 4 H 3 2 9 1 H 1	4 4 4 3 2 3 2 8 0	4 2 8 8 8 2 3 2 3 2 8 8 8 8 8 0	1 1 1 0 0 0 0 0 HR 0	1 3 BB 0 2 1 2 BB 0	2 5 1 3 0 SO 2	28 27 24 BF 4 8 19 5 BF 7	78 85 NP 17 40 58 14 NP 22
2/26 3/5 3/13 3/20 3/27 4/2 * - Game : #45 M/ DATE 2/25 2/28 3/6 3/13 #13 JU	*San Francisco *UC Irvine (1) *Utah *Fresno State *at Washington State started X MEIER OPPONENT Santa Clara at Santa Clara at Santa Clara at Santa Clara at San Francisco UC Irvine (2) STIN MOORE OPPONENT	W ND W ND DEC ND ND ND ND DEC	8.0 6.1 6.0 5.0 IP 0.1 1.1 3.1 0.2 IP	6 9 4 H 3 2 9 1 H	4 4 4 3 2 3 2 8	4 2 8 8 8 2 3 2 8 8 8	1 1 1 0 0 0 0	1 3 BB 0 2 1 2 1 2 BB	2 5 SO 1 3 3 0 SO	28 27 24 BF 4 8 19 5 BF	78 85 NP 17 40 58 14 NP

DATE 3/13											
3/13	OMMY O'ROURKE OPPONENT	DEC	IP	н	R	ER	HR	BB	SO	BF	NP
'	UC Irvine (2)	ND	1.0	0	0	0	0	0	1	3	16
3/14	UC Irvine	ND	0.1	1	2	2	Ő	1	0	3	13
3/20	Utah	ND	1.1	1	0	0	0	1	1	6	21
3/27	Fresno State	ND	2.0	0	0	0	0	3	3	9	39
4/1	at Washington State	ND	1.0	0	0	0	0	0	2	3	10
4/2	at Washington State	ND	0.1	0	0	0	0	0	1	1	5
#20 1/	COB PALISCH										
DATE	OPPONENT	DEC	IP	н	R	ER	HR	BB	SO	BF	NP
4/3	at Washington State	ND	1.0	1	0	0	0	0	2	4	14
#43 BF	RANDT PANCER										
DATE	OPPONENT	DEC	IP	н	R	ER	HR	BB	SO	BF	NP
2/26	at Santa Clara	ND	2.0	2	0	0	0	2	1	9	38
3/5	San Francisco	ND	1.0	2	0	0	0	1	1	6	31
3/6	at San Francisco	W	1.0	2	0	0	0	0	2	5	17
3/13	UC Irvine (1)	ND	1.0	1	0	0	0	0	1	4	10
3/14	*UC Irvine	W	6.0	3	1	1	0	0	3	21	70
3/20	Utah	L	0.2	2	1	1	0	1	1	5	25
3/21	Utah	Ŵ	4.1	2	1	1	0	0	4	15	56
3/28	Fresno State	ND	1.0	1	0	0	0	0	0	3	10
3/29	at Sacramento State	ND	4.1	5	1	1	0	2	2	19	71
4/2	at Washington State	ND	0.2	1	0	0	0	1	0	4	14
4/3	at Washington State	ND	2.1	4	3	3	0	1	0	11	33
* - Game											
	JSTIN WEIERMILLER										
DATE	OPPONENT	DEC	IP	н	R	ER	HR	BB	SO	BF	NP
2/26	at Santa Clara	ND	2.0	0	0	0	0	1	4	8	27
2/27	Santa Clara	ND	1.2	1	1	0	0	0	2	6	23
3/4	San Francisco	ND	2.0	1	0	0	0	0	3	7	34
	San Francisco	W	1.2	0			0	0			
3/5					0	0	-		3	5	23
3/12	UC Irvine	ND	1.2	2	1	1	0	1	1	8	30
3/12 3/14	UC Irvine	ND	0.2	2 4	1 3	1 1	0	1 0	1 0	8 6	30 16
3/12 3/14 3/20	UC Irvine Utah	ND ND	0.2 0.2	2 4 3	1 3 3	1 1 3	0 1	1 0 0	1 0 0	8 6 5	30 16 16
3/12 3/14 3/20 3/27	UC Irvine Utah Fresno State	ND ND ND	0.2 0.2 1.0	2 4 3 0	1 3 3 0	1 1 3 0	0 1 0	1 0 0 1	1 0 0 2	8 6 5 4	30 16 16 20
3/12 3/14 3/20 3/27 3/29	UC Irvine Utah Fresno State at Sacramento State	ND ND ND ND	0.2 0.2 1.0 0.1	2 4 3 0 2	1 3 3 0 1	1 1 3 0 1	0 1 0 0	1 0 0 1 0	1 0 0 2 0	8 6 5 4 4	30 16 16 20 17
3/12 3/14 3/20 3/27	UC Irvine Utah Fresno State	ND ND ND	0.2 0.2 1.0	2 4 3 0	1 3 3 0	1 1 3 0	0 1 0	1 0 0 1	1 0 0 2	8 6 5 4	30 16 16 20
3/12 3/14 3/20 3/27 3/29 4/3 #28 AL	UC Irvine Utah Fresno State at Sacramento State at Washington State EX WILLIAMS	ND ND ND ND	0.2 0.2 1.0 0.1 0.0	2 4 3 0 2 3	1 3 0 1 3	1 1 3 0 1 2	0 1 0 0	1 0 0 1 0 1	1 0 2 0 0	8 6 5 4 4 4	30 16 16 20 17 23
3/12 3/14 3/20 3/27 3/29 4/3 #28 AL DATE	UC Irvine Utah Fresno State at Sacramento State at Washington State EX WILLIAMS OPPONENT	ND ND ND ND ND	0.2 0.2 1.0 0.1 0.0	2 4 3 0 2 3	1 3 0 1 3 R	1 1 3 0 1 2 ER	0 1 0 0 0	1 0 1 0 1 8 B	1 0 2 0 0	8 6 5 4 4 4 4 8 F	30 16 16 20 17 23 NP
3/12 3/14 3/20 3/27 3/29 4/3 #28 AL DATE 3/29	UC Irvine Utah Fresno State at Sacramento State at Washington State EX WILLIAMS OPPONENT *at Sacramento State	ND ND ND ND ND DEC ND	0.2 0.2 1.0 0.1 0.0 IP 1.0	2 4 3 0 2 3 H 0	1 3 0 1 3 R 0	1 1 3 0 1 2 ER 0	0 1 0 0 0 0 HR 0	1 0 1 0 1 1 BB 0	1 0 2 0 0 0 0 SO 1	8 6 5 4 4 4 4 8 F 3	30 16 16 20 17 23 NP 14
3/12 3/14 3/20 3/27 3/29 4/3 #28 AL DATE	UC Irvine Utah Fresno State at Sacramento State at Washington State EX WILLIAMS OPPONENT *at Sacramento State at Washington State	ND ND ND ND ND	0.2 0.2 1.0 0.1 0.0	2 4 3 0 2 3	1 3 0 1 3 R	1 1 3 0 1 2 ER	0 1 0 0 0	1 0 1 0 1 8 B	1 0 2 0 0	8 6 5 4 4 4 4 8 F	30 16 16 20 17 23 NP
3/12 3/14 3/20 3/27 3/29 4/3 #28 AL DATE 3/29 4/3 * - Game	UC Irvine Utah Fresno State at Sacramento State at Washington State EX WILLIAMS OPPONENT * at Sacramento State at Washington State Started	ND ND ND ND ND DEC ND	0.2 0.2 1.0 0.1 0.0 IP 1.0	2 4 3 0 2 3 H 0	1 3 0 1 3 R 0	1 1 3 0 1 2 ER 0	0 1 0 0 0 0 HR 0	1 0 1 0 1 1 BB 0	1 0 2 0 0 0 0 SO 1	8 6 5 4 4 4 4 8 F 3	30 16 16 20 17 23 NP 14
3/12 3/14 3/20 3/27 3/29 4/3 #28 AL DATE 3/29 4/3 * - Game	UC Irvine Utah Fresno State at Sacramento State at Washington State EX WILLIAMS OPPONENT *at Sacramento State at Washington State	ND ND ND ND ND DEC ND	0.2 0.2 1.0 0.1 0.0 IP 1.0	2 4 3 0 2 3 H 0	1 3 0 1 3 R 0	1 1 3 0 1 2 ER 0	0 1 0 0 0 0 HR 0	1 0 1 0 1 1 BB 0	1 0 2 0 0 0 0 SO 1	8 6 5 4 4 4 4 8 F 3	30 16 16 20 17 23 NP 14
3/12 3/14 3/20 3/27 3/29 4/3 #28 AL DATE 3/29 4/3 *-Game #36 JC DATE	UC Irvine Utah Fresno State at Sacramento State at Washington State EX WILLIAMS OPPONENT *at Sacramento State at Washington State Started DNATHAN WORLEY	ND ND ND ND ND	0.2 0.2 1.0 0.1 0.0 IP 1.0 0.2	2 4 3 0 2 3 H 0 0	1 3 0 1 3 R 0 0	1 1 3 0 1 2 ER 0 0	0 1 0 0 0 0 HR 0 0	1 0 1 0 1 1 BB 0 3	1 0 2 0 0 0 SO 1 1	8 6 5 4 4 4 4 4 8 F 3 4 BF	30 16 16 20 17 23 NP 14 21
3/12 3/14 3/20 3/27 3/29 4/3 #28 AL DATE 3/29 4/3 *- Game #36 JC DATE 2/27	UC Irvine Utah Fresno State at Sacramento State at Washington State EX WILLIAMS OPPONENT *at Sacramento State at Washington State Started OPPONENT Santa Clara	ND ND ND ND ND DEC ND ND	0.2 0.2 1.0 0.1 0.0 IP 1.0 0.2 IP 0.1	2 4 3 0 2 3 H 0 0 0 H 1	1 3 0 1 3 R 0 0 0 R 0 0	1 1 3 0 1 2 ER 0 0 0 ER	0 1 0 0 0 0 HR 0 0 0	1 0 1 0 1 1 BB 0 3 8 BB 1	1 0 2 0 0 0 SO 1 1 1 0	8 6 5 4 4 4 4 4 8 F 3 4 BF 3	30 16 20 17 23 NP 14 21 NP 10
3/12 3/14 3/20 3/27 3/29 4/3 #28 AL DATE 3/29 4/3 *-Game #36 JC DATE 2/27 2/28	UC Irvine Utah Fresno State at Sacramento State at Washington State EX WILLIAMS OPPONENT *at Sacramento State at Washington State Started ONATHAN WORLEY OPPONENT Santa Clara at Santa Clara	ND ND ND ND ND ND ND ND	0.2 0.2 1.0 0.1 0.0 IP 1.0 0.2 IP 0.1 2.0	2 4 3 0 2 3 H 0 0 0 H 1 3	1 3 0 1 3 R 0 0 0 R 0 0 2	1 1 3 0 1 2 ER 0 0 0 ER 0 2	0 1 0 0 0 0 HR 0 0 0 HR 0 1	1 0 1 0 1 1 BB 0 3 BB 1 1	1 0 2 0 0 0 SO 1 1 1 0 0 0	8 6 5 4 4 4 4 4 8 F 3 4 BF 3 10	30 16 20 17 23 NP 14 21 NP 10 27
3/12 3/14 3/20 3/27 3/29 4/3 #28 AL DATE 3/29 4/3 *- Game #36 JC DATE 2/27	UC Irvine Utah Fresno State at Sacramento State at Washington State EX WILLIAMS OPPONENT *at Sacramento State at Washington State Started OPPONENT Santa Clara	ND ND ND ND ND DEC ND ND	0.2 0.2 1.0 0.1 0.0 IP 1.0 0.2 IP 0.1	2 4 3 0 2 3 H 0 0 0 H 1	1 3 0 1 3 R 0 0 0 R 0 0	1 1 3 0 1 2 ER 0 0 0 ER	0 1 0 0 0 0 HR 0 0 0	1 0 1 0 1 1 BB 0 3 8 BB 1	1 0 2 0 0 0 SO 1 1 1 0	8 6 5 4 4 4 4 4 8 F 3 4 BF 3	30 16 20 17 23 NP 14 21 NP 10

Multiple Hit Games	2	3	4	5+	Total	Multiple RBI Games	2	3	4	5+	Total
21 Tawa, Tim	6	3	-	-	9	7 Jones, Brock	3	-	1	2	6
16 Martinez, Vincent	5	2	1	-	8	44 Robinson, Christian	1	2	1	-	4
10 Crampton, Adam	6	1	-	-	7	21 Tawa, Tim	2	-	1	1	4
24 Brueser, Nick	4	3	-	-	7	2 Bowser, Drew	1	1	-	1	3
7 Jones, Brock	4	1	1	-	6	24 Brueser, Nick	1	1	1	-	3
25 Huff, Kody	5	-	-	-	5	25 Huff, Kody	2	1	-	-	3
44 Robinson, Christian	3	1	1	-	5	10 Crampton, Adam	1	1	1	-	3
2 Bowser, Drew	2	2	-	-	4	16 Martinez, Vincent	1	-	1	-	2
33 Barrera, Brett	2	-	-	-	2	19 Gargus, Henry	1	-	-	-	1
19 Gargus, Henry	1	1	-	-	2	33 Barrera, Brett	1	-	-	-	1
12 Troy, Tommy	-	1	-	-	1	12 Troy, Tommy	1	-	-	-	1
TEAM	38	15	3	0	56	TEAM	15	6	6	4	31

Hitting Streaks	Longest	Current	Current Streak Notes	Reached Base Streaks	Longest	Current
24 Brueser, Nick	12	1		7 Jones, Brock	21	21
21 Tawa, Tim	9	3	.467 (7x15), 6 R, 2B, HR, 6 RBIs	24 Brueser, Nick	14	14
25 Huff, Kody	9	1		25 Huff, Kody	10	5
16 Martinez, Vincent	8	6	.440 (11x25), 11 R, 4 2B, HR, 6 RBIs	21 Tawa, Tim	9	6
7 Jones, Brock	6	-		44 Robinson, Christian	8	8
10 Crampton, Adam	6	6	.480 (12x25), 6 R, 3 2B, HR, 6 RBIs	10 Crampton, Adam	8	6
12 Troy, Tommy	4	3	.500 (3x6), 3 R, HR, 3 RBIs	16 Martinez, Vincent	8	6
44 Robinson, Christian	4	1		2 Bowser, Drew	7	1
2 Bowser, Drew	4	1		19 Gargus, Henry	6	6
19 Gargus, Henry	4	-		12 Troy, Tommy	5	5
33 Barrera, Brett	2	1		33 Barrera, Brett	2	1
5 Kretzschmar, Austin	1	1		1 Cobb, Owen	2	-
1 Cobb, Owen	1	-		5 Kretzschmar, Austin	2	2
-				15 Burton, Grant	1	-
				29 Hinkelman, Cole	1	-

STARTERS SUMMARY

	- 1					Po	sition						1			Batt	ing Or	der			
Player	GS	р	с	1b	2b	3b	SS	lf	cf	rf	of	dh	1st	2nd	3rd	4th	5th	6th	7th	8th	9th
7 Jones, Brock	21							17	4						21						
21 Tawa, Tim	20				6				13	1			8	12							
25 Huff, Kody	20		17									3				20					
44 Robinson, Christian	19								4	15			.	1				5	13		
10 Crampton, Adam	19						19						.							12	7
24 Brueser, Nick	19			19									.				1	14	4		
16 Martinez, Vincent	17		4									13					17				
2 Bowser, Drew	15					14	1						.						3	8	4
12 Troy, Tommy	13				10	2		1					10	2							1
33 Barrera, Brett	8			2		5						1	.					1	1	1	5
19 Gargus, Henry	7							3		4				6				1			
26 Mathews, Quinn	6	6											.								
20 Beck, Brendan	5	5											.								
1 Cobb, Owen	5				4		1						3								2
49 Dowd, Drew	5	5																			
29 Hinkelman, Cole	4											4	.			1	3				
23 Dixon, Joey	2	2																			
28 Williams, Alex	1	1											.								
34 Bruno, Ryan	1	1																			
5 Kretzschmar, Austin	1				1								.								1
31 Graham, Carter	1									1											1
43 Pancer, Brandt	1	1											.								

			2	2		-	~	7		•	FV	Tat	-1		
Score by innings Stanford		1 24	2 22	3 13	4 13	5 20	6 16	7 16	8 21	9 7	EX	Tot 15			
Opponents		9	2	17	28	10		19	12	í	1	11			
Record when Overal				٨ft	or 6 la	ading		11-1		C	irrent	Streak			L1
Conference						railing		1-3	1			Streak			6
Non-Conference						tied		4-1				Streak			1
Home game				Aft		ading		11-0	LUII					22/7	
Away game						railing		1-4		La	ist 5 /	Last 10		3-2/7	-3
Neutral site	e 0-0					tied		4-1						_	
Day game				Aft	er 8 le	ading		14-0		1		ranked			0-0
Night game						railing		2-3				ranked			0-0
vs Left starte						tied		0-2			vs. un	ranked		16	5-5
vs Right starte								- ·							
1-Run game						e runs		2-4		Mid	lweek	games		C)-1
2-Run game						ne run e runs		4-1 10-0		We	ekend	series		e	6-0
5+Run game Extra inning				2+	nom	e runs		10-0		Sw	eeps/	Swept		2	/0
Shutout			Onno	nont(hom	e runs		7-2							
Shutout	5 1-1		oppo			ne run		7-3			N	Ionday		0)-1
Scoring 0-2 run	s 0-3					+ HRs		2-0				uesday)-0
3-5 run								20				nesdav)-0
6-9 run				M	ade 0	errors		10-2							
10+ run					1	L error		3-2			In	ursday			8-0
					2+	errors		3-1				Friday			6-0
Opponent 0-2 run												turday			-3
3-5 run			0			errors		6-3				Sunday		4	-1
6-9 run						l error		7-1							
10+ run	s 1-2				2+	errors		3-1			Fe	bruary		3	8-1
												March		11	-3
Scored in 1st innin						onent		13-0				April		2	-1
Opp. scored in 1s Scores firs			Ou			onent re tied		1-5 2-0				May		C)-0
Opp. scores firs					TILS di	re tieu		2-0				June		C	0-0
opp. scores ins	ι 4 -2														
Record when tea															
Runs 0	1 2		3	4		5	6		7	8		9	10+		
W-L 0-1	0-1 0-	1	1-0	3-	1	0-0	1-0		2-0	2-	0	0-1	7-0		
Record when opp	onent score	c.													
Runs 0	1 2		3	4		5	6		7	8		9	10+		
W-I 1-0	3-0 2-		1-1	1-		1-1	4-0		1-0	1-		0-0	1-2		
Record when lead															
Inn. 1	2 3		4	5		6	7		8						
W-L 5-0	11-2 13	-3	10-2	12	-1	11-1	11-0)	14-0						
Record when trai	ling after:														
Inn. 1	2 3		4	5		6	7		8						
W-L 1-1	1-1 2-	2	3-3	1-		1-3	1-4		2-3						
Record when tied	after:														
Inn. 1	2 3		4	5		6	7		8						
W-I 10-4	4-2 1-		3-0	3-		4-1	4-1		0-2						
		-		2		. –									

NCAA Statistics

Stanford - 2020-21 Baseball Ranking Summary thru games 04/04/2021

Statistic	National	Conference	Malua	Value National Leader		Value Conference		
Statistic	Rank	Rank	value	National Leader	value	Leader	Value	
Base on Balls (283 ranked)	144	7	94	Tennessee	177	Arizona	155	
Batting Average (283 ranked)	29	3	0.291	San Diego St.	0.335	Arizona	0.319	
Double Plays (283 ranked)	94	6	16	Cincinnati	29	California	21	
Double Plays Per Game (283 ranked)	64	5	0.76	Cincinnati	1.16	Oregon	0.86	
Doubles (283 ranked)	97	6	40	Western Ky.	65	Arizona	55	
Doubles Per Game (283 ranked)	63	3	1.90	San Diego	2.67	Washington St.	2.17	
Earned Run Average (283 ranked)	103	8	4.58	Monmouth	1.76	Oregon St.	2.35	
Fielding Percentage (283 ranked)	27	4	0.978	Notre Dame	0.989	Oregon St.	0.987	
Hit Batters (283 ranked)	184	6	21	Norfolk St.	55	Washington St.	. 38	
Hit by Pitch (282 ranked)	122	5	26	Southeastern La.	66	Arizona	45	
Hits (283 ranked)	106	7	213	Arizona	295	Arizona	295	
Hits Allowed Per Nine Innings (283 ranked)	71	5	8.11	Vanderbilt	5.25	Oregon St.	6.12	
Home Runs (281 ranked)	29	1	31	Old Dominion	50	Stanford	31	
Home Runs Per Game (282 ranked)	16	1	1.48	Northwestern	2.00	Stanford	1.48	
On Base Percentage (283 ranked)	41	3	0.389	Arizona	0.435	Arizona	0.435	
Runs (283 ranked)	77	5	153	Arizona	231	Arizona	231	
Sacrifice Bunts (276 ranked)	229	10	4	South Alabama	28	UCLA	16	
Sacrifice Files (283 ranked)	185	9	6	San Diego	20	Arizona Arizona St. California	14 14 14	
Scoring (283 ranked)	28	2	7.3	Jackson St.	9.2	Arizona	8.9	
Shutouts (95 ranked)	95	4	1	Louisiana Tech	e	Arizona St. Oregon Oregon St.	4 4 4	
Slugging Percentage (283 ranked)	19	2	0.476	Old Dominion	0.560	Arizona	0.500	
Stolen Bases (282 ranked)	80	3	27	Jackson St.	84	Washington	33	
Stolen Bases Per Game (283 ranked)	76	2	1.29	Jackson St.	3.50	Washington	1.38	
Strikeout-to-Walk Ratio (283 ranked)	131	9	2.08	Monmouth	6.00	UCLA	3.24	
Strikeouts Per Nine Innings (283 ranked)	134	6	8.9	Mississippi St.	13.2	Oregon St.	10.8	
Triple Plays (1 ranked)				Davidson Mercer	1			
Triples (255 ranked)	255	11	1	Vanderbilt	15	Arizona	14	
Triples Per Game (275 ranked)	269	11	0.05	Villanova	0.71	Arizona	0.54	
WHIP (283 ranked)	85	7	1.38	Fairfield	0.89	Oregon St.	1.07	
WL Pct (283 ranked)	14	2	0.762	Fairfield	1.000	Oregon St.	0.769	
Walks Allowed Per Nine Innings (283 ranked)	129	10	4.29	Monmouth	1.76	UCLA	3.09	

Statistic	Player	National	Conference	Value	National Leader		Conference	Value
Statistic	Flayer	Rank	Rank	value		L	.eader	value
Base on Balls (127 ranked)	Brock Jones	46	5	20	Max Ferguson, Tennessee Charlie Fischer, Southern Miss.		Branden Boissiere, Arizona Naron Zavala, Oregon	22 22
Base on Balls Per Game (147 ranked)	Brock Jones	36	2	0.95	Austin Gauthier, Hofstra	1.43 A	Aaron Zavala, Oregon	1.00
Batting Average (247 ranked)	Vincent Martinez Tim Tawa	49 184	5 11	0.406	Mike Caruso, Fairfield	0.526 J	lacob Melton, Oregon St.	0.456
Complete Games (37 ranked)					Danny Hosley, Norfolk St.	4		
Doubles (86 ranked)					Austin Knight, Charlotte	17 5	players tied	10
Doubles Per Game (145 ranked)					Tyler Kelder, St. Bonaventure	0.78 K	Kyle Manzardo, Washington St.	0.48
Earned Run Average (200 ranked)	Zach Grech Brandt Pancer	26 153	1 10	1.46	Rob Hensey, Monmouth	0.00 Z	ach Grech, Stanford	1.46
Games Started (3 ranked)					Mason Delane, VCU Nathan Light, VMI	8 1 8	3 players tied	
Hit Batters (78 ranked)					John Creel, Akron	13 K	(evin Abel, Oregon St.	12
Hit By Pitch Per Game (148 ranked)					Waldy Arias, Campbell	0.76 J	lacob Blas, Arizona	0.46
Hit by Pitch (139 ranked)					Waldy Arias, Campbell	16 J	lacob Blas, Arizona	12
Hits (132 ranked)					Tyler Hardman, Oklahoma	50 K	Kevin Kendall, UCLA	41
Hits Allowed Per Nine Innings (150 ranked)	Zach Grech Brendan Beck	34 110	2	5.11 6.23	Jack Leiter, Vanderbilt	2.14 N	lick Nastrini, UCLA	4.85
Hits Per Game (148 ranked)	Vincent Martinez	68	6	1.47	Jaden Fein, San Diego St.	1.95 K	Kevin Kendall, UCLA	1.64
Home Runs (89 ranked)	Brock Jones	12	1	9	Wes Clarke, South Carolina	15 E	Brock Jones, Stanford	6
Home Runs Per Game (140 ranked)	Brock Jones	11	2	0.43	Justin Guerrera, Fairfield	0.75 K	Kenyon Yovan, Oregon	0.44
On Base Percentage (148 ranked)	Vincent Martinez Brock Jones	91 97	5		Mike Caruso, Fairfield		Aaron Zavala, Oregon	0.557
Pitching Appearances (114 ranked)	Zach Grech Brandt Pancer	26 114	6 12	13 11	Chase Haney, Florida St.	J	Kyle Mora, UCLA lake Saum, UCLA /lichael Townsend, UCLA	15 15 15
Runs (141 ranked)					Andrew MacNeil, Stetson Jared McKenzie, Baylor		Branden Boissiere, Arizona Donta Williams, Arizona	35
Runs Batted In (137 ranked)	Brock Jones	53	3	27	Andy Garriola, Old Dominion		lacob Berry, Arizona	33
Runs Batted In Per Game (125 ranked)	Brock Jones Tim Tawa	26 125	2	1.29	Justin Guerrera, Fairfield	1.88 K	Kenyon Yovan, Oregon	1.33
Runs Per Game (118 ranked)	Vincent Martinez Tim Tawa	71 92	3	1.11	Justice Bigbie, Western Caro.	1.62 [Donta Williams, Arizona	1.40
Sacrifice Bunts (125 ranked)					Kyle Cullen, SFA	9 J	lack Smith, Washington St.	8
Sacrifice Bunts Per Game (141 ranked)					Kyle Cullen, SFA	0.39 J	lack Smith, Washington St.	0.35
Sacrifice Flies (45 ranked)	Adam Crampton	45	6	3	Josh Glenn, Northern Colo.	65	players tied	4
Saves (135 ranked)	Zach Grech	2	1	7	Carson Palmquist, Miami (FL)		lake Mulholland, Oregon St. Zach Grech, Stanford	7
Slugging Percentage (246 ranked)	Brock Jones Vincent Martinez	22 114	4	0.750	Justin Guerrera, Fairfield		lacob Berry, Arizona	0.77
	Tim Tawa	196	10	0.592				
Stolen Bases (134 ranked)	Tim Tawa	87	4	8	Levi Usher, Louisville	21 E	Braiden Ward, Washington	16
Stolen Bases Per Game (147 ranked)	Tim Tawa	93	4	0.40	John Thrasher, Hartford	1.00 E	Braiden Ward, Washington	0.67
Strikeout-to-Walk Ratio (150 ranked)	Zach Grech	45	2	7.00	Pete Soporowski, Rider	22.00 K	(yle Robeniol, Utah	9.00
Strikeouts (140 ranked)	Brendan Beck	110	6	43	Jack Leiter, Vanderbilt		Kevin Abel, Oregon St. Cullen Kafka, Oregon	52 52
Strikeouts Per Nine Innings (150 ranked)	Brendan Beck	142	6	11.16	Nicholas Sinacola, Maine	18.23	Cullen Kafka, Oregon	13.50
Total Bases (143 ranked)	Brock Jones	94	5	57	Tyler Hardman, Oklahoma	84 J	lacob Berry, Arizona	70
Toughest to Strike Out (150 ranked)					Griffin Watson, Fairfield	0.0 H	lunter Haas, Arizona St.	12.6
Triples (59 ranked)					Nathan Church, UC Irvine		anner Smith, Oregon	4
Triples Per Game (132 ranked)					Joe Simourian, Navy	0.40 T	anner Smith, Oregon	0.18
Victories (123 ranked)	Brendan Beck Zach Grech Quinn Mathews	33 33 123	2 2 7 7		Jack Leiter, Vanderbilt Kumar Rocker, Vanderbilt	7 S 7	Sean Mullen, UCLA	Ę
WHIP (150 ranked)	Brandt Pancer Zach Grech Brendan Beck	123 9 98	1	0.69	Trevor Ernt, San Jose St.	0.29 Z	Zach Grech, Stanford	0.6
Walks Allowed Per Nine Innings (150 ranked		32	2		Trevor Ernt, San Jose St. Rob Hensey, Monmouth Conor Steinbaugh, Akron	0.00 K 0.00 0.00	Kyle Robeniol, Utah	1.05

TEAM GAME HIGHS

Batting

			Batting
At bats	46		at Washington State (Apr 01, 2021)
Runs scored:	18	2	at Washington State (Apr 01, 2021)
Hits:	22	-	at Washington State (Apr 01, 2021)
RBIs:			at Washington State (Apr 01, 2021)
Doubles:			at Washington State (Apr 01, 2021)
Triples: Home runs:			vs San Francisco (Mar 04, 2021) vs Santa Clara (Feb 25, 2021)
nome runs.			at San Francisco (Mar 07, 2021)
Total bases:	37	-	at Washington State (Apr 01, 2021)
Walks:			at Washington State (Apr 03, 2021)
Strikeouts: Sac hits:			vs San Francisco (Mar 04, 2021) vs Fresno State (Mar 28, 2021)
Sac flies:			at San Francisco (Mar 07, 2021)
oue mes.			vs Utah (Mar 20, 2021)
Stolen bases:	4	-	at Santa Clara (Feb 26, 2021)
Hit by pitch:	3	-	at Santa Clara (Feb 28, 2021)
Caught stealing:	3	-	at Washington State (Apr 03, 2021) (5 times)
Caught stealing: Runners LOB:	20		at Washington State (Apr 03, 2021)
Hit into DP:	2	-	(4 times)
			Fielding
Putouts:	20		vs San Francisco (Mar 04, 2021)
Assists:	14	2	vs San Francisco (Mar 04, 2021) at Washington State (Apr 03, 2021) at Washington State (Apr 02, 2021)
Errors:	4	-	at Washington State (Apr 02, 2021)
Passed balls:	1	-	(5 times)
DPs turned:	3	-	at San Francisco (Mar 06, 2021)
			Ditching
			Pitching
Innings pitched:	10.0	-	vs San Francisco (Mar 04, 2021)
Runs allowed:			at Santa Clara (Feb 28, 2021)
			at San Francisco (Mar 07, 2021)
Earned runs:			at Santa Clara (Feb 28, 2021)
Walks allowed:			at San Francisco (Mar 07, 2021) at San Francisco (Mar 07, 2021)
waiks allowed.			at Washington State (Apr 03, 2021)
Strikeouts:			vs Santa Clara (Feb 25, 2021)
			at Santa Clara (Feb 26, 2021)
Hits allowed: Doubles allowed:	14		at San Francisco (Mar 06, 2021)
	6	-	at Washington State (Apr 03, 2021)
Triples allowed: Homers allowed:			(5 times) vs Santa Clara (Feb 25, 2021)
		-	at San Francisco (Mar 07, 2021)
Wild pitches:	3	-	vs Santa Clara (Feb 27, 2021)
Hit batters:	4	-	at San Francisco (Mar 07, 2021) vs Santa Clara (Feb 27, 2021) at Sacramento State (Mar 29, 2021)
			INDIVIDUAL GAME HIGHS
			Batting
A4	7		Martinez Minarchet Car Francisco (Mar 07, 2021)
At bats: Runs scored:	7		Martinez, Vincent at San Francisco (Mar 07, 2021) (7 times)
Hits:	4		Robinson, Christian at San Francisco (Mar 06, 2021)
	4	-	Martinez, Vincent at San Francisco (Mar 07, 2021)
	4	-	Iones Brock at Washington State (Apr 01, 2021)
RBIs:	6	-	Tawa, Tim vs Fresno State (Mar 28, 2021)
Doublos	6 3	-	Jones, Brock at Washington State (Apr 01, 2021) Martinez, Vincent at Washington State (Apr 01, 2021)
Doubles: Triples:	1	-	Jones, Brock vs San Francisco (Mar 04, 2021)
Home runs:	2	_	Jones, Brock at San Francisco (Mar 04, 2021)
	2	-	Tawa, Tim vs Fresno State (Mar 28, 2021)
Total bases:		-	Jones, Brock at San Francisco (Mar 07, 2021)
	9	-	Tawa, Tim vs Fresno State (Mar 28, 2021)
Walks: Strikeouts:			Jones, Brock at Washington State (Apr 03, 2021) (11 times)
Sac hits:			(4 times)
Sac flies:	2	-	Crampton, Adam at San Francisco (Mar 07, 2021)
	2	-	Huff, Kody vs Utah (Mar 20, 2021)
Stolen bases:		-	Jones, Brock at Santa Clara (Feb 26, 2021)
	2	-	Tawa, Tim vs Santa Clara (Feb 27, 2021)
Hit by pitch:	2		Tawa, Tim vs San Francisco (Mar 04, 2021) (26 times)
Caught stealing:			(5 times)
Runners LOB:		-	
			cului.
			Fielding
Putouts:	13	-	Huff, Kody at Santa Clara (Feb 26, 2021)
Assists:	6	-	Troy, Tommy at San Francisco (Mar 07, 2021)
	6		Crampton, Adam at Washington State (Apr 03, 2021)
Errors:		-	Crampton, Adam vs Santa Clara (Feb 25, 2021)
Passed balls:	1	-	(5 times)

Pitching

Innings pitched:	8.0	-	Mathews, Quinn vs UC Irvine (Mar 13, 2021)
	8.0	-	Beck, Brendan vs Utah (Mar 19, 2021)
	8.0	-	Beck, Brendan at Washington State (Apr 01, 2021)
Runs allowed:	6	-	Dowd, Drew at Santa Clara (Feb 28, 2021)
Earned runs:	6	-	Dowd, Drew at Santa Clara (Feb 28, 2021)
Walks allowed:	6	-	Beck, Brendan vs UC Irvine (Mar 12, 2021)
Strikeouts:	11	-	Beck, Brendan vs Utah (Mar 19, 2021)
Hits allowed:	9	-	Meier, Max at San Francisco (Mar 06, 2021)
	9	-	Mathews, Quinn vs Fresno State (Mar 27, 2021)
Doubles allowed:	4	-	Meier, Max at San Francisco (Mar 06, 2021)
Triples allowed:	1	-	(5 times)
Homers allowed:	2	-	Worley, Jonathan at San Francisco (Mar 07, 2021)
Wild pitches:	2	-	Grech, Zach vs Santa Clara (Feb 27, 2021)
	2	-	Pancer, Brandt at Washington State (Apr 03, 2021)
Hit batters:	2	-	Mathews, Quinn at Santa Clara (Feb 26, 2021)

#	PLAYER	DATE	STANFORD HOME RUNS OPPONENT / PITCHER	ON	INN	оит	COUNT
1	Christian Robinson (1)	2/25	Santa Clara / Grant (L)	3	1	2	2-2
2	Brett Barrera (1)	2/25	Santa Clara / Kitchen (R)	1	4	0	1-1
3	Tim Tawa (1)	2/25	Santa Clara / Kitchen (R)	1	4	0	0-1
4	Brock Jones (1)	2/25	Santa Clara / Waldsmith (R)	0	6	1	0-0
5	Nick Brueser (1)	2/26	at Santa Clara / Erlandson (R)	1	2	1	2-1
6	Brock Jones (2)	2/27	Santa Clara / McGarry (R)	1	2	2	1-0
7	Kody Huff (1)	2/27	Santa Clara / Howard (R)	2	8	2	1-0
8	Brett Barrera (2)	3/4	San Francisco / Pham (R)	0	7	0	0-0
9	Brock Jones (3)	3/6	at San Francisco / Reyzelman (R)	2	1	0	1-1
10	Christian Robinson (2)	3/6	at San Francisco / Stevenson (R)	0	5	2	1-1
11	Tommy Troy (1)*	3/7	at San Francisco / Nechak (R)	0	1	0	0-1
12	Brock Jones (4)	3/7	at San Francisco / Nechak (R)	1	1	0	2-1
13	Vincent Martinez (1)	3/7	at San Francisco / Young (L)	0	2	1	2-1
14	Brock Jones (5)	3/7	at San Francisco / Jelinek (R)	1	3	1	1-1
15	Vincent Martinez (2)	3/12	UC Irvine / Denholm (R)	0	2	0	0-0
16	Nick Brueser (2)	3/12	UC Irvine / Denholm (R)	0	6	1	2-0
17	Vincent Martinez (3)	3/13	UC Irvine / Ibarra (R)	0	7	0	3-1
18	Drew Bowser (1)	3/13	UC Irvine / Ibarra (R)	2	7	0	0-0
19	Brock Jones (6)	3/19	Utah / Kelly (R)	0	6	1	3-2
20	Nick Brueser (3)	3/21	Utah / Watson (R)	0	5	0	1-0
21	Brock Jones (7)	3/21	Utah / McCleve (R)	0	8	1	0-1
22	Vincent Martinez (4)	3/27	Fresno State / Crowley (R)	1	5	1	2-0
23	Tommy Troy (2)	3/28	Fresno State / Dixon (L)	0	1	1	0-0
24	Tim Tawa (2)	3/28	Fresno State / Dixon (L)	1	2	2	0-0
25	Tim Tawa (3)	3/28	Fresno State / Peters (L)	1	8	1	0-1
26	Adam Crampton (1)	4/1	at Washington State / White (R)	0	4	1	3-1
27	Henry Gargus (1)	4/1	at Washington State / White (R)	0	5	0	1-1
28	Brock Jones (8)	4/1	at Washington State / Hoeft (R)	3	8	2	1-0
29	Brock Jones (9)	4/2	at Washington State / Mills (R)	1	5	1	2-1
30	Tommy Troy (3)	4/2	at Washington State / Hawkins (R)	1	9	1	3-2
31	Tim Tawa (4)	4/3	at Washington State / Barison (R)	1	5	1	0-0
* - Le	adoff Home Run						
Tot	al: 31 Home: 1	18	Road: 13 Neutral: 0				
	o: 14 2-Run: 1	12	3-Run: 3 Grand Slam	: 2			
			• •• • • • • •				

Non-Conference: 22

	LAST AT-BAT WIN	S (6) WALK-OFF WINS (1)		
DATE/OPP.	BATTER	GO-AHEAD/GAME-WINNER	INN	SCORE
2/27 vs. Santa Clara	Tim Tawa	1B Scores Crampton	B-8th	10-6
3/4 vs. San Francisco	Christian Robinson	1B Scores Huff *	B-10th	7-6 (10)
3/5 vs. San Francisco	Tim Tawa	2B Scores Troy	B-8th	3-2
3/19 vs. Utah	Kody Huff	1B Scores Tawa	B-8th	4-2
3/28 vs. Fresno State	Tim Tawa	HR Scores Crampton and Tawa	B-8th	11-8
4/2 at Washington State * - Walk-Off Win	Tommy Troy	HR Scores Tawa and Troy	T-9th	7-5

Pac-12: 9

vs. LHP: 5

vs. RHP: 26

COMEBACKS IN THE 7TH INNING OR LATER TO WIN (3)

DATE/OPP.	INNING(S)	DEFICIT(S)	SCORE
3/4 vs. San Francisco	7th, 9th	5-4, 6-5	7-6 (10)
3/28 vs. Fresno State	8th	8-7	11-8
4/2 at Washington State	9th	5-4	7-5

2021 Stanford Baseball Team Game-by-Game for Stanford (as of Apr 05, 2021) Batting (All games)

Date	Opponent	ab	r	h	rbi	2b	3b	hr	tb	bb	ibb	sb	CS	hbp	sac	sf	gdp	k	ро	а	е	lob	avg
Feb 25	SANTA CLARA	34	10	9	9	2	0	4	23	5	0	0	0	2	0	0	0	10	27	7	3	7	.265
Feb 26	at Santa Clara	38	8	9	6	2	0	1	14	1	1	4	0	2	0	0	0	6	27	6	0	6	.250
Feb 27	SANTA CLARA	33	10	10	10	1	0	2	17	5	0	3	0	2	1	0	0	7	27	9	1	7	.267
Feb 28	at Santa Clara	28	0	1	0	0	0	0	1	1	0	0	0	3	0	0	0	10	24	9	1	5	.218
Mar 04	SAN FRANCISCO	40	7	10	7	1	1	1	16	2	0	3	0	1	0	0	0	15	30	11	1	8	.225
Mar 05	SAN FRANCISCO	31	3	10	3	5	0	0	15	2	1	3	0	0	0	1	1	5	27	9	0	7	.240
Mar 06	at San Francisco	39	10	14	9	3	0	2	23	4	0	3	1	1	0	0	1	12	27	12	0	7	.259
Mar 07	at San Francisco	44	15	20	15	1	0	4	33	11	0	3	1	2	0	2	1	11	27	11	0	17	.289
Mar 12	UC IRVINE	33	4	9	4	1	0	2	16	2	0	1	0	0	0	0	0	7	27	6	0	7	.287
Mar 13	UC IRVINE	29	6	8	5	1	0	2	15	6	0	0	0	0	0	0	2	6	27	10	0	5	.287
Mar 13	UC IRVINE	32	1	5	1	1	0	0	6	1	0	0	0	0	0	0	0	8	27	12	0	5	.276
Mar 14	UC IRVINE	32	8	10	8	3	0	0	13	6	0	1	0	2	0	0	2	5	27	6	1	8	.278
'Mar 19	UTAH	31	4	10	4	1	0	1	14	4	0	0	0	1	0	0	2	2	27	10	0	8	.282
'Mar 20	UTAH	33	4	10	4	3	0	0	13	2	0	2	0	0	0	2	1	7	27	5	1	6	.283
'Mar 21	UTAH	33	4	7	3	1	0	2	14	1	0	1	0	0	0	0	0	5	27	8	0	6	.278
Mar 27	FRESNO STATE	36	12	12	12	4	0	1	19	6	0	0	1	2	0	0	0	8	27	12	0	8	.282
Mar 28	FRESNO STATE	31	11	10	10	1	0	3	20	7	1	0	1	2	2	0	0	8	27	7	3	7	.284
Mar 29	at Sacramento State	33	2	7	2	0	0	0	7	3	0	1	0	0	0	0	1	11	25	6	0	7	.280
'Apr 01	at Washington State	46	18	22	18	6	0	3	37	7	0	2	1	2	0	0	0	12	27	11	0	10	.294
'Apr 02	at Washington State	35	7	10	7	1	0	2	17	3	0	0	0	1	1	0	1	13	27	10	4	6	.294
'Apr 03	at Washington State	40	9	10	7	2	0	1	15	15	0	0	0	3	0	1	1	14	28	14	2	20	.291
Totals		731	153	213	144	40	1	31	348	94	3	27	5	26	4	6	13	182	566	191	17	167	.291

2021 Stanford Baseball Team Game-by-Game for Stanford (as of Apr 05, 2021) Pitching (All games)

Date Opponent Feb 25 SANTA CLAF Feb 26 at Santa Clar Feb 27 SANTA CLAF Feb 28 at Santa Clar Feb 28 at Santa Clar Feb 28 at Santa Clar Mar 04 SAN FRANCI Mar 05 SAN FRANCI Mar 06 at San Franci Mar 12 UC IRVINE Mar 13 UC IRVINE Mar 13 UC IRVINE *Mar 14 UC IRVINE *Mar 19 UTAH *Mar 20 UTAH ip h r er bs 2b 3b hr wp bk hbp dp ibb 9.0 7 7 4 0 13 1 0 2 0 Opponent SANTA CLARA at Santa Clara SANTA CLARA at Santa Clara SAN FRANCISCO score w-l sv era 4.00 1-0 2-0 3-0 3-1 0 0 0 0 0 0 1 0 10-7 8-0 10-6 0-13 4.00 2.00 2.67 5.40 5.20 1 1 7-6 4-1 SAN FRANCISCO 0 3-2 4.67 0 0 5-1 3 0 at San Francisco at San Francisco UC IRVINE UC IRVINE 3 10-6 4 0 0 0 6-1 7-1 4.86 2 4.00 5.88 5.33 4.90 15-13 4-1 6-1 3 2 3 0 3 8-1 9-1 2 0 0 9.0 6 5 5 5 9.0 8 6 4 1 9.0 4 2 2 1 9.0 12 8 8 6 10 5 12 11 2 0 1-5 9-2 4.91 8-6 4-2 4-8 10-2 11-2 11-3 4.83 4.62 4.86 4 0 5 0 0 1 0 0 0 6 ^{*}Mar 20 ^{*}Mar 21 ^{*}Mar 21 ^{*}Mar 21 ^{*}FRESNO STATE ^{*}Apr 01 ^{*}Apr 02 ^{*}Apr 02 ^{*}Apr 02 ^{*}Mar 02 ^{*}M 9.0 7 9 6 2 0 ٥ 4-1 12-3 4.60 7 4.60 7 4.56 7 4.65 7 4.57 7 4.49 7 4.42 9.0 12-4 13-3 9.0 8.1 9.0 9.0 12 9 8 6 11-8 2-3 14-3 14-4 3 3 0 0 18-3 7-5 15-4 16-4 0 9 7 0 0 7 7 3 5 3 3 3 2 0 0 5 1 1 *Apr 03 at Washington State 9.1 13 10 8 10 7 188.2 170 110 96 90 187 9-10 153-110 16-5 16-5 7 4.58 7 4.58 6 42 0 2 0 17 21

2021 Stanford Baseball Opponent Game-by-Game for Stanford (as of Apr 05, 2021) Batting (All games)

Date	Opponent	ab	r	h	rbi	2b	3b	hr	tb	bb	ibb	sb	cs	hbp	sac	sf	gdp	k	ро	а	е	lob	avg
Feb 25	SANTA CLARA	36	7	7	6	1	0	2	14	0	0	0	0	0	0	0	0	13	24	3	0	2	.194
Feb 26	at Santa Clara	27	0	2	0	0	0	0	2	7	0	0	1	3	0	0	0	13	27	5	2	10	.143
Feb 27	SANTA CLARA	36	6	8	4	1	1	0	11	6	0	0	0	2	0	0	0	10	24	4	1	11	.172
Feb 28	at Santa Clara	33	13	13	11	3	1	1	21	9	0	1	0	0	1	3	1	8	27	6	0	9	.227
Mar 04	SAN FRANCISCO	37	6	9	5	1	1	0	12	1	0	3	0	2	1	1	0	12	28	5	1	6	.231
Mar 05	SAN FRANCISCO	33	2	7	2	3	0	1	13	1	0	1	1	0	0	0	0	8	24	9	0	5	.228
Mar 06	at San Francisco	37	6	14	6	4	0	0	18	5	0	0	1	2	0	0	3	6	27	7	1	11	.251
Mar 07	at San Francisco	30	13	7	13	3	0	2	16	10	0	0	0	3	0	2	2	10	27	10	1	5	.249
Mar 12	UC IRVINE	31	1	4	1	2	0	0	6	7	0	1	0	0	0	0	0	10	24	6	1	10	.237
Mar 13	UC IRVINE	30	1	5	1	0	0	1	8	1	0	1	1	1	0	0	1	7	24	13	0	4	.230
Mar 13	UC IRVINE	31	5	6	5	2	0	1	11	5	0	0	0	1	1	0	1	10	27	10	0	6	.227
Mar 14	UC IRVINE	32	6	8	5	4	0	0	12	1	0	0	0	0	1	2	0	5	24	10	1	3	.229
'Mar 19	UTAH	30	2	4	1	0	0	1	7	1	0	1	0	0	1	0	0	12	24	13	1	3	.222
'Mar 20	UTAH	37	8	12	8	1	1	1	18	6	0	2	1	0	0	1	0	11	27	8	0	9	.230
'Mar 21	UTAH	32	1	7	1	2	0	0	9	1	0	0	1	1	0	0	0	6	24	5	2	6	.230
Mar 27	FRESNO STATE	34	4	9	4	1	1	1	15	5	0	1	0	0	1	0	1	7	24	11	3	9	.232
Mar 28	FRESNO STATE	36	8	12	7	2	0	1	17	5	0	1	2	0	0	0	2	9	24	6	0	6	.238
Mar 29	at Sacramento State	32	3	9	3	1	0	0	10	3	0	0	1	4	0	0	1	7	27	9	1	11	.241
Apr 01	at Washington State	34	3	7	3	3	0	1	13	1	0	0	0	0	0	0	0	9	27	8	0	5	.239
'Apr 02	at Washington State	33	5	7	3	2	0	1	12	5	0	0	0	0	1	1	1	7	27	10	0	8	.238
Apr 03	at Washington State	39	10	13	8	6	0	0	19	10	1	0	1	2	0	0	2	7	30	7	2	13	.243
Totals		700	110	170	97	42	5	14	264	90	1	12	10	21	7	10	15	187	541	165	17	152	.243

2021 Stanford Baseball Opponent Game-by-Game for Stanford (as of Apr 05, 2021) Pitching (All games)

Date	Opponent	ip	h	r	er	bb	S0	2b	3b	hr	wp	bk	hbp	dp	ibb	score	w-l	sv	era
Feb 25	Santa Clara	8.0	9	10	10	5	10	2	0	4	1	0	2	0	0	7-10	0-1	0	11.25
Feb 26	at Santa Clara	9.0	9	8	4	1	6	2	0	1	0	0	2	0	1	0-8	0-2	0	7.41
Feb 27	Santa Clara	8.0	10	10	10	5	7	1	0	2	1	0	2	0	0	6-10	0-3	0	8.64
Feb 28	at Santa Clara	9.0	1	0	0	1	10	0	0	0	1	0	3	0	0	13-0	1-3	0	6.35
Mar 04	San Francisco	9.1	10	7	7	2	15	1	1	1	1	0	1	0	0	6-7	1-4	0	6.44
Mar 05	San Francisco	8.0	10	3	3	2	5	5	0	0	1	0	0	2	1	2-3	1-5	0	5.96
Mar 06	at San Francisco	9.0	14	10	9	4	12	3	0	2	0	0	1	1	0	6-10	1-6	0	6.41
Mar 07	at San Francisco	9.0	20	15	14	11	11	1	0	4	2	0	2	1	0	13-15	1-7	0	7.40
Mar 12	UC Irvine	8.0	9	4	4	2	7	1	0	2	1	1	0	0	0	1-4	1-8	0	7.10
Mar 13	UC Irvine	8.0	8	6	6	6	6	1	0	2	0	0	0	2	0	1-6	1-9	0	7.07
Mar 13	UC Irvine	9.0	5	1	1	1	8	1	0	0	0	0	0	0	0	5-1	2-9	0	6.49
Mar 14	UC Irvine	8.0	10	8	7	6	5	3	0	0	0	0	2	2	0	6-8	2-10	0	6.60
*Mar 19	Utah	8.0	10	4	4	4	2	1	0	1	1	0	1	2	0	2-4	2-11	0	6.44
*Mar 20	Utah	9.0	10	4	4	2	7	3	0	0	0	0	0	1	0	8-4	3-11	0	6.26
*Mar 21	Utah	8.0	7	4	3	1	5	1	0	2	0	0	0	0	0	1-4	3-12	0	6.08
Mar 27	Fresno State	8.0	12	12	12	6	8	4	0	1	2	0	2	0	0	4-12	3-13	0	6.52
Mar 28	Fresno State	8.0	10	11	9	7	8	1	0	3	1	0	2	0	1	8-11	3-14	0	6.72
Mar 29	at Sacramento State	9.0	7	2	2	3	11	0	0	0	1	0	0	1	0	3-2	4-14	0	6.44
*Apr 01	at Washington State	9.0	22	18	18	7	12	6	0	3	0	0	2	0	0	3-18	4-15	0	7.08
*Apr 02	at Washington State	9.0	10	7	7	3	13	1	0	2	2	0	1	1	0	5-7	4-16	0	7.08
*Apr 03	at Washington State	10.0	10	9	7	15	14	2	0	1	5	0	3	1	0	10-9	5-16	0	7.04
Totals		180.1	213	153	141	94	182	40	1	31	20	1	26	14	3	110-153	5-16	0	7.04

2021 Stanford Baseball Overall Statistics for Stanford (as of Apr 03, 2021) (All games Sorted by Batting avg)



Record: 16-5 Home: 11-2 Away: 5-3 Pac-12: 4-2

Player	avg	gp-gs	ab	r	h	2b	3b	hr	rbi	tb	slg%	bb	hp	so	gdp	ob%	sf	sh	sb-att	ро	а	e	fld%
16 Martinez, Vincent	.406	19-17	69	21	28	4	0	4	11	44	.638	8	2	22	0	.481	0	0	0-0	33	3	0	1.000
21 Tawa, Tim	.355	20-20	76	21	27	6	0	4	20	45	.592	10	3	11	1	.449	0	0	8-9	52	13	1	.985
24 Brueser, Nick	.333	21-19	72	12	24	4	0	3	14	37	.514	6	4	17	1	.415	0	0	0-0	136	13	1	.993
7 Jones, Brock	.329	21-21	76	20	25	3	1	9	27	57	.750	20	3	19	3	.480	1	0	6-9	48	1	1	.980
2 Bowser, Drew	.315	17-15	54	7	17	4	0	1	15	24	.444	4	0	10	2	.362	0	0	0-0	8	17	3	.893
44 Robinson, Christian	.304	19-19	69	14	21	4	0	2	18	31	.449	14	0	15	2	.422	0	0	5-5	31	0	1	.969
10 Crampton, Adam	.304	20-19	69	11	21	6	0	1	12	30	.435	5	0	16	1	.338	3	1	3-3	29	61	5	.947
19 Gargus, Henry	.294	14-7	34	8	10	2	0	1	4	15	.441	7	1	15	0	.429	0	0	1-2	9	1	0	1.000
25 Huff, Kody	.238	20-20	80	13	19	4	0	1	12	26	.325	11	3	20	2	.344	2	0	1-1	146	13	1	.994
12 Troy, Tommy	.232	19-13	56	14	13	2	0	3	7	24	.429	5	5	14	0	.348	0	0	3-3	26	26	1	.981
33 Barrera, Brett	.214	9-8	28	4	6	1	0	2	3	13	.464	2	0	5	1	.267	0	1	0-0	18	8	2	.929
5 Kretzschmar, Austin	.200	7-1	5	0	1	0	0	0	1	1	.200	0	1	0	0	.333	0	2	0-0	3	4	0	1.000
1 Cobb, Owen	.059	7-5	17	2	1	0	0	0	0	1	.059	0	3	6	0	.200	0	0	0-0	7	7	0	1.000
29 Hinkelman, Cole	.000	6-4	16	2	0	0	0	0	0	0	.000	1	1	6	0	.111	0	0	0-0	0	0	0	.000
31 Graham, Carter	.000	3-1	4	0	0	0	0	0	0	0	.000	0	0	2	0	.000	0	0	0-0	4	0	0	1.000
15 Burton, Grant	.000	10-0	3	2	0	0	0	0	0	0	.000	1	0	3	0	.250	0	0	0-0	7	0	0	1.000
14 Park, Eddie	.000	6-0	2	2	0	0	0	0	0	0	.000	0	0	1	0	.000	0	0	0-0	2	0	0	1.000
11 Rios, Alberto	.000	1-0	1	0	0	0	0	0	0	0	.000	0	0	0	0	.000	0	0	0-0	0	0	0	.000
Totals	.291	21	731	153	213	40	1	31	144	348	.476	94	26	182	13	.389	6	4	27-32	566	191	17	.978
Opponents	.243	21	700	110	170	42	5	14	97	264	.377	90	21	187	15	.342	10	7	12-22	541	165	17	.976

LOB - Team (167), Opp (152). DPs turned - Team (16), Opp (14). IBB - Team (3), Huff,K 1, Martinez,V 1, Robinson,C 1, Opp (1). Picked off - Tawa,T 2, Troy,T 1, Jones,B 1.

(All games	Sorted	by Earned	run avg)
------------	--------	-----------	----------

Player	era	w-l	app	gs	cg	sho	sv	ip	h	r	er	bb	so	2b	3b	hr	b/avg	wp	hp	bk	sfa	sha
30 Grech, Zach	1.46	4-2	13	0	0	0/0	7	24.2	14	6	4	3	21	2	0	0	.165	3	5	0	0	2
43 Pancer, Brandt	2.59	3-1	11	1	0	0/1	0	24.1	25	7	7	8	15	8	0	0	.275	3	0	1	2	1
26 Mathews, Quinn	3.19	3-0	6	6	0	0/1	0	36.2	28	15	13	12	34	5	2	4	.211	1	3	0	0	1
20 Beck, Brendan	3.63	4-0	6	5	0	0/0	0	34.2	24	16	14	10	43	7	1	3	.186	4	0	0	1	1
28 Williams, Alex	0.00	0-0	2	1	0	0/0	0	1.2	0	0	0	3	2	0	0	0	.000	0	1	0	0	0
39 Palisch, Jacob	0.00	0-0	1	0	0	0/0	0	1.0	1	0	0	0	2	0	0	0	.250	0	0	0	0	0
37 O'Rourke, Tommy	3.00	0-0	6	0	0	0/0	0	6.0	2	2	2	5	8	0	0	0	.100	1	0	0	0	0
42 Weiermiller, Austin	6.17	1-0	10	0	0	0/1	0	11.2	16	12	8	4	15	3	0	1	.333	0	3	0	2	0
49 Dowd, Drew	7.36	0-1	6	5	0	0/0	0	18.1	23	16	15	11	18	6	1	2	.333	1	4	0	1	2
23 Dixon, Joey	7.71	0-0	6	2	0	0/0	0	7.0	7	7	6	9	5	1	1	0	.259	2	1	0	0	0
13 Moore, Justin	8.31	0-0	4	0	0	0/0	0	4.1	4	4	4	4	3	2	0	0	.250	0	2	0	0	0
36 Worley, Jonathan	9.45	1-0	4	0	0	0/0	0	6.2	8	7	7	6	9	2	0	3	.308	0	0	0	2	0
38 Fleischli, Nathan	9.82	0-0	4	0	0	0/0	0	3.2	1	4	4	3	2	0	0	0	.091	1	1	0	1	0
34 Bruno, Ryan	15.43	0-1	4	1	0	0/1	0	2.1	2	4	4	7	3	0	0	0	.222	1	0	0	0	0
45 Meier, Max	15.88	0-0	4	0	0	0/0	0	5.2	15	10	10	5	7	6	0	1	.517	0	1	0	1	0
Totals	4.58	16-5	21	21	0	1/1	7	188.2	170	110	96	90	187	42	5	14	.243	17	21	1	10	7
Opponents	7.04	5-16	21	21	0	1/1	0	180.1	213	153	141	94	182	40	1	31	.291	20	26	1	6	4

PB - Team (5), Huff,K 5, Opp (7). Pickoffs - Team (4), Mathews,Q 2, Dowd,D 2, Opp (4). SBA/ATT - Huff,K (11-17), Mathews,Q (3-6), Weiermiller (4-4), Dowd,D (1-4), Beck,B (3-3), Martinez,V (1-2), Williams,A (0-2), Grech,Z (1-1), Pancer,B (0-1), Meier,M (0-1).



2021 Stanford Baseball Conference statistics for Stanford (as of Apr 03, 2021) (Pac-12 games only Sorted by Batting avg)



Record: 4-2 Home: 2-1 Away: 2-1 Pac-12: 4-2

Player	avg	gp-gs	ab	r	h	2b	3b	hr	rbi	tb	slg%	bb	hp	so	gdp	ob%	sf	sh	sb-att	ро	а	e	fld%
16 Martinez, Vincent	.400	6-6	25	7	10	4	0	0	1	14	.560	3	0	6	0	.464	0	0	0-0	0	0	0	.000
2 Bowser, Drew	.400	6-5	20	1	8	2	0	0	5	10	.500	0	0	4	1	.400	0	0	0-0	1	5	1	.857
21 Tawa, Tim	.385	6-6	26	9	10	3	0	1	6	16	.615	3	1	3	0	.467	0	0	2-2	15	6	1	.955
24 Brueser, Nick	.381	6-6	21	3	8	0	0	1	3	11	.524	2	3	4	0	.500	0	0	0-0	43	4	1	.979
7 Jones, Brock	.364	6-6	22	6	8	0	0	4	11	20	.909	8	0	6	1	.533	0	0	2-2	17	0	0	1.000
12 Troy, Tommy	.333	6-3	15	5	5	0	0	1	3	8	.533	1	2	3	0	.444	0	0	0-0	7	8	0	1.000
10 Crampton, Adam	.292	6-6	24	3	7	2	0	1	6	12	.500	1	0	6	1	.308	1	0	1-1	5	22	3	.900
44 Robinson, Christian	.238	6-6	21	5	5	3	0	0	2	8	.381	7	0	5	1	.429	0	0	0-0	13	0	0	1.000
19 Gargus, Henry	.200	5-4	15	3	3	0	0	1	2	6	.400	4	0	6	0	.368	0	0	0-1	3	0	0	1.000
25 Huff, Kody	.167	6-6	24	3	4	0	0	0	4	4	.167	3	1	9	1	.267	2	0	0-0	50	4	0	1.000
33 Barrera, Brett	.500	1-0	2	1	1	0	0	0	0	1	.500	0	0	0	0	.500	0	0	0-0	4	0	0	1.000
29 Hinkelman, Cole	.000	1-0	1	0	0	0	0	0	0	0	.000	0	0	0	0	.000	0	0	0-0	0	0	0	.000
11 Rios, Alberto	.000	1-0	1	0	0	0	0	0	0	0	.000	0	0	0	0	.000	0	0	0-0	0	0	0	.000
15 Burton, Grant	.000	2-0	1	0	0	0	0	0	0	0	.000	0	0	1	0	.000	0	0	0-0	1	0	0	1.000
5 Kretzschmar, Austin	.000	2-0	0	0	0	0	0	0	0	0	.000	0	0	0	0	.000	0	1	0-0	0	0	0	.000
Totals	.317	6	218	46	69	14	0	9	43	110	.505	32	7	53	5	.415	3	1	5-6	163	58	7	.969
Opponents	.244	6	205	29	50	14	1	4	24	78	.380	24	3	52	3	.329	2	2	3-6	159	51	5	.977

LOB - Team (56), Opp (44). DPs turned - Team (4), Opp (5). IBB - Team (0), Opp (1). Picked off - Tawa, T 2, Jones, B 1.

(Pac-12 games only Sorted by Earned run avg)

Player	era	w-l	арр	gs	cg	sho	sv	ip	h	r	er	bb	so	2b	3b	hr	b/avg	wp	hp	bk	sfa	sha
30 Grech, Zach	1.08	1-1	4	0	0	0/0	2	8.1	5	1	1	2	3	1	0	0	.179	0	1	0	0	1
20 Beck, Brendan	2.81	2-0	2	2	0	0/0	0	16.0	10	5	5	2	18	3	0	2	.175	2	0	0	0	1
26 Mathews, Quinn	4.76	0-0	2	2	0	0/0	0	11.1	10	8	6	7	14	2	1	1	.222	1	0	0	0	0
43 Pancer, Brandt	5.62	1-1	4	0	0	0/0	0	8.0	9	5	5	3	5	4	0	0	.290	2	0	1	1	0
37 O'Rourke, Tommy	0.00	0-0	3	0	0	0/0	0	2.2	1	0	0	1	4	0	0	0	.111	1	0	0	0	0
39 Palisch, Jacob	0.00	0-0	1	0	0	0/0	0	1.0	1	0	0	0	2	0	0	0	.250	0	0	0	0	0
23 Dixon, Joey	0.00	0-0	1	0	0	0/0	0	1.0	1	1	0	1	0	1	0	0	.250	0	0	0	0	0
28 Williams, Alex	0.00	0-0	1	0	0	0/0	0	0.2	0	0	0	3	1	0	0	0	.000	0	0	0	0	0
49 Dowd, Drew	3.86	0-0	2	2	0	0/0	0	4.2	6	2	2	3	5	2	0	0	.333	0	2	0	0	0
42 Weiermiller, Austin	67.50	0-0	2	0	0	0/0	0	0.2	6	6	5	1	0	1	0	1	.857	0	0	0	1	0
34 Bruno, Ryan	99.00	0-0	1	0	0	0/0	0	0.0	1	1	1	1	0	0	0	0	1.000	0	0	0	0	0
Totals	4.14	4-2	6	6	0	0/0	2	54.1	50	29	25	24	52	14	1	4	.244	6	3	1	2	2
Opponents	7.30	2-4	6	6	0	0/0	0	53.0	69	46	43	32	53	14	0	9	.317	8	7	0	3	1

PB - Team (2), Huff,K 2, Opp (3). Pickoffs - Team (1), Dowd,D 1, Opp (3). SBA/ATT - Huff,K (3-5), Mathews,Q (1-2), Williams,A (0-1), Weiermiller (1-1), Beck,B (1-1), Dowd,D (0-1).



Individual Season/Career Summary for Stanford (as of Apr 05, 2021) (All games Sorted by Batting avg) 2021 Stanford Baseball



Record: 16-5 Home: 11-2 Away: 5-3 Pac-12: 4-2

SO Sh-Att									26 1-1	14 3-3									0-0							8 15		<u> </u>											1 3		
Hbo							,		4		¢	5	2	4	-	0	0	0	0					Щ.	41	2	24	76											4		
BB									12 14		L (0 0							0				:	H R							50								2 4		
HR RBI		20 10		10	- -	2		.	<u>ر</u>	m	¢	7	0	0	0	0	0	0	0				ļ					215.1 200		~	-				0.7				2.1		
CAREER 2B 3B	4		16 0				0 9		4	2 0		0							0				CAREEK	Sv		0					-								-		
с. т									23	13	¢	מ	20	4	7	0	-	0	0			C	-	Sho	-	0	0	0	~			- c			50	-	0	0	00	5	
2	21	107	37	25	2	45	14	თ	15	14	c	ò	4	Ŋ	9	0	ო	2	0					CG CG		1	10 0		1 1	- c							00				
SAB									27 105							-1 4								App	ŝ	-	10	44											4 ć		
va G-GS		15			15 17-15				219 30-27										.000 1-0					_	11 9-3	2.59 3-1		18 17-7											5.43 0-1		
	+		ŀ		-		-		-		-						-		-		52	run avg)		SO EF	-				_	_		-	-	_	-		-		3 15. 1	107	
SO Sh-Aff		11					16 3-3		20 1-1							2					187 12-22	games Sorted by Earned run avg)				∞			ç		ס ער	~	t +	- 0	ד ת	4 0	0 0	ו כי	~ L		
Hbo	2								က	2	c	Э	<u> </u>	ന	-					26	21	Sorted by				2							~	-	0 -	41	~ -		4 ¢		
RBI BB							12 5		12 11	7 5	, ,	3	-	0	0	0		0			97 90	games (H R						C	- ~		22 16			4 0	00		2 4		
¥				റ		2		<u></u>		m	¢	7	0	0	0	0	0	0	0	31 1		(AII	ļ			24.1			, r	- T						- 4 - 0	6.2 9	3.2	2.1		
SEASON 2B 3B		0	4	ა 1	4		0 9		4	2 0	•					0			0	40 1	42 5		SEASON	Sv		0			~						50	-	0	0	00	ſ	
т	28	27	24	25	17	21	21	10	19	13	¢	۰ م	.	.	0	0	0	0	0	213	170		i	Sho	Э	0	0	0	c						50	-	00	0	00	- -	
2		5					1			14									0	153	110			es cg	0	1	9		- -							_		0,0	- 0		
S AB	1								20 80		00	-8		7-5 17	6-4 16	3-1 4	10-0	6-0 2		21 731				App	13	-	9	9	ç	→ 1	- œ	6	<u></u> 2 ע	ט כ	- م	4 -	4	4 .	4 -	5 t	
Ava G-GS					15 17-15				.238 20-20	32 19-13		4									.243 21-21					2.59 3-1		63 4-0					7 36 0 1		0-0				15.43 0-1	ľ	
•	4		ι Ω	Ċ.	¢.	¢.	¢.	Ņ	C1 1	ι. Ί		Ņ		0.	0.	0.	0.	0.	0.	Ż		-				~i	r. M	с.	-		o m	i u			- 0	xi q	ວ່າດ	הי	15.43	<u>.</u>	
	/incent		ick	×	ЭW	Christian	Adam	enry		h	:	ett	ır, Austin	L	Cole	arter	ant	0	þ					_	L.	andt	Quinn	dan	~~	AD AD	Tommu		, Ausuri	•	۲. ۲.		nathan	athan	u,		
er	16 Martinez, Vincent	21 Tawa. Tim	24 Brueser, Nick	7 Jones, Brock	Bowser, Drew	Robinson, Christian	Crampton, Adam	19 Gargus, Henry	25 Huff, Kody	Troy, Tommy		33 Barrera, brett	Kretzschmar, Austin	Cobb, Owen	29 Hinkelman, Cole	31 Graham, Carter	15 Burton, Grant	14 Park, Eddie	11 Rios, Alberto	S	Opponents			er	30 Grech, Zach	43 Pancer, Brandt	26 Mathews, Quinn	20 Beck, Brendan	08 \\//illiame_Alov	Daliech Jacob	O'Rourke Tommv	Iniormillo,	Noted Training , Austin	ivon, Dig	UIXON, JOEY	IVIOORE, JUSTIN	36 Worley, Jonathan	38 Fleischli, Nathan	34 Bruno, Ryan	4.0 IVIEIEI , IVIAX Totolo	
Plaver	<u>16 M</u>	21 T	24 Bi	7 Jo	2 Bo	44 R	10 CI	19 G	25 H	12 Tr		33 B		- 0 0	29 H	31 G	15 Bl	14 P	11 R	Totals	Oppc		i	Player	305	43 P	26 M	20 B(W 80		0				207 707	13 13	36 4	38 FI	34 B		Î



2021 Stanford Baseball Game Results for Stanford (as of Apr 03, 2021) (All games)



Date	Opponent		Score	Inns	Overall	Pac-12	Pitcher of record	Attend	Time
Feb 25, 2021	SANTA CLARA	W	10-7	9	1-0-0	0-0-0	Beck,B (W 1-0)	0	2:37
Feb 26, 2021	at Santa Clara	W	8-0	9	2-0-0	0-0-0	Mathews,Q (W 1-0)	0	2:50
Feb 27, 2021	SANTA CLARA	W	10-6	9	3-0-0	0-0-0	Grech,Z (W 1-0)	0	3:14
Feb 28, 2021	at Santa Clara	L	0-13	9	3-1-0	0-0-0	Bruno,R (L 0-1)	0	3:05
Mar 04, 2021	SAN FRANCISCO	W	7-6	(10)	4-1-0	0-0-0	Grech,Z (W 2-0)	0	3:09
Mar 05, 2021	SAN FRANCISCO	W	3-2	9	5-1-0	0-0-0	Weiermiller (W 1-0)	0	2:31
Mar 06, 2021	at San Francisco	W	10-6	9	6-1-0	0-0-0	Pancer,B (W 1-0)	0	3:14
Mar 07, 2021	at San Francisco	W	15-13	9	7-1-0	0-0-0	Worley,J (W 1-0)	0	4:26
Mar 12, 2021	UC IRVINE	W	4-1	9	8-1-0	0-0-0	Beck,B (W 2-0)	0	2:47
Mar 13, 2021	UC IRVINE-1	W	6-1	9	9-1-0	0-0-0	Mathews,Q (W 2-0)	-	2:20
Mar 13, 2021	UC IRVINE-2	L	1-5	9	9-2-0	0-0-0	Dowd,D (L 0-1)	-	2:36
Mar 14, 2021	UC IRVINE	W	8-6	9	10-2-0	0-0-0	Pancer,B (W 2-0)	0	2:48
* Mar 19, 2021	UTAH	W	4-2	9	11-2-0	1-0-0	Beck,B (W 3-0)	0	2:20
* Mar 20, 2021	UTAH	L	4-8	9	11-3-0	1-1-0	Pancer,B (L 2-1)	0	2:46
* Mar 21, 2021	UTAH	W	4-1	9	12-3-0	2-1-0	Pancer,B (W 3-1)	0	2:39
Mar 27, 2021	FRESNO STATE	W	12-4	9	13-3-0	2-1-0	Mathews,Q (W 3-0)	0	2:50
Mar 28, 2021	FRESNO STATE	W	11-8	9	14-3-0	2-1-0	Grech,Z (W 3-0)	0	3:09
Mar 29, 2021	at Sacramento State	L	2-3	9	14-4-0	2-1-0	Grech,Z (L 3-1)	15	2:55
* Apr 01, 2021	at Washington State	W	18-3	9	15-4-0	3-1-0	Beck,B (W 4-0)	100	3:12
* Apr 02, 2021	at Washington State	W	7-5	9	16-4-0	4-1-0	Grech,Z (W 4-1)	0	3:00
* Apr 03, 2021	at Washington State	L	9-10	(10)	16-5-0	4-2-0	Grech,Z (L 4-2)	0	4:46

* = Conference game

() extra inning game



Player Tawa, Tim 2b/cf

Gargus, Henry If Bowser, Drew 3b

Jones, Brock cf/lf

Huff, Kody c Martinez, Vincent dh



0

4

0

13



Stanford 7 (16-4.4-1 Pac-12)

2021 Stanford Baseball #24 Stanford at Washington State Apr 02, 2021 at Pullman, Wash. (Bailey-Brayton Field)

Washington State 5 (12-10,1-7 Pac-12)



Stanford 9 (16-5.4-2 Pac-12)

Player Van De Brake, Justin cf Manzardo, Kyle 1b ab r h rbi bb so po a lob ab r h rbi bb so po a lob
 6
 2
 2
 4
 0
 1
 2
 3
 3

 4
 0
 0
 0
 2
 3
 1
 0
 2

 1
 0
 1
 0
 0
 0
 0
 0
 0
 0

 4
 1
 1
 0
 2
 0
 1
 0

 4
 1
 3
 2
 1
 0
 8
 0

 0
 1
 0
 0
 0
 0
 0
 0
 Hill, Brady pr McKeon, Jacob If

 3
 1
 0
 0
 4
 1
 2
 0
 2

 5
 1
 1
 0
 2
 2
 7
 1
 2

 6
 2
 1
 1
 1
 2
 0
 0
 3

 5
 1
 2
 1
 1
 3
 2
 0

 5
 2
 1
 0
 1
 1
 3
 0

 4
 1
 1
 0
 2
 0
 0
 1

 Montez, Collin r Smith, Jack 3b

Washington State 10 (13-10,2-7 Pac-12)

Brueser, Nick 1b		3	0	1	0	2	0	8	1	2		Peters	on, Tri	stan dh	3	2	2	2	2	0	0	0
Robinson, Christian rf		4	1	1	0	2	2	4	0	2		Kolder	, Kodi	e ss	5	0	2	3	0	1	2	4
Crampton, Adam ss		4	1	2	1	1	1	2	6	2		Clifford	l, Pres	ton 2b	1	0	0	0	0	0	0	1
Troy, Tommy 3b/2b		4	1	1	1	1	2	1	2	2		Gould	smith	, Gunner ph/2b	4	1	1	0	0	0	0	1
Dowd, Drew p		0	0	0	0	0	0	0	0	0		Albreck	ht, Lou	uie c	2	0	0	0	1	1	8	0
Pancer, Brandt p		0	0	0	0	0	0	0	0	0		Meyer	, Jake	c	2	0	0	0	0	1	6	0
Weiermiller, Austin p		0	0	0	0	0	0	0	0	0		Farlan	d, Elia	s p	0	0	0	0	0	0	0	0
Williams, Alex p		0	0	0	0	0	0	0	0	0		Kaelb	er, Ca	den p	0	0	0	0	0	0	0	0
Dixon, Joey p		0	0	0	0	0	0	0	0	0		News	trom,	Michael p	0	0	0	0	0	0	0	0
Palisch, Jacob p		0	0	0	0	0	0	0	0	0		Bariso	on, Co	nnor p	0	0	0	0	0	0	0	0
Grech, Zach p		0	0	0	0	0	0	1	1	0		Kmet	ko, Ko	lby p	0	0	0	0	0	0	0	0
Totals		40	9	10	7	15	14	28	14	20		Leona	ird, Ov	ven p	0	0	0	0	0	0	0	0
												Hoeft	Тp		0	0	0	0	0	0	0	0
												Sierra	, Will J	2	0	0	0	0	0	0	0	0
												Totals			39	10	13	8	10	7	30	7
Score by Innings	1	2	3		4	5	6	7	8	9	10	R	н	E								
Stanford	0	2	2		2	2	0	0	1	0	0	9	10	2								
Washington State	0	0	2		1	5	1	0	0	0	1	10	13	2								
Note: 1 out, 3 runners LOB who	en tl	he ga	ame	ende	ed.																	
E - Crampton,A(5); Weiermiller Robinson,C(4); Crampton,A(6); - Tawa,T(4). HBP - Tawa,T; Bru	; Ma	nzar	do,	K 2(1	0); N	lcKe	on, J(4); M	onte	z, C(6	; Pet	erson, 1	r(10); I	Kolden, K(1). HR								
Stanford	in	h		ar	bb	*0	ah	ы	-			Washin	eton S	tata	in	h		ar	hh a		6 F	

Stanford	ıp	n	r	er	bb	so	ab	bf	np	Washington State	ıp	n	r	er	DD	so	ab	bf	np
Dowd, Drew	2.0	2	2	2	2	4	8	11	50	Farland, Elias	2.0	3	3	3	3	3	9	12	48
Pancer, Brandt	2.1	4	3	3	1	0	10	11	33	Kaelber, Caden	1.0	1	2	1	1	1	4	7	23
Weiermiller, Austin	0.0	3	3	2	1	0	3	4	23	Newstrom, Michael	0.2	0	1	0	1	1	2	3	15
Williams, Alex	0.2	0	0	0	3	1	1	4	21	Barison, Connor	0.2	2	2	2	4	2	4	8	35
Dixon, Joey	1.0	1	1	0	1	0	4	5	18	Kmetko, Kolby	2.0	0	0	0	3	1	5	9	30
Palisch, Jacob	1.0	1	0	0	0	2	4	4	14	Leonard, Owen	0.2	1	1	1	2	1	4	6	26
Grech, Zach	2.1	2	1	1	2	0	9	12	34	Hoeft, T	2.1	3	0	0	1	3	10	12	51
										Sierra, Will	0.2	0	0	0	0	2	2	2	11

Win - Sierra, W (2-1), Loss - Grech, Z (4-2), Save - None, Win - Sterra, W (2-1). Loss - Greeh, Z (4-2). Save - None. WP - Parcer, 28 (2); Roller, C (2); Brainon, C 2(4); Knetko, K(4); Leonard, O(4). HBP - by Dowd, D (Manzardo, K); by Kaelber, C (Brusser, M); by Knetko, K (Troy, T); by Hoeft, T (Tawa, T); by Grech, Z (Peterson, T). BK - Pancer, B(1). PB - Huff, K(5); Alberet, L 2(4). Inherited numers/scored: Bancer, B 11; Viseimmiller 127; Williama, SA; Li Kaelber, C 11; Hierustrom, M 10; Barison, C 22; Knetko, K 20; Leonard, O 10; Hoeft, T 20; Siera, W 30, Pitches/Infikes: Dowd, B 30; GP anneer, B 33; 21; Wierumiller 23/13; Williama A2(19; Diona). BJIO Palich, Li 14/10; Grech, Z 34/23; Farland, E 48(28; Kaelber; C 23/13; Newstrom, M 15/7; Barison, C 35/14; Knetko, K 30/14; Leonard, O 26/14; Hoeft, T - Chon-ernest 31; 21; Wierumiller, C 23/13; Newstrom, M 15/7; Barison, C 35/14; Knetko, K 30/14; Leonard, O 26/14; Hoeft, T - Chon-ernest 31; 21; Wierumiller, C 23/13; Newstrom, M 15/7; Barison, C 35/14; Knetko, K 30/14; Leonard, O 26/14; Hoeft, T 51/28: Sierra, W 11/6.

Umpires - HP: Ryan Bleiberg 18: Eric Petersen 28: Will Van Raaphorst 38: Jason Rogers Start: 12:05 pm Time: 4-46 Attendance: Weather: Sunny, 60 degrees, no wind Farland, E faced Labter in the 3rd. Dowd,D faced 2 batters in the 3rd.

			A	pr (01 ,			Sta	nf	ord	at	Wasł	niı	seball ngton State Bailey-Brayt	on Fie	ld)			
Stanford 18 (15-4,3-1	Pac-	-12)										Wasl	hir	ngton State 3 (1	2-9,1-6	Pa	c-12	2)	
Player		ab	r	h	rbi	bł	o so	ро	a	lot		Player			ab	r	h	rbi	bb
Tawa, Tim 2b/cf		4	3	2	1	2	1	2	2	C		Van D	e B	rake, Justin cf	4	1	1	0	0
Burton, Grant ph/cf		1	0	0	0	0) 1	1	0	2		Monte	2z, (Collin rf	3	1	1	2	1
Gargus, Henry If		4	2	2	2	1	2	2	0	0		McKee	on,	Jacob lf	4	1	2	0	0
Troy, Tommy 2b/3b		1	1	1	0	0	0 (0	0	0		Manza	ard	o, Kyle 1b	4	0	0	0	0
Jones, Brock cf/lf		5	1	4	6	1	1	3	0	0		Peters	son	, Tristan dh	4	0	0	1	0
Huff, Kody c		5	1	2	1	0) 2	8	1	1		Kolde	n, ł	Kodie ss	3	0	1	0	0
Martinez, Vincent dh		5	3	3	0	0) 2	0	0	0		Stan	cat	o, Kyler ph	1	0	0	0	0
Rios, Alberto ph/dh		1	0	0	0	C	0 (0	0	C		Smith	, Já	ack 3b	3	0	1	0	0
Brueser, Nick 1b		3	2	1	1	0) 1	6	1	2		Swar	ts,	Nate ph	1	0	0	0	0
Barrera, Brett ph/1b		2	1	1	0	0	0 (4	0	2		Meyer	, Ja	ake c	3	0	0	0	0
Robinson, Christian rf		3	2	2	1	3	6 0	0	0	0		Albre	ch	t, Louie c	1	0	0	0	0
Crampton, Adam ss		6	1	3	4	C) 1	0	5	C		Gould	lsm	ith, Gunner 2b	3	0	1	0	0
Bowser, Drew 3b		5	1	1	2	C) 1	0	2	3		White	, Br	randon p	0	0	0	0	0
Hinkelman, Cole ph		1	0	0	0	C	0 (0	0	C		Sierra	a,V	Vill p	0	0	0	0	0
Kretzschmar, Austin 2b		0	0	0	0	0	0 (0	0	0		Barn	um	ı, Brody p	0	0	0	0	0
Beck, Brendan p		0	0	0	0	0	0 (1	0	0		Hoef	t, T	р	0	0	0	0	0
O'Rourke, Tommy p		0	0	0	0	() ()	0	0	0		Totals	à		34	3	7	3	1
Totals		46	18	22	18	7	12	27	11	10									
Score by Innings	1	2	3		4	5	6	7	8	9	R	н		E					
Stanford	0	2	1		1	3	0	6	4	1	18	22		0					
Washington State	0	0	2		0	0	1	0	0	0	3	7		0					

LOB - STAN 10; WSU 5. 2B - Tawa, T(6); Martinez, V3(3); Crampton, A(5); Bowser, D(4); Van De Brake(4); McKeon, J(2); Smith, J(5). HR - Gargus, H(1); Jones, B(8); Crampton, A(1); Montez, C(5). HBP - Huff, K; Brueser, N. SB -Jones,B(6); Crampton,A(3). CS - Gargus,H(1).

Stanford	ip	h	r	er	bb	so	ab	bf	np	Washington State	ip	h	r	er	bb	so	ab	bf	np
Beck, Brendan	8.0	7	3	3	1	7	31	32	98	White, Brandon 5	5.0	12	7	7	2	6	24	27	112
O'Rourke, Tommy	1.0	0	0	0	0	2	3	3	10	Sierra, Will 1	.1	1	3	3	2	3	5	8	35
										Barnum, Brody 0).2	4	3	3	1	1	6	7	30
										Hoeft, T 2	2.0	5	5	5	2	2	11	13	47

Win - Beck, B (4-0). Loss - White, B (3-2). Save - None. WP - Beck, B(4). HBP - by White, B (Huff, K); by Sierra, W (Brueser, N). Inherited runners/scored: Barnum, B 3/3. Pitches/strikes: Beck, B 98/74; O'Rourke, T 10/7; White, B 112/73; Sierra, W 35/19; Barnum, B 30/19; Hoeft, T 47/27.

Umpires - HP: Will Van Raaphorst 1B: Jason Rogers 2B: Ryan Bleiberg 3B: Eric Petersen

Start: 4:05 pm Time: 3:12 Attendance: 100

Weather: Clear, 55 degrees, wind to RF

		-,													,-				,					
Player		ab	r	h	rbi	bb	50	ро	a	lob		Player			a	b	r	h	rbi	bb	so	ро	а	lo
Tawa, Tim 2b/cf		5	1	3	1	0	1	2	1	0		Van De	Brake, Jus	tin cf/lf		4	0	0	1	0	0	2	0	
Gargus, Henry lf		4	1	1	0	0	1	0	0	1		Manza	rdo, Kyle dl	h		5	1	1	1	0	2	0	0	
Troy, Tommy 2b		1	1	1	2	0	0	1	2	0		McKeo	n, Jacob lf			2	2	1	0	2	1	0	0	
Jones, Brock cf/lf		5	1	1	2	0	3	4	0	0		Swart	s, Nate cf			1	0	0	0	0	0	0	0	
Huff, Kody c		4	1	0	0	1	3	6	0	1		Monte	z, Collin rf			5	0	1	0	0	1	0	0	
Martinez, Vincent dh		3	1	2	0	1	0	0	0	0		Smith,	Jack 3b			3	1	0	0	0	0	1	3	
Burton, Grant pr/dh		0	0	0	0	0	0	0	0	0		Peters	on, Tristan	1b		3	1	2	1	1	0	10	0	
Brueser, Nick 1b		3	0	0	0	0	1	11	0	1		Meyer,	Jake c			4	0	1	0	0	1	13	0	
Robinson, Christian rf		3	0	0	1	1	2	1	0	1		Kolder	, Kodie ss			4	0	1	0	0	0	1	2	
Crampton, Adam ss		4	1	2	1	0	1	0	3	0		Clifford	d, Preston 2	2b		1	0	0	0	1	1	0	0	
Bowser, Drew 3b		3	0	0	0	0	1	0	1	2		Jones	II, Keith pl	1		0	0	0	0	1	0	0	0	
Kretzschmar, Austin ph/3b		0	0	0	0	0	0	0	0	0		Gould	lsmith, Gun	iner pr/2b		1	0	0	0	0	1	0	2	
Mathews, Quinn p		0	0	0	0	0	0	1	2	0		Mills, Z	ane p			0	0	0	0	0	0	0	1	
Pancer, Brandt p		0	0	0	0	0	0	0	0	0		6 p				0	0	0	0	0	0	0	0	
O'Rourke, Tommy p		0	0	0	0	0	0	0	0	0		Hawk	ins, Dakota	р		0	0	0	0	0	0	0	2	
Bruno, Ryan p		0	0	0	0	0	0	0	0	0		Totals			3	3	5	7	3	5	7	27	10	
Grech, Zach p		0	0	0	0	0	0	1	1	0														
Totals		35	7	10	7	3	13	27	10	6														
Score by Innings	1	2	3		4	5	6	7	8	9	R	н	E											
Stanford	0	0	0		2	2	0	0	0	3	7	10	4											
Washington State	3	0	0		0	0	1	1	0	0	5	7	0											

E - Tawa,T(1); Brueser,N(1); Crampton,A(4); Bowser,D(3). DP - STAN 1; WSU 1. LOB - STAN 6; WSU 8. 2B -Martinez,V(4); McKeon, J(3); Meyer, J(4), HR - Troy,T(3); Jones,B(9); Manzardo, K(7). HBP - Brueser,N. SH-Kretzschmar(2); Smith, J(8). SF - Van De Brake(1).

Stanford	ip	h	r	er	bb	SO	ab	bf	n
Mathews, Quinn	5.0	4	4	2	3	5	21	24	8
Pancer, Brandt	0.2	1	0	0	1	0	2	4	1
O'Rourke, Tommy	0.1	0	0	0	0	1	1	1	1
Bruno, Ryan	0.0	1	1	1	1	0	1	2	1
Grech, Zach	3.0	1	0	0	0	1	8	9	2

Win - Grech.Z (4-1). Loss - Hawkins, D (1-4). Save - None.

WP - Mathews (21); 6; Hawkins, D(2), HBP - by Mills, Z (Breser, N). Inherited runners/scored: Pancer, B 1/1; O'Rourke, T 2/0; Grech, Z 2/1. Pitches/strikes: Mathews, Q 85/53; Pancer, B 14/6; O'Rourke, T 5/3; Bruno, R 15/8; Grech, Z 21/18: Mills, Z 116/73: 6 22/11: Hawkins, D 30/19.

Umpires - HP: Jason Rogers 1B: Ryan Bleiberg 2B: Eric Petersen 3B: Will Van Raaphorst Start: 5:05 pm Time: 3:00 Attendance: Weather: Clear, 60 degrees, wind to RF Mathews,Q faced 1 batter in the 6th. Bruno, R faced 2 batters in the 7th.



10 2 0 1 1 0 0 2 0

0 0 0 2 0 0 0 0 0 0 0 Stanford 2 (14-4)

2021 Stanford Baseball Stanford at Sacramento State Mar 29, 2021 at Sacramento, Calif. (John Smith Field)

Sacramento State 3 (18-6)

Player	ab	r	h	rbi	bb	50	ро	а	lob	Player	ab	r	h	rbi	bb	so	ро	а	lob
Tawa, Tim rf	3	0	0	0	1	1	5	0	1	Bojorquez, Jorge 2b	4	0	2	0	0	0	2	2	0
Troy, Tommy lf/2b	3	0	0	0	1	2	1	0	3	Doyle, Trevor cf	4	1	2	0	0	0	4	0	0
Jones, Brock cf/lf	3	0	1	0	1	1	4	0	0	Smith, Matt If	5	0	3	3	0	1	0	0	0
Hinkelman, Cole dh	4	0	0	0	0	2	0	0	1	Walstad, Ryan 1b	3	0	0	0	0	0	6	1	4
Martinez, Vincent c	4	1	1	0	0	1	6	2	1	Vincelli-Simard, M dh	3	0	1	0	1	2	0	0	2
Brueser, Nick 1b	4	0	1	0	0	2	3	0	0	Moretto, Steven 3b	4	0	0	0	0	3	1	2	0
Bowser, Drew 3b	4	1	1	1	0	1	0	2	0	McPhillips, Dylan c	3	0	1	0	1	0	11	1	0
Crampton, Adam ss	4	0	2	0	0	0	2	1	0	Zeidman, Aaron rf	4	0	0	0	0	1	1	0	3
Kretzschmar, Austin 2b	3	0	1	1	0	0	2	1	0	Torres, Keith ss	2	2	0	0	1	0	1	2	0
Burton, Grant cf	1	0	0	0	0	1	2	0	1	Tremain, Cole p	0	0	0	0	0	0	0	0	0
Williams, Alex p	0	0	0	0	0	0	0	0	0	Tinsley, Rylan p	0	0	0	0	0	0	0	0	0
Dixon, Joey p	0	0	0	0	0	0	0	0	0	Haynes, Kevin p	0	0	0	0	0	0	0	0	0
Pancer, Brandt p	0	0	0	0	0	0	0	0	0	Rodriguez, Brady p	0	0	0	0	0	0	1	1	0
Weiermiller, Austin p	0	0	0	0	0	0	0	0	0	Zalasky, Jack p	0	0	0	0	0	0	0	0	0
Grech, Zach p	0	0	0	0	0	0	0	0	0	Totals	32	3	9	3	3	7	27	9	11
Totals	33	2	7	2	3	11	25	6	7										

Score by Innings	1	2	3	4	5	6	7	8	9	R	н	Е
Stanford	0	2	0	0	0	0	0	0	0	2	7	0
Sacramento State	0	0	0	0	0	0	2	0	1	3	9	1

Note: 1 out, 2 runners LOB when the game ended.

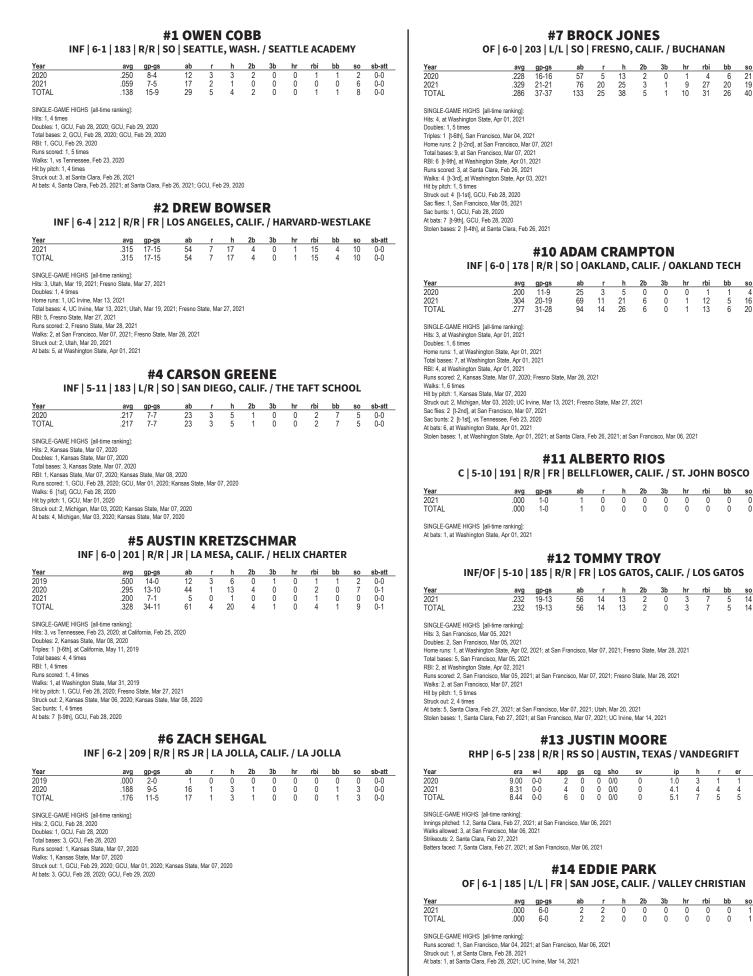
E - Moretto, S(6). DP - STAN 1; Sac State 1. LOB - STAN 7; Sac State 11. 2B - Smith, M(5). HBP - Bojorquez, J; Doyle, T; Walstad, R; Torres, K. SB - Jones,B(5). CS - Doyle, T(4).

anford	ip	h	r	er	bb	50	ab	bf	np
illiams, Alex	1.0	0	0	0	0	1	2	3	14
, Joey	1.0	1	0	0	1	2	4	5	24
r, Brandt	4.1	5	1	1	2	2	17	19	71
ermiller, Austin	0.1	2	1	1	0	0	3	4	17
ech, Zach	1.2	1	1	1	0	2	6	8	23

Win - Zalasky, J (3-0). Loss - Grech, Z (3-1). Save - None. WP - Dixon, J(2); Tremain, C(3). HBP - by Williams, A (Doyle, T); by Weiermiller (Walstad, R); by Grech, Z (Torres, K); by Grech, Z (Bojorquez, J). PB - McPhillips(3). Inherited runners/scored: Weiermiller 1/1; Grech, Z 2/0; Haynes K 2/0. Pitches/strikes: Williams,A 14/8; Dixon,J 24/14; Pancer,B 71/46; Weiermiller 17/9; Grech,Z 23/15; Tremain, C 38/22; Tinsley, R 32/19; Haynes, K 9/5; Rodriguez, B 20/15; Zalasky, J 44/32.

Umpires - HP: Gary DiFabio 1B: Garrett Wells 3B: Bill Shortridge Start: 3:00 pm Time: 2:55 Attendance: 15 Weather: 73, wind 15 mph





3-5

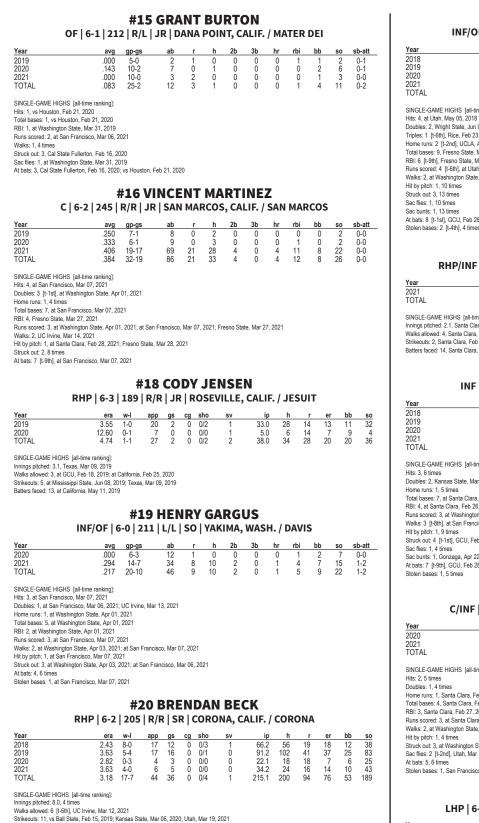
6-9

0-0 3-3

0-0

3-3 3-3

0-0



Batters faced: 32, at Washington State, Apr 01, 2021

#21 TIM TAWA INF/OF | 6-0 | 196 | R/R | SR | WEST LINN, ORE. / WEST LINN

'ear	avq	gp-gs	ab	r	h	2b	3b	hr	rbi	bb	so	sb-att
018	.296	58-58	223	44	66	18	3	7	41	15	57	7-12
019	.253	58-58	217	35	55	10	ŏ	8	37	.9	51	6-6
020	.213	16-13	61	7	13	2	Ō	1	6	2	19	3-4
021	.355	20-20	76	21	27	6	Ó	4	20	10	11	8-9
OTAL	.279	152-149	577	107	161	36	3	20	104	36	138	24-31

Hits: 4, at Utah, May 05, 2018

Doubles: 2. Wright State, Jun 01, 2018; San Francisco, Mar 05, 2021; Utah, Mar 20, 2021

Triples: 1 [t-6th], Rice, Feb 23, 2018; at Cal State Fullerton, Jun 02, 2018; Washington State, May 18, 2018

Home runs: 2 [t-2nd], UCLA, Apr 07, 2019; Fresno State, Mar 28, 2021

Total bases: 9, Fresno State, Mar 28, 2021 RBI: 6 [t-9th], Fresno State, Mar 28, 2021

Runs scored: 4 [t-6th], at Utah, May 05, 2018

Walks: 2, at Washington State, Apr 01, 2021; Arizona State, Apr 13, 2018; UC Irvine, Mar 14, 2021 Hit by pitch: 1, 10 times

Struck out: 3, 13 times

Sac flies: 1, 10 times Sac bunts: 1, 13 times

At bats: 8 [t-1st], GCU, Feb 28, 2020

#23 JOEY DIXON RHP/INF | 6-1 | 167 | R/R | FR | SOUTH JORDAN, UTAH / BINGHAM

'ear	era	w-l	app	gs	cg	sho	sv	ip	h	r	er	bb	SO
2021	7.71	0-0	6	2	0	0/0	0	7.0	7	7	6	9	5
OTAL	7.71	0-0	6	2	0	0/0	0	7.0	7	7	6	9	5

SINGLE-GAME HIGHS [all-time ranking]: Innings pitched: 2.1, Santa Clara, Feb 27, 2021

Walks allowed: 4. Santa Clara, Feb 27, 2021

Strikeouts: 2 Santa Clara Eeb 27 2021: at Sacramento State Mar 29 2021

Batters faced: 14, Santa Clara, Feb 27, 2021

#24 NICK BRUESER

INF | 6-3 | 212 | R/L | SR | CHANDLER, ARIZ. / HAMILTON

V			- 1-		Ŀ.	01-	21-	h.c.	ada 1	h h		-144
Year	avg	gp-gs	ab	r	n	2b	3b	hr	rbi	bb	SO	sb-att
2018	.205	31-9	44	9	9	2	0	0	2	3	14	1-1
2019	.224	37-27	85	11	19	6	0	2	16	18	25	2-3
2020	.235	13-12	51	5	12	4	0	0	7	1	17	2-2
2021	.333	21-19	72	12	24	4	0	3	14	6	17	0-0
TOTAL	.254	102-67	252	37	64	16	0	5	39	28	73	5-6

SINGLE-GAME HIGHS [all-time ranking]:

Doubles: 2, Kansas State, Mar 07, 2020; Fresno State, Mar 27, 2021

Home runs: 1, 5 times Total bases: 7, at Santa Clara, Feb 26, 2021

RBI: 4, at Santa Clara, Feb 26, 2021

Runs scored: 3, at Washington State, Mar 31, 2019 Walks: 3 [t-8th], at San Francisco, Apr 09, 2019

Struck out: 4 [t-1st], GCU, Feb 28, 2020

Sac bunts: 1, Gonzaga, Apr 22, 2019 At bats: 7 [t-9th], GCU, Feb 28, 2020

#25 KODY HUFF

C/INF | 5-10 | 191 | R/R | SO | SCOTTSDALE, ARIZ. / HORIZON

0-0 1-1

0 12 12 3 6 20

160 10-7 25 80 0 0 13 15 19 238 20-20 219 30-27 105 SINGLE-GAME HIGHS [all-time ranking] Doubles: 1.4 times Home runs: 1, Santa Clara, Feb 27, 2021 Total bases: 4, Santa Clara, Feb 27, 2021 RBI: 3, Santa Clara, Feb 27, 2021 Runs scored: 3, at Santa Clara, Feb 26, 2021 Walks: 2, at Washington State, Apr 03, 2021 Hit by pitch: 1, 4 times Struck out: 3. at Washington State, Apr 02, 2021 Sac flies: 2 [t-2nd], Utah, Mar 20, 2021 At bats: 5, 6 times Stolen bases: 1. San Francisco, Mar 05, 2021

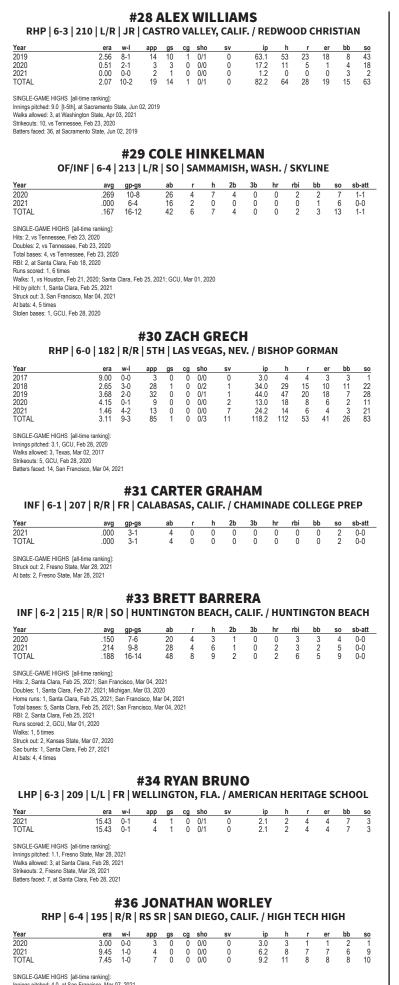
#26 QUINN MATHEWS

LHP | 6-4 | 185 | L/L | SO | ALISO VIEJO, CALIF. / ALISO NIGUEL

Year	era	w-l	арр	gs	cg	sho	sv	ip	h	r	er	bb	SO
2020	4.71	1-2	4	4	0	0/0	0	21.0	29	12	11	4	14
2021	3.19	3-0	6	6	0	0/1	0	36.2	28	15	13	12	34
TOTAL	3.75	4-2	10	10	0	0/1	0	57.2	57	27	24	16	48

SINGLE-GAME HIGHS [all-time ranking] Innings pitched: 8.0. UC Irvine, Mar 13, 2021 Walks allowed: 4. Utah. Mar 20, 2021 Strikeouts: 9, Utah, Mar 20, 2021

Batters faced: 29, Kansas State, Mar 07, 2020



			#3	7 T(омму	O'R	OUR	KE	
)	6-1	199	R/R	FR	MORRIS	STOWN	I, N.J.	/ SETON	HA

Year	era	w-l	арр	gs	cg	sho	SV	ip	h	r	er	
2021 TOTAL	3.00 3.00	0-0 0-0	6	0	0	0/0 0/0	0	6.0 6.0	2	2	2	
SINGLE-GAME HIGHS Innings pitched: 2.0, Fr Walks allowed: 3, Fresi Strikeouts: 3, Fresno S Batters faced: 9, Fresn	resno State, Mar 27, 2 no State, Mar 27, 202 state, Mar 27, 2021	21										
		#38	B NA	тн		I FL	EISC	HLI				
RHP	6-5 213 F	R/R 9	SO A	THE	ERT	оΝ, 0	CALIF.	/ SACR	ED H	EAR	T PR	E
Year	era	w-l	арр	gs	cg	sho	sv	ip	h	r	er	
2020	1.29	0-0	8	2	0	0/0	0	14.0	9	4	2	
0004	9.82	0-0			0						4	
2020	1.29 9.82	0-0 0-0	4	0	0	0/0	Ō	3.2	1	4	4	
2021 TOTAL SINGLE-GAME HIGHS Innings pitched: 3.0, Ca Walks allowed: 2, 4 tim Strikeouts: 2, vs Tenne Batters faced: 13, Cal S	al State Fullerton, Fel les essee, Feb 23, 2020;	GCU, Feb			0 2020	0/0	0	17.2	10	8	0	
TOTAL SINGLE-GAME HIGHS Innings pitched: 3.0, Ca Walks allowed: 2, 4 tim Strikeouts: 2, vs Tenne	5 [all-time ranking]: al State Fullerton, Fel les assee, Feb 23, 2020;	b 15, 2020 GCU, Feb 15, 2020	0; GCU, F 28, 2020	- ieb 28, 3	2020		Ū		10	ð	0	
TOTAL SINGLE-GAME HIGHS Innings pitched: 3.0, C: Walks allowed: 2, 4 tim Strikeouts: 2, vs Tenne Batters faced: 13, Cal S	5 [all-time ranking]: al State Fullerton, Fel les assee, Feb 23, 2020;	b 15, 2020 GCU, Fet 15, 2020	0; GCU, F 28, 2020 39 J	eb 28, 3	2020 2020	B PA	LISC	:Н		Ū	Ū	PR

S0

Year	era	w-l	app	gs	cg	sho	sv	ip	h	r	er	bb	SO
2018	1.72	4-1	26	0	0	0/4	4	47.0	33	11	9	12	36
2019	4.79	5-2	26	7	0	0/0	0	56.1	67	33	30	21	48
2021	0.00	0-0	1	0	0	0/0	0	1.0	1	0	0	0	2
TOTAL	3.36	9-3	53	7	0	0/4	4	104.1	101	44	39	33	86

SINGLE-GAME HIGHS [all-time ranking]:

Innings pitched: 6.0. Texas, Mar 08, 2019

Walks allowed: 3, at Oregon State, May 13, 2018 Strikeouts: 7, vs Wichita State, Feb 16, 2019; Rice, Feb 25, 2018

#40 NICOLAS LOPEZ LHP | 6-4 | 200 | R/L | JR | REDWOOD CITY, CALIF. / JUNIPERO SERRA

ar	era	w-l	app	gs	cg	sho	SV	ip	h	r	er	bb	SO	
19	15.00	1-0	3	0	0	0/0	0	3.0	4	5	5	3	4	
20	6.75	0-0	6	0	0	0/0	0	6.2	6	5	5	8	7	
TAL	9.31	1-0	9	0	0	0/0	0	9.2	10	10	10	11	11	

SINGLE-GAME HIGHS [all-time ranking]

LHP | 6-4 | 247 | L/L | SO | HUNTINGTON BEACH, CALIF. / EDISON

#42 AUSTIN WEIERMILLER LHP | 5-10 | 170 | L/L | SR | MILTON, GA. / CAMBRIDGE

Year	era	w-l	app	gs	cg	sho	sv	ip	h	r	er	bb	SO
2018	3.29	5-1	23	2	0	0/2	0	38.1	31	16	14	15	27
2019	2.45	6-0	25	0	0	0/2	2	33.0	25	11	9	17	41
2020	9.00	0-0	2	0	0	0/0	0	1.0	1	1	1	1	1
2021	6.17	1-0	10	0	0	0/1	0	11.2	16	12	8	4	15
TOTAL	3.43	12-1	60	2	0	0/5	2	84.0	73	40	32	37	84

SINGLE-GAME HIGHS [all-time ranking] Innings pitched: 4.2, at Washington, May 24, 2018 Walks allowed: 3, Pacific, Apr 24, 2018 Strikeouts: 5, UNLV, Feb 23, 2019 Batters faced: 18, at Washington, May 24, 2018

#43 BRANDT PANCER

RHP | 6-0 | 190 | R/R | FR | SUWANEE, GA. / NORTH GWINETT

Year	era	w-l	app	gs	cg	sho	sv	ip	h	r	er	bb	so
2021 TOTAL	2.59 2.59		11 11				0 0	24.1 24.1					

SINGLE-GAME HIGHS [all-time ranking]: Innings pitched: 6.0, UC Invine, Mar 14, 2021 Walks allowed: 2, at Santa Clara, Feb 26, 2021; at Sacramento State, Mar 29, 2021

Strikeouts: 4. Utah. Mar 21, 2021

Unings pitched: 4.0, at San Francisco, Mar 07, 2021 Walks allowed: 2, at San Francisco, Mar 07, 2021; UC Irvine, Mar 13, 2021 Strikeouts: 8. at San Francisco, Mar 07, 2021 Batters faced: 18, at San Francisco, Mar 07, 2021

Batters faced: 24, UNLV, Feb 23, 2019

Year 2019 2020 TOTAL 9.31 1-0 9 Ó 0 0/0 0

Unings pitched: 2.0, Kansas State, Mar 07, 2020 Walks allowed: 3, Michigan, Mar 03, 2020; Kansas State, Mar 07, 2020 Strikeouts: 3, Kansas State, Mar 07, 2020

Batters faced: 13, Kansas State, Mar 07, 2020

#41 MATT SWARTZ

#44 CHRISTIAN ROBINSON OF | 6-2 | 211 | L/L | SR | MELBOURNE, FLA. / VIERA Year 2018 2019 2020 2021 TOTAL gp-gs 34-23 49-26 13-8 h 2b 3b hr rbi bb sb-att ab so avg 9 9 2 4 24 .250 .287 .167 88 108 36 69 301 22 31 6 21 80 1-2 8-11 1-1 5-5 15-19 14 16 17 15 2 0 0 8 30 24 13 15 82 Ō 15 0 0 2 0 2 2 1 3 1 .304 .266 19-19 115-76 14 45 18 53 14 38 SINGLE-GAME HIGHS [all-time ranking]: Hits: 4, at San Francisco, Mar 06, 2021; Santa Clara, May 07, 2019 Htts: 4, at San Francisco, Mar Uo, 2021; Santa Latar, May U7, 2019 Doubles: 2, at Utah, May 05, 2018 Triples: 1 [t-6th], at Arizona, Apr 20, 2018; California, Apr 27, 2018 Home runs: 1, Santa Clara, Feb 25, 2021; at San Francisco, Mar 06, 2021 Total bases: 8, at San Francisco, Mar 06, 2021 RBI: 4, Santa Clara, Feb 25, 2021; at Fresno State, Jun 03, 2019 Runs scored: 2, 12 times Walks: 3 [t-8th], at Washington State, Apr 01, 2021 Hit by pitch: 1, Fresno State, Jun 02, 2019; at Fresno State, Jun 03, 2019; Oregon State, May 17, 2019 Struck out: 3, at Arizona, Apr 21, 2018; Pacific, Apr 24, 2018; UC Irvine, Mar 12, 2021 Sac flies: 1, 4 times At bats: 6, at San Francisco, Mar 07, 2021 Stolen bases: 1, 15 times **#45 MAX MEIER** RHP | 6-1 | 204 | L/R | SO | BELMONT, MASS. / LAWRENCE ACADEMY ip h r er bb so era w-l app gs cg sho sv Year

2020	3.07	1-2	6	4	0	0/0	0	14.2	12	6	5	8	11
2021	15.88	0-0	4	0	0	0/0	0	5.2	15	10	10	5	7
TOTAL	6.64	1-2	10	4	0	0/0	0	20.1	27	16	15	13	18
	1.1.1.1												

SINGLE-GAME HIGHS [all-time ranking]: Innings pitched: 5.0, Kansas State, Mar 07, 2020 Walks allowed: 3, at Santa Clara, Feb 18, 2020 Strikeouts: 4, Kansas State, Mar 07, 2020 Batters faced: 20, Kansas State, Mar 07, 2020

#46 JADEN BRUNO

RHP | 6-3 | 207 | R/R | FR | WELLINGTON, FLA. / AMERICAN HERITAGE SCHOOL

#49 DREW DOWD

LHP | 6-2 | 195 | L/L | FR | BELMONT, CALIF. / JUNIPERO SERRA

Year	era	w-l	app	gs	cg	sho	SV	ip	h	r	er	bb	SO
2021	7.36	0-1	6	5	0	0/0	0	18.1	23	16	15	11	18
TOTAL	7.36	0-1	6	5	0	0/0	0	18.1	23	16	15	11	18
SINGLE-GAME HIGHS	[all-time ranking]:												
Innings pitched: 5.0, U	C Irvine, Mar 13, 202	1											
		0004											
Walks allowed: 4, at Sa	an Francisco, Mar 07,	2021											
Walks allowed: 4, at Sa Strikeouts: 7, UC Irvine		2021											

| THE LAST TIME THE CARDINAL...

Won 1-0 Lost 1-0	at Texas (2/25/ at #8 Cal State Fullerton (2/16/
und a wally offers	
Had a Walk-Off Win	7-6 (10) vs. San Francisco (3/4/ 10-9 (10) at Washington State (4/3/
nau a waik-off Loss	10-9 (10) at wasnington State (4/3/
Turned 3+ Double Plays	<u>3 at San Francisco (3/6/</u>
Turned 4+ Double Plays	5 vs. USC (4/3/
Turned 5+ Double Plays	5 vs. USC (4/3) 5 vs. USC (4/3)
Turned 6+ Double Plays	6 at Texas (3/9/
Turned a Triple Play	4-6-3, 1st Inning at Oregon State (5/11/
Disuad 12 Linnings	1910 6611/2/291
Played 12+ Innings	18 vs. GCU (2/28/ 18 vs. GCU (2/28/
Played 14+ Innings	18 vs. GCU (2/28/
	18 vs. GCU (2/28/
	18 vs. GCU (2/28/
Played 17+ Innings	18 vs. GCU (2/28/
Played 18+ Innings	18 vs. GCU (2/28/
Won Both Games of a Doul	blahaadar
	4-3 & 8-1 at #24 Cal State Fullerton (3/1/
Lost Both Games of a Doub	bleheader
	9-7 & 11-10 vs. Oregon State (4/9/
Non in Extra Innings	7-6 (10) vs. San Francisco (3/4/
Lost in Extra Innings	10-9 (10) at Washington State (4/3/
-	• • • • • • • • •
Won a One-Run Game	3-2 vs. San Francisco (3/5/
Lost a One-Run Game	10-9 (10) at Washington State (4/3/
Shut Out Oppoppet at Use	ne 11-0 vs. Sacramento State (5/31/
Shut Out Opponent at Hor	e Road/Neutral 8-0 at Santa Clara (2/26/
Had Back-to-Back Shutout	ts
	s. USC (3/25/18) & 3-0 vs. San Diego (3/27/
Was Shut Out at Home	4-0 vs. #12 Texas (3/7/
Was Shut Out at Home Was Shut Out on the Road,	4-0 vs. #12 Texas (3/7) /Neutral 13-0 at Santa Clara (2/28)
Was Shut Out in Back-to-B	ack Games
Was Shut Out in Back-to-B 1-0 (10)	ack Games vs. Santa Clara (5/5/15) & 1-0 at USC (5/8/
Was Shut Out in Back-to-B 1-0 (10)	ack Games vs. Santa Clara (5/5/15) & 1-0 at USC (5/8/
Was Shut Out in Back-to-B 1-0 (10) Beat a Ranked Opponent Beat a Ranked Opponent c	ack Games
Was Shut Out in Back-to-B 1-0 (10) Beat a Ranked Opponent Beat a Ranked Opponent c	ack Games
Was Shut Out in Back-to-B 1-0 (10) Beat a Ranked Opponent Beat a Ranked Opponent o Beat a Top-10 Opponent	ack Games vs. Santa Clara (5/5/15) & 1-0 at USC (5/8/ 5-4 vs. #16 Michigan (3/3/ on the Road 8-1 at #24 Cal State Fullerton (3/1/ 3-2 vs. #1 UCLA (4/5/
Was Shut Out in Back-to-B 1-0 (10) Beat a Ranked Opponent Beat a Ranked Opponent of Beat a Top-10 Opponent Beat a Top-10 Opponent o	ack Games vs. Santa Clara (5/5/15) & 1-0 at USC (5/8/ 5-4 vs. #16 Michigan (3/3/ on the Road 8-1 at #24 Cal State Fullerton (3/1/ 3-2 vs. #1 UCLA (4/5/ n the Road
Was Shut Out in Back-to-B 1-0 (10) Beat a Ranked Opponent Beat a Ranked Opponent o Beat a Top-10 Opponent Beat a Top-10 Opponent o	ack Games vs. Santa Clara (5/5/15) & 1-0 at USC (5/8/ 5-4 vs. #16 Michigan (3/3/ 0 the Road 8-1 at #24 Cal State Fullerton (3/1/ 3-2 vs. #1 UCLA (4/5/ n the Road 9-6 (10) at #3 Oregon State (5/13/
Was Shut Out in Back-to-B 1-0 (10) Beat a Ranked Opponent Beat a Ranked Opponent o Beat a Top-10 Opponent Beat a Top-10 Opponent o	ack Games vs. Santa Clara (5/5/15) & 1-0 at USC (5/8/ 5-4 vs. #16 Michigan (3/3/ 0 the Road 8-1 at #24 Cal State Fullerton (3/1/ 3-2 vs. #1 UCLA (4/5/ n the Road 9-6 (10) at #3 Oregon State (5/13/
Was Shut Out in Back-to-B 1-0 (10) Beat a Ranked Opponent Beat a Top-10 Opponent Beat a Top-10 Opponent o Beat a Top-5 Opponent Beat a Top-5 Opponent on	ack Games vs. Santa Clara (5/5/15) & 1-0 at USC (5/8/ 5-4 vs. #16 Michigan (3/3/ on the Road 8-1 at #24 Cal State Fullerton (3/1/ 3-2 vs. #1 UCLA (4/5/ n the Road 9-6 (10) at #3 Oregon State (5/13/ 3-2 vs. #1 UCLA (4/5/ the Road
Was Shut Out in Back-to-B 1-0 (10) Beat a Ranked Opponent Beat a Top-10 Opponent Beat a Top-10 Opponent o Beat a Top-5 Opponent Beat a Top-5 Opponent on	ack Games vs. Santa Clara (5/5/15) & 1-0 at USC (5/8/ 5-4 vs. #16 Michigan (3/3/ 8-1 at #24 Cal State Fullerton (3/1/ 3-2 vs. #1 UCLA (4/5/ n the Road 9-6 (10) at #3 Oregon State (5/13/ 9-6 (10) at #3 Oregon State (5/13/
Was Shut Out in Back-to-B 1-0 (10) Beat a Ranked Opponent Beat a Top-10 Opponent Beat a Top-10 Opponent o Beat a Top-5 Opponent Beat a Top-5 Opponent on	ack Games vs. Santa Clara (5/5/15) & 1-0 at USC (5/8/ 5-4 vs. #16 Michigan (3/3/ on the Road 3-2 vs. #1 UCLA (4/5/ 3-2 vs. #1 UCLA (5/13/ 3-2 vs. #1
Was Shut Out in Back-to-B 1-0 (10) Beat a Ranked Opponent Beat a Top-10 Opponent Beat a Top-10 Opponent o Beat a Top-5 Opponent Beat a Top-5 Opponent on Won a Series Over a Ranke	ack Games vs. Santa Clara (5/5/15) & 1-0 at USC (5/8/ 5-4 vs. #16 Michigan (3/3/ on the Road 8-1 at #24 Cal State Fullerton (3/1/ 3-2 vs. #1 UCLA (4/5/ n the Road 9-6 (10) at #3 Oregon State (5/13/ 3-2 vs. #1 UCLA (4/5/ the Road 9-6 (10) at #3 Oregon State (5/13/ 3-1 vs. #12 Texas (3/7 - 3/10/ 3-1 vs. #12 Texas (3/7 - 3/10/
Was Shut Out in Back-to-B 1-0 (10) Beat a Ranked Opponent Beat a Top-10 Opponent Beat a Top-10 Opponent Beat a Top-5 Opponent Beat a Top-5 Opponent Beat a Top-5 Opponent Beat a Top-5 Opponent on Won a Series Over a Ranke Won a Series Over a Ranke	ack Games vs. Santa Clara (5/5/15) & 1-0 at USC (5/8/ 5-4 vs. #16 Michigan (3/3/ on the Road 8-1 at #24 Cal State Fullerton (3/1/ 3-2 vs. #1 UCLA (4/5/ n the Road 9-6 (10) at #3 Oregon State (5/13/ 3-2 vs. #1 UCLA (4/5/ (the Road 9-6 (10) at #3 Oregon State (5/13/ ad Opponent 3-1 vs. #12 Texas (3/7 - 3/10/ d Opponent on the Road
Was Shut Out in Back-to-B 1-0 (10) Beat a Ranked Opponent Beat a Top-10 Opponent Beat a Top-10 Opponent Beat a Top-5 Opponent Beat a Top-5 Opponent Beat a Top-5 Opponent Beat a Top-5 Opponent on Won a Series Over a Ranke Won a Series Over a Ranke	ack Games vs. Santa Clara (5/5/15) & 1-0 at USC (5/8/ 5-4 vs. #16 Michigan (3/3/ 0n the Road 8-1 at #24 Cal State Fullerton (3/1/ 3-2 vs. #1 UCLA (4/5/ n the Road 9-6 (10) at #3 Oregon State (5/13/ 3-2 vs. #1 UCLA (4/5/ the Road 9-6 (10) at #3 Oregon State (5/13/ 2-1 at vs. #12 Texas (3/7 - 3/10/ 2-1 at #24 Cal State Fullerton (3/1 - 3/3/ 0 Opponent
Was Shut Out in Back-to-B 1-0 (10) Beat a Ranked Opponent Beat a Top-10 Opponent Beat a Top-10 Opponent Beat a Top-5 Opponent Beat a Top-5 Opponent Beat a Top-5 Opponent on Won a Series Over a Ranke Won a Series Over a Ranke	ack Games vs. Santa Clara (5/5/15) & 1-0 at USC (5/8/ 5-4 vs. #16 Michigan (3/3/ an the Road 8-1 at #24 Cal State Fullerton (3/1/ 9-6 (10) at #3 Oregon State (5/13/ 3-2 vs. #1 UCLA (4/5/ 1the Road 9-6 (10) at #3 Oregon State (5/13/ 3-2 vs. #1 UCLA (4/5/ the Road 9-6 (10) at #3 Oregon State (5/13/ 3-2 vs. #1 UCLA (4/5/ the Road 9-6 (10) at #3 Oregon State (5/13/ 3-1 vs. #12 Texas (3/7 - 3/10/ d Opponent 3-1 vs. #12 Texas (3/7 - 3/10/ d Opponent 2-1 vs. #8 UCLA (5/24 - 5/26/
Was Shut Out in Back-to-B 1-0 (10) Beat a Ranked Opponent Beat a Top-10 Opponent Beat a Top-10 Opponent Beat a Top-5 Opponent Beat a Top-5 Opponent Beat a Top-5 Opponent on Won a Series Over a Ranke Won a Series Over a Ranke	ack Games vs. Santa Clara (5/5/15) & 1-0 at USC (5/8/ 5-4 vs. #16 Michigan (3/3/ box the Road 8-1 at #24 Cal State Fullerton (3/1/ 3-2 vs. #1 UCLA (4/5/ 1 the Road 9-6 (10) at #3 Oregon State (5/13/ 3-2 vs. #1 UCLA (4/5/ the Road 9-6 (10) at #3 Oregon State (5/13/ 3-1 vs. #12 Texas (3/7 - 3/10/ d Opponent 3-1 vs. #12 Texas (3/7 - 3/10/ d Opponent on the Road 2-1 at #24 Cal State Fullerton (3/1 - 3/3/ 0 Opponent on the Road 2-1 vs. #8 UCLA (5/24 - 5/26/ 0 Opponent on the Road
Was Shut Out in Back-to-B 1-0 (10) Beat a Ranked Opponent Beat a Top-10 Opponent Beat a Top-10 Opponent Beat a Top-5 Opponent Beat a Top-5 Opponent on Won a Series Over a Ranke Won a Series Over a Top-10 Won a Series Over a Top-10 Won a Series Over a Top-10	ack Games vs. Santa Clara (5/5/15) & 1-0 at USC (5/8/ 5-4 vs. #16 Michigan (3/3/ on the Road 8-1 at #24 Cal State Fullerton (3/1) 3-2 vs. #1 UCLA (4/5/ 1 the Road 9-6 (10) at #3 Oregon State (5/13/ 3-2 vs. #1 UCLA (4/5/ the Road 9-6 (10) at #3 Oregon State (5/13/ 3-1 vs. #12 Texas (3/7 - 3/10/ ed Opponent 3-1 vs. #12 Texas (3/7 - 3/10/ ed Opponent 2-1 at #24 Cal State Fullerton (3/1 - 3/3/ 0 Opponent 2-1 vs. #8 UCLA (5/24 - 5/26/ 0 Opponent on the Road 2-1 at #8 Arizona State (5/3 - 5/5/
Was Shut Out in Back-to-B 1-0 (10) Beat a Ranked Opponent Beat a Top-10 Opponent Beat a Top-10 Opponent Beat a Top-5 Opponent Beat a Top-5 Opponent on Won a Series Over a Ranke Non a Series Over a Ranke Non a Series Over a Top-11 Won a Series Over a Top-11 Won a Series Over a Top-51	ack Games vs. Santa Clara (5/5/15) & 1-0 at USC (5/8/ 5-4 vs. #16 Michigan (3/3/ on the Road 8-1 at #24 Cal State Fullerton (3/1/ 3-2 vs. #1 UCLA (4/5/ n the Road 9-6 (10) at #3 Oregon State (5/13/ 3-2 vs. #1 UCLA (4/5/ the Road 9-6 (10) at #3 Oregon State (5/13/ 3-1 vs. #12 Texas (3/7 - 3/10/ d Opponent 2-1 at #24 Cal State Fullerton (3/1 - 3/3/ 0 Opponent 2-1 vs. #8 UCLA (5/24 - 5/26/ 0 Opponent on the Road 2-1 at #8 Arizona State (5/3 - 5/5/ Opponent
Was Shut Out in Back-to-B 1-0 (10) Beat a Ranked Opponent Beat a Top-10 Opponent Beat a Top-10 Opponent of Beat a Top-5 Opponent Beat a Top-5 Opponent on Won a Series Over a Ranke Won a Series Over a Ranke Won a Series Over a Top-10 Won a Series Over a Top-10 Won a Series Over a Top-10	ack Games vs. Santa Clara (5/5/15) & 1-0 at USC (5/8/ 5-4 vs. #16 Michigan (3/3/ on the Road 8-1 at #24 Cal State Fullerton (3/1/ 3-2 vs. #1 UCLA (4/5/ n the Road 9-6 (10) at #3 Oregon State (5/13/ 3-2 vs. #1 UCLA (4/5/ the Road 9-6 (10) at #3 Oregon State (5/13/ 9-6 (10) at #3 Oregon State (5/13/ 3-1 vs. #12 Texas (3/7 - 3/10/ ved Opponent 3-1 vs. #12 Texas (3/7 - 3/10/ ved Opponent 0. 2-1 at #24 Cal State Fullerton (3/1 - 3/3/ 0 Opponent 0 Opponent on the Road 2-1 at #8 Arizona State (5/3 - 5/5/ Opponent 2-1 vs. #4 Rice (3/9 - 3/11/
Was Shut Out in Back-to-B 1-0 (10) Beat a Ranked Opponent Beat a Top-10 Opponent Beat a Top-10 Opponent of Beat a Top-5 Opponent Beat a Top-5 Opponent on Won a Series Over a Ranke Non a Series Over a Ranke Non a Series Over a Top-10 Non a Series Over a Top-10 Non a Series Over a Top-10 Non a Series Over a Top-10 Swept a Series (3+ Games)	ack Games vs. Santa Clara (5/5/15) & 1-0 at USC (5/8/ 5-4 vs. #16 Michigan (3/3/ on the Road 8-1 at #24 Cal State Fullerton (3/1/ 3-2 vs. #1 UCLA (4/5/ n the Road 9-6 (10) at #3 Oregon State (5/13/ 3-2 vs. #1 UCLA (4/5/ the Road 9-6 (10) at #3 Oregon State (5/13/ 3-1 vs. #12 Texas (3/7 - 3/10/ d Opponent 2-1 at #24 Cal State Fullerton (3/1 - 3/3/ 0 Opponent on the Road 2-1 at #8 Arizona State (5/3 - 5/5/ Opponent 2-1 vs. #4 Rice (3/9 - 3/11/ 4-0 vs. San Francisco (3/4 - 3/7/
Was Shut Out in Back-to-B 1-0 (10) Beat a Ranked Opponent Beat a Top-10 Opponent Beat a Top-10 Opponent Beat a Top-5 Opponent Beat a Top-5 Opponent Beat a Top-5 Opponent Beat a Top-5 Opponent Won a Series Over a Ranke Non a Series Over a Top-10 Won a Series Over a Top-10 Won a Series Over a Top-15 Swept a Series (3+ Games) Swept Back-to-Back Series	ack Games vs. Santa Clara (5/5/15) & 1-0 at USC (5/8/ 5-4 vs. #16 Michigan (3/3/ an the Road 8-1 at #24 Cal State Fullerton (3/1/ 9-6 (10) at #3 Oregon State (5/13/ 3-2 vs. #1 UCLA (4/5/ 1the Road 9-6 (10) at #3 Oregon State (5/13/ 3-2 vs. #1 UCLA (4/5/ 1the Road 9-6 (10) at #3 Oregon State (5/13/ ad Opponent 3-1 vs. #12 Texas (3/7 - 3/10/ d Opponent on the Road 2-1 at #24 Cal State Fullerton (3/1 - 3/3/ 0 Opponent 2-1 vs. #8 UCLA (5/24 - 5/5/ 0 Opponent 2-1 vs. #4 Rice (3/9 - 3/11/ 4-0 vs. San Francisco (3/4 - 3/7/ s (3+ Games)
Was Shut Out in Back-to-B 1-0 (10) Beat a Ranked Opponent Beat a Top-10 Opponent Beat a Top-10 Opponent Beat a Top-5 Opponent Beat a Top-5 Opponent Beat a Top-5 Opponent Beat a Top-5 Opponent Won a Series Over a Ranke Non a Series Over a Top-10 Won a Series Over a Top-10 Won a Series Over a Top-15 Swept a Series (3+ Games) Swept Back-to-Back Series	ack Games vs. Santa Clara (5/5/15) & 1-0 at USC (5/8/ 5-4 vs. #16 Michigan (3/3/ an the Road 8-1 at #24 Cal State Fullerton (3/1/ 9-6 (10) at #3 Oregon State (5/13/ 3-2 vs. #1 UCLA (4/5/ 1the Road 9-6 (10) at #3 Oregon State (5/13/ ad Opponent 3-1 vs. #12 Texas (3/7 - 3/10/ d Opponent on the Road 2-1 at #24 Cal State Fullerton (3/1 - 3/3/ 0 Opponent 2-1 vs. #8 UCLA (5/24 - 5/5/ 0 Opponent 2-1 vs. #4 Rize (3/9 - 3/11/ 4-0 vs. San Francisco (3/4 - 3/7/ s (3+ Games)
Was Shut Out in Back-to-B 1-0 (10) Beat a Ranked Opponent Beat a Top-10 Opponent Beat a Top-10 Opponent Beat a Top-5 Opponent Beat a Top-5 Opponent on Won a Series Over a Ranke Won a Series Over a Ranke Won a Series Over a Top-10 Won a Series Over a Top-10 Won a Series Over a Top-10 Swept a Series (3+ Games) Swept Back-to-Back Series 3-0 vs. Washington (4)	ack Games vs. Santa Clara (5/5/15) & 1-0 at USC (5/8/ 5-4 vs. #16 Michigan (3/3/ on the Road 8-1 at #24 Cal State Fullerton (3/1/ 3-2 vs. #1 UCLA (4/5/ 1 the Road 9-6 (10) at #3 Oregon State (5/13/ 3-2 vs. #1 UCLA (4/5/ the Road 9-6 (10) at #3 Oregon State (5/13/ 3-1 vs. #12 Texas (3/7 - 3/10/ ed Opponent 3-1 vs. #12 Texas (3/7 - 3/10/ ed Opponent 0.1 the Road 2-1 at #24 Cal State Fullerton (3/1 - 3/3/ 0 Opponent 0.1 the Road 2-1 at #8 Arizona State (5/3 - 5/5/ Opponent 2-1 vs. #4 Rice (3/9 - 3/11/ 4-0 vs. San Francisco (3/4 - 3/7/ s (3+ Games) /12 - 4/14/19) & 3-0 at Oregon (4/18 - 4/20/
Was Shut Out in Back-to-B 1-0 (10) Beat a Ranked Opponent Beat a Top-10 Opponent Beat a Top-10 Opponent Beat a Top-5 Opponent Beat a Top-5 Opponent Beat a Top-5 Opponent on Won a Series Over a Ranke Won a Series Over a Ranke Won a Series Over a Top-10 Won a Series Over a Top-10 Won a Series Over a Top-10 Won a Series Over a Top-10 Swept a Series Over a Top-50 Swept Back-to-Back Series 3-0 vs. Washington (4) Was Swept in a Series (3+ (ack Games vs. Santa Clara (5/5/15) & 1-0 at USC (5/8/ 5-4 vs. #16 Michigan (3/3/ 8-1 at #24 Cal State Fullerton (3/1/ 3-2 vs. #1 UCLA (4/5/ n the Road 9-6 (10) at #3 Oregon State (5/13/ 3-2 vs. #1 UCLA (4/5/ (the Road 9-6 (10) at #3 Oregon State (5/13/ 3-2 vs. #1 UCLA (4/5/ (the Road 9-6 (10) at #3 Oregon State (5/13/ 3-1 vs. #12 Texas (3/7 - 3/10/ d Opponent 3-1 vs. #12 Texas (3/7 - 3/10/ d Opponent on the Road 2-1 at #24 Cal State Fullerton (3/1 - 3/3/ 0 Opponent 2-1 vs. #8 UCLA (5/24 - 5/26/ 0 Opponent 2-1 vs. #8 Arizona State (5/3 - 5/5/ Opponent 2-1 vs. #4 Rice (3/9 - 3/11/ 4-0 vs. San Francisco (3/4 - 3/7/ 5(3+ Games) (12 - 4/14/19) & 3-0 at Oregon (4/18 - 4/20/ Sames) 3-0 vs. #1 Oregon State (3/31 - 4/2/
Was Shut Out in Back-to-B 1-0 (10) Beat a Ranked Opponent Beat a Top-10 Opponent Beat a Top-10 Opponent Beat a Top-5 Opponent Beat a Top-5 Opponent Beat a Top-5 Opponent on Won a Series Over a Ranke Won a Series Over a Ranke Won a Series Over a Top-10 Won a Series Over a	ack Games vs. Santa Clara (5/5/15) & 1-0 at USC (5/8/ 5-4 vs. #16 Michigan (3/3/ on the Road 8-1 at #24 Cal State Fullerton (3/1/ 3-2 vs. #1 UCLA (4/5/ n the Road 9-6 (10) at #3 Oregon State (5/13/ 3-2 vs. #1 UCLA (4/5/ the Road 9-6 (10) at #3 Oregon State (5/13/ 3-1 vs. #12 Texas (3/7 - 3/10/ vd Opponent 3-1 vs. #12 Texas (3/7 - 3/10/ vd Opponent 2-1 at #24 Cal State Fullerton (3/1 - 3/3/ 0 Opponent on the Road 2-1 at #8 Arizona State (5/3 - 5/5/ Opponent 2-1 vs. #4 Rice (3/9 - 3/11/ 4-0 vs. San Francisco (3/4 - 3/7/ s (3+6 Games) 3-0 vs. #1 Oregon State (3/31 - 4/2/ k Series (3+ Games)
Was Shut Out in Back-to-B 1-0 (10) Beat a Ranked Opponent Beat a Top-10 Opponent Beat a Top-10 Opponent Beat a Top-5 Opponent Beat a Top-5 Opponent Beat a Top-5 Opponent on Won a Series Over a Ranke Won a Series Over a Ranke Won a Series Over a Top-10 Won a Series Over a	ack Games vs. Santa Clara (5/5/15) & 1-0 at USC (5/8/ 5-4 vs. #16 Michigan (3/3/ an the Road 8-1 at #24 Cal State Fullerton (3/1/ 9-6 (10) at #3 Oregon State (5/13/ 9-6 (10) at #3 Oregon State (5/13/ 9-6 (10) at #3 Oregon State (5/13/ ed Opponent 3-1 vs. #12 Texas (3/7 - 3/10/ ed Opponent on the Road 2-1 at #24 Cal State Fullerton (3/1 - 3/3/ 0 Opponent 2-1 vs. #8 UCLA (5/24 - 5/26/ 0 Opponent 2-1 vs. #4 Rice (3/9 - 3/11/ 1 4-0 vs. San Francisco (3/4 - 3/7/ s (3+ Games) 12 - 4/14/19) & 3-0 at Oregon State (3/31 - 4/2/) K Series (3+ Games) 3-0 vs. #1 Oregon State (3/31 - 4/2/) K Series (3+ Games)
Was Shut Out in Back-to-B 1-0 (10) Beat a Ranked Opponent Beat a Top-10 Opponent Beat a Top-10 Opponent Beat a Top-5 Opponent Beat a Top-5 Opponent Beat a Top-5 Opponent on Won a Series Over a Ranke Won a Series Over a Ranke Won a Series Over a Top-10 Won a Series Over a	ack Games vs. Santa Clara (5/5/15) & 1-0 at USC (5/8/ 5-4 vs. #16 Michigan (3/3/ on the Road 8-1 at #24 Cal State Fullerton (3/1/ 9-6 (10) at #3 Oregon State (5/13/ 3-2 vs. #1 UCLA (4/5/ 14 Road 9-6 (10) at #3 Oregon State (5/13/ 3-2 vs. #1 UCLA (4/5/ the Road 9-6 (10) at #3 Oregon State (5/13/ 3-2 vs. #1 UCLA (4/5/ the Road 9-6 (10) at #3 Oregon State (5/13/ 3-2 vs. #1 UCLA (4/5/ the Road 2-1 (10) at #3 Oregon State (5/13/ 3-2 vs. #1 UCLA (5/24 - 5/26/ 0 Opponent on the Road 2-1 at #24 Cal State Fullerton (3/1 - 3/3/ 0 Opponent 2-1 vs. #8 UCLA (5/24 - 5/26/ 0 Opponent on the Road 2-1 at #8 Arizona State (5/3 - 5/5/ Opponent 2-1 vs. #4 Rice (3/9 - 3/11/ 14-0 vs. San Francisco (3/4 - 3/7/ s (3+ Games) /12 - 4/14/19) & 3-0 at Oregon (4/18 - 4/20/ Games) 3-0 vs. #1 Oregon State (3/31 - 4/2/ K Series (3+ Games) 3-0 at #6 Arizona State (3/27 - 3/29/ 3-0 vs. Washington (4/2 - 4/4/
Was Shut Out in Back-to-B 1-0 (10) Beat a Ranked Opponent Beat a Top-10 Opponent Beat a Top-10 Opponent Beat a Top-5 Opponent Beat a Top-5 Opponent Beat a Top-5 Opponent on Won a Series Over a Ranke Won a Series Over a Ranke Won a Series Over a Top-10 Won a Series Over a	vs. Santa Clara (5/5/15) & 1-0 at USC (5/8/ 5-4 vs. #16 Michigan (3/3/ an the Road 8-1 at #24 Cal State Fullerton (3/1/ 3-2 vs. #1 UCLA (4/5/ n the Road 9-6 (10) at #3 Oregon State (5/13/ 3-2 vs. #1 UCLA (4/5/ the Road 9-6 (10) at #3 Oregon State (5/13/ ad Opponent 3-1 vs. #12 Texas (3/7 - 3/10/ d Opponent on the Road 2-1 at #4 Arizona State (3/1 - 3/3/ 0 Opponent on the Road 2-1 at #8 Arizona State (5/3 - 5/5/ Opponent 2-1 vs. #4 Rice (3/9 - 3/11/ 1-4-0 vs. San Francisco (3/4 - 3/7/ s (3+6 Games) 3-0 vs. #1 Oregon State (3/31 - 4/2/ K Series (3+ Games) 3-0 vs. #10 regon State (3/31 - 4/2/ 3-0 vs. Washington (4/2 - 4/4/ ive Series (3+ Games)
Was Shut Out in Back-to-B 1-0 (10) Beat a Ranked Opponent Beat a Top-10 Opponent Beat a Top-10 Opponent Beat a Top-5 Opponent Beat a Top-5 Opponent Beat a Top-5 Opponent Beat a Top-5 Opponent on Won a Series Over a Ranke Won a Series Over a Ranke Won a Series Over a Top-10 Won a Series Over a Top-10 Won a Series Over a Top-10 Swept a Series Over a Top-10 Swept Back-to-Back Series 3-0 vs. Washington (4, Was Swept in Back-to-Back Was Swept in Back-to-Back	ack Games vs. Santa Clara (5/5/15) & 1-0 at USC (5/8/ 5-4 vs. #16 Michigan (3/3/ an the Road 8-1 at #24 Cal State Fullerton (3/1/ 9-6 (10) at #3 Oregon State (5/13/ 3-2 vs. #1 UCLA (4/5/ the Road 9-6 (10) at #3 Oregon State (5/13/ 3-2 vs. #1 UCLA (4/5/ the Road 9-6 (10) at #3 Oregon State (5/13/ ed Opponent 3-1 vs. #12 Texas (3/7 - 3/10/ ed Opponent 3-1 vs. #12 Texas (3/7 - 3/10/ ed Opponent 2-1 vs. #8 UCLA (5/24 - 5/26/ 0 Opponent 2-1 vs. #8 UCLA (5/24 - 5/5/ 0 Opponent 2-1 vs. #4 Rice (3/9 - 3/11/ 1 4-0 vs. San Francisco (3/4 - 3/7/ s (3+ Games) 3-0 vs. #1 Oregon State (3/31 - 4/2/ K Series (3+ Games) 3-0 vs. Mizona (3/20 - 3/22/ 3-0 vs. Arizona (3/20 - 3/22/
Was Shut Out in Back-to-B 1-0 (10) Beat a Ranked Opponent Beat a Top-10 Opponent Beat a Top-10 Opponent Beat a Top-5 Opponent Beat a Top-5 Opponent Beat a Top-5 Opponent Beat a Top-5 Opponent on Won a Series Over a Ranke Won a Series Over a Ranke Won a Series Over a Top-10 Won a Series Over a Top-10 Won a Series Over a Top-10 Swept a Series Over a Top-10 Swept Back-to-Back Series 3-0 vs. Washington (4, Was Swept in Back-to-Back Was Swept in Back-to-Back	ack Games vs. Santa Clara (5/5/15) & 1-0 at USC (5/8/ 5-4 vs. #16 Michigan (3/3/ on the Road 8-1 at #24 Cal State Fullerton (3/1/ 3-2 vs. #1 UCLA (4/5/ n the Road 9-6 (10) at #3 Oregon State (5/13/ 3-2 vs. #1 UCLA (4/5/ the Road 9-6 (10) at #3 Oregon State (5/13/ 3-2 vs. #1 UCLA (4/5/ the Road 9-6 (10) at #3 Oregon State (5/13/ 3-2 vs. #1 UCLA (4/5/ the Road 9-6 (10) at #3 Oregon State (5/13/ 3-2 vs. #1 UCLA (4/5/ the Road 2-1 at #24 Cal State Fullerton (3/1 - 3/3/ 0 Opponent 2-1 vs. #8 UCLA (5/24 - 5/26/ 0 Opponent on the Road 2-1 at #8 Arizona State (3/9 - 3/11/ 4-0 vs. San Francisco (3/4 - 3/7/ s (3+ Games) 3-0 vs. #1 Oregon State (3/31 - 4/2/ K Series (3+ Games) 3-0 vs. #4 Rizona State (3/27 - 3/29/ 3-0 vs. Washington (4/2 - 4/4/ ive Series (3+ Games)

<u>20+ HILS</u>	HE CARDINAL OFFENSE HAD 22 at Washington State (4/1/2)
	22 at Washington State (4/1/2)
22+ Hits	22 at Washington State (4/1/2)
	24 at Oregon (4/19/19
	24 at Oregon (4/19/19
25+ Hits	28 at Utah (5/5/1
<u>15+ Runs</u>	18 at Washington State (4/1/2)
16+ RUNS	18 at Washington State (4/1/2)
	18 at Washington State (4/1/2)
10+ Runs	18 at Washington State (4/1/2
<u>19+ Runs</u>	20 at Oregon (4/19/1)
	20 at Oregon (4/19/19
	25 at Utah (5/5/1
	26 vs. USC (4/26/0 27 at Arizona (3/27/9
	27 at Arizona (3/21/3
10+ Runs in Inning	10, 4th Inning at Utah (5/5/1
C. Doubles	Cat Washington State (4/1/2
	6 at Washington State (4/1/2 7 at Washington State (2/21/1)
	7 at Washington State (3/31/1 8 at Utah (5/5/1
8+ Doubles	8 at Otan (3/3/1
	2 vs. Oregon State (5/17/1
3+ Triples	3 at California (3/4/0
4+ Triples	None Since 200
2+ Home Runs in Innin	σ
	g tinez & Drew Bowser (7th) vs. UC Irvine (3/13/2
3+ Home Runs in Innin	g
3,	Ryan Garko, Jason Cooper & Carlos Quentin (T
	at California (3/8/0
Back-to-Back Home Ru	Ins Will Matthiessen & Andrew Daschbach (B
	vs. Sacramento State (5/31/1
3+ Consecutive Home I	Runs None Since 20
4+ Home Runs in a Gan	ne 4 at San Francisco (3/7/2
ST HOILIE RUIIS III a Gail	ne 5 at California (5/10/1
6+ Home Runs in a Gan	ne 7 at Arizona (5/16/0 ne 7 at Arizona (5/16/0
<u>/+ Home Runs in a Gan</u>	ne / at Arizona (5/16/0
<u>8+ Home Runs in a Gan</u>	ne 8 vs. Washington State (5/2/0
10+ Walks	15 at Washington State (4/2/2
	15 at Washington State (4/3/2 15 at Washington State (4/3/2
12 Walks	15 at Washington State (4/3/2 15 at Washington State (4/3/2
	15 at Washington State (4/3/2 15 at Washington State (4/3/2
14+ Walks	15 at Washington State (4/3/2 15 at Washington State (4/3/2
	-
5+ Hit Batters	
6+ Hit Batters	6 vs. San Jose State (4/23/1
5+ Stolen Bases	5 vs. San Francisco (5/1/1
6+ Stolen Bases	6 at Arizona State (3/23/0
	7 vs. California (3/7/0
	HE CARDINAL PITCHING STAFF HAD.
<u>15+ Strikeouts</u> 16+ Strikeouts	18 vs. GCU (2/28/2 18 vs. GCU (2/28/2
17+ Strikeouts	18 vs. GCU (2/28/2
	18 vs. GCU (2/28/2
19+ Strikeouts	None Since 20
	None Since 20
20+ Strikeouts	
	10 at Washington State (4/2/2
	10 at Washington State (4/3/2
9+ Walks 10+ Walks	10 at Washington State (4/3/2 10 at Washington State (4/3/2
9+ Walks 10+ Walks	10 at Washington State (4/3/2 10 at Washington State (4/3/2 11 at Oregon (5/1/1
9+ Walks 10+ Walks 11+ Walks 12+ Walks	11 at Oregon (5/1/1 12 at Cal State Fullerton (2/22/1
9+ Walks 10+ Walks 11+ Walks 12+ Walks 13+ Walks	11 at Oregon (5/1/1 12 at Cal State Fullerton (2/22/1 13 vs. Rice (2/20/1
9+ Walks 10+ Walks 11+ Walks 12+ Walks 13+ Walks 14+ Walks	11 at Oregon (5/1/) 12 at Cal State Fullerton (2/22/) 13 vs. Rice (2/20/) None Since 20
9+ Walks 10+ Walks 11+ Walks 12+ Walks 13+ Walks 14+ Walks 15+ Walks	11 at Oregon (5/1/1) 12 at Cal State Fullerton (2/22/1 13 vs. Rice (2/20/1 None Since 20 None Since 20
9+ Walks 10+ Walks 11+ Walks 12+ Walks 13+ Walks 14+ Walks 15+ Walks	11 at Oregon (5/1/1) 12 at Cal State Fullerton (2/22/1 13 vs. Rice (2/20/1 None Since 20 None Since 20
9+ Walks 10+ Walks 11+ Walks 12+ Walks 13+ Walks 14+ Walks 15+ Walks 5+ Hit Batters	11 at Oregon (5/1/1 12 at Cal State Fullerton (2/22/1 13 vs. Rice (2/20/1 None Since 20 None Since 20 6 vs. USC (4/3/1
9+ Walks 10+ Walks 11+ Walks 12+ Walks 13+ Walks 14+ Walks 15+ Walks 5+ Hit Batters 6+ Hit Batters	10 at Washington State (4/3/2 10 at Washington State (4/3/2 11 at Oregon (5/1/1 12 at Cal State Fullerton (2/22/1 13 vs. Rice (2/20/1 None Since 20 6 vs. USC (4/3/1 6 vs. USC (4/3/1
9+ Walks 10+ Walks 11+ Walks 12+ Walks 13+ Walks 14+ Walks 5+ Hit Batters 6+ Hit Batters A Shutout (9+ IP)	11 at Oregon (5/1/1) 12 at Cal State Fullerton (2/22/1 13 vs. Rice (2/20/1 None Since 20 None Since 20 6 vs. USC (4/3/1 6 vs. USC (4/3/1 Quinn Mathews (5 IP), Ryan Bruno (0 1
9+ Walks 10+ Walks 11+ Walks 12+ Walks 13+ Walks 14+ Walks 15+ Walks 5+ Hit Batters 6+ Hit Batters A Shutout (9+ IP)	11 at Oregon (5/1/) 12 at Cal State Fullerton (2/22/) 13 vs. Rice (2/20/) None Since 20 None Since 20 6 vs. USC (4/3/) 6 vs. USC (4/3/) Quinn Mathews (5 IP), Ryan Bruno (0) Austin Weiermiller (2 IP) & Brandt Pancer (2 II)
9+ Walks 10+ Walks 11+ Walks 12+ Walks 13+ Walks 14+ Walks 15+ Walks 5+ Hit Batters 6+ Hit Batters A Shutout (9+ IP)	11 at Oregon (5/1/1) 12 at Cal State Fullerton (2/22/1 13 vs. Rice (2/20/1 None Since 20 None Since 20 6 vs. USC (4/3/1 6 vs. USC (4/3/1 0 vs. USC (4
9+ Walks 10+ Walks 11+ Walks 12+ Walks 13+ Walks 14+ Walks 14+ Walks 5+ Hit Batters 6+ Hit Batters A Shutout (9+ IP) A Shutout (7+ IP)	11 at Oregon (5/1/) 12 at Cal State Fullerton (2/22/) 13 vs. Rice (2/20/) None Since 20 None Since 20 6 vs. USC (4/3/) 6 vs. USC (4/3/) Quinn Mathews (5 IP), Ryan Bruno (0) Austin Weiermiller (2 IP) & Brandt Pancer (21) &-0 at Santa Clara (2/26/2 Quinn Mathews (5 IP), Ryan Bruno (0)
9+ Walks 10+ Walks 11+ Walks 12+ Walks 13+ Walks 14+ Walks 14+ Walks 5+ Hit Batters 6+ Hit Batters A Shutout (9+ IP) A Shutout (7+ IP)	11 at Oregon (5/1/) 12 at Cal State Fullerton (2/22/) 13 vs. Rice (2/20/) None Since 20 6 vs. USC (4/3/) 6 vs. USC (4/3/) Quinn Mathews (5 IP), Ryan Bruno (0) Austin Weiermiller (2 IP) & Brandt Pancer (2) 8-0 at Santa Clara (2/26/2

A No-Hitter (5+1P) Chad Hutchinson (5 IP - Rain) at Fresno State (2/1/98) A No-Hitter (9 IP) Jason Middlebrook vs. UCLA (5/8/94; GM 2) A One-Hitter Erik Miller & Carson Rudd (7 IP) vs. Texas (3/10/19) A Two-Hitter Quinn Mathews, Ryan Bruno Austin Weiermiller & Brandt Pancer at Santa Clara (2/26/21)

THE LAST TIME A CA	ARDINAL HITTER HAD
	4, Brock Jones at Washington State (4/1/21)
<u>5+ Hits</u> 6+ Hits 6,	5, Beau Branton at Oregon State (5/13/18) Lonnie Kauppila at Washington State (4/2/11)
<u>0+ Hits</u> 0,	None Since 2001
	6, Brock Jones at Washington State (4/1/21)
6+ RBIS 7+ RBIS	6, Brock Jones at Washington State (4/1/21) 7, Quinn Brodey at Rice (3/9/17)
8+ RBIs	
	None Since 2001
10+ RBIs	None Since 2001
4+ Runs	4, Andrew Daschbach vs. Cal Poly (5/14/19)
	5, Austin Wilson at California (4/9/12)
	6, Carlos Quentin at Santa Clara (4/8/03)
2. Daublas 2.	
<u>3+ Doubles</u> 3, 4+ Doubles	Vincent Martinez at Washington State (4/1/21) None Since 2001
	Andrew Daschbach vs. Oregon State (5/17/19) 3, Jed Lowrie at California (2/27/04)
	<u> </u>
2+ Home Runs	2, Tim Tawa vs. Fresno State (3/28/21)
	4, Andrew Daschbach vs. Cal Poly (5/14/19)
4+ Home Runs	4, Andrew Daschbach vs. Cal Poly (5/14/19)
9+ Total Bases	9, Tim Tawa vs. Fresno State (3/28/21)
10+ Total Bases	
	16, Andrew Daschbach vs. Cal Poly (5/14/19)
12+ Total Bases	16, Andrew Daschbach vs. Cal Poly (5/14/19)
	16, Andrew Daschbach vs. Cal Poly (5/14/19)
7. At Data	7, Vincent Martinez at San Francisco (3/7/21)
	8, Tim Tawa vs. GCU (2/28/20)
A Leadoff Home Run	Tommy Troy at San Francisco (3/7/21) Michael Taylor (4th) at USC (5/26/07)
2 Home Runs in an Inning	Michael Taylor (4th) at USC (5/26/07)
	Brock Jones at Washington State (4/1/21)
	Slam Sean Ratliff at Arizona State (4/6/07)
A PINCN-HIT HOME RUN An Inside-the-Park Home	Christian Molfetta at California (5/11/19)
A Walk-Off Home Run	Quinn Brodey vs. San Jose State (5/2/17) Tim Tawa (3R, B9) 3-2 vs. Michigan (3/3/18)
Home Runs in Consecutiv	e AB
Home Runs in 3+ Consecu	2, Maverick Handley vs. Fresno State (6/3/19)
	4, Andrew Daschbach vs. Cal Poly (5/14/19)
Home Runs in Consecutiv	
at Washir	ngton State (4/1/21) & at Washington State (4/2/21)
Home Runs in 3+ Consecu	itive Games 3, Vincent Martinez
at San Francisco (3/7/	21), vs. UC Irvine (3/12/21) & vs. UC Irvine (3/13/21)
<u>3+ Walks</u>	4, Brock Jones at Washington State (4/3/21)
4+ Walks	4, Brock Jones at Washington State (4/3/21)
5+ Walks	6, Carson Greene vs. GCU (2/28/20)
<u>6+ Walks</u>	6, Carson Greene vs. GCU (2/28/20)
2+ Hit-by-Pitch	2, Andrew Daschbach at USC (5/3/19)
	3, Toby Gerhart vs. UC Davis (5/22/07)
	5, Carlos Quentin at Florida State (2/9/02)
<u>3+ Stolen Bases</u> 4+ Stolen Bases	3, Kyle Stowers at Santa Clara (4/30/19) None Since 2001
2+ Hits in an Inning	2, Nick Brueser & Nick Bellafronto (3rd)
A Walk-Off Hit	at Washington State (3/31/19) Christian Robinson (RBI-1B)
	7-6 (10) vs. San Francisco (3/4/21)
	RDINAL PITCHER HAD
A Complete Game (9+ IP)	Alex Williams (9 IP) vs. Sac State (6/2/19) Alex Williams (9 IP) vs. Sac State (6/2/19)
A Complete Game (7+ IP)	Alex Williams (9 IP) vs. Sac State (6/2/19)
A Shutout (7+ IP)	5-0, John Hochstatter (9 IP) at UCLA (5/3/14) 5-0, John Hochstatter (9 IP) at UCLA (5/3/14)
A Shutout (1 + 11)	
A No-Hitter (5+ IP)	
	utchinson (5 IP - Rain) at Fresno State (2/1/98) Jason Middlebrook vs. UCLA (5/8/94; GM 2)
<u>10+ Strikeouts</u>	11, Brendan Beck vs. Utah (3/19/21)
11+ Strikeouts	11, Brendan Beck vs. Utah (3/19/21)
	12, Erik Miller vs. Fresno State (6/2/19)
	13, Mark Appel at Arizona State (5/3/13)
14+ Strikeouts	15, Mark Appel vs. UNLV (3/8/13)
15+ Strikeouts	15, Mark Appel vs. UNLV (3/8/13) 16, Jason Young vs. Arizona State (3/5/99)
TOT SUIKEOULS	10, Jason roung vs. Anzona State (3/5/99)
>9 Innings Pitched	
10+ Innings Pitched	11, Greg Reynolds vs. Baylor (6/6/05)
	11, Greg Reynolds vs. Baylor (6/6/05)
11+ Innings Pitched	
12+ Innings Pitched	11, Greg Reynolds vs. Baylor (6/6/05)

12+ Innings Pitched 13, Jeremy Guthrie vs. Cal State Fullerton (5/31/02)

ALPHABETICAL R	STED			1 202	1 STANFORD NUMER		ED									
# NAME	POSITION	B/T	CLASS	#		POSITION		WEIGHT	B/T	CLASS		номе	TOWN / LAST	сноог		
33 Brett Barrera	INF	R/R	SO	1	Owen Cobb	INF	6-1	183	R/R	SO	ç		/ash. / Seattle			
20 Brendan Beck	RHP	Ŕ/R	SR	2	Drew Bowser	INF	6-4	212	R/R	FR		,	alif. / Harvard-	,		
2 Drew Bowser	INF	R/R	FR	4	Carson Greene	INF	5-11	183	L/R	SO	S	an Diego	, Calif. / The Ta	ft School		
24 Nick Brueser	INF	R/L	SR	5	Austin Kretzschmar	INF	6-0	201	R/R	JR		La Me	sa, Calif. / Heli	x Charter		
34 Ryan Bruno	LHP	L/L	FR	6	Zach Sehgal	INF	6-2	209	R/R	RS JR			La Jolla, Calif.			
46 Jaden Bruno 15 Grant Burton	RHP OF	R/R R/L	FR JR	7	Brock Jones	OF	6-0	203	L/L	SO			resno, Calif. / E			
1 Owen Cobb	INF	R/R	SO	10	Adam Crampton	INF	6-0	178	R/R	SO	-		id, Calif. / Oak			
10 Adam Crampt		R/R	SO	11	Alberto Rios	C INF/OF	5-10	191	R/R	FR FR	E		r, Calif. / St. Jo			
23 Joey Dixon	RHP/INF	R/R	FR	12 13	Tommy Troy Justin Moore	RHP	5-10 6-5	185 238	R/R R/R	RS SO			Gatos, Calif. / I ustin, Texas / V			
49 Drew Dowd	LHP	L/L	FR	13	Eddie Park	OF	6-1	185	L/L	FR			, Calif. / Valley	-		
38 Nathan Fleiscl		R/R	SO	15	Grant Burton	OF	6-1	212	R/L	JR			Point, Calif. /			
19 Henry Gargus	INF/OF	L/L	SO	16	Vincent Martinez	C	6-2	245	R/R	JR			rcos, Calif. / Sa			
31 Carter Grahan		R/R	FR	18	Cody Jensen	RHP	6-3	189	, R/R	JR			Roseville, Cal			
30 Zach Grech 4 Carson Greene	RHP INF	R/R L/R	5th SO	19	Henry Gargus	INF/OF	6-0	211	L/L	SO			Yakima, Was	h. / Davis		
29 Cole Hinkelma		L/R	30 S0	20	Brendan Beck	RHP	6-2	205	R/R	SR			Corona, Calif.			
25 Kody Huff	C/INF	R/R	SO	21	Tim Tawa	INF/OF	6-0	196	R/R	SR			st Linn, Ore. / \			
18 Cody Jensen	RHP	R/R	JR	23	Joey Dixon	RHP/INF	6-1	167	R/R	FR			Jordan, Utah /			
7 Brock Jones	OF	L/L	SO	24	Nick Brueser	INF	6-3	212	R/L	SR			andler, Ariz. /			
5 Austin Kretzsc		R/R	JR	25	Kody Huff Quinn Mathews	C/INF LHP	5-10 6-4	191 185	R/R L/L	SO SO			ottsdale, Ariz. iejo, Calif. / Ali			
40 Nicolas Lopez	LHP	R/L	JR	26 28	Alex Williams	RHP	6-4	210	L/L L/R	JR	Castro		lif. / Redwood	0		
16 Vincent Martir		R/R	JR	29	Cole Hinkelman	OF/INF	6-4	210	L/R	SO	Castro		namish, Wash.			
26 Quinn Mathew		L/L	SO SO	30	Zach Grech	RHP	6-0	182	R/R	5th	I		s, Nev. / Bishor	, ,		
45 Max Meier 13 Justin Moore	RHP RHP	L/R R/R	SO RS SO	31	Carter Graham	INF	6-1	207	R/R	FR		0	haminade Col			
37 Tommy O'Rou		R/R	FR	33	Brett Barrera	INF	6-2	215	, R/R	SO	Huntington	Beach, Ca	alif. / Huntingt	on Beach		
39 Jacob Palisch	LHP	L/L	SR	34	Ryan Bruno	LHP	6-3	209	L/L	FR	Wellington,	, Fla. / Am	nerican Herita	ge School		
43 Brandt Pancer		-/ - R/R	FR	36	Jonathan Worley	RHP	6-4	195	R/R	RS SR	S	San Diego	, Calif. / High	ech High		
14 Eddie Park	OF	L/L	FR	37	Tommy O'Rourke	RHP	6-1	199	R/R	FR			n, N.J. / Seton			
11 Alberto Rios	С	R/R	FR	38	Nathan Fleischli	RHP	6-5	213	R/R	SO			alif. / Sacred H			
44 Christian Robi		L/L	SR	39	Jacob Palisch	LHP	6-4	215	L/L	SR			as / Jesuit Col			
6 Zach Sehgal	INF	R/R	RS JR	40	Nicolas Lopez	LHP	6-4	200	R/L	JR		-	y, Calif. / Junip			
41 Matt Swartz 21 Tim Tawa	LHP INF/OF	L/L R/R	SO SR	41 42	Matt Swartz Austin Weiermiller	LHP LHP	6-4 5-10	247 170	L/L L/L	SO SR	F		on Beach, Calif Milton, Ga. / Ca			
12 Tommy Troy	INF/OF	R/R	FR	42	Brandt Pancer	RHP	6-0	190	R/R	FR			nee, Ga. / Nort			
42 Austin Weierm	,	L/L	SR	44	Christian Robinson	OF	6-2	211	L/L	SR		Suwai	Melbourne, F			
28 Alex Williams	RHP	L/R	JR	45	Max Meier	RHP	6-1	204	L/R	SO	Belm	nont. Mas	ss. / Lawrence			
36 Jonathan Wor		R/R	RS SR	46	Jaden Bruno	RHP	6-3	207	R/R	FR			nerican Herita			
	-			49	Drew Dowd	LHP	6-2	195	Ĺ/L	FR	0,		t, Calif. / Junip			
COACHING STAFF			(5.1.1)													
8 David Esquer	Clark & Elizabeth			1	DNUNCIATIONS											
17 Thomas Eager	Stanford '87	Stanford '87 4th Year Assistant Coach 4th Year		I Nick	Nick Brueser		BREW-SER		Max Meier			MYER				
	Accistant Co	ach	Ath Voor											LIKE NAIL POLISH		
11 HIOHAS Lager			4th Year	Dav	id Esquer		ESS-KERR	1	Jaco	b Palisch		LII		H		
0	Pitching Coa	ach		Dav Nati	id Esquer han Fleischli		ESS-KERR FLY-SHLEE	1	Jaco Zach	b Palisch Sehgal	iller		SEH-GAWL	H		
22 Tommy Nicho	Pitching Coa	ach bach	4th Year 4th Year	Dav Natl Zacl	id Esquer han Fleischli h Grech		ESS-KERR FLY-SHLEE GRETCH	Ē	Jaco Zach Aust	b Palisch Sehgal in Weierm			SEH-GAWL NIRER-MILLER	H		
0	Pitching Coa son Assistant Co Third Base (ach Dach Coach		Dav Nati Zaci Cole	id Esquer han Fleischli h Grech e Hinkelman	Н	ESS-KERR FLY-SHLEE GRETCH N-KULL-M	EN	Jaco Zach Aust	b Palisch Sehgal			SEH-GAWL	Η		
22 Tommy Nicho	Pitching Coa son Assistant Co Third Base (ach oach Coach nt Coach	4th Year	Dav Nati Zaci Cole	id Esquer han Fleischli h Grech	Н	ESS-KERR FLY-SHLEE GRETCH	EN	Jaco Zach Aust	b Palisch Sehgal in Weierm			SEH-GAWL NIRER-MILLER	H		
22 Tommy Nicho3 Steve Rodrigu	Pitching Coa son Assistant Co Third Base C ez Vol. Assistar	ach oach Coach nt Coach	4th Year	Dav Nati Zaci Cole	id Esquer han Fleischli h Grech e Hinkelman	Н	ESS-KERR FLY-SHLEE GRETCH N-KULL-M	EN	Jaco Zach Aust	b Palisch Sehgal in Weierm			SEH-GAWL NIRER-MILLER	н		
22 Tommy Nicho 3 Steve Rodrigu SUPPORT STAFF	Pitching Coa son Assistant Co Third Base C ez Vol. Assistar First Base Co	ach oach Coach nt Coach oach	4th Year	Dav Natl Zacl Cole Aust	id Esquer han Fleischli h Grech e Hinkelman tin Kretzschmar	Н	ESS-KERR FLY-SHLEE GRETCH N-KULL-M	EN	Jaco Zach Aust Jona	b Palisch I Sehgal in Weierm athan Wor			SEH-GAWL NIRER-MILLER	н		
22 Tommy Nicho 3 Steve Rodrigu SUPPORT STAFF Director of Operati	Pitching Coa son Assistant Co Third Base (ez Vol. Assistar First Base Co Dons Jeanette Mo	ach oach Coach nt Coach oach organti	4th Year	Dav Natl Zacl Cole Aust	id Esquer han Fleischli h Grech 2 Hinkelman tin Kretzschmar CHERS	HI	ESS-KERR FLY-SHLEE GRETCH IN-KULL-M RETCH-MA	EN	Jaco Zach Aust Jona	b Palisch Sehgal in Weierm athan Worl	ey		SEH-GAWL NIRER-MILLER WURR-LEE	н		
22 Tommy Nicho 3 Steve Rodrigu SUPPORT STAFF Director of Operati Video Coordinator	Pitching Coa son Assistant Co Third Base C 22 Vol. Assistar First Base C ons Jeanette Mo Sky Valenzu	ach bach Coach nt Coach oach organti ela	4th Year	Dav Natl Zacl Cole Aust CAT 11	id Esquer han Fleischli h Grech 2 Hinkelman tin Kretzschmar CHERS Alberto Rios	HI K FR	ESS-KERR FLY-SHLEE GRETCH IN-KULL-M RETCH-MA	EN	Jaco Zach Aust Jona INFIE 1	b Palisch o Sehgal in Weierm athan Wor ELDERS Owen Col	ey	SO	SEH-GAWL NIRER-MILLER WURR-LEE R/R	н		
22 Tommy Nicho 3 Steve Rodrigu SUPPORT STAFF Director of Operati	Pitching Coa son Assistant Co Third Base C 22 Vol. Assistar First Base C ons Jeanette Mo Sky Valenzu	ach Dach Coach It Coach oach Drganti ela	4th Year	Dav Natl Zacl Cole Aust CAT 11	id Esquer han Fleischli h Grech e Hinkelman tin Kretzschmar C CHERS Alberto Rios Vincent Martinez	HI K FR JR	ESS-KERR FLY-SHLEE GRETCH N-KULL-M RETCH-MA R/R R/R	EN	Jaco Zach Aust Jona INFIE 1 2	b Palisch Sehgal in Weierm athan Worl ELDERS Owen Cob Drew Bow	ey ob /ser	SO FR	SEH-GAWL WIRER-MILLER WURR-LEE R/R R/R	н		
22 Tommy Nicho 3 Steve Rodrigu SUPPORT STAFF Director of Operati Video Coordinator Sports Performanc	Pitching Coa son Assistant Co Third Base C ez Vol. Assistar First Base Co ons Jeanette Mo Sky Valenzu e Lucas Miller	ach bach Coach nt Coach oach organti ela e	4th Year	Dav Natl Zacl Cole Aust CAT 11	id Esquer han Fleischli h Grech 2 Hinkelman tin Kretzschmar CHERS Alberto Rios	HI K FR	ESS-KERR FLY-SHLEE GRETCH IN-KULL-M RETCH-MA	EN	Jaco Zach Jona INFIE 1 2 4	b Palisch Sehgal in Weierm athan Worl ELDERS Owen Cob Drew Bow Carson Gr	ey ob rser eene	SO FR SO	SEH-GAWL NIRER-MILLER WURR-LEE R/R R/R L/R	н		
22 Tommy Nicho 3 Steve Rodrigu SUPPORT STAFF Director of Operati Video Coordinator Sports Performanc Sports Medicine	Pitching Coa son Assistant Co Third Base C ez Vol. Assistar First Base Co Sky Valenzu e Lucas Miller John Urson	ach Dach Coach nt Coach oach organti ela e	4th Year	Dav Natl Zacl Cole Aust CAT 11 16 25	id Esquer han Fleischli h Grech e Hinkelman tin Kretzschmar CHERS Alberto Rios Vincent Martinez Kody Huff *	FR JR SO	ESS-KERR FLY-SHLEE GRETCH N-KULL-M RETCH-MA R/R R/R	EN	Jaco Zach Jona INFIE 1 2 4 5	b Palisch a Sehgal in Weierm athan Worl ELDERS Owen Col Drew Bow Carson Gr Austin Kre	ey bb rser eene etzschmar	SO FR SO JR	SEH-GAWL NIRER-MILLER WURR-LEE R/R R/R L/R R/R	н		
22 Tommy Nicho 3 Steve Rodrigu SUPPORT STAFF Director of Operati Video Coordinator Sports Performanc Sports Medicine Academic Services	Pitching Coa son Assistant Co Third Base C ez Vol. Assistar First Base C Ons Jeanette Mo Sky Valenzu e Lucas Miller John Urson Nick Combo	ach Dach Coach nt Coach oach organti ela e	4th Year	Dav Natl Zacl Cole Aust CAT 11 16 25 LEF	id Esquer han Fleischli h Grech e Hinkelman tin Kretzschmar CHERS Alberto Rios Vincent Martinez Kody Huff * T-HANDED PITCHERS	FR JR SO	ESS-KERR FLY-SHLEE GRETCH IN-KULL-M RETCH-MA R/R R/R R/R	EN	Jaco Zach Aust Jona INFIE 1 2 4 5 6	b Palisch Sehgal in Weierm athan Wor tathan Wor ELDERS Owen Cot Drew Bow Carson Gr Austin Kre Zach Sehg	ey bb iser eene itzschmar gal	SO FR SO JR RS JR	SEH-GAWL NIRER-MILLER WURR-LEE R/R R/R L/R R/R R/R R/R	н		
22 Tommy Nicho 3 Steve Rodrigu SUPPORT STAFF Director of Operati Video Coordinator Sports Performanc Sports Medicine Academic Services Equipment	Pitching Coa son Assistant Co Third Base (ez Vol. Assistar First Base Co Sky Valenzu e Lucas Miller John Urson Nick Combo Justin Math	ach Dach Coach nt Coach oach organti ela e	4th Year	Dav Natl Zacl Cole Aust CAT 11 16 25	id Esquer han Fleischli h Grech e Hinkelman tin Kretzschmar CHERS Alberto Rios Vincent Martinez Kody Huff * T-HANDED PITCHERS Quinn Mathews	FR JR SO SO	ESS-KERR FLY-SHLEE GRETCH IN-KULL-M RETCH-MA R/R R/R R/R L/L	EN	Jaco Zach Aust Jona INFIE 1 2 4 5 6 10	b Palisch Sehgal in Weierm athan Wor tathan Wor ELDERS Owen Col Drew Bow Carson Gr Austin Kre Zach Sehg Adam Cra	ey ser eene tzschmar gal mpton	SO FR SO JR RS JR SO	SEH-GAWL NIRER-MILLER WURR-LEE R/R R/R L/R R/R R/R R/R R/R	н		
22 Tommy Nicho 3 Steve Rodrigu SUPPORT STAFF Director of Operati Video Coordinator Sports Performanc Sports Medicine Academic Services Equipment ROSTER BY CLASS	Pitching Coa son Assistant Co Third Base C 22 Vol. Assistar First Base C 5 Sky Valenzu e Lucas Miller John Urson Nick Combo Justin Math	ach Dach Coach It Coach oach Organti ela G is	4th Year	Dav Natl Zacl Cole Aust 11 11 16 25 LEF 26	id Esquer han Fleischli h Grech e Hinkelman tin Kretzschmar CHERS Alberto Rios Vincent Martinez Kody Huff * T-HANDED PITCHERS	FR JR SO	ESS-KERR FLY-SHLEE GRETCH IN-KULL-M RETCH-MA R/R R/R R/R L/L L/L	EN	Jaco Zach Aust Jona INFIE 1 2 4 5 6 10 12	b Palisch a Sehgal in Weierm ithan Work than Work ELDERS Owen Cob Drew Bow Carson Gr Austin Kre Zach Sehg Adam Cra Tommy Tu	ey ser eene stzschmar gal mpton oy *	SO FR SO JR RS JR SO FR	SEH-GAWL NIRER-MILLER WURR-LEE R/R R/R R/R R/R R/R R/R R/R R/R	н		
22 Tommy Nicho 3 Steve Rodrigu SUPPORT STAFF Director of Operati Video Coordinator Sports Performanc Sports Medicine Academic Services Equipment ROSTER BY CLASS Freshmen	Pitching Coa son Assistant Co Third Base C ez Vol. Assistar First Base Co Sky Valenzu e Lucas Miller John Ursono Nick Combo Justin Math	ach bach Coach tt Coach oach organti ela b is nores	4th Year	Dav Natl Zacl Cole Aust CAT 11 16 25 LEF 26 34	id Esquer han Fleischli h Grech e Hinkelman tin Kretzschmar CHERS Alberto Rios Vincent Martinez Kody Huff * T-HANDED PITCHERS Quinn Mathews Ryan Bruno	FR JR SO SO FR	ESS-KERR FLY-SHLEE GRETCH IN-KULL-M RETCH-MA R/R R/R R/R L/L	EN	Jaco Zach Aust Jona INFIE 1 2 4 5 6 10 12 19	b Palisch Sehgal in Weierm athan Wor ELDERS Owen Col Drew Bow Carson Gr Austin Kre Zach Sehg Adam Cra	ey bb iser eene etzschmar gal mpton oy * rgus *	SO FR SO JR RS JR SO	SEH-GAWL NIRER-MILLER WURR-LEE R/R R/R L/R R/R R/R R/R R/R	н		
22 Tommy Nicho 3 Steve Rodrigu SUPPORT STAFF Director of Operati Video Coordinator Sports Performanc Sports Medicine Academic Services Equipment ROSTER BY CLASS Freshmen 2 Drew Bowser	Pitching Coa son Assistant Co Third Base C ez Vol. Assistar First Base Co Sky Valenzu e Lucas Miller John Ursono Nick Combo Justin Math	ach bach Coach tt Coach oach organti ela b is nores en Cobb	4th Year 2nd Year	Dav Natl Zacl Cole Aust 11 16 25 LEF 26 34 39	id Esquer han Fleischli h Grech e Hinkelman tin Kretzschmar CHERS Alberto Rios Vincent Martinez Kody Huff * T-HANDED PITCHERS Quinn Mathews Ryan Bruno Jacob Palisch	FR JR SO FR SR	ESS-KERR FLY-SHLEE GRETCH IN-KULL-M RETCH-MA R/R R/R R/R L/L L/L L/L L/L	EN	Jaco Zach Aust Jona 1 2 4 5 6 10 12 19 21	b Palisch a Sehgal in Weierm athan Work than Work StDERS Owen Cot Drew Bow Carson Gr Austin Kre Zach Sehg Adam Cra Tommy Ti Henry Gai	ey ser eene etzschmar gal mpton oy * gus *	SO FR SO JR RS JR SO FR SO FR SO	SEH-GAWL WIRER-MILLER WURR-LEE R/R R/R R/R R/R R/R R/R R/R R/R L/L	н		
22 Tommy Nicho 3 Steve Rodrigu SUPPORT STAFF Director of Operati Video Coordinator Sports Performanc Sports Medicine Academic Services Equipment ROSTER BY CLASS Freshmen 2 Drew Bowser 11 Alberto Rios	Pitching Coa son Assistant Co Third Base C ez Vol. Assistar First Base Co Sky Valenzu e Lucas Miller John Ursono Nick Combo Justin Math Sophom 1 Owe 4 Cars	ach bach Coach tt Coach oach organti ela b is hores en Cobb son Greer	4th Year 2nd Year	Dav Natl Zack Cole Aust 11 16 25 LEF 26 34 39 40	id Esquer han Fleischli h Grech e Hinkelman tin Kretzschmar CHERS Alberto Rios Vincent Martinez Kody Huff * T-HANDED PITCHERS Quinn Mathews Ryan Bruno Jacob Palisch Nicolas Lopez	FR JR SO FR SR JR	ESS-KERR FLY-SHLEE GRETCH IN-KULL-M RETCH-MA R/R R/R R/R L/L L/L L/L L/L R/L	EN	Jaco Zach Aust Jona 1 1 2 4 5 6 10 12 19 21 23	b Palisch is Sehgal in Weierm than Work than Work St LDERS Owen Cot Drew Bow Carson Gr Austin Kre Zach Sehg Adam Cra Tommy Ti Henry Gau Tim Tawa	ey bb ser eene ttzschmar gal mpton oy * gus * * *	SO FR SO JR RS JR SO FR SO SR	SEH-GAWL WIRER-MILLER WURR-LEE R/R R/R L/R R/R R/R R/R R/R L/L R/R	н		
22 Tommy Nicho 3 Steve Rodrigu SUPPORT STAFF Director of Operati Video Coordinator Sports Performanc Sports Medicine Academic Services Equipment ROSTER BY CLASS Freshmen 2 Drew Bowser	Pitching Coa son Assistant Co Third Base C vol. Assistar First Base Co Dons Jeanette Mo Sky Valenzu e Lucas Miller John Urson Nick Combo Justin Math Sophom 1 Owe 4 Cars 7 Brod	ach bach Coach tt Coach oach organti ela b is nores en Cobb	4th Year 2nd Year	Dav Natil Zack Cole Aust 11 16 25 LEF 26 34 39 40 41	id Esquer han Fleischli h Grech e Hinkelman tin Kretzschmar CHERS Alberto Rios Vincent Martinez Kody Huff * T-HANDED PITCHERS Quinn Mathews Ryan Bruno Jacob Palisch Nicolas Lopez Matt Swartz	FR JR SO FR SO FR SR JR SO	ESS-KERR FLY-SHLEE GRETCH IN-KULL-M RETCH-MA R/R R/R R/R L/L L/L L/L L/L L/L L/L	EN	Jaco Zach Aust Jona 1 1 2 4 5 6 10 12 19 21 23 24 25	b Palisch i Sehgal in Weierm ithan Worl sthan Worl sthan Worl sthan Worl sthan Worl Carson Gr Austin Kre Zach Sehş Adam Cra Tommy Ti Henry Gai Tommy Ti Henry Gai Tim Tawa Joey Dixo Nick Brue Kody Huff	ey bb iser eene etzschmar gal mpton oy * rgus * * n * ser *	SO FR SO JR RS JR SO FR SO SR FR SR SO	SEH-GAWL NIRER-MILLER WURR-LEE R/R R/R L/R R/R R/R R/R R/R R/R R/R R/R	н		
22 Tommy Nicho 3 Steve Rodrigu SUPPORT STAFF Director of Operati Video Coordinator Sports Performanc Sports Medicine Academic Services Equipment ROSTER BY CLASS Freshmen 2 Drew Bowser 11 Alberto Rios 12 Tommy Troy	Pitching Coa son Assistant Co Third Base C ez Vol. Assistar First Base Co Sky Valenzu e Lucas Miller John Urson Nick Combo Justin Math Sophom 1 Owe 4 Cars 7 Broo 10 Ada	ach pach Coach nt Coach organti ela e b is en Cobb son Greer ck Jones	4th Year 2nd Year	Dav Natil Zacl Cole Aust 11 16 25 LEF 26 34 39 40 41 42 49	id Esquer han Fleischli h Grech e Hinkelman tin Kretzschmar CHERS Alberto Rios Vincent Martinez Kody Huff * T-HANDED PITCHERS Quinn Mathews Ryan Bruno Jacob Palisch Nicolas Lopez Matt Swartz Austin Weiermiller Drew Dowd	FR JR SO FR SR JR SO FR SR FR FR	ESS-KERR FLY-SHLEE GRETCH IN-KULL-M RETCH-MA R/R R/R R/R R/R L/L L/L L/L L/L L/L L/L	EN	Jaco Zach Aust Jona INFIE 1 2 4 5 6 10 12 19 21 23 24 25 29	b Palisch i Sehgal in Weierm ithan Worl than Worl sthan Worl sthan Worl sthan Worl Drew Bow Carson Gr Austin Kre Zach Sehg Adam Cra Tommy Ti Henry Gai Tim Tawa Joey Dixo Nick Brue Kody Huff Cole Hink	ey bb iser eene etzschmar gal mpton oy * igus * * n * ser * elman *	SO FR SO JR RS JR SO FR SO SR FR SR SO SO SO	SEH-GAWL NIRER-MILLER WURR-LEE R/R R/R L/R R/R R/R R/R R/R R/R R/R R/R	н		
22 Tommy Nicho 3 Steve Rodrigu SUPPORT STAFF Director of Operati Video Coordinator Sports Performanc Sports Medicine Academic Services Equipment ROSTER BY CLASS Freshmen 2 Drew Bowser 11 Alberto Rios 12 Tommy Troy 14 Eddie Park 23 Joey Dixon 31 Carter Grahan	Pitching Coa son Assistant Co Third Base C 22 Vol. Assistar First Base Co Sky Valenzu e Lucas Miller John Urson Nick Combo Justin Math Sophom 1 Owe 4 Cars 7 Broo 10 Ada 13 Just	ach bach Coach tt Coach organti ela b e b son Greer ck Jones m Cramp tin Moore nry Gargu:	4th Year 2nd Year	Dav Natl Zacl Cole Ausi CAT 11 16 25 LEF 26 34 39 40 41 42 49 RIG	id Esquer han Fleischli h Grech e Hinkelman tin Kretzschmar CHERS Alberto Rios Vincent Martinez Kody Huff * T-HANDED PITCHERS Quinn Mathews Ryan Bruno Jacob Palisch Nicolas Lopez Matt Swartz Austin Weiermiller Drew Dowd HT-HANDED PITCHEI	FR JR SO FR SR JR SR JR SO SR FR FR FR	ESS-KERR FLY-SHLEE GRETCH IN-KULL-M RETCH-MA R/R R/R R/R L/L L/L L/L L/L L/L L/L L/L	EN	Jaco Zach Aust Jona INFIE 1 2 4 5 6 10 12 19 21 23 24 25 29 31	b Palisch a Sehgal in Weierm ithan Worl ELDERS Owen Cob Drew Bow Carson Gr Austin Kre Zach Sehg Adam Cra Tommy Ti Henry Gai Tim Tawa Joey Dixo Nick Brue Kody Huff Cole Hink Carter Gra	ey bb iser eene etzschmar gal mpton oy * gus * * n * ser * elman * iham	SO FR SO JR RS JR SO FR SO FR SR FR SR SO SO FR	SEH-GAWL NIRER-MILLER WURR-LEE R/R R/R L/R R/R R/R R/R R/R R/R R/R R/R	н		
22 Tommy Nicho 3 Steve Rodrigu SUPPORT STAFF Director of Operati Video Coordinator Sports Performanc Sports Medicine Academic Services Equipment ROSTER BY CLASS Freshmen 2 Drew Bowser 11 Alberto Rios 12 Tommy Troy 14 Eddie Park 23 Joey Dixon 31 Carter Graham 34 Ryan Bruno	Pitching Coa son Assistant Co Third Base C Z Vol. Assistar First Base C Dons Jeanette Mo Sky Valenzu e Lucas Miller John Urson Nick Combo Justin Math Sophom 1 Owe 4 Cars 7 Bro 10 Ada 13 Jusi 19 Hen 25 Kod	ach bach Coach tt Coach organti ela e b is en Cobb son Greer ck Jones m Cramp tin Moore in Corer y Gargu: ly Huff	4th Year 2nd Year he ton	Dav Natl Zacl Cole Ausi CAT 11 16 25 LEF 26 34 39 40 41 42 49 RIG 13	id Esquer han Fleischli h Grech E Hinkelman tin Kretzschmar CHERS Alberto Rios Vincent Martinez Kody Huff * T-HANDED PITCHERS Quinn Mathews Ryan Bruno Jacob Palisch Nicolas Lopez Matt Swartz Austin Weiermiller Drew Dowd HT-HANDED PITCHEI Justin Moore	FR JR SO FR SR JR SR JR SO SR FR FR RS SO	ESS-KERR FLY-SHLEE GRETCH IN-KULL-M RETCH-MA R/R R/R R/R L/L L/L L/L L/L L/L L/L L/L	EN	Jaco Zach Aust Jona INFIE 1 2 4 5 6 10 12 19 21 23 24 25 29 31	b Palisch i Sehgal in Weierm ithan Worl than Worl sthan Worl sthan Worl sthan Worl Drew Bow Carson Gr Austin Kre Zach Sehg Adam Cra Tommy Ti Henry Gai Tim Tawa Joey Dixo Nick Brue Kody Huff Cole Hink	ey bb iser eene etzschmar gal mpton oy * gus * * n * ser * elman * iham	SO FR SO JR RS JR SO FR SO SR FR SR SO SO SO	SEH-GAWL NIRER-MILLER WURR-LEE R/R R/R R/R R/R R/R R/R R/R R/R R/R R	н		
22 Tommy Nicho 3 Steve Rodrigu SUPPORT STAFF Director of Operati Video Coordinator Sports Performanc Sports Medicine Academic Services Equipment ROSTER BY CLASS Freshmen 2 Drew Bowser 11 Alberto Rios 12 Tommy Troy 14 Eddie Park 23 Joey Dixon 31 Carter Grahan 34 Ryan Bruno 37 Tommy O'Rou	Pitching Coa son Assistant Co Third Base C Z Vol. Assistar First Base Co Sky Valenzu e Lucas Miller John Urson Nick Combo Justin Math Sophom 1 Owe 4 Cars 7 Bro 10 Ada 13 Just 1 Owe 4 Cars 7 Bro 10 Ada 13 Just 10 Hen 25 Kod	ach bach Coach tt Coach oach organti ela e b is en Cobb son Greer ck Jones m Cramp tin Moore ty Huff nn Mathe	4th Year 2nd Year e ton s ws	Dav Natl Zacl Cole Ausi CAT 11 16 25 LEF 26 34 39 40 41 42 49 RIG 13 18	id Esquer han Fleischli h Grech e Hinkelman tin Kretzschmar CHERS Alberto Rios Vincent Martinez Kody Huff * T-HANDED PITCHERS Quinn Mathews Ryan Bruno Jacob Palisch Nicolas Lopez Matt Swartz Austin Weiermiller Drew Dowd HT-HANDED PITCHEI Justin Moore Cody Jensen	FR JR SO FR SO FR SR JR SO SR FR FR RS SO JR	ESS-KERR FLY-SHLEE GRETCH IN-KULL-M RETCH-MA R/R R/R R/R L/L L/L L/L L/L L/L L/L L/L	EN	Jaco Zach Aust Jona INFIE 1 2 4 5 6 10 12 19 21 23 24 25 29 31 33	b Palisch a Sehgal in Weierm athan Work than Work StDERS Owen Cot Drew Bow Carson Gr Austin Kre Zach Sehg Adam Cra Tommy Ti Henry Gai Tim Tawa Joey Dixo Nick Brue Kody Huff Cole Hink Cole Hink Cole Hink Carter Gra Brett Barr	ey bb iser eene etzschmar gal mpton oy * gus * * n * ser * elman * iham	SO FR SO JR RS JR SO FR SO FR SR FR SR SO SO FR	SEH-GAWL NIRER-MILLER WURR-LEE R/R R/R L/R R/R R/R R/R R/R R/R R/R R/R	н		
22 Tommy Nicho 3 Steve Rodrigu SUPPORT STAFF Director of Operati Video Coordinator Sports Performanc Sports Performanc Sports Medicine Academic Services Equipment ROSTER BY CLASS Freshmen 2 Drew Bowser 11 Alberto Rios 12 Tommy Troy 14 Eddie Park 23 Joey Dixon 31 Carter Grahan 34 Ryan Bruno 37 Tommy O'Rou 43 Brandt Pancer	Pitching Coa son Assistant Co Third Base C vol. Assistar First Base Co Dons Jeanette Mo Sky Valenzu e Lucas Miller John Urson Nick Combo Justin Math Sophom 1 Owe 4 Cars 7 Brow 10 Ada 13 Jusi 1 9 Hen 25 Kod rke 26 Qui 29 Cole	ach bach Coach th Coach organti ela e b is en Cobb son Greer ck Jones m Cramp tin Moore yry Gargu: ly Huff nn Mathe e Hinkelm	4th Year 2nd Year ton s ws	Dav Natl Zacl Cole Aust 11 16 25 LEF 26 34 39 40 41 42 49 RIG 13 18 20	id Esquer han Fleischli h Grech e Hinkelman tin Kretzschmar CHERS Alberto Rios Vincent Martinez Kody Huff * T-HANDED PITCHERS Quinn Mathews Ryan Bruno Jacob Palisch Nicolas Lopez Matt Swartz Austin Weiermiller Drew Dowd HT-HANDED PITCHEI Justin Moore Cody Jensen Brendan Beck	FR JR SO FR SO FR SR JR SO SR FR FR RS SO JR SR	ESS-KERR FLY-SHLEE GRETCH IN-KULL-M RETCH-MA R/R R/R R/R L/L L/L L/L L/L L/L L/L L/L	EN	Jaco Zach Aust Jona INFIE 1 2 4 5 6 10 12 19 21 23 24 25 29 31 33 OUTE	b Palisch a Sehgal in Weierm athan Work than Work Ball Ball Ball Coler Ball Sehg Adam Cra Doey Dixo Nick Brue Kody Huff Cole Hink Carter Gra Brett Barr FIELDERS	ey bb sser eene ttzschmar gal mpton oy * gus * * elman * ham era	SO FR SO JR RS JR SO FR SO SR FR SO SO FR SO	SEH-GAWL WIRER-MILLER WURR-LEE R/R R/R R/R R/R R/R R/R R/R R/R R/R R	н		
22 Tommy Nicho 3 Steve Rodrigu SUPPORT STAFF Director of Operati Video Coordinator Sports Performanc Sports Medicine Academic Services Equipment ROSTER BY CLASS Freshmen 2 Drew Bowser 11 Alberto Rios 12 Tommy Troy 14 Eddie Park 23 Joey Dixon 31 Carter Grahan 34 Ryan Bruno 37 Tommy O'Rou	Pitching Coa son Assistant Co Third Base C ez Vol. Assistar First Base Co Sky Valenzu e Lucas Miller John Urson Nick Combo Justin Math Sophom 1 Owc 4 Cars 7 Bro 10 Ada 13 Just 19 Hen 25 Kod rke 26 Qui 29 Cole 33 Bref	ach bach Coach tt Coach oach organti ela e b is en Cobb son Greer ck Jones m Cramp tin Moore ty Huff nn Mathe	4th Year 2nd Year e ton s ws ian	Dav Natl Zacl Cole Ausi CAT 11 16 25 LEF 26 34 39 40 41 42 49 RIG 13 18	id Esquer han Fleischli h Grech e Hinkelman tin Kretzschmar CHERS Alberto Rios Vincent Martinez Kody Huff * T-HANDED PITCHERS Quinn Mathews Ryan Bruno Jacob Palisch Nicolas Lopez Matt Swartz Austin Weiermiller Drew Dowd HT-HANDED PITCHEI Justin Moore Cody Jensen	FR JR SO FR SO FR SR JR SO SR FR FR RS SO JR	ESS-KERR FLY-SHLEE GRETCH IN-KULL-M RETCH-MA R/R R/R R/R L/L L/L L/L L/L L/L L/L L/L	EN	Jaco Zach Aust Jona INFIE 1 2 4 5 6 10 12 19 21 23 24 25 29 31 33 OUTF 7	b Palisch a Sehgal in Weierm athan Work than Work StDERS Owen Cot Drew Bow Carson Gr Austin Kre Zach Sehg Adam Cra Tommy Th Henry Gau Tim Tawa Joey Dixo Nick Brue Kody Huff Cole Hink Carter Gra Brett Barr StELDERS Brock Jor	ey bb iser eene etzschmar gal mpton oy * gus * * n * ser * elman * iham era es	SO FR SO JR RS JR SO FR SO SR FR SO SO FR SO SO	SEH-GAWL NIRER-MILLER WURR-LEE R/R R/R L/R R/R R/R R/R R/R R/R R/R R/R	н		
 22 Tommy Nicho 3 Steve Rodrigu SUPPORT STAFF Director of Operati Video Coordinator Sports Performance Sports Medicine Academic Services Equipment ROSTER BY CLASS Freshmen 2 Drew Bowser 11 Alberto Rios 12 Tommy Troy 14 Eddie Park 23 Joey Dixon 31 Carter Grahan 34 Ryan Bruno 37 Tommy O'Rou 43 Brandt Pancer 46 Jaden Bruno 	Pitching Coa son Assistant Co Third Base C ez Vol. Assistar First Base Co Sky Valenzu e Lucas Miller John Urson Nick Combo Justin Math Sophom 1 Owe 4 Care 7 Bro 10 Ada 13 Just 19 Hen 25 Kod rke 26 Qui 29 Cold 33 Bret 38 Nat	ach bach Coach th Coach organti ela is e bores en Cobb son Greer ck Jones m Cramp tin Moore try Gargu: ly Huff nn Mathe e Hinkelm tt Barrera	4th Year 2nd Year e ton s ws ian	Dav Natil Zaci Cole Aust 11 16 25 LEF 26 34 39 40 41 42 49 RIG 13 18 20 23	id Esquer han Fleischli h Grech e Hinkelman tin Kretzschmar CHERS Alberto Rios Vincent Martinez Kody Huff * T-HANDED PITCHERS Quinn Mathews Ryan Bruno Jacob Palisch Nicolas Lopez Matt Swartz Austin Weiermiller Drew Dowd HT-HANDED PITCHEI Justin Moore Cody Jensen Brendan Beck Joey Dixon *	FR JR SO FR SO FR SR JR SO SR FR R SO SR FR R SS FR FR	ESS-KERR FLY-SHLEE GRETCH IN-KULL-M RETCH-MA R/R R/R R/R L/L L/L L/L L/L L/L L/L L/L	EN	Jaco Zach Aust Jona INFIE 1 2 4 5 6 10 12 19 21 23 24 25 29 31 33 OUTTF 7 12	b Palisch a Sehgal in Weierm athan Work than Work Ball Ball Ball Coler Ball Sehg Adam Cra Doey Dixo Nick Brue Kody Huff Cole Hink Carter Gra Brett Barr FIELDERS	ey bb iser eene etzschmar gal mpton oy * gus * * n * ser * elman * iham era es oy *	SO FR SO JR RS JR SO FR SO SR FR SO SO FR SO	SEH-GAWL WIRER-MILLER WURR-LEE R/R R/R R/R R/R R/R R/R R/R R/R R/R R	н		
 22 Tommy Nicho 3 Steve Rodrigu SUPPORT STAFF Director of Operati Video Coordinator Sports Performance Sports Medicine Academic Services Equipment ROSTER BY CLASS Freshmen 2 Drew Bowser 11 Alberto Rios 12 Tommy Troy 14 Eddie Park 23 Joey Dixon 31 Carter Grahan 34 Ryan Bruno 37 Tommy O'Rou 43 Brandt Pancer 46 Jaden Bruno 	Pitching Coa son Assistant Co Third Base C ez Vol. Assistar First Base Co Sky Valenzu e Lucas Miller John Urson Nick Combo Justin Math Sophom 1 Owa 4 Cars 7 Broo 10 Ada 13 Just 19 Hen 25 Kod rke 26 Qui 29 Cole 33 Bref 38 Nat 41 Mat	ach bach Coach tt Coach organti ela e b is en Cobb son Greer ck Jones m Cramp tin Moore try Gargu: y Huff nn Mathe e Hinkelm tt Barrera han Fleise	4th Year 2nd Year e ton s ws ian	Dav Natil Zaci Cola Aust 11 16 25 LEF 26 34 39 40 41 42 49 RIG 13 18 20 23 28	id Esquer han Fleischli h Grech e Hinkelman tin Kretzschmar CCHERS Alberto Rios Vincent Martinez Kody Huff * T-HANDED PITCHERS Quinn Mathews Ryan Bruno Jacob Palisch Nicolas Lopez Matt Swartz Austin Weiermiller Drew Dowd HT-HANDED PITCHEI Justin Moore Cody Jensen Brendan Beck Joey Dixon * Alex Williams	FR JR SO FR SO FR SR JR SO SR FR SR FR JR SR FR JR	ESS-KERR FLY-SHLEE GRETCH IN-KULL-M RETCH-MA R/R R/R R/R R/R L/L L/L L/L L/L L/L L/L	EN	Jaco Zach Aust Jona 1 1 2 4 5 6 10 12 19 21 23 24 25 29 31 33 OUTF 7 12 14	b Palisch a Sehgal in Weierm athan Worl EDERS Owen Cot Drew Bow Carson Gr Austin Kre Zach Sehş Adam Cra Tommy Tr Henry Gau Joey Dixo Nick Brue Kody Huff Cole Hink Carter Gra Brett Barr ELDERS Brock Jor Tommy Tr	ey bb iser eene etzschmar gal mpton oy * rgus * * n * ser * elman * iham era es ioy *	SO FR SO JR SO FR SO SR FR SO SO FR SO SO FR SO FR	SEH-GAWL NIRER-MILLER WURR-LEE R/R R/R R/R R/R R/R R/R R/R R/R R/R R	н		
 22 Tommy Nicho 3 Steve Rodrigu SUPPORT STAFF Director of Operati Video Coordinator Sports Performance Sports Medicine Academic Services Equipment ROSTER BY CLASS Freshmen 2 Drew Bowser 11 Alberto Rios 12 Tommy Troy 14 Eddie Park 23 Joey Dixon 21 Carter Grahan 34 Ryan Bruno 37 Tommy O'Rou 43 Brandt Pancer 46 Jaden Bruno 49 Drew Dowd 	Pitching Coa son Assistant Co Third Base C ez Vol. Assistar First Base Co Sky Valenzu e Lucas Miller John Urson Nick Combo Justin Math Sophom 1 Owa 4 Cars 7 Broo 10 Ada 13 Just 19 Hen 25 Kod rke 26 Qui 29 Cole 33 Bref 38 Nat 41 Mat	ach bach Coach tt Coach organti ela e b is en Cobb son Greer ck Jones is m Cramp tin Moore rry Gargu: ly Huff nn Mathe e Hinkelm tt Barrera han Fleiss t Swartz	4th Year 2nd Year e ton s ws ian	Dav Natil Zacl Cola Aust 11 11 16 25 LEF 26 34 39 40 41 42 49 RIG 13 18 20 23 28 30	id Esquer han Fleischli h Grech 2 Hinkelman tin Kretzschmar CHERS Alberto Rios Vincent Martinez Kody Huff * T-HANDED PITCHERS Quinn Mathews Ryan Bruno Jacob Palisch Nicolas Lopez Matt Swartz Austin Weiermiller Drew Dowd HT-HANDED PITCHEI Justin Moore Cody Jensen Brendan Beck Joey Dixon * Alex Williams Zach Grech	FR JR SO FR SR JR SO FR SR FR SO SR FR JR SR FR JR Sth	ESS-KERR FLY-SHLEE GRETCH IN-KULL-M RRCH-MA R/R R/R R/R R/R R/R R/R R/R R/R R/R R/	EN	Jaco Zach Aust Jona INFIE 1 2 4 5 6 10 12 19 21 23 24 25 29 31 33 OUTF 7 12 14 15	b Palisch a Sehgal in Weierm athan Worl athan Worl athan Worl athan Worl athan Worl athan Worl athan Worl Drew Bow Carson Gr Austin Kre Zach Sehg Adam Cra Tommy Th Henry Gau Tim Tawa Joey Dixo Nick Brue Kody Huff Cole Hink Carter Gra Brett Barr SIELDERS Brock Jor Tommy Th Eddie Par	ey bb iser eene etzschmar gal mpton oy * rgus * n * ser * elman * iham era es oy * k ton	SO FR SO JR SO FR SO SR FR SO SO FR SO FR SO FR SO FR FR	SEH-GAWL NIRER-MILLER WURR-LEE R/R R/R L/R R/R R/R R/R R/R R/R R/R R/R	н		
 22 Tommy Nicho 3 Steve Rodrigu SUPPORT STAFF Director of Operati Video Coordinator Sports Performance Sports Performance Sports Medicine Academic Services Equipment ROSTER BY CLASS Freshmen Prew Bowser Alberto Rios Tommy Troy Eddie Park Joey Dixon Carter Grahan Ryan Bruno Tommy O'Rou Brandt Pancer Jaden Bruno Drew Dowd 	Pitching Coa son Assistant Co Third Base C vol. Assistar First Base Co Dons Jeanette Mo Sky Valenzu e Lucas Miller John Urson Nick Combo Justin Math Sophom 1 Owe 4 Cars 7 Brow 10 Ada 13 Jusi 1 9 Hen 25 Kod rke 26 Qui 29 Cole 33 Bref 38 Nat 41 Mat 45 Max	ach bach Coach tr Coach organti ela e b is e b is e b is e b is e b is e b is e b c son Greer ck Jones m Cramp tin Moore y Huff m Mathe e Hinkelm tt Barrera han Fleis t Swartz c Meier	4th Year 2nd Year ton s ws aan chli	Dav Natl Zacl Cole Ausi CAT 11 16 25 LEF 26 34 39 40 41 42 49 RIG 13 18 20 23 28 30 36 37 38	id Esquer han Fleischli h Grech e Hinkelman tin Kretzschmar CHERS Alberto Rios Vincent Martinez Kody Huff * T-HANDED PITCHERS Quinn Mathews Ryan Bruno Jacob Palisch Nicolas Lopez Matt Swartz Austin Weiermiller Drew Dowd HT-HANDED PITCHEI Justin Moore Cody Jensen Brendan Beck Joey Dixon * Alex Williams Zach Grech Jonathan Worley Tommy O'Rourke Nathan Fleischli	FR JR SO FR SO FR SR JR SO SR FR SR FR JR SR FR JR SR FR SR FR SR FR SR SR FR SR SR FR SR SR SR SR SR SR SR SR SR SR SR SR SR	ESS-KERR FLY-SHLEE GRETCH IN-KULL-M RRR R/R R/R R/R L/L L/L L/L L/L L/L L/L	EN	Jaco Zach Aust Jona INFIE 1 2 4 5 6 10 12 19 21 23 24 25 29 31 33 OUTF 7 12 14 15 19 21	b Palisch a Sehgal in Weierm ithan Work SLDERS Owen Cot Drew Bow Carson Gr Austin Kre Zach Sehg Adam Cra Tommy Ti Henry Gai Tim Tawa Joey Dixo Nick Brue Kody Huff Cole Hink Cole Hink Col	ey bb iser eene tzschmar gal mpton oy * gus * * n * ser * elman * tham era es oy * k ton rgus * *	SO FR SO JR RS JR SO FR SO SO FR SO SO FR FR SO SO FR FR SO SO FR FR SO SO FR FR SO SO FR SO SO SO SO FR SO SO SO SO SO SO SO SO SO SO SO SO SO	SEH-GAWL WIRER-MILLER WURR-LEE R/R R/R R/R R/R R/R R/R R/R R/R R/R R	н		
 22 Tommy Nicho 3 Steve Rodrigu SUPPORT STAFF Director of Operati Video Coordinator Sports Performance Sports Medicine Academic Services Equipment ROSTER BY CLASS Freshmen 2 Drew Bowser 11 Alberto Rios 12 Tommy Troy 14 Eddie Park 23 Joey Dixon 31 Carter Graham 34 Ryan Bruno 37 Tommy O'Rou 43 Brandt Pancer 46 Jaden Bruno 49 Drew Dowd Suniors 5 Austin Kretzsc	Pitching Coa son Assistant Co Third Base C vol. Assistar First Base Co bins Jeanette Mo Sky Valenzu e Lucas Miller John Urson Nick Combo Justin Math e Lucas Miller John Urson Nick Combo Justin Math 1 Owa 4 Cars 7 Brow 10 Ada 13 Jusi 1 9 Hen 25 Kod rke 26 Qui 29 Colo 33 Bret 38 Nat 41 Mat 45 Max	ach bach Coach tr Coach organti ela e bis is e bis e cobb bis on Greer ck Jones m Cramp tin Moore ry Gargui tis e bis e bis e bis e bis e bis e bis e bis e bis e bis e bis e bis e bis e bis e bis e bis e bis e cobb bis on Greer ck Jones m Cramp tin Moore ctrure to Rore tis e bis e core tis e bis e core tis core tis co t t t t t t t t t t t t t t t t t t	4th Year 2nd Year 4th Year	Dav Natl Zacl Cole Ausi CAT 11 16 25 LEF 26 34 39 40 41 42 49 8 8 30 313 18 20 23 28 30 36 37 38 43	id Esquer han Fleischli h Grech e Hinkelman tin Kretzschmar CHERS Alberto Rios Vincent Martinez Kody Huff * T-HANDED PITCHERS Quinn Mathews Ryan Bruno Jacob Palisch Nicolas Lopez Matt Swartz Austin Weiermiller Drew Dowd HT-HANDED PITCHEI Justin Moore Cody Jensen Brendan Beck Joey Dixon * Alex Williams Zach Grech Jonathan Worley Tommy O'Rourke Nathan Fleischli Brandt Pancer	FR JR SO FR SR JR SO FR SR FR SR FR SR FR SR FR SR FR SR FR SR FR SR FR SR FR SC FR	ESS-KERR FLY-SHLEE GRETCH IN-KULL-M RRR R/R R/R R/R L/L L/L L/L L/L L/L L/L	EN	Jaco Zach Aust Jona INFIE 1 2 4 5 6 10 12 19 21 23 24 25 29 31 33 OUTE 7 12 14 15 19 21 29 21 29	b Palisch a Sehgal in Weierm ithan Work SLDERS Owen Cot Drew Bow Carson Gr Austin Kre Zach Sehg Adam Cra Tommy Ti Henry Gai Tim Tawa Joey Dixo Nick Brue Kody Huff Cole Hink Carter Gra Brett Barr FIELDERS Brock Jor Tommy Ti Eddie Par Grant Bur Henry Gai Tim Tawa Cole Hink	ey bb sser eene ttzschmar gal mpton oy * gus * * elman * ham era es oy * k ton gus * * elman *	SO FR SO JR RS JR SO FR SO SR FR SO SO FR SO SO FR SO SO FR SO SO FR SO SO FR SO SO FR SO SO FR SO SO SO SO SO SO SO SO SO SO SO SO SO	SEH-GAWL WIRER-MILLER WURR-LEE R/R R/R R/R R/R R/R R/R R/R R/R R/R R	н		
 22 Tommy Nicho 3 Steve Rodrigu SUPPORT STAFF Director of Operati Video Coordinator Sports Performance Sports Medicine Academic Services Equipment ROSTER BY CLASS Freshmen 2 Drew Bowser 11 Alberto Rios 12 Tommy Troy 14 Eddie Park 23 Joey Dixon 31 Carter Grahan 34 Ryan Bruno 37 Tommy O'Rou 43 Brandt Pancer 46 Jaden Bruno 49 Drew Dowd Juniors 5 Austin Kretzsco 6 Zach Sehgal 	Pitching Coa son Assistant Co Third Base C ez Vol. Assistar First Base Co Sky Valenzu e Lucas Miller John Urson Nick Combo Justin Math	ach bach Coach Coach tt Coach organti ela e b is en Cobb son Greer ck Jones m Cramp tin Moore rry Gargu: ly Huff nn Mathe e Hinkeln tt Barrera han Fleiso t Swartz c Meier mdan Bec Tawa	4th Year 2nd Year e ton s ws ian chli k	Dav Natl Zacl Cole Aust 11 16 25 LEF 26 34 39 40 41 42 49 RIG 13 18 20 23 28 30 36 37 38 43 45	id Esquer han Fleischli h Grech 2 Hinkelman tin Kretzschmar CHERS Alberto Rios Vincent Martinez Kody Huff * T-HANDED PITCHERS Quinn Mathews Ryan Bruno Jacob Palisch Nicolas Lopez Matt Swartz Austin Weiermiller Drew Dowd HT-HANDED PITCHEI Justin Moore Cody Jensen Brendan Beck Joey Dixon * Alex Williams Zach Grech Jonathan Worley Tommy O'Rourke Nathan Fleischli Brandt Pancer Max Meier	FR JR SO FR SO FR SR JR SO FR SR FR JR SR FR JR SR FR SR FR SR FR SC FR SO FR SO	ESS-KERR FLY-SHLEE GRETCH IN-KULL-M RRR R/R R/R L/L L/L L/L L/L L/L L/L L/L	EN	Jaco Zach Aust Jona INFIE 1 2 4 5 6 10 12 19 21 23 24 25 29 31 33 OUTE 7 12 14 15 19 21 29 21 29	b Palisch a Sehgal in Weierm ithan Work SLDERS Owen Cot Drew Bow Carson Gr Austin Kre Zach Sehg Adam Cra Tommy Ti Henry Gai Tim Tawa Joey Dixo Nick Brue Kody Huff Cole Hink Cole Hink Col	ey bb sser eene ttzschmar gal mpton oy * gus * * elman * ham era es oy * k ton gus * * elman *	SO FR SO JR RS JR SO FR SO SO FR SO SO FR FR SO SO FR FR SO SO FR FR SO SO FR FR SO SO FR SO SO SO SO FR SO SO SO SO SO SO SO SO SO SO SO SO SO	SEH-GAWL WIRER-MILLER WURR-LEE R/R R/R R/R R/R R/R R/R R/R R/R R/R R	н		
22 Tommy Nicho 3 Steve Rodrigu SUPPORT STAFF Director of Operati Video Coordinator Sports Performanc Sports Medicine Academic Services Equipment ROSTER BY CLASS Freshmen 2 Drew Bowser 11 Alberto Rios 12 Tommy Troy 14 Eddie Park 23 Joey Dixon 31 Carter Grahan 34 Ryan Bruno 31 Carter Grahan 34 Ryan Bruno 35 Juniors 5 Austin Kretzsco 6 Zach Sehgal 15 Grant Burton	Pitching Coa son Assistant Co Third Base C ez Vol. Assistar First Base Co Sky Valenzu e Lucas Miller John Urson Nick Combo Justin Math	ach bach Coach tt Coach organti ela e b is en Cobb son Greer ck Jones m Cramp tin Moore rry Gargu: y Huff nn Mathe e Hinkelm tt Barrera han Fleiss t Swartz c Meier ndan Becc Tawa k Brueser	4th Year 2nd Year e ton s ws ian chli k	Dav Natl Zacl Cole Ausi CAT 11 16 25 LEF 26 34 39 40 41 42 49 8 8 30 313 18 20 23 28 30 36 37 38 43	id Esquer han Fleischli h Grech e Hinkelman tin Kretzschmar CHERS Alberto Rios Vincent Martinez Kody Huff * T-HANDED PITCHERS Quinn Mathews Ryan Bruno Jacob Palisch Nicolas Lopez Matt Swartz Austin Weiermiller Drew Dowd HT-HANDED PITCHEI Justin Moore Cody Jensen Brendan Beck Joey Dixon * Alex Williams Zach Grech Jonathan Worley Tommy O'Rourke Nathan Fleischli Brandt Pancer	FR JR SO FR SR JR SO FR SR FR SR FR SR FR SR FR SR FR SR FR SR FR SR FR SR FR SC FR	ESS-KERR FLY-SHLEE GRETCH IN-KULL-M RRR R/R R/R R/R L/L L/L L/L L/L L/L L/L	EN	Jaco Zach Aust Jona INFIE 1 2 4 5 6 10 12 19 21 23 24 25 29 31 33 OUTE 7 12 14 15 19 21 29 21 29	b Palisch a Sehgal in Weierm ithan Work SLDERS Owen Cot Drew Bow Carson Gr Austin Kre Zach Sehg Adam Cra Tommy Ti Henry Gai Tim Tawa Joey Dixo Nick Brue Kody Huff Cole Hink Carter Gra Brett Barr FIELDERS Brock Jor Tommy Ti Eddie Par Grant Bur Henry Gai Tim Tawa Cole Hink	ey bb sser eene ttzschmar gal mpton oy * gus * * elman * ham era es oy * k ton gus * * elman *	SO FR SO JR RS JR SO FR SO SR FR SO SO FR SO SO FR SO SO FR SO SO FR SO SO FR SO SO FR SO SO FR SO SO SO SO SO SO SO SO SO SO SO SO SO	SEH-GAWL WIRER-MILLER WURR-LEE R/R R/R R/R R/R R/R R/R R/R R/R R/R R	н		
22 Tommy Nicho 3 Steve Rodrigu SUPPORT STAFF Director of Operati Video Coordinator Sports Performanc Sports Medicine Academic Services Equipment ROSTER BY CLASS Freshmen 2 Drew Bowser 11 Alberto Rios 12 Tommy Troy 14 Eddie Park 23 Joey Dixon 31 Carter Grahan 34 Ryan Bruno 31 Carter Grahan 34 Ryan Bruno 31 Carter Grahan 34 Ryan Bruno 31 Carter Grahan 34 Ryan Bruno 31 Carter Grahan 34 Ryan Bruno 35 Austin Kretzsco 6 Zach Sehgal 15 Grant Burton 16 Vincent Martir	Pitching Coa son Assistant Co Third Base C ez Vol. Assistar First Base Co Sky Valenzu e Lucas Miller John Urson Nick Combo Justin Math	ach bach Coach t Coach organti ela e b is en Cobb son Greer ck Jones is m Cramp tin Moore rry Gargu: ly Huff nn Mathe e Hinkelm tt Barrera k Barrera k Barres t Swartz c Meier	4th Year 2nd Year e ton s ws han chli	Dav Natil Zacl Cola Aust 11 16 25 LEF 26 34 40 41 42 49 RIG 13 18 20 23 28 30 36 37 38 345 46	id Esquer han Fleischli h Grech e Hinkelman tin Kretzschmar CHERS Alberto Rios Vincent Martinez Kody Huff * T-HANDED PITCHERS Quinn Mathews Ryan Bruno Jacob Palisch Nicolas Lopez Matt Swartz Austin Weiermiller Drew Dowd HT-HANDED PITCHEI Justin Moore Cody Jensen Brendan Beck Joey Dixon * Alex Williams Zach Grech Jonathan Worley Tommy O'Rourke Nathan Fleischli Brandt Pancer Max Meier Jaden Bruno	FR JR SO FR SO FR SR JR SO SR FR SO FR SR FR JR SR FR SO FR SO FR SO FR SO FR	ESS-KERR FLY-SHLEE GRETCH IN-KULL-M RRR R/R R/R L/L L/L L/L L/L L/L L/L L/L	EN	Jaco Zach Aust Jona INFIE 1 2 4 5 6 10 12 19 21 23 24 25 29 31 33 OUTE 7 12 14 15 19 21 29 21 29	b Palisch a Sehgal in Weierm ithan Work SLDERS Owen Cot Drew Bow Carson Gr Austin Kre Zach Sehg Adam Cra Tommy Ti Henry Gai Tim Tawa Joey Dixo Nick Brue Kody Huff Cole Hink Carter Gra Brett Barr FIELDERS Brock Jor Tommy Ti Eddie Par Grant Bur Henry Gai Tim Tawa Cole Hink	ey bb sser eene ttzschmar gal mpton oy * gus * * elman * ham era es oy * k ton gus * * elman *	SO FR SO JR RS JR SO FR SO SR FR SO SO FR SO SO FR SO SO FR SO SO FR SO SO FR SO SO FR SO SO FR SO SO SO SO SO SO SO SO SO SO SO SO SO	SEH-GAWL WIRER-MILLER WURR-LEE R/R R/R R/R R/R R/R R/R R/R R/R R/R R	Н		
22 Tommy Nicho 3 Steve Rodrigu SUPPORT STAFF Director of Operati Video Coordinator Sports Performanc Sports Medicine Academic Services Equipment ROSTER BY CLASS Freshmen 2 Drew Bowser 11 Alberto Rios 12 Tommy Troy 14 Eddie Park 23 Joey Dixon 31 Carter Grahan 34 Ryan Bruno 31 Carter Grahan 34 Ryan Bruno 35 Juniors 5 Austin Kretzsco 6 Zach Sehgal 15 Grant Burton	Pitching Coa son Assistant Co Third Base C 22 Vol. Assistar First Base Co 25 Vol. Assistar First Base Co 26 Vol. Assistar First Base Co 26 Vol. Assistar 7 Brow 20 Ada 27 Brow 29 Cole 33 Bret 38 Nat 41 Mat 45 Max 5 Seniors 20 Bret 21 Tim 24 Nick 20 Cole 33 Bret 38 Nat 41 Mat 45 Max	ach bach Coach tt Coach organti ela e b is en Cobb son Greer ck Jones m Cramp tin Moore rry Gargu: y Huff nn Mathe e Hinkelm tt Barrera han Fleiss t Swartz c Meier ndan Becc Tawa k Brueser	4th Year 2nd Year 4th Year	Dav Natil Zacl Cola Aust 11 16 25 LEF 26 34 40 41 42 49 RIG 13 18 20 23 28 30 36 37 38 345 46	id Esquer han Fleischli h Grech 2 Hinkelman tin Kretzschmar CHERS Alberto Rios Vincent Martinez Kody Huff * T-HANDED PITCHERS Quinn Mathews Ryan Bruno Jacob Palisch Nicolas Lopez Matt Swartz Austin Weiermiller Drew Dowd HT-HANDED PITCHEI Justin Moore Cody Jensen Brendan Beck Joey Dixon * Alex Williams Zach Grech Jonathan Worley Tommy O'Rourke Nathan Fleischli Brandt Pancer Max Meier	FR JR SO FR SO FR SR JR SO SR FR SO FR SR FR JR SR FR SO FR SO FR SO FR SO FR	ESS-KERR FLY-SHLEE GRETCH IN-KULL-M RRR R/R R/R L/L L/L L/L L/L L/L L/L L/L	EN	Jaco Zach Aust Jona INFIE 1 2 4 5 6 10 12 19 21 23 24 25 29 31 33 OUTE 7 12 14 15 19 21 29 21 29	b Palisch a Sehgal in Weierm ithan Work SLDERS Owen Cot Drew Bow Carson Gr Austin Kre Zach Sehg Adam Cra Tommy Ti Henry Gai Tim Tawa Joey Dixo Nick Brue Kody Huff Cole Hink Carter Gra Brett Barr FIELDERS Brock Jor Tommy Ti Eddie Par Grant Bur Henry Gai Tim Tawa Cole Hink	ey bb sser eene ttzschmar gal mpton oy * gus * * elman * ham era es oy * k ton gus * * elman *	SO FR SO JR RS JR SO FR SO SR FR SO SO FR SO SO FR SO SO FR SO SO FR SO SO FR SO SO FR SO SO FR SO SO SO SO SO SO SO SO SO SO SO SO SO	SEH-GAWL WIRER-MILLER WURR-LEE R/R R/R R/R R/R R/R R/R R/R R/R R/R R	н		

42 Austin Weiermiller44 Christian Robinson

I



SO | INF | 6-1 | 183 | R/R SEATTLE, WASH.



ALBERTO RIOS FR | C | 5-10 | 191 | R/R BELLFLOWER, CALIF.



HENRY GARGUS SO | INF/OF | 6-0 | 211 | L/L YAKIMA, WASH.



ALEX WILLIAMS JR | RHP | 6-3 | 210 | L/R CASTRO VALLEY, CALIF.



TOMMY O'ROURKE FR | RHP | 6-1 | 199 | R/R MORRISTOWN, N.J.

8

DAVID ESQUER

CLARKE & ELIZABETH NELSON DIRECTOR OF BASEBALL



2



TOMMY TROY FR | INF/OF | 5-10 | 185 | R/R LOS GATOS, CALIF.



BRENDAN BECK SR | RHP | 6-2 | 205 | R/R CORONA, CALIF.

29



COLE HINKELMAN SO | OF/INF | 6-4 | 213 | L/R SAMMAMISH, WASH.



NATHAN FLEISCHLI SO | RHP | 6-5 | 213 | R/R _ATHERTON, CALIF.



CHRISTIAN ROBINSON SR | OF | 6-2 | 211 | L/L MELBOURNE, FLA.



ASSISTANT COACH



4

SO | INF | 5-11 | 183 | L/R SAN DIEGO, CALIF.



JUSTIN MOORE RS SO | RHP | 6-5 | 238 | R/R AUSTIN, TEXAS



TIM TAWA SR | INF/OF | 6-0 | 196 | R/R WEST LINN, ORE.



ZACH GRECH 5TH | RHP | 6-0 | 182 | R/R LAS VEGAS, NEV.



JACOB PALISCH SR | LHP | 6-4 | 215 | L/L RICHARDSON, TEXAS



MAX MEIER SO | RHP | 6-1 | 204 | L/R BELMONT, MASS.



TOMMY NICHOLSON ASSISTANT COACH



JR | INF | 6-0 | 201 | R/R LA MESA, CALIF.

14



FR | OF | 6-1 | 185 | L/L SAN JOSE, CALIF.



JOEY DIXON FR | RHP/INF | 6-1 | 167 | R/R SOUTH JORDAN, UTAH



CARTER GRAHAM FR | INF | 6-1 | 207 | R/R CALABASAS, CALIF.



NICOLAS LOPEZ JR | LHP | 6-4 | 200 | R/L REDWOOD CITY, CALIF.





ASSISTANT COACH



RS JR | INF | 6-2 | 209 | R/R LA JOLLA, CALIF.

6



GRANT BURTON JR | OF | 6-1 | 212 | R/L DANA POINT, CALIF.



NICK BRUESER SR | INF | 6-3 | 212 | R/L CHANDLER, ARIZ.



BRETT BARRERA SO | INF | 6-2 | 215 | R/R HUNTINGTON BEACH, CALIF.



MATT SWARTZ SO | LHP | 6-4 | 247 | L/L HUNTINGTON BEACH, CALIF.



DREW DOWD FR | LHP | 6-2 | 195 | L/L BELMONT, CALIF.



JEANETTE MORGANTI DIRECTOR OF BASEBALL OPERATIONS





SAN MARCOS, CALIF. 25





RYAN BRUNO FR | LHP | 6-3 | 209 | L/L WELLINGTON, FLA.



AUSTIN WEIERMILLER SR | LHP | 5-10 | 170 | L/L MILTON, GA.



43

FR | RHP | 6-0 | 190 | R/R SUWANEE, GA.



SKY VALENZUELA VIDEO COORDINATOR



10

18

CODY JENSEN JR | RHP | 6-3 | 189 | R/R ROSEVILLE, CALIF.



QUINN MATHEWS SO | LHP | 6-4 | 185 | L/L ALISO VIEJO, CALIF.



JONATHAN WORLEY RS SR | RHP | 6-4 | 195 | R/R SAN DIEGO, CALIF.









JADEN BRUNO









