

# STANFORD BASEBALL

#### THREE CONSECUTIVE COLLEGE WORLD SERIES APPEARANCES

1987 & 1988 National Champions // 19 CWS Appearances // 21 Conference Championships // 58 All-Americans // 34 First-Round MLB Draft Picks
Baseball Contact: Tyler Geivett // Email: tgeivett@stanford.edu // Cell: 650.313.9338

#### **2024 SCHEDULE**

OVERALL: 20-29 | PAC-12: 11-16 H: 13-16 | A: 7-13 | N: 0-0

Fri.	16	Cal State Fullerton (G1)	Stanford Live Stream	L, 0-4
Cun	16 18	Cal State Fullerton (G2) Cal State Fullerton	Stanford Live Stream	L, 6-15
Sun. Mon.		UNLV	Stanford Live Stream Pac-12 Networks	W, 4-1 L, 8-10
rion. Fri.	23	Penn State	Stanford Live Stream	L, 4-15
Sat.	24	Penn State	Stanford Live Stream	L, 2-13 (7)
Sun.	25	Penn State	Stanford Live Stream	W, 9-5
Mon.	26	San Jose State	Pac-12 Networks	W, 9-4
WARC	H (8-8)	)		
Fri.	1	at Rice	ESPN+	W, 6-2
Sat.	2	at Rice	ESPN+	W, 8-2
Sun.	3	at Rice	ESPN+	W, 4-3
Tue. Fri.	5 8	at California at Washington *	Pac-12 Networks Washington Live Stream	L, 0-5 W, 3-2
sat.	9	at Washington *	Washington Live Stream	W. 4-2
Sun.	10	at Washington *	Washington Live Stream	L, 2-9
Fri.	15	USC *	Stanford Live Stream	L, 2-5
Sat.	16	USC *	Stanford Live Stream	W, 7-1
Sun.	17	USC *	Stanford Live Stream	L, 8-11
Sat.	23	Creighton	Stanford Live Stream	L, 2-3
Sun.	24	Creighton	Stanford Live Stream	L, 2-8
<b>Mon.</b> Thu		Creighton	Stanford Live Stream	W, 6-3
111U. Fri.	28 29	at Utah * at Utah *	Utan Live Stream	L, 2-3 L, 5-7
rri. Sat.	30	at Utah *	Utah Live Stream	W, 13-6 (11)
	(0.0)			.,
<b>APRIL</b> Mon.	<b>(9-9)</b> 1	at Texas Tech	ESPN+	L, 9-10 (11)
Tue.	2	at Texas Tech	ESPN+	L, 3 10 (11)
Fri.	5	Washington State *	Stanford Live Stream	W, 5-3
Sat.	6	Washington State *	Stanford Live Stream	W, 3-1
Sun.	7	Washington State *	Stanford Live Stream	L, 7-9 (11)
Mon.	8	Arizona	Stanford Live Stream	L, 1-12 (8)
Fri.	12	at #5 Oregon State *	Pac-12 Oregon	L, 0-6
Sat.	13 14	at #5 Oregon State *	Pac-12 Networks Pac-12 Networks	L, 1-3
Sun. <b>Tue</b> .	16	at #5 Oregon State * Sacramento State	Stanford Live Stream	W, 11-10 <b>W, 12-8</b>
ruc. Fri.	19	#16 Oregon *	Stanford Live Stream	W, 19-7
Sat.	20	#16 Oregon *	Stanford Live Stream	L, 5-17
Sun.	21	#16 Oregon *	Stanford Live Stream	W, 10-7
Tue.	23	at Santa Clara	ESPN+	L, 2-4
Fri.	26	California *	Pac-12 Bay Area	W, 8-6
Sat.	27	California *	Pac-12 Networks	W, 15-6
Sun. Tue.	28 30	California * Santa Clara	Pac-12 Networks Pac-12 Networks	L, 4-7 W. 7-6
		Sunta Olai a	ruo il notinoi ka	uu, 7 O
<b>MAY (</b> Fri.	( <b>0-7)</b> 3	at #21 Arizona *	Arizona Live Stream	L, 8-12
sat.	4	at #21 Arizona *	Arizona Live Stream	L, 0-12
Sun.	5	at #21 Arizona *	Arizona Live Stream	L, 2-7
Fri.	10	Arizona State *	Stanford Live Stream	L, 1-13
Sat.	11	Arizona State *	Stanford Live Stream	L, 1-10
Sun.	12	Arizona State *	Stanford Live Stream	L, 7-16
Mon.	13	at California	Pac-12 Networks	L, 3-5
Thu.	16	at UCLA *	Pac-12 Los Angeles	7:00 p.m.
Fri. Pot	17	at UCLA *	Pac-12 Los Angeles	6:00 p.m.
Sat. TueSat.	18 21-25	at UCLA *	Pac-12 Los Angeles Pac-12 Networks	12:00 p.m. TBD
iue. odl Fri.	31	Pac-12 Tournament NCAA Regionals	ESPN Networks	TBD
		<b>5</b>		
	(U-U)			
	1-3	NCAA Regionals	ESPN Networks	TBD
<b>JUNE</b> Pat. Mon. Pi. Mon.		NCAA Regionals NCAA Super Regionals	ESPN Networks ESPN Networks	TBD TBD

NCAA College World Series ESPN Networks

All times Pacific | Home Games in Bold | \* Pac-12 Conference game

#### MAY 16-18, 2024

#### STANFORD CARDINAL (20-29 / 11-16) at UCLA BRUINS (16-33 / 6-21)

Jackie Robinson Stadium | Los Angeles, Calif.

DATE	TIME (PT)	TV	LIVE STREAM	RADIO	LIVE STATS
Thu., 5/16	7 p.m.	Pac-12 Networks	Pac-12 Networks	KZSU 90.1 FM	StanfordStats.com
Fri., 5/17	6 p.m.	Pac-12 Networks	Pac-12 Networks	KZSU 90.1 FM	StanfordStats.com
Sat., 5/18	12 p.m.	Pac-12 Networks	Pac-12 Networks	KZSU 90.1 FM	StanfordStats.com

#### PROBABLE PITCHING MATCHUP

I KODADEL I ITOIINO MATOITO					
STANFORD	STATS	UCLA	STATS		
SO RHP Matt Scott	4-8, 5.27 ERA, 96 K	JR RHP Luke Jewett	1-5, 4.46 ERA, 66 K		
TBD		TBD			
TRD		TRN			

#### SERIES HISTORY (SINCE 1959)

W-L: 168-117 (.589) Streak: W1 L5: 3-2 L10: 6-4

LAST 10 MEETINGS			
DATE	LOCATION	W/L	SCORE
4/30/23	Home	W	10-7
4/29/23	Home	L	6-9
4/28/23	Home	W	6-5
4/16/22	Road	W	11-0
4/15/22	Road	L	4-5
4/14/22	Road	W	9-1
4/11/21	Home	L	1-6
4/10/21	Home	W	11-6
4/9/21	Home	W	6-2
4/7/19	Home	L	7-10

#### LEADING OFF

- STANFORD has lost a season-high seven straight games, eight of its last nine, and 23 of the last 35 overall ... seven-game losing streak is the longest for the Cardinal since dropping eight straight from March 24-April 5, 1982 ... has been swept in back-to-back series for the first time since dropping three straight series vs. Arizona (3/20-3/22/15), at then-No. 6 Arizona State (3/27-3/29/15) and vs. Washington (4/2-4/4/15) ... is 20-13 when scoring at least three runs in a game, but 0.16 when falling short of three runs ... averaging 9.70 strikeouts per nine innings to rank second in the Pac-12 and 33rd nationally ... allowed the first run in seven of its first eight games of the season, but has scored first in 23 of the last 41 ... is 3-11 when scoring first and 7-18 when the opponent scores first ... is 17-8 when posting more hits than its opponent, 2-20 when the opponent has scored first in 23 of the last 41 ... is 3-11 when scoring first and 7-18 when the opponent scores hits, and 1-1 when hits are even ... dropped consecutive weekend series to start the year for the first time since losing two-of-three to Rice and Texas over the first two weekends of the 2014 campaign ... finished the 2023 season ranked No. 4 in the nation according to D1Baseball ... made its 19th College World Series appearance (38th postseson appearance overall) last year, including its third consecutive trip to Omaha the only term in the nation to make the College World Series in each of the last three seasons ... clinched a second consecutive Pac-12 conference title in 2023 and won the Pac-12 by five games ... is the only D1 program to host a regional in each of the last six tournaments, and the only program to have made the super regional round in each of the last four.
- > TEMO BECERRA has hit safely in 20 of his last 28 games and 26 of his last 34 overall ... has amassed 13 multi-hit games this season ... is batting .318 (28-for-88) with 11 runs scored, five doubles, a triple and five RBIs in Pac-12 play ... hit .455 (5-for-11) with three RBIs in the series vs. Creighton (March 23-25).
- OWEN COBB has hit safely in 14 of his last 16 games and 21 of his last 27 overall, managing multiple hits in 15 of those 27 contests including six of his last 10 games ... had a 13-game hitting streak snapped on May 11 vs. Arizona State, but batted .431 (25-for-58) with 14 runs scored, five doubles, a homer and 10 RBIs over the streak ... is batting .356 (16-for-45) with eight runs scored and a double over the last 10 games ... has raised his average 105 points (.203 to .308) over the last 26 games and is hitting .376 (.44-for-117) with 22 runs scored, 10 doubles, four homers and 19 RBIs over the span ... is batting .357 (.41-for-115) with 17 runs scored, 12 doubles, three homers and 17 RBIs in Pac-12 play ... has managed four hits in a game four times this year ... batted .500 (7-for-14) with four runs scored, three doubles, a homer and eight RBIs in the series against Oregon ... launched a grand slam to help Stanford to a 9-5 victory over Penn State on February 25 before connecting for a pair of solo homers in a 9-4 victory over San Jose State on February 26 ... contributed a double and two triples in Stanford's 4-1 victory over Cal State Fullerton on February 18
- DAVID ESQUER was named Pac-12 Coach of the Year last season for the third time while at Stanford (2018, 2022) and fourth overall (2001, California) ... earned a second consecutive ABCA West Region Coach of the Year last year... has amassed a 246-121 overall record at Stanford and owns a 771-588-2 record as a Division I head coach (18 seasons at California) ... 670 win percentage at Stanford is the best in program history ... won his 100th game at the helm of the program on March 4, 2021 as Stanford walked off with a 7-6 victory over San Francisco in 10 innings ... 700th career win came in a 5-4 triumph vs. Arizona on May 28, 2022 at Pac-12 Tournament ... collected win No. 200 at Stanford with a 16-5 win at Oklahoma on April 2, 2023 ... 300th career Pac-12 win came against USC on May 21, 2022 to claim sole possession of 2022 Pac-12 title, while his 100th Pac-12 win at Stanford came in a 9-4 win at No. 20 Arizona State to sweep a three-game series on May 7, 2023 ... made his 10th postseason appearance as a head coach (fifth with Stanford) last year and fourth trip to Omaha after previously guiding California to Omaha in 2011 while earning National Coach of the Year honors.
- TREVOR HASKINS has hit safely in 14 of his last 18, 23 of 28, and 27 of 35 overall ... had a nine-game hitting streak snapped on April 28 vs. California, but batted .417 (15-for-36) with 13 runs scored, four doubles, four homers and nine RBIs over the streak ... batting .361 (35-for-97) with 22 runs scored, eight doubles, a triple, six homers and 20 RBIs over the last 26 games ... had a nine-game hit streak snapped at No. 5 Oregon State on April 12 ... batted .457 (16-for-35) with eight runs scored, four doubles, a triple, two homers and 11 RBIs over the span ... has improved his average 123 points (.170 to .293) over his last 33 games played ... has totaled 15 runs scored, seven doubles, five homers and 17 RBIs in Pac-12 play ... hit for the cycle at Texas Tech on April 2 ... went 4-for-5 with four runs scored and three RBIs, managed a two-RBI triple in the fifth, singled in the seventh, led off the eighth with a double, and hit a towering home run for his second round-tripper of the year in the ninth to complete the cycle ... the cycle was the first for Stanford since Brian Ragira vs. Santa Clara on March 22, 2011 and the first in the Pac-12 this season ... connected for a pair of homers and drove in five vs. California on April 27 ... went 4-for-5 with two runs scored, a double, a homer and five RBIs at Utah on March 30 ... five RBIs were the most for a Cardinal player since Carter Graham had five against No. 25 Texas A&M on June 4, 2023.
- ETHAN HOTT has hit safely in nine of his last 11 and 14 of his last 17 overall ... is hitting .356 (32-for-90) with 14 runs scored, six doubles and seven RBIs in Pac-12 play.
- BRANDON LARSON has batted .306 (11-for-36) with three runs scored, a homer and six RBIs over the last 10 games ... batted .417 (5-for-12) with three runs scored, two homers and five RBIs in the series against Cal from April 26-28 ... went 6-for-12 (.500) with a run scored and three RBIs in a three-game series at No. 21 Arizona (May 3-5), including a four-hit game to open that series ... has compiled two doubles, three homers and driven in 14 runs in Pac-12 play.
- CHRISTIAN LIM has been named Pac-12 Pitcher of the Week twice this season (March 2 & March 25) ... is the first Stanford pitcher to earn the honor multiple times in a season since Quinn Mathews won it three times and Alex Williams twice in 2022.
- CORT MACDONALD has hit safely in 15 of his last 17, 23 of his last 26 and 29 of his last 33, and has reached in all but five of his games played ... has hit safely in all but six contests he's played on the season and has not been held hitless in back-to-back games ... has amassed a team-best 19 multi-hit games, including multiple hits in eight of his last 15 ... has compiled 17 runs scored, three doubles, a triple, two homers and 15 RBIs while batting .304 (34-for-112) in Pac-12 play ... strung together a seven-game hit streak from April 13-26, batting .407 (11-for-27) with seven runs scored, a double, a triple and seven RBIs over the span ... had an eight-game hit streak snapped on April 12 at No. 5 Oregon State after batting .35 (13-for-37) with five runs scored, four doubles, a homer und not five RBIs over the span ... hit safely in first 10 games played this season, but had the streak snapped at California on March 5 ... batted .382 (13-for-34) with nine runs scored, a homer and seven RBIs over the 10-game hitting streak ... hit safely in six straight games from March 15-25, batting .474 (9-for-19) with four runs scored and three RBIs in the series vs. Oregon ... hit .545 (6-for-11) with two runs scored and two RBIs in the three-game series against Creiohton (March 23-25) ... batted .385 (5-for-13) with four runs scored, four RBIs and two multi-hit games in the three-game series at Rice.

#### BY THE NUMBERS

486

stanford is the winningest Division I program in California since the 2011 season, compiling 486 victories. 87

Stanford is +87 in strikeouts this year, punching out 464 batters while striking out 377 times offensively.

19 ado its 10th appo

Stanford made its 19th appearance in the College World Series last year advancing for the third straight year. s homered in th

Charlie Saum has homered in three of his last five games and four of his last eight overall.

#### 2 | 5 | MAY 16-18 AT UCLA

- MALCOLM MOORE had a seven-game hit streak snapped May 13 at Cal, but batted .333 (9-for-27) with six runs scored, two doubles and two RBIs over the string ... connected for three home runs vs. #16 Oregon on April 19 and finished the series with a grand slam on April 21 ... batted .500 (4-for-8) with six runs scored, four homers and eight RBIs to total a 2.000 SL6% in the series against Oregon ... reached at a .774 clip against the Ducks while drawing five walks and a hit-by-pitch ... homered in back-to-back games at Washington (March 9-10) ... has connected for eight home runs while scoring 25 runs and driving in 17 in Pac-12 play ... has reached in all but five games he's played this year while leading the team and ranking third in the Pac-12 in walks (38) ... managed a double and two home runs in the three-game series at Rice ... Preseason All-America according to Baseball America (first team) and Perfect Game (second team) ... Preseason All-Pac-12 ... 2024 Golden Soikes. Buster Posev Award and Bobby Bragan Collegiate Sluoger Award Watch List.
- » JIMMY NATI has hit safely in all but 14 games this season, including nine of his last 13 and 15 of his last 21 overall, and has reached in all but 12 ... hitting .378 (14-for-37) with five runs scored, three doubles, four homers and 17 RBIs over the last 10 games ... hit safely in the first 10 contests of the season, batting .474 (18-for-38) with five runs scored, eight doubles, a triple and eight RBIs ... 19 doubles rank third in the Pac-12 and 33rd nationally ... has managed 18 multi-hit games this season ... has scored 19 runs with eight doubles, eight homers and 24 RBIs while batting .308 (32-for-104) in Pac-12 play ... finished 4-for-5 with two runs scored, a pair of homers and five RBIs vs. Arizona State on May 12 ... batted .615 (8-for-13) with five runs scored, two doubles, two homers and nine RBIs in the series against Cal to register a 1.231 slugging percentage ... homered twice in a nine-run fifth inning on April 27 vs. Cal to become the first Cardinal to homer twice in an inning since Michael Taylor hit a pair in the top of the fourth at USC on May 26, 2007 ... batted .464 (13-for-28) with seven runs scored, four doubles, three homers and 14 RBIs over a seven-game hit streak from April 21 to May 3.
- » TORAN O'HARRAN ranks fifth in the Pac-12 in saves (6) ... has inherited 29 runners this year, allowing 10 to score (34%)
- » BRADY REYNOLDS strung together a seven-game hit streak from March 3-16, batting .333 (8-for-24) with two runs scored and a double.
- CHARLIE SAUM has homered in three of his last five games and four of his last eight ... hit safely in six straight games from April 14-23 and batted .385 (10-for-26) with seven runs scored, two doubles, three homers and seven RBIs over the span ... batted .462 (6-for-13) with five runs scored, a double, two homers and four RBIs against Oregon.
- MATT SCOTT was named Pac12 Pitcher of the Week after tossing seven innings, allowing one run on three hits and two walks while striking out nine at Washington to open Pac12 play on March 8 ... has struck out a Pac12-best 96 batters over 13 starts and 71 2/3 innings on the season to rank 18th in the nation ... averaging 12.06 strikeouts per nine innings to rank second in the conference ... Preseason All-America third team according to Baseball America ... Preseason All-Pac12.

#### THIS WEEK

- » Stanford will conclude the regular season this week, traveling to UCLA for a three-game Pac-12 series from Thursday through Saturday.
- » Thursday's first pitch is set for 7 p.m., followed by Friday's 6 p.m. start ... Saturday's regular-season finale will begin at 12 p.m.
- » All three games against the Bruins will be broadcast live on Pac-12 Networks, with JB Long and Ben Francisco on the broadcast call.

#### **UP NEXT**

- » Should Stanford finish in the top nine of the Pac-12 standings, the Cardinal would advance to compete in the 2024 Pac-12 Baseball Tournament.
- » Stanford needs one victory at UCLA or a Washington State loss to clinch its spot in the tournament.
- » The 2024 Pac-12 Baseball Tournament returns to Scottsdale Stadium from May 21-25 ... coverage of the event will take place across Pac-12 Networks ... nine teams will again compete, beginning with a round-robin pool play across Tuesday, Wednesday and Thursday of the tournament, each day featuring three games ... the three pool winners will advance to the Friday single-elimination semifinals along with one Wild Card team ... the Wild Card will be determined by the best record of the non-advancing teams ... any tiebreaker will be awarded to the highest seeded team ... semifinal matchups will pit the highest-seeded team against the lowest-seeded team on one side with the second-highest seed and second-lowest seed on the other ... teams from the same pool however will not play each other in the semifinals.
- » Pool A will include seeds #1, #6 and #9 with Pool B made up of seeds #2, #5, and #8 ... seeds #3, #4 and #7 will compete in Pool C.
- » Each team in the tournament is guaranteed two games, while the two teams that advance to Saturday's championship will play four games ... all teams will have at least one day off.

#### A LOOK BACK

- » Stanford was swept by Arizona State in a three-game series last weekend.
- » The Cardinal was limited to .264 hitting with nine runs scored, three doubles, a triple and two home runs.
- » Malcolm Moore batted 5-for-13 with two runs scored, a double and an RBI.
- » Jimmy Nati laced a pair of homers the only two for the Cardinal in the series while driving in five runs.
- » Stanford's pitching staff allowed 39 runs (36 earned) on 46 hits, including nine doubles and 11 home runs, for a 12.00 ERA.
- » Cardinal hurlers struck out 24 batters in 27 innings of work.
- » Stanford scored first, and held a 3-2 lead into the seventh inning, but California plated a pair of runs in the seventh and one in the eighth to defeat the Cardinal 5-3 on Monday night in nonconference play to stretch Stanford's losing streak to seven games ... junior Charlie Saum connected for his eighth home run of the year in the top of the second, staking Stanford to a 2-0 lead, but Cal immediately responded with two runs in the bottom of the second ... the two runs were all that tarnished a strong start from freshman Joey Volchko, who dealt five innings and allowed five hits and four walks while striking out four ... a two-out error opened the door for Stanford to take a 3-2 lead in the fifth, but Cal took the lead by way of two runs in the seventh and added one more in the eighth to earn the victory.

#### **BATS ARE COMING ALIVE**

- » Stanford was hitting .259 through the first 23 games of the season, but has batted .308 over the last 26 games to raise its average to .285.
- The Cardinal has scored 166 runs on 288 hits over those 26 games, compiling 64 doubles, three triples and 35 home runs.
- » Stanford had amassed 34 doubles, four triples and 17 home runs over the first 23 games of the season.
- » Graduate student Owen Cobb and junior Trevor Haskins have been key cogs in the offensive outburst, with Cobb batting .376 (44-for-117) with 22 runs scored, 10 doubles, four homers and 19 RBIs and Haskins hitting .361 (35-for-97) with 22 runs scored, eight doubles, a triple, six homers and 20 RBIs.
- » Ethan Hott has amassed a .329 average (28-for-85) with 15 runs scored, four doubles and eight RBIs over the 26 games.
- » Charlie Saum has launched six home runs and driven in 15 while batting .327 (18-for-55) and playing in 16 of the 26 games, while Malcolm Moore has connected for seven homers while scoring 23 runs and driving in 16 over the string.
- » Jimmy Nati is batting .324 (33-for-102) with 16 runs scored, 10 doubles, seven homers and 29 RBIs over the 26 games, while Cort MacDonald is hitting .324 (34-for-105) with 19 runs scored, five doubles, a triple, a homer and 13 RBIs.

#### HASKINS HITS FOR THE CYCLE

- » Junior Trevor Haskins hit for the cycle in a 15-12 loss at Texas Tech on April 2, nearly sparking a comeback that originally saw Stanford trailing 12-0 after four innings.
- » Haskins, who finished 4-for-5 with four runs scored and three RBIs, managed a two-RBI triple in the fifth, singled in the seventh, led off the eighth with a double, and hit a towering home run for his second round-tripper of the year in the ninth to complete the cycle.
- » The cycle was the first for Stanford since Brian Ragira vs. Santa Clara on March 22, 2011 and the first in the Pac-12 this season.

2024 PAC-12 STANDINGS						PAC	:-12 Preseasoi	N POLL		
SCHOOL .	PAC-12	%	GB	OVERALL	%	STRK	NEXT	NO	SCHOOL (1ST)	PTS
Arizona	19-8	.704	-	32-18	.640	W2	5/16 vs. Oregon State	1.	Oregon State (8)	95
Oregon State	17-9	.654	1.5	39-12	.765	W5	5/16 at Arizona	2.	Stanford (2)	85
Oregon	16-11	.593	3	34-16	.680	W2	5/16 vs. Washington State	3.	UCLA (1)	82
Utah	16-11	.593	3	31-18	.633	L2	5/14 vs. Utah Tech	4.	Oregon	74
Arizona State	17-13	.567	3.5	29-24	.547	W3	5/16 vs. Texas Tech	5.	USC	64
USC	14-12	.538	4.5	24-27	.471	W2	5/14 at Gonzaga	6.	Arizona State	50
California	14-13	.519	5	31-18	.633	W1	5/16 vs. Washington	7.	Washington	49
Stanford	11-16	.407	8	20-29	.408	L7	5/16 at UCLA	8.	California	40
Washington	10-17	.370	9	19-25-1	.422	L2	5/14 at Portland	9.	Arizona	31
Washington State	9-18	.333	10	21-29	.420	L2	5/16 at Oregon	10.	Utah	20
UCLA	6-21	.222	13	16-33	.327	L4	5/16 vs.Stanford	11.	Washington State	15

#### STANFORD QUICK FACTS

UNIVERSITY INFORMATION			
Location	Stanford, Calif		
Founded			
Fnrollment	16,937 (7,645 undergraduate)		
Nickname	Cardina (Cardina)		
Colors	Cardina		
Conference	Pac-12		
President	Richard Saller		
Provost	Jenny Martinez		
Director of Athletics	Rornard Muir		
Faculty Representative	Jeff Kosef		
Ticket Office Phone	1-800-STANFORD		
Home Field	Klein Field at Sunken Diamono		
Capacity	2,113 Seats   4,000 Tota		
Dimensions			
Web Site	www.gostanford.com		
RASFRALL STAFF			

DAGEDALL STAFF	
Clarke & Elizabeth Nelson Director of Baseball	David Esquer
Seasons	Seventh at Stanford, 25th overall
Alma Mater	Stanford '87
Stanford Overall Record	
Stanford Pac-12 Record	116-57
Career Record	771-588-2
Career Pac-12 Record	334-315
Kathy Wolff Assistant Baseball Coach	Thomas Eager (seventh season)
Assistant Coach	Steve Rodriguez (fifth season)
Assistant Coach	Andre Mercurio (third season)
Assistant Athletics Director, Baseball Operations	
Director of Player Development	Ryan Kirby

TEAM FACTS	
2023 Record	44-20
2023 Pac-12 Record   Finish	23-7   1st
Postseason Finish	College World Series
Position Starters Returning   Lost	3 6
Starting Pitchers Returning   Lost	2 2
Letterwinners Returning   Lost	20   16
Newcomers	13

BASEBALL HISTORY

NCAA Championships (2)
1987   1988
CWS Appearances (19)   41-35 Record
1953   1982   1983   1985   1987   1988
1990   1995   1997   1999   2000   2001   2002
2003   2008   2021   2022   2023
NCAA Super Regional Appearances (14)   19-14 Record
1999   2000   2001   2002   2003   2006   2008
2011   2012   2014   2019   2021   2022   2023
NCAA Regional Appearances (35)   101-37 Record
1981   1982   1983   1984   1985   1986   1987
1988   1990   1991   1992   1994   1995   1996
1997   1998   1999   2000   2001   2002   2003
2004   2005   2006   2008   2010   2011   2012

1988   1990   1991   1992   1994   1995   1996
1997   1998   1999   2000   2001   2002   2003
2004   2005   2006   2008   2010   2011   2012
2014   2017   2018   2019   2021   2022   2023
NCAA District-8 Appearances (3)   4-4 Record
Pac-12 Conference Championships (21)
1924   1925 (Southern Division)
1931 (CIBA)   1950 (CIBA)   1953 (CIBA)
1965 (CIBA)   1967   1983 (Southern Division)
1985 (Southern Division)   1987 (Southern Division)
1990 (Southern Division)   1994 (Southern Division)
1997 (Southern Division)   1998 (Southern Division)
1999   2000   2003   2004   2018   2022   2023
Pac-12 Conference Tournament Championships (1)
2022

ATHLETIC COMMUNICATIONS Baseball Contact. Cell Phone. Email Mailing Address.	
Baseball Contact	Tyler Geivet
Cell Phone	650-313-933
Email	tgeivett@stanford.ed
Mailing Address	Stanford Athletic Communication
	641 East Campus Driv
	Arrillaga Family Sports Cente
	Stanford CA 9430

#### FORMER CARDINAL IN THE PROS

PLAYER (MLB)	ORGANIZATION
Tristan Beck	San Francisco Giants
Kris Bubic	Kansas City Royals
Tommy Edman	St. Louis Cardinals
Nico Hoerner	Chicago Cubs
Erik Miller	San Francisco Giants
Cal Quantrill	Colorado Rockies
Austin Slater	San Francisco Giants
Kyle Stowers	Baltimore Orioles

#### PLAYER (TRIPLE-A) ORGANIZATION Maverick Handley Raltimore Orioles Stephen Piscotty **Nakland Athletics**

PLAYER (DOUBLE-A)	ORGANIZATION
Kody Huff	Cleveland Guardians
Jack Little	Los Angeles Dodgers
Christian Molfetta	Detroit Tigers
Jake Palisch	Chicago White Sox
Carson Rudd	Cincinnati Reds
Tim Tawa	Arizona Diamondbacks

DI SVED (S)	ODOBBUZATION
PLAYER (A)	ORGANIZATION
Brendan Beck	New York Yankees
Adam Crampton	Baltimore Orioles
Drew Dowd	Tampa Bay Rays
Carter Graham	Cincinnati Reds
Brock Jones	Tampa Bay Rays
Quinn Mathews	St. Louis Cardinals
Eddie Park	Chicago White Sox
Alberto Rios	Los Angeles Angels
Tommy Troy	Arizona Diamondbacks
Alex Williams	Miami Marlins
DUUNIE	

URGANIZATIUN
Cincinnati Reds
Chicago Cubs
Arizona Diamondbacks
Houston Astros

List current as of May 2, 2024

#### FORMER CARDINAL IN THE **2023 WORLD BASEBALL CLASSIC**

COUNTRY
Nicaragua
Korea
Canada
Great Britain

#### **CARDINAL RANKINGS**

	BA	CBF	D1	NCBWA	PG	USA
Pre.	15	20		17	12	23
Feb. 19		23		23	23	*
Feb. 26		RV				RV
Mar. 4						RV
Mar. 11						
Mar. 18						
Mar. 25						
Apr. 1						
Apr. 8						
Apr. 15						
Apr. 22						
Apr. 29						
May 6						
May 13						
May 20						
May 27						

- \* No Poll / Not Yet Released
- BA Baseball America
- **CRF** College Baseball Foundation D1 - D1Baseball.com
- NCBWA National Collegiate Baseball Writers Association
- PG Perfect Game
- USA USA Today Coaches Poll

#### CALIFORNIA KINGS

- » Stanford is the winningest Division I program in California since the 2011 season, compiling 486 victories.
- » UCLA has won 481 games since 2011, followed by UC Santa Barbara (470), UC Irvine (463) and Cal State Fullerton (432).

#### HITS COMING IN BUNCHES FOR COBB

- » Owen Cobb has compiled a team-high 19 multi-hit games this season, including recording four games with four hits.
- » He batted 4-for-7 with a run scored and a double at Utah on March 30, including a pair of hits in a seven-run 11th inning.
- » The native of Seattle finished 4-for-5 with a pair of runs scored, a double, a homer and four RBIs at Texas Tech on April 2
- Cobb went 4-for-6 with two doubles, a homer and three RBIs vs. Washington State on April 7.
- Most recently, he managed a pair of doubles, scored twice and drove in three as part of a 4-for-5 day to conclude a series win over No. 16 Oregon on April 21.
- » In addition to the quartet of four-hit days, Cobb has posted two-hit games 11 times and has finished with three hits four times.
- Though Cobb has reached four hits four times, Jimmy Nati holds the single-season Stanford high with five hits against Cal on April 27.
- Trevor Haskins has posted a pair of four-hit game this season, doing so in games in which Cobb also reached four at Utah (March 30) and Texas Tech (April 2), while Brandon Larson posted four at No. 21 Arizona on May 3 and Nati finished with four vs. Arizona State on May 12.

#### PRETTY GOOD IN A PINCH

- » The Cardinal is hitting .315 in pinch-hit opportunities this year, batting 17-for-54 with five doubles, two homers, nine walks and six RBIs.
- » Pinch-hit home runs from Charlie Saum and Gabe Springer on March 17 vs. USC highlight the opportunities.
- » Brett Blair is 4-for-8 in the pinch, collecting a double, while Springer has gone 3-for-11 with two RBIs and two walks.
- » Saborn Campbell is 2-for-5 with a pair of doubles, while Jake Sapien is also 2-for-5.
- » Stanford's pinch hitters have combined to post a .422 on-base percentage while slugging .519.

#### PAC-12 PITCHERS OF THE WEEK

- » Stanford has won a trio of Pac-12 Pitcher of the Week honors, with Christian Lim most recently selected for the second time this year on March 25.
- » Stanford garnered Pac-12 Pitcher of the Week in back-to-back weeks during March, with Lim earning the honor on March 4 before Matt Scott on March 11.
- » The backto-back selections were the first for Stanford since Alex Williams and Quinn Mathews in April of 2022.
- » Lim became the first Pac-12 pitcher to win the award multiple times in the same season since Oregon's Jace Stoffel earned three honors in 2023 ... also was the first Stanford pitcher to earn the honor multiple times in a season since Quinn Mathews won it three times and Alex Williams twice in 2022.
- » Following a stellar start at Rice in game two of a three-game series on March 2, Lim was named Pac-12 Pitcher of the Week for the first time in his career ... Lim tossed six scoreless innings and struck out a career-best 10 batters to record his first career win and help Stanford sweep Rice on the road ... the left-hander did not allow a hit over the first 4 1/3 innings, striking out seven batters compared to just one walk over the string ... Lim threw 66 of his 97 pitches for strikes in the dominant performance against Rice as Stanford carried a shutout through 8 2/3 innings.
- » Scott earned the victory after tossing seven innings, allowing one run on three hits and two walks while striking out nine in his start to open Pac-12 play at Washington on March 8 ... the right-hander retired 10 straight batters from the first inning through two outs in the fourth, including a string of five consecutive strikeouts that began with the first out of the second inning ... Scott navigated the seven frames on 99 pitches, including 60 for strikes, with the only blemish coming on a solo homer in the bottom of the sixth.
- Lim allowed just three hits and two walks while striking out a career-best 11 batters over 6 1/3 scoreless innings vs. Creighton on March 24 ... he retired 12 straight batters from the second out in the second inning through one out in the sixth and recorded eight of his first nine out via strikeout.
- Including the one this year, Scott has now been named Pac-12 Pitcher of the Week twice in his career (March 27, 2023; March 11, 2024).

#### SINGLES GALORE

- All 11 of Stanford's hits in a 6-3 victory over Creighton on March 25 were singles the first time the Cardinal has posted 11 hits without an extra-base hit in a game since collecting 12 vs. Vanderbilt on March 2, 2016.
- » The Cardinal managed 26 hits in the three-game series against Creighton, with Malcolm Moore's ninth-inning solo homer on March 24 serving as the lone extra-base hit.
- » Prior to the series against Creighton, Stanford had recorded at least one extra-base hit in each of the first 18 games of the season, and has been held without an extra-base hit just five times this year.

#### EXTRA-BASE HIT PRODUCTION

- » Stanford has recorded 157 extra-base hits (98 doubles, seven triples, 52 home runs) in 49 games this season.
- The extra-base hits account for 33% of Stanford's hit total of 482.
- » Jimmy Nati paces the squad with 28 extra-base hits (19 doubles, one triple, eight home runs), while Owen Cobb (14 doubles, two triples, seven home runs) has 23 ... Trevor Haskins (14 doubles, a triple, six home runs) has contributed 21 extra-base hits

#### LONG BALLS NO LONGER LEADING THE WAY

- » Stanford connected for 117 homers last year to lead the Pac-12, including 15 from Malcolm Moore ... the 117 round-trippers ranked 10th in the nation, while the 1.83 homers per game ranked first in the Pac-12 and
- » The Cardinal was +39 in home runs last year, having connected for 117 while allowing 78.
- Stanford homered in all but 14 games in 2023 and totaled multiple homers in 34 of the 64 games.
- The Cardinal clubbed 17 homers in the final 12 games, 22 in the last 15, 43 in the last 20, 56 in the last 25, 62 in the last 28, and 68 in the last 32 games overall.
- Stanford twice hit six homers in a game last year a 20-17 victory at Santa Clara on May 9 and a 21-20 loss to Arizona on May 14.
- Stanford was 39-11 when hitting at least one home run in a game and 28-6 when hitting two or more this season.
- Stanford's lineup featured 13 different players with a home run, including 11 with multiple and six with double-digit homers.
- The Cardinal hit 15 homers in the postseason in 2023.
- » So far this season, Stanford has hit just 52 home runs in 48 games 13 from Malcolm Moore, eight from Jimmy Nati and Charlie Saum, seven from Owen Cobb, six from Trevor Haskins, four from Brandon Larson, three from Cort MacDonald, two from Brady Reynolds, and one from Gabe Springer.
- The Cardinal has connected for multiple home runs in a game just 14 times this season.
- » Stanford is -8 in home runs this year, having allowed 60 long balls.
- » Stanford had not homered in a season-high six consecutive games entering May 12's two-homer performance from Jimmy Nati.

#### **BUT...APRIL SHOWERS BROUGHT CARDINAL POWERS**

- » The Cardinal played 18 games in the month of April, batting .318 with 51 doubles, two triples and 29 home runs.
- » Stanford had hit just 20 home runs with 39 doubles in February and March combined a span of 24 games.

#### FEELING RIGHT AT HOME IN TEXAS

- » Returning to his home state, sophomore Cort MacDonald hit .385 (5-for-13) with four runs scored, a walk, two stolen bases and four RBIs in a three-game series at Rice (March 1-3).
- The native of Arlington, Texas posted multiple hits in the first two games at Rice, including going 2-for-4 with a pair of runs scored and three RBIs in an 8-2 game-two victory.
- MacDonald continued his Texas tear in a pair of game at Texas Tech April 1-2, batting .300 (3-for-10) with two doubles, two runs scored and two RBIs.
- A 2022 graduate of Pantego Christian Academy, MacDonald was a five-sport athlete in high school (baseball, football, basketball, track, golf), earned 2022 Texas Association of Private and Parochial Schools Athlete of the Year, and was a three-time Pantego Athlete of the Year (2020-22). \_\_\_\_\_\_

PAC-12 RANKINGS THIS WEEK											
Poll	ARIZ	ASU	CAL	ORE	OSU	STAN	UCLA	USC	UTAH	WASH	WSU
Baseball America	21			20	8						
College Baseball Foundation	25			RV	3				RV		
D1Baseball	14			23	6						
NCBWA	16		RV	23	9				RV		
Perfect Game	RV			RV	4						
USA Today	19			24	6						

#### FAMILY ON THE FARM

- » Stanford has a handful of players on this year's roster with ties back to The Farm.
- » Jaden Bruno's brother, Ryan was a teammate from 2021-23 before being drafted in the seventh round (No. 205) of the 2023 MLB Draft (Arizona Diamondbacks).
- » Trevor Moore's father, Tim, played baseball at Stanford in 1992 and was a fifth-round pick of the Chicago White Sox that season.
- » Ben Reimers' father, Tom, played baseball at Stanford from 1994-96 and helped the Cardinal to a conference title in 1994 and a trip to the College World Series in 1995 ... was drafted by the Chicago White Sox in the 15th round of the 1996 MLB June Amateur Draft.

#### **FAREWELL TO THE PAC-12**

- » The 2024 season will be Stanford's final in the Pac-12 conference, as the Cardinal will join Bay Area rival California as new members of the Atlantic Coast Conference in 2025.
- » Stanford is one of the oldest members of the conference, joining the then Pacific Coast Conference, founded in 1915, for the 1918 season.
- The Cardinal boasts 21 conference titles, with the first coming in 1924 and the most recent in 2023.

#### FREE PASSES HURT US. DENN STATE

- » The Cardinal pitching staff issued 36 free passes over three games against Penn State from February 23-25, walking 28 batters and hitting eight more.
- Stanford walked 17 batters in the series opener, two in game two, and nine more in the series finale.
- While the walk was not a problem in game two of the series, the Cardinal did issue five hit by pitches in that contest.
- » The two teams combined to issue 58 free passes over the three games in the series with Penn State walking 15 and hitting seven.
- Stanford pitching has walked 255 batters second most in the Pac-12 behind Arizona State (277)
- » The Cardinal has issued double-digit walks three times in a game this season (17 vs. Penn State, Februrary 23; 11 at Washington, March 10; 12 at No. 5 Oregon State, April 13)

#### THE FARM VS. THE LONE STAR STATE

- » In the David Esquer era, which began in 2018, Stanford has played eight teams from Texas going a combined 26-11 in those contests.
- With a weekend series sweep over Rice from March 1-3, Stanford is 10-0 against the Owls under Esquer.
- » The Cardinal wrapped up its regular-season games against Texas schools with a pair of losses at Texas Tech to open the month of April.
- » The Cardinal has met Texas the most over the span, posting an 8-3 record including a 2-1 series victory in the 2023 Super Regional to advance to the College World Series.
- » The last three runs to Omaha have seen the Cardinal go head-to-head with a Texas-based squad, with Stanford defeating Texas Tech in a 2021 Super Regional on the road, Texas State in the 2022 Stanford Regional, and Texas A&M in the 2023 Stanford Regional before defeating the Londorns in last year's Super Regional.
- » Under Esquer, Stanford is 1-0 vs. Baylor, 0-1 vs. Houston, 10-0 against Rice, 8-3 vs. Texas, 2-1 against Texas A&M, 2-1 vs. Texas State, 3-4 vs. Texas Tech and 0-1 against UTSA.

#### ALL-AMERICANS ON THE FARM

- » Sophomores Malcolm Moore and Matt Scott have each been tabbed Preseason All-Americans entering the 2024 season.
- » Moore earned a spot on Baseball America's Preseason All-America first team, while also landing on Perfect Game's second team.
- » Scott was also lauded by Baseball America, placing on its Preseason All-America third team squad.
- » Moore earned Freshman All-America honors from Baseball America, Collegiate Baseball and Perfect Game and was listed on D1Baseball and NCBWA's Freshman All-America second team a year ago.
- » Scott also earned Perfect Game All-America honors in 2023, landing on the second team.
- » Moore, the 2023 Pac-12 Freshman of the Year, started all 64 games as a freshman while batting .311 with 50 runs scored, 20 doubles, 15 homers and 63 RBIs ... the power-hitting backstop slugged .564 while compiling 23 multi-hit games and 17 multi-RBI contests ... in Pac-12 play, Moore batted .282 with 19 runs scored, eight doubles, five homers and 25 RBIs.
- » Scott went 5-5 with 62 strikeouts over 67 innings and 24 appearances, including 12 starts, in 2023 while converting one save ... the right-hander finished third in the Pac-12 in hits allowed per nine innings (7,93) and averaged 8.33 strikeouts per game while limiting opponents to a .227 average against.

#### **OPENING WEEKEND NOTES**

- » Since 1959, Stanford has opened the season with a three-game series against Cal State Fullerton 12 times (1994, 2002, 2004, 2006, 2007, 2016, 2017, 2018, 2020, 2022, 2023 and 2024) ... the Cardinal has won seven of the 12 series and has amassed a 21-15 record over the 36 games in those sets.
- » Including an 4-0 setback this year, Stanford is 49-16-1 overall on Opening Day since 1959, but has won five of its last nine games to open a season.
- » The shutout loss to open the season was the first for the Cardinal since being blanked 1-0 at No. 8 Cal State Fullerton on February 16, 2017.
- » Having dropped the opener at Fullerton 8-1 in 2023, Stanford has lost the season opener in back-to-back years for the first time since losing three straight from 2013-15.
- » The Cardinal has played 26 opening weekend series of three-or-more games since 1959 and is 18-9 in those series ... Stanford has compiled a 54-28 record over the 82 games in those sets.

#### CARDINAL TABBED SECOND IN PRESEASON POLL

- >> Following backto-back Pac-12 titles and three straight trips to the College World Series, Stanford was selected to finish second in the Pac-12 in 2024 following a poll of the Conference's head coaches.
- » Stanford garnered 85 points and two first-place votes, trailing only Oregon State with eight first-place votes and 95 total points.
- » After the Beavers and Cardinal, UCLA followed in third place with 82 points and one first-place vote, ahead of Oregon (74 points) and USC (64) to round out the top five.
- » Arizona State was slated to finish sixth after earning 50 points, followed by Washington (49), California (40), Arizona (31), Utah (20) and Washington State (15) to round out the poll.
- » In addition to the poll, the Pac-12 revealed the preseason all-conference team, also voted on by the league's coaches ... sophomores Malcolm Moore and Matt Scott were each selected Preseason All-Pac-12.

#### NEW LOOK CARDINAL IN 2024

- Having lost a handful of key contributors, including nine to the MLB Draft a year ago, Stanford will rely heavily on new faces across the diamond in 2024.
- » Stanford returned 20 players who had spent at least one season on The Farm, but welcomed 13 total newcomers including three transfers.
- » The Cardinal returned just seven pitchers who had appeared in game at Stanford entering this year, with those hurlers combining for 173 1/3 of Stanford's 577 innings (30%) from 2023.
- » Sophomores Matt Scott (67 innings) and Nick Dugan (61.2 innings) accounted for nearly 75% of the returning innings from a year ago.
- Right-handers Nathan Fleischli (29 career innings) and Tommy O'Rourke (57 career innings) are both back after missing all of last year due to injury.
- » Ty Uber, who missed the bulk of last year due to injury, returned the most career innings of any pitcher on staff entering 2024 totaling 69.2 innings entering his junior campaign.
- Offensively, Stanford returned three position players with more than 15 starts from last year Owen Cobb, Malcolm Moore and Jake Sapien.
- » The Cardinal returned only 769 of its 2,354 (33%) at bats from a year ago, and brought back just 27 of its 117 home runs (23%) from 2023.
- » Stanford lost 392 runs, 527 hits, 107 doubles, nine triples, 90 home runs and 377 RBIs from last year's squad as those eight non-returning hitters batted a combined .332 a year ago.
- » On the mound, Stanford lost 403 2/3 innings, 36 wins, 40 starts, 16 saves and 493 strikeouts from last year's squad.

#### REPRESENTING THE GOLDEN STATE & THE PAC-12

- » Stanford was the last Division I baseball team from California still competing in the NCAA Tournament at the start of super regionals a year ago.
- » The Cardinal were joined by Cal State Fullerton (Stanford Regional), San Jose State (Stanford Regional) and Santa Clara (Fayetteville Regional) in the tournament field.
- » Stanford was also the last team from California competing in 2021 and 2022 the only team from California to reach a super regional in either season.
- » Oregon hosted Oral Roberts in a super regional last year, but was defeated in a winner-take-all game on Sunday leaving Stanford as the lone Pac 12 school headed to Omaha.

#### HE'S GOI DER

- Considered one of the top players in the nation, sophomore Malcolm Moore has been named to the Golden Spikes Award Watch List.
- » The preseason list includes 55 players across high school and college baseball and features eight players who were named Golden Spikes Award semifinalists a season ago.
- » Overall, 41 schools and 16 conferences are represented on the 2024 Preseason Watch List.
- » The Pac-12 boasts four players on the Golden Spikes Award watch list, as Oregon State's Travis Bazzana and California's Rodney Green Jr. and Caleb Lomavita join Moore.
- » LSU's Dylan Crews is the most recent winner of the Golden Spikes Award, earning the prestigious honor after helping lead the Tigers to a College World Series title in 2023 ... he joins an elite group of recent winners including Ivan Melendez (2022), Kevin Kopps (2021), Adley Rutschman (2019), Andrew Vaughn (2018), Brendan McKay (2017), Kyle Lewis (2016), Andrew Benintendi (2015), A.J. Reed (2014), Kris Bryant (2013), Mike Zunino (2012), Trevor Bauer (2011), Bryce Harper (2010), Stephen Strasburg (2009), Buster Posey (2008), and David Price (2007).
- » Fan voting will again play a part in the Golden Spikes Award in 2024 ... amateur baseball fans can vote for their favorite players on GoldenSpikesAward.com, beginning on May 20 with the naming of
- » the semifinalists ... USA Baseball will announce the finalists for the award on June 5 before naming the winner on June 23.

#### CARDINAL HONORS

#### CHRISTIAN LIM

Pac-12 Pitcher of the Week	March 4
Pac-12 Pitcher of the Week	March 25

#### MALCOLM MOORE

USA Baseball Golden Spikes Award	Watch List
Bobby Bragan Collegiate Slugger Award	Watch List
Buster Posey Award	Watch List
Preseason All-America	1st: BA
	2nd: PG

### Preseason All-Pac-12

JIMMY NATI
Golden Spikes Award Performance of the Week Week 11

#### MATT SCOTT

Preseason All-America 3rd: BA
Preseason All-Pac-12

Pac-12 Pitcher of the Week March 11

#### SASAKI HEADED TO THE FARM

- » Rintaro Sasaki, the top-ranked high school baseball player in Japan, has signed a National Letter of Intent with Stanford and will join the Cardinal program for the 2025 season.
- » The power-hitting first baseman graduated from Hanamaki-Higashi High School in March, enrolled at Stanford for the spring quarter in April, and began practicing with the program upon his arrival.
- While he will practice with the team during the 2024 campaign, Sasaki is not expected to play in a game for the Cardinal until the 2025 season.
- » "We are excited to welcome Rintaro into our Stanford family," David Esquer said following Sasaki's signing. "He may be the most high-profile international prospect to play college baseball in the United States in a long time. His power bat plays right into our style of play, and we look forward to him contributing immediately to help us achieve our goals of competing for and winning national titles."
- » Sasaki hit a Japanese high school record 140 home runs, and was projected to be selected first overall in the Nippon Professional Baseball Draft, but forewent the Draft to attend Stanford.
- » According to scouts, in addition to boasting elite raw power, Sasaki has also shown an advanced approach at the plate walking twice as many times as he struck out
- » Training under his father, Hiroshi Sasaki, Sasaki posted an impressive slash line of 413/.514/.808 during his high school career.
- » Shohei Ohtani also starred for Hanamaki-Higashi (while being coached by the elder Sasaki) before signing with the Hokkaido Nippon-Ham Fighters.
- » Helping to blaze a trail for Japanese high school players looking to play in the United States, Sasaki chose to attend Stanford, which has made three consecutive trips to the College World Series, for the quality of education and to take steps toward achieving his dream of playing in Major League Baseball.

#### BATTLE TESTED IN THE POSTSEASON

- Stanford won three consecutive elimination games, including defeating #25 Texas A&M twice, to advance out of the Stanford Regional last year.
- > 2023 marked the fourth consecutive regional that Stanford has played a winner-take-all game, advancing in all four (2019, 2021, 2022, 2023).
- » Once again playing with its back to the wall, Stanford dropped the opener of a super regional with Texas only to win the next two elimination games.
- The Cardinal had a similar path in 2022, dropping the opener to Connecticut before winning the final two games to advance to Omaha.
- » Having won five elimination games in each of the last two seasons, Stanford has now won 14 straight postseason elimination games played at Sunken Diamond dating back to the 2019 regional and is 12-0 all-time in winner-take-all postseason games played at home.

#### REPEAT REGIONAL COACH OF THE YEAR

- » Having guided Stanford back to Omaha for the third consecutive season last year, Clarke and Elizabeth Nelson Director of Baseball David Esquer was named ABCA West Region Coach of the Year for the second consecutive season.
- » Esquer, the 2023 Pac-12 Coach of the Year, guided Stanford to a 44-20 overall record and a 23-7 mark in the Pac-12 en route to an appearance in the 2023 College World Series the 19th in program history and third under his command.
- » The Cardinal also claimed the Pac12 regular season title for the second consecutive season and third time with Esquer at the helm (2018, 2022-23).
- » Through six seasons at Stanford, Esquer has compiled a 226-92 overall record to post a .711 winning percentage the highest percentage of any coach in Stanford baseball history.
- » Having completed his 24th season as a Division I head coach, Esquer carries a 751-559-2 career record.
- » Including a selection in each of the last two seasons, the region coach of the year honor is the third for Esquer after winning the award in 2011 while at California.

#### REPPING THE RED, WHITE AND BLUE

- » Malcolm Moore and Matt Scott were invited to participate in the 2023 Collegiate National Team Training Camp following the conclusion of the season a year ago.
- » Following the four-game intrasquad series played at the National Training Complex in Cary, North Carolina, Moore earned a spot on the U.S. roster.
- » Kathy Wolff Assistant Baseball Coach Thomas Eager also donned the Red, White and Blue, serving as the team's pitching coach.
- » Team USA concluded its CNT campaign with a 7-3 overall mark that included a five-game sweep of Chinese Taipei in the International Friendship Series.
- » Moore batted .188 with four runs scored and a double while playing in six games and starting four for the U.S.

#### 2023 SEASON IN REVIEW

- » Stanford went 44-20 overall and 23-7 in the Pac-12 to win back-to-back conference regular season titles and punch a third consecutive ticket to the College World Series.
- » The Cardinal finished the season ranked No. 4 in the nation according to D1Baseball.
- » Stanford won five of the last eight games. 17 of the last 24, 20 of 28, 21 of 30, and 22 of 32 overall.
- » Stanford made its 19th College World Series appearance (38th postseason appearance overall), including its third consecutive trip to Omaha ... 19 appearances are seventh-most in the nation.
- » The Cardinal hosted a regional for the 21st time in program history this year and won a bracket featuring No. 25 Texas A&M, Cal State Fullerton and San Jose State to advance to the super regionals.
- » Stanford won three straight elimination games in the regional, including defeating #25 Texas A&M twice, before winning two more against Texas in the super regional to punch a ticket to Omaha ... also won five elimination games in 2022 to advance to Omaha.
- » The Cardinal hosted a super regional for the seventh time in program history and improved to 14-4 in super regional games played at Sunken Diamond while advancing to the College World Series in all seven seasons hosting a super regional.
- » The back to-back Pao-12 crowns. running Stanford's overall total to 21 conference championships, were the first for Stanford since 2003 and 2004. Stanford is the first team to win consecutive Pac-12 titles since Oregon State in 2013 and 2014.
- » Stanford hit .316 as a team (first in Pac-12 and 10th nationally) and scored 8.36 runs per game to place second in the Pac-12 (17th nationally) ... ranked first in the conference and 10th nationally in home runs (117) and was second (10th nationally) in slugging percentage (.539) ... also led the Pac-12 in hits while ranking third in the nation (745) ... ranked second in the Pac-12 (32nd nationally) in on-base percentage (.403) and paced the Pac-12 (14th in the nation) in strikeouts per game (10.47) while registering a program-record 671 strikeouts to lead the Pac-12 and rank sixth in the nation.

#### CARDINAL CLEANS UP 2023 PAC-12 YEARLY AWARDS

- » Stanford captured four of the five major Pac-12 yearly awards in addition to the batting champion in 2023 with David Esquer named Coach of the Year, Alberto Rios winning Player of the Year, Quinn Mathews winning Pitcher of the Year and Malcolm Moore taking home Freshman of the Year ... Tommy Troy won the batting title after hitting 404 in the regular season.
- » In addition to the yearly award winners, 12 Cardinal players earned All-Pac-12 honors.
- Troy (3B) and Graham (1B) also found themselves on the Pac-12 All-Defensive team.
- » Rios was the first Pac-12 Player of the Year from Stanford since Jed Lowrie in 2004 ... it was the ninth selection in Stanford history.
- » Stanford has won three consecutive Pac 12 Pitcher of the Year awards, as Mathews follows Brendan Beck (2021) and Alex Williams (2022) ... the Cardinal has claimed 10 Pitcher of the Year selections in program history.
- Moore became the sixth Pac 12 Freshman of the Year in program history, including the second consecutive after Braden Montgomery was lauded in 2022.
- » 2023 marked the third Coach of the Year selection for Esquer while at Stanford (2018, 2022) ... it was the 12th time in program history (Mark Marquess nine times) ... Esquer had previously captured Pac-10 Coach of the Year while at California in 2001.

#### **2023 SUPER REGIONAL RECAP**

- » The Cardinal came back to win a three-game super regional over Texas to advance to the College World Series.
- » Stanford took a 5-2 lead into the ninth inning, but could not hold on and fell 7-5 to the Longhorns Saturday in the first game.
- » Making his final career home appearance from Sunken Diamond, senior Quinn Mathews struck out 16 Texas hitters in a complete game effort to guide Stanford to an 8-3 victory over Texas in a must win game on Sunday to keep the season alive.
- Mathews threw 156 pitches to finish what he started, allowing three runs on eight hits and just one walk to accompany the career-best 16 strikeouts.
- » The strikeout total eclipsed his previous career high of 13 set on April 6, 2023 at California ... the native of Aliso Viejo, Calif. struck out two in the first, two in the second, one in the third, the side in the fourth, two more in the fifth, one in the sixth, two in the seventh, two in the eighth and the first batter in the ninth becoming the first Cardinal pitcher to strike out 16 since Jason Young on March 5, 1999 vs. Arizona State.
- » With two outs and the game knotted at 6-6 in the bottom of the ninth inning on Monday, junior Drew Bowser lifted a fly ball to right-center field that was lost in the lights and fell for a walk-off RBI single as Stanford punched a third consecutive ticket to the College World Series by way of a 7-6 victory over Texas in a winner-take-all super regional game.
- Bowser homered in all three games against Texas, batting .308 with four runs scored and six RBIs.
- » Freshman catcher Malcolm Moore hit .500 (6-for-12) with four runs scored, two doubles, a homer and five RBIs.Braden Montgomery (.462, 2 R, 2B, 2 RBIs), Eddie Park (.385, R, 2 RBIs) and Temo Becerra (.375, 2 R, 2 2B, RBI) each contributed big hits offensively in the series.

#### 2023 STANFORD REGIONAL WRAP

- > The Cardinal went 4:1 from the Stanford Regional, including winning three consecutive elimination games, to advance to the super regional round.
- » Stanford hit .331 in the regional, scoring 44 runs while compiling eight doubles, a triple, 11 homers and 43 RBIs.
- » The Cardinal opened the postseason with a 13-2 victory over San Jose State Friday before dropping the 1-0 game to #25 Texas A&M 8-5 on Saturday night.
- » Facing elimination and needing two wins on Sunday, Stanford rallied for 6-5 and 13-5 wins over Cal State Fullerton and Texas A&M, respectively.
- » Meeting the Aggies in a winner-take-all game on Monday night, the Cardinal turned in a complete effort en route to posting a 74 win.
- » Following the regional, six Cardinal players were named to the All-Stanford Regional Team iunior Tommy Troy was named the Most Valuable Player, while Quinn Mathews, Malcolm Moore, Braden Montoomery, Eddie Park and Nick Dugan all earned soots on the team.
- » Troy hit .571 (12-for-21) with seven runs scored, a double, three homers and 11 RBIs in the Stanford Regional.
- » Park batted .409 (9-for-22) with eight runs scored, a homer and four RBIs.
- » Montgomery connected for a pair of homers while batting .318 (7-for-22) with five runs scored, a double and four RBIs.
- » Moore also launched two home runs and added a double while driving in five.
- » Mathews made two appearances and earned a pair of victories while pitching to a 1.64 ERA with 12 strikeouts in 11 innings during the Stanford Regional.
- » Dugan pitched in both elimination games on Sunday, collecting a victory and a save while allowing just one run on seven hits with six strikeouts over 71/3 innings to post a 1.23 ERA.

#### PUT UP HISTORIC NUMBERS

- » Stanford hit 117 home runs through 64 games last year an average of 1.83 per game.
- » The Cardinal fell one homer shy of the program record of 118 set in 2022.
- » Stanford's .316 team average was the best for the Cardinal in a single season since the 2004 squad hit .324.
- Stanford also drove in the third-most runs in program history (511) while compiling the third-most total bases (1,269).
- » Tommy Troy's .394 average was the best for a Cardinal in a season since Jed Lowrie hit .399 during the 2004 season.
- » Stanford's 145 doubles were the most since the 2003 squad managed 156 .. Alberto Rios managed 24 doubles the third-most in program history and the most since Chris Minaker had 25 in 2005.
- » The Cardinal boasted six players with 10 or more home runs a year (Rios 18; Montgomery 17; Troy 17; Graham 15; Moore 15; Bowser 14)
- » Stanford's 671 strikeouts were the most for a Cardinal pitching staff in program history, surpassing the 605 from 1999.
- » Quinn Mathews led the way on the hill, striking out 158 batters second only to Jason Young's 178 from 1999 in program history.

#### BASEBALL COACHING ENDOWMENT CELEBRATES KATHY WOLFF

- » Thanks to a gift from an anonymous donor family, an endowed assistant coach position pays tribute to Kathy Wolff a longtime administrative associate for more than two decades to Stanford's baseball and women's volleyball programs.
- » Thomas Eager was named the inaugural Kathy Wolff Assistant Baseball Coach prior to the start of the 2022 season.
- Often considered the "heart and soul" of the baseball program, Wolff was hired as an administrative assistant in the marketing department in 1985 \_\_ the native of Palo Alto began working with the baseball program in 1987, later adding administrative duties with the women's volleyball program.
- » Wolff, who saw the Cardinal win two national championships during her first two seasons with the program, helped coordinate 11 trips to the College World Series in Omaha ... the beloved member of the Stanford Baseball family was busy coordinating another College World Series trip when she passed away on June 11, 2008 ... the Cardinal honored Wolff that year by wearing "KW" patches on its sleeves throughout the College World Series run.
- » In addition to helping the program recruit and retain the best coaching staff, the endowed assistant coaching position recognizes the influence that Wolff still has on the athletics department today ... Stanford's Department of Athletics, Physical Education and Recreation (DAPER) annually recognizes a staff member with the Kathy Wolff Award for best exemplifying her spirit—a passion for Stanford and an ongoing desire to help and support his/her colleagues ... in the week leading up to baseball season every year, the athletics department celebrates Cake Week—a time when staff members are encouraged to continue Wolffs tradition of bringing in baked goods to enjoy together.

#### NO PLACE LIKE HOME

- » Often considered one of the most beautiful college baseball facilities in the country, Klein Field at Sunken Diamond is the home to Stanford baseball.
- » The "Sunken Diamond" name comes from the excavation to provide fill for the ear then berm within which Stanford Stadium was built in 1921, leaving a large, sunken field.
- » The fixed seating capacity of Klein Field at Sunken Diamond is 2,113 ... with the addition of disabled seating and general admission lawn seating, the total capacity of the facility is 4,000.
- The original dimensions were 350 feet to left field, 350 to right, and 500 feet to center ... the outfield fence was increased to 10 feet in 1995.

**2024 OFFICIAL REPLAY CHALLENGES** 

» Sunken Diamond features ample foul ground from first to third base, with home plate sitting approximately 70 feet from the backstop.

GAME	GAME CHALLENGED INNING AT BAT PITCHER PLAY AS RULED ON THE FIELD REVIEWED RESULT									
2/16 vs. Cal State Fullerton	Cal State Fullerton	B5	Jimmy Nati	Mikiah Negrete	Nati tripled to right center, 3 RBI; Sapien scored; Becerra scored; Campbell scored	Nati safe at third base	Upheld			
2/23 vs. Penn State	Stanford	B7	Malcolm Moore	Anthony Steele	Moore leaned in to get hit by a 1-2 pitch; strikeout	Moore leaned into pitch vs. hit by pitch	Upheld			
2/24 vs. Penn State	Stanford	T2	Grant Norris	Christian Lim	Norris homered to center field, 3 RBI; Kelley scored; Cecere scored	Home run & runners passing at first base	Upheld			
2/24 vs. Penn State	Penn State	B5	Jake Sapien	Mason Horwat	Sapien singled to third base	Sanien safe at first base	Upheld			
2/25 vs. Penn State	Penn State	B2	Luke Lavin	Mason Butash	Lavin hit by pitch	Lavin hit by pitch	Upheld			
2/25 vs. Penn State	Stanford	T6	Adam Cecere	Nick Dugan	Cecere hit by pitch	Cecere hit by pitch	Upheld			
2/25 vs. Penn State	Penn State	T6	Matt Maloney	Joey Volchko	Maloney flied out to If, SF, RBI; Marr scored	Catch or dropped fly ball in left field	Upheld			
2/25 vs. Penn State	Stanford	B7	Jake Sapien	David Lee	Campbell out at second c to 2b, caught stealing	Campbell out at second base	Upheld			
3/3 at Rice	Rice	в <i>т</i> В4	Treyton Rank	Nick Dugan	Rank reached on a fielder's choice: Gallo out at second 2b to ss	Gallo out at second base	Upheld			
3/8 at Washington	Washington	T7		Grant Cunningham	MacDonald stole second, advanced to third on a throwing error by c	MacDonald safe at third base	Upheld			
•	•		Brady Reynolds	Gianluca Shinn	,					
3/9 at Washington	Washington	T9	Malcolm Moore		Moore flied out to cf, SF, RBI; Hott scored, unearned	Hott tag up at third base	Upheld			
3/16 vs. USC	Stanford	B4	Brady Reynolds	Channing Austin	Hott out at second c to ss, caught stealing	Hott out at second base	Upheld			
3/17 vs. USC	USC	B6	Owen Cobb	Xavier Martinez	Cobb doubled down the If line, advanced to third on the throw, RBI; Becerra scored	Becerra safe at home	Upheld			
3/17 vs. USC	USC	T7	Dean Carpentier	Toran O'Harran	Carpentier reached on a fielder's choice to pitcher, bunt, Wells out at home p to c	Wells out at home	Upheld			
3/23 vs. Creighton	Stanford	T9	Will MacLean	Trevor Moore	MacLean hit by pitch	MacLean hit by pitch	Upheld			
3/25 vs. Creighton	Creighton	B8	Malcolm Moore	Daniel Hammond	Moore hit by pitch	Moore hit by pitch	Upheld			
3/28 at Utah	Utah	B1	Drake Digiorno	Nick Dugan	Digiorno grounded out to ss	Digiornio out at first base	Upheld			
3/30 at Utah	Utah	B7	Michael Davinni	Trevor Moore	Davinni struck out swinging	Check swing hit by pitch	Upheld			
4/5 vs. Washington State	Stanford	B3	Brady Reynolds	Grant Taylor	Reynolds reached on an error by rf, advanced to second, out at third rf to ss to 3b	Reynolds out at third base	Upheld			
4/7 vs. Washington State	Washington State	T4	Jack Weise	Trevor Moore	Weise reached on a fielder's choice to shortstop; Morrow out at second ss to 2b	Morrow out at second base	Upheld			
4/7 vs. Washington State	Washington State	T10	Jacob Morrow	Nick Dugan	Morrow leaned in to get hit by a 0-2 pitch; strikeout	Morrow leaned into pitch vs. hit by pitch	Upheld			
4/7 vs. Washington State	Washington State	B10	Ethan Hott	Kaden Wickersham	Hott singled to shortstop	Hott safe at first base	Upheld			
4/8 vs. Arizona	Arizona	T4	Blake McDonald	Kassius Thomas	Esquer out at first c to 1b, picked off	Esquer out at first base	Upheld			
4/12 at #5 Oregon State	Oregon State	B4	Dallas Macias	Matt Scott	Foul ball down the rf line	Fair or foul ball	Overturned			
4/13 at #5 Oregon State	Oregon State	T9	Jimmy Nati	Bridger Holmes	Nati doubled to center field	Nati safe at second base	Upheld			
4/14 at #5 Oregon State	Stanford	T9	Ethan Hott	Matthew Morrell	Hott leaned in to get hit by a 3-2 pitch; strikeout	Hott leaned into pitch vs. hit by pitch	Upheld			
4/16 vs. Sacramento State	Sacramento State	B3	Owen Cobb	Jasper Nelson	Cobb singled to third base	Cobb safe at first base	Upheld			
4/20 vs. #16 Oregon	Oregon	T8	Carter Garate	Ben Reimers	Boettcher out at second c to ss, caught stealing	Boettcher out at second base	Overturned			
4/20 vs. #16 Oregon	Oregon	B8	Charlie Saum	Bradley Mullan	Saum singled up the middle	Saum safe at first base	Upheld			
4/21 vs. #16 Oregon	Oregon	B1	Jimmy Nati	Kevin Seitter	Nati popped up to 2b; Hott safe at third; MacDonald safe at second	Hott safe at third & MacDonald safe at second	Upheld			
4/21 vs. #16 Oregon	Oregon	T9	Jeffery Heard	Toran O'Harran	Neville out at second c to ss, caught stealing	Neville out at second base	Upheld			
4/26 vs. California	Stanford	T7	Nico Button	Trevor Moore	Button singled up the middle; Gwynn advanced to second; Handron advanced to third	Gwynn safe at second	Upheld			
4/27 vs. California	California	B3	Ethan Hott	lan May	Hott reached on a fielder's choice to first base, RBI; Cobb scored	Cobb safe at home	Upheld			
4/28 vs. California	Stanford	B6	Cort MacDonald	Trey Newmann	MacDonald singled to left center; Cobb advanced to second, out at second of to 2b	Cobb out at second	Overturned			
5/4 at #21 Arizona	Arizona	B5	Blake McDonald	Christian Lim	Corona out at second c to 2b, caught stealing	Corona out at second base	Upheld			
5/4 at #21 Arizona	Stanford	B6	Mason White	Kassius Thomas	Summerhill stole second	Summerhill safe at second base	Upheld			
5/4 at #21 Arizona	Arizona	T7	Owen Cobb	Clark Candiotti	Cobb singled to third base, bunt	Cobb safe at first base	Upheld			
5/5 at #21 Arizona	Stanford	В6	Garen Caulfield	Nick Dugan	White stole second	White safe at second base	Upheld			
5/10 vs. Arizona State	Stanford	T5	Isaiah Jackson	Ryan Speshyock	Jackson hit by pitch	Jackson hit by pitch	Upheld			
5/12 vs. Arizona State	Stanford	T8	Jacob Tobias	Trevor Moore	Tobias homered to center field, 3 RBI; McLain scored; Vu scored	Tobias passed McClain on base paths	Upheld			
STANFORD CHALLENGES (14)	IIDUEI D: 12	UNEDTIIDNED								

STANFORD CHALLENGES (14) UPHELD: 13 OVERTURNED: 1
OPPONENT CHALLENGES (26) UPHELD: 24 OVERTURNED: 2



# 28 MATT SCOTT

SO | RHP | 6-7 | 247 | Redding, Conn. | Joel Barlow

#### **CAREER HIGHS**

IP:	8.0 vs. Utah, 3/26/23	HR:	3 at #25 Oregon, 4/15/23
H:	10 vs. California, 4/26/24	BB:	6 at Utah, 3/29/24
R:	8 at #21 Arizona, 5/3/24	SO:	12 at Rice, 3/1/24
ER:	7 at #21 Arizona, 5/3/24	NP:	115 vs. USC, 3/15/24

#### FULL BIO AT GOSTANFORD.COM

#### SCOTT NOTE

Start will be his 14th of the season and 26th of his career ... Stanford is 12-13 in his 25 career starts ... has struck out a Pac-12-best 96 batters over 13 starts and 71 2/3 innings on the season to rank 18th nationally ... averaging 12.06 strikeouts per nine innings to place second in the conference and rank 31st in the nation

#### CAREER ACCOLADES

Perfect Game Freshman All-America second team (2023) ... Two-time Pac-12 Pitcher of the Week (March 27, 2023; March 11, 2024)

#### AS A SOPHOMORE (2024)

Baseball America Preseason All-America third team ... Pac-12 Preseason All-Conference ... Pac-12 Pitcher of the Week (March 11) ... got the Opening Day start and struck out nine batters in a loss to Cal State Fullerton (Feb. 16) ... struck out a career-best 12 batters and allowed just one hit over six-plus innings in a victory at Rice (March 1) ... named Pac-12 Pitcher of the Week after earning the victory in Stanford's Pac-12 opener at Washington, throwing seven innings and allowing one run on three hits while striking out nine (March 8) ... quality start with six strikeouts over 6 2/3 innings vs. USC (March 15) ... fourth consecutive quality start after tossing seven innings and allowing three runs with seven strikeouts vs. Creighton (March 23) ... carried a no-hitter through 5 2/3 innings before ultimately allowing an unearned run on one hit and three walks with nine strikeouts over six innings in a no-decision vs. Washington State (April 5) ... struck out nine over six innings at No. 5 Oregon State (April 12) ... earned the victory against No. 16 Oregon after striking out seven batters over five innings (April 19) ... got the victory against California after working 5 1/3 innings with three strikeouts (April 26)

#### AS A FRESHMAN (2023) • PAC-12 CHAMPIONS

Perfect Game Freshman All-America second team ... Pac-12 Pitcher of the Week (March 27) ... went 5-5 with 62 strikeouts over 67 innings and 24 appearances, including 12 starts, while earning one save ... averaged 8.33 strikeouts per game and limited the opposition to a .227 average against ... surrendered just 59 hits and finished third in the Pac-12 in hits allowed per nine innings (7.93) ... 3-3 with a 5.49 ERA and 36 strikeouts over 41 innings and 11 appearances, including eight starts, in Pac-12 play ... earned the victory in his collegiate debut after throwing two scoreless innings with three strikeouts at Cal State Fullerton (Feb. 18) ... first career save after logging three strikeouts in two innings vs. Rice (Feb. 24) ... struck out five over 12/3 innings to earn the victory vs. Rice (Feb. 25) ... two scoreless innings with a pair of strikeouts vs. CSU Bakersfield (March 4) ... struck out five over three innings in his first career start at USC (March 11) ... earned the victory in a quality start over Oregon State after allowing one run on five hits and a walk over six innings with six strikeouts (March 18) ... tossed eight shutout innings while allowing three hits and three walks with six strikeouts to post a victory over Utah (March 26) and earn Pac-12 Pitcher of the Week honors ... struck out a season-best seven batters over 5 2/3 innings in a victory at California (April 7) ... made two starts in elimination games during the Stanford Regional as the Cardinal beat Cal State Fullerton (June 4) and #25 Texas A&M (June 5) - the latter being a winner-take-all game for the regional title ... allowed one run over three innings in the start vs. #25 Texas A&M (June 5) ... was invited to training camp with the 2023 USA Collegiate National Team

#### PRIOR TO STANFORD

2022 graduate of Joel Barlow High School in Redding, Conn. ... Guided Joel Barlow to Class M state championship (2022) ... Gatorade Player of the Year (2022) ... Connecticut Player of the Year (2022) ... Topranked player coming out of Connecticut according to Perfect Game (No. 40 overall right-handed pitcher in the nation) ... Max Preps All-American (2022) ... Four-time All-State first team (2019-22) ... Southwest Conference MVP (2022) ... Four-time All-State first team (2019-22) ... O.38 ERA with 156 strikeouts as a senior ... Competed with Dirtbags Baseball (Nc) on the club circuit ... Perfect Game Tournament All-American (2019) ... Competed in the Prospect Development Pipeline League for USA Baseball

#### PERSONAL

Son of Sandra and Andrew Scott ... Has two sisters, Allison and Laura, and two brothers, Andrew and Will

SC	OTT	'S 20	124 F	RUN	SUPP	ORT	(ST/	ARTS	ONL	Y)	
RUNS SCORED	0	1	2	3	4	5	6	7	8	9	

U			J	-	J					10.
1	1	2	1	1	2	1	0	2	0	1
0-2	0-1	0-2	1-0	0-1	0-1	1-0	0-0	1-1	0-0	1-0
0-2	0-1	0-2	1-0	0-1	1-1	1-0	0-0	1-1	0-0	1-0
	1 0-2	1 1 0-2 0-1	1 1 2 0-2 0-1 0-2	1 1 2 1 0-2 0-1 0-2 1-0	1 1 2 1 1 0-2 0-1 0-2 1-0 0-1	1 1 2 1 1 2 0-2 0-1 0-2 1-0 0-1 0-1	1 1 2 1 1 2 1 0-2 0-1 0-2 1-0 0-1 0-1 1-0	1 1 2 1 1 2 1 0 0-2 0-1 0-2 1-0 0-1 0-1 1-0 0-0	1 1 2 1 1 2 1 0 2 0-2 0-1 0-2 1-0 0-1 0-1 1-0 0-0 1-1	1 1 2 1 1 2 1 0 2 0 0-2 0-1 0-2 1-0 0-1 0-1 1-0 0-0 1-1 0-0


10.

	2023 GAME LOG																		
Feb 18, 2023	at Cal State Fullerton			W	2.0	0	0	0	3	3	0	0	0	0	7-5	1-0	0	0.00	34
Feb 24, 2023	Rice			S	2.0	0	0	0	0	3	0	0	0	0	6-3	1-0	1	0.00	24
Feb 25, 2023	Rice (G2)			W	1.2	1	0	0	0	5	0	0	0	0	7-4	2-0	1	0.00	25
Mar 4, 2023	Cal State Bakersfield			ND	2.0	0	0	0	0	2	0	0	0	0	8-4	2-0	1	0.00	33
Mar 11, 2023	at USC (G2)	*		ND	3.0	3	4	3	1	5	1	0	1	0	7-10	2-0	1	2.53	72
Mar 18, 2023	Oregon State	*	\$	W	6.0	5	1	1	1	6	0	0	0	0	8-5	3-0	1	2.16	93
Mar 26, 2023	Utah	*	\$	W	8.0	3	0	0	3	6	0	0	0	0	5-1	4-0	1	1.46	102
Apr 1, 2023	at Oklahoma	*		ND	4.1	3	2	2	5	1	0	0	0	0	5-6	4-0	1	1.86	81
Apr 7, 2023	at California	*		W	5.2	3	2	2	3	7	0	0	2	0	18-8	5-0	1	2.08	99
Apr 15, 2023	at #25 Oregon	*		L	5.1	8	6	6	1	3	3	0	3	2	1-8	5-1	1	3.15	77
Apr 22, 2023	Washington	*		L	2.1	2	3	3	4	2	0	0	0	0	0-9	5-2	1	3.61	53
Apr 25, 2023	California			ND	1.0	0	0	0	0	3	0	0	0	0	6-5	5-2	1	3.53	14
Apr 29, 2023	UCLA	*		L	2.0	2	3	3	4	2	1	0	0	0	6-9	5-3	1	3.97	57
May 6, 2023	at #20 Arizona State	*		ND	1.2	3	4	4	1	1	1	0	1	0	12-11	5-3	1	4.60	40
May 9, 2023	at Santa Clara			ND	1.1	1	1	1	1	1	0	0	0	1	20-17	5-3	1	4.66	30
May 13, 2023	Arizona			ND	1.0	1	0	0	0	1	0	0	0	0	9-2	5-3	1	4.56	12
May 14, 2023	Arizona			ND	2.0	3	2	2	0	1	0	0	1	0	20-21	5-3	1	4.73	29
May 18, 2023	at Washington State			ND	4.0	6	1	1	1	2	0	1	0	0	7-6	5-3	1	4.55	50
May 24, 2023	vs. California	*		ND	4.1	6	5	3	2	3	3	0	0	0	18-10	5-3	1	4.68	68
June 4, 2023	Cal State Fullerton	*		ND	2.0	4	4	3	2	2	1	0	1	0	6-5	5-3	1	4.96	48
June 5, 2023	#25 Texas A&M	*		ND	3.0	1	1	1	2	1	0	0	1	0	7-1	5-3	1	4.87	51
June 10, 2023	Texas			L	1.0	1	2	0	2	1	0	0	0	0	5-7	5-4	1	4.80	24
June 12, 2023	Texas				1.0	2	1	1	0	1	1	0	0	0	7-6	5-4	1	4.86	22
June 19, 2023	vs. #21 Tennessee			L	0.1	1	2	2	1	0	1	0	0	0	4-6	5-5	1	5.10	14
Totals	24 Annearances	12	9		670	50	ДД	38	37	62	19	1	10	3	199-169	5-5	1	510	1159

						20	24 G	AME	LOG										
DATE	OPPONENT	GS	QS	DEC	IP	Н	R	ER	BB	SO	2B	3B	HR	HBP	SCORE	W-L	SV	ERA	NP
Feb 16, 2024	Cal State Fullerton (G1)	*		L	5.1	4	4	3	1	9	3	0	0	1	0-4	0-1	0	5.06	84
Feb 23, 2024	Penn State	*		L	4.0	4	4	4	5	7	0	0	2	0	4-15	0-2	0	6.75	95
Mar 1, 2024	at Rice	*	\$	W	6.0	1	1	1	2	12	0	0	1	0	6-2	1-2	0	4.70	94
Mar 8, 2024	at Washington	*	\$	W	7.0	3	1	1	2	9	0	0	1	0	3-2	2-2	0	3.63	99
Mar 15, 2024	USC	*	\$	L	6.2	7	3	3	1	6	1	1	0	1	2-5	2-3	0	3.72	115
Mar 23, 2024	Creighton	*	\$	L	7.0	5	3	3	2	7	2	1	0	0	2-3	2-4	0	3.75	95
Mar 29, 2024	at Utah	*		L	4.2	4	5	5	6	6	0	0	1	1	5-7	2-5	0	4.43	99
Apr 5, 2024	Washington State	*	\$	ND	6.0	1	1	0	2	9	0	0	0	1	5-3	2-5	0	3.86	112
Apr 12, 2024	at #5 Oregon State	*	\$	L	6.0	3	3	3	2	9	2	0	1	0	0-6	2-6	0	3.93	109
Apr 19, 2024	#16 Oregon	*		W	5.0	7	5	5	2	7	2	0	2	0	19-7	3-6	0	4.37	106
Apr 26, 2024	California	*		W	5.1	10	5	5	2	3	3	0	0	0	8-6	4-6	0	4.71	104
May 3, 2024	at #21 Arizona	*		L	4.1	9	8	7	0	7	5	2	0	0	8-12	4-7	0	5.35	88
May 10, 2024	Arizona State	*		L	4.1	6	5	2	2	5	2	0	2	1	1-13	4-8	0	5.27	96
Totals	13 Appearances	13	6		71.2	64	48	42	29	96	20	4	10	5	63-85	4-8	0	5.27	1290

						SC	OTT	VS. L	ICLA										
Date	OPPONENT	GS	QS	DEC	IP	Н	R	ER	BB	SO	2B	3B	HR	HBP	Score	W-L	SV	ERA	NP
Apr 29, 2023	UCLA	*		L	2.0	2	3	3	4	2	1	0	0	0	6-9	0-1	0	13.50	57
Totals	1 Annearance	1			2 በ	2	3	3	Д	2	1	n	n	n	6-9	N-1	n	13 50	57

											(	CAREER	STATS												
YEAR	ERA	W	L	APP	GS	CG	SHO	CBO	SV	IP	Н	R	ER	BB	SO	2B	3B	HR	BF	B/AVG	WP	HBP	BK	SFA	SHA
2023	5.10	5	5	24	12	0	0	0	1	67.0	59	44	38	37	62	12	1	10	306	.227	13	3	0	5	1
2024	5.27	4	8	13	13	0	0	0	0	71.2	64	48	42	29	96	20	4	10	313	.234	8	5	0	3	2
TOTAL	E 10		10	97	OE	0	0	0	1	100.0	100	nn	00	CC	100	00	-	00	010	000	01				



FR | LHP | 5-10 | 193 | Nashville, Tenn. | Montgomery Bell Acad.

#### **CAREER HIGHS**

	· · · · · · · · · · · · · · · · · · ·		
IP:	8.0 vs. Washington State, 4/6/24	HR:	2 vs. Arizona State, 5/11/24
H:	9 vs. #16 Oregon, 4/20/24	BB:	5 (2x), last: vs. Arizona State, 5/11/24
R:	8 vs. #16 Oregon, 4/20/24	SO:	11 vs. Creighton, 3/24/24
ER:	8 vs. #16 Oregon, 4/20/24	NP:	110 (2x), last: at #21 Arizona, 5/4/24

#### FULL BIO AT GOSTANFORD.COM

#### LIM NOTES

Start will be his 14th of the season and of his career  $\dots$  ranks sixth in the Pac-12 in strikeouts per nine innings (9.95) and strikeouts (80)

#### CAREER ACCOLADES

Two-time Pac-12 Pitcher of the Week (March 4, 2024, March 25, 2024)

#### AS A FRESHMAN (2024)

First career start came vs. Cal State Fullerton (Feb. 16) ... struck out six over 4 1/3 innings vs. Penn State (Feb. 24) ... named Pac-12 Pitcher of the Week after tossing six shutout innings while allowing three hits with 10 strikeouts to earn his first career victory at Rice (March 2) ... struck out six over 4 1/3 innings in a no-decision at Washington ... tossed a career-best seven innings, allowing one run on three hits with six strikeouts, to earn the victory vs. USC (March 16) ... struck out a career-best 11 batters over 6 1/3 scoreless innings vs. Creighton (March 24) to earn his second career Pac-12 Pitcher of the Week honor ... allowed three runs over six innings with five strikeouts in a no-decision at Utah (March 30) ... carried a no-hitter, facing just one over the minimum, through 7 1/3 innings vs. Washington State (April 6), ultimately tossing a career-high eight innings and allowing one turn on two hits and a walk while striking out eight ... struck out nine over seven innings vs. No. 16 Oregon (April 20) ... earned the victory over California after tossing seven innings and allowing three runs with three strikeouts (April 27)

#### PRIOR TO STANFORD

2023 graduate of Montgomery Bell Academy in Nashville, Tenn. ... Tennessee State Pitcher of the Year (2023) ... two-time All-State (2022-23) ... three-time All-Region (2021-23) ... ranked No. 5 left-handed pitcher in Tennessee (No. 13 player overall) according to Perfect Game

#### PERSONAL

Son of Mikyung Kim and Paul Lim ... father played baseball at Yale

							20	24 G	AME	LOG										
ı	DATE	OPPONENT	GS	QS	DEC	IP	Н	R	ER	BB	SO	2B	3B	HR	HBP	SCORE	W-L	SV	ERA	NP
ı	Feb 16, 2024	Cal State Fullerton (G2)	*		L	1.2	4	3	3	1	2	4	0	0	0	6-15	0-1	0	16.20	46
ı	Feb 24, 2024	Penn State	*		L	4.1	3	4	4	2	6	0	0	1	3	2-13	0-2	0	10.50	86
ı	Mar 2, 2024	at Rice	*	\$	W	6.0	3	0	0	1	10	1	0	0	0	8-2	1-2	0	5.25	97
ı	Mar 9, 2024	at Washington	*		ND	4.1	6	2	2	1	6	3	0	1	1	4-2	1-2	0	4.96	78
ı	Mar 16, 2024	USC	*	\$	W	7.0	3	1	1	2	6	0	0	0	0	7-1	2-2	0	3.86	97
ı	Mar 24, 2024	Creighton	*	\$	ND	6.1	3	0	0	2	11	1	1	0	0	2-8	2-2	0	3.03	95
ı	Mar 30, 2024	at Utah	*	\$	ND	6.0	6	3	3	2	5	0	0	0	1	13-6	2-2	0	3.28	109
ı	Apr 6, 2024	Washington State	*	\$	W	8.0	2	1	1	1	8	1	0	0	0	3-1	3-2	0	2.89	102
ı	Apr 13, 2024	at #5 Oregon State	*		L	4.2	3	2	2	5	4	1	0	0	1	1-3	3-3	0	2.98	110
ı	Apr 20, 2024	#16 Oregon	*		L	7.0	9	8	8	2	9	1	1	1	2	5-17	3-4	0	3.90	107
ı	Apr 27, 2024	California	*	\$	W	7.0	7	3	3	2	3	3	0	1	0	15-6	4-4	0	3.90	99
ı	May 4, 2024	at #21 Arizona	*		L	5.0	7	3	3	4	5	2	1	0	0	0-5	4-5	0	4.01	110
ı	May 11, 2024	Arizona State	*		L	5.0	8	5	5	5	5	1	0	2	0	1-10	4-6	0	4.35	101
ı	Totals	13 Annearances	13	6		72.1	64	35	35	30	80	18	3	6	8	67-89	4-6	Π	4.35	1237

LI	INI.S	202	:4 KL	<b>JN 2</b> (	UPPL	JKI (	SIAI	K12 (	JINLY	)	
RUNS SCORED	0	1	2	3	4	5	6	7	8	9	10+
GAMES	1	2	2	1	1	1	1	1	1	0	2
LIM W-L	0-1	0-2	0-1	1-0	0-0	0-1	0-1	1-0	1-0	0-0	1-0
TEAM W-L	0-1	0-2	0-2	1-0	1-0	0-1	0-1	1-0	1-0	0-0	2-0

LINGIC COOR DUM CURRENT (CTARTE CMIV)

											0	AREER	STATS												
YEAR	ERA	W	L	APP	GS	CG	SHO	CBO	SV	IP	Н	R	ER	BB	SO	2B	3B	HR	BF	B/AVG	WP	HBP	BK	SFA	SHA
2024	4.35	4	6	13	13	0	0	0	0	72.1	64	35	35	30	80	18	3	6	309	.239	4	8	1	2	1
TOTAL	4.35	4	6	13	13	0	0	0	0	72.1	64	35	35	30	80	18	3	6	309	.239	4	8	1	2	1



# **25 NICK DUGAN**

SO | RHP | 6-2 | 202 | Eureka, Calif. | St. Bernard's Academy

#### **CAREER HIGHS**

IP:	6.0 vs. #25 Oregon, 5/25/23	HR:	3 (2x), last: #16 Oregon, 4/21/24
H:	8 (3x), last: California, 4/28/24	BB:	4 (2x), last: #16 Oregon, 4/21/24
R:	7 (4x), last: at #5 Oregon State, 4/14/24	SO:	7 (2x), last: at Rice, 3/3/24
ER:	7 (3x), last: at #5 Oregon State, 4/14/24	NP:	99 (2x), last: at Rice, 3/3/24

#### FULL BIO AT GOSTANFORD.COM

#### **DUGAN NOTES**

Start will be his 10th of the season and 17th of his career ... Stanford is 10-6 and has averaged 10.25 runs per game in his 16 career starts (164 runs) ... has made six appearances out of the bullpen this season, recording two saves while allowing 15 runs (14 earned) on 24 hits and eight walks with 20 strikeouts over 20 innings.

#### CAREER ACCOLADES

Stanford Regional All-Regional Team (2023)

#### AS A SOPHOMORE (2024)

Earned the victory in his first start of the year vs. Cal State Fullerton, tossing 5 1/3 innings and allowing a run on five hits with five strikeouts (Feb. 18) ... struck out five over five innings in a victory over Penn State (Feb. 25) ... earned the victory after striking out seven in 5 2/3 innings at Rice (March 3) ... converted second career save after tossing the final two scoreless innings with five strikeouts in a 6-3 victory over Creighton (March 25) ... three scoreless innings of relief iwth three strikeouts at Texas Teach (April 2) ... converted the save in a 3-1 victory over Washington State after tossing a scoreless ninth inning and striking out two batters (April 6)

#### AS A FRESHMAN (2023) • PAC-12 CHAMPIONS

Stanford Regional All-Regional Team ... made 24 appearances, including seven starts, compiling a 1-0 record and a 7:30 ERA over 61 2/3 innings ... struck out 63 hitters to average 9.19 strikeouts per game... made 10 appearances in Pear-12 play, including one start, striking out 23 batters in 19 innings of work ... appeared in four games, making one start, while accumulating a 1-0 record and a 3.75 ERA over 12 innings pitched during the postseason ... stranded 11 of his 19 inherited runners out of the bullpen ... made first career start in his collegiate debut at Cal State Fullerton (Feb. 19) ... two scoreless innings of relief with three strikeouts vs. Rice (Feb. 25) ... struck out seven while allowing one run over four innings out of the bullpen vs. Washington (April 22) ... limited California to one run on two hits while striking out four over four relief innings (April 25) ... tossed six innings while allowing two runs with four strikeouts vs. Oregon (May 25) ... pitched in both elimination games against Cal State Fullerton and No. 25 Texas A&M during Stanford Regional, tossing 3 2/3 innings in each (June 4) ... earned first career win against the Titans and a save against the Aggies while striking out six against Texas A&M (June 4)

#### PRIOR TO STANFORD

2022 graduate of St. Bernard's High School in Eureka, Calif. ... Guided St. Bernard's to CIF a Division 5 state championship (2022) ... Rated seventh-best right-handed high school pitcher in California according to Perfect Game (No. 17 overall player in California) ... St. Bernard's Team MVP (2022)

#### DEDSUNAI

Son of Susan and Eric Dugan ... Has one brother, Joey

	2023 GAME LOG																		
DATE	OPPONENT	GS	QS	DEC	IP	Н	R	ER	BB	SO	2B	3B	HR	HBP	SCORE	W-L	SV	ERA	NP
Feb 19, 2023	at Cal State Fullerton	*		ND	0.2	4	5	5	1	1	0	0	1	0	21-13	0-0	0	67.50	36
Feb 21, 2023	California			ND	1.2	1	2	0	2	2	0	0	0	0	4-8	0-0	0	19.29	35
Feb 25, 2023	Rice			ND	2.0	2	0	0	1	3	0	0	0	0	7-4	0-0	0	10.38	38
Mar 1, 2023	at Pacific	*		ND	2.0	3	1	1	2	1	0	0	0	0	15-5	0-0	0	8.53	35
Mar 5, 2023	Cal State Bakersfield	*		ND	4.0	7	4	4	2	6	1	1	0	0	24-9	0-0	0	8.71	79
Mar 11, 2023	at USC			ND	2.2	1	3	3	3	2	0	0	0	0	7-10	0-0	0	9.00	49
Mar 18, 2023	Oregon State			ND	2.0	2	2	2	1	2	2	0	0	1	8-5	0-0	0	9.00	39
Mar 27, 2023	Utah			ND	0.1	3	1	1	0	0	0	0	0	0	16-8	0-0	0	9.39	11
Mar 30, 2023	at Oklahoma	*		ND	3.2	6	7	4	2	1	2	0	2	2	23-11	0-0	0	9.47	86
Apr 7, 2023	at California			ND	0.1	0	0	0	0	0	0	0	0	0	18-8	0-0	0	9.31	2
Apr 10, 2023	#21 Texas Tech	*		ND	3.0	6	4	4	1	6	1	0	0	1	6-4	0-0	0	9.67	76
Apr 15, 2023	at #25 Oregon			ND	1.2	3	2	2	0	2	1	0	0	0	1-8	0-0	0	9.75	29
Apr 22, 2023	Washington			ND	4.0	2	1	1	2	7	0	0	0	0	0-9	0-0	0	8.68	65
Apr 25, 2023	California			ND	4.0	2	1	1	1	4	0	0	1	0	6-5	0-0	0	7.88	55
Apr 29, 2023	UCLA			ND	2.1	1	1	1	2	2	0	0	0	0	6-9	0-0	0	7.60	45
May 6, 2023	at #20 Arizona State			ND	1.2	5	5	5	2	3	0	0	2	0	12-11	0-0	0	8.50	45
May 9, 2023	at Santa Clara			ND	3.2	2	2	2	1	3	0	0	1	0	20-17	0-0	0	8.17	56
May 14, 2023	Arizona	*		ND	2.0	6	7	7	1	3	1	0	1	1	20-21	0-0	0	9.29	59
May 20, 2023	at Washington State			ND	2.0	2	0	0	1	2	0	0	0	0	15-5	0-0	0	8.86	27
May 25, 2023	vs. Oregon			ND	6.0	7	2	2	0	4	0	0	0	0	6-8	0-0	0	8.15	85
Jun 4, 2023	Cal State Fullerton			W	3.2	3	1	1	1	0	1	0	0	0	6-5	1-0	0	7.76	42
Jun 4, 2023	#25 Texas A&M			S	3.2	4	0	0	1	6	1	0	0	0	13-5	1-0	1	7.26	68
Jun 12, 2023	Texas	*		ND	3.2	5	3	3	1	2	1	0	0	0	7-6	1-0	1	7.27	72
June 17, 2023	vs. #1 Wake Forest			ND	1.0	2	1	1	1	1	0	0	0	0	2-3	1-0	1	7.30	23
Totals	24 Appearances	7	0		61.2	79	55	50	29	63	11	1	8	5	263-197	1-0	1	7.30	1157

						20	124 G	AME	LOG										
DATE	OPPONENT	GS	QS	DEC	IP	Н	R	ER	BB	SO	2B	3B	HR	HBP	SCORE	W-L	SV	ERA	NP
Feb 18, 2024	Cal State Fullerton	*		W	5.1	5	1	1	0	5	0	0	1	0	4-1	1-0	0	1.69	86
Feb 25, 2024	Penn State	*		W	5.0	5	4	4	3	5	0	1	1	2	9-5	2-0	0	4.35	99
Mar 3, 2024	at Rice	*		W	5.2	7	3	3	3	7	3	0	0	0	4-3	3-0	0	4.50	99
Mar 10, 2024	at Washington	*		L	2.1	5	7	7	2	3	3	0	0	1	2-9	3-1	0	7.36	55
Mar 17, 2024	USC	*		ND	3.2	4	3	3	2	1	0	0	0	1	8-11	3-1	0	7.36	63
Mar 25, 2024	Creighton			S	2.0	1	0	0	1	5	1	0	0	1	6-3	3-1	1	6.75	45
Mar 28, 2024	at Utah	*		L	5.0	6	3	2	1	2	0	1	0	1	2-3	3-2	1	6.21	90
Apr 2, 2024	at Texas Tech			ND	3.0	2	0	0	0	3	0	0	0	0	12-15	3-2	1	5.62	39
Apr 6, 2024	Washington State			S	1.0	0	0	0	1	2	0	0	0	0	3-1	3-2	2	5.45	25
Apr 7, 2024	Washington State			L	4.1	5	3	2	1	5	2	0	0	1	7-9	3-3	2	5.30	73
Apr 14, 2024	at #5 Oregon State			ND	5.0	8	7	7	4	4	0	0	3	0	11-10	3-3	2	6.17	97
Apr 21, 2024	#16 Oregon	*		ND	3.2	8	5	5	4	4	1	0	3	0	10-7	3-3	2	6.65	89
Apr 28, 2024	California			ND	4.2	8	5	5	1	1	2	1	0	1	4-7	3-3	2	6.93	86
May 5, 2024	at #21 Arizona	*		L	5.0	4	3	2	2	5	1	1	0	0	2-7	3-4	2	6.63	97
May 12, 2024	Arizona State	*		ND	4.0	7	5	5	1	3	2	0	1	2	7-16	3-4	2	6.94	88
Totals	15 Annearances	g	Π		592	75	Д9	46	26	55	15	Д	9	10	91-107	3-4	2	6 9A	1131

U	UUHIN	3 21	J <b>C</b> 4	KUN	JUP	FURI	(OI	HILL	OINT	.1 <i>)</i>	
<b>RUNS SCORE</b>	ED O	1	2	3	4	5	6	7	8	9	10÷
GAMES	0	0	3	0	2	0	0	1	1	1	1
DUGAN W-L	0-0	0-0	0-3	0-0	2-0	0-0	0-0	0-0	0-0	1-0	0-0
TEAM W-L	0-0	0-0	0-3	0-0	2-0	0-0	0-0	0-1	0-1	1-0	1-0

DUCAN'S 2024 DUN SUDDODT (STADTS ONLY)

							DU	GAN	VS. U	ICLA										
<u>D</u>	ate	OPPONENT	GS	QS	DEC	IP	Н	R	ER	BB	SO	2B	3B	HR	HBP	Score	W-L	SV	ERA	NP
A	or 29, 2023	UCLA			ND	2.1	1	1	1	2	2	0	0	0	0	6-9	0-0	0	3.86	45
To	otals	1 Appearance	0			2.1	1	1	1	2	2	0	0	0	0	6-9	0-0	0	3.86	45

											(	CAREER	STATS	}											
YEAR	ERA	W	L	APP	GS	CG	SHO	CBO	SV	IP	Н	R	ER	BB	SO	2B	3B	HR	BF	B/AVG	WP	HBP	BK	SFA	SHA
2023	7.30	1	0	24	7	0	0	0	1	61.2	79	55	50	29	63	11	1	8	295	.312	10	5	1	4	4
2024	6.94	3	4	15	9	0	0	0	2	59.2	75	49	46	26	55	15	4	9	284	.306	4	10	0	1	2
TOTAL	7.12	4	4	39	16	0	0	0	3	121.1	154	104	96	55	118	26	5	17	579	.309	14	15	1	5	6

	STAR	TING I	PITC	HER SI	JMN	IARY	
STARTER	LAST START (DEC-IP-H-R-ER-HR-BB-K)	GS	QS	TM W-L	R	R/G	SUPPORT HIGH SUPPORT LOW
Nick Dugan	5/12 vs. Arizona State (ND-4.0-7-5-5-1-1-3)	9	0	4-5	48	5.33	10, 4/21 vs. #16 Oregon 2 (3x), last: 5/5 at #21 Arizona
Nathan Fleischli	2/19 vs. UNLV (ND-1.0-3-4-4-0-1-0)	1	0	0-1	8	8.00	8, 2/19 vs. UNLV 8, 2/19 vs. UNLV
Aidan Keenan	4/1 at Texas Tech (ND-1.0-1-1-1-0-3-0)	2	0	0-2	9	4.50	9, 4/1 at Texas Tech 0, 3/5 at California
Christian Lim	5/11 vs. Arizona State (L-5.0-8-5-5-2-5-5)	13	6	6-7	67	5.15	15, 4/27 vs. California 0, 5/4 at #21 Arizona
Trevor Moore	2/26 vs. San Jose State (ND-4.2-4-3-0-0-1-4)	1	0	1-0	9	9.00	9, 2/26 vs. San Jose State 9, 2/26 vs. San Jose State
Toran O'Harran	4/14 at #5 Oregon State (ND-2.0-3-2-2-0-0-5)	1	0	1-0	11	11.00	11, 4/14 at #5 Oregon State 11, 4/14 at #5 Oregon State
Matt Scott	5/10 vs. Arizona State (L-4.1-6-5-2-2-5)	13	6	5-8	63	4.85	19, 4/19 vs. #16 Oregon 0 (2x), last: 4/12 at #5 Oregon State
Ryan Speshyock	4/28 vs. California (L-1.1-2-1-1-0-1-3)	4	0	1-3	19	4.75	12, 4/16 vs. Sacramento State 1, 4/8 vs. Arizona
Joey Volchko	5/13 at California (ND-5.0-5-2-2-0-4-4)	5	1	2-3	35	7.00	12, 4/2 at Texas Tech 3, 5/13 at California
TOTALS	12-22 RECORD	49	13	20-29	269	5.49	

BULLPEN S	UMMARY (RELIEF APPEARANCES	ONLY)
STARTER	LAST APP (DEC-IP-H-R-ER-HR-BB-K)	RI/RS
Jaden Bruno	5/11 vs. Arizona State (ND-2.0-1-0-0-0-1)	1/0
Nick Dugan	4/28 vs. California (ND-4.2-8-5-5-0-1-1)	7/2
Nathan Fleischli	5/10 vs. Arizona State (ND-1.0-1-1-1-1-0)	8/8
Aidan Keenan	3/10 at Washington (ND-1.2-0-0-0-3-1)	2/1
Trevor Moore	5/12 vs. Arizona State (ND-1.0-2-3-3-1-0-1)	23/12
Gavin Nalu	2/23 vs. Penn State (ND-0.1-0-3-3-0-2-1)	0/0
Toran O'Harran	5/12 vs. Arizona State (L-3.0-6-5-5-3-2-4)	29/10
Ben Reimers	5/11 vs. Arizona State (ND-0.0-4-5-5-1-1-0)	25/18
Ryan Speshyock	5/13 at California (L-2.1-3-3-3-1-2-5)	11/4
Kassius Thomas	5/12 vs. Arizona State (ND-1.0-4-3-3-0-0-0)	15/5
Joey Volchko	5/5 at #21 Arizona (ND-0.2-2-4-4-0-1-0)	14/8
TOTALS	8-7 RECORD, 11 SAVE	135/68

		STARTIN														GAME	LOG						
# OF STARTERS U		QS ERA	W-L 12-22	IP nne n	H 001	R	EF		HR	BB	<u>SO</u>	BULLPEN TOTALS		ERA W-L-S	<u>IP</u> 204.1	H		R 107	ER 100	HR		BB	<u>SO</u>
<ol> <li>Dugan, Fleischl</li> <li>T. Moore, O'Hai</li> </ol>	, ,	m 13 5.64 Speshyock, Volchko	12-22	226.2	221	157	14:	2	26	105	263			7.40 8-7-11	204.1	234		187	168	34		150	201
												# RELIEVERS	DATE	OPPONENT		DEC	IP	Н	R	ER	HR	BB	SO
STARTER	DATE	OPPONENT	QS	DEC	IP .	Н	R	ER	HR	BB	<u>SO</u>	3	2/16	Cal State Fullerton	,	ND	3.2	1	0	0	0	0	7
Matt Scott	2/16	Cal State Fullerton (G1)		L	5.1	4	4	3	0	1	9	5	2/16	Cal State Fullerton	,	ND	7.1	11	12	12	2	5	11
Christiam Lim	2/16	Cal State Fullerton (G2)	-	L	1.2	4	3	3	0	1	2	4	2/18	Cal State Fullerton		S	3.2	2	0	0	0	4	3
Nick Dugan	2/18	Cal State Fullerton	-	W	5.1	5	1	1	1	0	5	4	2/19	UNLV		L	8.0	13	6	6	0	3	7
Nathan Fleischli	2/19	UNLV	-	ND	1.0	3	4	4	0	1	0	5	2/23	Penn State		ND	5.0	9	11	11	0	12	7
Matt Scott	2/23	Penn State		L	4.0	4	4	4	2	5	7	2	2/24	Penn State		ND	2.2	8	9	9	2	0	2
Christian Lim	2/24	Penn State	-	L	4.1	3	4	4	1	2	6	2	2/25	Penn State		ND	4.0	2	1	1	0	6	4
Nick Dugan	2/25	Penn State	-	W	5.0	5	4	4	1	3	5	3	2/26	San Jose State		W	4.1	4	1	1	1	0	4
Trevor Moore	2/26	San Jose State		ND	4.2	4	3	0	0	1	4	3	3/1	at Rice		S	3.0	1	1	1	0	7	3
Matt Scott	3/1	at Rice	*	W	6.0	1	1	1	1	2	12	2	3/2	at Rice		ND	3.0	1	2	2	1	2	3
Christian Lim	3/2	at Rice	*	W	6.0	3	0	0	0	1	10	2	3/3	at Rice		S	3.1	0	0	0	0	2	3
Nick Dugan	3/3	at Rice		W	5.2	7	3	3	0	3	7	3	3/5	at California		ND	6.0	3	2	0	0	2	7
Aidan Keenan	3/5	at California		L	2.0	1	3	3	0	3	4	2	3/8	at Washington		S	2.0	3	1	1	0	1	2
Matt Scott	3/8	at Washington	*	W	7.0	3	1	1	1	2	9	2	3/9	at Washington		W/S	4.2	1	0	0	0	0	6
Christian Lim	3/9	at Washington		ND	4.1	6	2	2	1	1	6	4	3/10	at Washington		ND	5.2	5	2	2	0	9	3
Nick Dugan	3/10	at Washington		L	2.1	5	7	7	0	2	3	1	3/15	USC		ND	2.1	1	2	2	0	3	2
Matt Scott	3/15	USC	*	L	6.2	7	3	3	0	1	6	1	3/16	USC		ND	2.0	1	0	0	0	1	0
Christian Lim	3/16	USC	*	W	7.0	3	1	1	0	2	6	5	3/17	USC		L	5.1	8	8	4	1	4	6
Nick Dugan	3/17	USC		ND	3.2	4	3	3	0	2	1	1	3/23	Creighton		ND	2.0	1	0	0	0	0	1
Matt Scott	3/23	Creighton	*	L	7.0	5	3	3	0	2	7	3	3/24	Creighton		L	2.2	8	8	8	0	3	2
Christian Lim	3/24	Creighton	*	ND	6.1	3	0	0	0	2	11	2	3/25	Creighton		W/S	5.0	3	1	1	0	1	9
Joey Volchko	3/25	Creighton	-	ND	4.0	2	2	2	0	3	7	2	3/28	at Utah		ND	3.0	0	0	0	0	1	2
Nick Dugan	3/28	at Utah		L	5.0	6	3	2	0	1	2	3	3/29	at Utah		ND	3.1	4	2	2	0	3	3
Matt Scott	3/29	at Utah	*	L	4.2	4	5	5	1	6	6	2	3/30	at Utah		W	5.0	6	3	3	1	1	4
Christian Lim	3/30	at Utah		ND	6.0	6	3	3	0	2	5	3	4/1	at Texas Tech		L	9.0	10	9	9	4	5	10
Aidan Keenan	4/1	at Texas Tech		ND	1.0	1	1	1	0	3	0	4	4/2	at Texas Tech		ND	5.2	6	6	6	1	4	5
Joey Volchko	4/2	at Texas Tech		L	2.1	7	9	9	2	5	1	2	4/5	Washington State		W	3.0	2	2	2	0	4	8
Matt Scott	4/5	Washington State	*	ND	6.0	1	1	0	0	2	9	1	4/6	Washington State		S	1.0	0	0	0	0	1	2
Christian Lim	4/6	Washington State	*	W	8.0	2	1	1	0	1	8	4	4/7	Washington State		L	8.0	11	7	6	1	5	9
Joey Volchko	4/7	Washington State		ND	3.0	5	2	2	0	1	5	2	4/8	Arizona		ND	5.0	4	8	6	1	5	1
Ryan Speshyock	4/8	Arizona		L	3.0	4	4	4	1	0	2	2	4/12	at #5 Oregon State		ND	2.0	2	3	3	0	4	3
Matt Scott	4/12	at #5 Oregon State	*	L	6.0	3	3	3	1	2	9	2	4/13	at #5 Oregon State		ND	3.1	2	1	1	1	7	3
Christian Lim	4/13	at #5 Oregon State		L	4.2	3	2	2	0	5	4	4	4/14	at #5 Oregon State		W/S	7.0	9	8	8	4	5	4
Toran O'Harran	4/14	at #5 Oregon State		ND	2.0	3	2	2	0	0	5	3	4/16	Sacramento State		W	4.2	6	5	3	0	1	4
Ryan Speshyock	4/16	Sacramento State	-	ND	4.1	4	3	2	1	2	3	2	4/19	#16 Oregon		ND	4.0	5	2	2	1	0	7
Matt Scott	4/19	#16 Oregon		W	5.0	7	5	5	2	2	7	2	4/20	#16 Oregon		ND	2.0	7	9	8	2	2	2
Christian Lim	4/20	#16 Oregon		L	7.0	9	8	8	1	2	9	2	4/21	#16 Oregon		W/S	5.1	4	2	2	1	3	1
Nick Dugan	4/21	#16 Oregon	-	ND	3.2	8	5	5	3	4	4	2	4/23	at Santa Clara		ND	4.2	5	1	1	0	5	4
Ryan Speshyock	4/23	at Santa Clara	-	L	3.1	0	3	1	0	4	3	2	4/26	California		S	3.2	4	1	1	0	3	7
Matt Scott	4/26	California		W	5.1	10	5	5	0	2	3	1	4/27	California		ND	2.0	3	3	3	2	0	1
Christian Lim	4/27	California	*	W	7.0	7	3	3	1	2	3	4	4/28	California		ND	7.2	13	6	6	1	4	6
Ryan Speshyock	4/28	California		L	1.1	2	1	1	0	1	3	3	4/30	Santa Clara		S	3.0	5	5	3	0	2	0
Joey Volchko	4/30	Santa Clara	*	W	6.0	1	1	0	0	0	11	4	5/3	at #21 Arizona		ND	3.2	5	4	4	0	5	3
Matt Scott	5/3	at #21 Arizona		L	4.1	9	8	7	0	0	7	1	5/4	at #21 Arizona		ND	3.0	2	2	1	0	3	2
Christian Lim	5/4	at #21 Arizona		L	5.0	7	3	3	0	4	5	2	5/5	at #21 Arizona		ND	3.0	4	4	0	0	1	1
Nick Dugan	5/5	at #21 Arizona		L	5.0	4	3	2	0	2	5	3	5/10	Arizona State		ND	4.2	7	8	8	1	5	3
Matt Scott	5/10	Arizona State		L	4.1	6	5	2	2	2	5	3	5/11	Arizona State		ND	4.0	6	5	5	1	2	3
Christian Lim	5/11	Arizona State		L	5.0	8	5	5	2	5	5	3	5/12	Arizona State		L	5.0	12	11	11	4	2	5
Nick Dugan	5/12	Arizona State		ND	4.0	7	5	5	1	1	3	2	5/13	at California		L	3.0	4	3	3	1	2	6
Joey Volchko	5/13	at California		ND	5.0	5	2	2	0	4	4												

11   63	I INIMI IO-IO MI OGLA	•																							—
_	DEN BRUNO												#20 NA	EARANCES Than fleischli											
2024	OPPONENT	GS	DEC	IP	H	R	ER	HR	BB	SO .	BF	NP	2020	OPPONENT	GS	DEC	IP	H	R	ER	HR	BB	SO	BF	NP
2/23 5/11	Penn State Arizona State		ND ND	1.0 2.0	1 1	0 0	0	0	2 0	2 1	6 7	23 24	2/15 2/18	Cal State Fullerton at Santa Clara		ND ND	3.0 1.0	4 0	2 0	2 0	0 0	0 0	1 0	13 3	34 6
5/13	at California		ND	0.2	1	0	0	0	0	1	3	12	2/22	vs. #6 Texas Tech		ND	1.0	2	0	0	0	0	1	4	12
													2/23	vs. Tennessee		ND	1.0	1	1	0	Ō	2	2	7	32
	CK DUGAN												2/28	Grand Canyon		ND	3.0	1	0	0	0	2	2	12	42
2023	OPPONENT	GS *	DEC	<b>IP</b>	H	R	ER	HR	BB	SO 1	BF	NP oc	3/1	Grand Canyon	*	ND	0.2	0	0	0	0	2	1	4	16
2/19 2/21	at Cal State Fullerton California		ND ND	0.2 1.2	4 1	5 2	5 0	1 0	1 2	1 2	7 9	36 35	3/6 3/8	Kansas State Kansas State	*	ND ND	1.2 2.2	1 0	1 0	0 0	0 0	0 0	0 1	6 9	19 27
2/25	Rice (G2)		ND	2.0	2	0	0	0	1	3	8	38	3/0	Nations state		ND	۲.۲	U	U	U	U	U	'	J	LI
3/1	at Pacific	*	ND	2.0	3	1	1	0	2	1	10	35	2021	OPPONENT	GS	DEC	IP	Н	R	ER	HR	BB	SO	BF	NP
3/5	Cal State Bakersfield	*	ND	4.0	7	4	4	0	2	6	19	79	2/27	Santa Clara		ND	1.1	1	1	1	0	1	1	6	20
3/11	at USC		ND	2.2	1	3	3	0	3 1	2	12 10	49	2/28	at Santa Clara		ND	1.0	0	0	0	0	0	0	3	11
3/18 3/27	Oregon State Utah		ND ND	2.0 0.1	2	2 1	2 1	0	0	2 0	1U 4	39 11	3/7 3/13	at San Francisco UC Irvine (G2)		ND ND	0.1 1.0	0	3 0	3 0	0 0	2 0	0 1	4 3	15 8
3/30	at Oklahoma	*	ND	3.2	6	7	4	2	2	1	22	86	0/10	00 11 11110 (02)		110	1.0	Ü	Ü	Ü	Ü	Ü		Ü	Ü
4/7	at California		ND	0.1	0	0	0	0	0	0	1	2	2022	OPPONENT	GS	DEC	IP	Н	R	ER	HR	BB	SO	BF	NP
4/10	#21 Texas Tech	*	ND	3.0	6	4	4	0	1	6	17	76	4/5	Saint Mary's		ND	1.2	1	0	0	0	1	2	7	20
4/15 4/22	at #25 Oregon Washington		ND ND	1.2 4.0	3 2	2 1	2 1	0	0 2	2 7	8 17	29 65	4/10 4/12	Arizona State San Francisco		ND ND	1.0 0.2	3 2	2 1	2 1	0 0	0	1 2	5 6	23 20
4/25	California		ND	4.0	2	1	1	1	1	4	15	55	4/12	vs. Grand Canvon		ND	1.0	0	0	0	N	1	0	4	20 14
4/29	UCLA		ND	2.1	1	1	1	0	2	2	9	45	5/1	at Washington		ND	1.2	1	1	1	Ö	1	1	7	33
5/6	at #20 Arizona State		ND	1.2	5	5	5	2	2	3	12	45	5/3	UC Davis		ND	0.2	3	3	3	0	2	0	7	36
5/9	at Santa Clara	*	ND	3.2	2	2	2 7	1	1	3	14 14	56	5/10	at San Francisco		ND	0.2	2 0	1	1 0	0 N	0	0 1	4 3	9
5/14 5/20	Arizona at Washington State		ND ND	2.0 2.0	6 2	7 0	0	0	1	2	14 8	59 27	6/4 6/11	#13 Texas State Connecticut		ND ND	1.0 2.0	υ 3	0 2	u 2	0	0 0	2	3 9	11 29
5/25	vs. Oregon		ND	6.0	7	2	2	0	0	4	25	85	6/18	vs. #23 Arkansas		ND	1.0	2	2	2	0	1	1	6	19
6/4	Cal State Fullerton		W	3.2	3	1	1	0	1	0	15	42													
6/4 6/12	#25 Texas A&M Texas	*	S ND	3.2 3.2	4 5	0 3	0 3	0	1	6 2	16 17	68 72	<b>2024</b> 2/16	OPPONENT Cal State Fullerton (G1)	GS 	<b>dec</b> ND	<b>IP</b> 1.0	<b>H</b> O	<b>R</b> 0	<b>ER</b> 0	<b>HR</b> O	<b>BB</b> 0	<b>SO</b> 1	<b>BF</b> 3	<b>NP</b> 10
6/17	vs. #1 Wake Forest		ND	3.2 1.0	2	ა 1	ა 1	0	1	1	6	23	2/10	UNLV	*	ND	1.0	3	4	4	0	1	0	8	30
					_	-		-	-	-	-		2/24	Penn State		ND	1.0	2	3	3	Ö	0	1	6	17
2024	OPPONENT	GS *	DEC	IP	H	R	ER	HR	BB	SO	BF	NP	4/2	at Texas Tech		ND	0.0	0	2	2	0	2	0	3	14
2/18 2/25	Cal State Fullerton Penn State	*	W W	5.1 5.0	5 5	1 4	1 4	1	0 3	5 5	21 23	86 99	4/20 5/10	#16 Oregon Arizona State		ND ND	1.2 1.0	3 1	4 1	3 1	1	1	1 N	11 5	41 19
3/3	at Rice	*	W	5.2	7	3	3	0	3	7	27	99	0/10	AI IZUIIG SCACE		NU	1.0	'	'	'	'	'	U	J	IJ
3/10	at Washington	*	L	2.1	5	7	7	0	2	3	15	55		M GAREWAL (PLAYED 20	23 SEAS		ORTHWE	STERN)							
3/17	USC	*	ND	3.2	4	3	3	0	2	1	18	63	2023	OPPONENT	GS	DEC	IP	H	R	ER	HR	BB	SO	BF	NP
3/25 3/28	Creighton at Utah	*	S	2.0 5.0	1 6	0 3	0 2	0	1	5 2	9 22	45 90	2/19 2/25	at Texas State at Presbyterian	-	ND ND	1.1 2.1	6 3	7 1	6 1	1 0	2	2 3	11 12	48
4/2	at Texas Tech		ND	3.0	2	0	0	0	Ö	3	11	39	3/5	at Louisiana Tech		L	1.0	2	5	5	0	3	0	10	
4/6	Washington State		S	1.0	0	0	0	0	1	2	5	25	3/10	at Saint Louis	*	ND	3.0	2	2	2	1	1	1	11	
4/7	Washington State		L	4.1	5	3	2	0	1	5	21	73	3/20	at Butler	*	L	3.2	5	3	1	0	2	3	20	
4/14 4/21	at #5 Oregon State #16 Oregon	*	ND ND	5.0 3.2	8 8	7 5	7 5	3	4 Д	4 4	26 21	97 89	3/25 4/2	at Houston at Purdue	*	ND ND	1.0 4.0	0 2	0 3	0 0	0 N	0 1	1 3	3 16	13 52
4/28	California		ND	4.2	8	5	5	0	1	1	24	86	4/8	Illinois		ND	4.1	3	3	1	0	2	5	18	55
5/5	at #21 Arizona	*	L	5.0	4	3	2	0	2	5	21	97	4/14	at Nebraska		L	0.2	4	5	4	1	0	0	8	25
5/12	Arizona State	*	ND	4.0	7	5	5	1	1	3	20	88	4/18 4/23	at NIU	*	ND	3.0 3.0	2 2	0 1	0 1	0 1	0 2	4 1	11	39 50
													4/23	Rutgers at Michigan State	*	ND L	5.0 5.0	7	6	6	2	1	4	13 22	อบ 81
													5/6	Indiana	*	ND	6.1	4	0	0	0	Ö	7	24	86
													5/13	at Michigan	*	ND	5.1	5	2	2	1	2	10	23	92
													5/19	lowa	*	ND	5.0	4	2	2	0	0	4	21	93
													2024	OPPONENT	GS	DEC	IP	Н	R	ER	HR	BB	SO	BF	NP
													#24 AIL	OAN KEENAN Opponent	GS	DEC	IP	Н	R	ER	HR	BB	SO	BF	NP
													2/16	Cal State Fullerton (G2)		ND	1.0	2	1	1	1	0	2	5	17
													2/18	Cal State Fullerton		S	1.0	0	0	0	0	1	0	4	13
													3/5 3/10	at California at Washington	*	L ND	2.0 1.2	1 0	3 0	3 0	0 0	3	4 1	10 8	44 34
													4/1	at Texas Tech	*	ND	1.0	1	1	1	0	3	0	8	40
													#40 00												
													#42 UH 2024	RISTIAN LIM Opponent	GS	DEC	IP	Н	R	ER	HR	ВВ	SO	BF	NP
													2/16	Cal State Fullerton (G2)	*	L	1.2	4	3	3	0	1	2	10	46
													2/24	Penn State	*	L	4.1	3	4	4	1	2	6	22	86
													3/2 3/9	at Rice at Washington	*	W ND	6.0 4 <u>.</u> 1	3 6	0 2	0 2	0 1	1 1	10 6	22 21	97 78
													3/16	USC	*	W	7.0	3	1	1	0	2	6	25	97
													3/24	Creighton	*	ND	6.1	3	0	0	0	2	11	23	95
													3/30 4/6	at Utah Washington State	*	ND W	6.0 g n	6	3 1	3 1	0 0	2 1	5 8	27 27	109 102
													4/6	Washington State at #5 Oregon State	*	VV L	8.0 4.2	2	2	2	U 0	1 5	8 4	27 22	102 110
													4/20	#16 Oregon	*	L	7.0	9	8	8	1	2	9	31	107
													4/27	California	*	W	7.0	7	3	3	1	2	3	29	99 110
													5/4 5/11	at #21 Arizona Arizona State	*	L L	5.0 5.0	7 8	3 5	3 5	0 2	4 5	5 5	25 25	110 101
													0711	. II ILONG GUULG		-	J.U	U	U	U	-	U	U	LU	101

#### 12 | 😘 | MAY 16-18 AT UCLA

#34 TR	EVOR MOORE												#12 TO	RAN O'HARRAN									
2023	OPPONENT	GS	DEC	IP	Н	R	ER	HR	BB	SO	BF	NP	2023	OPPONENT	GS	DEC	IP	Н	R	ER	HR	BB	SO
2/17	at Cal State Fullerton		ND	1.0	2	1	1	0	0	2	5	16	2/19	at Cal State Fullerton		ND	0.1	0	1	1	0	0	1
2/19	at Cal State Fullerton		ND	0;0	0	0	0	0	2	0	3	15	2/21	California	*	L	1.0	4	4	4	1	2	1
3/1	at Pacific		ND	0.2	2	2	2	0	1	1	5	21	3/7	Santa Clara		ND	2.0	0	0	0	0	3	5
3/7	Santa Clara	*	L	1.0	0	1	1	0	1	0	5	25	4/2	at Oklahoma		ND	0.1	0	0	0	0	0	1
4/11	#21 Texas Tech		ND	1.2	2	3	3	1	2	2	9	37	4/11	#21 Texas Tech		ND	0.2	1	2	2	0	1	1
4/29	UCLA		ND	0.1	1	0	0	0	1	1	3	16	4/15	at #25 Oregon		ND	1.0	0	0	0	0	0	1
5/9	at Santa Clara		ND	1.0	1	1	1	0	2	2	7	32	4/18	Sacramento State		ND	2.0	3	3	1	0	3	3
5/26	vs. Arizona		ND	1.0	1	1	0	0	1	0	6	28	4/22	Washington		ND	0.1	2	1	1	0	1	0
													4/25	California		W	1.0	1	0	0	0	0	0
2024	OPPONENT	GS	DEC	IP	Н	R	ER	HR	BB	SO	BF	NP	4/29	UCLA		ND	2.2	2	2	2	1	1	4
2/16	Cal State Fullerton (G2)		ND	2.0	5	4	4	1	1	3	12	56	5/9	at Santa Clara		ND	0.0	2	2	2	0	1	Ô
2/19	UNLV		ND	2.0	8	3	3	0	0	4	13	44	5/14	Arizona		ND	2.2	2	2	2	Ö	3	3
2/23	Penn State		ND	2.0	6	6	6	Ö	3	2	15	53	5/19	at Washington State		ND	0.1	0	Ō	0	0	0	1
2/26	San Jose State	*	ND	4.2	4	3	Ö	Ö	1	4	20	70	5/20	at Washington State		ND	1.0	2	1	1	1	Õ	2
3/2	at Rice		ND	2.0	Ö	0	0	0	1	2	7	25	5/24	vs. California		ND	0.2	2	4	4	1	2	1
3/5	at California		ND	2.0	0	0	0	0	1	2	7	23	5/25	vs. Oregon		ND	0.2	0	1	1	Ö	2	1
3/9	at Washington		W	3.2	0	0	0	0	Ö	4	11	49	6/3	#25 Texas A&M		ND	0.1	0	1	1	0	1	Ö
3/17	USC		ND	2.2	4	2	0	0	Ö	2	12	36	0,0	TEO TONGO FIGUR		140	0.1	Ü			Ü		Ü
3/23	Creighton		ND	2.0	1	Ō	0	0	Ö	1	8	26	2024	OPPONENT	GS	DEC	IP	Н	R	ER	HR	BB	SO
3/25	Creighton		W	3.0	2	1	1	0	Ö	4	12	39	2/16	Cal State Fullerton (G2)		ND	1.2	2	1	1	0	1	3
3/28	at Utah		ND	1.0	Ō	Ö	Ö	0	Ö	Ö	3	16	2/18	Cal State Fullerton		ND	0.2	Ō	Ö	Ö	0	Ö	2
3/30	at Utah		ND	1.2	6	3	3	1	Ö	2	11	34	2/25	Penn State		ND	2.0	1	0	0	0	3	3
4/2	at Texas Tech		ND	1.2	2	1	1	0	1	1	8	36	3/1	at Rice		S	1.2	Ö	0	0	0	2	2
4/5	Washington State		ND	2.0	2	2	2	0	3	5	11	47	3/3	at Rice		S	1.1	0	0	0	0	0	1
4/7	Washington State		ND	2.0	3	2	2	1	Ö	1	9	36	3/8	at Washington		S	1.1	1	0	0	0	1	1
4/13	at #5 Oregon State		ND	3.1	1	1	1	1	5	3	16	68	3/9	at Washington		S	1.0	1	0	n	0	Ö	2
4/16	Sacramento State		ND	1.0	1	Ö	Ö	Ö	0	1	4	12	3/17	USC		Ĺ	0.2	1	1	1	0	2	0
4/21	#16 Oregon		W	3.1	4	2	2	1	1	1	15	50	3/24	Creighton		Ĺ	1.0	3	5	5	0	2	0
4/26	California		ND	2.0	3	1	1	Ö	2	3	11	35	3/28	at Utah		ND	2.0	0	0	0	0	1	2
4/28	California		ND	1.2	3	Ö	Ö	0	Ō	2	8	29	3/30	at Utah		W	3.1	0	0	n	0	1	2
4/30	Santa Clara		S	1.0	0	0	0	0	0	0	3	11	4/2	at Texas Tech		ND	1.0	2	3	3	1	1	1
5/3	at #21 Arizona		ND	0.2	1	1	1	0	2	0	5	29	4/7	Washington State		ND	1.2	2	0	0	Ö	2	3
5/11	Arizona State		ND	2.0	1	Ö	Ó	0	1	2	8	35	4/12	at #5 Oregon State		ND	1.2	0	0	n	0	2	3
5/12	Arizona State		ND	1.0	2	3	3	1	0	1	6	21	4/14	at #5 Oregon State	*	ND	2.0	3	2	2	0	0	5
U/ IC	AI IZUIIO SLOLG		ND	1.0	۲	J	J		U	'	U	ĽΙ	4/19	#16 Oregon		ND	3.0	3	1	1	1	0	6
#50 CW	VIN NALU												4/21	#16 Oregon		S	2.0	0	Ö	0	0	2	0
<del>730 on</del> 2024	OPPONENT	GS	DEC	IP	Н	R	ER	HR	BB	SO	BF	NP	4/26	California		S	1.2	1	0	0	0	1	4
2 <b>024</b> 2/19	UNLV		ND	1.0	п 1	0	0	<b>пк</b> 0	<b>в</b> в 1	<b>30</b>	<b>БГ</b> 6	21	4/28	California		s ND	1.0	2	U 1	U 1	1	2	2
2/19	Penn State		ND ND	1.U 0.1	0	U 3	3	0	2	U 1	ο Δ	21 17	5/5	at #21 Arizona		ND ND	2.1	2	0	0	0	0	1
2123	LEUII OIGIR	-	MD	U.I	U	ð	J	U	۷	ı	4	1/	5/12			IND		6	υ 5	υ 5	υ 3	υ 2	4
													0/12	Arizona State		L	3.0	D	ט	อ	J	2	4

13   😘	MAY 16-18 AT UCL <i>i</i>	1																							
#37 TO	VIMY O'ROURKE												#40 BE	N REIMERS											
2021	OPPONENT	GS	DEC	IP	Н	R	ER	HR	BB	SO	BF	NP	2024	OPPONENT	GS	DEC	IP	Н	R	ER	HR	BB	SO	BF	NP
3/13	UC Irvine (G2)		ND	1.0	0	0	0	0	0	1	3	16	2/16	Cal State Fullerton (G2)		ND	2.1	2	3	3	0	1	3	12	40
3/14	UC Irvine		ND	0.1	1	2	2	0	1	0	3	13	2/19	UNLV		L	2.0	2	2	2	0	1	1	9	34
3/20	Utah		ND	1.1	1	0	0	0	1	1	6	21	2/23	Penn State		ND	1.0	1	0	0	0	1	1	5	17
3/27	Fresno State		ND	2.0	0	0	0	0	3	3	9	39	2/26	San Jose State		W	2.1	3	1	1	1	0	3	10	39
4/1	at Washington State		ND	1.0	0	0	0	0	0	2	3	10	3/2	at Rice		ND	1.0	1	2	2	1	1	1	5	21
4/2	at Washington State		ND	0.1	0	0	0	0	0	1	1	5	3/10	at Washington		ND	2.2	2	0	0	0	3	1	12	48
4/6	California		ND	1.2	0	0	0	0	2	3	7	29	3/17	USC		ND	1.1	3	3	3	1	2	2	9	34
4/10	#17 UCLA		ND	1.2	0	0	0	0	0	2	5	22	3/24	Creighton		ND	0.1	4	3	3	0	0	0	5	11
4/11	#17 UCLA		ND	1.1	2	1	1	0	1	1	6	25	4/1	at Texas Tech		ND	5.0	1	1	1	1	2	4	18	69
4/14	Pacific		ND	1.0	0	0	0	0	0	1	3	16	4/5	Washington State		W	1.0	0	0	0	0	1	3	5	34
4/16	at Arizona State		ND	0.1	0	0	0	0	0	0	1	3	4/8	Arizona		ND	3.1	4	4	4	1	2	1	18	67
4/17	at Arizona State		W	1.2	1	0	0	0	2	1	8	27	4/12	at #5 Oregon State		ND	0.1	2	3	3	0	2	0	5	22
4/28	at Pacific		ND	0.0	1	2	2	0	0	1	3	3	4/14	at #5 Oregon State		W	1.0	1	1	1	1	1	0	5	21
5/1	at USC		ND	0.2	Ö	0	0	Ō	Ō	Ô	1	9	4/19	#16 Oregon		ND	1.0	2	1	1	Ö	Ô	1	5	19
5/2	at USC		ND	0.1	1	0	Ö	Ö	1	0	3	14	4/20	#16 Oregon		ND	0.1	4	5	5	1	1	1	6	22
5/7	#9 Arizona		ND	3.0	Ö	0	Ö	0	1	4	10	39	4/23	at Santa Clara		ND	0.2	1	Ö	0	Ö	Ö	1	3	12
5/9	#9 Arizona		ND	0.1	2	2	2	0	0	Ö	3	11	4/27	California		ND	2.0	3	3	3	2	0	1	9	34
5/11	San Jose State		ND	1.2	2	0	0	0	2	1	9	39	4/30	Santa Clara		ND	0.1	3	3	3	0	0	Ö	4	9
5/15	at California		ND	0.1	1	0	0	0	0	Ö	2	7	5/3	at #21 Arizona		ND	2.1	2	1	1	0	1	1	9	28
5/17	California		ND	1.0	Ö	0	0	0	1	1	5	20	5/11	Arizona State		ND	0.0	4	5	5	1	1	Ö	5	22
5/23	at #13 Oregon		ND	1.0	0	2	2	0	3	1	7	32	3/11	AI IZUITA JUACE		ND	0.0	4	J	J		'	U	J	22
5/28	Oregon State		ND	1.0	0	0	0	0	0	1	3	9	#20 88	ATT SCOTT											
5/29	Oregon State		ND	0.1	3	2	1	0	0	Ö	5 5	21	2023	OPPONENT	GS	DEC	IP	Н	R	ER	HR	ВВ	SO	BF	NP
6/6	#17 UC Irvine		ND	0.1	1	0	0	0	0	0	3	16	2/18	at Cal State Fullerton		W	2.0	0	0	0	0	3	3	9	34
6/7	#17 UC Irvine		ND	0.2	0	1	1	0	2	0	2	10	2/24	Rice	-	S	2.0	0	0	0	0	0	3	6	24
0//	#17 06 1171116		ND	U.U	U	ı	- 1	U	۷	U	2	IU	2/25	Rice (G2)		s W	2.u 1.2	U 1	0	0	0	0	ა 5	6	24 25
0000	ODDONENT	oe.	DEO	ın			rn.	IID	nn	co	DE	ND		,										8	
2022	OPPONENT	GS	DEC	IP	H	R	ER	HR	BB	SO	BF	NP	3/4	Cal State Bakersfield	*	ND	2.0	0	0	0	0	0	2	-	33
2/18	Cal State Fullerton		ND	0.1	1	0	0	0	1	1	3	12	3/11	at USC	*	ND	3.0	3	4	3	1	1	5	14	72
2/20	Cal State Fullerton		ND	1.0	0	0	0	0	0	0	3	8	3/18	Oregon State	*	W	6.0	5	1	1	0	1	6	25	93
2/27	vs. #2 Arkansas		ND	2.0	0	0	0	0	0	4	5	18	3/26	Utah	*	W	8.0	3	0	0	0	3	6	28	102
2/28	at UTSA		L	1.0	1	1	0	0	0	2	6	22	4/1	at Oklahoma	*	ND	4.1	3	2	2	0	5	1	21	81
3/5	CSUN		ND	1.0	1	1	0	0	0	2	4	15	4/7	at California		W	5.2	3	2	2	2	3	7	25	99
3/6	CSUN		ND	1.0	0	0	0	0	0	0	3	12	4/15	at #25 Oregon	*	L	5.1	8	6	6	3	1	3	27	77
3/11	Oregon		L	0.2	1	1	1	1	2	2	5	28	4/22	Washington	*	L	2.1	2	3	3	0	4	2	14	53
3/12	Oregon		ND	0.1	0	1	1	0	1	0	2	7	4/25	California		ND	1.0	0	0	0	0	0	3	3	14
3/19	at #16 Arizona		L	0.2	2	1	0	0	0	0	5	23	4/29	UCLA	*	L	2.0	2	3	3	0	4	2	12	57
3/20	at #16 Arizona		ND	0.0	0	1	1	0	1	0	1	5	5/6	at #20 Arizona State	*	ND	1.2	3	4	4	1	1	1	9	40
3/26	Washington State		ND	1.0	1	0	0	0	0	2	4	14	5/9	at Santa Clara		ND	1.1	1	1	1	0	1	1	7	30
4/1	at #3 Oregon State		ND	1.0	2	0	0	0	2	2	6	28	5/13	Arizona		ND	1.0	1	0	0	0	0	1	4	12
4/2	at #3 Oregon State		ND	3.1	1	0	0	0	0	3	13	55	5/14	Arizona		ND	2.0	3	2	2	1	0	1	9	29
4/9	Arizona State		W	1.0	2	0	0	0	0	0	5	13	5/18	at Washington State		ND	4.0	6	1	1	0	1	2	17	50
4/10	Arizona State		ND	1.0	2	1	1	0	0	2	5	23	5/24	vs. California	*	ND	4.1	6	5	3	0	2	3	22	68
4/15	at #12 UCLA		L	2.0	2	1	0	0	0	3	8	34	6/4	Cal State Fullerton	*	ND	2.0	4	4	3	1	2	2	13	48
4/19	at Cal Poly		ND	2.0	2	2	2	0	1	3	11	39	6/5	#25 Texas A&M	*	ND	3.0	1	1	1	1	2	1	12	51
4/23	vs. Grand Canyon		L	1.0	2	2	2	2	0	1	5	12	6/10	Texas		L	1.0	1	2	0	0	2	1	7	24
4/24	at San Diego State		ND	2.0	2	1	1	0	0	2	9	35	6/12	Texas		ND	1.0	2	1	1	0	0	1	5	22
4/29	at Washington		ND	0.1	0	0	0	0	0	0	1	6	6/19	vs. #21 Tennessee		L	0.1	1	2	2	0	1	0	3	14
4/30	at Washington		ND	0.1	0	0	0	0	0	0	1	5													
5/1	at Washington		ND	0.0	1	0	0	0	0	0	2	6	2024	OPPONENT	GS	DEC	IP	Н	R	ER	HR	BB	SO	BF	NP
5/10	at San Francisco		ND	0.1	0	3	3	0	3	0	4	20	2/16	Cal State Fullerton (G1)	*	L	5.1	4	4	3	0	1	9	22	84
5/17	at Santa Clara	*	W	2.0	1	0	0	0	0	0	6	20	2/23	Penn State	*	L	4.0	4	4	4	2	5	7	20	95
5/20	USC		ND	1.0	2	1	1	0	0	1	5	15	3/1	at Rice	*	W	6.0	1	1	1	1	2	12	21	94
5/26	vs. Arizona		ND	0.2	1	0	Ō	Ö	2	1	5	22	3/8	at Washington	*	W	7.0	3	1	1	0	2	9	25	99
5/29	vs. #4 Oregon State	*	ND	3.0	1	1	1	Ö	1	4	11	42	3/15	USC	*	ï	6.2	7	3	3	Ö	1	6	28	115
6/3	Binghamton		W	1.0	4	2	2	Ö	Ö	Ö	9	29	3/23	Creighton	*	ì	7.0	5	3	3	0	2	7	26	95
6/11	Connecticut		ND	1.0	0	0	0	0	2	0	6	24	3/29	at Utah	*	i	4.2	4	5	5	1	6	6	25	99
6/18	vs. #23 Arkansas		ND	0.1	2	0	0	0	0	0	3	10	4/5	Washington State	*	ND	6.0	1	1	0	0	2	9	23	112
U/ 10	עט. דיבט או למווסמס	-	ND	U.I	۷	U	U	U	U	U	J	IU	4/12	at #5 Oregon State	*	L	6.0	3	3	3	1	2	9	23 23	109
2024	OPPONENT	GS	DEC	IP	Н	R	ER	HR	ВВ	SO	BF	NP	4/12	-	*	W		3 7	ა 5	ა 5	2		9 7	23 25	109
2024	JPPUMEN I	وں	DEG	IP	п	ĸ	EK	пк	DĎ	อบ	DF	WP		#16 Oregon	*		5.0 51			5 5	2	2	3		
													4/26	California	*	W	5.1	10 n	5		-	2		28	104
													5/3	at #21 Arizona	*	L	4.1	9	8	7	0	0	7	23	88
													5/10	Arizona State	-1-	L	4.1	6	5	2	2	2	5	24	96

#### 14 | 5 | MAY 16-18 AT LICLA

#30 RY/	AN SPESHYOCK												#36 TY	UBER							
2024	OPPONENT	GS	DEC	IP	Н	R	ER	HR	BB	SO	BF	NP	2022	OPPONENT	GS	DEC	IP	Н	R	ER	Н
2/16	Cal State Fullerton (G2)		ND	0.1	0	3	3	0	2	0	4	18	2/18	Cal State Fullerton		ND	2.0	1	0	0	1
2/19	UNLV		ND	3.0	2	1	1	0	1	2	14	54	2/22	Santa Clara	*	W	4.0	2	0	0	
2/23	Penn State		ND	0.2	1	2	2	0	4	1	7	30	2/28	at UTSA	*	ND	3.0	5	4	2	- 1
2/26	San Jose State		ND	1.0	0	0	0	0	0	1	7	29	3/12	Oregon		ND	2.0	2	1	1	- 1
3/5	at California		ND	1.0	0	0	0	0	0	1	3	11	3/20	at #16 Arizona		ND	0.1	0	0	0	1
3/10	at Washington		ND	1.1	3	2	2	0	2	1	8	41	3/21	at #11 Arizona		L	0.1	1	3	3	1
3/29	at Utah		ND	2.0	1	0	0	0	0	3	7	24	4/2	at #3 Oregon State	*	ND	4.0	4	2	2	(
4/1	at Texas Tech		ND	2.0	3	5	5	2	2	2	10	58	4/9	Arizona State		ND	3.2	2	1	1	(
4/8	Arizona	*	L	3.0	4	4	4	1	0	2	14	54	4/15	at #12 UCLA		ND	4.2	4	2	2	(
4/16	Sacramento State	*	ND	4.1	4	3	2	1	2	3	19	76	4/23	at San Diego State	*	W	5.0	3	1	1	(
4/23	at Santa Clara	*	L	3.1	Ö	3	1	Ö	4	3	15	70	5/1	at Washington		ND	0.0	1	3	2	
4/28	California	*	Ĺ	1.1	2	1	1	0	1	3	7	33	5/3	UC Davis		ND	2.2	Ö	0	0	(
4/30	Santa Clara		ND	1.2	2	2	0	0	2	0	10	35	5/8	California	*	W	6.0	4	2	2	(
			ND		1	1	1	0		2					*	ND			4	4	
5/3	at #21 Arizona			0.2					2		5	29	5/15	at Utah			1.0	1			(
5/10	Arizona State		ND	2.2	2	1	1	0	1	2	11	47	5/21	USC	*	ND	1.0	3	3	3	1
5/13	at California		L	2.1	3	3	3	1	2	5	14	58	5/25	vs. Arizona State		ND	3.1	4	0	0	(
													6/5	#13 Texas State	*	W	5.0	3	3	3	2
	CK SVINTH												6/12	Connecticut	*	ND	0.2	2	1	1	0
2024	OPPONENT	GS	DEC	IP	Н	R	ER	HR	BB	SO	BF	NP									
													2023	OPPONENT	GS	DEC	IP	Н	R	ER	Н
#18 KAS	SSIUS THOMAS (PLAYED :	2023 9	SEASON A	T DUKE)									2/19	at Cal State Fullerton		ND	2.2	3	1	1	(
2023	OPPONENT	GS	DEC	IP	Н	R	ER	HR	BB	SO	BF	NP	2/25	Rice (G1)	*	ND	3.1	1	0	0	(
2/24	Baylor		ND	1.0	0	0	0	0	1	3	4	18	3/12	at USC		ND	2.0	2	0	0	(
3/4	Princeton		ND	1.0	0	0	0	0	0	2	4	13	3/17	Oregon State		ND	0.0	1	3	3	1
3/8	Northeastern		ND	1.0	1	0	0	0	1	2	4	21	3/27	Utah		W	1.0	2	1	1	0
3/15	vs. Presbyterian College		ND	0.1	0	0	0	0	3	1	4	22	3/30	at Oklahoma		ND	2.2	1	0	0	0
4/11	Davidson		ND	1.0	0	Ō	Ō	0	0	3	3	16	4/2	at Oklahoma		ND	2.0	Ó	Ō	Ō	0
4/25	at #9 Campbell	*	ND	1.0	3	2	2	Ö	3	Ö	8	35	4/11	#21 Texas Tech		ND	2.1	3	1	1	0
T/ LU	at iro dampodii		ND	1.0	U	-	_	U	U	U	U	00	4/18	Sacramento State		ND	0.2	3	6	6	2
2024	OPPONENT	GS	DEC	IP	Н	R	ER	HR	BB	SO	BF	NP	5/14	Arizona		ND	0.2	2	4	4	0
2/16	Cal State Fullerton (G1)		ND	1.2	1	0	0	0	0	4	6	29	5/20	at Washington State		ND	1.0	1	1	1	1
														•	*						0
2/18	Cal State Fullerton		ND	1.2	1	0	0	0	1	1	7	27	5/25	vs. Oregon	*	ND	2.0	3	2	2	
2/24	Penn State	-	ND	1.2	6	6	6	2	0	1	12	44	6/4	#25 Texas A&M	т	ND	0.2	5	4	4	2
2/26	San Jose State		ND	1.0	1	0	0	0	0	0	3	9							_		
3/1	at Rice		ND	1.0	0	0	0	0	3	0	5	24	2024	OPPONENT	GS	DEC	IP	Н	R	ER	H
3/3	at Rice		ND	2.0	0	0	0	0	2	2	9	41									
3/8	at Washington		ND	0.2	2	1	1	0	0	1	5	17		EY VOLCHKO							
3/16	USC		ND	2.0	1	0	0	0	1	0	9	31	2024	OPPONENT	GS	DEC	IP	Н	R	ER	Н
3/17	USC		ND	0.1	0	2	1	0	0	1	3	9	2/16	Cal State Fullerton (G1)		ND	1.0	0	0	0	(
3/24	Creighton		ND	1.1	1	0	0	0	1	2	6	29	2/18	Cal State Fullerton		ND	0.1	1	0	0	(
3/29	at Utah		ND	0.1	2	2	2	0	2	0	5	15	2/25	Penn State		ND	2.0	1	1	1	(
4/1	at Texas Tech		L	2.0	6	3	3	1	1	4	13	60	3/1	at Rice		ND	0.1	1	1	1	(
4/7	Washington State		ND	0.0	1	2	2	0	2	0	3	15	3/5	at California		ND	3.0	3	2	Ö	ĺ
4/8	Arizona		ND	1.2	0	4	2	0	3	Ö	9	37	3/10	at Washington		ND	0.0	Ö	Ō	Ö	(
4/14	at #5 Oregon State		ND	0.2	0	Ö	0	0	0	0	2	7	3/15	USC		ND	2.1	1	2	2	i
4/16	Sacramento State		W	2.2	1	2	0	0	1	1	11	39	3/17	USC		ND	0.1	Ö	0	0	(
						0	-		1	1					*						(
4/28	California		ND	0.1	0		0	0	1	1	2	9	3/25	Creighton		ND	4.0	2	2	2	
5/3	at #21 Arizona		ND	0.0	1	1	1	0	0	0	1	3	3/29	at Utah		ND	1.0	1	0	0	(
5/4	at #21 Arizona	-	ND	3.0	2	2	1	0	3	2	16	59	4/2	at Texas Tech	*	L	2.1	7	9	9	
5/10	Arizona State		ND	1.0	4	6	6	0	3	1	10	40	4/7	Washington State	*	ND	3.0	5	2	2	
5/12	Arizona State		ND	1.0	4	3	3	0	0	0	7	21	4/13	at #5 Oregon State		ND	0.0	1	0	0	
													4/14	at #5 Oregon State		S	0.1	0	0	0	
													4/16	Sacramento State		ND	1.0	4	3	3	
													4/23	at Santa Clara		ND	4.0	4	1	1	
													4/30	Santa Clara	*	W	6.0	1	1	0	
													5/5	at #21 Arizona		ND	0.2	2	4	4	
													5/13	at California	*	ND	5.0	5	'n	o O	

5/13

at California

NP

81

13

NP 

7

14

BB

BB

BB

BB

0

5.0 

ND

4 2

SO BF

41

SO BF NP

> SO BF NP

SO

BF

6



# 2024 Stanford Baseball AB-R-H-RBI Breakdown for Stanford (as of May 13, 2024) (All games)

<b>&gt;</b>																																														
#33	opiliigei,G	3 0 0 1	-		1-0-0-0	:	i	:		0-1-0-1		:	:	0-0-0-0			1-1-1-2	i	2-0-0-0	2-1-1-0	:::		0-0-0	2-0-0-0		:		7-0-0-0	0-0-0-1			:	3-1-0-0	0-0-0-1	i	:	2-1-1-0	2-0-0-0	:	:::			1-0-0-0	<b>P</b>	:	
#21	Saulli,C	2-0-0-0	3-0-0-0		2-0-0-1	:		1-1-0-6	į	:	:		:	:		1-0-0-0	1-1-1-1	1-0-0-0	1-0-0-0	i	:	1-0-0-0		1-0-1-1	3-2-2-4	3-0-2-1	2-0-0-0	0-1-0-0 1-0-0	4-0-1-0	4-0-0-0	5-1-1-1	4-1-2-2	5-1-1-2	4-2-3-1	4-2-2-1 A-0-1-0	-	2-0-0-0		:	:::	:	:			3-1-1-2	
#39	Saplen, J	0-0-0-0	3-0-0-0	5-0-1-1	2-0-0-1	2-0-1-0	2-1-0-1	:	į	:		3-0-3-0	:	2-0-1-0	0-1-0-7	2-0-0-0		0-0-0-0	1-0-0-0	1-0-0-0	1-0-1-0	4-1-2-2	6-2-2-1	4-0-0-0	1-1-0-0	:	:		0-0-0-			:		0-1-0-1		4-0-1-2	- :	2-0-0-0	:	2-0-0-0	:		1-0-0-0		İ	
#27	Reynolds, D				1-0-1-0	3-0-0-0	2-2-1-3	4-0-2-2	1-1-0-6	3-2-0-0	0-1-0-7	4-0-Z-0 2 1 1 0	0-1-0	3-0-1-0	4-1-1-0	3-0-1-0	2-0-0-1	2-0-0-0	3-0-1-0	4-1-1-0	4-0-0-0	2-0-0-0	2-0-0-0	2-1-1-0	2-2-0-0	4-1-1-3	0-0-0-0 4 0 0 0	0-0-1	:		Def	5-1-1-0	2-2-1-2	:	i	:	1-0-0-0		Def	:::	1-0-0-0	4-0-1-1	0.0.0.0	3-0-0-0	:	
9# 19 19 # 19	Nati,J	4-0-1-0	4-0-1-0	5-1-3-2	2-1-2-0	3-1-3-0	3-0-1-0	4-1-2-1	0-1-0-6	4-0-7-7 2 4 0 0	٠	0-1-0-8	0-1-1-	3-1-1-1	4-0-0-0	4-1-1-0	3-0-0-0	3-0-0-1	3-0-1-1	2-0-0	4-0-0-0	5-1-2-0	5-2-1-0	5-0-5-2	2-0-0-0	0-0-0-0	5-1-2-2 6 1 2 0	0-7-1-0	3-0-1-0	4-1-2-1	4-1-3-3	5-1-2-1		0-0-0-4	4-1-1-7	5-2-7-1	6-2-5-6	2-1-1-2	4-0-2-2	3-0-1-1	3-0-0-0	4-0-0-0	2.0-0-0	5-2-4-5	3-0-1-1	
#10 Moon M	Moore, M	2000	3-0-1-0	4-1-1-4	4-1-0-0	3-0-1-0	3-1-0-0	4-1-2-1	1-1-1-4	7 C	5-7-7-7	0-0-0-1	4 to 0 to	4-1-1-2	4-0-0-0	4-1-1-0	2-0-0-0	3-0-0-0	4-1-2-1	2-1-1-1	3-1-1-1	3-0-0-0	7-1-2-1	5-2-3-2	2-0-0-0	2-1-0-0	3-0-Z-0	-0-0	3-0-0-0	4-0-1-0	5-1-2-1		3-5-3-4	3-0-0-0	3-0-1-0	5-2-2-1	4-3-1-0	4-0-0-0	3-0-1-1	3-3-1-0	4-0-1-0	4-1-1-0	4-0-2-1	5-2-2-0	3-0-0-0	
#22 MooPoold	MacDonald,	0-1-0-7	2-1-1-2	3-1-1-0	4-0-1-1	3-0-1-0	4-0-2-0	3-3-1-0	0-1-7-1-0	4-2-2-3	0-1-1-4	2000	2-0-2	4-0-0-0	3-1-1-1	1-0-1-0	4-1-1-1	4-1-2-1	3-0-1-0	4-1-3-1	4-0-0-0	4-0-2-1	7-2-2-2	6-2-2-1	4-0-1-1	4-0-2-0	0-1-1-9	20-7-0	3-0-0-0	4-0-1-0	4-2-1-2		3-3-2-2	2-0-2-1	3-1-2-0	5-1-2-2	6-1-0-0	3-1-2-0	4-1-2-1	5-2-2-1	4-0-0-0	3-0-1-0	4-0-1-0	5-1-1-0	4-1-1-0	
# 6 111					1-1-0-0	0-0-0	2-2-1-0	1-0-0-1	2-1-2-0	3-1-0-0	0-0-0-0	2000	-0-0-0	0	3-0-1-0	) - :		i	i	i	:	2-1-1-1	4-0-2-1	4-0-2-0	2-1-1-0	2-0-0-0	3-0-1-0	4.0-0-4 4.0-0-1	3-0-0-0	4-0-0-0	3-0-1-0	5-1-1-1		0-0-0-1					:	:	2-0-0-0	:				
#16	Laison, b	1			0-1-0	3-1-1-2	i	:		0-0-0-1		0-0-0-1		1-0-0-1	5	3-0-2-0	3-1-1-0	3-0-1-0	3-0-1-0	2-0-1-0	4-0-0-0	:	:	:	3-0-1-0	0-0-0-0			1-0-0-0	3-0-1-0	5-0-1-3	4-1-2-1	5-1-1-3	0-0-0-0	2-1-1-0	5-1-2-2	3-1-2-1	4-1-1-2	3-0-0-0	5-0-4-2	3-0-0-0	4-1-2-1	3-0-0-0	4-0-1-0	4-0-0-0	
#13 -+13	חטווים	1110	1-0-1-0	4-0-1-0			1-0-0-0	0-0-0-0	0-0-7-4	7-1-1-7	4-0-0-0	2 1 2 0	0-0-1	3-1-0	3-0-0-0	5-1-2-1	5-0-1-0	4-0-1-0	3-1-1-0	:	2-0-0-0		2-0-5-1	0-0-0-0	1-0-1-0	1-1-1-0	1-0-0-0	0-0-0	3-0-2-0	2-0-0-0	5-2-1-0	4-2-2-1	5-2-2-2	0-1-1-4	0-1-0-5	4-1-3-0	6-1-2-2	5-0-1-0	4-2-1-1	5-1-2-1	4-0-1-0	4-0-2-0	3-0-0-0	4-1-1-0	3-0-0-0	
#5 #5	naskiis, i	0-1-0-4	3-0-2-0	5-0-1-1	4-0-1-1	4-0-0-0	4-0-1-0	5-0-2-0	-0-0-0	3-0-0-0 2-0-0-0	-0-0-0	3-0-0-0	0-0-0-0	4-0-4-0	2-0-0-0	4-2-2-0	5-0-2-1	4-0-0-0	4-0-1-0	1-0-0-0	3-0-1-0	3-0-1-1	5-2-4-5	5-2-1-0	5-4-4-3	3-0-1-0 0-1-0	0-1-0-4 1-1-1-1-1-1-1-1-1-1-1-1-1-1-1-1-1-1-1	20-0-0-0	3-0-0-0	4-0-1-0	4-2-2-1	4-3-3-1	3-3-1-0	ا - ا - ا - ا - ا - ا - ا - ا - ا - ا -	4-2-2-0	5-0-1-0	5-2-2-5	3-0-0-0	3-0-1-0	3-0-0-1	3-0-1-0	4-0-0-0	3-0-1-0	4-1-2-0	3-0-1-0	
#15	nampion,c		-		1-0-0-0	Def	:0	0-0-0-1	:	:	:	:	:	:				i	1-0-0-0	:	:	:	:	:	: 0	0-1-0-0	:	:	:			:	:	:	i	:			:	:::	:	: 0	10-0-0	1-0-1	i	
) #	Coppi	0-1-0-4	5-1-3-1	5-1-2-0	5-0-1-0	3-0-0-0	4-1-1-4	2-7-7-0	0-0-1-1	0-0-1-7	0-0-0-0	20-0-0	0-0-0-0	4-0-0-0	3-0-1-0	4-1-3-3	5-1-1-1	3-1-0-0	3-0-0-0	3-1-0-0	2-0-0-0	5-0-2-0	7-1-4-0	6-1-1-1	5-2-4-4	0-0-0-4	1-7-1-4	3000	4-0-0-0	4-0-2-0	3-1-0-0	5-1-2-1	6-1-2-4	3-1-1-1 0 4 0 7	3-0-1-0	4-1-1-0	6-2-3-0	5-1-3-0	4-3-2-0	5-1-2-1	4-0-1-0	5-0-2-0	3-1-1-0	5-0-2-0	4-0-0-0	
#4	carrippell, o	3 1 2 1	4-2-1-0	3-1-0-0	2-0-0-0		0-0-0	, Det	0-0-0-1	:	2	Def		1-0-0	2		1-1-1-0	i	Def	4-0-1-0	0-1-0	3-0-0-0	1-1-0-0	1-0-0-0	: 0	0-1-0-0	:	:	:	Def	1-1-0-0	:		0-0-0-I		:			:	:	:	:	2-0-1-0	1-0-0-0		
#44					1-0-0-0	:	i	:	i	:	:			1-0-0-1	5	0-1-0-0	Def	Def	Def	1-1-1-0	:	:	:	:	:	:	. 50	- C	<u>-</u>			:		0-1-0-1		:	1-1-1-0		4-0-1-0	2-0-0-0	:		1-0-0-0	0-0-0-0		
#2	Decella,	0-	4-0-0-0	3-3-1-0	3-0-0-0	3-0-0-0	4-2-2-1	4-2-2-1	2110	ا-ا-ر م	0-1-0-6	3-0-0-0	0-	4-0-1-0	3-0-1-1	3-0-1-1	4-2-2-1	3-0-3-0	4-0-0-0	4-0-2-3	3-0-2-1	5-2-2-0	6-2-3-0	4-1-2-0	5-0-0-0	3-0-1-0	2 1 1 0		2-0-1-0	0-0-0-0		5-1-3-4	1-0-1-0	3-0-1-0	3-1-0-0 2-0-1-1	4-0-2-1	4-1-2-0	4-0-0-0	2-1-0-0	5-1-1-0	3-0-1-0	4-0-0-0	3-0-1-0	4-0-1-1	4-1-1-0	
\$	elle H	5 4	2 2 2	b 19	b 23	b 24	Feb 25	D 20	101	1 02	505	1 O2	000	10	5. 15.	ır 16	ır 17	ır 23	ır 24	ır 25	ır 28	ır 29	ır 30	r 01	r 02	50	901	200	128	131	r 14	r 16	r 19	25	121	22.2	127	r 28	r 30	ıy 03	May 04	3 US	1y 10	12	iý 13	
5	L Ca	Leb Leb	E G	Fe	Fe	- E	<u>a</u> [	Le Le		M N	N N	e S	N	N N	<u> </u>	Ma	W	Ma	Ma	Ma	Ma	Ma	Wa	Ap	Ap.	A <sub>P</sub>	A Y	2 <	ΑĀ	AP (A	Ap	Ap	Ap	Ab	Αρ	ΑĀ	A S	Ap	Ap	Ma	EM:	e∑:	May	May	Maý	
1000	Opponent	Cal State Fullerton	Cal State Fullerton	UNLV	Penn State	Penn State	Penn State	San Jose State	9 S	2 Se	Silce Silce	California Washington	Washington	Washington	USC	nsc	nsc	Creighton	Creighton	Creighton	Utah	Utah	Utah	Texas Tech	Texas Tech	Washington State	Washington State	Arizona Arizona	Oregon State	Oregon State	Oregon State	Sacramento State	Oregon	Oregon	Oregon Santa Clara	California	California	California	Santa Clara	Arizona	Arizona	Arizona	Arizona State	Arizona State	California	

#### 2023 (6-4; t-7th College World Series)

NCAA Regional -- Stanford, Calif. (4-1) June 2 Stanford 13, San Jose State 2 June 3 Texas A&M 8, Stanford 5 June 4 Stanford 6. Cal State Fullerton 5 June 4 Stanford 13. Texas A&M 5 June 5 Stanford 7. Texas A&M 1

NCAA Super Regional -- Stanford, Calif. (2-1) June 10 Texas 7, Stanford 5 June 11 Stanford 8, Texas 3 June 12 Stanford 7, Texas 6

College World Series (0-2) June 17 Wake Forest 3. Stanford 2 June 19 Tennessee 6. Stanford 4

#### 2022 (6-4; t-7th College World Series)

NCAA Regional -- Stanford, Calif. (4-1) June 3 Stanford 20, Binghamton 7 June 4 Texas State 5. Stanford 2 June 5 Stanford 8, UC Santa Barbara 4 June 5 Stanford 8, Texas State 4 June 6 Stanford 4, Texas State 3

NCAA Super Regional -- Stanford, Calif. (2-1) June 11 Connecticut 13, Stanford 12 June 12 Stanford 8. Connecticut 2 June 13 Stanford 10, Connecticut 5

College World Series (0-2) June 18 Arkansas 17, Stanford 2 June 20 Auburn 6, Stanford 2

#### 2021 (6-3; t-5th College World Series)

NCAA Regional -- Stanford, Calif. (3-1) June 4 Stanford 9, North Dakota State 1 June 5 Stanford 12, UC Irvine 4 June 6 UC Irvine 8, Stanford 4 June 7 Stanford 11, UC Irvine 8

NCAA Super Regional -- Lubbock, Texas (2-0) June 11 Stanford 15, Texas Tech 3 June 12 Stanford 9. Texas Tech O

College World Series (1-2, t-5th) June 19 NC State 10, Stanford 4 June 21 Stanford 14 Arizona 5 June 23 Vanderbilt 6, Stanford 5

#### 2019 (4-3; NCAA Super Regional)

NCAA Regional -- Stanford, Calif. (4-1) May 31 Stanford 11, Sacramento State O June 1 Fresno State 7. Stanford 2 June 2 Stanford 12, Sacramento State 3 June 2 Stanford 8, Fresno State 6 June 3 Stanford 9, Fresno State 7

NCAA Super Regional -- Starkville, Miss. (0-2) June 8 Mississippi State 6, Stanford 2 June 9 Mississippi State 8, Stanford 1

#### 2018 (2-2: NCAA Regional)

NCAA Regional -- Stanford, Calif. (2-2) June 1 Stanford 4, Wright State 3 June 2 Cal State Fullerton 2, Stanford 1 June 3 Stanford 4, Baylor 2 June 3 Cal State Fullerton 5, Stanford 2

#### 2017 (2-2; NCAA Regional)

NCAA Regional - Stanford, Calif. (2-2) June 1 Stanford 10, Sacramento State 0 June 2 Cal State Fullerton 4. Stanford 1 June 3 Stanford 9 RVII 1 June 3 Cal State Fullerton 4, Stanford 2

#### 2014 (5-3; NCAA Super Regional)

NCAA Regional - Bloomington, Ind. (4-1) May 30 Stanford 8, Indiana State 1 May 31 Indiana 4, Stanford 2 June 1 Stanford 12, Youngstown State 4 June 1 Stanford 10, Indiana 7 June 2 Stanford 5, Indiana 4

NCAA Super Regional - Nashville, Tenn. (1-2) June 6 Vanderbilt 11, Stanford 6 June 7 Stanford 5, Vanderbilt 4 June 8 Vanderbilt 12, Stanford 5

#### STANFORD IN THE POSTSEASON (165-90 OVERALL)

#### 2012 (3-2; NCAA Super Regional) NCAA Regional - Stanford, Calif. (3-0) June 1 Stanford 9. Fresno State 1

June 2 Stanford 5, Pepperdine 4 June 3 Stanford 8, Pepperdine 7

NCAA Super Regional - Tallahasee, Fla. (0-2) June 8 Florida State 17, Stanford 1 June 10 Florida State 18. Stanford 7

#### 2011 (3-2; NCAA Super Regional)

NCAA Regional - Fullerton, Calif. (3-0) June 3 Stanford 10. Kansas State 3 June 4 Stanford 1, Cal State Fullerton 0 June 5 Stanford 14. Illinois 2

NCAA Super Regional - Chapel Hill. N.C. (0-2) June 10 North Carolina 5, Stanford 2 June 11 North Carolina 7. Stanford 5

#### 2010 (0-2; NCAA Regional)

NCAA Regional - Fullerton, Calif. (0-2) June 4 New Mexico 9, Stanford 5 June 5 at CS Fullerton 6, Stanford 5

# **2008 (8-3; t-3rd College World Series)** *NCAA Regional - Stanford, Calif. (4-1)*

May 30 UC Davis 4 Stanford 2 May 31 Stanford 5, Arkansas 1 June 1 Stanford 8, UC Davis 4 June 1 Stanford 13, Pepperdine 1 June 2 Stanford 9, Pepperdine 7

NCAA Super Regional - Fullerton, Calif. (2-0) June 6 Stanford 4, Cal State Fullerton 3 June 7 Stanford 8, Cal State Fullerton 5

College World Series (2-2, t-3rd) June 14 Stanford 16, Florida State 5 June 16 Georgia 4, Stanford 3 June 18 Stanford 8, Miami 3 June 21 Georgia 10, Stanford 8

#### 2006 (3-2; NCAA Super Regional)

NCAA Regional - Austin. Texas (3-0) June 2 Stanford 7. North Carolina State 2 June 3 Stanford 12 Texas 8 June 4 Stanford 17. North Carolina State 7

NCAA Super Regional - Corvallis, Ore. (0-2) June 10 Oregon State 4, Stanford 3 June 11 Oregon State 15, Stanford O

#### 2005 (2-2; NCAA Regional)

NCAA Regional - Waco, Texas (2-2) June 4 TCU 5, Stanford 1 June 5 Stanford 6 LITSA 2 June 5 Stanford 12, TCU 4 June 6 Baylor 4, Stanford 3 (12)

#### 2004 (2-2; NCAA Regional)

NCAA Regional - Stanford, Calif. (2-2) June 4 Stanford 10. UNLV 4 June 5 Long Beach State 7, Stanford 4 June 5 Stanford 7. St. John's 2 June 6 Long Beach State 8, Stanford 4

#### 2003 (10-3; 2nd College World Series)

NCAA Regional - Stanford, Calif. (3-0) May 30 Stanford 9, Illinois-Chicago 2 May 31 Stanford 13, UC Riverside 6 June 1 Stanford 19, Richmond 6

NCAA Super Regional - Stanford, Calif. (2-0) June 6 Stanford 5. Long Beach State 1 June 7 Stanford 4, Long Beach State 2

College World Series (5-3, 2nd) June 13 Stanford 8, South Carolina O June 15 Cal State Fullerton 6, Stanford 5 June 17 Stanford 13, South Carolina 6 June 18 Stanford 5, Cal State Fullerton 3 June 19 Stanford 7, Cal State Fullerton 5 (10) June 21 Rice 4, Stanford 3 (10)\* June 22 Stanford 8, Rice 3\* June 23 Rice 14, Stanford 2\* \*CWS Championship Series

#### 2002 (7-2; t-3rd College World Series)

NCAA Regional - Stanford, Calif. (3-0) May 31 Stanford 3, Cal State Fullerton 2 (13) June 1 Stanford 5, Long Beach State 4 June 2 Stanford 8, Long Beach State 4

NCAA Super Regional - Stanford, Calif. (2-0) June 7 Stanford 4, USC 2 June 8 Stanford 5, USC 3

College World Series (2-2, t-3rd) June 15 Stanford 4, Notre Dame 3 June 17 Texas 8, Stanford 7 June 18 Stanford 5, Notre Dame 3 June 20 Texas 6. Stanford 5

#### 2001 (9-3; 2nd College World Series)

NCAA Regional - Stanford, Calif. (4-1) May 25 Stanford 4. Marist 3 May 26 Texas 4, Stanford 3 (DH Gm 1) May 26 Stanford 6, Marist 0 (DH Gm 2) May 27 Stanford 10, Texas 9 (10 ) (DH Gm 1) May 27 Stanford 4, Texas 3 (DH Gm 2)

NCAA Super Regional - Stanford, Calif. (2-1) June 1 Stanford 11. South Carolina 1 June 2 South Carolina 4. Stanford 3 June 3 Stanford 3. South Carolina 2

College World Series (3-1, 2nd) June 8 Stanford 13, Tulane 11 June 10 Stanford 5, Cal State Fullerton 2 (10) June 13 Stanford 4, Cal State Fullerton 1 June 16 Miami 12, Stanford 1

#### 2000 (8-3; 2nd College World Series)

NCAA Regional - Stanford, Calif. (3-1) May 26 Stanford 5, Fresno State 1 May 27 Stanford 8, Alabama 6 May 28 Alabama 14, Stanford 9 May 28 Stanford 16, Alabama 6

NCAA Super Regional - Stanford, Calif. (2-1) June 2 Nebraska 7. Stanford 3 June 3 Stanford 7. Nebraska 1 June 4 Stanford 5, Nebraska 3

College World Series (3-1, 2nd) June 9 Stanford 6, Louisiana-Lafayette 4 June 11 Stanford 10, Clemson 4 June 15 Stanford 19, Louisiana-Lafayette 9 June 17 LSU 6, Stanford 5

#### 1999 (7-2; t-3rd College World Series)

NCAA Regional - Stanford, Calif. (3-0) May 28 Stanford 10. Lovola Marymount 2 May 29 Stanford 7 North Carolina 4 May 30 Stanford 7. Nevada 4

NCAA Super Regional - Stanford, Calif. (2-0) June 4 Stanford 1, USC 0 June 5 Stanford 5, USC 3

College World Series (2-2, t-3rd) June 12 Stanford 9, Cal State Fullerton 2 June 14 Stanford 10, Florida State 6 June 17 Florida State 8, Stanford 6 June 18 Florida State 14, Stanford 11 (13)

#### 1998 (1-2; NCAA Regional)

NCAA West Regional - Stanford, Calif. (1-2) May 21 Loyola Marymount 6, Stanford 2 May 22 Stanford 19. Minnesota 1 May 23 Long Beach State 5, Stanford 1

# **1997 (6-2; t-3rd College World Series)** *NCAA West Regional - Stanford, Calif. (4-0)*

May 22 Stanford 12, Northeastern 3 May 23 Stanford 3, Texas A&M 1 May 24 Stanford 9, Santa Clara 2 May 25 Stanford 5, Fresno State 2

College World Series (2-2, t-3rd) May 30 Stanford 8. Auburn 3 June 1131110 Stanford 5 June 3 Stanford 11. Auburn 4 June 4 LSU 13, Stanford 9

#### 1996 (2-2; NCAA Regional)

NCAA West Regional - Stanford, Calif. (2-2) May 23 Stanford 10, Cal State Northridge 5 May 24 Stanford 8, Mississippi State 6 May 25 Florida State 5, Stanford 4 May 25 CS Northridge 4, Stanford 3

#### 1995 (6-3; t-5th College World Series)

NCAA Midwest Regional - Wichita. Kan. (5-1) May 27 Stanford 10. Arkansas 3 May 28 Stanford 8, Lamar 1 May 28 Texas Tech 3, Stanford 1 May 29 Stanford 16, Lamar 9 May 29 Stanford 3, Texas Tech 2 May 30 Stanford 6. Texas Tech 5

College World Series (1-2, t-5th) June 3 Cal State Fullerton 6. Stanford 5 June 5 Stanford 8, Clemson 3 June 6 Tennessee 6, Stanford 2

#### 1994 (0-2; NCAA Regional)

NCAA Central Regional - Austin, Texas (0-2) May 27 Texas 8, Stanford 4 May 28 Oklahoma 10, Stanford 4

#### 1992 (2-2: NCAA Regional)

NCAA South II Regional - Tallahassee, Fla. (2-2) May 21 Stanford 2, Stetson 1 (12) May 22 Stanford 7, Georgia 3 May 23 W. Carolina 5, Stanford 0 May 23 Florida State 9, Stanford 4

#### 1991 (2-2; NCAA Regional)

NCAA West II Regional - Fresno, Calif. (2-2) May 23 Stanford 12, San Diego State 5 May 24 Fresno State 4, Stanford 2 May 25 Stanford 15 Miami 7 May 25 Fresno State 7, Stanford 5

#### 1990 (7-2; t-3rd College World Series)

NCAA West I Regional - Stanford, Calif. (4-0) May 24 Stanford 7, Campbell 0 May 25 Stanford 6. Middle Tennessee St. 1 May 26 Stanford 6, San Diego State 2 May 28 Stanford 6, San Diego State 2

College World Series (3-2, t-3rd) June 1 Stanford 5, Georgia Southern 4 June 3 Georgia 16, Stanford 2 June 5 Stanford 6, Mississippi State 1 June 6 Stanford 4. Georgia 2 June 8 Georgia 5, Stanford 1

#### 1988 (9-2: National Champions)

NCAA Northeast Regional - New Britain. Conn. (4-1) May 27 St. John's 5, Stanford 3 May 27 Stanford 7, Fordham 5 May 29 Stanford 8, Rutgers 1 May 30 Stanford 6, Kentucky 5 May 31 Stanford 16, Kentucky 2

College World Series (5-1, 1st) June 4 Stanford 10, Fresno State 3 June 6 Cal State Fullerton 5, Stanford 3 June 7 Stanford 2. Miami 1 June 9 Stanford 4, Cal State Fullerton 1 June 10 Stanford 9, Cal State Fullerton 5 June 11 Stanford 9, Arizona State 4

#### 1987 (9-1; National Champions)

NCAA West I Regional - Stanford, Calif. (4-0) May 22 Stanford 10. Minnesota 1 May 23 Stanford 12, UC Santa Barbara 5 May 24 Stanford 12, Washington State 11 May 25 Stanford 9, Oral Roberts 4

College World Series (5-1, 1st) June 1 Stanford 3, Georgia 2 completion of game started May 31 June 2 Stanford 6. Texas 1 June 4 Oklahoma State 6. Stanford 2 June 5 Stanford 6 LSU 5 (10) June 6 Stanford 9 Texas 3 June 7 Stanford 9, Oklahoma State 5

#### 1986 (3-2; NCAA Regional)

NCAA Midwest Regional - Stillwater, Okla. (3-2) May 22 Stanford 11, Appalachian State 1 May 23 Stanford 2, Arkansas 0 May 24 Oklahoma St. 16. Stanford 8 May 24 Stanford 10. Oregon State 7 May 25 Oklahoma St. 3, Stanford O

**1985 (4-3; t-5th College World Series)** *NCAA West I Regional - Stanford, Calif. (3-1)* May 24 Stanford 17, Oregon State 3 May 25 Stanford 9, Nebraska 8 May 26 Pepperdine 5, Stanford 1 May 27 Stanford 7, Pepperdine 1

College World Series (1-2. t-5th) June 1 Miami 17. Stanford 3 June 2 Stanford 9 Arizona 2 June 6 Arkansas 10. Stanford 4

#### 1984 (2-2; NCAA Regional)

NCAA West II Regional - Tempe, Ariz. (2-2) May 25 Hawaii 10, Stanford 7 May 26 Stanford 3, Washington State 1 May 27 Stanford 11, Hawaii 7 May 27 Arizona State 5, Stanford 4

#### 1983 (4-2; t-5th College World Series)

NCAA West I Regional - Stanford, Calif. (3-0) May 27 Stanford 14, Oregon State 0 May 28 Stanford 4, San Diego State 3 May 29 Stanford 11, UC Santa Barbara 5

College World Series (1-2. t-5th) June 3 Oklahoma State 3. Stanford 1 June 5 Stanford 3. James Madison 1 June 8 Michigan 11. Stanford 4

#### 1982 (4-2; t-5th College World Series)

NCAA West I Regional - Fresno, Calif. (3-0) May 27 Stanford 10, Hawaii 5 May 28 Stanford 17, Fresno State 10 May 29 Stanford 15, Pepperdine 8

College World Series (1-2. t-5th) June 5 Stanford 15. South Carolina 4 June 8 Texas 8 Stanford 6 (12) June 9 Maine 8 Stanford 5

#### 1981 (3-2; NCAA Regional)

NCAA Central Regional - Austin, Texas (3-2) May 22 Lamar 6, Stanford 5 May 23 Stanford 2, Brigham Young 1 May 24 Stanford 9, Lamar 1 May 26 Stanford 9, Texas 8 May 26 Texas 10, Stanford 2

#### 1967 (5-3; t-3rd College World Series) District-8 Tournament - Stanford, Calif. (0-1) June 2 Fresno State 7. Stanford 3

District-8 Tournament - Fresno. Calif. (2-0) June 3 Stanford 6. Fresno State 3 June 3 Stanford 6. Fresno State 4

College World Series (3-2, t-3rd) June 12 Stanford 12, Houston 1 June 13 Stanford 6, Auburn 3 June 14 Arizona State 5, Stanford 3 June 15 Stanford 5, Auburn 3 (7) June 17 Arizona State 4, Stanford 3 (14)


#### 1965 (2-3; District-8 Tournament)

District-8 Tournament - Stanford, Calif. (2-1) San Fernando Vallev State 2. Stanford 1 Stanford 12, San Fernando Valley State O Stanford 11, San Fernando Valley State 6

District-8 Tournament - Pullman, Wash. (0-2) Washington State 2, Stanford 1 Washington State 13, Stanford 3

# **1953 (1-2; t-5th College World Series)** College World Series (1-2, t-5th)

June 11 Michigan 4, Stanford O June 12 Stanford 7, Houston 6 June 13 Lafayette 4, Stanford 3





Season: Seventh at Stanford / 25th Overall Alma Mater: Stanford '87 Stanford Overall Record: 246421 (.670) Stanford Pac-12 Record: 116-57 (.671) Career Record: 771-588-2 (.567) Career Pac-12 Record: 334-315 (.515)

#### **COACHING CAREER**

2018-Present: Stanford Head Coach 2000-2017: California Head Coach 1997-1999: Pepperdine Assistant Coach 1991-1996: Stanford Assistant Coach

#### **HEAD COACHING HONORS**

2011 National Coach of the Year Four-time Pac-12 Coach of the Year 2001, 2018, 2022, 2023

Two-time ABCA Region Coach of the Year 2022 2023

10 NCAA Tournament Appearances 2001 2008 2010 2011 2015 2018 2019 2021 2022 2023

Four College World Series Appearances 2011, 2021, 2022, 2023

#### **HEAD COACHING YEAR-BY-YEAR**

School	Record	Postseason
California	25-28	
California	34-25	Regional
California	29-27	-
California	28-27	-
California	25-31	-
California	34-23	-
California	26-28	
California	29-26	
California	33-21-2	Regional
California	24-29	
California	29-25	Regional
California	38-23	College World Series
California	29-25	
California	23-31	
California	26-27	
California	36-21	Regional
California	32-21	-
California	25-29	-
Stanford	46-12	Super Regional
Stanford	45-14	Super Regional
Stanford	5-11	(COVID-19)
Stanford	39-17	College World Series
Stanford	47-18	College World Series
Stanford	44-20	College World Series
Stanford	20-29	<del>-</del>
Overall	771-588-2	
Stanford	246-121	
	California	California         25-28           California         34-25           California         29-27           California         28-27           California         25-31           California         26-28           California         29-26           California         29-25           California         29-25           California         29-25           California         29-25           California         29-25           California         26-27           California         36-21           California         32-21           California         25-29           Stanford         45-14           Stanford         5-11           Stanford         47-18           Stanford         44-20           Stanford         20-29           Overall         771-588-2

525-467-2

18 Years California

David Esquer '87 was named Stanford's Clarke and Elizabeth Nelson Director of Baseball on June 16, 2017, becoming the 21st head coach in program history.

Esquer succeeded Mark Marquess, who retired after 41 years at the helm of the program. Esquer played under Marquess on Stanford's 1987 national championship team, and served as an assistant on The Farm from 1991-96. Prior to taking over the reins at Stanford, Esquer spent the previous 18 seasons as the head coach at California, where he was the 2011 National Coach of the Year and led the Bears to five NCAA Regionals and the 2011 College World Series.

The 2024 season will be Esquer's seventh in charge of the program, having guided Stanford to the 2018, 2022 and 2023 Pac-12 Conference championships, the inaugural 2022 Pac-12 Conference Tournament championship, five NCAA Regional appearances, four NCAA Super Regional appearances, and three consecutive College World Series appearances in 2021, 2022 and 2023.

In six-plus seasons at the helm of Stanford, Esquer has amassed a 246-121 (.670) overall recordthe highest winning percentage of any coach in Stanford baseball history. Esquer owns a career record of 771-588-2 through 24 seasons as a collegiate head coach. Included in the overall ledger is a 334-315 record in Pac-12 play, including a 116-57 mark while at Stanford.

Esquer has been named Pac-12 Coach of the Year four times in his career, earning the honor in 2018, 2022 and 2023 with Stanford, and in 2001 at California. The 2022 and 2023 ABCA West Region Coach of the Year won his 100th game as Stanford's head coach on March 4, 2021 as the Cardinal walked off with a 7-6 victory over San Francisco in 10 innings. His 300th career Pac-12 win came against USC on May 21, 2022 to claim sole possession of 2022 Pac-12 title, while his 700th career win came in a 5-4 triumph vs. Arizona on May 28, 2022 at the Pac-12 Tournament. Esquer added his 100th Pac-12 win at Stanford on May 7, 2023 as the Cardinal defeated No. 20 Arizona State 9-4 to sweep a three-game road series. In total as a head coach, Esquer has guided his teams to 10 postseason appearances and four College World Series berths.

Stanford made its third consecutive appearance in the College World Series in 2023, including its 19th in program history, finishing the year with a 44-20 overall record and a 23-7 mark in the Pac-12 to win the conference regular season championship for the second consecutive season. The Cardinal entered the postseason ranked No. 6 in the nation according to D1Baseball and won a regional featuring No. 25 Texas A&M, Cal State Fullerton and San Jose State to advance and host a super regional. The Cardinal won three consecutive elimination games in the regional, including defeating No. 25 Texas A&M twice, before winning two more against Texas in the super regional to punch a ticket to Omaha. The Cardinal hit .316 as a team (first in Pac-12 and 10th nationally) and averaged 8.36 runs per game while also leading the conference in home runs (117) and finishing second in slugging percentage (.539). On the pitching side, Stanford hurlers paced the Pac-12 in strikeouts per game (10.47) while registering a program-record 671 strikeouts to lead the Pac-12 and rank sixth in the nation. For the second consecutive season, Stanford cleaned up in the Pac-12 yearly award voting, capturing four of the five major Pac-12 yearly awards in addition to the batting champion in Tommy Troy. Esquer was named Coach of the Year, Alberto Rios won Player of the Year, Quinn Mathews earned Pitcher of the Year and Malcolm Moore took home Freshman of the Year. In addition to the yearly award winners, 12 Cardinal players earned All-Pac-12 honors, with Ryan Bruno, Carter Graham, Mathews, Braden Montgomery, Rios and Troy earning a spot on the first team. Five different Cardinal players earned All-America honors, including Bruno, Rios, Montgomery, Mathews and Troy, while Owen Cobb, Carter Graham and Eddie Park were named College Sports Communicators Academic All-Americans. Capping the stellar season, Esquer saw nine of his players drafted - headlined by Troy going 12th overall in the first round to the Arizona Diamondhacks


Stanford went 47-18 overall and 21-9 in the Pac-12 to win both the Pac-12 regular season and inaugural Pac-12 Tournament championships en route to advancing to Omaha in 2022. The 47 wins were tied for eighth-most in program history. Stanford, which entered the College World Series ranked No. 1 in the nation according to Collegiate Baseball, finished the year ranked No. 5 in the D1Baseball poll. Stanford hosted a regional and won its bracket to advance to the super regionals where it defeated Connecticut - winning five elimination games during the regional and super regional rounds to advance to Omaha. Putting together one of the best runs of baseball in program history, Stanford posted a 17-game win streak from May 3 to June 3 - the longest unbeaten streak since beginning the 1998 season 16-0-1, and the longest win streak since winning a program-best 18 straight from April 16 - May 24, 1996. Just as it did in 2021, Stanford led all teams in postseason home runs, connecting for 23 of its program-record 118 long balls during the 10-game postseason run. The Cardinal ranked second in the Pac-12 in average (.309) and led the Conference in slugging (536) and home runs (118) while hitting 71 in the last 27 games overall. On the pitching side. Stanford also led the Pac-12 in shutouts (9) - fifth-most in program history - and ranked third in ERA (4.23). Including Esquer's Pac-12 Coach of the Year selection, the Cardinal cleaned up in the Pac-12 postseason awards process, placing eight on All-Pac-12 teams and securing four of the five major Pac-12 yearly awards - with Alex Williams winning Pitcher of the Year, Adam Crampton winning Defensive Player of the Year and Braden Montgomery taking home Freshman of the Year. Williams was named a semifinalist for the 2022 College Baseball Hall of Fame National Pitcher of the Year Award and earned unanimous All-America honors, while Carter Graham and Brock Jones also earned All-America selections. Montgomery was a semifinalist for the 2022 John Olerud Two-Way Player of the Year and earned Freshman All-America honors after connecting for a Stanford freshman record 18 home runs. Standouts on the field and in the classroom, Williams and Jones were named CoSIDA Academic All-Americans. Williams was also named the 2022 Pac-12 Scholar-Athlete of the Year and was selected as Stanford's 2021-22 Pac-12 Tom Hansen Conference Medal recipient. The Cardinal saw six players drafted in the 2022 MLB Draft - headlined by Jones being selected 65th overall in the second round by the Rays.

Stanford finished the historic 2021 season ranked No. 5 nationally according to Collegiate Baseball and in the NCBWA poll, No. 7 according to Baseball America and the USA Today Coaches poll, and No. 8 according to D1Baseball after going 39-17 and 17-10 in Pac-12 play to claim third place in the conference standings. Esquer's Cardinal dropped back-to-back games just once in 2021 and finished the year 12-1 in weekend series. Stanford won the Stanford Regional and swept a Super Regional at Texas Tech to earn the berth in Omaha. Brendan Beck was a unanimous All-American and was named 2021 Pac-12 Pitcher of the Year, while Brock Jones and Zach Grech also earned All-America honors. Eight Cardinal players claimed All-Conference recognition, while Grech also earned Pac-12 Scholar Athlete of the Year. The Cardinal's 85 home runs, including an NCAA-high 22 in the postseason, were the eighth-most in Stanford history, while the .979 fielding percentage was the third-best in program history. Three Cardinal were drafted following the 2021 season, headlined by Beck being selected 55th overall in the second round by the New York Yankees.

Stanford posted a 45-14 record in 2019 before registering a 5-11 mark in a 2020 season cut short by the COVID-19 global pandemic. The Cardinal's .763 win percentage in 2019 tied for the fifth-best in program history, while its 14 losses matched the third-fewest. Stanford finished 22-7 in Pac-12 play, claiming second place before earning its 11th Super Regional berth overall, and the first since 2014. Nine Cardinal were drafted following the 2019 season, and Maverick Handley was named Co-Defensive Player of the Year.

In 2018, his first season in charge of the program, Esquer guided Stanford to its first Pac-12 Conference title since 2004, matching a program record for fewest losses with 12 (minimum 50 games played) while picking up Pac-12 Coach of the Year honors. Stanford's 46 wins equaled the 10th-most in program history to that point, while the Cardinal's .793 winning percentage ranked second. Nine Cardinal were named All-Pac-12, and Stanford hosted an NCAA Regional for the 17th time

DAVID ESQUER Opponent		OPPONENTS Stanford
Arizona	0-4	12-11
Arizona State	0-3	14-5
Arkansas		1-1
Auburn		0-1
Ball State		1-0
Baylor		1-0
Binghamton		1-0
ВУЙ		1-0
Cal Polv		2-0
Cal State Fullerton	1-2	12-9
California	2-3	17-9
Connecticut		2-1
Creighton	1-2	1-2
CSU Bakersfield		3-0
CSUN		2-1
Fresno State		5-1
Gonzaga		2-0
Grand Canyon		4-2
Houston		4-2 0-1
Indiana	-	1-0
Kansas State		1-3
Louisiana		1-0
Michigan		4-1
Mississippi State		0-2
North Carolina State		0-1
North Dakota State		1-0
Oklahoma		2-2
Oregon	2-1	11-8
Oregon State	1-2	11-7
Pacific		3-1
Penn State	1-2	1-2
Pepperdine		1-0
Rice	3-0	10-0
Sacramento State	1-0	3-2
Saint Mary's		0-1
San Diego		1-0
San Diego State		2-0
San Francisco		9-0
San Jose State	1-0	4-0
Santa Clara	1-1	11-4
Tennessee		0-2
Texas		8-3
Texas A&M		2-1
Texas State		2-1
Texas Tech	0-2	3-4
UC Davis		3-1
UC Irvine		5-2
UC Santa Barbara		1-0
UCLA	0-0	8-7
UNLV	0-1	2-2
USC	1-2	12-6
Utah	1-2	15-3
UTSA		0-1
Vanderbilt		0-1
Wake Forest		0-1
Washington	2-1	9-6
Washington State	2-1	16-2
Wichita State		1-0
Wright State		1-0
ขขา เหูกเเ บเนโบ		I'U



Through 18 seasons at Cal, Esquer compiled a 525-467-2 (.529) overall record and mentored five MLB first-round selections. Conor Jackson was the first of the five first-round picks, selected by the Arizona Diamondbacks in 2003 before Brandon Morrow was selected fifth overall by the Seattle Mariners in 2006. David Cooper (Toronto Blue Jays, 2008) and Brett Jackson (Chicago Cubs, 2009) followed before right-hander Daulton Jefferies was drafted in 2016 by the Oakland A's.

During his time at the helm of the Cardinal program, Esquer has seen three more players selected in the first round of an MLB draft, running the total to eight in his career. Nico Hoerner was drafted 24th overall by the Chicago Cubs in 2018, while Kris Bubic was selected 40th overall by the Kansas City Royals in that same draft. Most recently, Tommy Troy was selected 12th overall by the Arizona Diamondbacks in the 2023 MLB draft.

Through 24 seasons as a collegiate head coach in the Pac-12, Esquer has seen 19 of his players garner All-America honors, 22 named All-Region, three claim Conference Player, Pitcher, and Freshman of the Year, and two more earn Conference Defensive Player of the Year.

A shortstop at Stanford from 1984-87, Esquer was a starter on the Cardinal's 1987 College World Series championship team. He earned all-tournament honors after hitting .350 with six RBIs in Omaha. He also earned All-Pac-10 Southern Division honors as a senior, batting .318 with 41 RBIs and 16 stolen bases. Esquer went on to play professional baseball for four seasons with the Baltimore Orioles, California Angels and Milwaukee Brewers.

Following his playing career, Esquer spent six seasons as an assistant under Coach Marquess. His time as an assistant with the Cardinal included five NCAA Regional appearances and a fifth-place finish at the 1995 College World Series. In three seasons as the top assistant at Pepperdine from 1997-99, Esquer was the program's chief recruiting coordinator as well as hitting instructor; infield coach and handler of the third base coaching duties.

Esquer was a three-sport star and class valedictorian at Palma High School in Salinas, Calif. He was tabbed the "Athlete of the Year" at Palma High School after being named team captain and MVP in baseball, football and basketball. Esquer earned a bachelor's degree in economics and a master's degree in sociology from Stanford in 1987. He and his wife, Lynn, have a daughter, Gabrielle, and son, Xavier.

#### 19 | 😘 | MAY 16-18 AT UCLA

Multiple Hit Games	2	3	4	5+	Total	Multiple RBI Games	2	3	4	5+	Total
22 MacDonald, Cort	18	1	-	-	19	6 Nati, Jimmy	7	2	-	2	11
1 Cobb, Owen	11	4	4	-	19	1 Cobb, Owen	1	3	3	-	7
6 Nati, Jimmy	13	3	1	1	18	16 Larson, Brandon	4	2	-	-	6
5 Haskins, Trevor	10	1	2	-	13	22 MacDonald, Cort	5	1	-	-	6
2 Becerra, Temo	10	3	-	-	13	10 Moore, Malcolm	2	1	3	-	6
10 Moore, Malcolm	9	2	-	-	11	21 Saum, Charlie	3	-	1	-	4
13 Hott, Ethan	8	2	-	-	10	27 Reynolds, Brady	2	2	-	-	4
16 Larson, Brandon	5	-	1	-	6	13 Hott, Ethan	3	-	-	-	3
21 Saum, Charlie	5	1	-	-	6	5 Haskins, Trevor	-	1	-	2	3
39 Sapien, Jake	2	1	-	-	3	2 Becerra, Temo	-	1	1	-	2
11 Lavin, Luke	3	-	-	-	3	39 Sapien, Jake	2	-	-	-	2
27 Reynolds, Brady	2	-	-	-	2	33 Springer, Gabe	1	-	-	-	1
4 Campbell, Saborn	1	-	-	-	1	TEAM	30	13	8	4	55
TEAM	97	18	8	1	124						

Hitting Streaks	Longest	Current	<b>Current Streak Notes</b>	Reached Base Streaks	Longest	Current
1 Cobb, Owen	13	-		22 MacDonald, Cort	16	5
22 MacDonald, Cort	10	5	.300 (6x20), 2 R, 2B	6 Nati, Jimmy	15	2
6 Nati, Jimmy	10	2		27 Reynolds, Brady	15	1
5 Haskins, Trevor	9	2		10 Moore, Malcolm	13	8
13 Hott, Ethan	7	-		5 Haskins, Trevor	13	2
10 Moore, Malcolm	7	-		1 Cobb, Owen	13	-
27 Reynolds, Brady	7	-		13 Hott, Ethan	10	-
21 Saum, Charlie	6	1		11 Lavin, Luke	8	-
2 Becerra, Temo	6	4	.286 (4x14), R, 3B, RBI	39 Sapien, Jake	8	2
16 Larson, Brandon	5	-		21 Saum, Charlie	7	1
11 Lavin, Luke	5	-		2 Becerra, Temo	6	4
44 Blair, Brett	5	-		16 Larson, Brandon	6	-
39 Sapien, Jake	3	-		44 Blair, Brett	5	1
4 Campbell, Saborn	2	-		4 Campbell, Saborn	4	-
33 Springer, Gabe	2	-		33 Springer, Gabe	3	-
15 Hampton, Champ	1	1		15 Hampton, Champ	1	1

STARTERS SUMMARY																					
	- 1					Po	sition						Batting Order								
Player	GS	р	c	1b	2b	3b	ss	lf	cf	rf	of	dh	1st	2nd	3rd	4th	5th	6th	7th	8th	9th
1 Cobb, Owen	49				49								28	3						1	17
10 Moore, Malcolm	48		45									3	3	4	25	16					
6 Nati, Jimmy	48			34		2		7		5				7	7	19	14	1			
2 Becerra, Temo	47					45	2							6			2	9	17		13
5 Haskins, Trevor	47						47						2			7	5	1	2	30	
22 MacDonald, Cort	46							27	13	6			13	11	17					1	4
13 Hott, Ethan	34								34				3	17					2	8	4
27 Reynolds, Brady	29									29				1		5	1	3	11	1	7
16 Larson, Brandon	25			15								10				1	8	15	1		
11 Lavin, Luke	21							10		4		7					15	4	1	1	
21 Saum, Charlie	19		4									15					1	9	8	1	
39 Sapien, Jake	17							5				12				1	3	7	3	3	
28 Scott, Matt	13	13																			
42 Lim, Christian	13	13																			
25 Dugan, Nick	9	9																			
4 Campbell, Saborn	7								2	5									1	3	3
19 Volchko, Joey	5	5																			
30 Speshyock, Ryan	4	4																			
24 Keenan, Aidan	2	2																			
33 Springer, Gabe	2					2													1		1
44 Blair, Brett	2											2							2		
34 Moore, Trevor	1	1																			
20 Fleischli, Nathan	1	1																			
12 O'Harran, Toran	1	1																			

34 Moore, Trevor 20 Fleischli, Nathan 12 O'Harran, Toran	1 1 . 1 1 . 1 1 .													 
Score by innings	1		3 4		6	7	8	9	EX	Total				
Stanford Opponents	19 29	32 29	37 29 50 32			13 32	32 54	21 35	7 3	269 344				
Record when	20.20		A 64	میر ۲ امم	dina		10 4			Current St	roal		L7	
Overall Conference	20-29 11-16			er 6 lea tra			18-4 0-25			est Win St			5	
Non-Conference	9-13						2-0			t Losing St			7	
Home games	13-16		Aft	er 7 lea	ding		17-2			Last 5 / La		N-5	/ 2-8	
Away games	7-13			tra			1-25			20000720	.01.10		, _ 0	
Neutral site	0-0						2-1			When ra	nked		0-0	
Day games	13-19 7-10			er 8 lea			16-2 1-24		V	Vhen unra	nked	- 1	20-29	
Night games vs Left starter	3-11			tra			3-1		-	vs. ra			3-6	
vs Right starter	17-18			•••••	ticu		5 1			vs. unra			17-23	
1-Run games	4-3		Hit 0	home	runs		6-14							
2-Run games	4-6			1 home			4-11		M	idweek ga	ames		3-7	
5+Run games	6-14		2+	home	runs		10-4		V	leekend s	eries		5-8	
Extra innings Shutouts	1-2 0-4	Opr	onent (	homo	runc		7-12		S	weeps / S	wept		1/2	
Silutouts	0-4	Opp		1 home			9-7							
Scoring 0-2 runs	0-16			2+			4-10				nday		2-4	
3-5 runs	6-5										sday		2-3	
6-9 runs	8-7		M	ade 0 ei			8-7			Wedne			0-0	
10+ runs	6-1			1 6			8-13				sday		0-1	
Opponent 0-2 runs	7-0			2+ eı	rrors		4-9				riday		5-8	
3-5 runs	5-9		Opp. m	ade 0 ei	rrors		6-14				rday		6-6	
6-9 runs	7-7			1 6			6-10			Su	nday		5-7	
10+ runs	1-13			2+ eı	rrors		8-5			Fohr	uon.		0.5	
											uary		3-5	
Scored in 1st inning	8-6	_		it oppo			17-8				arch		8-8	
Opp. scored in 1st Scores first	2-14 13-11	C	ut-hit b	y oppo Hits are			2-20 1-1				April May		9-9 0-7	
Opp. scores first	7-18		'	iits are	tieu		1-1				June		0-7	
Record when oppone	nt ccaraci													
Runs 0 1		3	4	5	6		7	8		9 1	0+			
W-L 0-0 3-		3-3	1-2	1-4	4-1		2-3	1-1			-13			
Record when leading	after:													
Inn. 1 2		4	5	6	7		8							
W-L 8-3 8-	8 11-8	15-5	19-4	18-4	17-2	2 1	16-2							
Record when trailing														
Inn. 1 2 W-L 1-13 5-1		4 3-20	5 0-22	6 0-25	7 1-25	5 1	8 1-24							
Record when tied aft	er:													
Inn. 1 2		4	5	6	7		8							
W-L 11-13 7-	7 5-3	2-4	1-3	2-0	2-1		3-1							

Current losing streak: 7 Longest winning streak: 5 Longest losing streak: 7

#### STANFORD IN THE NCAA RANKINGS

Stanford - 2023-24 Baseball Ranking Summary thru games 05/13/2024

Statistic	National C	onference	Malina	National Leader	,,_,,_ C	onference	Value
Statistic	Rank	Rank	value	National Leader	Value Le	eader	value
Base on Balls (295 ranked)	256	10	184	Troy	342 O	regon St.	336
Batting Average (295 ranked)	116	5	0.285	Austin Peay	0.359 Ar	izona St.	0.308
Double Plays (295 ranked)	96	7	35	Michigan	56 W	ashington St.	50
Double Plays Per Game (295 ranked)	104	7	0.71	Col. of Charleston	1.08 Ut W	ah ashington St.	1.00
Doubles (295 ranked)	85	6	98	Austin Peay	140 Ar	izona St.	130
Doubles Per Game (295 ranked)	74	5	2.00	Columbia	2.98 Ar	izona St.	2.45
Earned Run Average (295 ranked)	188	10	6.47	Lamar University	3.33 Ar	izona	4.14
Fielding Percentage (295 ranked)	130	8	0.971	DBU	0.985 W	ashington	0.979
Hit Batters (295 ranked)	141	4	66	Saint Peter's	124 O	regon St.	79
Hit by Pitch (295 ranked)	235	8	51	UC Irvine	146 Ut	ah	82
Hits (295 ranked)	113	8	482	Austin Peay	671 Ar	izona St.	585
Hits Allowed Per Nine Innings (295 ranked)	117	6	9.50	Arkansas	6.86 O	regon	8.12
Home Runs (295 ranked)	152	5	52	Austin Peay	140 O	regon St.	109
Home Runs Per Game (295 ranked)	156	6	1.06	Austin Peay	2.75 O	regon St.	2.14
On Base Percentage (295 ranked)	212	7	0.369	Austin Peay	0.456 O	regon St.	0.430
Runs (295 ranked)	243	9	269	Austin Peay	568 O	regon St.	458
Sacrifice Bunts (294 ranked)	68	3	26	Western Ky.	68 Sc	outhern California	31
Sacrifice Flies (295 ranked)	178	6	19	Nicholls	45 Sc	outhern California	25
Scoring (295 ranked)	258	10	5.5	Austin Peay	11.1 0	regon St.	9.0
Shutouts (129 ranked)				Texas A&M	9 0	regon St.	6
Slugging Percentage (295 ranked)	149	7	0.444	Austin Peay	0.670 O	regon St.	0.582
Stolen Bases (295 ranked)	240	10	35	VMI	161 Ut	ah	81
Stolen Bases Per Game (295 ranked)	239	10	0.71	Southern U.	3.23 Ut	ah	1.65
Strikeout-to-Walk Ratio (295 ranked)	132	9	1.82	Arizona	3.69 Ar	izona	3.69
Strikeouts Per Nine Innings (295 ranked)	33	2	9.7	Arkansas	12.2 Ar	izona St.	10.1
Triple Plays (1 ranked)				7 teams tied	1 Ar	izona St.	1
Triples (295 ranked)	196	9	7	Wofford	29 Ar	izona	24
Triples Per Game (295 ranked)	208	9	0.14	Wofford	0.59 Ar	izona	0.48
WHIP (295 ranked)	168	10	1.65	Lamar University	1.18 O	regon St.	1.34
WL Pct (295 ranked)	227	10	0.408	Arkansas Tennessee Texas A&M	0.808 O 0.808 0.808	regon St.	0.765
Walks Allowed Per Nine Innings (295 ranked)	215	10	5.32	Arizona	2.41 Ar	izona	2.41

Walks Allowed Per Nine Innings (295 ranked	1)		215	10	5.32 Arizona		2.41 Arizona	2.41
Statistic	Player	National Rank	Conference Rank	Value	National Leader	Value	Conference Leader	Value
Base on Balls (140 ranked)	Malcolm Moore	83	3	39	Travis Bazzana, Oregon St.	66	Travis Bazzana, Oregon St.	66
Base on Balls Per Game (147 ranked)	Malcolm Moore	98	3	0.04	Nick Kurtz, Wake Forest Nick Kurtz, Wake Forest	66		1.32
	Malcolm Moore	98	3	0.81			Travis Bazzana, Oregon St.	
Batting Average (250 ranked)					Charlie Condon, Georgia		Travis Bazzana, Oregon St.	0.424
Complete Games (42 ranked)					Mason Martinez, Grambling Tyler O'Neill, Bucknell		Clark Candiotti, Arizona Bryson Van Sickle, Utah	2
Doubles (112 ranked)	Jimmy Nati	33	3	19	Brandon Eike, VCU Carlos Martinez, UMass Lowell	25 25	Ryan Campos, Arizona St.	21
Doubles Per Game (129 ranked)	Jimmy Nati	38	3	0.40	Carlos Martinez, UMass Lowell	0.51	Peyton Schulze, California	0.41
Earned Run Average (200 ranked)	-				Hagen Smith, Arkansas		Aiden May, Oregon St.	2.77
Games Started (16 ranked)	Christian Lim Matt Scott	16 16	2 2	13 13	Chase Hennessey, Utah Valley	24	Grant Taylor, Washington St.	. 14
Hit Batters (130 ranked)					Jacob Riordan, San Diego St.	24	Jaren Hunter, Oregon St.	17
Hit By Pitch Per Game (148 ranked)					Luke Beckstein Northeastern	0.68	Nate Swarts, Washington St.	0.34
Hit by Pitch (123 ranked)					JT Landwehr, Mount St. Marv's		Caleb Lomavita, California	15
Hits (141 ranked)					Joshua Kuroda-Grauer, Rutgers		Travis Bazzana, Oregon St.	75
							Kai Roberts, Utah	75
Hits Allowed Per Nine Innings (150 ranked)	Christian Lim	146	6	7.96	Hagen Smith, Arkansas		Grayson Grinsell, Oregon	6.21
Hits Per Game (148 ranked)					Joshua Kuroda-Grauer, Rutgers		Kai Roberts, Utah	1.53
Home Runs (116 ranked)					Charlie Condon, Georgia		Travis Bazzana, Oregon St.	26
Home Runs Per Game (150 ranked)					Charlie Condon, Georgia		Travis Bazzana, Oregon St.	0.52
On Base Percentage (150 ranked)					Corey Collins, Georgia		Travis Bazzana, Oregon St.	0.589
Pitching Appearances (107 ranked)	Trevor Moore	75	4	24	Hunter Holmes, Wichita St.	32	Rashad Ruff, UCLA	27
Runs (137 ranked)					Lyle Miller-Green, Austin Peay	86	Travis Bazzana, Oregon St.	75
Runs Batted In (146 ranked)					Lyle Miller-Green, Austin Peay	86	Gavin Turley, Oregon St.	64
Runs Batted In Per Game (150 ranked)					Lyle Miller-Green, Austin Peay	1.69	Gavin Turley, Oregon St.	1.25
Runs Per Game (146 ranked)					Lyle Miller-Green, Austin Peay	1.69	Travis Bazzana, Oregon St.	1.50
Sacrifice Bunts (107 ranked)	Temo Becerra Owen Cobb	107 107	2 2	6	Garrison Weiss, Prairie View	16	Bruer Webster, Utah	8
Sacrifice Bunts Per Game (150 ranked)	Temo Becerra Owen Cobb	139 150	5 6	0.13	Garrison Weiss, Prairie View	0.34	Bruer Webster, Utah	0.21
Sacrifice Flies (78 ranked)					Dallas Duarte, Hawaii Matt King, UTSA	10	Crew Parke, Washington St.	7
Saves (565 ranked)	Toran O'Harran Nick Dugan Aidan Keenan Joey Volchko Trevor Moore	61 327 565 565 565	5 13 20 20 20		Mason Burns, Western Ky. Ethan Bates, Louisiana Tech	14	Bridger Holmes, Oregon St. Micah Ashman, Utah	11
Slugging Percentage (250 ranked)					Charlie Condon, Georgia	1.082	Travis Bazzana, Oregon St.	0.972
Stolen Bases (129 ranked)					Justin Sierra, FDU		Kai Roberts, Utah	28
Stolen Bases Per Game (148 ranked)					Jackson Strong, Canisius	0.88	Kai Roberts, Utah	0.57
Strikeout-to-Walk Ratio (150 ranked)	Matt Scott	144	9	3.31	Kyle Roche, Richmond	31.00	Randon Hostert, Utah	5.33
Strikeouts (141 ranked)	Matt Scott Christian Lim	18	1 6		Chase Burns, Wake Forest		Matt Scott, Stanford	96
Strikeouts Per Nine Innings (150 ranked)	Matt Scott Christian Lim	31 125	2		Hagen Smith, Arkansas	17.24	Ben Jacobs, Arizona St.	13.50
Total Bases (149 ranked)		120		0.00	Charlie Condon, Georgia	210	Travis Bazzana, Oregon St.	172
Toughest to Strike Out (150 ranked)		+			Camden Janik, Illinois		Jarren Advincula, California	12.1
Triples (104 ranked)					Ethan Conrad. Marist		Emilio Corona Arizona	7
Triples (104 falked)		+			Ethan Conrad, Marist		Emilio Corona, Arizona	0.14
Victories (93 ranked)		+			Michael Ross, Samford		Cam Walty, Arizona	0.14
					Matthew Matthijs, North Carolina	11	,,,,,,,,,,,,,,,,,,,,,,,,,,,,,,,,,,,,,,,	"
WHIP (150 ranked)					Brett Sears, Nebraska		Aiden May, Oregon St.	1.04
Walks Allowed Per Nine Innings (150 ranked	0				Kyle Roche, Richmond	0.24	Cam Walty, Arizona	1.54

STANFORD HOME RUNS												
#	PLAYER (#)	GM	DATE	OPPONENT (22)	PITCHER	ON	INN	OUT	COUNT	SCORE	FINAL	
1	Charlie Saum (1)	2	2/16	Cal State Fullerton (G2)	Mikiah Negrete (L)	0	2	1	3-2	0-3	L, 6-15	
2	Cort MacDonald (1)	3	2/18	Cal State Fullerton	Aaron Ceniceros (R)	1	7	0	2-1	2-1	W, 4-1	
3	Malcolm Moore (1)	4	2/19	UNLV	Rylan Charles (L)	2	9	0	0-0	5-10	L, 8-10	
4	Brandon Larson (1)	6	2/24	Penn State	Jaden Henline (R)	1	2	0	1-0	0-3	L, 2-13 (7)	
5	Brady Reynolds (1)	7	2/25	Penn State	Mason Butash (R)	2	2	0	2-0	0-3	W, 9-5	
6	Owen Cobb (1)	7	2/25	Penn State	Ben DeMell (R)	3	3	2	1-1	5-3	W, 9-5	
7	Owen Cobb (2)	8	2/26	San Jose State	Tyler Albanese (R)	0	5	2	3-2	5-3	W, 9-4	
8	Owen Cobb (3)	8	2/26	San Jose State	Corey Sanchez (L)	0	7	1	1-1	6-4	W, 9-4	
9	Malcolm Moore (2)	9	3/1	at Rice	Parker Smith (R)	0	1	2	2-0	0-0	W, 6-2	
10	Malcolm Moore (3)	11	3/3	at Rice	Tom Vincent (L)	1	5	2	0-0	2-2	W, 4-3	
11	Jimmy Nati (1)	14	3/9	at Washington	Calvin Kirchoff (R)	0	1	2	3-2	0-0	W, 4-2	
12	Malcolm Moore (4) *	14	3/9	at Washington	Calvin Kirchoff (R)	0	5	0	0-0	1-1	W, 4-2	
13	Malcolm Moore (5)	15	3/10	at Washington	Spencer Dessart (R)	0	1	1	1-2	0-0	L, 2-9	
14	Cort MacDonald (2) *	16	3/15	USC	Josh Blum (R)	0	9	0	1-2	1-5	L, 2-5	
15	Charlie Saum (2) *	18	3/17	USC	Josh Blum (R)	0	9	0	0-1	5-11	L, 8-11	
16	Gabe Springer (1)	18	3/17	USC	Josh Blum (R)	1	9	0	1-1	6-11	L, 8-11	
17	Malcolm Moore (6) *	20	3/24	Creighton	Malakai Vetock (R)	0	9	0	3-2	1-8	L, 2-8	
18	Cort MacDonald (3)	24	3/30	at Utah	Brett Porthan (R)	0	1	1	1-1	0-0	W, 13-6 (11)	
19	Malcolm Moore (7)	24	3/30	at Utah	Brett Porthan (R)	0	3	1	2-1	2-0	W, 13-6 (11)	
20	Trevor Haskins (1) *	24	3/30	at Utah	Brett Porthan (R)	0	4	0	1-1	4-2	W, 13-6 (11)	
21	Malcolm Moore (8)	25	4/1	at Texas Tech	Jack Washburn (R)	1	3	2	2-0	0-1	L, 9-10 (11)	
22	Charlie Saum (3) *	26	4/2	at Texas Tech	Hudson Luce (L)	0	6	0	2-1	3-15	L. 12-15	
23	Owen Cobb (4)	26	4/2	at Texas Tech	Carson Baugh (L)	2	7	0	3-1	4-15	L, 12-15	
24	Charlie Saum (4)	26	4/2	at Texas Tech	Cole Kaase (R)	2	8	1	3-1	8-15	L. 12-15	
25	Trevor Haskins (2)	26	4/2	at Texas Tech	Isaiah Rhodes (R)	0	9	1	0-0	11-15	L, 12-15	
26	Brady Reynolds (2)	27	4/5	Washington State	Chase Grillo (R)	2	9	1	2-1	2-3	W. 5-3	
27	Jimmy Nati (2)	28	4/6	Washington State	Connor Wilford (R)	0	2	Ó	0-0	0-0	W, 3-1	
28	Owen Cobb (5)	28	4/6	Washington State	Connor Wilford (R)	O	3	1	1-0	1-0	W, 3-1	
29	Owen Cobb (6)	29	4/6	Washington State	Kevin Haynes (R)	1	4	Ó	1-1	5-2	L. 7-9 (11)	
30	Jimmy Nati (3) *	32	4/13	at #5 Oregon State	Jacob Kmatz (R)	Ö	2	Ö	0-1	0-0	L, 1-3	
31	Trevor Haskins (3) *	33	4/14	at #5 Oregon State	Eric Segura (R)	0	3	0	0-0	0-0	W. 11-10	
32	Charlie Saum (5) *	33	4/14	at #5 Oregon State	Laif Palmer (R)	0	9	n	0-0	10-10	W. 11-10	
33	Malcolm Moore (9) *	35	4/19	#16 Oregon	RJ Gordon (R)	0	2	0	0-0	0-2	W, 19-7	
34	Malcolm Moore (10)	35	4/19	#16 Oregon	RJ Gordon (R)	1	5	0	1-1	7-5	W. 19-7	
35	Malcolm Moore (11)	35	4/19	#16 Oregon	Ryan Featherston (R)	Ö	7	1	3-2	9-5	W, 19-7	
36	Brandon Larson (2)	35	4/19	#16 Oregon	Matthew Grabmann (R)	2	8	Ö	1-1	15-6	W. 19-7	
30 37	Charlie Saum (6)	36	4/19	#16 Oregon	Grayson Grinsell (L)	0	2	1	2-2	0-2	uv, 19-7 L, 5-17	
38	Trevor Haskins (4) *	36	4/20	#16 Oregon	Grayson Grinsell (L)	0	5	Ö	3-2	1-5	L, 5-17	
30 39	Owen Cobb (7)	36	4/20	#16 Oregon	Grayson Grinsell (L)	0	ນ 5	1	3-2 1-1	2-5	L, 5-17 L. 5-17	
ა9 40		30 37		0 -		0	3 4	1	2-0	2-0 1-5	, -	
40 41	Charlie Saum (7)	37	4/21 4/21	#16 Oregon	Kevin Seitter (R)	3	4	2	2-U 1-O	1-0 3-5	W, 10-7 W. 10-7	
	Malcolm Moore (12)	37 37		#16 Oregon	Kevin Seitter (R)	o O	6			3-3 8-6	, -	
42	Jimmy Nati (4)		4/21	#16 Oregon	Logan Mercado (R)	-	-	2	2-1		W, 10-7	
43	Malcolm Moore (13) *	39	4/26	California	Luke Short (L)	0	4	0	1-2	0-4	W, 8-6	
44	Brandon Larson (3)	39	4/26	California	Luke Short (L)	0	4	1	0-0	1-4	W, 8-6	
45	Jimmy Nati (5)	40	4/27	California	Tom Mayer (R)	1	5	0	1-2	3-1	W, 15-6	
46	Trevor Haskins (5)	40	4/27	California	Robert Aivazian (R)	2	5	0	1-1	5-1	W, 15-6	
47	Jimmy Nati (6)	40	4/27	California	Robert Aivazian (R)	2	5	2	1-0	9-1	W, 15-6	
48	Trevor Haskins (6)	40	4/27	California	Tucker Bougie (R)	1	8	0	1-0	12-5	W, 15-6	
49	Brandon Larson (4)	41	4/28	California	Trey Newmann (R)	1	6	2	1-0	2-6	L, 4-7	
50	Jimmy Nati (7)	48	5/12	Arizona State	Hunter Omlid (R)	2	4	0	0-1	0-4	L, 7-16	
51	Jimmy Nati (8)	48	5/12	Arizona State	Sean Fitzpatrick (L)	1	5	2	0-0	4-6	L, 7-16	
52	Charlie Saum (8)	49	5/13	at California	Andres Galan (R)	1	2	2	1-1	0-0	L, 3-5	

#### HOME RUN TRACKER

NAME	1R	2R	3R	GS S	SEASON	CAREER	LAST
Temo Becerra						2	6/4/23 vs. Cal State Fullerton
Owen Cobb	4	1	1	1	7	13	4/20/24 vs. #16 Oregon
Trevor Haskins	4	1	1		6	8	2, 4/27/24 vs. California
Brandon Larson	1	2	1		4	13*	4/28/24 vs. California
Cort MacDonald	2	1			3	3	3/30/24 at Utah
Malcolm Moore	8	3	1	1	13	28	4/26/24 vs. California
Jimmy Nati	4	2	2		8	8	2, 5/12/24 vs. Arizona State
Brady Reynolds			2		2	2	4/5/24 vs. Washington State
Jake Sapien						3	5/7/23 at #20 Arizona State
Charlie Saum	6	1	1		8	8	5/13/24 at California
Gabe Springer		1			1	1	3/17/24 vs. USC
		* Inc	ludoo f	homo	nuno o	HIDOD in O	ากา

<sup>\* -</sup> Includes 9 home runs at UCSD in 2023

HOME RUN BREAKDOWN	
Home	35
	17
Neutral	U
vs. RHP	40
vs. LHP	
vs. Starter	24
vs. Reliever	28
Pac-12 Play	
Nonconference Play	17
Solo Home Run	nn
2-Run Home Run.	
3-Run Home Run	
Grand Slam	
nside-The-Park Home Run	0
lst Inning	4
2nd Inning	
3rd Inning	
Ith Inning	
ith Inning	
otn inning	
an inning	
eth Inning	
extra Innings	
•	
) Outs	26
Out	
? Outs	14
200	10
0-0 Count	
91 Count92 Count	
-0 Count	
-1 Count.	
-2 Count	
2-O Count	
2-1 Count	5
2-2 Count	
3-0 Count	
31 Count	
3-2 Count	b
ebruary	8
March	
voi di	
May	
June	0
eadoff Hitter	6
lo. 2 in Lineup	
lo. 3 in Lineup	
Cleanup Hitter	
10. 5 in Lineup	
10. 7 in Lineup	
lo. 8 in Lineup.	
lo. 9 in Lineup	
inch Hitter	
lay Game	
light Game	11
1 10%0	
o Lead Off Game	
o Lead Off Inning	
To Tie The Game	
Nalk-Off Home Run	
Back-to-Back Home Runs	
	U
Record With Home Run	14-15

 $<sup>\</sup>ast$  - Leadoff Home Run (Inning) | ! - Leadoff Home Run (Game)

TEAM GAME HIGHS

Batting

at Utah (Mar 30, 2024) At bats: Runs scored: 19 22 vs Oregon (Apr 19, 2024) at Utah (Mar 30, 2024) Hits: vs Oregon (Apr 19, 2024) RBIs: 19 Doubles:

Triples: vs Cal State Fullerton (Feb 16, 2024) vs Cal State Fullerton (Feb 18, 2024) at Texas Tech (Apr 02, 2024) Home runs: vs Oregon (Apr 19, 2024) vs California (Apr 27, 2024)

Total bases: at Utah (Mar 30, 2024) Walks: vs Oregon (Apr 19, 2024) Strikeouts: at Texas Tech (Apr 01, 2024) (4 times ) vs Santa Clara (Apr 30, 2024) Sac hits: Sac flies:

Stolen bases: vs San Jose State (Feb 26, 2024) at Washington (Mar 08, 2024) vs USC (Mar 16, 2024) Hit by pitch: vs Penn State (Feb 25, 2024) Caught stealing: (5 times) Runners LOB: 13 at Texas Tech (Apr 01, 2024)

(7 times)

Putouts:

Hit into DP:

Wild pitches: Hit batters:

at Utah (Mar 30, 2024) vs Washington State (Apr 07, 2024) 33 Assists: 13

(6 times ) vs USC (Mar 17, 2024) Errors: vs California (Apr 28, 2024) Passed balls: (6 times) vs Creighton (Mar 23, 2024) DPs turned:

Pitching

vs Arizona State (May 11, 2024)

at Arizona (May 03, 2024)

vs Penn State (Feb 24, 2024)

Innings pitched: 11.0 at Utah (Mar 30, 2024) vs Washington State (Apr 07, 2024) Runs allowed: 17 vs Oregon (Apr 20, 2024) vs Oregon (Apr 20, 2024) vs Arizona State (May 12, 2024) Earned runs: 16 vs Penn State (Feb 23, 2024) vs Washington State (Apr 05, 2024) Walks allowed: Strikeouts: Hits allowed: Doubles allowed: vs Arizona State (May 12, 2024) vs Cal State Fullerton (Feb 16, 2024) 19 Triples allowed: (5 times) Homers allowed: vs Arizona State (May 12, 2024)

vs Sacramento State (Apr 16, 2024)

RBIs: Doubles: Triples: Home runs: Total bases: Walks:

Strikeouts:

At bats:

Runs scored:

Moore, Malcolm vs Oregon (Apr 19, 2024) Moore, Malcolm vs Oregon (Apr 19, 2024) Lavin, Luke vs San Jose State (Feb 26, 2024) Moore, Malcolm vs USC (Mar 17, 2024) MacDonald, Cort vs California (Apr 27, 2024) Cobb, Owen at Oregon State (Apr 14, 2024)

Sac hits: (19 times ) Sac flies: Stolen bases: Hit by pitch: MacDonald, Cort vs San Jose State (Feb 26, 2024) Becerra, Temo vs UNLV (Feb 19, 2024) Nati, Jimmy at Arizona (May 03, 2024)

(10 times )

Caught stealing: (24 times) Runners LOB: (7 times)

Fielding

INDIVIDUAL GAME HIGHS

Batting

Cobb, Owen vs Cal State Fullerton (Feb 18, 2024)

Cobb, Owen at Utah (Mar 30, 2024)

MacDonald, Cort at Utah (Mar 30, 2024) Moore, Malcolm at Utah (Mar 30, 2024)

Moore, Malcolm vs Oregon (Apr 19, 2024) Nati, Jimmy vs California (Apr 27, 2024)

Nati, Jimmy vs California (Apr 27, 2024)

Moore, Malcolm vs Washington State (Apr 05, 2024) Putouts: Cobb, Owen vs Arizona State (May 12, 2024) Nati, Jimmy at California (Mar 05, 2024) Assists: Becerra, Temo vs Arizona (Apr 08, 2024) Larson, Brandon vs Santa Clara (Apr 30, 2024)

Passed balls: (6 times)

Pitching

Innings pitched: Lim, Christian vs Washington State (Apr 06, 2024) Volchko, Joey at Texas Tech (Apr 02, 2024) Volchko, Joey at Texas Tech (Apr 02, 2024) Scott, Matt at Utah (Mar 29, 2024) Runs allowed: Earned runs: Walks allowed: Scott, Matt at Rice (Mar 01, 2024) Scott, Matt vs California (Apr 26, 2024) Strikeouts: Hits allowed: 10 Scott, Matt at Arizona (May 03, 2024) Moore, Trevor vs San Jose State (Feb 26, 2024) Doubles allowed: Triples allowed: Reimers, Ben vs USC (Mar 17, 2024)

Scott, Matt at Arizona (May 03, 2024) Dugan, Nick at Oregon State (Apr 14, 2024) Homers allowed: Dugan, Nick vs Oregon (Apr 21, 2024) O'Harran, Toran vs Arizona State (May 12, 2024)

Wild nitches: Scott, Matt at Utah (Mar 29, 2024) Hit batters: Speshyock, Ryan vs San Jose State (Feb 26, 2024)

LAST AT-BAT WINS (4)   WALK-OFF WINS (1)									
GAME	INNING	AT BAT	GO-AHEAD PLAY	FINAL					
3/9 at Washington	T9	Cort MacDonald	MacDonald singled to third base, RBI; Hott advanced to third; Becerra scored, unearned.	4-2					
3/30 at Utah	T11	Cort MacDonald	MacDonald doubled down the If line, RBI; Cobb scored.	13-6 (11)					
4/5 vs. Washington State	B9	Brady Reynolds	* Reynolds homered to right field, 3 RBI; Hampton scored; Campbell scored.	5-3					
4/14 at #5 Oregon State	Т9	Charlie Saum	Saum homered to left field, RBI.	11-10					

OUTFIELD ASSISTS (2)									
GAME	PLAYER	PLAY							
3/29 at Utah	Saborn Campbell	9-3-5, SF, Roberts out on the play							
5/11 vs. Arizona State	Ethan Hott	8-3-5, SF, Mendoza out on the play							

* _	Wal	k-Nf	f Win	

BIG INNII	NG TRA	CKER - 4	+ RU	INS (1	<b>(4)</b>	
STANFO	RD IS 10-3 IN	I GAMES WITH	A BIG	INNING		
GAME	INNING	BATTERS	R	Н	E	FINAL
2/25 vs. Penn State	B3	11	6	2	0	W, 9-5
3/2 at Rice	T6	9	5	3	0	W, 8-2
3/30 at Utah	T11	12	7	7	2	W, 13-6 (11)
4/2 at Texas Tech	T8	8	4	3	0	L, 12-15
4/5 vs. Washington State	B9	5	4	3	0	W, 5-3
4/14 at #5 Oregon State	T8	8	4	1	1	W, 11-10
4/18 vs. Sacramento State	B3	14	10	11	0	W, 12-8
4/19 vs. #16 Oregon	B4	10	6	4	0	
	B8	13	9	6	1	W, 19-7
4/21 vs. #16 Oregon	B4	9	6	4	0	W, 10-7
4/26 vs. California	B5	11	5	7	0	W, 8-6
4/27 vs. California	B5	13	9	6	0	W, 15-6
4/28 vs. California	B6	7	4	4	0	L, 4-7
5/12 vs. Arizona State	B4	8	4	5	0	L, 7-16

OPPONENT	<b>BIG INNING</b>	TRACKER -	4+ RUNS (18)
OTAB	IFODD 10 0 40 181 0 4	BATO BULOVAUNO A DI	0.181811810

STANFORD IS	2-13 IN G	AMES ALLOWI	NG A BI	G INNING		,
GAME	INNING	BATTERS	R	Н	E	FINAL
2/16 vs. Cal State Fullerton (G2)	T5	8	5	2	0	L, 6-15
2/23 vs. Penn State	T5	9	4	4	0	
	T8	11	5	1	0	L, 4-15
2/24 vs. Penn State	T5	9	5	5	1	
	T7	7	4	3	0	L, 2-13 (7)
3/10 at Washington	B3	11	7	4	0	L, 2-9
3/17 vs. USC	T8	8	4	3	1	L, 8-11
3/24 vs. Creighton	T9	12	8	7	1	L, 2-8
4/2 at Texas Tech	B3	14	9	5	0	L, 12-15
4/8 vs. Arizona	T5	10	4	0	1	L, 1-12 (8)
4/14 at #5 Oregon State	B3	7	4	3	0	W, 11-10
4/20 vs. #16 Oregon	T8	11	7	6	0	L, 5-17
4/21 vs. #16 Oregon	T4	11	5	6	0	W, 10-7
5/3 at #21 Arizona	B5	9	4	3	1	L, 8-12
5/5 at #21 Arizona	B6	10	6	4	1	L, 2-7
5/10 vs. Arizona State	T9	10	6	4	0	L, 1-13
5/11 vs. Arizona State	T1	8	4	4	0	
	T8	8	5	5	0	L, 1-10

#### COMERACK WINS (10) | 7TH INNING OR LATER (2)

COINIEDACK ANIMO		NO OK LAILI	N (E)
GAME	DEFICIT	INNING	FINAL
2/18 vs. Cal State Fullerton	1-0	5th	4-1
2/25 vs. Penn State	3-0	2nd	9-5
2/26 vs. San Jose State	1-0	1st	9-4
3/25 vs. Creighton	3-1	5th	6-3
4/5 vs. Washington State	3-1	9th	5-3
4/14 at #5 Oregon State	4-3	4th	
	7-6	8th	11-10
4/19 vs. #16 Oregon	5-1	4th	19-7
4/21 vs. #16 Oregon	5-1	4th	10-7
4/26 vs. California	5-2	5th	8-6
4/27 vs. California	1-0	3rd	15-6

#### 2024 Stanford Baseball Team Game-by-Game for Stanford (as of May 13, 2024) Batting (All games)

#### rbi tb bb ibb sb cs CAL STATE FULLERTO CAL STATE FULLERTO 0 4 0 1 0 0 5 6 12 6 0 2 1 19 .260 .270 .253 27 27 27 10 9 4 Feb 18 CAL STATE FULLERTO 10 11 0 20 16 7 Feb 19 Feb 23 UNIV PENN STATE 0 0 Feb 24 PENN STATE .254 PENN STATE SAN JOSE STATE .261 Feb 26 at Rice at Rice Mar 01 13 10 11 7 .277 Mar 02 Mar 03 at Rice .263 at California at Washington Mar 05 \*Mar 09 at Washington .250 \*Mar 10 \*Mar 15 at Washington USC .245 \*Mar 16 USC 12 .255 CREIGHTON Mar 23 6 12 .257 Mar 24 CREIGHTON 255 Mar 25 CREIGHTON \*Mar 28 at Utah .255 \*Mar 29 at Utah \*Mar 30 at Utah .269 Apr 01 Apr 02 \*Apr 05 at Texas Tech 45 38 13 .273 at Texas Tech WASHINGTON STATE 12 .277 30 12 WASHINGTON STATE .278 WASHINGTON STATE Apr 08 \*Apr 12 \*Apr 13 \*Apr 14 Apr 16 \*Apr 19 \*Apr 20 \*Apr 21 Apr 23 \*Apr 26 \*Apr 27 ARIZONA .275 at Oregon State at Oregon State .272 .272 at Oregon State 39 SACRAMENTO STATE 41 11 12 25 27 273 12 19 4 OREGON 19 5 0 30 21 .282 OREGON 282 OREGON 25 10 at Santa Clara .285 CALIFORNIA 288 CALIFORNIA \*Apr 28 Apr 30 \*May 03 .291 .291 .293 27 27 24 CALIFORNIA 12 13 SANTA CLARA at Arizona at Arizona at Arizona ARIZONA STATE \*May 04 \*May 05 .290 .289 36 32 24 \*May 10 \*May 11 \*May 12 ARIZONA STATE ARIZONA STATE 27 27 .285 .287 May 13 at California .285 269 482 250 98

### 2024 Stanford Baseball Team Game-by-Game for Stanford (as of May 13, 2024) Pitching (All games)

Date	Opponent	ip	h	r	er	bb	so	2b	3b	hr	wp	bk	hbp	dp	ibb	score	w-l	sv	era
Feb 16	CAL STATE FULLERTO	9.0	5	4	3	1	16	3	0	0	1	0	1	0	0	0-4	0-1	0	3.00
Feb 16	CAL STATE FULLERTO	9.0	15	15	15	6	13	6	1	2	0	0	3	0	0	6-15	0-2	0	9.00
Feb 18	CAL STATE FULLERTO	9.0	7	- 1	1	4	8	0	0	- 1	2	0	0	0	0	4-1	1-2	1	6.33
Feb 19	UNLV	9.0	16	10	10	4	7	2	0	0	2	- 1	3	0	0	8-10	1-3	1	7.25
Feb 23	PENN STATE	9.0	13	15	15	17	14	3	0	2	1	0	1	1	0	4-15	1-4	1	8.80
Feb 24	PENN STATE	7.0	11	13	13	2	8	1	0	3	1	0	5	0	0	2-13	1-5	1	9.87
Feb 25	PENN STATE	9.0	7	5	5	9	9	0	1	1	0	- 1	2	2	0	9-5	2-5	1	9.15
Feb 26	SAN JOSE STATE	9.0	8	4	1	1	8	0	2	- 1	0	0	4	1	0	9-4	3-5	1	8.10
Mar 01	at Rice	9.0	2	2	2	9	15	0	0	1	1	0	0	1	0	6-2	4-5	2	7.41
Mar 02	at Rice	9.0	4	2	2	3	13	1	0	- 1	1	0	0	0	0	8-2	5-5	2	6.85
Mar 03	at Rice	9.0	7	3	3	5	10	3	0	0	1	0	1	0	0	4-3	6-5	3	6.49
Mar 05	at California	8.0	4	5	3	5	11	0	1	0	1	0	1	1	0	0-5	6-6	3	6.26
*Mar 08	at Washington	9.0	6	2	2	3	11	0	0	- 1	0	0	1	2	0	3-2	7-6	4	5.92
*Mar 09	at Washington	9.0	7	2	2	1	12	3	0	- 1	0	0	1	0	0	4-2	8-6	5	5.63
*Mar 10	at Washington	8.0	10	9	9	11	6	4	0	0	2	0	1	2	0	2-9	8-7	5	5.91
*Mar 15	USC	9.0	8	5	5	4	8	1	2	0	1	0	1	0	0	2-5	8-8	5	5.85
*Mar 16	USC	9.0	4	- 1	1	3	6	1	0	0	0	0	1	1	0	7-1	9-8	5	5.56
*Mar 17	USC	9.0	12	11	.7	6	7	2	2	1	0	0	4	0	0	8-11	9-9	5	5.64
Mar 23	CREIGHTON	9.0	6	3	3	2	8	2	1	0	1	0	1	3	0	2-3	9-10	5	5.50
Mar 24	CREIGHTON	9.0	11	8	8	5	13	4	2	0	1	0	0	0	0	2-8	9-11	5	5.62
Mar 25	CREIGHTON	9.0	5	3	3	4	16	1	0	0	2	0	3	1	0	6-3	10-11	6	5.50
*Mar 28	at Utah	8.0	6	3	2	2	4	0	1	0	1	0	1	0	0	2-3	10-12	6	5.36
*Mar 29	at Utah	8.0	8	7	7	9	9	1	0	1	4	0	1	1	0	5-7	10-13	6	5.46
*Mar 30	at Utah	11.0	12	6	6	3	9	1	0	1	0	0	2	0	0	13-6	11-13	6	5.43
Apr 01	at Texas Tech	10.0	11	10	10	8	10	0	0	4	0	1	1	2	0	9-10	11-14	6	5.59
Apr 02	at Texas Tech	8.0	13	15	15	9	6	1	1	3	1	0	1	0	0	12-15	11-15	6	5.99
*Apr 05	WASHINGTON STATE	9.0	3	3	2	6	17	0	0	0	0	0	2	0	0	5-3	12-15	6	5.84
*Apr 06	WASHINGTON STATE	9.0	2	1	1	2	10	1	0	0	0	1	0	0	0	3-1	13-15	7	5.66
*Apr 07	WASHINGTON STATE	11.0	16	9	8	6	14	2	0	1	1	0	1	0	0	7-9	13-16	7	5.70
Apr 08	ARIZONA	8.0	8	12	10	5	3	2	0	2	3	0	4	0	0	1-12	13-17	7	5.87
*Apr 12	at Oregon State	8.0	5	6	6	6	12	2	1	1	0	0	0	0	0	0-6	13-18	7	5.89
*Apr 13	at Oregon State	8.0	5	3	3	12	7	1	0	1	1	0	1	0	0	1-3	13-19	7	5.82
*Apr 14	at Oregon State	9.0	12	10	10	5	9	0	0	4	1	0	1	2	0	11-10	14-19	8	5.95
Apr 16	SACRAMENTO STATE	9.0	10	8	5	3	7	4	1	1	3	0	1	2	0	12-8	15-19	8	5.92
*Apr 19	OREGON	9.0	12	7	7	2	14	3	0	3	0	0	0	0	0	19-7	16-19	8	5.95
*Apr 20	OREGON	9.0	16	17	16	4	11	2	1	3	2	0	3	2	0	5-17	16-20	8	6.24
*Apr 21	OREGON	9.0	12	7	7	7	5	2	0	4	1	0	0	2	0	10-7	17-20	9	6.26
Apr 23	at Santa Clara	8.0	5	4	2	9	7	1	0	0	1	0	1	2	0	2-4	17-21	9	6.16
*Apr 26	CALIFORNIA	9.0	14	6	6	5	10	3	0	0	0	0	0	0	1	8-6	18-21	10	6.16
*Apr 27	CALIFORNIA	9.0	10	6	6	2	4	3	0	3	0	0	0	1	0	15-6	19-21	10	6.15
*Apr 28	CALIFORNIA	9.0	15	7	7	5	9	5	1	1	1	0	1	1	1	4-7	19-22	10	6.17
Apr 30	SANTA CLARA	9.0	6	6	3	2	11	1	0	0	1	0	0	0	0	7-6	20-22	11	6.10
*May 03	at Arizona	8.0	14	12	11	5	10	5	2	0	5	0	0	1	0	8-12	20-22	11	6.23
*May 04	at Arizona	8.0	9	5	4	7	7	3	1	0	2	1	2	0	0	0-12	20-23	11	6.19
*May 05	at Arizona	8.0	8	7	.2	3	6	3	1	0	0	0	2	1	0	2-7	20-24	11	6.11
*May 10	ARIZONA STATE	9.0	13	13	10	7	8	2	0	3	2	0	2	0	0	1-13	20-25	11	6.20
*May 11	ARIZONA STATE	9.0	14	10	10	7	8	2	0	3	0	0	1	3	0	1-13	20-26	11	6.28
	ARIZONA STATE	9.0	19	16	16	3	8	5	0	5	2	0	3	0	0	7-16	20-27	11	6.49
*May 12			19	16			10	2	0	1		0		0	0				
May 13	at California	8.0	9	5	5	6	10	2	U	1	3	U	1	U	U	3-5	20-29	11	6.47

431.0 455 344 310 255 464 94 22 60 53 5 66 35 2 269-344 20-29 11 6.47

#### 2024 Stanford Baseball Opponent Game-by-Game for Stanford (as of May 13, 2024) Batting (All games)

Date	Opponent	ab	r	h	rbi	2b	3b	hr	tb	bb	ibb	sb	cs	hbp	sac	sf	gdp	k	ро	а	е	lob	avg
Feb 16	CAL STATE FULLERTO	33	4	5	4	3	0	0	8	1	0	1	0	1	0	0	0	16	27	11	0	4	.152
Feb 16	CAL STATE FULLERTO	40	15	15	15	6	1	2	29	6	0	1	0	3	0	2	0	13	27	5	1	9	.274
Feb 18	CAL STATE FULLERTO	34	1	7	1	0	0	1	10	4	0	0	0	0	0	0	0	8	24	12	1	10	.252
Feb 19	UNLV	43	10	16	8	2	0	0	18	4	0	0	1	3	0	0	0	7	27	12	1	13	.287
Feb 23	PENN STATE	37	15	13	15	3	0	2	22	17	0	0	1	- 1	1	1	0	14	27	9	2	15	.299
Feb 24	PENN STATE	32	13	11	12	1	0	3	21	2	0	2	0	5	0	1	0	8	21	9	0	6	.306
Feb 25	PENN STATE	29	5	7	5	0	1	1	12	9	0	0	1	2	0	2	2	9	24	8	0	10	.298
Feb 26	SAN JOSE STATE	35	4	8	3	0	2	1	15	1	0	0	0	4	0	0	- 1	8	24	5	1	9	.290
Mar 01	at Rice	27	2	2	2	0	0	1	5	9	0	0	0	0	0	1	1	15	27	10	3	8	.271
Mar 02	at Rice	31	2	4	2	1	0	1	8	3	0	0	0	0	0	0	0	13	27	13	2	5	.258
Mar 03	at Rice	33	3	7	3	3	0	0	10	5	0	1	0	- 1	1	0	0	10	27	10	0	10	.254
Mar 05	at California	25	5	4	3	0	1	0	6	5	0	0	2	- 1	1	0	1	- 11	27	3	0	3	.248
*Mar 08	at Washington	32	2	6	2	0	0	1	9	3	0	0	0	1	0	0	2	11	27	9	2	7	.244
*Mar 09	at Washington	34	2	7	2	3	0	1	13	1	0	1	0	- 1	1	0	0	12	27	13	2	8	.241
*Mar 10	at Washington	32	9	10	8	4	0	0	14	11	0	2	0	- 1	0	0	2	6	27	11	0	11	.245
*Mar 15	USC	30	5	8	5	1	2	0	13	4	0	4	1	1	2	2	0	8	27	8	0	7	.247
*Mar 16	USC	30	1	4	1	1	0	0	5	3	0	2	1	1	0	0	1	6	24	5	0	6	.241
*Mar 17	USC	39	11	12	8	2	2	1	21	6	0	4	0	4	1	0	0	7	27	7	0	12	.245
Mar 23	CREIGHTON	31	3	6	3	2	1	0	10	2	0	3	0	1	0	0	2	8	27	11	1	4	242
Mar 24	CREIGHTON	35	8	11	8	4	2	0	19	5	0	1	1	0	0	2	0	13	27	7	3	7	.246
Mar 25	CREIGHTON	31	3	5	3	1	0	0	6	4	0	1	1	3	0	0	1	16	24	9	0	8	.242
*Mar 28	at Utah	29	3	6	3	0	1	0	8	2	0	1	1	1	0	0	0	4	27	12	0	5	.241
*Mar 29	at Utah	29	7	8	6	1	0	1	12	9	0	2	0	1	1	1	0	9	27	8	1	10	.242
*Mar 30	at Utah	44	6	12	6	1	0	1	16	3	0	0	1	2	0	0	0	9	33	10	2	10	.244
Apr 01	at Texas Tech	40	10	11	10	0	0	4	23	8	0	0	0	- 1	0	0	2	10	33	12	3	9	.246
Apr 02	at Texas Tech	35	15	13	15	1	1	3	25	9	0	0	1	1	0	1	0	6	27	10	0	7	.251
*Apr 05	WASHINGTON STATE	31	3	3	3	0	0	0	3	6	0	3	1	2	0	0	0	17	25	8	2	9	.245
*Apr 06	WASHINGTON STATE	30	1	2	1	1	0	0	3	2	0	0	0	0	0	0	0	10	24	9	0	4	.240
*Apr 07	WASHINGTON STATE	49	9	16	9	2	0	1	21	6	0	1	0	1	1	0	0	14	33	13	1	15	.244
Apr 08	ARIZONA	32	12	8	10	2	0	2	16	5	0	0	1	4	0	0	0	3	24	9	1	5	.244
*Apr 12	at Oregon State	29	6	5	6	2	1	1	12	6	0	1	0	0	0	0	0	12	27	10	0	5	242
*Apr 13	at Oregon State	28	3	5	3	1	0	1	9	12	0	0	1	1	0	0	0	7	27	10	0	14	240
*Apr 14	at Oregon State	37	10	12	10	0	0	4	24	5	0	0	0	1	0	0	2	9	27	8	2	6	243
Apr 16	SACRAMENTO STATE	36	8	10	8	4	1	1	19	3	0	0	0	1	0	1	2	7	24	6	0	6	.244
*Apr 19	OREGON	40	7	12	7	3	0	3	24	2	0	1	0	0	0	0	0	14	24	8	1	8	246
*Apr 20	OREGON	39	17	16	17	2	1	3	29	4	0	1	1	3	1	1	0	11	27	10	2	4	.251
*Apr 21	OREGON	36	7	12	7	2	0	4	26	7	0	0	2	0	0	0	0	5	24	6	1	9	.254
Apr 23	at Santa Clara	26	4	5	2	1	0	0	6	9	0	0	1	1	0	0	2	7	27	10	0	8	.253
*Apr 26	CALIFORNIA	39	6	14	6	3	0	0	17	5	1	1	0	0	0	2	0	10	24	7	1	13	.256
*Apr 27	CALIFORNIA	36	6	10	6	3	0	3	22	2	0	0	1	0	0	0	1	4	24	10	2	5	.256
*Apr 28	CALIFORNIA	41	7	15	6	5	1	1	25	5	1	1	0	1	1	0	1	9	27	6	0	14	.259
Apr 30	SANTA CLARA	35	6	6	5	1	0	0	7	2	0	1	0	0	0	0	0	11	24	5	1	4	.257
*May 03	at Arizona	36	12	14	11	5	2	0	23	5	0	1	0	0	1	1	1	10	27	7	1	7	.261
*May 04	at Arizona	30	5	9	4	3	1	0	14	7	0	2	1	2	1	1	0	7	27	8	0	12	.261
*May 05	at Arizona	31	7	8	7	3	1	0	13	3	0	1	0	2	1	0	1	6	27	12	1	6	.261
*May 10	ARIZONA STATE	41	13	13	10	2	0	3	24	7	0	4	1	2	0	0	0	8	27	7	1	10	.263
*May 11	ARIZONA STATE	36	10	14	10	2	0	3	25	7	0	1	2	1	0	1	1	8	27	11	0	8	.266
*May 12	ARIZONA STATE	44	16	19	15	5	0	5	39	3	0	1	1	3	0	0	0	8	27	10	1	7	270
May 13	at California	34	5	9	5	2	0	1	14	6	0	3	0	1	0	0	0	10	27	13	2	12	.270
Totals	at Gamornia	1686	344	455	321	94	22	60	773	255	2	49	25	66	14	20	26	464		442	45	404	.270
rotato		1000	044	400	021	J-4	22	00	110	200	2	73	20	00	17	20	20	404	1204	772	40	TUT	.210

# 2024 Stanford Baseball Opponent Game-by-Game for Stanford (as of May 13, 2024) Pitching (All games)

	Pitching (All games) De Opponent ip h r er bb so 2b 3b hr wp bk hbp dp ibb score w-l sv																		
Date	Opponent	ip	h	r	er	bb	so	2b	3b	hr	wp	bk	hbp	dp	ibb	score	w-l	sv	era
Feb 16	Cal State Fullerton	9.0	4	0	0	5	6	1	0	0	0	0	0	2	0	4-0	1-0	1	0.00
Feb 16	Cal State Fullerton	9.0	12	6	5	4	9	0	2	1	1	0	0	0	0	15-6	2-0	1	2.50
Feb 18	Cal State Fullerton	8.0	10	4	3	3	3	3	2	1	1	0	0	0	1	1-4	2-1	1	2.77
Feb 19	UNLV	9.0	11	8	8	3	5	2	0	1	0	0	2	0	0	10-8	3-1	1	4.11
Feb 23	Penn State	9.0	6	4	4	7	5	1	0	0	2	0	2	1	0	15-4	4-1	1	4.09
Feb 24	Penn State	7.0	7	2	2	1	3	0	0	1	0	0	0	1	0	13-2	5-1	2	3.88
Feb 25	Penn State	8.0	9	9	9	7	4	0	0	2	0	0	5	2	0	5-9	5-2	2	4.73
Feb 26	San Jose State	8.0	14	9	8	6	8	5	0	2	0	0	- 1	0	0	4-9	5-3	2	5.24
Mar 01	at Rice	9.0	9	6	4	6	10	1	0	1	1	0	2	1	1	2-6	5-4	2	5.09
Mar 02	at Rice	9.0	7	8	7	6	7	3	0	0	0	0	3	2	0	2-8	5-5	2	5.29
Mar 03	at Rice	9.0	5	4	3	3	11	1	0	1	0	0	2	1	1	3-4	5-6	2	5.07
Mar 05	at California	9.0	6	0	0	3	9	1	0	0	1	0	- 1	0	0	5-0	6-6	2	4.63
*Mar 08	at Washington	9.0	7	3	2	3	8	1	0	0	1	0	2	1	1	2-3	6-7	2	4.42
*Mar 09	at Washington	9.0	6	4	2	5	9	1	0	2	0	0	0	1	0	2-4	6-8	2	4.24
*Mar 10	at Washington	9.0	8	2	2	5	8	2	0	1	1	0	0	0	0	9-2	7-8	2	4.08
*Mar 15	USC	9.0	5	2	2	1	8	1	0	1	1	0	0	1	0	5-2	8-8	2	3.95
*Mar 16	USC	8.0	14	7	6	6	10	3	0	0	1	0	0	0	0	1-7	8-9	2	4.10
*Mar 17	USC	9.0	11	8	8	6	4	4	0	2	1	0	1	0	- 1	11-8	9-9	2	4.33
Mar 23	Creighton	9.0	7	2	2	3	5	0	0	0	1	0	0	2	0	3-2	10-9	3	4.20
Mar 24	Creighton	9.0	8	2	2	5	4	0	0	1	1	0	0	1	- 1	8-2	11-9	3	4.09
Mar 25	Creighton	8.0	11	6	6	4	8	0	0	0	1	1	- 1	1	0	3-6	11-10	3	4.20
*Mar 28	at Utah	9.0	5	2	2	2	6	1	0	0	1	0	0	1	0	3-2	12-10	4	4.10
*Mar 29	at Utah	9.0	12	5	3	3	8	3	0	0	1	0	2	1	0	7-5	13-10	5	4.05
*Mar 30	at Utah	11.0	22	13	11	2	7	5	0	3	0	0	2	1	0	6-13	13-11	5	4.31
Apr 01	at Texas Tech	11.0	15	9	6	7	17	6	0	1	1	0	- 1	1	0	10-9	14-11	5	4.34
Apr 02	at Texas Tech	9.0	14	12	12	7	7	3	1	4	5	0	2	1	0	15-12	15-11	5	4.64
*Apr 05	Washington State	8.1	8	5	5	3	7	1	0	1	1	1	2	0	0	3-5	15-12	5	4.66
*Apr 06	Washington State	8.0	10	3	3	2	5	3	0	2	0	0	0	2	0	1-3	15-13	5	4.62
*Apr 07	Washington State	11.0	11	7	6	4	3	3	0	1	0	0	- 1	1	0	9-7	16-13	5	4.63
Apr 08	Arizona	8.0	6	1	1	1	5	1	0	0	0	0	2	1	0	12-1	17-13	5	4.53
*Apr 12	at Oregon State	9.0	5	0	0	3	9	0	0	0	0	0	- 1	2	0	6-0	18-13	5	4.38
*Apr 13	at Oregon State	9.0	8	1	1	2	11	3	0	1	0	0	0	0	0	3-1	19-13	6	4.27
*Apr 14	at Oregon State	9.0	12	11	7	2	11	5	1	2	0	0	3	0	0	10-11	19-14	6	4.36
Apr 16	Sacramento State	8.0	18	12	11	3	8	8	0	0	0	0	1	0	0	8-12	19-15	6	4.57
*Apr 19	Oregon	8.0	14	19	15	9	8	4	0	4	1	0	1	0	0	7-19	19-16	6	4.89
*Apr 20	Oregon	9.0	11	5	4	5	5	1	0	3	1	0	1	1	0	17-5	20-16	6	4.86
*Apr 21	Oregon	8.0	13	10	9	4	4	3	0	3	1	0	2	0	0	7-10	20-17	6	4.99
Apr 23	at Santa Clara	9.0	8	2	2	4	13	2	0	0	1	2	1	1	0	4-2	21-17	7	4.91
*Apr 26	California	8.0	16	8	7	2	9	4	0	2	2	0	0	0	0	6-8	21-18	7	4.98
*Apr 27	California	8.0	19	15	15	5	11	0	0	4	2	0	0	0	1	6-15	21-19	7	5.25
*Apr 28	California	9.0	8	4	4	3	10	1	0	1	1	0	1	1	0	7-4	22-19	8	5.22
Apr 30	Santa Clara	8.0	10	7	6	5	5	3	0	0	1	0	2	1	1	6-7	22-20	8	5.25
*May 03	at Arizona	9.0	13	8	8	3	12	3	0	0	0	1	3	0	0	12-8	23-20	8	5.32
*May 04	at Arizona	9.0	5	0	0	0	7	0	0	0	1	0	0	1	0	5-0	24-20	8	5.19
*May 05	at Arizona	9.0	9	2	2	1	5	1	0	0	0	0	0	2	0	7-2	25-20	8	5.12
*May 10	Arizona State	9.0	7	1	0	4	13	1	0	0	0	0	0	1	0	13-1	26-20	8	5.01
*May 11	Arizona State	9.0	6	1	1	1	10	0	0	0	1	0	0	0	0	10-1	27-20	9	4.92
*May 12	Arizona State	9.0	15	7	7	3	7	2	1	2	0	0	1	0	0	16-7	28-20	9	4.97
May 13	at California	9.0	5	3	2	2	10	1	0	1	1	0	0	0	0	5-3	29-20	10	4.90
iviay 10	ut vallivitila	431.1	482	269	235	184	377	98	7	52	36	5	51	36	8	344-269	29-20	10	4.90

DATE OPPONENT	8110	<b>an</b>		_		90	90				/-SERIE					000	000/	0.5		an.				_	FI DO/
DATE OPPONENT 2/16-2/18 Cal State Fullerton 2/23-2/25 Penn State 3/1-3/3 at Rice 3/18-3/10 at Washington 3/15-3/17 USC 3/23-3/25 Creighton 3/28-3/30 at Utah 4/1-4/2 at Texas Tech 4/5-4/7 Washington State 4/19-4/21 #16 Oregon 4/26-4/28 California 5/3-5/5 at #21 Arizona 5/10-5/12 Arizona State	.260 .247 .221 .216 .303 .265 .328 .349 .279 .248 .355 .355 .257 .264	3 3 3 3 3 3 2 3 3 3 3 3 3 3 3 3 3 3 3 3	95 97 99 98 119 83 104 101 107 121 105	10 15 18 9 17 10 20 21 15 12 34 27 10	26 22 21 21 30 26 39 29 29 25 38 43 27 28	4 1 5 4 8 0 9 9 7 8 8 8 5 4 3	4 0 0 0 0 0 1 0 1 0 0	2 3 2 3 1 3 5 4 3 10 7	9 15 16 8 15 9 18 19 13 12 33 26 9	7B 44 32 32 34 47 29 57 55 48 44 76 69 31	\$16% 440 360 337 351 475 296 479 663 462 436 710 570 295 368	12 15 15 13 13 12 7 14 9 7 18 10 4		10 0 7 7 7 2 1 1 1 4 4 3 3 4 4 4 1 3 3 1 1	18 12 28 25 22 17 21 24 15 31 17 30 24 30	2 3 4 2 1 3 3 2 2 2 1 1 1 3		\$F 1 0 1 2 2 1 2 2 1 0 1 0	SH 2 0 4 4 3 2 1 1 2 2 1 1 0 0 0	SB 0 1 3 4 4 3 1 1 1 1 2 3 3 2 0 0	0 4 5 4 6 3 3 2 4 2 4 3 3	81 75 81 78 81 81 81 54 87 75 81 81	21 20 20 25 34 26 30 23 22 24 18 20 23 36	E 3 2 0 2 5 3 3 2 4 0 2 5 4 4 4	971 .979 1.000 .981 .958 .973 .974 .975 .965 1.000 .980 .953
DATE ODDONENT	EDA	W		ADD	re.	ee.	cun	CDO			-SERIE				en	าต	20	un	ΛD	DINUC	WD	UDN	DV	OEN.	сил
DATE OPPONENT 2/16-2/18 Cal State Fullerton 2/23-2/25 Penn State 3/1-3/3 at Rice 3/8-3/10 at Washington 3/15-3/17 USC 3/23-3/25 Creighton 3/28-3/30 at Utah 4/1-4/2 at Texas Tech 4/5-4/7 Washington State 4/12-4/14 at #5 Oregon State 4/19-4/21 #16 Oregon 4/26-4/28 California 5/3-5/5 at #21 Arizona 5/10-5/12 Arizona State	6.33 11.88 2.33 4.50 4.33 4.67 5.00 12.50 3.41 6.84 10.00 6.33 6.38 12.00	1 1 3 2 1 1 1 0 2 1 2 2 0 0	2 2 0 1 2 2 2 2 1 2 1 1 3	3 3 3 3 3 2 3 3 3 3 3 3 3 3 3 3 3 3 3 3	6S 3 3 3 3 3 3 3 2 3 3 3 3 3 3 3 3 3 3 3	0 0 0 0 0 0 0 0 0	SHO  O  O  O  O  O  O  O  O  O  O  O  O	CBO  O  O  O  O  O  O  O  O  O  O  O  O	1 0 2 2 0 1 0 0 1 1 1 1 1 0 0 0 0 0 0 0	27.0 25.0 27.0 26.0 27.0 27.0 27.0 27.0 29.0 25.0 27.0 27.0 27.0 24.0 27.0	27 31 13 23 24 22 26 24 21 22 40 39 31 46	20 33 7 13 17 14 16 25 13 19 31 19 24 39	19 33 7 13 13 14 15 25 11 19 30 19 17 36	11 28 17 15 13 11 14 17 14 23 13 12 15	37 31 38 29 21 37 22 16 41 28 30 23 23	9 4 4 7 4 7 2 1 3 3 7 11 11 9	3B 1 0 0 4 3 1 1 0 1 1 1 4 0	3 6 2 2 1 0 2 7 1 6 10 4 0 11	98 91 98 99 97 102 75 110 94 115 116 97	252 316 143 235 242 227 255 320 191 234 348 336 320 380	3 2 3 2 1 4 5 1 1 2 3 1 7	### 4 8 1 3 6 4 4 2 3 2 3 1 4 6	0 1 0 0 0 0 0 1 1 0 0	2 4 1 0 2 2 1 1 0 0 1 2 2 1	SHA  0 1 1 1 3 0 1 0 1 1 0 1 0 1 0 1 0 0 1 0 0 0 0
				_							SERIE								•					_	F1 B0/
	.280	<b>GP</b> 39	1341	206	<b>H</b> 375	<b>2B</b> 66	<b>3B</b> 6	HR 43	<b>RBI</b> 191	<b>TB</b> 582	<b>SLG</b> % .434			<b>IBP</b> 38	<b>SO</b> 290	<b>GDP</b> 28	.362	<b>SF</b> 12	<b>SH</b> 22	<b>SB</b> 25	<b>ATT</b> 42	<b>PO</b> 1035	<b>A</b> 319	<b>E</b> 37	FLD% .973
											SERIES					-	-								
	<b>ERA</b> 6.42	<b>W</b> 17	22	<b>APP</b> 39	<b>GS</b> 39	<b>CG</b> 0	<b>SHO</b> 0	<b>CBO</b>	<b>SV</b> 10	<b>IP</b> 345.0	<b>H</b> 365	<b>R</b> 265	<b>ER</b> 246	203	<b>SO</b> 384	2B 81		HR 48	1345	.271	<b>WP</b> 38	<b>HBP</b> 49	<b>BK</b> 3	<b>SFA</b> 18	<b>SHA</b> 13
	<b>AVG</b> .306	<b>GP</b> 10	<b>AB</b> 350	<b>R</b> 63	<b>H</b> 107	<b>2B</b> 32	<b>3B</b>	<b>HR</b> 9	<b>RBI</b> 59	MIDW TB 168	JEEK BI SLG% .480	ó BB	Н	I <b>BP</b> 13	<b>SO</b> 87	<b>GDP</b> 5	<b>OB</b> %	<b>SF</b> 7	<b>SH</b> 4	<b>SB</b>	<b>ATT</b> 17	<b>PO</b> 258	<b>A</b> 97	<u>Е</u> 14	<b>FLD%</b> .962
							0110	000			EEK PI					0.0	0.0	ш		D.IBUO	IMP.	upp	DI/	050	0118
	<b>ERA</b> 6.70	<u>W</u> 3	7	<b>APP</b> 10	<b>GS</b> 10	<b>CG</b> 0	<b>SHO</b> 0	<b>CBO</b>	<b>SV</b> 1	86.0	<b>H</b> 90	<b>R</b> 79	<b>ER</b> 64	<b>BB</b> 52	<b>SO</b> 80	2B 13		12	<b>AB</b> 341	.264	<b>WP</b> 15	<b>HBP</b> 17	<b>BK</b> 2	<b>SFA</b> 2	<u>SHA</u> 1
											/-MON														
MONTH February March April May	.279 .265 .318 .248	8 16 18 7	262 540 647 242	42 74 131 22	73 143 206 60	2B 12 27 51 8	3B 4 0 2 1	8 12 29 3	41 66 123 20	117 206 348 79	.381 .538 .326	36 63 71		18P 10 16 21 4	43 122 148 64	5 13 11 4	.384 .354 .399 .299	2 8 8 1	3 15 8 0	4 16 11 4	8 22 22 22 7	210 426 480 177	60 143 147 66	8 15 20 8	.971 .974 .969 .968
MONTH	ERA	w		АРР	GS	CG	SHO	CBO	MON sv	ITH-BY	-MONT	H PIT	CHIN ER	G BB	SO	2B	3B	HR	AB	B/AVG	WP	НВР	ВК	SFA	SHA
February March April May	8.10 4.12 6.97 8.85	3 8 9 0	5 8 9 7	8 16 18 7	8 16 18 7	0 0 0 0	0 0 0 0	0 0 0 0	1 5 5 0	70.0 142.0 160.0 59.0	82 112 175 86	67 72 137 68	63 65 124 58	44 75 98 38	83 158 166 57	15 24	4 9 5	10 7 31 12	283 512 639 252	.290 .219 .274 .341	7 16 16 14	19 19 19 17 11	2 0 2 1	6 6 5 3	1 7 3 3
HOME/ROAD/NEUTRAL	AVG	GP	AB	R	Н	2B	3B	HR	HOMI RBI	E-ROAL TB	NEUT)-NEUT			N <b>G</b> IBP	SO	GDP	OB%	SF	SH	SB	ATT	PO	А	E	FLD%
Home Road	.302 .261	29 20	997 694	174 95	301 181	55 43	5 2	35 17	163 87	471 279	.472 .402	115	1	26 25	192 185	16 17	.385 .345	10 9	12 14	20 15	35 24	780 513	247 169	37 14	.965 .980
				-	-						-NEUTI														
HOME/ROAD/NEUTRAL Home	<b>ERA</b> 7.06	<b>W</b> 13	<b>L</b> 16	<b>APP</b> 29	<b>GS</b> 29	<b>CG</b>	<b>SHO</b>	<b>CBO</b>	SV 6	1P 260.0	H 298	<b>R</b> 226	<b>ER</b> 204	BB 134	<b>SO</b> 280	<b>2B</b> 63		<b>HR</b> 40	<b>AB</b> 1044	<b>B/AVG</b> .285	<b>WP</b> 28	<b>HBP</b> 47	<b>BK</b> 3	<b>SFA</b> 15	<b>SHA</b> 7
Road	5.58	7	13	20	20	0	0	0	5	171.0	157	118	106	121	184			20	642	.245	25	19	2	5	7
DAY/NIGHT	AVG	GP	AB	R	Н	2B	3B	HR	RBI	DAY-N TB	IGHT B			IBP	SO	GDP	OB%	SF	SH	SB	ATT	PO	А	E	FLD%
Day Night	.292	32 17	1118 573	182 87	326 156	60 38	7 0	41 11	171 79	523 227	.468 .396	124		34 17	218 159	22 11	.376 .354	11 8	17 9	20 15	35 24	852 441	279 137	32 19	.972 .968
									ا	DAY-NI	GHT PI														
<u>Day/Night</u> Day	<b>ERA</b> 7.13	<b>W</b> 13	<b>L</b> 19	<b>APP</b> 32	<b>GS</b> 32	<b>CG</b>	<b>SHO</b>	<b>CBO</b>	<b>SV</b> 7	<b>IP</b> 284.0	H 318	<b>R</b> 242	<b>ER</b> 225	<b>BB</b> 166	<b>SO</b> 292	<b>2B</b> 67		HR 45	<b>AB</b> 1126	<b>B/AVG</b> .282	<b>WP</b> 32	<b>HBP</b> 52	<b>BK</b> 3	<b>SFA</b> 12	<b>SHA</b> 9
Night	5.20	7	10	17	17	0	0	0	4	147.0	137	102	85	89	172			15	560	.245	21	14	2	8	5

					GAME-BY	-GAME STARTE	RS BY POSITION	DN				
DATE	OPPONENT	Р	C	1B	2B	3B	SS	LF	CF	RF	DH	RESULT
2/16 (1)	Cal State Fullerton	Scott	M. Moore	Nati	Cobb	Becerra	Haskins	Sapien	MacDonald	Campbell	Saum	L, 0-4
2/16 (2)	Cal State Fullerton	Lim	Saum	Nati	Cobb	Springer	Becerra	Sapien	Hott	Campbell	M. Moore	L, 6-15
2/18	Cal State Fullerton	Dugan	M. Moore	Nati	Cobb	Becerra	Haskins	Sapien	MacDonald	Campbell	Saum	W, 4-1
2/19	UNLV	Fleischli	M. Moore	Nati	Cobb	Becerra	Haskins	MacDonald	Hott	Campbell	Sapien	L, 8-10
2/23	Penn State	Scott	M. Moore	Nati	Cobb	Becerra	Haskins	Sapien	MacDonald	Campbell	Saum	L, 4-15
2/24	Penn State	Lim	M. Moore	Larson	Cobb	Becerra	Haskins	Nati	MacDonald	Reynolds	Sapien	L, 2-13 (7)
2/25	Penn State	Dugan	M. Moore	Nati	Cobb	Becerra	Haskins	Lavin	MacDonald	Reynolds	Sapien	W, 9-5
2/26	San Jose State	T. Moore	Saum	Nati	Cobb	Becerra	Haskins	Lavin	MacDonald	Reynolds	M. Moore	W, 9-4
3/1	at Rice	Scott	M. Moore	Nati	Cobb	Becerra	Haskins	MacDonald	Hott	Reynolds	Lavin	W, 6-2
3/2	at Rice	Lim	M. Moore	Nati	Cobb	Becerra	Haskins	MacDonald	Hott	Reynolds	Lavin	W, 8-2
3/3	at Rice	Dugan	M. Moore	Nati	Cobb	Becerra	Haskins	MacDonald	Hott	Reynolds	Lavin	W, 4-3
3/5	at California	Keenan	M. Moore	Nati	Cobb	Becerra	Haskins	Lavin	MacDonald	Reynolds	Sapien	L, 0-5
3/8	at Washington	Scott	M. Moore	Nati	Cobb	Becerra	Haskins	MacDonald	Hott	Reynolds	Lavin	W, 3-2
3/9	at Washington	Lim	M. Moore	Nati	Cobb	Becerra	Haskins	MacDonald	Hott	Reynolds	Lavin	W, 4-2
3/10	at Washington	Dugan	M. Moore	Nati	Cobb	Becerra	Haskins	MacDonald	Hott	Reynolds	Sapien	L, 2-9
3/15	USC	Scott	M. Moore	Nati	Cobb	Becerra	Haskins	MacDonald	Hott	Reynolds	Lavin	L, 2-5
3/16	USC	Lim	M. Moore	Nati	Cobb	Becerra	Haskins	Sapien	Hott	Reynolds	Larson	W, 7-1
3/17	USC	Dugan	M. Moore	Nati	Cobb	Becerra	Haskins	MacDonald	Hott	Reynolds	Larson	L, 8-11
3/23	Creighton	Scott	M. Moore	Nati	Cobb	Becerra	Haskins	MacDonald	Hott	Reynolds	Larson	L, 2-3
3/24	Creighton	Lim	M. Moore	Nati	Cobb	Becerra	Haskins	MacDonald	Hott	Reynolds	Larson	L, 2-8
3/25	Creighton	Volchko	M. Moore	Nati	Cobb	Springer	Becerra	MacDonald	Campbell	Reynolds	Larson	W, 6-3
3/28	at Utah	Dugan	M. Moore	Nati	Cobb	Becerra	Haskins	MacDonald	Hott	Reynolds	Larson	L, 2-3
3/29	at Utah	Scott	M. Moore	Nati	Cobb	Becerra	Haskins	MacDonald	Campbell	Reynolds	Sapien	L, 5-7
3/30	at Utah	Lim	M. Moore	Nati	Cobb	Becerra	Haskins	Lavin	MacDonald	Reynolds	Sapien	W, 13-6 (11)
4/1	at Texas Tech	Keenan	M. Moore	Nati	Cobb	Becerra	Haskins	Lavin	MacDonald	Reynolds	Sapien	L, 9-10 (11)
4/2	at Texas Tech	Volchko	M. Moore	Nati	Cobb	Becerra	Haskins	Lavin	MacDonald	Reynolds	Sapien	L, 12-15
4/5	Washington State	Scott	M. Moore	Nati	Cobb	Becerra	Haskins	Lavin	MacDonald	Reynolds	Saum	W, 5-3
4/6	Washington State	Lim	M. Moore	Nati	Cobb	Becerra	Haskins	Lavin	MacDonald	Reynolds	Saum	W, 3-1
4/7	Washington State	Volchko	M. Moore	Nati	Cobb	Becerra	Haskins	Lavin	MacDonald	Reynolds	Saum	L, 7-9 (11)
4/8	Arizona	Speshyock	Saum	Nati	Cobb	Becerra	Haskins	MacDonald	Hott	Lavin	M. Moore	L, 1-12 (8)
4/12	at #5 Oregon State	Scott	M. Moore	Nati	Cobb	Becerra	Haskins	MacDonald	Hott	Lavin	Saum	L, 0-6
4/13	at #5 Oregon State	Lim	M. Moore	Larson	Cobb	Nati	Haskins	MacDonald	Hott	Lavin	Saum	L, 1-3
4/14	at #5 Oregon State	O'Harran	M. Moore	Larson	Cobb	Nati	Haskins	MacDonald	Hott	Lavin	Saum	W, 11-10
4/16	Sacramento State	Speshyock	Saum	Nati	Cobb	Becerra	Haskins	Lavin	Hott	Reynolds	Larson	W, 12-8
4/19	#16 Oregon	Scott	M. Moore	Larson	Cobb	Becerra	Haskins	MacDonald	Hott	Reynolds	Saum	W, 19-7
4/20	#16 Oregon	Lim	M. Moore	Larson	Cobb	Becerra	Haskins	Nati	Hott	MacDonald	Saum	L, 5-17
4/21	#16 Oregon	Dugan	M. Moore	Larson	Cobb	Becerra	Haskins	Nati	Hott	MacDonald	Saum	W, 10-7
4/23	at Santa Clara	Speshyock	M. Moore	Larson	Cobb	Becerra	Haskins	Nati	Hott	MacDonald	Saum	L, 2-4
4/26	California	Scott	M. Moore	Larson	Cobb	Becerra	Haskins	Nati	Hott	MacDonald	Sapien	W, 8-6
4/27	California	Lim	M. Moore	Larson	Cobb	Becerra	Haskins	Nati	Hott	MacDonald	Saum	W, 15-6
4/28	California	Speshyock	M. Moore	Larson	Cobb	Becerra	Haskins	Nati	Hott	MacDonald	Sapien	L, 4-7
4/30	Santa Clara	Volchko	M. Moore	Larson	Cobb	Becerra	Haskins	MacDonald	Hott	Nati	Blair	W, 7-6
5/3	at #21 Arizona	Scott	M. Moore	Larson	Cobb	Becerra	Haskins	MacDonald	Hott	Nati	Blair	L, 8-12
5/4	at #21 Arizona	Lim	M. Moore	Larson	Cobb	Becerra	Haskins	MacDonald	Hott	Nati	Lavin	L, 0-5
5/5	at #21 Arizona	Dugan	M. Moore	Nati	Cobb	Becerra	Haskins	MacDonald	Hott	Reynolds	Larson	L, 2-7
5/10	Arizona State	Scott	M. Moore	Larson	Cobb	Becerra	Haskins	MacDonald	Hott	Nati	Sapien	L, 1-13
5/11	Arizona State	Lim	M. Moore	Nati	Cobb	Becerra	Haskins	MacDonald	Hott	Reynolds	Larson	L, 1-10
5/12	Arizona State	Dugan	M. Moore	Nati	Cobb	Becerra	Haskins	MacDonald	Hott	Reynolds	Larson	L, 7-16
5/13	at California	Volchko	M. Moore	Larson	Cobb	Becerra	Haskins	MacDonald	Hott	Nati	Saum	L, 3-5

				GAN	ЛЕ-BY-GAME ST	ARTERS BY BAT	TING ORDER				
DATE	OPPONENT	1	2	3	4	5	6	7	8	9	RESULT
2/16 (1)	Cal State Fullerton	Cobb	Becerra	M. Moore	Haskins	Sapien	Nati	Saum	MacDonald	Campbell	L, 0-4
2/16 (2)	Cal State Fullerton	Cobb	Becerra	M. Moore	Sapien	Nati	Saum	Springer	Hott	Campbell	L, 6-15
2/18	Cal State Fullerton	Cobb	Becerra	M. Moore	Nati	Haskins	Sapien	Saum	Campbell	MacDonald	W, 4-1
2/19	UNLV	Cobb	Becerra	M. Moore	Nati	Haskins	Sapien	Hott	Campbell	MacDonald	L, 8-10
2/23	Penn State	Haskins	Cobb	M. Moore	Nati	Becerra	Sapien	Saum	Campbell	MacDonald	L, 4-15
2/24	Penn State	Haskins	Cobb	M. Moore	Nati	Larson	Becerra	Reynolds	Sapien	MacDonald	L, 2-13 (7)
2/25	Penn State	MacDonald	Nati	M. Moore	Haskins	Lavin	Becerra	Reynolds	Sapien	Cobb	W, 9-5
2/26	San Jose State	MacDonald	Nati	M. Moore	Haskins	Lavin	Becerra	Reynolds	Saum	Cobb	W, 9-4
3/1	at Rice	MacDonald	Nati	M. Moore	Haskins	Lavin	Becerra	Reynolds	Hott	Cobb	W, 6-2
3/2	at Rice	MacDonald	Nati	M. Moore	Haskins	Lavin	Becerra	Reynolds	Hott	Cobb	W, 8-2
3/3	at Rice	MacDonald	Nati	M. Moore	Haskins	Lavin	Becerra	Reynolds	Hott	Cobb	W, 4-3
3/5	at California	MacDonald	Nati	M. Moore	Haskins	Lavin	Becerra	Reynolds	Sapien	Cobb	L, 0-5
3/8	at Washington	MacDonald	M. Moore	Nati	Reynolds	Haskins	Lavin	Becerra	Hott	Cobb	W, 3-2
3/9	at Washington	MacDonald	M. Moore	Nati	Reynolds	Haskins	Lavin	Becerra	Hott	Cobb	W, 4-2
3/10	at Washington	MacDonald	M. Moore	Nati	Reynolds	Sapien	Haskins	Becerra	Hott	Cobb	L, 2-9
3/15	USC	MacDonald	M. Moore	Nati	Reynolds	Haskins	Lavin	Becerra	Hott	Cobb	L, 2-5
3/16	USC	Hott	Reynolds	Nati	M. Moore	Sapien	Larson	Becerra	Haskins	Cobb	W, 7-1
3/17	USC	MacDonald	Hott	M. Moore	Nati	Reynolds	Larson	Becerra	Haskins	Cobb	L, 8-11
3/23	Creighton	MacDonald	Hott	M. Moore	Nati	Larson	Reynolds	Becerra	Haskins	Cobb	L, 2-3
3/24	Creighton	M. Moore	Hott	MacDonald	Nati	Larson	Reynolds	Becerra	Haskins	Cobb	L. 2-8
3/25	Creighton	M. Moore	Nati	MacDonald	Reynolds	Larson	Becerra	Campbell	Cobb	Springer	W, 6-3
3/28	at Utah	M. Moore	Becerra	MacDonald	Nati	Larson	Reynolds	Hott	Haskins	Cobb	L. 2-3
3/29	at Utah	MacDonald	Cobb	M. Moore	Nati	Becerra	Sapien	Reynolds	Haskins	Campbell	L, 5-7
3/30	at Utah	Cobb	MacDonald	M. Moore	Nati	Lavin	Sapien	Becerra	Haskins	Reynolds	W, 13-6 (11)
4/1	at Texas Tech	Cobb	MacDonald	M. Moore	Nati	Lavin	Sapien	Becerra	Haskins	Reynolds	L, 9-10 (11)
4/2	at Texas Tech	Cobb	MacDonald	M. Moore	Nati	Lavin	Sapien	Becerra	Haskins	Reynolds	L, 12-15
4/5	Washington State	Cobb	MacDonald	M. Moore	Nati	Lavin	Saum	Becerra	Haskins	Reynolds	W, 5-3
4/6	Washington State	Cobb	MacDonald	M. Moore	Nati	Lavin	Saum	Becerra	Haskins	Reynolds	W, 3-1
4/7	Washington State	Cobb	MacDonald	M. Moore	Nati	Lavin	Saum	Becerra	Haskins	Reynolds	L, 7-9 (11)
4/8	Arizona	Cobb	MacDonald	M. Moore	Nati	Lavin	Saum	Becerra	Haskins	Hott	L, 1-12 (8)
4/12	at #5 Oregon State	Cobb	MacDonald	M. Moore	Nati	Lavin	Saum	Becerra	Haskins	Hott	L, 0-6
4/13	at #5 Oregon State	Cobb	MacDonald	M. Moore	Nati	Lavin	Saum	Larson	Haskins	Hott	L, 1-3
4/13	at #5 Oregon State	Hott	MacDonald	M. Moore	Nati	Larson	Saum	Lavin	Haskins	Cobb	L, 1-3 W. 11-10
4/14	Sacramento State	Hott	Becerra	Nati	Larson	Saum	Lavin	Reynolds	Haskins	Cobb	W, 11-10 W, 12-8
4/10	#16 Oregon	Cobb	Hott	MacDonald	M. Moore	Larson	Saum	Becerra	Haskins		W, 12-0 W. 19-7
4/19	#16 Oregon	Cobb	Hott	MacDonald	M. Moore	Nati		Saum	Haskins	Reynolds	u, 19-7 L, 5-17
	•			MacDonald			Larson			Becerra	L, 3-17 W. 10-7
4/21	#16 Oregon	Cobb	Hott		M. Moore	Nati Nati	Larson	Saum	Haskins	Becerra	, -
4/23 4/26	at Santa Clara	Cobb	Hott	MacDonald	M. Moore	Nati Nati	Larson	Saum	Haskins	Becerra	L, 2-4
	California	Cobb	Hott	MacDonald	M. Moore	Nati	Larson	Sapien	Haskins	Becerra	W, 8-6
4/27	California	Cobb	Hott	MacDonald	M. Moore	Nati	Larson	Saum	Haskins	Becerra	W, 15-6
4/28	California	Cobb	Hott	MacDonald	M. Moore	Nati	Larson	Sapien	Haskins	Becerra	L, 4-7
4/30	Santa Clara	Cobb	Hott	MacDonald	M. Moore	Nati	Larson	Blair	Haskins	Becerra	W, 7-6
5/3	at #21 Arizona	Cobb	Hott	MacDonald	M. Moore	Nati	Larson	Blair	Haskins	Becerra	L, 8-12
5/4	at #21 Arizona	Cobb	Hott	MacDonald	M. Moore	Nati	Larson	Haskins	Lavin	Becerra	L, 0-5
5/5	at #21 Arizona	Cobb	Hott	MacDonald	M. Moore	Nati	Larson	Haskins	Reynolds	Becerra	L, 2-7
5/10	Arizona State	Cobb	Hott	MacDonald	M. Moore	Nati	Larson	Sapien	Haskins	Becerra	L, 1-13
5/11	Arizona State	Cobb	Hott	MacDonald	M. Moore	Nati	Larson	Reynolds	Haskins	Becerra	L, 1-10
5/12	Arizona State	Cobb	Hott	MacDonald	M. Moore	Nati	Larson	Reynolds	Haskins	Becerra	L, 7-16
5/13	at California	Cobb	MacDonald	Nati	M. Moore	Larson	Becerra	Saum	Haskins	Hott	L. 3-5



# 2024 Stanford Baseball Overall Statistics for Stanford (as of May 13, 2024) (All games Sorted by Batting avg)



Record: 20-29 Home: 13-16 Away: 7-13 Pac-12: 11-16

Player	avg	gp-gs	ab	r	h	2b	3b	hr	rbi	tb	slg%	bb	hp	so	gdp	ob%	sf	sh	sb-att	ро	a	е	fld%
22 MacDonald, Cort	.330	47-46	185	32	61	6	1	3	27	78	.422	19	3	35	4	.397	2	1	11-16	95	0	2	.979
6 Nati, Jimmy	.317	48-48	189	27	60	19	1	8	40	105	.556	12	10	38	2	.381	4	0	5-7	292	19	4	.987
13 Hott, Ethan	.309	43-34	136	23	42	9	0	0	11	51	.375	16	2	19	3	.390	0	5	4-7	73	1	1	.987
1 Cobb, Owen	.308	49-49	201	32	62	14	2	7	31	101	.502	13	2	41	3	.355	1	6	6-9	83	126	2	.991
2 Becerra, Temo	.297	48-47	165	25	49	6	1	0	15	57	.345	10	7	27	4	.357	3	6	1-2	31	62	11	.894
5 Haskins, Trevor	.293	48-47	174	24	51	14	1	6	27	85	.489	8	7	41	2	.342	4	4	1-3	52	108	10	.941
21 Saum, Charlie	.286	26-19	77	13	22	2	0	8	19	48	.623	6	1	22	1	.345	0	2	0-3	36	4	0	1.000
16 Larson, Brandon	.273	35-25	99	10	27	5	0	4	17	44	.444	9	2	36	2	.345	0	0	1-1	98	13	3	.974
10 Moore, Malcolm	.253	48-48	170	36	43	7	0	13	31	89	.524	39	7	31	4	.408	2	0	0-2	430	37	3	.994
27 Reynolds, Brady	.217	34-29	92	15	20	6	0	2	13	32	.348	16	6	30	2	.365	1	0	4-6	33	1	2	.944
44 Blair, Brett	.357	16-2	14	3	5	2	0	0	0	7	.500	1	0	5	0	.400	0	0	0-0	0	0	0	.000
15 Hampton, Champ	.286	9-0	7	1	2	1	0	0	1	3	.429	0	0	2	0	.286	0	0	0-0	0	0	0	.000
39 Sapien, Jake	.246	24-17	57	6	14	2	0	0	8	16	.281	16	0	16	2	.411	0	2	1-1	6	0	1	.857
11 Lavin, Luke	.206	25-21	68	9	14	3	0	0	6	17	.250	12	3	16	3	.345	1	0	0-0	20	0	0	1.000
4 Campbell, Saborn	.188	25-7	32	9	6	2	1	0	1	10	.313	4	1	9	1	.297	0	0	1-2	17	1	0	1.000
33 Springer, Gabe	.160	17-2	25	4	4	0	0	1	3	7	.280	3	0	9	0	.241	1	0	0-0	3	5	2	.800
Totals	.285	49	1691	269	482	98	7	52	250	750	.444	184	51	377	33	.369	19	26	35-59	1293	416	51	.971
Opponents	.270	49	1686	344	455	94	22	60	321	773	.458	255	66	464	26	.383	20	14	49-74	1294	442	45	.975

LOB - Team (408), Opp (404). DPs turned - Team (35), Opp (36). IBB - Team (8), Moore, M 6, MacDonald, C 1, Nati, J 1, Opp (2). Picked off - MacDonald, C 2, Moore, M 1, Hott, E 1, Reynolds, B 1.

#### (All games Sorted by Earned run avg)

Player	era	w-l	арр	gs	cg	sho	sv	ip	h	r	er	bb	so	2b	3b	hr	b/avg	wp	hp	bk	sfa	sha
42 Lim, Christian	4.35	4-6	13	13	0	0/0	0	72.1	64	35	35	30	80	18	3	6	.239	4	8	1	2	1
28 Scott, Matt	5.27	4-8	13	13	0	0/0	0	71.2	64	48	42	29	96	20	4	10	.234	8	5	0	3	2
34 Moore, Trevor	5.36	3-0	24	1	0	0/0	1	50.1	59	35	30	22	50	10	2	6	.289	2	3	0	4	2
25 Dugan, Nick	6.94	3-4	15	9	0	0/0	2	59.2	75	49	46	26	55	15	4	9	.306	4	10	0	1	2
23 Bruno, Jaden	0.00	0-0	3	0	0	0/0	0	3.2	3	0	0	2	4	0	0	0	.231	1	1	0	0	0
12 O'Harran, Toran	4.75	1-3	21	1	0	0/0	6	36.0	30	19	19	25	47	6	1	6	.226	4	3	1	3	1
19 Volchko, Joey	6.63	1-1	19	5	0	0/0	1	36.2	39	30	27	34	44	4	2	2	.281	9	3	0	2	2
24 Keenan, Aidan	6.75	0-1	5	2	0	0/0	1	6.2	4	5	5	10	7	0	1	1	.174	1	2	0	0	0
30 Speshyock, Ryan	7.63	0-4	16	4	0	0/0	0	30.2	28	31	26	25	31	8	0	5	.233	9	10	0	0	0
18 Thomas, Kassius	9.69	1-1	21	0	0	0/0	0	26.0	34	34	28	24	21	5	0	3	.324	7	11	1	2	2
40 Reimers, Ben	12.16	3-1	20	0	0	0/0	0	30.1	45	41	41	20	25	7	5	10	.341	1	4	2	1	2
50 Nalu, Gavin	20.25	0-0	2	0	0	0/0	0	1.1	1	3	3	3	1	0	0	0	.200	0	2	0	0	0
20 Fleischli, Nathan	20.65	0-0	6	1	0	0/0	0	5.2	9	14	13	5	3	1	0	2	.360	3	4	0	2	0
Totals	6.47	20-29	49	49	0	0/0	11	431.0	455	344	310	255	464	94	22	60	.270	53	66	5	20	14
Opponents	4.90	29-20	49	49	1	4/3	10	431.1	482	269	235	184	377	98	7	52	.285	36	51	5	19	26

PB - Team (6), Moore, M 5, Saum, C 1, Opp (4). Pickoffs - Team (6), Lim, C 4, Saum, C 2, Opp (5). SBA/ATT - Moore, M (47-67), Scott, M (11-14), Lim, C (5-12), Dugan, N (5-9), Volchko, J (4-8), Thomas, K (7-7), Reimers, B (6-6), O'Harran, T (3-5), Moore, T (4-5), Speshyock, R (2-4), Bruno, J (2-3), Saum, C (1-2), Keenan, A (0-1).



# 2024 Stanford Baseball Conference statistics for Stanford (as of May 12, 2024) (Pac-12 games only Sorted by Batting avg)



Record: 11-16 Home: 7-8 Away: 4-8 Pac-12: 11-16

Player	avg	gp-gs	ab	r	h	2b	3b	hr	rbi	tb	slg%	bb	hp	so	gdp	ob%	sf	sh	sb-att	ро	a	e	fld%
1 Cobb, Owen	.357	27-27	115	17	41	12	0	3	17	62	.539	5	1	23	0	.388	0	4	3-5	41	74	2	.983
13 Hott, Ethan	.356	26-22	90	14	32	6	0	0	7	38	.422	8	1	11	1	.414	0	2	3-6	50	1	1	.981
2 Becerra, Temo	.318	26-25	88	11	28	5	1	0	5	35	.398	4	2	16	3	.358	1	3	0-1	21	31	6	.897
6 Nati, Jimmy	.308	26-26	104	19	32	8	0	8	24	64	.615	5	6	20	2	.368	2	0	4-5	155	9	1	.994
22 MacDonald, Cort	.304	27-26	112	17	34	3	1	2	15	45	.402	10	1	22	2	.366	0	0	4-7	57	0	1	.983
5 Haskins, Trevor	.289	27-27	97	15	28	7	0	5	17	50	.515	3	3	22	0	.321	3	2	1-2	32	59	6	.938
16 Larson, Brandon	.279	21-17	68	6	19	2	0	3	14	30	.441	5	1	24	0	.338	0	0	1-1	71	10	1	.988
10 Moore, Malcolm	.263	27-27	99	25	26	4	0	8	17	54	.545	22	4	17	3	.413	1	0	0-1	247	17	1	.996
27 Reynolds, Brady	.160	19-16	50	6	8	1	0	1	7	12	.240	9	2	17	1	.306	1	0	2-2	15	1	2	.889
44 Blair, Brett	.333	9-1	6	2	2	0	0	0	0	2	.333	1	0	3	0	.429	0	0	0-0	0	0	0	.000
15 Hampton, Champ	.333	4-0	3	1	1	1	0	0	1	2	.667	0	0	1	0	.333	0	0	0-0	0	0	0	.000
39 Sapien, Jake	.320	10-7	25	3	8	2	0	0	5	10	.400	7	0	8	1	.469	0	2	0-0	0	0	0	.000
21 Saum, Charlie	.275	13-10	40	8	11	1	0	4	7	24	.600	3	0	14	1	.326	0	1	0-0	0	0	0	.000
4 Campbell, Saborn	.167	13-1	12	5	2	2	0	0	0	4	.333	1	1	4	1	.286	0	0	0-0	4	1	0	1.000
11 Lavin, Luke	.162	13-11	37	1	6	2	0	0	4	8	.216	3	1	10	1	.238	1	0	0-0	11	0	0	1.000
33 Springer, Gabe	.154	10-0	13	3	2	0	0	1	2	5	.385	3	0	3	0	.313	0	0	0-0	2	1	1	.750
Totals	.292	27	959	153	280	56	2	35	142	445	.464	89	23	215	16	.363	9	14	18-30	717	232	29	.970
Opponents	.286	27	952	191	272	57	12	37	179	464	.487	136	32	241	12	.390	9	11	35-50	721	243	23	.977

LOB - Team (220), Opp (232). DPs turned - Team (19), Opp (17). IBB - Team (3), Moore, M 3, Opp (2). Picked off - MacDonald, C 2, Hott, E 1, Moore, M 1.

#### (Pac-12 games only Sorted by Earned run avg)

Player	era	w-l	арр	gs	cg	sho	sv	ip	h	r	er	bb	so	2b	3b	hr	b/avg	wp	hp	bk	sfa	sha
42 Lim, Christian	4.67	3-4	9	9	0	0/0	0	54.0	51	28	28	24	51	12	2	5	.254	3	5	1	1	1
34 Moore, Trevor	5.00	2-0	13	0	0	0/0	0	27.0	30	17	15	14	26	5	0	5	.278	1	1	0	2	1
28 Scott, Matt	5.66	3-5	9	9	0	0/0	0	49.1	50	36	31	19	61	15	3	7	.255	7	4	0	3	2
25 Dugan, Nick	8.84	0-4	10	6	0	0/0	1	38.2	55	41	38	19	30	11	3	7	.331	4	7	0	0	1
23 Bruno, Jaden	0.00	0-0	1	0	0	0/0	0	2.0	1	0	0	0	1	0	0	0	.167	0	1	0	0	0
24 Keenan, Aidan	0.00	0-0	1	0	0	0/0	0	1.2	0	0	0	3	1	0	0	0	.000	0	0	0	0	0
12 O'Harran, Toran	3.38	1-2	14	1	0	0/0	4	26.2	22	10	10	16	35	4	0	5	.220	3	3	0	0	1
30 Speshyock, Ryan	5.62	0-1	5	1	0	0/0	0	8.0	9	5	5	6	11	3	0	0	.290	3	1	0	0	0
19 Volchko, Joey	9.39	0-0	8	1	0	0/0	1	7.2	10	8	8	9	8	1	1	0	.345	2	2	0	1	2
20 Fleischli, Nathan	13.50	0-0	2	0	0	0/0	0	2.2	4	5	4	2	1	0	0	2	.333	2	1	0	1	0
18 Thomas, Kassius	16.39	0-0	11	0	0	0/0	0	9.1	17	19	17	12	6	4	0	0	.405	0	6	1	1	2
40 Reimers, Ben	16.50	2-0	10	0	0	0/0	0	12.0	23	22	22	12	10	2	3	6	.411	1	1	0	0	1
Totals	6.51	11-16	27	27	0	0/0	6	239.0	272	191	173	136	241	57	12	37	.286	26	32	2	9	11
Opponents	4.94	16-11	27	27	1	2/1	5	240.1	280	153	132	89	215	56	2	35	.292	18	23	2	9	14

PB - Team (3), Moore,M 3, Opp (1). Pickoffs - Team (4), Lim,C 4, Opp (4). SBA/ATT - Moore,M (34-45), Scott,M (9-11), Lim,C (3-9), Dugan,N (4-7), Reimers,B (6-6), Thomas,K (5-5), O'Harran,T (2-4), Moore,T (3-3), Volchko,J (2-2), Speshyock,R (1-2), Bruno,J (0-1).

# Stanford

# 2024 Stanford Baseball Individual Season/Career Summary for Stanford (as of May 13, 2024) (All games Sorted by Batting avg)



																						_
	Sb-Att	11-16	2-2	4-7	14-20	2-3	<del>1</del> -	0-3	<del>-</del> -	3-6	4-6	0-0	9	<del>-</del>	0-0	2-2	0-0					
	_	37			,							2	7	43	16	56	တ					
	Hbp	က	12	7	9	œ	œ	က	7	7	9	0	0	_	က	_	0					
		70	17	16	78	19	တ	9	တ	9	16	_	0	90	12	=	က					
	RB E	28	46	7	29	22	37	22	17	94	73	0	_	24	9	4	က					
	뚶	က	œ	0	13	7	œ	œ	4	28	7	0	0	က	0	0	_					
EER	2B 3B	_	_	0	2	_	_	0	0	0	0	0	0	_	0	7	0				Ę	CAREER
CAR	2B	9	20	တ	24	9	15	4	2	27	9	7	_	_	က	7	0				2	S A A
	Ŧ	62	92	42	139	29	28	58	27	123	20	2	7	42	14	18	4					
	<b>∝</b>	33	36	23	8	37	53	17	10	98	15	4	<u>_</u>	22	တ	22	4					
	AB	189	233	136	464	222	212	112	66	427	92	16	7	120	89	83	22					
	G-GS	57-46	71-56	43-34	142-118	76-58	70-54	55-27	35-25	12-112	34-29	18-2	0-6	57-44	25-21	58-20	17-2					
		_			_					_	.217	.313	.286	.280	.206	.202	.160			,	(g)	
	Sb-Att	-16			၅	-2	ကု	က္	<u>-</u>	-5	4-6	<u> </u>	으	<u>-</u>	<u></u>	-5	으	35-59	-74		games Sorted by Earned run avg)	
	so sb	ľ			41 6										16 0		_				=arne(	
					7 7												0	1 377			ed by I	
	BB Hbp				13										12			184 5			S Sort	
		27	40	7	31	15	27	19	17	31	13	0	_	∞	9	_		250 1			II game	
	품	က	∞	0	7	0	9	∞	4	3	7	0	0	0	0	0		52 ,		•	<b>⋖</b>	
SON	3B F	_	<del>-</del>	0	7	<del>-</del>	<del>-</del>	0	0	0	0	0	0	0	0	<del>-</del>	0		22		3	
SEA!	2B 3B	9	19	တ	14	9	14	7	2	_	9	7	<u>_</u>	7	က	7	0	98	94		0 1 0	SEASON SEASON
	Ŧ	61	09	42	62	49	21	22	27	43	20	2	7	14	14	9	4	482	455			
	œ	32	27	23	32	22	24	13	10	36	15	က	_	9	တ	တ	4	269	344			
	AB	185	189	136	201	165	174	77	66	170	92	14	7	22	89	32	22	1691	1686			
	3-GS	47-46	48-48	43-34	49-49	48-47	48-47	26-19	35-25	48-48	34-29	16-2	0-6	24-17	25-21	25-7		49-49				
	Avg	.330	.317	309	308	.297	.293	.286	.273	.253	.217	.357	.286	.246	.206	.188	.160	.285	.270			
																					-	
	Player	22 MacDonald, Cort	6 Nati, Jimmy	13 Hott, Ethan	1 Cobb, Owen	2 Becerra, Temo	5 Haskins, Trevor	21 Saum, Charlie	16 Larson, Brandon	10 Moore, Malcolm	27 Reynolds, Brady	44 Blair, Brett	15 Hampton, Champ	39 Sapien, Jake	11 Lavin, Luke	4 Campbell, Saborn	33 Springer, Gabe	Totals	Opponents			

 _						SEASON	Z	All gan	nes So	rted by	, Earne	games Sorted by Earned run avg)	vg)					ZA E	ARFER						
ERA	\ \	App	GS	S	Sho	S	<u>-</u>	Ŧ	2	E	BB	So		<b>∀-</b>	App	GS C	CG Sho		, , ,	۵					0
4.35	4-6	13		0	0	0	72.1	64	32	32	30	80	4.35	4-6	1						64	35	35	30 8	80
5.27	4-8	13	13	0	0	0	71.2	64	48	42	29	96		9-13		25	0	0	1 13	`					80
5.36	3-0	24	_	0	0	<del>-</del>	50.1	29	32	30	22	20		3-1	32	7	0	0	1	57.0					<u>∞</u>
6.94	3-4	15	6	0	0	7	59.2	75	49	46	56	22		4-4		16	0	0	3 12	`	`				<sub>∞</sub>
												•													
0.00	0-0	က	0	0	0	0	3.2	က	0	0	7	4	0.00	0-0	က	0	0	0	0	3.2					4
4.75	1-3	21	_	0	0	9	36.0	8	19	19	52	47	96.9	2-4	38	7	0								2
6.63	<del>-</del>	19	2	0	0	<u>_</u>	36.2	33	30	27	34	44	6.63	<del>-</del>	19	2	0	0	1		39	30	27	34 4	44
6.75	0-1	2	7	0	0	_	6.2	4	2	2	10	7	6.75	0-1	2	7	0								7
7.63	0-4	16	4	0	0	0	30.2	58	31	56	22	31	7.63	0-4	16	4	0		0 3						<del>~</del>
9.69	<del>-</del>	21	0	0	0	0	26.0	34	34	78	24	71	69.6	<del>-</del>	21	0	0								<u>~</u>
12.16		20	0	0	0	0	30.1	45	41	41	20	25	12.16	3 <del>.</del> 1	20	0	0								5
20.25		2	0	0	0	0	7.	<u>_</u>	က	က	က	_	20.25	9	7	0	0								_
20.65		9	_	0	0	0	5.2	6	14	13	2	က	8.05	0-0	28	က	0								က
6.47	20-29	49	49	0	0	11	431.0	455	344	310	255	464													
4.90	29-20	49	49	_	4	9	431.1	482	269	235	184	377													



#### 2024 Stanford Baseball Game Results for Stanford (as of May 13, 2024) (All games)



Date	Opponent		Score	Inns	Overall	Pac-12	Pitcher of record	Attend	Time
Feb 16, 2024	CAL STATE FULLERTON-1	L	0-4	9	0-1-0	0-0-0	Scott,M (L 0-1)	1458	2:33
Feb 16, 2024	CAL STATE FULLERTON-2	L	6-15	9	0-2-0	0-0-0	Lim,C (L 0-1)	1547	3:30
Feb 18, 2024	CAL STATE FULLERTON	W	4-1	9	1-2-0	0-0-0	Dugan,N (W 1-0)	1328	2:45
Feb 19, 2024	UNLV	L	8-10	9	1-3-0	0-0-0	Reimers,B (L 0-1)	1085	2:58
Feb 23, 2024	PENN STATE	L	4-15	9	1-4-0	0-0-0	Scott,M (L 0-2)	1217	3:35
Feb 24, 2024	PENN STATE	L	2-13	7	1-5-0	0-0-0	Lim,C (L 0-2)	1487	2:18
Feb 25, 2024	PENN STATE	W	9-5	9	2-5-0	0-0-0	Dugan,N (W 2-0)	1244	3:21
Feb 26, 2024	SAN JOSE STATE	W	9-4	9	3-5-0	0-0-0	Reimers,B (W 1-1)	927	2:56
Mar 01, 2024	at Rice	W	6-2	9	4-5-0	0-0-0	Scott,M (W 1-2)	2341	3:00
Mar 02, 2024	at Rice	W	8-2	9	5-5-0	0-0-0	Lim,C (W 1-2)	2727	2:37
Mar 03, 2024	at Rice	W	4-3	9	6-5-0	0-0-0	Dugan,N (W 3-0)	2740	2:38
Mar 05, 2024	at California	L	0-5	9	6-6-0	0-0-0	Keenan,A (L 0-1)	700	2:29
* Mar 08, 2024	at Washington	W	3-2	9	7-6-0	1-0-0	Scott,M (W 2-2)	1130	2:55
* Mar 09, 2024	at Washington	W	4-2	9	8-6-0	2-0-0	Moore,T (W 1-0)	1198	2:54
* Mar 10, 2024	at Washington	L	2-9	9	8-7-0	2-1-0	Dugan,N (L 3-1)	982	3:22
* Mar 15, 2024	USC	L	2-5	9	8-8-0	2-2-0	Scott,M (L 2-3)	1616	2:45
* Mar 16, 2024	USC	W	7-1	9	9-8-0	3-2-0	Lim,C (W 2-2)	1677	3:02
* Mar 17, 2024	USC	L	8-11	9	9-9-0	3-3-0	O'Harran,T (L 0-1)	2316	3:47
Mar 23, 2024	CREIGHTON	L	2-3	9	9-10-0	3-3-0	Scott,M (L 2-4)	1244	2:26
Mar 24, 2024	CREIGHTON	L	2-8	9	9-11-0	3-3-0	O'Harran,T (L 0-2)	1342	3:16
Mar 25, 2024	CREIGHTON	W	6-3	9	10-11-0	3-3-0	Moore,T (W 2-0)	1048	2:53
* Mar 28, 2024	at Utah	L	2-3	9	10-12-0	3-4-0	Dugan,N (L 3-2)	1531	2:27
* Mar 29, 2024	at Utah	L	5-7	9	10-13-0	3-5-0	Scott,M (L 2-5)	1554	3:30
* Mar 30, 2024	at Utah	W	13-6	(11)	11-13-0	4-5-0	O'Harran,T (W 1-2)	1576	3:53
Apr 01, 2024	at Texas Tech	L	9-10	(11)	11-14-0	4-5-0	Thomas,K (L 0-1)	3537	4:00
Apr 02, 2024	at Texas Tech	L	12-15	9	11-15-0	4-5-0	Volchko,J (L 0-1)	3213	3:25
* Apr 05, 2024	WASHINGTON STATE	W	5-3	9	12-15-0	5-5-0	Reimers,B (W 2-1)	1255	3:22
* Apr 06, 2024	WASHINGTON STATE	W	3-1	9	13-15-0	6-5-0	Lim,C (W 3-2)	1510	2:23
* Apr 07, 2024	WASHINGTON STATE	L	7-9	(11)	13-16-0	6-6-0	Dugan,N (L 3-3)	1306	3:57
Apr 08, 2024	ARIZONA	L	1-12	8	13-17-0	6-6-0	Speshyock,R (L 0-1)	1084	2:37
* Apr 12, 2024	at #5 Oregon State	L	0-6	9	13-18-0	6-7-0	Scott,M (L 2-6)	3617	2:36
* Apr 13, 2024	at #5 Oregon State	L	1-3	9	13-19-0	6-8-0	Lim,C (L 3-3)	3899	3:16
* Apr 14, 2024	at #5 Oregon State	W	11-10	9	14-19-0	7-8-0	Reimers,B (W 3-1)	3830	3:15
Apr 16, 2024	SACRAMENTO STATE	W	12-8	9	15-19-0	7-8-0	Thomas,K (W 1-1)	1140	2:55
* Apr 19, 2024	#16 OREGON	W	19-7	9	16-19-0	8-8-0	Scott,M (W 3-6)	2377	3:15
* Apr 20, 2024	#16 OREGON	L	5-17	9	16-20-0	8-9-0	Lim,C (L 3-4)	1958	3:00
* Apr 21, 2024	#16 OREGON	W	10-7	9	17-20-0	9-9-0	Moore,T (W 3-0)	2031	3:06
Apr 23, 2024	at Santa Clara	L	2-4	9	17-21-0	9-9-0	Speshyock,R (L 0-2)	582	2:49
* Apr 26, 2024	CALIFORNIA	W	8-6	9	18-21-0	10-9-0	Scott,M (W 4-6)	2043	3:16
* Apr 27, 2024	CALIFORNIA	W	15-6	9	19-21-0	11-9-0	Lim,C (W 4-4)	1865	3:09
* Apr 28, 2024	CALIFORNIA	L	4-7	9	19-22-0	11-10-0	Speshyock,R (L 0-3)	2490	3:17
Apr 30, 2024	SANTA CLARA	W	7-6	9	20-22-0	11-10-0	Volchko,J (W 1-1)	1113	2:42
* May 03, 2024	at #21 Arizona	L	8-12	9	20-23-0	11-11-0	Scott,M (L 4-7)	4027	3:38
* May 04, 2024	at #21 Arizona	L	0-5	9	20-24-0	11-12-0	Lim,C (L 4-5)	3933	2:54
* May 05, 2024	at #21 Arizona	L	2-7	9	20-25-0	11-13-0	Dugan,N (L 3-4)	2634	2:28
	ARIZONA STATE	L	1-13	9	20-26-0	11-14-0	Scott,M (L 4-8)	1898	3:23
* May 10, 2024									
* May 10, 2024 * May 11, 2024	ARIZONA STATE	L	1-10	9	20-27-0	11-15-0	Lim,C (L 4-6)	1786	2:51
	ARIZONA STATE ARIZONA STATE	L L	1-10 7-16	9	20-27-0 20-28-0	11-15-0 11-16-0	Lim,C (L 4-6) O'Harran,T (L 1-3)	1786 1818	2:51 3:20



#### 2024 Stanford Baseball **Stanford at California** May 13, 2024 at Berkeley, Calif. (Stu Gordon Stadium)





#### 2024 Stanford Baseball **Arizona State at Stanford** May 12, 2024 at Stanford, Calif. (Sunken Diamond)



Stanford 3 (20-29)

lifor			

Player	ab	r	h	rbi	bb	so	ро	a	lob	Player	ab	r	h	rbi	bb	so	ро	a	lob
Cobb, Owen 2b	4	0	0	0	0	0	2	2	0	Advincula, Jarren 2b	4	0	0	0	1	2	0	2	3
MacDonald, Cort If	4	1	1	0	0	1	1	0	0	Moutzouridis,PJ ss	5	0	0	0	0	3	2	4	3
Nati, Jimmy rf	3	0	1	1	1	2	3	0	0	Lomavita,Caleb c	4	1	1	0	0	0	10	2	0
Moore, Malcolm c	3	0	0	0	1	2	9	0	0	Green Jr.,Rodney cf	3	1	1	1	2	1	0	0	0
Larson, Brandon 1b	4	0	0	0	0	2	6	0	2	Schulze,Peyton 1b	4	0	1	1	1	0	12	0	3
Becerra, Temo 3b	4	1	1	0	0	2	0	2	0	Gwynn,Seth rf	3	1	0	0	1	1	0	0	1
Saum, Charlie dh	3	1	1	2	0	0	0	0	0	Handron,Max 3b	4	1	2	0	0	1	1	5	0
Haskins, Trevorss	3	0	1	0	0	1	2	3	0	Burden, Jag If	4	0	2	1	0	1	2	0	2
Hott, Ethan cf	3	0	0	0	0	0	1	0	1	Smaldino,Dominic dh	3	1	2	2	1	1	0	0	0
Volchko, Joey p	0	0	0	0	0	0	0	0	0	Galan,Andres p	0	0	0	0	0	0	0	0	0
Speshyock, Ryan p	0	0	0	0	0	0	0	0	0	Turkington, Austin p	0	0	0	0	0	0	0	0	0
Bruno, Jaden p	0	0	0	0	0	0	0	0	0	Boone,Oliver p	0	0	0	0	0	0	0	0	0
Totals	31	3	5	3	2	10	24	7	3	Totals	34	5	9	5	6	10	27	13	12

Score by Innings

E - Lomavita,C(5); Schulze,P(7). LOB - Cardinal 3; CAL 12. 2B - MacDonald,C(6); Green Jr.,R(12); Schulze,P(20). HR - Saum,C(8); Smaldino,D(2). HBP - Lomavita,C. SB - MacDonald,C(11); Nati,J(5); Advincula,J(6); Lomavita.C(12): Gwynn.S(9), CS - Moore.M(2).

Stanford	ip	h	r	er	bb	SO	ab	bf	np	California	ip	h	r	er	bb	SO.	ab	bf	np
Volchko, Joey	5.0	5	2	2	4	4	20	24	88	Galan,Andres	4.2	5	3	2	1	5	20	21	71
Speshyock, Ryan	2.1	3	3	3	2	5	11	14	58	Turkington, Austin	2.1	0	0	0	1	0	5	6	29
Bruno, Jaden	0.2	1	0	0	0	1	3	3	12	Boone,Oliver	2.0	0	0	0	0	5	6	6	26

Win - Turkington (2-1), Loss - Speshvock, R (0-4), Save - Boone, O (1),

WP - Volchko,J(9); Speshyock,R 2(9); Galan,A(4). HBP - by Seshyock,R (Lomavita,C). Inherited runners/scored: Bruno,J 1/0; Turkington 1/0. Pitches/strikes: Volchko,J 88/48; Speshyock,R 58/33; Bruno,J 12/9; Galan,A 71/47; Turkington 29/17; Boone,O 26/16.

Umpires - HP: Ryan Bleiberg 1B: Gary DiFabio 2B: Greg Charles 3B: Jeff Henrichs Start: 6:05 PM Time: 2:42 Attendance: 1010 Weather: High 50s, overcast



Arizona State 16 (29-24,17-13 Pac-12)

Stanford 7 (20-28,11-16 Pac-12)

Player	ab	r	h	rbi	bb	so	ро	a	lob	Player	ab	r	h	rbi	bb	so	ро	a	lo
Campos, Ryan c	6	2	2	1	0	1	6	2	2	Cobb, Owen 2b	5	0	2	0	0	0	1	7	
Vu, Kien cf/lf	3	4	1	0	1	0	4	0	0	Hott, Ethan cf	4	1	1	0	0	0	5	0	
McLain, Nick rf	5	2	4	1	1	0	2	1	0	MacDonald, Cort If	5	1	1	0	0	2	1	0	
Tobias, Jacob 1b	5	1	2	6	0	1	7	1	0	Moore, Malcolm c	5	2	2	0	0	1	9	1	
Compton, Brandon dh	5	2	2	2	0	2	0	0	2	Nati, Jimmy 1b	5	2	4	5	0	0	8	1	
Lance, Eamonn ph	1	0	0	0	0	0	0	0	1	Larson, Brandon dh	4	0	1	0	0	2	0	0	-
Mendoza, Ethan 2b	5	1	2	0	0	1	3	1	1	Hampton, Champ ph	1	0	1	1	0	0	0	0	-
Williams, Harris If	4	0	1	1	0	1	3	0	0	Reynolds, Brady rf	3	0	0	0	1	0	0	1	
Jackson, Isaiah cf	1	0	0	0	0	0	0	0	0	Campbell, Saborn ph	1	0	0	0	0	1	0	0	
Karstetter, Kevin 3b	4	1	1	1	1	1	0	0	0	Haskins, Trevor ss	4	1	2	0	0	1	1	1	
Ondina, Steven ss	5	3	4	3	0	1	1	2	0	Blair, Brett ph	0	0	0	0	1	0	0	0	-
Omlid, Hunter p	0	0	0	0	0	0	1	1	0	Becerra, Temo 3b	4	0	1	1	1	0	1	1	
Fitzpatrick, Sean p	0	0	0	0	0	0	0	0	0	Dugan, Nick p	0	0	0	0	0	0	1	0	
Schiefer, Ryan p	0	0	0	0	0	0	0	2	0	O'Harran, Toran p	0	0	0	0	0	0	0	0	
Carlon, Cole p	0	0	0	0	0	0	0	0	0	Moore, Trevor p	0	0	0	0	0	0	0	0	
Totals	44	16	19	15	3	8	27	10	7	Thomas, Kassius p	0	0	0	0	0	0	0	0	-
										Totals	41	7	15	7	3	7	27	12	1

3 1 0 0 2 3 1 3 3 0 0 0 4 2 0 0 0 1 Stanford

E - Omlid, H.(2): O'Harran,T(2), LOB - ASU 7: STAN 11, 2B - Vu, Kien(10): McLain, Nick 2(15): Mendoza, E.(11): Ondina, S.(4), Moore, M(7); Hampton, C(1). 3B - Becerra, T(1). HR - Tobias, J.(15); Compton, B.(12); Karstetter(1); Ondina, S. 2(6); Nati, J 2(8). HBP - Vu, Kien 2; Tobias, J.; Hott, E. SB - Vu, Kien(10). CS Mendoza, E.(2),

Arizona State	ip	h	r	er	bb	so	ab	bf	np	Stanford	ip	h	r	er	bb	so	ab	bf	np
Omlid, Hunter	3.2	7	4	4	0	4	18	18	59	Dugan, Nick	4.0	7	5	5	1	3	17	20	88
Fitzpatrick, Sean	2.0	4	2	2	0	0	10	10	35	O'Harran, Toran	3.0	6	5	5	2	4	15	17	72
Schiefer, Ryan	2.1	1	0	0	2	1	7	10	28	Moore, Trevor	1.0	2	3	3	0	1	5	6	21
Carlon, Cole	1.0	3	1	1	1	2	6	7	27	Thomas, Kassius	1.0	4	3	3	0	0	7	7	21

Win - Fitzpatrick (2-2). Loss - O'Harran,T (1-3). Save - None.

WP - Dugan, N 2(4). HBP - by Dugan, N (Tobias, J.); by Dugan, N (Vu, Kien); by Schiefer, R. (Hott, E); by Moore, T (Vu, Kien). Inherited runners/scored: Fitzpatrick 1/0; Schiefer, R. 2/0; O'Harran,T 1/1. Pitches/strikes: Omlid, H. 59/44; Fitzpatrick 35/23; Schiefer, R. 28/13; Carlon, Cole 27/16; Dugan,N 88/55; O'Harran,T 72/44; Moore,T 21/10; Thomas,K 21/14.

Umpires - HP: Travis Eggert 1B: Gary DiFabio 2B: Jeff Henrichs 3B: Jason Venzon Start: 1:05 PM Time: 3:20 Attendance: 1818 Weather: 74 Degrees, Clear Sky Dugan, N faced 1 batter in the 5th



#### 2024 Stanford Baseball Arizona State at Stanford May 11, 2024 at Stanford, Calif. (Sunken Diamond)



#### 2024 Stanford Baseball Arizona State at Stanford



#### Arizona State 10 (28-24,16-13 Pac-12)

#### Stanford 1 (20-27,11-15 Pac-12)

Player	ab	r	h	rbi	bb	so	ро	а	lob	Player	ab	r	h	rbi	bb	so	ро	a	lob
Campos, Ryan c	4	2	2	2	1	1	9	1	1	Cobb, Owen 2b	4	0	0	0	0	2	2	3	1
Vu, Kien cf/lf	2	2	1	3	3	1	0	0	0	Hott, Ethan cf	3	1	1	0	1	0	1	1	0
McLain, Nick rf	5	2	3	4	0	1	0	0	2	MacDonald, Cort If	4	0	2	0	0	0	2	0	1
Tobias, Jacob 1b	5	0	2	0	0	2	10	3	0	Moore, Malcolm c	4	0	1	0	0	2	8	1	1
Compton, Brandon dh	4	1	1	0	1	0	0	0	0	Nati, Jimmy 1b	3	0	0	0	0	1	9	2	0
Mendoza, Ethan 2b	4	0	1	0	1	0	1	2	0	Hampton, Champ ph	1	0	0	0	0	0	0	0	0
Williams, Harris If	4	1	2	0	0	1	2	0	3	Larson, Brandon dh	3	0	1	0	0	1	0	0	2
Jackson, Isaiah cf	1	0	0	0	0	0	1	0	0	Springer, Gabe ph	1	0	0	0	0	0	0	0	0
Karstetter, Kevin 3b	2	1	1	1	1	1	1	2	0	Reynolds, Brady rf	2	0	0	0	0	1	1	0	0
Ondina, Steven ss	5	1	1	0	0	1	1	2	1	Campbell, Saborn rf	2	0	0	0	0	1	0	0	0
Markl, Connor p	0	0	0	0	0	0	2	1	0	Haskins, Trevor ss	3	0	0	0	0	1	2	3	1
Giblin, Jonah p	0	0	0	0	0	0	0	0	0	Becerra, Temo 3b	3	0	1	0	0	1	2	2	0
Totals	36	10	14	10	7	8	27	11	8	Lim, Christian p	0	0	0	0	0	0	0	1	0
										Moore, Trevor p	0	0	0	0	0	0	0	0	0
										Reimers, Ben p	0	0	0	0	0	0	0	0	0
										Bruno, Jaden p	0	0	0	0	0	0	0	0	0
										Totals	33	1	6	0	1	10	27	13	- 6

Score by Innings	1	2	3	4	5	6	7	8	9	R	н	E
Arizona State	4	0	1	0	0	0	0	5	0	10	14	0
Stanford	1	0	0	0	0	0	0	0	0	1	6	1

E - Hott,E(1). DP - STAN 3. LOB - ASU 8; STAN 6. 2B - Campos, Ryan(21); Karstetter(6). HR - Vu, Kien(12); McLain, Nick 2(12). HBP - Karstetter. SF - Karstetter(1). SB - Vu, Kien(9). CS - Vu, Kien(1); McLain, Nick(2)

Arizona State	ip	h	r	er	bb	so	ab	bf	np	Stanford	ip	h	r	er	bb	SO	ab	bf	np
Markl, Connor	6.0	5	1	1	1	5	23	24	95	Lim, Christian	5.0	8	5	5	5	5	19	25	101
Giblin, Jonah	3.0	1	0	0	0	5	10	10	42	Moore, Trevor	2.0	1	0	0	1	2	7	8	35
										Reimers, Ben	0.0	4	5	5	1	0	4	5	22
										Bruno, Jaden	2.0	1	0	0	0	1	6	7	24

Win - Markl, C. (6-3), Loss - Lim C (4-6), Save - Giblin, J. (1).

WP - Markl, C.(4). HBP - by Bruno, J (Karstetter). Inherited runners/scored: None. Pitches/strikes: Markl, C. 95/57; Giblin, J. 42/29; Lim, C 101/58; Moore, T 35/23; Reimers, B 22/12; Bruno, J 24/10.

Umpires - HP: Jason Venzon 1B: Travis Eggert 2B: Gary DiFabio 3B: Jeff Henrichs Start: 2:07 PM Time: 2:51 Attendance: 1786 Weather: 82 Degrees, Clear Sky Reimers.B faced 5 batters in the 8th.



Arizona State 13 (27-24,15-13 Pac-12)

### May 10, 2024 at Stanford, Calif. (Sunken Diamond)



Player	ab	r	h	rbi	bb	so	ро	a	lob	Player	ab	r	h	rbi	bb	so	ро	а	lob
Campos, Ryan c	6	0	1	1	0	1	15	2	0	Cobb, Owen 2b	3	1	1	0	1	1	4	5	2
Vu, Kien If	5	2	2	3	1	1	2	0	0	Hott, Ethan cf	3	0	0	0	1	1	1	0	0
McLain, Nick rf	5	2	3	3	1	0	2	0	1	MacDonald, Cort If	4	0	1	0	0	0	1	0	0
Tobias, Jacob 1b	6	2	1	1	0	1	4	0	2	Moore, Malcolm c	4	0	2	1	0	2	8	1	0
Compton, Brandon dh	3	0	3	0	1	0	0	0	0	Nati, Jimmy rf	4	0	0	0	0	3	1	0	1
Lance, Eamonn ph/dh	1	1	0	0	1	0	0	0	1	Larson, Brandon 1b	3	0	0	0	0	1	11	0	2
Mendoza, Ethan 2b	4	1	1	0	0	0	1	2	0	Campbell, Saborn ph	1	0	1	0	0	0	0	0	0
Jackson, Isaiah cf	4	1	1	0	0	3	3	0	1	Sapien, Jake dh	1	0	0	0	2	0	0	0	0
Demera, Mario 3b	4	0	0	0	0	2	0	2	4	Blair, Brett ph	1	0	0	0	0	1	0	0	0
Williams, Harris ph	1	1	1	2	0	0	0	0	0	Haskins, Trevor ss	3	0	1	0	0	1	0	2	1
Karstetter, Kevin 3b	0	0	0	0	0	0	0	0	0	Springer, Gabe ph	1	0	0	0	0	1	0	0	0
Ondina, Steven ss	2	3	0	0	3	0	0	1	0	Becerra, Temo 3b	3	0	1	0	0	1	1	2	0
Jacobs, Ben p	0	0	0	0	0	0	0	0	0	Hampton, Champ ph	1	0	0	0	0	1	0	0	1
Tieding, Matt p	0	0	0	0	0	0	0	0	0	Scott, Matt p	0	0	0	0	0	0	0	1	0
Alba, Jaden p	0	0	0	0	0	0	0	0	0	Speshyock, Ryan p	0	0	0	0	0	0	0	0	0
Totals	41	13	13	10	7	8	27	7	10	Thomas, Kassius p	0	0	0	0	0	0	0	0	0
										Fleischli, Nathan p	0	0	0	0	0	0	0	0	0
										Totals	32	1	7	1	4	13	27	11	8

core by minings		-	3	-	,	0		0	9	- K			
rizona State	3	0	1	0	1	1	0	1	6	13	13	1	
tanford	0	0	0	0	0	0	0	1	0	1	7	2	

E - Demera, M.(6); Haskins, T(10); Becerra, T(11). DP - ASU 1. LOB - ASU 10; STAN 8. 2B - Vu, Kien(9); Compton, B.(16); Campbell,S(2). HR - Vu, Kien(11); McLain, Nick(10); Tobias, J.(14). HBP - Mendoza, E.; Jackson, I. SB - Campos, Ryan(4); McLain, Nick(5); Compton, B.(3); Ondina, S.(8). CS - Compton, B.(1); Cobb,O(3).

Arizona State	ip	h	r	er	bb	so	ab	bf	np	Stanford	ip	h	r	er	bb	SO	ab	bf	np
Jacobs, Ben	6.0	4	0	0	4	9	20	24	101	Scott, Matt	4.1	6	5	2	2	5	21	24	96
Tieding, Matt	2.0	2	1	0	0	1	8	8	33	Speshyock, Ryan	2.2	2	1	1	1	2	9	11	47
Alba, Jaden	1.0	1	0	0	0	3	4	4	22	Thomas, Kassius	1.0	4	6	6	3	1	7	10	40
										Fleischli, Nathan	1.0	1	1	1	1	0	4	5	19

Win - Jacobs, Ben (6-2). Loss - Scott, M (4-8). Save - None.

WP - Scott, M 2(8). HBP - by Scott, M (Mendoza, E.); by Speshyock, R (Jackson, I.). Inherited runners/scored: Speshyock, R 1/0; Fleischli, N 3/3. Pitches/strikes: Jacobs, Ben 101/59; Tieding, M. 33/27; Alba, Jaden 22/13; Scott.M 96/60: Speshvock.R 47/28: Thomas.K 40/19: Fleischli.N 19/9.

Umpires - HP: Jeff Henrichs 1B: Jason Venzon 2B: Travis Eggert 3B: Gary DiFabio Start: 6:10 PM Time: 3:23 Attendance: 1898 Weather: 80 Degrees, Clear Sky Thomas,K faced 5 batters in the 9th

#### **#1 OWEN COBB**

#### INF/OF | 6-3 | 195 | R/R | GR | SEATTLE, WASH, / SEATTLE ACADEMY

Year	avg	gp-gs	ab	r	h	2b	3b	hr	rbi	bb	SO	sb-att
2020	.250	8-4	12	3	3	2	0	0	1	1	2	0-0
2021	.100	15-5	20	4	2	0	0	0	0	0	6	0-0
2022	.190	14-4	21	5	4	1	0	0	3	1	3	0-0
2023	.324	56-56	210	36	68	7	3	6	32	13	36	8-11
2024	.308	49-49	201	32	62	14	2	7	31	13	41	6-9
TOTAL	.300	142-118	464	80	139	24	5	13	67	28	88	14-20

SINGLE-GAME HIGHS [all-time ranking]

Hits: 5 [t-4th], at Oklahoma, Mar 30, 2023

Doubles: 2, Washington State, Apr 07, 2024; Oregon, Apr 21, 2024

Triples: 2 [t-2nd], Cal State Fullerton, Feb 18, 2024 Home runs: 2 [t-6th], San Jose State, Feb 26, 2024

Total bases: 10, at Oklahoma, Mar 30, 2023 RBI: 4, at Texas Tech, Apr 02, 2024; Oregon, Apr 19, 2024; Penn State, Feb 25, 2024

Runs scored: 3, Santa Clara, Apr 30, 2024; Utah, Mar 27, 2023; at Oklahoma, Mar 30, 2023 Walks: 2, at California, Apr 07, 2023; Oregon, Apr 20, 2024; vs California, May 24, 2023

Hit by pitch: 1, 10 times

Struck out: 3, at Texas Tech, Apr 01, 2024; at Santa Clara, Feb 26, 2021; at Washington State, May 18, 2023

Sac flies: 2 It-2ndl, CSU Bakersfield, Mar 04, 2023 Sac bunts: 2 [t-1st], at Oregon State, Apr 14, 2024

At bats: 7, at Utah, Mar 30, 2024

Stolen bases: 2 [t-4th], Oregon State, Mar 19, 2023

#### **#2 TEMO BECERRA**

#### INF | 6-1 | 190 | R/R | JR | CLOVIS, CALIF. / BUCHANAN

Year	avg	gp-gs	ab	r	h	2b	3b	hr	rbi	bb	so	sb-att
2023	.316	28-11	57	12	18	4	0	2	7	6	11	1-1
2024	.297	48-47	165	25	49	6	1	0	15	10	27	1-2
TOTAL	.302	76-58	222	37	67	10	1	2	22	16	38	2-3

SINGLE-GAME HIGHS [all-time ranking]:

Hits: 3, Sacramento State, Apr 16, 2024; Creighton, Mar 23, 2024; at Utah, Mar 30, 2024

Doubles: 1 10 times

Triples: 1 [t-7th], Arizona State, May 12, 2024

Home runs: 1, Washington, Apr 23, 2023; at Cal State Fullerton, Jun 04, 2023 Total bases: 5, Washington, Apr 23, 2023; at Cal State Fullerton, Jun 04, 2023

RBI: 4, Sacramento State, Apr 16, 2024 Runs scored: 3, UNLV, Feb 19, 2024

Walks: 2. at Rice. Mar 01, 2024

Hit by pitch: 2 [t-4th], UNLV, Feb 19, 2024

Struck out: 2, at Washington, Mar 08, 2024; at Utah, Mar 30, 2024; at California, May 13, 2024

Sac flies: 1, 4 times Sac bunts: 1, 11 times

At bats: 6, at Utah, Mar 30, 2024

Stolen bases: 1. San Jose State. Feb 26, 2024; Texas A&M. Jun 05, 2023

#### **#4 SABORN CAMPBELL**

#### OF | 5-11 | 202 | R/R | JR | BLOOMFIELD HILLS. MICH. / DETROIT COUNTRY DAY

Year	avg	gp-gs	ab	r	h	2b	3b	hr	rbi	bb	SO	sb-att
2023	.211	33-13	57	13	12	0	1	0	3	7	17	4-5
2024	.188	25-7	32	9	6	2	1	0	1	4	9	1-2
TOTAL	.202	58-20	89	22	18	2	2	0	4	11	26	5-7

SINGLE-GAME HIGHS [all-time ranking]:

Hits: 3, Texas A&M, Jun 05, 2023

Doubles: 1, USC, Mar 17, 2024; Arizona State, May 10, 2024

Triples: 1 [t-7th], Cal State Fullerton, Feb 16, 2024; Texas A&M, Jun 05, 2023

Total bases: 5, Texas A&M, Jun 05, 2023

RBI: 1, 4 times Runs scored: 2, 4 times

Walks: 1, 10 times Hit by pitch: 1, at Utah, Mar 29, 2024

Struck out: 3, at Cal State Fullerton, Feb 19, 2023

Sac bunts: 1, Texas, Jun 12, 2023

At bats: 6, at Washington State, May 19, 2023 Stolen bases: 1, 5 times

#### **#5 TREVOR HASKINS**

#### INF | 6-0 | 183 | R/R | JR | SAN JOSE, CALIF, / VALLEY CHRISTIAN

Year	avg	gp-gs	ab	r	h	2b	3b	hr	rbi	bb	SO	sb-att
2022	.357	10-1	14	3	5	1	0	1	6	0	7	0-0
2023	.083	12-6	24	2	2	0	0	1	4	1	6	0-0
2024	.293	48-47	174	24	51	14	1	6	27	8	41	1-3
TOTAL	.274	70-54	212	29	58	15	1	8	37	9	54	1-3

SINGLE-GAME HIGHS [all-time ranking]:

Hits: 4, at Texas Tech, Apr 02, 2024; at Utah, Mar 30, 2024

Doubles: 2. Sacramento State. Apr 16, 2024; Cal State Fullerton, Feb 18, 2024; USC, Mar 16, 2024

Triples: 1 [t-7th], at Texas Tech, Apr 02, 2024 Home runs: 2 [t-6th], California, Apr 27, 2024 Total bases: 10, at Texas Tech, Apr 02, 2024 RBI: 5, California, Apr 27, 2024; at Utah, Mar 30, 2024

Runs scored: 4, at Texas Tech, Apr 02, 2024 Walks: 2, Oregon, Apr 19, 2024; at Rice, Mar 02, 2024

Hit by pitch: 1, 8 times

Struck out: 3, at Washington, Mar 09, 2024; Creighton, Mar 24, 2024 Sac flies: 1, 5 times

At bats: 5, 9 times Stolen bases: 1, at Washington, Mar 08, 2024

#### #6 JIMMY NATI

#### INF | 6-1 | 213 | R/R | SO | SYDNEY, AUSTRALIA / OAKHILL COLLEGE

Year	avg	gp-gs	ab	r	h	2b	3b	hr	rbi	bb	so	sb-att
2023	.114	23-8	44	9	5	1	0	0	6	5	11	0-0
2024	.317	48-48	189	27	60	19	1	8	40	12	38	5-7
TOTAL	.279	71-56	233	36	65	20	1	8	46	17	49	5-7

SINGLE-GAME HIGHS [all-time ranking]: Hits: 5 [t-4th], California, Apr 27, 2024

Doubles: 2, at Oregon State, Apr 14, 2024; San Jose State, Feb 26, 2024; at Rice, Mar 02, 2024 Triples: 1 [t-7th], Cal State Fullerton, Feb 16, 2024

Home runs: 2 [t-6th], California, Apr 27, 2024; Arizona State, May 12, 2024

Total bases: 11, California, Apr 27, 2024 RBI: 6. California. Apr 27, 2024

Runs scored: 2, 6 times

Walks: 2 California Apr 28 2024

Hit by pitch: 2 [t-4th], at Arizona, May 03, 2024 Struck out: 3. Arizona State. May 10, 2024

Sac flies: 1, 6 times

At bats: 6, Washington State, Apr 07, 2024; California, Apr 27, 2024

Stolen bases: 1, 5 times

#### **#10 MALCOLM MOORE**

#### C | 6-2 | 216 | L/R | SO | SACRAMENTO, CALIF. / C.K. MCCLATCHY

Year	avg	gp-gs	ab	r	h	2b	3b	hr	rbi	bb	so	sb-att
2023	.311	64-64	257	50	80	20	0	15	63	21	50	3-4
2024	.253	48-48	170	36	43	7	0	13	31	39	31	0-2
TOTAL	.288	112-112	427	86	123	27	0	28	94	60	81	3-6

SINGLE-GAME HIGHS [all-time ranking]: Hits: 5 [t-4th], at Pacific, Mar 01, 2023

Doubles: 3 [t-1st], at Pacific, Mar 01, 2023

Home runs: 3 [t-2nd], Oregon, Apr 19, 2024

Total bases: 12 [t-5th], Oregon, Apr 19, 2024 RBI: 7 [t-4th], at Oklahoma, Mar 30, 2023

Runs scored: 5 [t-3rd], Oregon, Apr 19, 2024

Walks: 3, USC, Mar 17, 2024 Hit by pitch: 2 [t-4th], at Oklahoma, Apr 02, 2023; Rice, Feb 25, 2023

Struck out: 4 [t-3rd], Utah, Mar 25, 2023 Sac flies: 2 [t-2nd], California, Apr 25, 2023

At bats: 7, Washington, Apr 21, 2023; at Utah, Mar 30, 2024 Stolen bases: 1, at Oklahoma, Apr 02, 2023; CSU Bakersfield, Mar 03, 2023; vs California, May 24, 2023

#### **#11 LUKE LAVIN**

#### C/1B | 6-3 | 200 | L/R | FR | LAGUNA BEACH, CALIF. / SANTA MARGARITA CATHOLIC

Year	avg	gp-gs	ab	r	h	2b	3b	hr	rbi	bb	so	sb-att
2024	.206	25-21	68	9	14	3	0	0	6	12	16	0-0
TOTAL	.206	25-21	68	9	14	3	0	0	6	12	16	0-0

SINGLE-GAME HIGHS [all-time ranking]:

Hits: 2, at Texas Tech, Apr 01, 2024; at Rice, Mar 01, 2024; at Utah, Mar 30, 2024

Doubles: 1, Washington State, Apr 06, 2024; at Oregon State, Apr 14, 2024; Sacramento State, Apr 16, 2024

Total bases: 2, 6 times

RBI: 1, 6 times Runs scored: 2, Penn State, Feb 25, 2024

Walks: 3, San Jose State, Feb 26, 2024 Hit by pitch: 1, at Oregon State, Apr 14, 2024; Penn State, Feb 25, 2024; at Rice, Mar 02, 2024

Struck out: 2, at Oregon State, Apr 13, 2024; Sacramento State, Apr 16, 2024; at Washington, Mar 08, 2024 Sac flies: 1, at Washington, Mar 08, 2024

At bats: 5. Sacramento State, Apr 16, 2024

#### **#12 TORAN O'HARRAN**

#### RHP | 6-1 | 198 | R/R | SO | ROCKLIN, CALIF. / ROCKLIN

Year	era	w-l	арр	gs	cg	sho	sv	ip	h	r	er	bb	so
2023	11.65	1-1	17	1	0	0/0	0	17.0	21	24	22	20	25
2024	4.75	1-3	21	1	0	0/0	6	36.0	30	19	19	25	47
TOTAL	6.96	2-4	38	2	0	0/0	6	53.0	51	43	41	45	72

SINGLE-GAME HIGHS [all-time ranking]:

Innings pitched: 3.1, at Utah, Mar 30, 2024 Walks allowed: 3, 4 times

Strikeouts: 6, Oregon, Apr 19, 2024

Batters faced: 17, Arizona State, May 12, 2024

#### **#13 ETHAN HOTT**

#### OF | 5-10 | 185 | R/R | SO | PARADISE VALLEY, ARIZ. / CHAPARRAL

Year	avg	gp-gs	ab	r	h	2b	3b	hr	rbi	bb	so	sb-att
2024 TOTAL		43-34 43-34	136 136		42 42	9 9		0	11 11	16 16	19 19	4-7 4-7

SINGLE-GAME HIGHS [all-time ranking]:

Hits: 3, California, Apr 26, 2024; at Washington, Mar 08, 2024 Doubles: 1, 9 times

Total bases: 4, at Washington, Mar 08, 2024 RBI: 2, Oregon, Apr 19, 2024; California, Apr 27, 2024; at Rice, Mar 02, 2024

Runs scored: 2, 5 times

Walks: 2, at Texas Tech, Apr 02, 2024

Hit by nitch: 1 at Rice Mar 01 2024: Arizona State May 12 2024

Struck out: 2, at Santa Clara, Apr 23, 2024; at Rice, Mar 03, 2024; at Arizona, May 04, 2024

Sac bunts: 1, 5 times At bats: 6, California, Apr 27, 2024 Stolen bases: 1, 4 times

#### **#14 SEBASTIAN DAVID** INF | 6-1 | 193 | R/R | FR | MEDINA, WASH, / LAKESIDE

#### **#15 CHAMP HAMPTON**

#### OF | 5-10 | 208 | R/R | FR | OOLTEWAH, TENN. / BAYLOR SCHOOL

Year	avg	gp-gs	ab	r	h	2b	3b	hr	rbi	bb	SO	sb-att
2024	.286	9-0	7	1	2	1	0	0	1	0	2	0-0
TOTAL	.286	9-0	7	1	2	1	0	0	1	0	2	0-0

SINGLE-GAME HIGHS [all-time ranking]:

Hits: 1, Cal State Fullerton, Feb 16, 2024; Arizona State, May 12, 2024 Doubles: 1, Arizona State, May 12, 2024

Total bases: 2, Arizona State, May 12, 2024 RBI: 1, Arizona State, May 12, 2024

Runs scored: 1, Washington State, Apr 05, 2024 Struck out: 1, San Jose State, Feb 26, 2024; Arizona State, May 10, 2024

At bats: 1, 7 times

#### **#16 Brandon Larson**

#### 1B | 6-6 | 235 | L/R | SO | ROCKLIN. CALIF. / ROCKLIN / UC SAN DIEGO

Year	avg	gp-gs	ab	r	h	2b	3b	hr	rbi	bb	so	sb-att
2023*	.295	46-35	149	22	44	5	2	9	45	14	42	0-0
2024	.273	35-25	99	10	27	5	0	4	17	9	36	1-1
TOTAL	.273	35-25	99	10	27	5	0	4	17	9	36	1-1
All*	.286	81-60	248	32	71	10	2	13	62	23	78	1-1

\* Statistics from prior team/school

SINGLE-GAME HIGHS [all-time ranking]

Hits: 4, at Arizona, May 03, 2024 Doubles: 1, 5 times

Home runs: 1, 4 times

Total bases: 5, California, Apr 26, 2024

RBI: 3, at Oregon State, Apr 14, 2024; Oregon, Apr 19, 2024

Runs scored: 1 10 times

Walks: 2, at Santa Clara, Apr 23, 2024; California, Apr 27, 2024

Hit by pitch: 1, Washington State, Apr 05, 2024; Santa Clara, Apr 30, 2024 Struck out: 3, Oregon, Apr 19, 2024

At bats: 5, 5 times

Stolen bases: 1, at Arizona, May 03, 2024

#### **#18 KASSIUS THOMAS**

#### RHP | 6-2 | 190 | R/R | SO | LOS ANGELES, CALIF. / SIERRA CANYON / DUKE

Year	era	w-l	app	gs	cg	sho	sv	ip	h	r	er	bb	SO
2023*	3.38	0-0	6	1	0	0/1	0	5.1	4	2	2	8	11
2024	9.69	1-1	21	0	0	0/0	0	26.0	34	34	28	24	21
TOTAL	9.69	1-1	21	0	0	0/0	0	26.0	34	34	28	24	21
All*	8.62	1-1	27	1	0	0/1	0	31.1	38	36	30	32	32

\* Statistics from prior team/school

SINGLE-GAME HIGHS [all-time ranking]:

Innings pitched: 3.0, at Arizona, May 04, 2024 Walks allowed: 3, 4 times

Strikeouts: 4. at Texas Tech. Apr 01, 2024; Cal State Fullerton, Feb 16, 2024

Batters faced: 16, at Arizona, May 04, 2024

#### **#19 JOEY VOLCHKO**

#### RHP | 6-4 | 205 | R/R | FR | VISALIA, CALIF. / REDWOOD

Year	era	w-l	app	gs	cg	sho	SV	ip	h	r	er	bb	SO
2024	6.63	1-1	19	5	0	0/0	1	36.2	39	30	27	34	44
TOTAL	6.63	1-1	19	5	0	0/0	1	36.2	39	30	27	34	44

SINGLE-GAME HIGHS [all-time ranking]:

Innings pitched: 6.0, Santa Clara, Apr 30, 2024 Walks allowed: 5, at Texas Tech, Apr 02, 2024; at Santa Clara, Apr 23, 2024

Strikeouts: 11. Santa Clara, Apr 30, 2024

Batters faced: 24, at California, May 13, 2024

#### #20 NATHAN FLEISCHLI

#### RHP | 6-4 | 205 | R/R | GR | ATHERTON, CALIF. / SACRED HEART PREP

Year	era	w-l	app	gs	cg	sho	sv	ip	h	r	er	bb	so
2020	1.29	0-0	8	2	0	0/0	0	14.0	9	4	2	6	8
2021	9.82	0-0	4	0	0	0/0	0	3.2	1	4	4	3	2
2022	9.53	0-0	10	0	0	0/0	0	11.1	17	12	12	7	10
2024	20.65	0-0	6	1	0	0/0	0	5.2	9	14	13	5	3
TOTAL	8.05	0-0	28	3	0	0/0	0	34.2	36	34	31	21	23

SINGLE-GAME HIGHS [all-time ranking]:

Innings pitched: 3.0, Cal State Fullerton, Feb 15, 2020; GCU, Feb 28, 2020

Walks allowed: 2, 6 times Strikeouts: 2, 5 times

Batters faced: 13, Cal State Fullerton, Feb 15, 2020

#### **#21 CHARLIE SAUM**

#### C | 6-0 | 200 | R/R | JR | THOUSAND OAKS, CALIF. / THOUSAND OAKS

Year	avg	gp-gs	ab	r	h	2b	3b	hr	rbi	bb	so	sb-att
2022	.143	20-1	14	1	2	1	0	0	1	0	8	0-0
2023	.190	9-7	21	3	4	1	0	0	2	4	10	0-0
2024	.286	26-19	77	13	22	2	0	8	19	6	22	0-3
TOTAL	0.50	FF 07	440	47	00	4	^	0	00	40	40	0.0

SINGLE-GAME HIGHS [all-time ranking]:

Hits: 3, Oregon, Apr 20, 2024

Doubles: 1, 4 times

Home runs: 2 [t-6th], at Texas Tech, Apr 02, 2024 Total bases: 8, at Texas Tech, Apr 02, 2024

RBI: 4, at Texas Tech, Apr 02, 2024

Runs scored: 2, at Texas Tech, Apr 02, 2024; Oregon, Apr 20, 2024; Oregon, Apr 21, 2024 Hit by nitch: 1, at Texas Tech, Anr 02, 2024; at Cal State Fullerton, Feb 19, 2023; Rice, Feb 25, 2023

Struck out: 4 [F-3rd], at Oregon State, Apr 14, 2024
Sac bunts: 1, Washington State, Apr 07, 2024; Cal State Fullerton, Feb 18, 2024

At bats: 5, at Oregon State, Apr 14, 2024; Oregon, Apr 19, 2024; San Jose State, Feb 26, 2024

#### **#22 CORT MACDONALD**

#### OF | 6-1 | 197 | L/L | SO | ARLINGTON, TEXAS / PANTEGO CHRISTIAN ACADEMY

Year	avg	gp-gs	ab	r	h	2b	3b	hr	rbi	bb	so	sb-att
2023	.250	10-0	4	1	1	0	0	0	1	1	2	0-0
2024	.330	47-46	185	32	61	6	1	3	27	19	35	11-16
TOTAL	.328	57-46	189	33	62	6	1	3	28	20	37	11-16

SINGLE-GAME HIGHS [all-time ranking]: Hits: 3, Creighton, Mar 25, 2024

Doubles: 2, at Texas Tech, Apr 01, 2024

Triples: 1 [t-7th], at Oregon State, Apr 14, 2024

Home runs: 1, Cal State Fullerton, Feb 18, 2024; USC, Mar 15, 2024; at Utah, Mar 30, 2024 Total bases: 6, at Utah, Mar 30, 2024

RBI: 3. at Rice. Mar 02, 2024

Runs scored: 3, Oregon, Apr 19, 2024; San Jose State, Feb 26, 2024

Walks: 2, Oregon, Apr 19, 2024; Oregon, Apr 21, 2024; San Jose State, Feb 26, 2024 Hit by pitch: 1, Arizona, Apr 08, 2024; at Oregon State, Apr 14, 2024; at Santa Clara, Apr 23, 2024

Struck out: 5 [t-1st], California, Apr 27, 2024 Sac flies: 1, at Texas Tech, Apr 02, 2024; Santa Clara, Apr 30, 2024

Sac bunts: 1, Cal State Fullerton, Feb 18, 2024 At bats: 7, at Utah, Mar 30, 2024

Stolen bases: 2 [t-4th], San Jose State, Feb 26, 2024

#### **#23 JADEN BRUNO**

#### RHP | 6-4 | 222 | R/R | SR | WELLINGTON, FLA. / A.M.ERICAN HERITAGE SCHOOL

Year	era	w-l	арр	gs	cg	sho	sv	ip	h	r	er	bb	so
2024	0.00	0-0	3	0	0	0/0	0	3.2	3	0	0	2	4
TOTAL	0.00	0-0	3	0	0	0/0	0	3.2	3	0	0	2	4

SINGLE-GAME HIGHS [all-time ranking]: Innings pitched: 2.0, Arizona State, May 11, 2024 Walks allowed: 2, Penn State, Feb 23, 2024 Strikeouts: 2, Penn State, Feb 23, 2024 Batters faced: 7, Arizona State, May 11, 2024

#### **#24 AIDAN KEENAN**

#### RHP | 6-1 | 192 | R/R | FR | MORGAN HILL, CALIF. / LIVE OAK

Year	era	w-l	арр	gs	cg	sho	sv	ip	h	r	er	bb	so	
2024	6.75	0-1	5	2	0	0/0	1	6.2	4	5	5	10	7	
TOTAL	6.75	0-1	5	2	0	0/0	1	6.2	4	5	5	10	7	

SINGLE-GAME HIGHS [all-time ranking]:

Innings pitched: 2.0, at California, Mar 05, 2024
Walks allowed: 3, at Texas Tech, Apr 01, 2024; at California, Mar 05, 2024; at Washington, Mar 10, 2024

Strikeouts: 4. at California, Mar 05, 2024

Batters faced: 10, at California, Mar 05, 2024

#### **#25 NICK DUGAN**

#### RHP | 6-2 | 202 | R/R | SO | EUREKA, CALIF. / ST. BERNARD'S ACADEMY

Year	era	w-l	арр	gs	cg	sho	sv	ip	h	r	er	bb	so
2023	7.30	1-0	24	7	0	0/0	1	61.2	79	55	50	29	63
2024	6.94	3-4	15	9	0	0/0	2	59.2	75	49	46	26	55
TOTAL	7 12	4-4	39	16	0	0/0	3	121 1	154	104	96	55	118

SINGLE-GAME HIGHS [all-time ranking]:

Innings pitched: 6.0, vs Oregon, May 25, 2023
Walks allowed: 4, at Oregon State, Apr 14, 2024; Oregon, Apr 21, 2024

Strikeouts: 7, Washington, Apr 22, 2023; at Rice, Mar 03, 2024 Batters faced: 27, at Rice, Mar 03, 2024

#### **#26 SAM GAREWAL**

#### LHP | 6-4 | 230 | L/L | SO | SAN DIEGO, CALIF. / CANYON CREST ACADEMY / NORTHWESTERN

Year	era	w-l	app	gs	cg	sho	SV	ip	h	r	er	bb	SO
2023*	5.69	0-4	15	8	0	0/0	0	49.0	51	40	31	19	48
All*	5.69	0-4	15	8	0	0/0	0	49.0	51	40	31	19	48

<sup>\*</sup> Statistics from prior team/school

SINGLE-GAME HIGHS [all-time ranking]

#### **#27 BRADY REYNOLDS**

#### C/OF | 6-1 | 218 | L/R | FR | BAKERSFIELD, CALIF. / LIBERTY

Year	avg	gp-gs	ab	r	h	2b	3b	hr	rbi	bb	SO	sb-att
2024	.217	34-29	92	15	20	6	0	2	13	16	30	4-6
TOTAL	.217	34-29	92	15	20	6	0	2	13	16	30	4-6

SINGLE-GAME HIGHS [all-time ranking]:

Hits: 2. San Jose State. Feb 26, 2024; at California, Mar 05, 2024

Doubles: 2, San Jose State, Feb 26, 2024

Home runs: 1, Washington State, Apr 05, 2024; Penn State, Feb 25, 2024

Total bases: 4, Washington State, Apr 05, 2024; Penn State, Feb 25, 2024; San Jose State, Feb 26, 2024

RBI: 3, Washington State, Apr 05, 2024; Penn State, Feb 25, 2024

Runs scored: 2, 4 times Walks: 2, 4 times Hit by pitch: 1, 6 times Struck out: 2, 6 times

Sac flies: 1, USC, Mar 17, 2024

At bats: 5, Sacramento State, Apr 16, 2024

Stolen bases: 1, 4 times

#### **#28 MATT SCOTT**

#### RHP | 6-7 | 247 | R/R | SO | REDDING, CONN. / JOEL BARLOW

Year	era	w-l	app	gs	cg	sho	SV	ip	h	r	er	bb	so
2023	5.10	5-5	24	12	0	0/0	1	67.0	59	44	38	37	62
2024	5.27	4-8	13	13	0	0/0	0	71.2	64	48	42	29	96
TOTAL	5.19	9-13	37	25	0	0/0	1	138.2	123	92	80	66	158

SINGLE-GAME HIGHS [all-time ranking]: Innings pitched: 8.0, Utah, Mar 26, 2023 Walks allowed: 6 [t-6th], at Utah, Mar 29, 2024 Strikeouts: 12. at Rice. Mar 01, 2024

Batters faced: 28, California, Apr 26, 2024; USC, Mar 15, 2024; Utah, Mar 26, 2023

#### **#30 RYAN SPESHYOCK**

#### RHP | 6-1 | 199 | R/R | FR | GOLETA, CALIF, / DOS PUEBLOS

Year	era	w-l	app	gs	cg	sho	SV	ip	h	r	er	bb	SO
2024 TOTAL	7.63 7.63	0-4 0-4	16 16	4	0	0/0 0/0	0	30.2 30.2	28 28	31 31	26 26	25 25	31 31

SINGLE-GAME HIGHS [all-time ranking]: Innings pitched: 4.1, Sacramento State, Apr 16, 2024

Walks allowed: 4, at Santa Clara, Apr 23, 2024; Penn State, Feb 23, 2024

Strikeouts: 5, at California, May 13, 2024

Batters faced: 19. Sacramento State. Apr 16, 2024

#### **#33 GABE SPRINGER**

#### INF | 6-0 | 205 | S/R | SO | BOULDER, COLO. / FAIRVIEW

Year	avg	gp-gs	ab	r	h	2b	3b	hr	rbi	bb	SO	sb-att
2024 TOTAL		17-2 17-2	25 25									

SINGLE-GAME HIGHS [all-time ranking]:

Hits: 1, 4 times

Home runs: 1, USC, Mar 17, 2024

Total bases: 4, USC, Mar 17, 2024 RBI: 2 USC Mar 17 2024

Runs scored: 1, 4 times

Walks: 1, Oregon, Apr 19, 2024; at Washington, Mar 10, 2024; at Utah, Mar 30, 2024 Struck out: 2, at Texas Tech, Apr 01, 2024; California, Apr 28, 2024; Cal State Fullerton, Feb 16, 2024

Sac flies: 1 Cal State Fullerton, Feb 16, 2024

At bats: 3, Oregon, Apr 19, 2024; Cal State Fullerton, Feb 16, 2024

#### **#34 TREVOR MOORE**

#### RHP | 6-1 | 210 | R/R | SO | GOLDEN, COLO. / MULLEN

Year	era	w-l	арр	gs	cg	sho	sv	ip	h	r	er	bb	SO
2023	10.80	0-1	8	1	0	0/0	0	6.2	9	9	8	10	8
2024	5.36	3-0	24	1	0	0/0	1	50.1	59	35	30	22	50
TOTAL	6.00	3-1	32	2	0	0/0	1	57.0	68	44	38	32	58

SINGLE-GAME HIGHS [all-time ranking]: Innings pitched: 4.2, San Jose State, Feb 26, 2024 Walks allowed: 5, at Oregon State, Apr 13, 2024 Strikeouts: 5. Washington State. Apr 05, 2024 Batters faced: 20, San Jose State, Feb 26, 2024

#### #36 TY UBER

#### RHP | 6-4 | 240 | R/R | JR | CAMERON PARK, CALIF. / PONDEROSA

Year	era	w-l	арр	gs	cg	sho	sv	ip	h	r	er	bb	so
2022	4.99	4-1	18	10	0	0/2	0	48.2	42	30	27	26	49
2023	9.86	1-0	13	3	0	0/0	0	21.0	27	23	23	20	20
TOTAL	6.46	5-1	31	13	0	0/2	0	69.2	69	53	50	46	69

SINGLE-GAME HIGHS [all-time ranking]:

Innings pitched: 6.0, California, May 08, 2022

Walks allowed: 4, Texas State, Jun 05, 2022; at Utah, May 15, 2022 Strikeouts: 6, Arizona State, Apr 09, 2022; California, May 08, 2022

Batters faced: 25, California, May 08, 2022

#### **#37 TOMMY O'ROURKE**

#### RHP | 6-2 | 218 | R/R | SR | MORRISTOWN, N.J. / SETON HALL PREP

Year	era	w-l	app	gs	cg	sho	sv	ip	h	r	er	bb	so
2021	4.07	1-0	25	0	0	0/2	0	24.1	16	12	11	20	25
2022	4.41	3-5	30	2	0	0/4	0	32.2	34	20	16	16	35
TOTAL	4.26	4-5	55	2	0	0/6	0	57.0	50	32	27	36	60

SINGLE-GAME HIGHS [all-time ranking]:

Innings pitched: 3.1. at Oregon State. Apr 02, 2022

Walks allowed: 3, Fresno State, Mar 27, 2021; at San Francisco, May 10, 2022; at Oregon, May 23, 2021 Strikeouts: 4, vs Arkansas, Feb 27, 2022; Arizona, May 07, 2021; vs Oregon State, May 29, 2022

Batters faced: 13, at Oregon State, Apr 02, 2022

#### **#38 JACK SVINTH**

RHP | 6-1 | 197 | R/R | FR | RANCHO SANTA MARGARITA. CALIF. / SANTA MARGARITA CATHOLIC

#### **#39 JAKE SAPIEN**

#### 1B | 6-2 | 220 | R/R | JR | ATWATER, CALIF, / BUHACH COLONY

Year	avg	gp-gs	ab	r	h	2b	3b	hr	rbi	bb	so	sb-att
2023	.301	33-27	93	16	28	5	1	3	16	14	27	0-0
2024	.246	24-17	57	6	14	2	0	0	8	16	16	1-1
TOTAL	.280	57-44	150	22	42	7	1	3	24	30	43	1-1

SINGLE-GAME HIGHS [all-time ranking]: Hits: 4. at Santa Clara, May 09, 2023 Doubles: 2, at Arizona State, May 05, 2023

Triples: 1 [t-7th], at USC, Mar 11, 2023

Home runs: 1, Utah, Mar 27, 2023; at Arizona State, May 06, 2023; at Arizona State, May 07, 2023

Total bases: 5, at Arizona State, May 06, 2023; at Santa Clara, May 09, 2023 RBI: 3, Utah, Mar 27, 2023; vs California, May 24, 2023 Runs scored: 3, Utah, Mar 27, 2023; at Santa Clara, May 09, 2023

Walks: 2, 7 times
Hit by pitch: 1, San Jose State, Jun 02, 2023

Struck out: 3, at Oklahoma, Mar 30, 2023 Sac bunts: 1, California, Apr 26, 2024; USC, Mar 16, 2024

At bats: 6, at Utah, Mar 30, 2024

Stolen bases: 1, at California, Mar 05, 2024

#### **#40 BEN REIMERS**

#### RHP | 6-3 | 193 | R/R | FR | ALISO VIEJO, CALIF. / JSERRA CATHOLIC

Year	era	w-l	арр	gs	cg	sho	sv	ip	h	r	er	bb	so
2024	12.16	3-1	20	0	0	0/0	0	30.1	45	41	41	20	25
TOTAL	12.16	3-1	20	0	0	0/0	0	30.1	45	41	41	20	25

SINGLE-GAME HIGHS [all-time ranking] Innings pitched: 5.0, at Texas Tech, Apr 01, 2024 Walks allowed: 3, at Washington, Mar 10, 2024 Strikeouts: 4, at Texas Tech, Apr 01, 2024

Batters faced: 18. at Texas Tech. Apr 01, 2024; Arizona, Apr 08, 2024

#### #42 CHRISTIAN LIM

#### LHP | 5-10 | 193 | L/L | FR | NASHVILLE, TENN. / MONTGOMERY BELL ACADEMY

Year	era	w-l	арр	gs	cg	sho	sv	ip	h	r	er	bb	so
2024	4.35	4-6	13	13	0	0/0	0	72.1	64	35	35	30	80
TOTAL	4.35	4-6	13	13	0	0/0	0	72.1	64	35	35	30	80

SINGLE-GAME HIGHS [all-time ranking]: Innings pitched: 8.0, Washington State, Apr 06, 2024

Walks allowed: 5, at Oregon State, Apr 13, 2024; Arizona State, May 11, 2024 Strikeouts: 11, Creighton, Mar 24, 2024

Batters faced: 31, Oregon, Apr 20, 2024

#### **#44 BRETT BLAIR**

#### OF/C | 6-1 | 225 | R/R | JR | GAINESVILLE, FLA. / BUCHHOLZ

Year	avg	gp-gs	ab	r	h	2b	3b	hr	rbi	bb	so	sb-att	
2023	.000	2-0	2	1	0	0	0	0	0	0	0	0-0	
2024	.357	16-2	14	3	5	2	0	0	0	1	5	0-0	
TOTAL	.313	18-2	16	4	5	2	0	0	0	1	5	0-0	

SINGLE-GAME HIGHS [all-time ranking]:

Hits: 1. 5 times

Doubles: 1, Arizona, Apr 08, 2024; Santa Clara, Apr 30, 2024 Total bases: 2, Arizona, Apr 08, 2024; Santa Clara, Apr 30, 2024

Runs scored: 1, 4 times

Walks: 1, Arizona State, May 12, 2024 Struck out: 2, at Arizona, May 03, 2024 At bats: 4, Santa Clara, Apr 30, 2024

#### **#50 GAVIN NALU**

#### LHP | 6-0 | 205 | L/L | JR | LA MESA, CALIF. / CATHEDRAL CATHOLIC

Year	era	w-l	app	gs	cg	sho	SV	ip	h	r	er	bb	SO
2024	20.25	0-0	2	0	0	0/0	0	1.1	1	3	3	3	1
TOTAL	20.25	0-0	2	0	0	0/0	0	1.1	1	3	3	3	1

SINGLE-GAME HIGHS [all-time ranking]: Innings pitched: 1.0, UNLV, Feb 19, 2024 Walks allowed: 2, Penn State, Feb 23, 2024 Strikeouts: 1. Penn State. Feb 23, 2024 Batters faced: 6, UNLV, Feb 19, 2024



Stank	ă					_	ndiv	ign	al Career vs UCLA	말	Individual Career History vs UCLA	isto	≥				
								O'Rourke, Tommy	urke	흔	mmy						
Year	avg	avg gp-gs	ap	-	4	ab r h 2b 3b hr rbi tb slg% bb hbp so gdp ob% sf	39	¥	rbi	tp	slg%	pp	hbp	so	dpb	%qo	sf
2022	000	99	0	0	0	0	0	0	0	0	000	0	0	0	0	000	0
TOTAL	000	0-0	0	0	0	0	0	0	0	0	000	0	0	0	0	000	0
Year	era	*	app	S	몽	ods go	٥s	. <u>о</u>	ء		r er		os qq	2p	3b	Ė	
2021	3.00 0-0	9-0	2	0	0	0/0	0	3.0	_		_	_	-	_	0	0	
2022	0.00 0-1	0-1	-	0	0	0/0	0	2.0	_		_	_	0	_	0	0	

00 a e fld% 0 0 0 000 0 0 0 000	Year 2022 TOTAL	29-dg gve 0.00 00.00.00.00.00.000.000.000.00000000	ab 0 0	- 00	٥٥ ء	3 0 0 3 0 0 0 0 0 0 0 0 0 0 0 0 0 0 0 0	g 00 g	<u>1</u> 00	<u>i</u> 00	8 0 0 s	%gls .000.	9 0 4	0 0 0	800 4	dbg 0	% <b>do</b> 000. 000.	sf sh 0 0 0 0	8b-att	# \$	8 00 £	a 00 4	o 4	.000 .000
оо а е fld%	2021 2022 TOTAL	3.00 0-0 0.00 0-1 1.80 0-1	2 - 8	, 000	3000	0,0	000	3.0	2 7 4	2		-0-	, m m w	000	000	000	± ∞ €	222		000	000	000	000
oo a e fld%	<u>Year</u> 2023 TOTAL	avg gp-gs .167 2-2 .167 2-2	a ab	- 00		900	ಕ್ಷ ೦೦	Sap 0	Sapien, Jake r rbi tb sl	Jake	e slg%167167	8	<b>ddh</b> 0 0	<b>8</b> 6 6	<b>a</b> 0 0	ob% 286 286	sf sh 0 0	sb-att 0-0	#	8 0 0	ø 0 0	• 00	%DI 000:
oo a e fld%	,							Sau	ပ							:							
no a e fld% 1 3 2 .667 1 3 2 .667	Year 2022 TOTAL	avg gp-gs .000 2-0 .000 2-0	ap — —	- 00	- 00	0 0	g 00	SO O	rbi tb 0 0 0 0 Scott, Mati		%618 0000:	9 00	0 0	8	gg 0 0	% <b>6</b> 000:	0 0	h sb-att	#	2 2 8	0 0	• 0 0	1.000
oo a e fld%	Year	avg gp-gs	a ab	- 8	- 8	Sho 2b	8 %	ء خ	<u>ē</u>	tb s	slg%	dd dd	dqų	80 g	dpb %	% do	sf sh	sb-att	# §	og g	e =	Ф <u>2</u>	fld%
1bp bk sfa sha 0 0 2 0 0 0 2 0	2023 TOTAL					0,00	, 00	2.0 2.0 <b>Sprir</b>	2.0 2 3 2.0 2 3 <b>Springer, Gabe</b>	Cap 3 3		4 4	2 2		00	0 0	12 21	250		00	0 0	0 0	00
oo a e fld%	Year	avg gp-gs	ap	-	ے ا	3p	8	- D	rbi tb Uber, Ty		%Bis	qq	dqu	8 🗆	фb	%qo	sf sh	sb-att	#	8	æ	Ф	%plJ
no a e fld% 0 0 0 000 0 0 0 000	<u>Year</u> 2022 TOTAL	avg gp-gs era w-l 3.86 0-0 3.86 0-0	app app 1	s 0 0	- B 0 0	2b sho 0/0	g % 0 0	ip 4.2	ē	2 2 2	slg%	bb bb 2	so 55	2 2 2 2 2 2 2 2 2 2 2 2 2 2 2 2 2 2 2	3b 0 0	% hr 00 0	sf sh bf 20 20	bavg 222 .222	wb 0	od dqu 0	в <mark>b</mark> 0	sta 0	sha 0 0







Individual Career History vs UCLA

#### 35 | § | MAY 16-18 AT UCLA

THE LAST TIME A CARDINAL HITTER HAD	
4+ Hits	4, Jimmy Nati vs. Arizona State (5/12/24)
5+ Hits	5, Jimmy Nati vs. California (4/27/24)
6+ Hits	6, Lonnie Kauppila at Washington State (4/2/11)
7+ Hits	None Since 2001
E. DDIo	5, Jimmy Nati vs. Arizona State (5/12/24)
5+ RBIS	
6+ RBIS	6, Jimmy Nati vs. California (4/27/24)
7+ RBIS	9, Alberto Rios vs. Arizona (5/14/23)
8+ RBIs	9, Alberto Rios vs. Arizona (5/14/23)
9+ RBIS	9, Alberto Rios vs. Arizona (5/14/23)
10+ RBIs	11, Alberto Rios vs. CSU Bakersfield (3/5/23)
11+ RBIS	
4+ Runs	5, Malcolm Moore vs. #16 Oregon (4/19/24)
	5, Malcolm Moore vs. #16 Oregon (4/19/24)
6+ Runs	6, Carlos Quentin at Santa Clara (4/8/03)
3+ Doubles	3, Malcolm Moore at Pacific (3/1/23)
4+ Doubles	None Since 2001
2+ Triples	2, Owen Cobb vs. Cal State Fullerton (2/18/24)
3+ Triples	
2+ Home Runs	2, Jimmy Nati vs. Arizona State (5/12/24)
	3, Malcolm Moore vs. #16 Oregon (4/19/24)
	4, Andrew Daschbach vs. Cal Poly (5/14/19)
	10, Jimmy Nati vs. Arizona State (5/12/24)
10+ Total Bases	
11+ Total Bases	11, Jimmy Nati vs. California (4/27/24)
12+ Total Bases	12, Malcolm Moore vs. #16 Oregon (4/19/24)
15+ Total Bases	
	16, Andrew Daschbach vs. Cal Poly (5/14/19)
2+ Sac Flies in Game	2, Malcolm Moore vs. California (4/25/23)
	3, Chris Riordan vs. Cal Poly (3/2/02)
	•
	<u> Cort MacDonald &amp; Malcolm Moore at Utah (3/30/24)</u>
8+ At Bats 8, Car	ter Graham & Tommy Troy vs. Washington (4/21/23)
A Leadoff Home Run	Eddie Park vs. San Jose State (6/2/23)
A Leadoff Home Run on Road	Brock Jones at Utah (5/15/22)
A Leadoff Home Run on Road	Brock Jones at Utah (5/15/22)
A Leadoff Home Run on Road Led Off Inning with a Home Run	Brock Jones at Utah (5/15/22) Malcolm Moore (B4) vs. California (4/26/24)
A Leadoff Home Run on Road Led Off Inning with a Home Run 2 Home Runs in an Inning	Brock Jones at Utah (5/15/22) Malcolm Moore (B4) vs. California (4/26/24) Jimmy Nati (B5) vs. California (4/27/24)
A Leadoff Home Run on Road Led Off Inning with a Home Run 2 Home Runs in an Inning A Grand Slam	Brock Jones at Utah (5/15/22)  Malcolm Moore (B4) vs. California (4/26/24)  Jimmy Nati (B5) vs. California (4/27/24)  Malcolm Moore vs. #16 Oregon (4/21/24)
A Leadoff Home Run on Road Led Off Inning with a Home Run 2 Home Runs in an Inning A Grand Slam 2+ Grand Slams in a Game	Brock Jones at Utah (5/15/22) Malcolm Moore (84) vs. California (4/26/24) Jimmy Nati (65) vs. California (4/27/24) Malcolm Moore vs. #16 Oregon (4/27/24) 2. Kody Huff vs. #17 Uč Irvine (6/6/27)
A Leadoff Home Run on Road Led Off Inning with a Home Run 2 Home Runs in an Inning A Grand Slam 2+ Grand Slams in a Game An Inside-the-Park Grand Slam	Brock Jones at Utah (5/15/22)  Malcolm Moore (94) vs. California (4/26/24)  Jimmy Nati (95) vs. California (4/27/24)  Malcolm Moore vs. #16 Oregon (4/27/24)  2, Kody Huff vs. #17 UC Irvine (6/5/21)  Sean Ratiff at Arizona State (4/6/07)
A Leadoff Home Run on Road Led Off Inning with a Home Run 2 Home Runs in an Inning A Grand Slam 2- Grand Slams in a Game An Inside-the-Park Grand Slam A Pinch-Hit Home Run	Brock Jones at Utah (5/15/22)  Malcolm Moore (94) vs. California (4/26/24)  Jimmy Nati (95) vs. California (4/27/24)  Malcolm Moore vs. #16 Oregon (4/27/24)  2, Kody Huff vs. #17 UC Irvine (6/5/21)  Sean Ratifif at Arizona State (4/6/07)  Gabe Springer (2-Run HR, B9) vs. USC (3/17/24)
A Leadoff Home Run on Road Led Off Inning with a Home Run 2 Home Runs in an Inning A Grand Slam 2- Grand Slams in a Game An Inside-the-Park Grand Slam A Pinch-Hit Home Run	Brock Jones at Utah (5/15/22)  Malcolm Moore (94) vs. California (4/26/24)  Jimmy Nati (95) vs. California (4/27/24)  Malcolm Moore vs. #16 Oregon (4/27/24)  2, Kody Huff vs. #17 UC Irvine (6/5/21)  Sean Ratifif at Arizona State (4/6/07)  Gabe Springer (2-Run HR. B9) vs. USC (3/17/24)
A Leadoff Home Run on Road Led Off Inning with a Home Run 2 Home Runs in an Inning A Grand Slam 2+ Grand Slams in a Game An Inside-the-Park Grand Slam An Inside-the-Park Home Run An Inside-the-Park Home Run	Brock Jones at Utah (5/15/22)  Malcolm Moore (84) vs. California (4/26/24)  Jimmy Nati (85) vs. California (4/27/24)  Malcolm Moore vs. #16 Oregon (4/21/24)  2. Kody Huff vs. #17 UC Irvine (6/5/27)  Sean Ratilif at Arizona State (4/6/07)  Gabe Springer (2-Run HR, B9) vs. USC (3/77/24)  Quinn Brodey vs. San Jose State (5/2/17)
A Leadoff Home Run on Road Led Off Inning with a Home Run 2 Home Runs in an Inning A Grand Slam 2+ Grand Slams in a Game An Inside-the-Park Grand Slam An Inside-the-Park Home Run An Inside-the-Park Home Run	Brock Jones at Utah (5/15/22)  Malcolm Moore (84) vs. California (4/26/24)  Jimmy Nati (85) vs. California (4/27/24)  Malcolm Moore vs. #16 Oregon (4/21/24)  2. Kody Huff vs. #17 UC Irvine (6/5/21)  Sean Ratliff at Arizona State (4/6/07)  Gabe Springer (2-Run HR, B9) vs. USC (3/77/24)  Quinn Brodey vs. San Jose State (5/2/17)
A Leadoff Home Run on Road Led Off Inning with a Home Run 2 Home Runs in an Inning A Grand Slam 2 Forand Slams in a Game An Inside-the-Park Grand Slam A Pinch-Hit Home Run An Inside-the-Park Home Run An Inside-the-Park Home Run A Walk-Off Home Run Brady Reynol	Brock Jones at Utah (5/15/22)  Malcolm Moore (84) vs. California (4/26/24) Jimmy Nati (85) vs. California (4/27/24) Malcolm Moore vs. #16 Dregon (4/27/24)  2. Kody Huff vs. #17 UC Irvine (6/5/21) Sean Ratliff at Arizona State (4/6/07) Gabe Springer (2-Run HR, B9) vs. USC (3/17/24)  Quinn Brodey vs. San Jose State (5/2/17) ids (3-Run HR, B9), 5-3 vs. Washington State (4/5/24)
A Leadoff Home Run on Road Led Off Inning with a Home Run 2 Home Runs in an Inning A Grand Slam 2 Forand Slams in a Game An Inside-the-Park Grand Slam A Pinch-Hit Home Run An Inside-the-Park Home Run An Inside the Park Home Run A Walk Off Home Run Home Run in First Career Game	Brock Jones at Utah (5/15/22)  Malcolm Moore (84) vs. California (4/26/24) Jimmy Nati (85) vs. California (4/27/24) Malcolm Moore vs. #16 Oregon (4/27/24)  2. Kody Huff vs. #17 UC Irvine (6/5/21) Sean Ratliff at Arizona State (4/6/07) Gabe Springer (2-Run HR. B9) vs. USC (3/17/24)  Quinn Brodey vs. San Jose State (5/217) Ids (3-Run HR. B9), 5-3 vs. Washington State (4/5/24)  Malcolm Moore at Cal State Fullerton (2/17/23)
A Leadoff Home Run on Road Led Off Inning with a Home Run 2 Home Runs in an Inning A Grand Slam 2- Grand Slams in a Game An Inside-the-Park Grand Slam A Pinch-Hit Home Run An Inside-the-Park Home Run A Walk-Off Home Run Brady Reynol Home Run in First Career Game Home Run in First Stanford At Bat	Brock Jones at Utah (5/15/22)  Malcolm Moore (84) vs. California (4/26/24) Jimmy Nati (85) vs. California (4/27/24) Malcolm Moore vs. #16 Oregon (4/27/24) 2. Kody Huff vs. #17 UC Irvine (6/5/21) Sean Ratliff at Arizona State (4/6/07) Gabe Springer (2-Run HR. B9) vs. USC (3/17/24)  Quinn Brodey vs. San Jose State (5/2/17) Ids (3-Run HR. B9), 5-3 vs. Washington State (4/5/24)  Malcolm Moore at Cal State Fullerton (2/17/23) Malcolm Moore at Cal State Fullerton (2/17/23)
A Leadoff Home Run on Road Led Off Inning with a Home Run 2 Home Runs in an Inning A Grand Slam 2 Forand Slams in a Game An Inside-the-Park Grand Slam A Pinch-Hit Home Run An Inside-the-Park Home Run  A Walk-Off Home Run  Brady Reynol Home Run in First Career Game Home Run In First Career Game	Brock Jones at Utah (5/15/22)  Malcolm Moore (94) vs. California (4/26/24)  Jimmy Nati (95) vs. California (4/27/24)  Malcolm Moore vs. #16 Oregon (4/27/24)  2. Kody Huff vs. #17 UC Irvine (6/5/21)  Sean Ratliff at Arizona State (4/6/07)  Gabe Springer (2-Run HR, B9) vs. USC (3/17/24)  Quinn Brodey vs. San Jose State (5/2/17)  dds (3-Run HR, B9), 5-3 vs. Washington State (4/5/24)  Malcolm Moore at Cal State Fullerton (2/17/23)  Malcolm Moore at Cal State Fullerton (2/17/23)  Malcolm Moore at Cal State Fullerton (2/17/23)
A Leadoff Home Run on Road Led Off Inning with a Home Run 2 Home Runs in an Inning A Grand Slam 2 Forand Slams in a Game An Inside-the-Park Grand Slam A Pinch-Hit Home Run An Inside-the-Park Home Run  A Walk-Off Home Run  Brady Reynol Home Run in First Career Game Home Run In First Career Game	Brock Jones at Utah (5/15/22)  Malcolm Moore (84) vs. California (4/26/24)  Jimmy Nati (85) vs. California (4/27/24)  Malcolm Moore vs. #16 Oregon (4/27/24)  2. Kody Huff vs. #17 UC Irvine (6/5/21)  Sean Ratliff at Arizona State (4/6/07)  Gabe Springer (2-Run HR, B9) vs. USC (3/17/24)  Guinn Brodey vs. San Jose State (5/2/17)  Ids (3-Run HR, B9), 5-3 vs. Washington State (4/5/24)  Malcolm Moore at Cal State Fullerton (2/17/23)  Malcolm Moore at Cal State Fullerton (2/17/23)  Malcolm Moore at Cal State Fullerton (2/17/23)
A Leadoff Home Run on Road Led Off Inning with a Home Run 2 Home Runs in an Inning A Grand Slam 2+ Grand Slams in a Game An Inside-the-Park Grand Slam A Pinch-Hit Home Run An Inside-the-Park Home Run A Walk Off Home Run Brady Reynol Home Run in First Career Game Home Run in First Stanford At Bat Home Run for First Career Hit Home Run for First Stanford Hit	Brock Jones at Utah (5/15/22)  Malcolm Moore (84) vs. California (4/26/24) Jimmy Nati (85) vs. California (4/27/24) Malcolm Moore vs. #16 Oregon (4/27/24) 2. Kody Huff vs. #17 UC Irvine (6/5/21) Sean Ratliff at Arizona State (4/6/07) Gabe Springer (2-Run HR. B9) vs. USC (3/17/24)  Quinn Brodey vs. San Jose State (5/2/17) Ids (3-Run HR. B9), 5-3 vs. Washington State (4/5/24)  Malcolm Moore at Cal State Fullerton (2/17/23) Malcolm Moore at Cal State Fullerton (2/17/23)
A Leadoff Home Run on Road Led Off Inning with a Home Run 2 Home Runs in an Inning A Grand Slam 2 Forand Slams in a Game An Inside-the-Park Grand Slam A Pinch-Hit Home Run An Inside-the-Park Home Run An Inside-the-Park Home Run Brady Reynol Home Run in First Career Game Home Run in First Stanford At Bat Home Run for First Career Hit Home Run for First Stanford Hit Home Run for First Stanford Hit Home Run for First Stanford Hit	Brock Jones at Utah (5/15/22)  Malcolm Moore (84) vs. California (4/26/24) Jimmy Nati (85) vs. California (4/27/24) Malcolm Moore vs. #16 Dregon (4/27/24)  2. Kody Huff vs. #17 UC Irvine (6/5/21) Sean Ratliff at Arizona State (4/6/07) Gabe Springer (2-Run HR, B9) vs. USC (3/17/24)  Quinn Brodey vs. San Jose State (5/217) Ids (3-Run HR, B9), 5-3 vs. Washington State (4/5/24)  Malcolm Moore at Cal State Fullerton (2/17/23) Malcolm Moore at Cal State Fullerton (2/17/23)  Malcolm Moore at Cal State Fullerton (2/17/23) Brandon Larson vs. Penn State (2/24/24)
A Leadoff Home Run on Road Led Off Inning with a Home Run 2 Home Runs in an Inning A Grand Slam 2 Forand Slams in a Game An Inside-the-Park Grand Slam A Pinch-Hit Home Run An Inside-the-Park Home Run An Inside-the-Park Home Run Brady Reynol Home Run in First Career Game Home Run in First Stanford At Bat Home Run for First Starford At Bat Home Run for First Stanford Hit Home Run for First Stanford Hit Home Runs in Consecutive AB Home Runs in Consecutive AB	Brock Jones at Utah (5/15/22)  Malcolm Moore (84) vs. California (4/26/24) Jimmy Nati (85) vs. California (4/27/24) Malcolm Moore vs. #16 Oregon (4/27/24) 2. Kody Huff vs. #17 UC Irvine (6/5/21) Sean Ratliff at Arizona State (4/6/07) Gabe Springer (2-Run HR. B9) vs. USC (3/17/24)  Quinn Brodey vs. San Jose State (5/2/17) Ids (3-Run HR. B9), 5-3 vs. Washington State (4/5/24)  Malcolm Moore at Cal State Fullerton (2/17/23) Malcolm Moore at Cal State Fullerton (2/17/23) Malcolm Moore at Cal State Fullerton (2/17/23) Brandon Larson vs. Penn State (2/24/24)  2. Jimmy Nati vs. Arizona State (5/12/24)
A Leadoff Home Run on Road Led Off Inning with a Home Run 2 Home Runs in an Inning A Grand Slam 2 Forand Slams in a Game An Inside-the-Park Grand Slam A Pinch-Hit Home Run An Inside-the-Park Home Run An Inside-the-Park Home Run Brady Reynol Home Run in First Career Game Home Run in First Stanford At Bat Home Run for First Starford At Bat Home Run for First Stanford Hit Home Run for First Stanford Hit Home Runs in Consecutive AB Home Runs in Consecutive AB	Brock Jones at Utah (5/15/22)  Malcolm Moore (84) vs. California (4/26/24) Jimmy Nati (85) vs. California (4/27/24) Malcolm Moore vs. #16 Oregon (4/27/24)  2. Kody Huff vs. #17 UC Irvine (6/5/21) Sean Ratliff at Arizona State (4/6/07) Gabe Springer (2-Run HR. B9) vs. USC (3/17/24)  Quinn Brodey vs. San Jose State (5/217) Ids (3-Run HR. B9), 5-3 vs. Washington State (4/5/24)  Malcolm Moore at Cal State Fullerton (2/17/23) Malcolm Moore at Cal State Fullerton (2/17/23) Brandon Larson vs. Penn State (2/24/24)  2. Jimmy Nati vs. Arizona State (5/12/24)  3. Malcolm Moore vs. #16 Oregon (4/19/24)
A Leadoff Home Run on Road Led Off Inning with a Home Run 2 Home Runs in an Inning A Brand Slam 2+ Grand Slams in a Game An Inside-the-Park Grand Slam A Pinch-Hit Home Run An Inside-the-Park Home Run Brady Reynol Home Run in First Career Game Home Run in First Stanford At Bat Home Run for First Career Hit Home Run for First Stanford Hit Home Runs in Consecutive AB Home Runs in Consecutive AB Home Runs in 4+ Consecutive AB	Brock Jones at Utah (5/15/22)  Malcolm Moore (84) vs. California (4/26/24) Jimmy Nati (85) vs. California (4/27/24) Malcolm Moore vs. #16 Oregon (4/27/24)  2. Kody Huff vs. #17 UC Irvine (6/5/21) Sean Ratliff at Arizona State (4/6/07) Gabe Springer (2-Run HR. B9) vs. USC (3/17/24)  Quinn Brodey vs. San Jose State (5/217) Ids (3-Run HR. B9), 5-3 vs. Washington State (4/5/24)  Malcolm Moore at Cal State Fullerton (2/17/23) Malcolm Moore at Cal State Fullerton (2/17/23) Brandon Larson vs. Penn State (2/24/24)  2. Jimmy Nati vs. Arizona State (5/12/24)  3. Malcolm Moore vs. #16 Oregon (4/19/24)
A Leadoff Home Run on Road Led Off Inning with a Home Run 2 Home Runs in an Inning A Brand Slam 2+ Grand Slams in a Game An Inside-the-Park Grand Slam A Pinch-Hit Home Run An Inside-the-Park Home Run Brady Reynol Home Run in First Career Game Home Run in First Stanford At Bat Home Run for First Career Hit Home Run for First Stanford Hit Home Runs in Consecutive AB Home Runs in 3+ Consecutive AB Home Runs in 4+ Consecutive AB Home Runs in Consecutive AB Home Runs in Consecutive AB	Brock Jones at Utah (5/15/22)  Malcolm Moore (84) vs. California (4/26/24) Jimmy Nati (85) vs. California (4/27/24) Malcolm Moore vs. #16 Dregon (4/27/24) 2. Kody Huff vs. #17 UC Irvine (6/5/21) Sean Ratliff at Arizona State (4/6/07) Gabe Springer (2-Run HR. B9) vs. USC (3/17/24)  Quinn Brodey vs. San Jose State (5/2/17) ids (3-Run HR. B9), 5-3 vs. Washington State (4/5/24)  Malcolm Moore at Cal State Fullerton (2/17/23) Malcolm Moore at Cal State Fullerton (2/17/23) Malcolm Moore at Cal State Fullerton (2/17/23) Brandon Larson vs. Penn State (2/24/24) 2. Jimmy Nati vs. Arizona State (5/12/24) 3. Malcolm Moore vs. #16 Dregon (4/8//24) 4. Andrew Daschbach vs. Cal Poly (5/14/19) 2. Charlie Saum #16 Dregon (4/20/24) & #16 Dregon (4/21/24)
A Leadoff Home Run on Road Led Off Inning with a Home Run 2 Home Runs in an Inning A Forand Slam 2 Forand Slams in a Game An Inside-the-Park Grand Slam A Pinch-Hit Home Run An Inside-the-Park Home Run An Inside-the-Park Home Run A Walk Off Home Run Brady Reynol Home Run in First Career Game Home Run in First Stanford At Bat Home Run for First Career Hit Home Run for First Stanford Hit Home Runs in Consecutive AB Home Runs in 4 Consecutive AB Home Runs in Consecutive Games Home Runs in Consecutive Games	Brock Jones at Utah (5/15/22)  Malcolm Moore (84) vs. California (4/26/24) Jimmy Nati (85) vs. California (4/27/24) Malcolm Moore vs. #16 Oregon (4/27/24) 2. Kody Huff vs. #17 UC Irvine (6/5/21) Sean Ratliff at Arizona State (4/6/07) Gabe Springer (2-Run HR. B9) vs. USC (3/17/24)  Quinn Brodey vs. San Jose State (5/2/17) Ids (3-Run HR. B9), 5-3 vs. Washington State (4/5/24) Malcolm Moore at Cal State Fullerton (2/17/23) Malcolm Moore at Cal State Fullerton (2/17/23) Malcolm Moore at Cal State Fullerton (2/17/23) Brandon Larson vs. Penn State (2/24/24) 2. Jimmy Nati vs. Arizona State (5/12/24) 3. Malcolm Moore vs. #16 Oregon (4/19/24) 4. Andrew Daschbach vs. Cal Poly (5/14/19) 2. Charlie Saum #16 Oregon (4/20/24) & #16 Oregon (4/21/24) 3. Drew Bowser
A Leadoff Home Run on Road Led Off Inning with a Home Run 2 Home Runs in a Home Run 2 Home Runs in a Home 2 Forand Slam 2 Forand Slams in a Game An Inside-the-Park Grand Slam A Pinch-Hit Home Run An Inside-the-Park Home Run  A Walk Off Home Run  Brady Reynol  Home Run in First Career Game Home Run for First Stanford At Bat Home Run for First Career Hit Home Run for First Stanford Hit  Home Runs in Consecutive AB Home Runs in 4 Consecutive AB Home Runs in Consecutive AB Home Runs in Consecutive Games  Home Runs in Consecutive Games  Home Runs in 3 Consecutive Games	Brock Jones at Utah (5/15/22)  Malcolm Moore (84) vs. California (4/26/24) Jimmy Nati (85) vs. California (4/27/24) Malcolm Moore vs. #16 Oregon (4/27/24) 2. Kody Huff vs. #17 UC Irvine (6/5/21) Sean Ratliff at Arizona State (4/6/07) Gabe Springer (2-Run HR, B9) vs. USC (3/17/24)  Quinn Brodey vs. San Jose State (5/2/17) Ids (3-Run HR, B9), 5-3 vs. Washington State (4/5/24) Malcolm Moore at Cal State Fullerton (2/17/23) Malcolm Moore at Cal State Fullerton (2/17/23) Malcolm Moore at Cal State Fullerton (2/17/23) Brandon Larson vs. Penn State (2/24/24) 2. Jimmy Nati vs. Arizona State (5/12/24) 3. Malcolm Moore vs. #16 Oregon (4/19/24) 4. Andrew Daschbach vs. Cal Poly (5/14/19)  2. Charlie Saum #16 Oregon (4/20/24) & #16 Oregon (4/21/24) 3. Drew Bowser
A Leadoff Home Run on Road Led Off Inning with a Home Run 2 Home Runs in an Inning A Brand Slam 2+ Grand Slams in a Game An Inside-the-Park Grand Slam A Pinch-Hit Home Run An Inside-the-Park Home Run A Walk Off Home Run Brady Reynol Home Run in First Career Game Home Run in First Stanford At Bat Home Run for First Gareer Hit Home Run for First Stanford Hit Home Runs in 2+ Consecutive AB Home Runs in 3+ Consecutive AB Home Runs in Gonsecutive Games  Home Runs in 3+ Consecutive Games  Let Man Sin 3+ Consecutive Games  Home Runs in 3+ Consecutive Games  Let Man Sin 3+ Consecutive Games	Brock Jones at Utah (5/15/22)  Melcolm Moore (84) vs. Celifornia (4/26/24) Jimmy Nati (85) vs. Celifornia (4/26/24) Malcolm Moore vs. #16 Dregon (4/27/24) 2. Kody Huff vs. #17 UC Irvine (6/5/21) Sean Ratiff at Arizona State (4/6/07) Gabe Springer (2-Run HR. B9) vs. USC (3/17/24)  Quinn Brodey vs. San Jose State (5/2/17) Ids (3-Run HR. B9), 53 vs. Washington State (4/5/24) Malcolm Moore at Cal State Fullerton (2/17/23) Malcolm Moore at Cal State Fullerton (2/17/23) Malcolm Moore at Cal State Fullerton (2/17/23) Brandon Larson vs. Penn State (2/24/24) 2. Jimmy Nati vs. Arizona State (5/12/24) 3. Malcolm Moore vs. #16 Dregon (4/19/24) 4. Andrew Daschbach vs. Cal Poly (5/14/19) 2. Charlie Saum #16 Dregon (4/20/24) & #16 Dregon (4/21/24) 3. Drew Bowser as (6/10/23), vs. Texas (6/11/23) & vs. Texas (6/12/33) 4. Drew Bowser
A Leadoff Home Run on Road Led Off Inning with a Home Run 2 Home Runs in an Inning A Brand Slam 2+ Grand Slams in a Game An Inside-the-Park Grand Slam A Pinch-Hit Home Run An Inside-the-Park Home Run An Inside-the-Park Home Run Brady Reynol Home Run in First Career Game Home Run in First Stanford At Bat Home Run for First Career Hit Home Run for First Career Hit Home Runs in Consecutive AB Home Runs in 3+ Consecutive AB Home Runs in 14+ Consecutive Games  Ws. Tex Home Runs in 3+ Consecutive Games  Ws. Tex Home Runs in 4+ Consecutive Games	Brock Jones at Utah (5/15/22)  Melcolm Moore (84) vs. Celifornia (4/26/24) Jimmy Nati (85) vs. Celifornia (4/26/24) Malcolm Moore vs. #16 Dregon (4/27/24) 2. Kody Huff vs. #17 UC Irvine (6/5/21) Sean Ratiff at Arizona State (4/6/07) Gabe Springer (2-Run HR. B9) vs. USC (3/17/24)  Quinn Brodey vs. San Jose State (4/6/07) Ids (3-Run HR. B9). 5-3 vs. Washington State (4/5/24) Malcolm Moore at Cal State Fullerton (2/17/23) Malcolm Moore at Cal State Fullerton (2/17/23) Malcolm Moore at Cal State Fullerton (2/17/23) Brandon Larson vs. Penn State (2/24/24) 2. Jimmy Nati vs. Arizona State (5/12/24) 4. Andrew Daschbach vs. Cal Poly (5/14/19) 2. Charlie Saum #16 Oregon (4/20/24) & #16 Oregon (4/21/24) as (6/10/23), vs. Texas (6/11/23) & vs. Texas (6/12/23) 4. Drew Bowser #13 Texas State (6/6/22), vs. #13 Texas State (6/6/22)
A Leadoff Home Run on Road Led Off Inning with a Home Run 2 Home Runs in an Inning A Grand Slam 2 Forand Slam 2 Forand Slams in a Game An Inside-the-Park Grand Slam A Pinch-Hit Home Run An Inside-the-Park Home Run An Inside-the-Park Home Run Home Run in First Career Game Home Run in First Stanford At Bat Home Run for First Stanford At Bat Home Run for First Stanford Hit Home Runs in Consecutive AB Home Runs in 3 Fonsecutive AB Home Runs in Consecutive Games Home Runs in 3 Consecutive Games Home Runs in 13 Fonsecutive Games Vs. Tex Home Runs in 4 Fonsecutive Games Vs. Fonsecutive Games	Brock Jones at Utah (5/15/22)  Malcolm Moore (84) vs. California (4/26/24) Jimmy Nati (85) vs. California (4/27/24) Malcolm Moore vs. #16 Dregon (4/27/24) 2. Kody Huff vs. #17 UC Irvine (6/5/21) Sean Ratliff at Arizona State (4/6/07) Gabe Springer (2-Run HR, B9) vs. USC (3/17/24)  Quinn Brodey vs. San Jose State (5/217) Ids (3-Run HR, B9), 5-3 vs. Washington State (4/5/24) Malcolm Moore at Cal State Fullerton (2/17/23) Malcolm Moore at Cal State Fullerton (2/17/23) Malcolm Moore at Cal State Fullerton (2/17/23) Brandon Larson vs. Penn State (2/24/24) 2. Jimmy Nati vs. Arizona State (5/12/24) 3. Malcolm Moore vs. #16 Dregon (4/19/24) 4. Andrew Daschbach vs. Cal Poly (5/14/19)  2. Charlie Saum #16 Dregon (4/20/24) & #16 Dregon (4/21/24) as (6/10/23), vs. Texas (6/11/23) & vs. Texas (6/12/23)  4. Drew Bowser as (6/10/23), vs. Texas (6/11/23) & vs. Connecticut (6/12/22) vs. Connecticut (6/11/22) & vs. Connecticut (6/12/22) vs. Connecticut (6/11/22) & vs. Connecticut (6/12/22) vs. Connecticut (6/11/22) & vs. Connecticut (6/12/22)
A Leadoff Home Run on Road Led Off Inning with a Home Run 2 Home Runs in an Inning A Frand Slam 2* Grand Slams in a Game An Inside-the-Park Grand Slam A Pinch-Hit Home Run An Inside-the-Park Home Run An Inside-the-Park Home Run An Inside-the-Park Home Run Home Run in First Career Game Home Run in First Stanford At Bat Home Run for First Stanford At Bat Home Run for First Stanford Hit Home Runs in Consecutive AB Home Runs in 3* Consecutive AB Home Runs in 3* Consecutive Games  Ws. Tex Home Runs in 4* Consecutive Games  Vs. # Home Runs in 4* Consecutive Games	Brock Jones at Utah (5/15/22)  Malcolm Moore (84) vs. California (4/26/24) Jimmy Nati (85) vs. California (4/26/24) Alimy Nati (85) vs. California (4/27/24) 2. Kody Huff vs. #17 UC Irvine (6/5/21) Sean Ratliff at Arizona State (4/6/07) Gabe Springer (2-Run HR, B9) vs. USC (3/17/24)  Quinn Brodey vs. San Jose State (5/2/17) Ids (3-Run HR, B9), 5-3 vs. Washington State (4/5/24) Malcolm Moore at Cal State Fullerton (2/17/23) Malcolm Moore at Cal State Fullerton (2/17/23) Malcolm Moore at Cal State Fullerton (2/17/23) Brandon Larson vs. Penn State (2/24/24) 2. Jimmy Nati vs. Arizona State (5/12/24) 3. Malcolm Moore vs. #16 Dregon (4/29/24) 4. Andrew Daschbach vs. Cal Poly (5/14/19) 2. Charlie Saum #16 Dregon (4/20/24) & #16 Dregon (4/21/24) 3. Drew Bowser as (6/10/23), vs. Texas (6/11/23) & vs. Texas (6/12/23) 4. Drew Bowser 13 Texas State (6/6/22), vs. #13 Texas State (6/6/22) vs. Connecticut (6/17/22) & vs. Connecticut (6/17/22) 6. Brock Jones
A Leadoff Home Run on Road Led Off Inning with a Home Run 2 Home Runs in an Inning A Crand Slam 2 Frand Slam 2 Frand Slams in a Game An Inside-the-Park Grand Slam A Pinch-Hit Home Run An Inside-the-Park Home Run An Inside-the-Park Home Run Brady Reynol Home Run in First Career Game Home Run in First Stanford At Bat Home Run for First Stanford At Bat Home Run for First Stanford At Bat Home Runs in Consecutive AB Home Runs in 4 Consecutive AB Home Runs in 4 Consecutive Games  VS. # Home Runs in 4 Consecutive Games  VS. # Home Runs in 4 Consecutive Games  VS. # Home Runs in 5 Consecutive Games  VS. #  Home Runs in 5 Consecutive Games  VS. #  Home Runs in 5 Consecutive Games  VS. #  Home Runs in 5 Consecutive Games  VS. #  Home Runs in 5 Consecutive Games  VS. #  Home Runs in 5 Consecutive Games  VS. #  Home Runs in 5 Consecutive Games  VS. #  Home Runs in 5 Consecutive Games  VS. #	Brock Jones at Utah (5/15/22)  Malcolm Moore (84) vs. California (4/26/24) Jimmy Nati (85) vs. California (4/27/24) Malcolm Moore vs. #16 Dregon (4/27/24) 2. Kody Huff vs. #17 Uc Irvine (6/5/21) Sean Ratilif at Arizona State (4/6/07) Gabe Springer (2-Run HR. B9) vs. USC (3/17/24)  Quinn Brodey vs. San Jose State (5/2/17) Ids (3-Run HR. B9). 5-3 vs. Washington State (4/5/24)  Malcolm Moore at Cal State Fullerton (2/17/23) Malcolm Moore at Cal State Fullerton (2/17/23) Malcolm Moore at Cal State Fullerton (2/17/23) Brandon Larson vs. Penn State (2/24/24)  2. Jimmy Nati vs. Arizona State (5/12/24) 3. Malcolm Moore vs. #16 Oregon (4/19/24) 4. Andrew Daschbach vs. Cal Poly (5/14/19)  2. Charlie Saum #16 Oregon (4/20/24) & #16 Oregon (4/27/24) 3. Drew Bowser as (6/10/23), vs. Texas (6/11/23) & vs. Texas (6/12/23) vs. Connecticut (6/17/22) & vs. Connecticut (6/12/22) 6. Brock Jones (5/15/22), at Santa Clara (5/17/22), vs. USC (5/19/22)
A Leadoff Home Run on Road Led Off Inning with a Home Run 2 Home Runs in an Inning A Brand Slam 2+ Grand Slams in a Game An Inside-the-Park Grand Slam A Pinch-Hit Home Run An Inside-the-Park Home Run An Inside-the-Park Home Run Brady Reynol Home Run in First Career Game Home Run in First Stanford At Bat Home Run for First Gareer Hit Home Run for First Stanford Hit Home Runs in Consecutive AB Home Runs in 3+ Consecutive AB Home Runs in 3+ Consecutive Games  Home Runs in 3+ Consecutive Games  Home Runs in 3+ Consecutive Games  Home Runs in 5+ Consecutive Games  Vs. † Home Runs in 5+ Consecutive Games  A Utah Vs. USC (5/2	Brock Jones at Utah (5/15/22)  Malcolm Moore (84) vs. California (4/26/24)  Jimmy Nati (85) vs. California (4/27/24)  Alacolm Moore vs. #16 Dregon (4/27/24)  2. Kody Huff vs. #17 UC Irvine (6/5/21)  Sean Ratliff at Arizona State (4/6/07)  Gabe Springer (2-Run HR. B9) vs. USC (3/17/24)  Quinn Brodey vs. San Jose State (5/2/17)  Ids (3-Run HR. B9), 5-3 vs. Washington State (4/5/24)  Malcolm Moore at Cal State Fullerton (2/17/23)  Malcolm Moore at Cal State Fullerton (2/17/23)  Malcolm Moore at Cal State Fullerton (2/17/23)  Brandon Larson vs. Penn State (2/24/24)  2. Jimmy Nati vs. Arizona State (5/12/24)  3. Malcolm Moore vs. #16 Oregon (4/19/24)  4. Andrew Daschbach vs. Cal Poly (5/14/19)  2. Charlie Saum  #16 Oregon (4/20/24) & #16 Dregon (4/19/24)  3. Drew Bowser  #18 Texas State (6/5/22), vs. #13 Texas State (6/6/22)  vs. Connecticut (6/11/22) & vs. Connecticut (6/11/22)  6. Brock Jones  (5/15/22), at Santa Clare (5/17/22), vs. USC (5/19/22)  0/22), vs. USC (5/21/22) & vs. Arizona State (May 25)
A Leadoff Home Run on Road Led Off Inning with a Home Run 2 Home Runs in an Inning A Brand Slam 2+ Grand Slams in a Game An Inside-the-Park Grand Slam A Pinch-Hit Home Run An Inside-the-Park Home Run An Inside-the-Park Home Run Brady Reynol Home Run in First Career Game Home Run in First Stanford At Bat Home Run for First Career Hit Home Run for First Career Hit Home Runs in Consecutive AB Home Runs in 3+ Consecutive AB Home Runs in 3+ Consecutive Games  Home Runs in 3+ Consecutive Games  Home Runs in 5+ Consecutive Games  Vs. # Home Runs in 5+ Consecutive Games  Vs. # Home Runs in 6+ Consecutive Games  At Utah  Vs. USC (5/2) Home Runs in 6+ Consecutive Games	Brock Jones at Utah (5/15/22)  Melcolm Moore (84) vs. Celifornia (4/26/24) Jimmy Nati (85) vs. Celifornia (4/26/24) Malcolm Moore vs. #16 Dregon (4/27/24) 2. Kody Huff vs. #17 UC Irvine (6/5/21) Sean Ratilff at Arizona State (4/6/07) Gabe Springer (2-Run HR. B9) vs. USC (3/17/24)  Quinn Brodey vs. San Jose State (4/6/07) Ids (3-Run HR. B9). 5-3 vs. Washington State (4/5/24) Malcolm Moore at Cal State Fullerton (2/17/23) Malcolm Moore at Cal State Fullerton (2/17/23) Malcolm Moore at Cal State Fullerton (2/17/23) Brandon Larson vs. Penn State (2/24/24) 2. Jimmy Nati vs. Arizona State (5/12/24) 4. Andrew Daschbach vs. Cal Poly (5/14/19) 2. Charlie Saum #16 Oregon (4/20/24) & #16 Oregon (4/21/24) a. Melcolm Moore vs. #16 Oregon (4/12/24) 4. Andrew Daschbach vs. Cal Poly (5/14/19) 2. Charlie Saum #16 Oregon (4/20/24) & #16 Oregon (4/21/24) as (6/10/23), vs. Texas (6/11/23) & vs. Texas (6/12/23) 4. Drew Bowser #13 Texas State (6/5/22), vs. #13 Texas State (6/6/22) vs. Connecticut (6/11/22) & vs. Connecticut (6/12/22) 6. Brock Jones (5/15/22), at Santa Clara (5/17/22), vs. USC (5/19/22) 0/22), vs. USC (5/21/22) & vs. Arizona State (May 25) 6. Brock Jones
A Leadoff Home Run on Road Led Off Inning with a Home Run 2 Home Runs in an Inning A Grand Slam 2+ Grand Slams in a Game An Inside-the-Park Grand Slam A Pinch-Hit Home Run An Inside-the-Park Home Run An Inside-the-Park Home Run Home Run in First Career Game Home Run in First Stanford At Bat Home Run for First Stanford At Bat Home Run for First Stanford Hit Home Runs in Consecutive AB Home Runs in 3+ Consecutive AB Home Runs in 3- Consecutive AB Home Runs in 4- Consecutive Games  Vs. Tex Home Runs in 4- Consecutive Games  vs. # Home Runs in 5- Consecutive Games  vs. # Home Runs in 5- Consecutive Games  vs. # Home Runs in 5- Consecutive Games  vs. # Home Runs in 6- Consecutive Games  at Utah vs. USC (5/2 Home Runs in 6- Consecutive Games  at Utah vs. USC (5/2 Home Runs in 6- Consecutive Games	Brock Jones at Utah (5/15/22)  Malcolm Moore (84) vs. California (4/26/24) Jimmy Nati (85) vs. California (4/27/24) Malcolm Moore vs. #16 Dregon (4/27/24) 2. Kody Huff vs. #17 UC Irvine (6/5/21) Sean Ratliff at Arizona State (4/6/07) Gabe Springer (2-Run HR. B9) vs. USC (3/17/24)  Quinn Brodey vs. San Jose State (5/217) Ids (3-Run HR. B9). 5-3 vs. Washington State (4/5/24) Malcolm Moore at Cal State Fullerton (2/17/23) Malcolm Moore at Bal State Fullerton (2/17/23) Malcolm Moore at Bal State Fullerton (2/17/23) Malcolm Moore at Cal Stat
A Leadoff Home Run on Road Led Off Inning with a Home Run 2 Home Runs in an Inning A Grand Slam 2+ Grand Slams in a Game An Inside-the-Park Grand Slam A Pinch-Hit Home Run An Inside-the-Park Home Run An Inside-the-Park Home Run Home Run in First Career Game Home Run in First Stanford At Bat Home Run for First Stanford At Bat Home Run for First Stanford Hit Home Runs in Consecutive AB Home Runs in 3+ Consecutive AB Home Runs in 3- Consecutive AB Home Runs in 4- Consecutive Games  Vs. Tex Home Runs in 4- Consecutive Games  vs. # Home Runs in 5- Consecutive Games  vs. # Home Runs in 5- Consecutive Games  vs. # Home Runs in 5- Consecutive Games  vs. # Home Runs in 6- Consecutive Games  at Utah vs. USC (5/2 Home Runs in 6- Consecutive Games  at Utah vs. USC (5/2 Home Runs in 6- Consecutive Games	Brock Jones at Utah (5/15/22)  Melcolm Moore (84) vs. Celifornia (4/26/24) Jimmy Nati (85) vs. Celifornia (4/26/24) Malcolm Moore vs. #16 Dregon (4/27/24) 2. Kody Huff vs. #17 UC Irvine (6/5/21) Sean Ratilff at Arizona State (4/6/07) Gabe Springer (2-Run HR. B9) vs. USC (3/17/24)  Quinn Brodey vs. San Jose State (4/6/07) Ids (3-Run HR. B9). 5-3 vs. Washington State (4/5/24) Malcolm Moore at Cal State Fullerton (2/17/23) Malcolm Moore at Cal State Fullerton (2/17/23) Malcolm Moore at Cal State Fullerton (2/17/23) Brandon Larson vs. Penn State (2/24/24) 2. Jimmy Nati vs. Arizona State (5/12/24) 4. Andrew Daschbach vs. Cal Poly (5/14/19) 2. Charlie Saum #16 Oregon (4/20/24) & #16 Oregon (4/21/24) a. Melcolm Moore vs. #16 Oregon (4/12/24) 4. Andrew Daschbach vs. Cal Poly (5/14/19) 2. Charlie Saum #16 Oregon (4/20/24) & #16 Oregon (4/21/24) as (6/10/23), vs. Texas (6/11/23) & vs. Texas (6/12/23) 4. Drew Bowser #13 Texas State (6/5/22), vs. #13 Texas State (6/6/22) vs. Connecticut (6/11/22) & vs. Connecticut (6/12/22) 6. Brock Jones (5/15/22), at Santa Clara (5/17/22), vs. USC (5/19/22) 0/22), vs. USC (5/21/22) & vs. Arizona State (May 25) 6. Brock Jones
A Leadoff Home Run on Road Led Off Inning with a Home Run 2 Home Runs in an Inning A Frand Slam 2 Frand Slams in a Game An Inside-the-Park Grand Slam A Pinch-Hit Home Run An Inside-the-Park Home Run An Inside-the-Park Home Run An Inside-the-Park Home Run Home Run in First Career Game Home Run in First Stanford At Bat Home Run for First Stanford At Bat Home Run for First Stanford Hit Home Runs in Consecutive AB Home Runs in 3 Consecutive AB Home Runs in 3 Consecutive Games  Ws. Tex Home Runs in 4 Consecutive Games  Vs. ‡ Home Runs in 5 Consecutive Games  Vs. ‡ Home Runs in 5 Consecutive Games  Vs. ‡ Home Runs in 6 Consecutive Games  at Utah Vs. USC (5/2) Home Runs in 6 Consecutive Games  at Utah Vs. USC (5/2)  Home Runs in 6 Consecutive Games  at Utah Vs. USC (5/2)	Brock Jones at Utah (5/15/22) Malcolm Moore (84) vs. California (4/26/24) Jimmy Nati (85) vs. California (4/27/24) Malcolm Moore vs. #16 Dregon (4/27/24) 2. Kody Huff vs. #17 UC Irvine (6/5/21) Sean Ratliff at Arizona State (4/6/07) Gabe Springer (2-Run HR. B9) vs. USC (3/17/24)  Quinn Brodey vs. San Jose State (5/2/17) Ids (3-Run HR. B9), 5-3 vs. Washington State (4/5/24) Malcolm Moore at Cal State Fullerton (2/17/23) Malcolm Moore at Cal State Fullerton (2/17/23) Malcolm Moore at Cal State Fullerton (2/17/23) Brandon Larson vs. Penn State (2/24/24) 2. Jimmy Nati vs. Arizona State (5/12/24) 3. Malcolm Moore vs. #16 Dregon (4/29/24) 4. Andrew Daschbach vs. Cal Poly (5/14/19)  2. Charlie Saum #16 Dregon (4/20/24) & #16 Dregon (4/21/24) 3. Drew Bowser as (6/10/23), vs. Texas (6/11/23) & vs. Texas (6/12/23) vs. Connecticut (6/11/22) & vs. £13 Exas State (6/6/22) vs. Connecticut (6/11/22) & vs. £13 Exas State (6/6/22) vs. Connecticut (6/11/22) & vs. £13 Exas State (6/6/22) vs. Connecticut (6/11/22) & vs. £13 Exas State (6/6/22) vs. USC (5/21/22) & vs. £13 Exas State (May 25) (5/15/22), at Santa Clara (5/17/22), vs. USC (5/19/22) (0/22), vs. USC (5/21/22) & vs. Arizona State (May 25) (5/15/22), at Santa Clara (5/17/22), vs. USC (5/19/22) (0/22), vs. USC (5/21/22) & vs. Arizona State (May 25) (5/15/22), at Santa Clara (5/17/22), vs. USC (5/19/22) (0/22), vs. USC (5/21/22) & vs. Arizona State (May 25)
A Leadoff Home Run on Road Led Off Inning with a Home Run 2 Home Runs in an Inning A Brand Slam 2+ Grand Slams in a Game An Inside-the-Park Grand Slam A Pinch-Hit Home Run An Inside-the-Park Home Run An Inside-the-Park Home Run Home Run in First Career Game Home Run in First Stanford At Bat Home Run in First Stanford At Bat Home Run for First Career Hit Home Runs in Consecutive AB Home Runs in 3+ Consecutive AB Home Runs in 3+ Consecutive Games  Ws. Tex Home Runs in 4+ Consecutive Games  Home Runs in 5+ Consecutive Games  Los Tex Home Runs in 6+ Consecutive Games  at Utah Vs. USC (5/2 3+ Walks	Brock Jones at Utah (5/15/22)  Melcolm Moore (84) vs. California (4/26/24)  Jimmy Nati (85) vs. California (4/26/24)  Malcolm Moore vs. #16 Dregon (4/27/24)  2. Kody Huff vs. #17 UC Irvine (6/5/21)  Sean Ratilif at Arizona State (4/6/07)  Gabe Springer (2-Run HR. B9) vs. USC (3/17/24)  Quinn Brodey vs. San Jose State (4/6/07)  Gabe Springer (2-Run HR. B9) vs. USC (3/17/24)  Quinn Brodey vs. San Jose State (4/6/07)  Gabe Springer (2-Run HR. B9) vs. USC (3/17/24)  Quinn Brodey vs. San Jose State (4/6/07)  Gabe Springer (2-Run HR. B9) vs. USC (3/17/24)  Ids (3-Run HR. B9), 5-3 vs. Washington State (4/5/24)  Malcolm Moore at Cal State Fullerton (2/17/23)  Malcolm Moore at Cal State Fullerton (2/17/23)  Brandon Larson vs. Penn State (2/24/24)  2. Jimmy Nati vs. Arizona State (5/12/24)  3. Malcolm Moore vs. #16 Oregon (4/19/24)  4. Andrew Daschbach vs. Cal Poly (5/14/19)  2. Charlie Saum  #16 Oregon (4/20/24) & #16 Oregon (4/19/24)  as (6/10/23), vs. Texas (6/11/23) & vs. Texas (6/12/23)  4. Drew Bowser  #13 Texas State (6/6/22), vs. #13 Texas State (6/6/22)  vs. Connecticut (6/11/22) & vs. Connecticut (6/17/22)  vs. USC (5/12/22) & vs. Arizona State (May 25)  (6/15/22), at Santa Clara (5/17/22), vs. USC (5/19/22)  0/22), vs. USC (5/21/22) & vs. Arizona State (May 25)
A Leadoff Home Run on Road Led Off Inning with a Home Run 2 Home Runs in an Inning A Brand Slam 2+ Grand Slams in a Game An Inside-the-Park Grand Slam A Pinch-Hit Home Run An Inside-the-Park Home Run An Inside-the-Park Home Run Home Run in First Career Game Home Run in First Stanford At Bat Home Run in First Stanford At Bat Home Run for First Career Hit Home Runs in Consecutive AB Home Runs in 3+ Consecutive AB Home Runs in 3+ Consecutive Games  VS. Tex Home Runs in 4+ Consecutive Games  WS. Tex Home Runs in 5+ Consecutive Games  AU Utah VS. USC (5/2 3+ Walks 4+ Walks	Brock Jones at Utah (5/15/22)  Melcolm Moore (84) vs. California (4/26/24) Jimmy Nati (85) vs. California (4/27/24) Malcolm Moore vs. #16 Dregon (4/27/24) 2. Kody Huff vs. #17 UC Irvine (6/5/21) Sean Ratilff at Arizona State (4/6/07) Gabe Springer (2-Run HR. B9) vs. USC (3/17/24)  Quinn Brodey vs. San Jose State (4/6/07) Gabe Springer (2-Run HR. B9) vs. USC (3/17/24)  Quinn Brodey vs. San Jose State (4/5/24)  Malcolm Moore at Cal State Fullerton (2/17/23) Malcolm Moore at Cal State Fullerton (2/17/23) Malcolm Moore at Cal State Fullerton (2/17/23) Brandon Larson vs. Penn State (2/24/24)  2. Jimmy Nati vs. Arizona State (5/12/24) 3. Malcolm Moore vs. #16 Oregon (4/19/24) 4. Andrew Daschbach vs. Cal Poly (5/14/19)  2. Charlie Saum #16 Oregon (4/20/24) & #16 Dregon (4/19/24) as (6/10/23), vs. Texas (6/11/23) & vs. Texas (6/12/23) as (6/10/23), vs. Texas (6/11/23) & vs. Texas State (6/6/22) vs. Connecticut (6/11/22) & vs. Connecticut (6/17/22) vs. USC (5/21/22) & vs. Arizona State (May 25) (5/15/22), at Santa Clara (5/17/22), vs. USC (5/19/22) 0/22), vs. USC (5/21/22) & vs. Arizona State (May 25)  3. Malcolm Moore vs. USC (3/17/24) 4. Braden Montgomery at Oklahoma (3/30/23) 4. Braden Montgomery at Oklahoma (3/30/23)
A Leadoff Home Run on Road Led Off Inning with a Home Run 2 Home Runs in an Inning A Grand Slam 2+ Grand Slams in a Game An Inside-the-Park Grand Slam A Pinch-Hit Home Run An Inside-the-Park Home Run An Inside-the-Park Home Run Home Run in First Career Game Home Run in First Stanford At Bat Home Run for First Stanford At Bat Home Run for First Stanford Hit Home Runs in Consecutive AB Home Runs in 3+ Consecutive AB Home Runs in 3+ Consecutive Games  Ws. Tex Home Runs in 3+ Consecutive Games  Ws. # Home Runs in 5+ Consecutive Games  Ws. # Home Runs in 6+ Consecutive Games  Us. #  Home Runs in 6+ Consecutive Games  August Stanford Stanfo	Brock Jones at Utah (5/15/22)  Malcolm Moore (84) vs. California (4/26/24) Jimmy Nati (85) vs. California (4/27/24) Malcolm Moore vs. #16 Dregon (4/27/24) 2. Kody Huff vs. #17 UC Irvine (6/5/21) Sean Ratilff at Arizona State (4/6/07) Gabe Springer (2-Run HR. B9) vs. USC (3/17/24)  Quinn Brodey vs. San Jose State (4/6/07) Gabe Springer (2-Run HR. B9) vs. USC (3/17/24)  Quinn Brodey vs. San Jose State (4/6/07) Gabe Springer (2-Run HR. B9) vs. USC (3/17/24)  Quinn Brodey vs. San Jose State (4/6/07) Gabe Springer (2-Run HR. B9) vs. USC (3/17/24)  Malcolm Moore at Cal State Fullerton (2/17/23)  A. Malcolm Moore vs. #16 Dregon (4/19/24)  2. Jimmy Nati vs. Arizona State (5/12/24)  3. Melcolm Moore vs. #16 Dregon (4/21/24)  4. Andrew Daschbach vs. Cal Poly (5/14/19)  4. Orew Bowser as (6/10/23), vs. Texas (6/11/23) & vs. Connecticut (6/12/22) vs. Connecticut (6/17/22), vs. #13 Texas State (6/6/22) vs. Connecticut (6/17/22) & vs. Arizona State (May 25)  (5/15/22), at Santa Clara (5/17/22), vs. USC (5/19/22)  0/22), vs. USC (5/21/22) & vs. Arizona State (May 25)  3. Malcolm Moore vs. USC (3/17/24)  4. Braden Montgomery at Oklahoma (3/30/23)  6. Carson Greene vs. GCU (2/28/20)
A Leadoff Home Run on Road Led Off Inning with a Home Run 2 Home Runs in an Inning A Grand Slam 2+ Grand Slams in a Game An Inside-the-Park Grand Slam A Pinch-Hit Home Run An Inside-the-Park Home Run An Inside-the-Park Home Run Home Run in First Career Game Home Run in First Stanford At Bat Home Run for First Stanford At Bat Home Run for First Stanford Hit Home Runs in Consecutive AB Home Runs in 3+ Consecutive AB Home Runs in 3+ Consecutive Games  Ws. Tex Home Runs in 3+ Consecutive Games  Ws. # Home Runs in 5+ Consecutive Games  Ws. # Home Runs in 6+ Consecutive Games  Us. #  Home Runs in 6+ Consecutive Games  August Stanford Stanfo	Brock Jones at Utah (5/15/22)  Melcolm Moore (84) vs. California (4/26/24) Jimmy Nati (85) vs. California (4/27/24) Malcolm Moore vs. #16 Dregon (4/27/24) 2. Kody Huff vs. #17 UC Irvine (6/5/21) Sean Ratilff at Arizona State (4/6/07) Gabe Springer (2-Run HR. B9) vs. USC (3/17/24)  Quinn Brodey vs. San Jose State (4/6/07) Gabe Springer (2-Run HR. B9) vs. USC (3/17/24)  Quinn Brodey vs. San Jose State (4/5/24)  Malcolm Moore at Cal State Fullerton (2/17/23) Malcolm Moore at Cal State Fullerton (2/17/23) Malcolm Moore at Cal State Fullerton (2/17/23) Brandon Larson vs. Penn State (2/24/24)  2. Jimmy Nati vs. Arizona State (5/12/24) 3. Malcolm Moore vs. #16 Oregon (4/19/24) 4. Andrew Daschbach vs. Cal Poly (5/14/19)  2. Charlie Saum #16 Oregon (4/20/24) & #16 Dregon (4/19/24) as (6/10/23), vs. Texas (6/11/23) & vs. Texas (6/12/23) as (6/10/23), vs. Texas (6/11/23) & vs. Texas State (6/6/22) vs. Connecticut (6/11/22) & vs. Connecticut (6/17/22) vs. USC (5/21/22) & vs. Arizona State (May 25) (5/15/22), at Santa Clara (5/17/22), vs. USC (5/19/22) 0/22), vs. USC (5/21/22) & vs. Arizona State (May 25)  3. Malcolm Moore vs. USC (3/17/24) 4. Braden Montgomery at Oklahoma (3/30/23) 4. Braden Montgomery at Oklahoma (3/30/23)
A Leadoff Home Run on Road Led Off Inning with a Home Run 2 Home Runs in an Inning A Crand Slam 2 Frand Slam 2 Frand Slam in a Game An Inside-the-Park Grand Slam A Pinch-Hit Home Run An Inside-the-Park Home Run An Inside-the-Park Home Run An Inside-the-Park Home Run Home Run in First Career Game Home Run in First Stanford At Bat Home Run for First Stanford At Bat Home Run for First Stanford Hit Home Runs in Consecutive AB Home Runs in 3 Fonsecutive AB Home Runs in Consecutive Games  Ws. Tex Home Runs in 4 Consecutive Games  Ws. Tex Home Runs in 5 Consecutive Games  A Utlah  Vs. USC (5/2 Home Runs in 6 Consecutive Games  at Utlah Vs. USC (5/2  3 Walks 5 Walks 6 Walks	Brock Jones at Utah (5/15/22) Malcolm Moore (84) vs. California (4/26/24) Jimmy Nati (85) vs. California (4/27/24) Malcolm Moore vs. #16 Dregon (4/27/24) 2. Kody Huff vs. #17 UC Irvine (6/5/21) Sean Ratliff at Arizona State (4/6/07) Gabe Springer (2-Run HR. B9) vs. USC (3/17/24)  Quinn Brodey vs. San Jose State (5/2/17) ids (3-Run HR. B9), 5-3 vs. Washington State (4/5/24) Malcolm Moore at Cal State Fullerton (2/17/23) Malcolm Moore at Cal State Fullerton (2/17/23) Malcolm Moore at Cal State Fullerton (2/17/23) Brandon Larson vs. Penn State (2/24/24) 2. Jimmy Nati vs. Arizona State (5/12/24) 3. Malcolm Moore vs. #16 Dregon (4/12/24) 4. Andrew Daschbach vs. Cal Poly (5/14/19)  2. Charlie Saum #16 Dregon (4/20/24) & #16 Dregon (4/21/24) 3. Drew Bowser as (6/10/23), vs. Texas (6/11/23) & vs. Texas (6/12/23) vs. Connecticut (6/11/22) & vs. Connecticut (6/17/22) vs. Connecticut (6/11/22) & vs. Arizona State (May 25) (5/15/22), at Santa Clara (5/17/22), vs. USC (5/19/22) (0/22), vs. USC (5/21/22) & vs. Arizona State (May 25)  3. Malcolm Moore vs. USC (3/17/24) 4. Braden Montgomery at Oklahoma (3/30/23) 6. Carson Greene vs. GCU (2/28/20) 6. Carson Greene vs. GCU (2/28/20) 6. Carson Greene vs. GCU (2/28/20)
A Leadoff Home Run on Road Led Off Inning with a Home Run 2 Home Runs in an Inning A Frand Slam 2 Frand Slam 3 Frand Slam in a Game An Inside-the-Park Grand Slam A Pinch-Hit Home Run An Inside-the-Park Home Run An Inside-the-Park Home Run An Inside-the-Park Home Run Home Run in First Career Game Home Run in First Career Hit Home Run for First Career Hit Home Run for First Stanford At Bat Home Runs in Consecutive AB Home Runs in 4 Consecutive AB Home Runs in 3 Consecutive Games  Vs. Tex Home Runs in 4 Consecutive Games  Vs. Tex Home Runs in 5 Consecutive Games  Vs. Tex Home Runs in 6 Consecutive Games	Brock Jones at Utah (5/15/22)  Malcolm Moore (84) vs. California (4/26/24) Jimmy Nati (85) vs. California (4/27/24) Alimon Moore vs. #16 Dregon (4/27/24) 2. Kody Huff vs. #17 UC Irvine (6/5/21) Sean Ratliff at Arizona State (4/6/07) Gabe Springer (2-Run HR. B9) vs. USC (3/17/24)  Quinn Brodey vs. San Jose State (5/2/17) ds (3-Run HR. B9). 5-3 vs. Washington State (4/5/24)  Malcolm Moore at Cal State Fullerton (2/17/23) Malcolm Moore at Cal State Fullerton (2/17/23) Malcolm Moore at Cal State Fullerton (2/17/23) Brandon Larson vs. Penn State (2/24/24)  2. Jimmy Nati vs. Arizona State (5/12/24) 3. Malcolm Moore vs. #16 Dregon (4/19/24) 4. Andrew Daschbach vs. Cal Poly (5/14/19)  2. Charlie Saum #16 Dregon (4/20/24) & #16 Dregon (4/21/24) 3. Drew Bowser #13 Texas State (6/5/22), vs. #13 Texas State (6/6/2/23) vs. Connecticut (6/11/23) & vs. Texas (6/10/23) vs. Connecticut (6/11/22) & vs. Arizona State (6/6/2/23) vs. Connecticut (6/11/22) & vs. Arizona State (May 25) 6. Brock Jones (5/15/22), at Santa Clara (5/17/22), vs. USC (5/19/22) 0/22), vs. USC (5/21/22) & vs. Arizona State (May 25) 3. Malcolm Moore vs. USC (3/17/24) 4. Braden Montgomery at Oklahoma (3/30/23) 6. Carson Greene vs. GCU (2/28/20) 2. Jimmy Nati at #21 Arizona (5/3/24)
A Leadoff Home Run on Road Led Off Inning with a Home Run 2 Home Runs in an Inning A Brand Slam 2+ Grand Slams in a Game An Inside-the-Park Grand Slam A Pinch-Hit Home Run An Inside-the-Park Home Run An Inside-the-Park Home Run Home Run in First Career Game Home Run in First Stanford At Bat Home Run in First Stanford At Bat Home Run in First Stanford At Bat Home Runs in Consecutive AB Home Runs in 3+ Consecutive AB Home Runs in 3+ Consecutive Games  Ws. Tex Home Runs in 4+ Consecutive Games  Ws. Tex Home Runs in 5+ Consecutive Games  A Utlah  Vs. USC (5/2 3+ Walks 4+ Walks 5+ Walks 6+ Walks 2+ Hit-by-Pitch 3+ Hit-by-Pitch 3+ Hit-by-Pitch 3- Hit-by-Pitch	Brock Jones at Utah (5/15/22)  Melcolm Moore (84) vs. California (4/26/24)  Jimmy Nati (85) vs. California (4/27/24)  Malcolm Moore ws. #16 Dregon (4/27/24)  2. Kody Huff vs. #17 UC Irvine (6/5/21)  Sean Ratilf at Arizona State (4/6/07)  Gabe Springer (2-Run HR. B9) vs. USC (3/17/24)  Quinn Brodey vs. San Jose State (4/6/07)  Gabe Springer (2-Run HR. B9) vs. USC (3/17/24)  Quinn Brodey vs. San Jose State (4/5/24)  Quinn Brodey vs. San Jose State (4/5/24)  Malcolm Moore at Cal State Fullerton (2/17/23)  Malcolm Moore at Cal State Fullerton (2/17/23)  Brandon Larson vs. Penn State (2/24/24)  2. Jimmy Nati vs. Arizona State (5/12/24)  3. Malcolm Moore vs. #16 Oregon (4/19/24)  4. Andrew Daschbach vs. Cal Poly (5/14/19)  2. Charlie Saum  #16 Oregon (4/20/24) & #16 Oregon (4/19/24)  4. Andrew Daschbach vs. Cal Poly (5/14/19)  2. Charlie Saum  #16 Oregon (4/20/24) & #16 Oregon (4/19/24)  3. Malcolm Moore vs. #16 Oregon (4/19/24)  4. Orew Bowser  #13 Texas State (6/6/22), vs. #13 Texas State (6/6/22)  vs. Connecticut (6/11/22) & vs. Connecticut (6/17/22)  vs. Connecticut (6/17/22) & vs. Arizona State (May 25)  (5/15/22), at Santa Clara (5/17/22), vs. USC (5/19/22)  0/22), vs. USC (5/21/22) & vs. Arizona State (May 25)  3. Malcolm Moore vs. GCU (2/28/20)  6. Carson Greene vs. GCU (2/28/20)  6. Carson Greene vs. GCU (2/28/20)  2. Jimmy Nati at #21 Arizona (5/3/24)  3. Toby Gerhart vs. UC Davis (5/22/07)
A Leadoff Home Run on Road Led Off Inning with a Home Run 2 Home Runs in an Inning A Brand Slam 2+ Grand Slams in a Game An Inside-the-Park Grand Slam A Pinch-Hit Home Run An Inside-the-Park Home Run An Inside-the-Park Home Run Home Run in First Career Game Home Run in First Stanford At Bat Home Run in First Stanford At Bat Home Run in First Stanford At Bat Home Runs in Consecutive AB Home Runs in 3+ Consecutive AB Home Runs in 3+ Consecutive Games  Ws. Tex Home Runs in 4+ Consecutive Games  Ws. Tex Home Runs in 5+ Consecutive Games  A Utlah  Vs. USC (5/2 3+ Walks 4+ Walks 5+ Walks 6+ Walks 2+ Hit-by-Pitch 3+ Hit-by-Pitch 3+ Hit-by-Pitch 3- Hit-by-Pitch	Brock Jones at Utah (5/15/22)  Malcolm Moore (84) vs. California (4/26/24) Jimmy Nati (85) vs. California (4/26/24) Malcolm Moore vs. #16 Oregon (4/27/24) 2. Kody Huff vs. #17 UC Irvine (6/5/21) Sean Ratliff at Arizona State (4/6/07) Gabe Springer (2-Run HR. B9) vs. USC (3/17/24)  Quinn Brodey vs. San Jose State (4/6/07) ds (3-Run HR. B9). 5-3 vs. Washington State (4/5/24)  Malcolm Moore at Cal State Fullerton (2/17/23) Malcolm Moore at Cal State Fullerton (2/17/23) Malcolm Moore at Cal State Fullerton (2/17/23) Brandon Larson vs. Penn State (2/24/24)  2. Jimmy Nati vs. Arizona State (5/12/24) 3. Malcolm Moore vs. #16 Oregon (4/12/24) 4. Andrew Daschbach vs. Cal Poly (5/14/19)  2. Charlie Saum #16 Oregon (4/20/24) & #16 Oregon (4/21/24) 3. Drew Bowser #13 Texas State (6/5/22), vs. #13 Texas State (6/6/22) vs. Connecticut (6/11/22) & vs. Connecticut (6/11/22) 6. Brock Jones (5/15/22), at Santa Clara (5/17/22), vs. USC (5/19/22) 0/22), vs. USC (5/21/22) & vs. Arizona State (May 25) 6. Brock Jones (5/15/22), at Santa Clara (5/17/22), vs. USC (5/19/22) 0/22), vs. USC (5/21/22) & vs. Arizona State (May 25) 6. Brock Jones (5/15/22), at Santa Clara (5/17/22), vs. USC (5/19/22) 0/22), vs. USC (5/21/22) & vs. Arizona State (May 25) 6. Carson Greene vs. GCU (2/28/20) 6. Carson Greene vs. GCU (2/28/20) 2. Jimmy Nati at #21 Arizona (5/3/24)
A Leadoff Home Run on Road Led Off Inning with a Home Run 2 Home Runs in an Inning 2 Home Runs in an Inning 2 Forand Slam 2 Forand Slams in a Game An Inside-the-Park Grand Slam A Pinch-Hit Home Run An Inside-the-Park Home Run An Inside-the-Park Home Run Home Run in First Career Game Home Run in First Stanford At Bat Home Run for First Stanford At Bat Home Run for First Stanford Hit Home Runs in Consecutive AB Home Runs in 3 Fonsecutive AB Home Runs in 4 Consecutive Games  Vs. Tex Home Runs in 4 Consecutive Games  Vs. # Home Runs in 6 Consecutive Games  Vs. #  Home Runs in 6 Consecutive Games  Vs. #  Home Runs in 6 Consecutive Games  4 Utah 4 Vs. USC (5/2  3 Walks 4 Walks 5 Walks 6 Walks 6 Hit by-Pitch 4 Hit by-Pitch 4 Hit by-Pitch	Brock Jones at Utah (5/15/22)  Malcolm Moore (84) vs. California (4/26/24)  Jimmy Nati (85) vs. California (4/26/24)  Malcolm Moore vs. #16 Dregon (4/27/24)  2. Kody Huff vs. #17 UC Irvine (6/5/21)  Sean Ratilf at Arizona State (4/6/07)  Gabe Springer (2-Run HR. B9) vs. USC (3/17/24)  Quinn Brodey vs. San Jose State (5/2/17)  ds (3-Run HR. B9). 5-3 vs. Washington State (4/5/24)  Malcolm Moore at Cal State Fullerton (2/17/23)  Brandon Larson vs. Penn State (2/24/24)  2. Jimmy Nati vs. Arizona State (5/12/24)  3. Melcolm Moore vs. #16 Dregon (4/19/24)  4. Andrew Daschbach vs. Cal Poly (5/14/19)  2. Charlie Saum  #16 Dregon (4/20/24) & #16 Dregon (4/21/24)  3. Drew Bowser  as (6/10/23), vs. Texas (6/11/23) & vs. Texas (6/19/23)  vs. Connecticut (6/17/22), vs. #13 Texas State (6/6/22)  vs. Connecticut (6/17/22) & vs. Connecticut (6/12/22)  6. Brock Jones  (5/15/22), at Santa Clara (5/17/22), vs. USC (5/19/22)  U/22), vs. USC (5/21/22) & vs. Arizona State (May 25)  6. Brock Jones  (5/15/22), at Santa Clara (5/17/22), vs. USC (5/19/22)  4. Braden Montgomery at Oklahoma (3/30/23)  6. Carson Greene vs. GCU (2/28/20)  2. Jimmy Nati at #21 Arizona (5/3/24)  3. Toby Gerhart vs. UC Davis (5/22/07)  5. Carlos Quentin at Florida State (2/9/02)
A Leadoff Home Run on Road Led Off Inning with a Home Run 2 Home Runs in an Inning 2 Home Runs in an Inning 2 Forand Slam 2 Forand Slams in a Game An Inside-the-Park Grand Slam A Pinch-Hit Home Run An Inside-the-Park Home Run An Inside-the-Park Home Run Home Run in First Career Game Home Run in First Stanford At Bat Home Run for First Stanford At Bat Home Run for First Stanford Hit Home Runs in Consecutive AB Home Runs in 3 Fonsecutive AB Home Runs in 4 Consecutive Games  Vs. Tex Home Runs in 4 Consecutive Games  Vs. # Home Runs in 6 Consecutive Games  Vs. #  Home Runs in 6 Consecutive Games  Vs. #  Home Runs in 6 Consecutive Games  4 Utah 4 Vs. USC (5/2  3 Walks 4 Walks 5 Walks 6 Walks 6 Hit by-Pitch 4 Hit by-Pitch 4 Hit by-Pitch	Brock Jones at Utah (5/15/22)  Malcolm Moore (84) vs. California (4/26/24)  Jimmy Nati (85) vs. California (4/26/24)  Malcolm Moore vs. #16 Dregon (4/27/24)  2. Kody Huff vs. #17 UC Irvine (6/5/21)  Sean Ratilf at Arizona State (4/6/07)  Gabe Springer (2-Run HR. B9) vs. USC (3/77/24)  Quinn Brodey vs. San Jose State (4/6/07)  Gabe Springer (2-Run HR. B9) vs. USC (3/77/24)  Quinn Brodey vs. San Jose State (4/6/07)  Gabe Springer (2-Run HR. B9) vs. USC (3/77/24)  Quinn Brodey vs. San Jose State (4/6/07)  Gabe Springer (2-Run HR. B9) vs. USC (3/77/24)  Quinn Brodey vs. San Jose State (5/2/17)  Ids (3-Run HR. B9), 5-3 vs. Washington State (4/5/24)  Malcolm Moore at Cal State Fullerton (2/77/23)  Malcolm Moore at Cal State Fullerton (2/77/23)  Brandon Larson vs. Penn State (2/24/24)  2. Jimmy Nati vs. Arizona State (5/72/24)  4. Andrew Daschbach vs. Cal Poly (5/74/19)  2. Charlie Saum  #16 Oregon (4/20/24) & #16 Oregon (4/79/24)  4. Andrew Daschbach vs. Cal Poly (5/74/19)  2. Charlie Saum  #16 Oregon (4/20/24) & #16 Oregon (4/79/24)  4. Orew Bowser  #13 Texas State (6/6/22), vs. #13 Texas State (6/6/22)  vs. Connecticut (6/11/22) & vs. Connecticut (6/12/22)  vs. Connecticut (6/11/22) & vs. Arizona State (May 25)  (5/75/22), at Santa Clara (5/71/22), vs. USC (5/79/22)  0/22), vs. USC (5/21/22) & vs. Arizona State (May 25)  3. Malcolm Moore vs. USC (3/77/24)  4. Braden Montgomery at Oklahoma (3/30/23)  6. Carson Greene vs. GCU (2/28/20)  6. Carson Greene vs. GCU (2/28/20)  2. Jimmy Nati at #21 Arizona (5/3/24)  3. Toby Gerhart vs. UC Davis (5/22/07)

2+ Hits in an Inning A Walk-Off Hit	2, Jimmy Nati (B5) vs. California (4/27/24 Brady Reynolds (Three-Run Home Run in B9
- Train on the	5-3 vs. Washington State (4/5/24
A Cycle	Trevor Haskins (4-for-5) at Texas Tech (4/2/24
	5-3 / 3B / 1B / 2B / H
THE LAST TIME THE CARDINAL O	FFFNOT HAD
THE LAST TIME THE GARDINAL OF 20+ Hits	PFENSE HAU 21 at Utah (3/30/24
21+ Hits	21 at Utah (3/30/24
22+ Hits	22 at California (4/7/23
23+ Hits	24 at Oregon (4/19/19
	——————————————————————————————————————
24+ Hits 25+ Hits	24 at Oregon (4/19/19
20+ HILS	28 at Utah (5/5/18
5+ Runs	15 vs. California (4/27/24
6+ Runs	19 vs. #16 Oregon (4/19/24
7+ Runs	19 vs. #16 Oregon (4/19/24
8+ Runs	19 vs. #16 Oregon (4/19/24
9+ Runs	19 vs. #16 Oregon (4/19/24
20+ Runs	20 vs. Arizona (5/14/23
21+ Runs	23 at Oklahoma (3/30/23
22+ Runs	23 at Oklahoma (3/30/23
23+ Runs	23 at Oklahoma (3/30/23
24+ Runs	24 vs. CSU Bakersfield (3/5/23
	24 vs. 650 Baker sneru (575/25 25 at Utah (5/5/18
25+ RUNS	
26+ Runs	26 vs. USC (4/26/08
27+ Runs	27 at Arizona (3/27/94
3+ Runs in Inning	9, B5 vs. California (4/27/24
9+ Runs in Inning	9, B5 vs. California (4/27/24
O+ Runs in Inning	10, B3 vs. Sacramento State (4/16/24
	10, 20, 20, 20, 20, 20, 20, 20, 20, 20, 2
0+ Runs in 2+ Consecutive Games	
3, 11 at #5 uregon state (4/14 0+ Runs in 3+ Consecutive Games	/24), 12 vs. Sac State (4/16/24) & 19 vs. #16 Oregon (4/19/24
	/24), 12 vs. Sac State (4/16/24) & 19 vs. #16 Oregon (4/19/24
0+ Runs in 4+ Consecutive Games	
	4, 20 at Oregon (4/19/19), 10 at Oregon (4/20/19
E. Duna in O. Consequitive Comes	11 vs. Gonzaga (4/22/19) & 15 vs. San Jose State (4/23/19
5+ Runs in 2+ Consecutive Games 2 1	5 at Washington State (5/20/23) & 18 vs. California (5/24/23
L <sub>1</sub> 1	
5+ Runs in 3+ Consecutive Games	None Since 200
5+ Runs in 3+ Consecutive Games	
5+ Runs in 3+ Consecutive Games 20+ Runs in 2+ Consecutive Games	
20+ Runs in 2+ Consecutive Games	None Since 200
20+ Runs in 2+ Consecutive Games 3+ Doubles	None Since 200 8 vs. Sacramento State (4/16/24
20+ Runs in 2+ Consecutive Games 3+ Doubles 1+ Doubles	None Since 200 8 vs. Sacramento State (4/16/24 8 vs. Sacramento State (4/16/24
20+ Runs in 2+ Consecutive Games 3+ Doubles	None Since 200 8 vs. Sacramento State (4/16/24 8 vs. Sacramento State (4/16/24
20+ Runs in 2+ Consecutive Games 6+ Doubles 8+ Doubles 8+ Doubles	None Since 200 8 vs. Sacramento State (4/16/24 8 vs. Sacramento State (4/16/24 8 vs. Sacramento State (4/16/24
20 - Runs in 2 - Consecutive Games 3 - Doubles 7 - Doubles 3 - Doubles 2 - Triples	None Since 200  8 vs. Sacramento State (4/16/24  8 vs. Sacramento State (4/16/24  8 vs. Sacramento State (4/16/24  2 vs. Cal State Fullerton (2/18/24
20 - Runs in 2 - Consecutive Games 5 - Doubles 7 - Doubles 8 - Doubles 9 - Doubles 9 - Triples 9 - Triples	None Since 200 8 vs. Sacramento State (4/16/24 8 vs. Sacramento State (4/16/24 8 vs. Sacramento State (4/16/24 2 vs. Cal State Fullerton (2/18/24 3 at Oklahoma (4/2/23
20 - Runs in 2 - Consecutive Games 3 - Doubles 7 - Doubles 3 - Doubles 2 - Triples	None Since 200 8 vs. Sacramento State (4/16/24 8 vs. Sacramento State (4/16/24 8 vs. Sacramento State (4/16/24 2 vs. Cal State Fullerton (2/18/24 3 at Oklahoma (4/2/23
20 - Runs in 2 - Consecutive Games  5 - Doubles 1 - Doubles 3 - Doubles 2 - Triples 4 - Triples 1 - Triples	None Since 200  8 vs. Sacramento State (4/16/24  8 vs. Sacramento State (4/16/24  8 vs. Sacramento State (4/16/24  2 vs. Cal State Fullerton (2/18/24  3 at Oklahoma (4/2/23  None Since 200
20 - Runs in 2 - Consecutive Games 3 - Doubles 1 - Doubles 2 - Triples 3 - Triples 1 - Triples 1 - Triples 1 - Home Runs in a Game	None Since 200  8 vs. Sacramento State (4/16/24  8 vs. Sacramento State (4/16/24  8 vs. Sacramento State (4/16/24  2 vs. Cal State Fullerton (2/18/24  3 at Oklahoma (4/2/23  None Since 200  4 vs. California (4/2/2/24
20 - Runs in 2 - Consecutive Games  3 - Doubles 1 - Doubles 2 - Triples 3 - Triples 4 - Triples 4 - Triples 1 - Home Runs in a Game 5 - Home Runs in a Game	None Since 200  8 vs. Sacramento State (4/16/24  8 vs. Sacramento State (4/16/24  8 vs. Sacramento State (4/16/24  2 vs. Cal State Fullerton (2/18/24  3 at Oklahoma (4/2/25  None Since 200  4 vs. California (4/27/24  6 vs. Arizona (5/14/23
20 - Runs in 2 - Consecutive Games 3 - Doubles 3 - Doubles 3 - Doubles 3 - Triples 4 - Triples 4 - Triples 4 - Home Runs in a Game 5 - Home Runs in a Game 6 - Home Runs in a Game	None Since 200  8 vs. Sacramento State (4/16/24  8 vs. Sacramento State (4/16/24  8 vs. Sacramento State (4/16/24  2 vs. Cal State Fullerton (2/18/24  3 at Oklahoma (4/2/23  None Since 200  4 vs. California (4/27/24  6 vs. Arizona (5/14/23  6 vs. Arizona (5/14/23
20 - Runs in 2 - Consecutive Games 3 - Doubles 3 - Doubles 3 - Doubles 3 - Triples 3 - Triples 4 - Triples 4 - Home Runs in a Game 5 - Home Runs in a Game 6 - Home Runs in a Game 7 - Home Runs in a Game	None Since 200  8 vs. Sacramento State (4/16/24  8 vs. Sacramento State (4/16/24  8 vs. Sacramento State (4/16/24  2 vs. Cal State Fullerton (2/18/24  3 at Oklahoma (4/2/23  None Since 200  4 vs. California (4/27/24  6 vs. Arizona (5/14/23  6 vs. Arizona (5/14/23  8 vs. Connecticut (6/11/28
20 - Runs in 2 - Consecutive Games 3 - Doubles 3 - Doubles 3 - Doubles 3 - Triples 4 - Triples 4 - Triples 4 - Home Runs in a Game 5 - Home Runs in a Game 6 - Home Runs in a Game	None Since 200  8 vs. Sacramento State (4/16/24  8 vs. Sacramento State (4/16/24  8 vs. Sacramento State (4/16/24  2 vs. Cal State Fullerton (2/18/24  3 at Oklahoma (4/2/23  None Since 200  4 vs. California (4/27/24  6 vs. Arizona (5/14/23  6 vs. Arizona (5/14/23  8 vs. Connecticut (6/11/28
20 - Runs in 2 - Consecutive Games 3 - Doubles 3 - Doubles 3 - Doubles 3 - Triples 3 - Triples 4 - Triples 4 - Home Runs in a Game 5 - Home Runs in a Game 6 - Home Runs in a Game 7 - Home Runs in a Game	None Since 200  8 vs. Sacramento State (4/16/24  2 vs. Cal State Fullerton (2/18/24  3 at Oklahoma (4/2/23  None Since 200  4 vs. California (4/27/24  6 vs. Arizona (5/14/23  6 vs. Arizona (5/14/23  8 vs. Connecticut (6/11/23
20 - Runs in 2 - Consecutive Games 3 - Doubles 3 - Doubles 2 - Triples 3 - Triples 4 - Home Runs in a Game 5 - Home Runs in a Game 6 - Home Runs in a Game 8 - Home Runs in a Game 8 - Home Runs in a Game 9 - Home Runs in a Game 9 - Home Runs in a Game	None Since 200  8 vs. Sacramento State (4/16/24  2 vs. Cal State Fullerton (2/18/24  3 at Oklahoma (4/2/23  None Since 200  4 vs. California (4/27/24  6 vs. Arizona (5/14/23  6 vs. Arizona (5/14/23  8 vs. Connecticut (6/11/23
20 - Runs in 2 - Consecutive Games 3 - Doubles 3 - Doubles 3 - Doubles 3 - Triples 3 - Triples 4 - Triples 4 - Home Runs in a Game 5 - Home Runs in a Game 6 - Home Runs in a Game 8 - Home Runs in a Game 9 - Grand Slams in a Game	None Since 200  8 vs. Sacramento State (4/16/24  8 vs. Sacramento State (4/16/24  8 vs. Sacramento State (4/16/24  2 vs. Cal State Fullerton (2/18/24  3 at Oklahoma (4/2/23  None Since 200  4 vs. California (4/27/24  6 vs. Arizona (5/14/23  8 vs. Connecticut (6/1/22  8 vs. Connecticut (6/1/22  2 vs. #17 UC Irvine (6/5/2)
20 - Runs in 2 - Consecutive Games 3 - Doubles 3 - Doubles 3 - Doubles 3 - Triples 3 - Triples 4 - Home Runs in a Game 5 - Home Runs in a Game 6 - Home Runs in a Game 8 - Home Runs in a Game 8 - Home Runs in a Game 9 - Home Runs in a Game	None Since 200  8 vs. Sacramento State (4/16/24  8 vs. Sacramento State (4/16/24  8 vs. Sacramento State (4/16/24  2 vs. Cal State Fullerton (2/18/24  3 at Oklahoma (4/2/23  None Since 200  4 vs. California (4/27/24  6 vs. Arizona (5/14/23  8 vs. Connecticut (6/11/22  8 vs. Connecticut (6/11/22  2 vs. #17 UC Irvine (6/5/21)
20- Runs in 2- Consecutive Games 3- Doubles 1- Doubles 1- Doubles 2- Triples 3- Triples 1- Triples 1- Triples 1- Home Runs in a Game 3- Home Runs in a Game 1- Home Runs in Inning 1- Home Runs in Inning 1- Home Runs in Inning	8 vs. Sacramento State (4/16/24 2 vs. Cal State Fullerton (2/18/24 3 at Oklahoma (4/27/24 3 at Oklahoma (4/27/24 6 vs. California (4/27/24 6 vs. Arizona (5/14/23 6 vs. Arizona (5/14/23 8 vs. Connecticut (6/11/23 8 vs. Connecticut (6/11/23 2 vs. #17 UC Irvine (6/5/2)
20- Runs in 2- Consecutive Games 3- Doubles 3- Doubles 3- Doubles 3- Triples 3- Triples 4- Home Runs in a Game 5- Home Runs in a Game 3- Home Runs in a Game	8 vs. Sacramento State (4/16/24 2 vs. Cal State Fullerton (2/18/24 3 at Oklahoma (4/27/24 3 at Oklahoma (4/27/24 6 vs. California (4/27/24 6 vs. Arizona (5/14/23 6 vs. Arizona (5/14/23 8 vs. Connecticut (6/11/23 8 vs. Connecticut (6/11/23 2 vs. #17 UC Irvine (6/5/2)
20 - Runs in 2 - Consecutive Games 3 - Doubles 3 - Triples 4 - Triples 4 - Home Runs in a Game 5 - Home Runs in a Game 6 - Home Runs in a Game 8 - Home Runs in a Game 9 - Grand Slams in a Game 9 - Home Runs in Inning 1 - Home Runs in Inning 2 - Grand Slams in Inning 3 - Grand Slams in Inning 4 - Brock Jones Brade	None Since 200  8 vs. Sacramento State (4/16/24  8 vs. Sacramento State (4/16/24  8 vs. Sacramento State (4/16/24  2 vs. Cal State Fullerton (2/18/24  3 at Oklahoma (4/2/23  None Since 200  4 vs. California (4/27/24  6 vs. Arizona (5/14/23  6 vs. Arizona (5/14/23  8 vs. Connecticut (6/11/23  2 vs. #17 UC Irvine (6/5/22  Jimmy Nati (2) & Trevor Haskins (85) vs. California (4/27/24  en Montgomery, Drew Bowser & Tommy Troy (89) vs. Connecticut (6/11/23)
20 - Runs in 2 - Consecutive Games 3 - Doubles 3 - Doubles 3 - Doubles 3 - Doubles 3 - Triples 4 - Triples 4 - Home Runs in a Game 5 - Home Runs in a Game 6 - Home Runs in a Game 8 - Home Runs in a Game 9 - Home Runs in a Game 9 - Home Runs in a Game 1 - Home Runs in a Game 3 - Home Runs in a Game 3 - Home Runs in a Game 3 - Game 8 - Home Runs in a Game 8 - Grand Slams in a Game 8 - Home Runs in Inning 4 - Brock Jones Brade 8 - Gack to-Back Home Runs 8 - Brade	None Since 200  8 vs. Sacramento State (4/16/24  8 vs. Sacramento State (4/16/24  8 vs. Sacramento State (4/16/24  2 vs. Cal State Fullerton (2/18/24  3 at Oklahoma (4/2/23  None Since 200  4 vs. California (4/27/24  6 vs. Arizona (5/14/23  6 vs. Arizona (5/14/23  8 vs. Connecticut (6/11/23  2 vs. #17 UC Irvine (6/5/22  Jimmy Nati (2) & Trevor Haskins (85) vs. California (4/27/24  en Montgomery, Drew Bowser & Tommy Troy (89) vs. Connecticut (6/11/23)
20 - Runs in 2 - Consecutive Games 3 - Doubles 3 - Doubles 3 - Doubles 3 - Doubles 3 - Triples 3 - Triples 4 - Home Runs in a Game 5 - Home Runs in a Game 6 - Home Runs in a Game 8 - Home Runs in a Game 9 - Grand Slams in a Game 9 - Home Runs in Inning 4 - Brock Jones, Brade 8 - Gonsecutive Home Runs 9 - Consecutive Home Runs 9 - Consecutive Home Runs	None Since 200  8 vs. Sacramento State (4/16/24  2 vs. Cal State Fullerton (2/18/24  3 at Oklahoma (4/2/23  None Since 200  4 vs. California (4/27/24  6 vs. Arizona (5/14/23  8 vs. Connecticut (6/11/22  8 vs. Connecticut (6/11/22  2 vs. #17 UC Irvine (6/5/21  Jimmy Nati (2) & Trevor Haskins (B5) vs. California (4/27/24  In Montgomery, Drew Bowser & Tommy Troy (89) vs. Connecticut (6/11/23  den Montgomery & Alberto Rios (T9) vs. California (5/24/23)
20 - Runs in 2 - Consecutive Games 3 - Doubles 3 - Doubles 3 - Doubles 3 - Doubles 3 - Triples 3 - Triples 4 - Home Runs in a Game 5 - Home Runs in a Game 6 - Home Runs in a Game 8 - Home Runs in a Game 9 - Grand Slams in a Game 9 - Home Runs in Inning 4 - Brock Jones, Brade 8 - Gonsecutive Home Runs 9 - Consecutive Home Runs 9 - Consecutive Home Runs	None Since 200  8 vs. Sacramento State (4/16/24  2 vs. Cal State Fullerton (2/18/24  3 at Oklahoma (4/2/23  None Since 200  4 vs. California (4/27/24  6 vs. Arizona (5/14/23  8 vs. Connecticut (6/11/22  8 vs. Connecticut (6/11/22  2 vs. #17 UC Irvine (6/5/21  Jimmy Nati (2) & Trevor Haskins (B5) vs. California (4/27/24  In Montgomery, Drew Bowser & Tommy Troy (89) vs. Connecticut (6/11/23  den Montgomery & Alberto Rios (T9) vs. California (5/24/23)
20- Runs in 2+ Consecutive Games 3+ Doubles 3+ Doubles 3+ Doubles 3+ Doubles 3+ Triples 3+ Triples 3+ Triples 3+ Home Runs in a Game 3+ Grand Slams in a Game 3+ Grand Slams in Inning 3, 4 3+ Home Runs in Inning 3, 5 3+ Home Runs in Inning 3, 6 3- Home Runs in Inning 4 Brock Jones, Brade 3- Consecutive Home Runs 4- Consecutive Home Runs 5- Consecutive Home Runs 6- Consecutive Home Runs 8- Consecutive Home Runs 8- Consecutive Home Runs in Game	8 vs. Sacramento State (4/16/24 2 vs. Cal State Fullerton (2/18/24 3 at Oklahoma (4/2/23 None Since 200 4 vs. California (4/27/24 6 vs. Arizona (5/14/23 6 vs. Arizona (5/14/23 8 vs. Connecticut (6/11/22 8 vs. Connecticut (6/11/22 2 vs. #17 UC Irvine (6/5/21  Jimmy Nati (2) & Trevor Haskins (B5) vs. California (4/27/24 en Montgomery Drew Bowser & Tommy Troy (B9) vs. Connecticut (6/11/22  Jen Montgomery & Alberto Rios (T9) vs. California (5/24/23  / Huff, Drew Bowser & Carter Graham (B4) vs. CSUN (3/4/22 2, Charlie Saum & Gabe Springer vs. USC (3/17/24
20- Runs in 2+ Consecutive Games 3+ Doubles 3+ Doubles 3+ Doubles 3+ Doubles 3+ Triples 3+ Triples 3+ Triples 3+ Home Runs in a Game 3+ Grand Slams in a Game 3+ Grand Slams in Inning 3, 4 3+ Home Runs in Inning 3, 5 3+ Home Runs in Inning 3, 6 3- Home Runs in Inning 4 Brock Jones, Brade 3- Consecutive Home Runs 4- Consecutive Home Runs 5- Consecutive Home Runs 6- Consecutive Home Runs 8- Consecutive Home Runs 8- Consecutive Home Runs in Game	8 vs. Sacramento State (4/16/24 2 vs. Cal State Fullerton (2/18/24 3 at Oklahoma (4/2/23 None Since 200 4 vs. California (4/27/24 6 vs. Arizona (5/14/23 6 vs. Arizona (5/14/23 8 vs. Connecticut (6/11/22 8 vs. Connecticut (6/11/22 2 vs. #17 UC Irvine (6/5/21  Jimmy Nati (2) & Trevor Haskins (B5) vs. California (4/27/24 en Montgomery Drew Bowser & Tommy Troy (B9) vs. Connecticut (6/11/22  Jen Montgomery & Alberto Rios (T9) vs. California (5/24/23  / Huff, Drew Bowser & Carter Graham (B4) vs. CSUN (3/4/22 2, Charlie Saum & Gabe Springer vs. USC (3/17/24
20- Runs in 2+ Consecutive Games 3+ Doubles 3- Doubles 3- Doubles 3- Doubles 3- Triples 3- Triples 3- Triples 3- Triples 3- Home Runs in a Game 3- Grand Slams in a Game 3- Home Runs in Inning 4- Brock Jones, Brade 3- Consecutive Home Runs 4- Pinch Hit Home Runs in Game 3- Consecutive Home Runs in Inning 4- Pinch Hit Home Runs in Inning	None Since 200  8 vs. Sacramento State (4/16/24 2 vs. Cal State Fullerton (2/18/24 3 at Oklahoma (4/2/23 None Since 200 4 vs. California (4/27/24 6 vs. Arizona (5/14/23 6 vs. Arizona (5/14/23 8 vs. Connecticut (6/11/22 8 vs. Connecticut (6/11/22 2 vs. #17 UC Irvine (6/5/21  Jimmy Nati (2) & Trevor Haskins (B5) vs. California (4/27/24 In Montgomery Drew Bowser & Tommy Troy (89) vs. Connecticut (6/11/22  Jen Montgomery & Alberto Rios (T9) vs. California (5/24/23  / Huff, Drew Bowser & Carter Graham (B4) vs. CSUN (3/4/22 2, Charlie Saum & Gabe Springer (B9) vs. USC (3/17/24 2, Charlie Saum & Gabe Springer (B9) vs. USC (3/17/24)
20- Runs in 2+ Consecutive Games 3+ Doubles 1+ Doubles 1+ Doubles 1+ Triples 1+ Triples 1+ Triples 1+ Triples 1+ Home Runs in a Game 1+ Game 1+ Home Runs in Inning 1+ Home Runs in Inn	
20- Runs in 2+ Consecutive Games 3+ Doubles 1+ Doubles 1+ Doubles 1+ Triples 1+ Triples 1+ Triples 1+ Triples 1+ Home Runs in a Game 1+ Game 1+ Home Runs in Inning 1+ Home Runs in Inn	None Since 200  8 vs. Sacramento State (4/16/24 2 vs. Cal State Fullerton (2/18/24 3 at Oklahoma (4/2/23 None Since 200 4 vs. California (4/27/24 6 vs. Arizona (5/14/23 6 vs. Arizona (5/14/23 8 vs. Connecticut (6/11/22 8 vs. Connecticut (6/11/22 2 vs. #17 UC Irvine (6/5/21  Jimmy Nati (2) & Trevor Haskins (B5) vs. California (4/27/24 In Montgomery Drew Bowser & Tommy Troy (89) vs. Connecticut (6/11/22  Jen Montgomery & Alberto Rios (T9) vs. California (5/24/23  / Huff, Drew Bowser & Carter Graham (B4) vs. CSUN (3/4/22 2, Charlie Saum & Gabe Springer (B9) vs. USC (3/17/24 2, Charlie Saum & Gabe Springer (B9) vs. USC (3/17/24)
20- Runs in 2+ Consecutive Games 3+ Doubles 3+ Doubles 3+ Doubles 3+ Doubles 3+ Triples 3+ Triples 3+ Triples 4+ Triples 4+ Home Runs in a Game 5+ Home Runs in a Game 3+ Home Runs in Inning 4- Brock Jones Brade 3+ Consecutive Home Runs 3- Consecutive Home Runs 4- Pinch Hit Home Runs in Game 2+ Pinch Hit Home Runs in Inning 2+ Players with 2+ Home Runs in Game 3- Consecutive Home Runs in Game	None Since 200  8 vs. Sacramento State (4/16/24  2 vs. Cal State Fullerton (2/18/24  3 at Oklahoma (4/2/23  None Since 200  4 vs. California (4/27/24  6 vs. Arizona (5/14/23  6 vs. Arizona (5/14/23  8 vs. Connecticut (6/11/22  8 vs. Connecticut (6/11/22  2 vs. #17 UC Irvine (6/5/2)  Jimmy Nati (2) & Trevor Haskins (B5) vs. California (4/27/24  in Montgomery, Drew Bowser & Tommy Troy (B9) vs. California (5/24/23  if Huff, Drew Bowser & Carter Graham (B4) vs. CSUN (3/4/22  2, Charlie Saum & Gabe Springer (B9) vs. USC (3/17/24)  2, Charlie Saum & Gabe Springer (B9) vs. USC (3/17/24)  me
20- Runs in 2+ Consecutive Games 3+ Doubles 1+ Doubles 1+ Doubles 1+ Triples 1+ Triples 1+ Triples 1+ Triples 1+ Home Runs in a Game 1+ Game 1+ Home Runs in Inning 1+ Home Runs in Inn	None Since 200  8 vs. Sacramento State (4/16/24  2 vs. Cal State Fullerton (2/18/24  3 at Oklahoma (4/2/25  None Since 200  4 vs. California (4/27/24  6 vs. Arizona (5/14/23  8 vs. Connecticut (6/11/23  8 vs. Connecticut (6/11/23  2 vs. #17 UC Irvine (6/5/2  3 tvs. Connecticut (6/11/2  4 vs. California (4/27/24
20- Runs in 2- Consecutive Games 3- Doubles 3- Doubles 3- Doubles 3- Doubles 3- Doubles 3- Triples 3- Triples 1- Triples 1- Triples 1- Home Runs in a Game 3- Home Runs in Inning 4. Brock Jones. Brade 3- Consecutive Home Runs 3- Consecutive Home Runs 4- Pinch Hit Home Runs in Game 2- Pinch Hit Home Runs in Game 2- Players with 3- Hits in Game Braden Montgom	None Since 200  8 vs. Sacramento State (4/16/24  3 at Okiahoma (4/22/32  None Since 200  4 vs. California (4/22/32  6 vs. Arizona (5/14/25  6 vs. Arizona (5/14/25  8 vs. Connecticut (6/11/23  8 vs. Connecticut (6/11/23  2 vs. #17 UC Irvine (6/5/22  Jimmy Nati (2) & Trevor Haskins (95) vs. California (4/27/24  den Montgomery Drew Bowser & Tommy Troy (89) vs. Connecticut (6/11/23  1/ Huff. Drew Bowser & Carter Graham (84) vs. CSUN (3/14/23  2 t. Charlie Saum & Gabe Springer vs. USC (3/17/24  2 t. Charlie Saum & Gabe Springer (89) vs. USC (3/17/24  1 tommy Nati (2) & Trevor Haskins (2) vs. California (4/27/24  4 Tommy Troy (4), Carter Graham (3/27/24)  4 Tommy Troy (4), Carter Graham (4/27/24)
20- Runs in 2+ Consecutive Games 3+ Doubles 1+ Doubles 1+ Doubles 2+ Triples 3+ Triples 1+ Triples 1+ Triples 1+ Home Runs in a Game 3+ Consecutive Home Runs 3- Consecutive Home Runs 3- Consecutive Home Runs 3- Consecutive Home Runs in Game 2+ Pinch Hit Home Runs in Game 2+ Pinch Hit Home Runs in Game 2+ Pinch Hit Home Runs in Game 2+ Players with 2+ Home Runs in Game 3+ Players with 3+ Hits in Game	None Since 200  8 vs. Sacramento State (4/16/24  2 vs. Cal State Fullerton (2/18/24  3 at Oklahoma (4/27/24  6 vs. Arizona (5/14/23  6 vs. Arizona (5/14/23  8 vs. Connecticut (6/11/22  8 vs. Connecticut (6/11/22  2 vs. #17 UC Irvine (6/5/2)  Jimmy Nati (2) & Trevor Haskins (B5) vs. California (4/27/24  In Montgomery Drew Bowser & Tommy Troy (89) vs. Connecticut (6/11/22  den Montgomery & Alberto Rios (T9) vs. California (5/24/23  / Huff. Drew Bowser & Carter Graham (B4) vs. CSUN (3/4/25  2 , Charlie Saum & Gabe Springer (B9) vs. USC (3/17/24  2 , Charlie Saum & Gabe Springer (B9) vs. USC (3/17/24  3 , Tommy Troy (4), Carter Graham (4/27/24)  4 , Tommy Troy (4), Carter Graham (5/20/23)  8 ery (3) & Malcolm Moore (3) at Washington State (5/20/23)
20- Runs in 2- Consecutive Games 3- Doubles 3- Doubles 3- Doubles 3- Doubles 3- Doubles 3- Triples 3- Triples 1- Triples 1- Triples 1- Home Runs in a Game 3- Home Runs in Inning 4. Brock Jones. Brade 3- Consecutive Home Runs 3- Consecutive Home Runs 4- Pinch Hit Home Runs in Game 2- Pinch Hit Home Runs in Game 2- Players with 3- Hits in Game Braden Montgom	8 vs. Sacramento State (4/16/24 2 vs. Cal State Fullerton (2/18/24 3 at Oklahoma (4/27/24 6 vs. California (4/27/24 6 vs. Arizona (5/14/23 6 vs. Arizona (5/14/23 8 vs. Connecticut (6/11/23 8 vs. Connecticut (6/11/23 2 vs. #17 UC Irvine (6/5/22 2 vs. #17 UC Irvine (6
20- Runs in 2- Consecutive Games 3- Doubles 3- Doubles 3- Doubles 3- Doubles 3- Doubles 3- Triples 3- Triples 1- Triples 1- Triples 1- Home Runs in a Game 3- Home Runs in Inning 4. Brock Jones. Brade 3- Consecutive Home Runs 3- Consecutive Home Runs 4- Pinch Hit Home Runs in Game 2- Pinch Hit Home Runs in Game 2- Players with 3- Hits in Game Braden Montgom	8 vs. Sacramento State (4/16/24 2 vs. Cal State Fullerton (2/18/24 3 at Oklahoma (4/2/23 None Since 200 4 vs. California (4/2/1/24 6 vs. Arizona (5/14/23 6 vs. Arizona (5/14/23 8 vs. Connecticut (6/11/22 8 vs. Connecticut (6/11/22 2 vs. #17 UC Irvine (6/5/21  Jimmy Nati (2) & Trevor Haskins (B5) vs. California (4/2/1/24 an Montgomery Drew Bowser & Tommy Troy (89) vs. Connecticut (6/11/23  den Montgomery & Alberto Rios (T9) vs. California (5/24/23 / Huff, Drew Bowser & Carter Graham (B4) vs. CSUN (3/4/22 2, Charlie Saum & Gabe Springer vs. USC (3/17/24 2, Charlie Saum & Gabe Springer (B9) vs. USC (3/17/24 3, Tommy Troy (4), Carter Graham (3) ery (3) & Malcolm Moore (3) at Washington State (5/20/23 5, Brett Barrera (3), Kody Huff (3), Drew Bowser (3)
20- Runs in 2- Consecutive Games 3- Doubles 3- Doubles 3- Doubles 3- Doubles 3- Doubles 3- Triples 3- Triples 1- Triples 1- Triples 1- Home Runs in a Game 3- Home Runs in Inning 4. Brock Jones. Brade 3- Consecutive Home Runs 3- Consecutive Home Runs 4- Pinch Hit Home Runs in Game 2- Pinch Hit Home Runs in Game 2- Players with 3- Hits in Game Braden Montgom	None Since 200  8 vs. Sacramento State (4/16/24  2 vs. Cal State Fullerton (2/18/24  3 at Oklahoma (4/2/23  None Since 200  4 vs. California (4/27/24  6 vs. Arizona (5/14/23  6 vs. Arizona (5/14/23  8 vs. Connecticut (6/11/22  8 vs. Connecticut (6/11/22  2 vs. #17 UC Irvine (6/5/2)  Jimmy Nati (2) & Trevor Haskins (B5) vs. California (4/27/24  in Montgomery, Drew Bowser & Tommy Troy (B9) vs. California (5/24/23  if Huff, Drew Bowser & Carter Graham (B4) vs. CSUN (3/4/22  2, Charlie Saum & Gabe Springer (B9) vs. USC (3/17/24)  2, Charlie Saum & Gabe Springer (B9) vs. USC (3/17/24)  me
20- Runs in 2- Consecutive Games 3- Doubles 3- Doubles 3- Doubles 3- Doubles 3- Doubles 3- Triples 3- Triples 3- Triples 3- Triples 3- Home Runs in a Game 3- Home Runs in Inning 4. Brock Jones. Brade 3- Consecutive Home Runs 3- Consecutive Home Runs 4- Pinch Hit Home Runs in Game 2- Pinch Hit Home Runs in Game 2- Pinch Hit Home Runs in Game 3- Players with 3- Hits in Game 3- Players with 3- Hits in Game 3- Players with 3- Hits in Game	8 vs. Sacramento State (4/16/24 2 vs. Cal State Fullerton (2/18/24 3 at Oklahoma (4/2/23 None Since 200 4 vs. California (4/2/1/24 6 vs. Arizona (5/14/23 6 vs. Arizona (5/14/23 8 vs. Connecticut (6/11/22 8 vs. Connecticut (6/11/22 2 vs. #17 UC Irvine (6/5/21  Jimmy Nati (2) & Trevor Haskins (B5) vs. California (4/2/1/24 an Montgomery Drew Bowser & Tommy Troy (89) vs. Connecticut (6/11/23  den Montgomery & Alberto Rios (T9) vs. California (5/24/23 / Huff, Drew Bowser & Carter Graham (B4) vs. CSUN (3/4/22 2, Charlie Saum & Gabe Springer vs. USC (3/17/24 2, Charlie Saum & Gabe Springer (B9) vs. USC (3/17/24 3, Tommy Troy (4), Carter Graham (3) ery (3) & Malcolm Moore (3) at Washington State (5/20/23 5, Brett Barrera (3), Kody Huff (3), Drew Bowser (3)
20- Runs in 2- Consecutive Games 3- Doubles 3- Doubles 3- Doubles 3- Doubles 3- Doubles 3- Triples 3- Triples 3- Triples 3- Triples 3- Home Runs in a Game 3- Home Runs in Inning 4. Brock Jones. Brade 3- Consecutive Home Runs 3- Consecutive Home Runs 4- Pinch Hit Home Runs in Game 2- Pinch Hit Home Runs in Game 2- Pinch Hit Home Runs in Game 3- Players with 3- Hits in Game 3- Players with 3- Hits in Game 3- Players with 3- Hits in Game	8 vs. Sacramento State (4/16/24 2 vs. Cal State Fullerton (2/18/24 3 at Oklahoma (4/2/23 None Since 200 4 vs. California (4/2/1/24 6 vs. Arizona (5/14/23 8 vs. Connecticut (6/11/22 8 vs. Connecticut (6/11/22 2 vs. #17 UC Irvine (6/5/21  Jimmy Nati (2) & Trevor Haskins (B5) vs. California (4/27/24  Jimmy Nati (2) & Trevor Haskins (T9) vs. California (5/24/23  Jr Huff, Drew Bowser & Carter Graham (B4) vs. CSUN (3/4/22 2, Charlie Saum & Gabe Springer vs. USC (3/17/24 2, Charlie Saum & Gabe Springer (B9) vs. USC (3/17/24 3, Tommy Troy (4), Carter Graham (3) 4, Tommy Troy (4), Carter Graham (3) 5, Brett Barrera (3), Kody Huff (3), Drew Bowser (3) Eddie Park (3) & Adam Crampton (3) vs. Arizona (5/26/22)

)	Homered in 10+ Consecutive Games	12, 5/20/23-6/12/23 (22 HR)
)	Homered in 11+ Consecutive Games	12.5/20/23-6/12/23 (22 HR)
)	Homered in 12+ Consecutive Games	12, 5/20/23-6/12/23 (22 HR)
)	Homered in 13+ Consecutive Games	18. 5/1/22-6/3/22 (52 HR)
2	Homered in 14+ Consecutive Games	18. 5/1/22-6/3/22 (52 HR)
	Homered in 15+ Consecutive Games	18, 5/1/22-6/3/22 (52 HR)
)	10+ Extra-Base Hits in Game	11 (4 2B, 3B, 6 HR) vs. Arizona (5/14/23)
)	11+ Extra-Base Hits in Game	11 (4 2B. 3B. 6 HR) vs. Arizona (5/14/23)
)	12+ Extra-Base Hits in Game	13 (8 2B, 3B, 4 HR) at Utah (5/5/18)
)	13+ Extra-Base Hits in Game	13 (8 2B, 3B, 4 HR) at Utah (5/5/18)
)		
)	10+ Hits in Game (All Singles)	11 vs. Creighton (3/25/24)
	11+ Hits in Game (All Singles)	11 vs. Creighton (3/25/24)
)	12+ Hits in Game (All Singles)	12 vs. Vanderbilt (3/3/16)
)	13+ Hits in Game (All Singles)	15 vs. UCLA (4/24/15)
)	14+ Hits in Game (All Singles)	15 vs. UCLA (4/24/15)
)	15+ Hits in Game (All Singles)	15 vs. UCLA (4/24/15)
)		
)	10+ Walks	10 at #25 Oregon (4/16/23)
)	11+ Walks	15 at Oklahoma (3/30/23)
)	12+ Walks	15 at Oklahoma (3/30/23)
)	13+ Walks	15 at Oklahoma (3/30/23)
)	14+ Walks	15 at Oklahoma (3/30/23)
)	15+ Walks	15 at Oklahoma (3/30/23)
)		
)	<u>Did Not Draw A Walk in Game</u>	at #21 Arizona (5/4/24)
)	5+ Hit Batters	5 vs. Penn State (2/25/24)
)	6+ Hit Batters	6 at Utah (5/15/22)
)	6 THE BUCCOLO	o de ordin (on loree)
_	5+ Stolen Bases	5 at Oklahoma (4/2/23)
	6+ Stolen Bases	6 at Arizona State (3/23/03)
)	7+ Stolen Bases	7 vs. California (3/7/03)
)	1 or Fewer Strikeouts	1 vs. Arizona (5/13/23)
	Did Not Strike Out	vs. UNLV (6/4/04)
)		
)	Left 15+ Runner of Base	16 vs. Washington (4/21/23)
	Left 16+ Runner of Base	16 vs. Washington (4/21/23)
)	Left 17+ Runner of Base	20 at Washington State (4/3/21)
1	Left 18+ Runner of Base	20 at Washington State (4/3/21)
1	Left 19+ Runner of Base	20 at Washington State (4/3/21)
-	Left 20+ Runner of Base	20 at Washington State (4/3/21)
)		
)		
)		

#### 36 | § | MAY 16-18 AT UCLA

	Quinn Mathews (9 IP) vs. Texas (6/11/22)
A Complete Game (7+ IP)	Quinn Mathews (9 IP) vs. Texas (6/11/22)
A Shutout (9+ IP)	8-0, Alex Williams (9 IP) vs. Arizona State (4/8/22)
	8-0, Alex Williams (9 IP) vs. Arizona State (4/8/22)
Tonatout (7 II)	0 0,1110/19111101110 (0 11 ) 10/111 E0110 01010 ( 11 0/E2)
A No-Hitter (5+ IP)	C. I. I. (210 D.) 12
I A No-Hitter (9 IP)	Chad Hutchinson (5 IP - Rain) at Fresno State (2/1/98) Jason Middlebrook vs. UCLA (5/8/94; GM 2)
A NU-HILLEI' (9 IP)	Jason Middledl'ouk VS. Octa (5/8/94, GM 2)
	Christian Lim (7.1) vs. Washington State (4/6/24)
Carried a No-Hitter Through 6+ Innings	Christian Lim (7:1) vs. Washington State (4/6/24)
Carried a No-Hitter Through 7+ Innings	Christian Lim (7.1) vs. Washington State (4/6/24)
10+ Strikeouts	11, Joey Volchko vs. Santa Clara (4/30/24)
11+ Strikeouts	11, Joey Volchko vs. Santa Clara (4/30/24)
12+ Strikeouts	12, Matt Scott at Rice (3/1/24)
13+ Strikeouts	16, Quinn Mathews vs. Texas (6/11/23)
14+ Strikeouts	
	16, Quinn Mathews vs. Texas (6/11/23)
15+ Strikeouts	•
16+ Strikeouts	16, Quinn Mathews vs. Texas (6/11/23)
10+ Strikeouts in Consecutive Starts	6, Quinn Mathews
	, 13 at California (4/6/23), 10 at #25 Oregon (4/14/23)
10 vs. Washington (4/21/23), 10	vs. UCLA (4/28/23) & 11 at #20 Arizona State (5/5/23)
	6, Quinn Mathews
	, 13 at California (4/6/23), 10 at #25 Oregon (4/14/23)
	vs. UCLA (4/28/23) & 11 at #20 Arizona State (5/5/23)
• • • • • • • • • • • • • • • • • • • •	
10+ Strikeouts in 4+ Consecutive Starts	6, Quinn Mathews
	, 13 at California (4/6/23), 10 at #25 Oregon (4/14/23)
	vs. UCLA (4/28/23) & 11 at #20 Arizona State (5/5/23)
10+ Strikeouts in 5+ Consecutive Starts	
10 at Oklahoma (3/31/23)	, <u>13 at California (4/6/23), 10 at #25 Oregon (4/14/23)</u>
10 vs. Washington (4/21/23), 10	vs. UCLA (4/28/23) & 11 at #20 Arizona State (5/5/23)
10+ Strikeouts in 6+ Consecutive Starts	6, Quinn Mathews
	, 13 at California (4/6/23), 10 at #25 Oregon (4/14/23)
	vs. UCLA (4/28/23) & 11 at #20 Arizona State (5/5/23)
10 Võ. Wasiiiilyttii (4/21/25), 10	VS. UULA (4/20/23) & 11 dt #2U Al 12011d State (3/3/23)
5+ Consecutive Strikeouts	5, Christian Lim (T4-T6) vs. #16 Oregon (4/20/24)
6+ Consecutive Strikeouts	None since 2020
D* OUROCOULIVE OU INCOULS	WOTIO SITIOU EDEC
01 : 8:1 1	
9 Innings Pitched	
	11, Greg Reynolds vs. Baylor (6/6/05)
10+ Innings Pitched	11, Greg Reynolds vs. Baylor (6/6/05)
11+ Innings Pitched	
12+ Innings Pitched	11, Greg Reynolds vs. Baylor (6/6/05)
	13, Jeremy Guthrie vs. Cal State Fullerton (5/31/02)
	156, Quinn Mathews vs. Texas (6/11/23)
120+ Pitches Thrown	156, Quinn Mathews vs. Texas (6/11/23)
120+ Pitches Thrown 130+ Pitches Thrown	156, Quinn Mathews vs. Texas (6/11/23) 156, Quinn Mathews vs. Texas (6/11/23)
120+ Pitches Thrown 130+ Pitches Thrown 140+ Pitches Thrown	156, Quinn Mathews vs. Texas (6/11/23) 156, Quinn Mathews vs. Texas (6/11/23) 156, Quinn Mathews vs. Texas (6/11/23)
120+ Pitches Thrown 130+ Pitches Thrown 140+ Pitches Thrown 150+ Pitches Thrown	156, Quinn Mathews vs. Texas (6/11/23) 156, Quinn Mathews vs. Texas (6/11/23) 156, Quinn Mathews vs. Texas (6/11/23) 156, Quinn Mathews vs. Texas (6/11/23)
120+ Pitches Thrown 130+ Pitches Thrown 140+ Pitches Thrown 150+ Pitches Thrown THE LAST TIME THE CARDINAL PITCHIN	156, Quinn Mathews vs. Texas (6/11/23)
120+ Pitches Thrown 130+ Pitches Thrown 140+ Pitches Thrown 150+ Pitches Thrown THE LAST TIME THE CARDINAL PITCHIN 15+ Strikeouts	156, Quinn Mathews vs. Texas (6/11/23)  G STAFF HAD 17 vs. Washington State (4/5/24)
120+ Pitches Thrown 130+ Pitches Thrown 140+ Pitches Thrown 150+ Pitches Thrown THE LAST TIME THE CARDINAL PITCHIN 15+ Strikeouts 16+ Strikeouts	156, Quinn Mathews vs. Texas (6/11/23) G STAFF HAD 17 vs. Washington State (4/5/24) 17 vs. Washington State (4/5/24)
120+ Pitches Thrown 130+ Pitches Thrown 140+ Pitches Thrown 150+ Pitches Thrown THE LAST TIME THE CARDINAL PITCHIN 15+ Strikeouts 16+ Strikeouts 17+ Strikeouts	156, Quinn Mathews vs. Texas (6/11/23) 156 STAFF HAD 17 vs. Washington State (4/5/24) 17 vs. Washington State (4/5/24)
120+ Pitches Thrown 130+ Pitches Thrown 140+ Pitches Thrown 150+ Pitches Thrown THE LAST TIME THE CARDINAL PITCHIN 15+ Strikeouts 16+ Strikeouts 17+ Strikeouts	156, Quinn Mathews vs. Texas (6/11/23) 156 STAFF HAD 17 vs. Washington State (4/5/24) 17 vs. Washington State (4/5/24)
120+ Pitches Thrown 130+ Pitches Thrown 140+ Pitches Thrown 150+ Pitches Thrown THE LAST TIME THE CARDINAL PITCHIN 15- Strikeouts 15- Strikeouts 17- Strikeouts 18- Strikeouts	156, Quinn Mathews vs. Texas (6/11/23) 157 vs. Washington State (4/5/24) 17 vs. Washington State (4/5/24) 23 vs. Washington (4/21/23)
120+ Pitches Thrown 130+ Pitches Thrown 140+ Pitches Thrown 150+ Pitches Thrown THE LAST TIME THE CARDINAL PITCHIN 15- Strikeouts 17- Strikeouts 18- Strikeouts 18- Strikeouts 18- Strikeouts	156, Quinn Mathews vs. Texas (6/11/23) 17 vs. Washington State (4/5/24) 17 vs. Washington State (4/5/24) 23 vs. Washington (4/21/23) 23 vs. Washington (4/21/23)
20+ Pitches Thrown 30+ Pitches Thrown 140+ Pitches Thrown 150+ Pitches Thrown 150+ Pitches Thrown 15- Strikeouts 16+ Strikeouts 17- Strikeouts 18+ Strikeouts 19+ Strikeouts 20+ Strikeouts	156, Quinn Mathews vs. Texas (6/11/23) 157 vs. Washington State (4/5/24) 17 vs. Washington State (4/5/24) 17 vs. Washington State (4/5/24) 23 vs. Washington (4/21/23) 23 vs. Washington (4/21/23)
120+ Pitches Thrown 130+ Pitches Thrown 140+ Pitches Thrown 150+ Pitches Thrown 150+ Pitches Thrown 15- Strikeouts 15- Strikeouts 17- Strikeouts 18- Strikeouts 19- Strikeouts 20+ Strikeouts	156, Quinn Mathews vs. Texas (6/11/23)  G STAFF HAD 17 vs. Washington State (4/5/24) 17 vs. Washington State (4/5/24) 23 vs. Washington (4/21/23) 23 vs. Washington (4/21/23) 23 vs. Washington (4/21/23)
120+ Pitches Thrown 130+ Pitches Thrown 140+ Pitches Thrown 150+ Pitches Thrown 150+ Pitches Thrown THE LAST TIME THE CARDINAL PITCHIN 15- Strikeouts 16- Strikeouts 17- Strikeouts 18- Strikeouts 19- Strikeouts 20+ Strikeouts 20+ Strikeouts 20+ Strikeouts	156, Quinn Mathews vs. Texas (6/11/23) 17 vs. Washington State (4/5/24) 17 vs. Washington State (4/5/24) 23 vs. Washington (4/21/23) 23 vs. Washington (4/21/23) 10 at Santa Clara (5/11/03)
120+ Pitches Thrown 130+ Pitches Thrown 140+ Pitches Thrown 150+ Pitches Thrown  THE LAST TIME THE CARDINAL PITCHIN 15- Strikeouts 16- Strikeouts 18- Strikeouts 18- Strikeouts 19- Strikeouts 20+ Strikeouts 20+ Strikeouts 20+ Pitchers Used in a Game 9+ Pitchers Used in a Game	156, Quinn Mathews vs. Texas (6/11/23) 17 vs. Washington State (4/5/24) 17 vs. Washington State (4/5/24) 17 vs. Washington State (4/5/24) 28 vs. Washington (4/21/23) 29 vs. Washington (4/21/23) 21 vs. Washington (4/21/23) 22 vs. Washington (4/21/23) 23 vs. Washington (4/21/23) 10 at Santa Clara (5/9/23)
120+ Pitches Thrown 130+ Pitches Thrown 140+ Pitches Thrown 150+ Pitches Thrown  THE LAST TIME THE CARDINAL PITCHIN 15- Strikeouts 16- Strikeouts 18- Strikeouts 18- Strikeouts 19- Strikeouts 20+ Strikeouts 20+ Strikeouts 20+ Pitchers Used in a Game 9+ Pitchers Used in a Game	156, Quinn Mathews vs. Texas (6/11/23) 17 vs. Washington State (4/5/24) 17 vs. Washington State (4/5/24) 17 vs. Washington State (4/5/24) 28 vs. Washington (4/21/23) 29 vs. Washington (4/21/23) 21 vs. Washington (4/21/23) 22 vs. Washington (4/21/23) 23 vs. Washington (4/21/23) 10 at Santa Clara (5/9/23)
120+ Pitches Thrown 130+ Pitches Thrown 140+ Pitches Thrown 150+ Pitches Thrown 150- Pitches Thrown  THE LAST TIME THE CARDINAL PITCHIN 15+ Strikeouts 16+ Strikeouts 17+ Strikeouts 19+ Strikeouts 19- Strikeouts 20+ Strikeouts 20+ Strikeouts 8+ Pitchers Used in a Game 9- Pitchers Used in a Game 10+ Pitchers Used in a Game	156, Quinn Mathews vs. Texas (6/11/23) 17 vs. Washington State (4/5/24) 17 vs. Washington State (4/5/24) 17 vs. Washington State (4/5/24) 23 vs. Washington (4/21/23) 23 vs. Washington (4/21/23) 23 vs. Washington (4/21/23) 10 at Santa Clara (5/9/23) 10 at Santa Clara (5/9/23)
120+ Pitches Thrown 130+ Pitches Thrown 140+ Pitches Thrown 150+ Pitches Thrown 150+ Pitches Thrown  THE LAST TIME THE CARDINAL PITCHIN 15- Strikeouts 15- Strikeouts 17- Strikeouts 18- Strikeouts 19- Strikeouts 20+ Strikeouts 20+ Strikeouts 8+ Pitchers Used in a Game 9+ Pitchers Used in a Game 10+ Pitchers Used in a Game 10+ Pitchers Used in a Game	156, Quinn Mathews vs. Texas (6/11/23) 17 vs. Washington State (4/5/24) 17 vs. Washington State (4/5/24) 23 vs. Washington (4/21/23) 23 vs. Washington (4/21/23) 23 vs. Washington (4/21/23) 10 at Santa Clara (5/9/23) 10 at Santa Clara (5/9/23) 9 at Santa Clara (4/23/24)
120+ Pitches Thrown 130+ Pitches Thrown 140+ Pitches Thrown 150+ Pitches Thrown 150+ Pitches Thrown 15- Strikeouts 15- Strikeouts 17- Strikeouts 18- Strikeouts 19- Strikeouts 20+ Strikeouts 20+ Strikeouts 20+ Strikeouts 20+ Pitchers Used in a Game 3+ Pitchers Used in a Game 10+ Pitchers Used in a Game 9+ Walks 10+ Walks	156, Quinn Mathews vs. Texas (6/11/23) 17 vs. Washington State (4/5/24) 17 vs. Washington State (4/5/24) 17 vs. Washington State (4/5/24) 23 vs. Washington (4/21/23) 23 vs. Washington (4/21/23) 23 vs. Washington (4/21/23) 10 at Santa Clara (5/9/23) 10 at Santa Clara (5/9/23) 10 at Santa Clara (5/9/23) 9 at Santa Clara (4/23/24) 12 at #5 Oregon State (4/13/24)
120+ Pitches Thrown 130+ Pitches Thrown 140+ Pitches Thrown 150+ Pitches Thrown 150+ Pitches Thrown THE LAST TIME THE CARDINAL PITCHIN 15- Strikeouts 16- Strikeouts 17- Strikeouts 18- Strikeouts 19- Strikeouts 20+ Strikeouts 20+ Strikeouts 20+ Pitchers Used in a Game 9- Pitchers Used in a Game 10+ Pitchers Used in a Game 10- Pitchers Used in a Game	156, Quinn Mathews vs. Texas (6/11/23) 17 vs. Washington State (4/5/24) 17 vs. Washington State (4/5/24) 23 vs. Washington State (4/5/24) 23 vs. Washington (4/21/23) 23 vs. Washington (4/21/23) 23 vs. Washington (4/21/23) 10 at Santa Clara (5/9/23) 10 at Santa Clara (5/9/23) 9 at Santa Clara (4/23/24) 12 at #5 Oregon State (4/13/24) 12 at #5 Oregon State (4/13/24)
120+ Pitches Thrown 130+ Pitches Thrown 140+ Pitches Thrown 150+ Pitches Thrown 150+ Pitches Thrown  THE LAST TIME THE CARDINAL PITCHIN 15- Strikeouts 16- Strikeouts 18- Strikeouts 18- Strikeouts 19- Strikeouts 20+ Strikeouts 20+ Strikeouts 20+ Pitchers Used in a Game 9+ Pitchers Used in a Game 10+ Pitchers Used in a Game 10+ Pitchers Used in a Game 10+ Walks 10+ Walks 11+ Walks 11- Walks 12+ Walks	156, Quinn Mathews vs. Texas (6/11/23) 17 vs. Washington State (4/5/24) 17 vs. Washington State (4/5/24) 23 vs. Washington (4/21/23) 23 vs. Washington (4/21/23) 23 vs. Washington (4/21/23) 23 vs. Washington (4/21/23) 10 at Santa Clara (5/9/23) 10 at Santa Clara (5/9/23) 10 at Santa Clara (5/9/23) 12 at #5 Oregon State (4/13/24)
120+ Pitches Thrown 130+ Pitches Thrown 140+ Pitches Thrown 150- Pitches Thrown 150- Pitches Thrown  THE LAST TIME THE CARDINAL PITCHIN 15- Strikeouts 16- Strikeouts 17- Strikeouts 19- Strikeouts 19- Strikeouts 19- Strikeouts 19- Pitchers 10- Pitchers Used in a Game 9- Pitchers Used in a Game 10- Pitchers Used in a Game 10- Pitchers Used in a Game 10- Walks 11- Walks 12- Walks 13- Walks	156, Quinn Mathews vs. Texas (6/11/23) 157 vs. Washington State (4/5/24) 157 vs. Washington State (4/5/24) 157 vs. Washington State (4/5/24) 157 vs. Washington (4/21/23) 158 vs. Washington (4/21/23) 159 vs. Washington (4/21/23) 150 vs. Washington
120+ Pitches Thrown 130+ Pitches Thrown 140+ Pitches Thrown 150- Pitches Thrown 150- Pitches Thrown  THE LAST TIME THE CARDINAL PITCHIN 15- Strikeouts 16- Strikeouts 17- Strikeouts 19- Strikeouts 19- Strikeouts 19- Strikeouts 19- Pitchers 10- Pitchers Used in a Game 9- Pitchers Used in a Game 10- Pitchers Used in a Game 10- Pitchers Used in a Game 10- Walks 11- Walks 12- Walks 13- Walks	156, Quinn Mathews vs. Texas (6/11/23) 157 vs. Washington State (4/5/24) 157 vs. Washington State (4/5/24) 157 vs. Washington State (4/5/24) 157 vs. Washington (4/21/23) 158 vs. Washington (4/21/23) 159 vs. Washington (4/21/23) 150 vs. Washington
120+ Pitches Thrown 130+ Pitches Thrown 140+ Pitches Thrown 150+ Pitches Thrown 150+ Pitches Thrown THE LAST TIME THE CARDINAL PITCHIN 15- Strikeouts 15- Strikeouts 17- Strikeouts 18- Strikeouts 19- Strikeouts 20+ Strikeouts Did Not Strike Out an Opposing Batter in Gal 8+ Pitchers Used in a Game 9+ Pitchers Used in a Game 10+ Pitchers Used in a Game 10+ Pitchers Used in a Game 19+ Walks 11+ Walks 11- Walks 11- Walks 11- Walks 11- Walks	156, Quinn Mathews vs. Texas (6/11/23) 17 vs. Washington State (4/5/24) 17 vs. Washington State (4/5/24) 23 vs. Washington (4/21/23) 23 vs. Washington (4/21/23) 23 vs. Washington (4/21/23) 10 at Santa Clara (5/9/23) 10 at Santa Clara (5/9/23) 10 at Santa Clara (5/9/23) 12 at #5 Dregon State (4/13/24) 12 at #5 Dregon State (4/13/24) 12 at #5 Dregon State (4/13/24) 17 vs. Penn State (2/23/24) 17 vs. Penn State (2/23/24)
120+ Pitches Thrown 130+ Pitches Thrown 140+ Pitches Thrown 150+ Pitches Thrown 150+ Pitches Thrown 150+ Pitches Thrown 15- Strikeouts 15- Strikeouts 17- Strikeouts 18- Strikeouts 19- Strikeouts 20+ Strikeouts 20+ Strikeouts 20+ Pitchers Used in a Game 3+ Pitchers Used in a Game 10+ Pitchers Used in a Game 10+ Pitchers Used in a Game 9+ Walks 10+ Walks 11+ Walks 12+ Walks 13+ Walks 14+ Walks 15+ Walks	156, Quinn Mathews vs. Texas (6/11/23) 157, vs. Washington State (4/5/24) 177, vs. Washington State (4/5/24) 177, vs. Washington State (4/5/24) 23, vs. Washington (4/21/23) 24, vs. Washington (4/21/23) 25, vs. Washington (4/21/23) 26, vs. Washington (4/21/23) 27, vs. Santa Clara (5/9/23) 28, vs. Washington (4/21/23) 29, vs. Washington (4/21/23) 21, 21, 21, 21, 21, 21, 21, 21, 21, 21,
120+ Pitches Thrown 130+ Pitches Thrown 140+ Pitches Thrown 150+ Pitches Thrown 150- Pitches Thrown  THE LAST TIME THE CARDINAL PITCHIN 15- Strikeouts 16+ Strikeouts 18+ Strikeouts 19+ Strikeouts 20+ Strikeouts Did Not Strike Out an Opposing Batter in Gar 8+ Pitchers Used in a Game 9+ Pitchers Used in a Game	156, Quinn Mathews vs. Texas (6/11/23) 17 vs. Washington State (4/5/24) 17 vs. Washington State (4/5/24) 23 vs. Washington (4/21/23) 23 vs. Washington (4/21/23) 23 vs. Washington (4/21/23) 10 at Santa Clara (5/9/23) 10 at Santa Clara (5/9/23) 10 at Santa Clara (5/9/23)
120+ Pitches Thrown 130+ Pitches Thrown 140+ Pitches Thrown 150- Pitches Thrown 150- Pitches Thrown 150- Pitches Thrown 15- Strikeouts 16- Strikeouts 16- Strikeouts 18- Strikeouts 19- Strikeouts 19- Strikeouts 19- Strikeouts 20- Strikeouts 20- Strikeouts 20- Pitchers Used in a Game 9- Pitchers Used in a Game 10- Pitchers Used in a Game 10- Pitchers Used in a Game 10- Walks 11- Walks 11- Walks 12- Walks 13- Walks 14- Walks 15- Walks	156, Quinn Mathews vs. Texas (6/11/23) 17 vs. Washington State (4/5/24) 17 vs. Washington State (4/5/24) 23 vs. Washington (4/21/23) 23 vs. Washington (4/21/23) 23 vs. Washington (4/21/23) 10 at Santa Clara (5/9/23) 10 at Santa Clara (5/9/23) 10 at Santa Clara (5/9/23) 12 at #5 Oregon State (4/13/24) 12 at #5 Oregon State (4/13/24) 12 at #5 Oregon State (4/13/24) 17 vs. Penn State (2/23/24)
120+ Pitches Thrown 130+ Pitches Thrown 140+ Pitches Thrown 150+ Pitches Thrown 150+ Pitches Thrown  THE LAST TIME THE CARDINAL PITCHIN 15- Strikeouts 16- Strikeouts 18- Strikeouts 18- Strikeouts 19- Strikeouts 19- Strikeouts 20+ Strikeouts 20+ Strikeouts 20+ Pitchers Used in a Game 9+ Pitchers Used in a Game 10+ Pitchers Used in a Game 10+ Pitchers Used in a Game 10+ Walks 11+ Walks 11- Walks 12+ Walks 13- Walks 14- Walks 15- Walks	156, Quinn Mathews vs. Texas (6/11/23) 17 vs. Washington State (4/5/24) 17 vs. Washington State (4/5/24) 28 vs. Washington State (4/5/24) 29 vs. Washington (4/21/23) 23 vs. Washington (4/21/23) 23 vs. Washington (4/21/23) 10 at Santa Clara (5/9/23) 10 at Santa Clara (5/9/23) 10 at Santa Clara (5/9/23) 12 at #5 Oregon State (4/13/24) 12 at #5 Oregon State (4/13/24) 12 at #5 Oregon State (4/13/24) 17 vs. Penn State (2/23/24)
120+ Pitches Thrown 130+ Pitches Thrown 140+ Pitches Thrown 150+ Pitches Thrown 150+ Pitches Thrown  THE LAST TIME THE CARDINAL PITCHIN 15- Strikeouts 16- Strikeouts 18- Strikeouts 18- Strikeouts 19- Strikeouts 19- Strikeouts 20+ Strikeouts 20+ Strikeouts 20+ Pitchers Used in a Game 9+ Pitchers Used in a Game 10+ Pitchers Used in a Game 10+ Pitchers Used in a Game 10+ Walks 11+ Walks 11- Walks 12+ Walks 13- Walks 14- Walks 15- Walks	156, Quinn Mathews vs. Texas (6/11/23) 157, vs. Washington State (4/5/24) 177, vs. Washington State (4/5/24) 177, vs. Washington State (4/5/24) 23 vs. Washington (4/21/23) 23 vs. Washington (4/21/23) 23 vs. Washington (4/21/23) 23 vs. Washington (4/21/23) 10 at Santa Clara (5/9/23) 24 at #5 Oregon State (4/13/24) 12 at #5 Oregon State (4/13/24) 17 vs. Penn State (2/23/24)

A Shutout (9+ IP) Tommy O'Rour	rke (2 IP), Max Meier (2 IP), Justin Moore (2 I
Ryan Bruno (1 IP), B	<u> Iraden Montgomery (1 IP) &amp; Cody Jensen (1 IP</u>
	19-0 at Santa Clara (5/17/22
A Shutout (7+ IP) Tommy O'Rour	rke (2 IP), Max Meier (2 IP), Justin Moore (2 I
Ryan Bruno (11P), B	<u> Braden Montgomery (1 IP) &amp; Cody Jensen (1 IP</u>
	19-0 at Santa Clara (5/17/22
A No-Hitter (5+ IP)	
Chad H	lutchinson (5 IP - Rain) at Fresno State (2/1/98
A No-Hitter (9 IP)	Jason Middlebrook vs. UCLA (5/8/94; GM 2
A One-Hitter Erik	: Miller & Carson Rudd (7 IP) vs. Texas (3/10/19
A Two-Hitter Christian Lim (8 IP) & N	Nick Dugan (11P) vs. Washington State (4/6/24
THE LAST TIME A CARDINAL DEFENSIVE PLAYI	FR
Committed 3+ Errors in Game	3, Tim Tawa vs. Michigan (3/3/18
Committed 4+ Errors in Game	5, Lonnie Kauppila vs. USC (3/26/12
Committed 5+ Errors in Game	5, Lonnie Kauppila vs. USC (3/26/12
Caught 3+ Runners Stealing	3, Joey Dixon at Oklahoma (4/2/23
THE LAST TIME THE CARDINAL	
Won 1-0	at #3 Oregon State (10) (4/1/22
	at #8 Cal State Fullerton (2/16/17
Had a Wall, Off Win	E O va Machinatan (tota (NEIO)
<u>Had a Walk-Off Win</u> Had a Walk-Off Loss	5-3 vs. Washington State (4/5/24 10-9 (11) at Texas Tech (4/1/24
TIGO O WORK ON 2000	10 0 (11) at 10/40 10011 (1/1/12
Overcame a Deficit Entering Ninth Inning or Later	
Iralled 3-1 Entering S	9th; Won 5-3 in 9 vs. Washington State (4/5/24
Turned 3+ Double Plays	3 vs. Arizona State (5/11/2
Turned 4+ Double Plays	5 vs. USC (4/3/16
Turned 5+ Double Plays	5 vs. USC (4/3/16
Turned 6+ Double Plays	5 vs. USC (4/3/16 6 at Texas (3/9/08
Turned a Triple Play	4-6-3, 1st Inning at Oregon State (5/11/13
Played 12+ Innings	16 vs. Washington (4/21/23
-	-
Played 13+ Innings	16 vs. Washington (4/21/23
Played 14+ Innings	16 vs. Washington (4/21/2)
Played 15+ Innings	16 vs. Washington (4/21/23
Played 16+ Innings	16 vs. Washington (4/21/23
	18 vs. GCU (2/28/20 18 vs. GCU (2/28/20
riayoa io- iiiiiiiigo	10 13. 000 (2/20/20
Won Both Games of a Doubleheader	11.1 & 7./I vs. Ding (9./95/9:
Lost Both Games of a Doubleheader	11-1 & 7-4 vs. Rice (2/25/23
Lost Both Games of a Doubleheader	11-1 & 7-4 vs. Rice (2/25/25) 4-0 & 15-6 vs. Cal State Fullerton (2/16/24
Lost Both Games of a Doubleheader  Won in Extra Innings	11-1 & 7-4 vs. Rice (2/25/25) 4-0 & 15-6 vs. Cal State Fullerton (2/16/24) 13-6 (11) at Utah (3/30/24
Lost Both Games of a Doubleheader  Won in Extra Innings Lost in Extra Innings	11-1 & 7-4 vs. Rice (2/25/23 4-0 & 15-6 vs. Cal State Fullerton (2/16/24 13-6 (11) at Utah (3/30/24 9-7 (11) vs. Washington State (4/7/24
Lost Both Games of a Doubleheader  Won in Extra Innings Lost in Extra Innings  Won a One-Run Game	11-1 & 7-4 vs. Rice (2/25/23 4-0 & 15-6 vs. Cal State Fullerton (2/16/24 13-6 (11) at Utah (3/30/24 9-7 (11) vs. Washington State (4/7/24 7-6 vs. Santa Clara (4/30/24
Lost Both Games of a Doubleheader  Won in Extra Innings Lost in Extra Innings  Won a One-Run Game	11-1 & 7-4 vs. Rice (2/25/23 4-0 & 15-6 vs. Cal State Fullerton (2/16/24 13-6 (11) at Utah (3/30/24 9-7 (11) vs. Washington State (4/7/24 7-6 vs. Santa Clara (4/30/24
Lost Both Games of a Doubleheader  Won in Extra Innings Lost in Extra Innings  Won a One-Run Game Lost a One-Run Game	11-1 & 7-4 vs. Rice (2/25/23) 4-0 & 15-6 vs. Cal State Fullerton (2/16/24) 13-6 (11) at Utah (3/30/24) 9-7 (11) vs. Washington State (4/7/24) 7-6 vs. Santa Clara (4/30/24) 10-9 (11) at Texas Tech (4/1/24)
Lost Both Games of a Doubleheader  Won in Extra Innings Lost in Extra Innings  Won a One-Run Game Lost a One-Run Game Played to a Tie	11-1 & 7-4 vs. Rice (2/25/23) 4-0 & 15-6 vs. Cal State Fullerton (2/16/24) 13-6 (11) at Utah (3/30/24) 9-7 (11) vs. Washington State (4/7/24) 7-6 vs. Santa Clara (4/30/24) 10-9 (11) at Texas Tech (4/1/24) 5-5 (13) at California (4/7/04)
Lost Both Games of a Doubleheader  Won in Extra Innings Lost in Extra Innings  Won a One-Run Game Lost a One-Run Game Played to a Tie  Shut Out Opponent at Home	11-1 & 7-4 vs. Rice (2/25/23) 4-0 & 15-6 vs. Cal State Fullerton (2/16/24) 13-6 (11) at Utah (3/30/24) 9-7 (11) vs. Washington State (4/7/24) 7-6 vs. Santa Clara (4/30/24) 10-9 (11) at Texas Tech (4/7/24) 5-5 (13) at California (4/7/04) 8-0 vs. Arizona State (4/8/23)
Lost Both Games of a Doubleheader  Won in Extra Innings Lost in Extra Innings  Won a One-Run Game Lost a One-Run Game Played to a Tie Shut Out Opponent at Home Shut Out Opponent on the Road/Neutral	11-1 & 7-4 vs. Rice (2/25/2:  4-0 & 15-6 vs. Cal State Fullerton (2/16/2-  13-6 (11) at Utah (3/30/2- 9-7 (11) vs. Washington State (4/7/2- 7-6 vs. Santa Clara (4/30/2- 10-9 (11) at Texas Tech (4/7/2- 5-5 (13) at California (4/7/0)  8-0 vs. Arizona State (4/8/2:
Lost Both Games of a Doubleheader  Won in Extra Innings Lost in Extra Innings  Won a One-Run Game Lost a One-Run Game Played to a Tie Shut Out Opponent at Home Shut Out Opponent in Backto-Back Games	11-1 & 7-4 vs. Rice (2/25/2:  4-0 & 15-6 vs. Cal State Fullerton (2/16/2:  13-6 (11) at Utah (3/30/2:  9-7 (11) vs. Washington State (4/7/2:  7-6 vs. Santa Clara (4/30/2:  10-9 (11) at Texas Tech (4/1/2:  5-5 (13) at California (4/7/0:  8-0 vs. Arizona State (4/8/2:  19-0 at Santa Clara (5/7/2:
Lost Both Games of a Doubleheader  Won in Extra Innings Lost in Extra Innings  Won a One-Run Game Lost a One-Run Game Played to a Tie  Shut Out Opponent at Home Shut Out Opponent in Back to-Back Games 13-0 (7) vs. Ind	11-1 & 7-4 vs. Rice (2/25/23) 4-0 & 15-6 vs. Cal State Fullerton (2/16/24) 13-6 (11) at Utah (3/30/24) 9-7 (11) vs. Washington State (4/7/24) 7-6 vs. Santa Clara (4/7/24) 10-9 (11) at Texas Tech (4/7/24) 5-5 (13) at California (4/7/04) 8-0 vs. Arizona State (4/8/21) 19-0 at Santa Clara (5/7/23)
Use Both Games of a Doubleheader  Won in Extra Innings Lost in Extra Innings  Won a One-Run Game Lost a One-Run Game Played to a Tie  Shut Out Opponent at Home Shut Out Opponent on the Road/Neutral Shut Out Opponent in Backto-Back Games  13-0 (7) vs. Ind  Was Shut Out at Home	11-1 & 7-4 vs. Rice (2/25/23  4-0 & 15-6 vs. Cal State Fullerton (2/16/24  13-6 (11) at Utah (3/30/24  9-7 (11) vs. Washington State (4/7/24  7-6 vs. Santa Clara (4/30/24  10-9 (11) at Texas Tech (4/1/24  5-5 (13) at California (4/7/04  8-0 vs. Arizona State (4/8/23  19-0 at Santa Clara (5/7/23  19-0 at Santa Clara (5/7/23  4-0 vs. Cal State Fullerton (61) (2/16/24
Lost Both Games of a Doubleheader  Won in Extra Innings Lost in Extra Innings  Won a One-Run Game Lost a One-Run Game Played to a Tie  Shut Out Opponent at Home Shut Out Opponent in Backto-Back Games 13-0 (7) vs. Ind  Was Shut Out at Home Was Shut Out on the Road/Neutral Was Shut Out on the Road/Neutral Was Shut Out in Backto-Back Games	11-1 & 7-4 vs. Rice (2/25/23) 4-0 & 15-6 vs. Cal State Fullerton (2/16/24) 13-6 (11) at Utah (3/30/24) 9-7 (11) vs. Washington State (4/7/24) 7-6 vs. Santa Clara (4/30/24) 10-9 (11) at Texas Tech (4/7/24) 5-5 (13) at California (4/7/08) 8-0 vs. Arizona State (4/8/23) 19-0 at Santa Clara (5/7/23) iliana (2/27/22) & 5-0 vs. #2 Arkansas (2/27/23) 4-0 vs. Cal State Fullerton (61) (2/16/24) 5-0 at #21 Arizona (5/4/23)
Lost Both Games of a Doubleheader  Won in Extra Innings Lost in Extra Innings  Won a One-Run Game Lost a One-Run Game Played to a Tie  Shut Out Opponent at Home Shut Out Opponent in Backto-Back Games 13-0 (7) vs. Ind  Was Shut Out at Home Was Shut Out on the Road/Neutral Was Shut Out on the Road/Neutral Was Shut Out in Backto-Back Games	11-1 & 7-4 vs. Rice (2/25/23) 4-0 & 15-6 vs. Cal State Fullerton (2/16/24) 13-6 (11) at Utah (3/30/24) 9-7 (11) vs. Washington State (4/7/24) 7-6 vs. Santa Clara (4/30/24) 10-9 (11) at Texas Tech (4/7/24) 5-5 (13) at California (4/7/08) 8-0 vs. Arizona State (4/8/23) 19-0 at Santa Clara (5/7/23) iliana (2/27/22) & 5-0 vs. #2 Arkansas (2/27/23) 4-0 vs. Cal State Fullerton (61) (2/16/24) 5-0 at #21 Arizona (5/4/23)
Ust Both Games of a Doubleheader  Won in Extra Innings Lost in Extra Innings  Won a One-Run Game Lost a One-Run Game Played to a Tie  Shut Out Opponent at Home Shut Out Opponent on the Road/Neutral Shut Out Opponent in Back to-Back Games 13-0 (7) vs. Ind  Was Shut Out at Home Was Shut Out on the Road/Neutral Was Shut Out in Back to-Back Games 1-0 (1	11-1 & 7-4 vs. Rice (2/25/23) 4-0 & 15-6 vs. Cal State Fullerton (2/16/24) 13-6 (11) at Utah (3/30/24) 9-7 (11) vs. Washington State (4/7/24) 7-6 vs. Santa Clara (4/30/24) 10-9 (11) at Texas Tech (4/1/24) 5-5 (13) at California (4/7/04) 8-0 vs. Arizona State (4/8/24) 19-0 at Santa Clara (5/7/23) 4-0 vs. Cal State Fullerton (61) (2/16/24) 5-0 at #21 Arizona (5/4/24) 10) vs. Santa Clara (5/5/15) & 1-0 at USC (5/8/15)
Lost Both Games of a Doubleheader  Won in Extra Innings Lost in Extra Innings  Won a One-Run Game Lost a One-Run Game Played to a Tie  Shut Out Opponent at Home Shut Out Opponent on the Road/Neutral Shut Out Opponent in Back to-Back Games 13-0 (7) vs. Ind  Was Shut Out at Home Was Shut Out on the Road/Neutral Was Shut Out in Back to-Back Games 1-0 (1	11-1 & 7-4 vs. Rice (2/25/23) 4-0 & 15-6 vs. Cal State Fullerton (2/16/24) 13-6 (11) at Utah (3/30/24) 9-7 (11) vs. Washington State (4/7/24) 7-6 vs. Santa Clara (4/30/24) 10-9 (11) at Texas Tech (4/1/24) 5-5 (13) at California (4/7/04) 8-0 vs. Arizona State (4/8/22) 19-0 at Santa Clara (5/7/22) 4-0 vs. Cal State Fullerton (61) (2/16/24) 5-5 0 at #21 Arizona (5/4/24) 0) vs. Santa Clara (5/5/15) & 1-0 at USC (5/8/19)
Won in Extra Innings Lost in Extra Innings Lost in Extra Innings Won a One-Run Game Lost a One-Run Game Played to a Tie Shut Out Opponent at Home Shut Out Opponent on the Road/Neutral Shut Out Opponent in Backto-Back Games 13-0 (7) vs. Ind Was Shut Out at Home Was Shut Out in Backto-Back Games 1-0 (1) Beat a Ranked Opponent at Home Beat a Ranked Opponent on the Road	11-1 & 7-4 vs. Rice (2/25/2:  4-0 & 15-6 vs. Cal State Fullerton (2/16/2:  13-6 (11) at Utah (3/30/2: 9-7 (11) vs. Washington State (4/7/2: 7-6 vs. Santa Clara (4/30/2: 10-9 (11) at Texas Tech (4/7/2: 5-5 (13) at California (4/7/0: 8-0 vs. Arizona State (4/8/2: 19-0 at Santa Clara (5/7/2:) 4-0 vs. Cal State Fullerton (61) (2/16/2: 5-0 at #21 Arizona (5/4/2: 0) vs. Santa Clara (5/5/15) & 1-0 at USC (5/8/1: 10-7 vs. #16 Oregon (4/21/2: 11-10 at #5 Oregon State (4/4/2:
Won in Extra Innings Lost in Extra Innings Lost in Extra Innings Won a One-Run Game Lost a One-Run Game Played to a Tie Shut Out Opponent at Home Shut Out Opponent on the Road/Neutral Shut Out Opponent in Backto-Back Games 13-0 (7) vs. Ind Was Shut Out at Home Was Shut Out in Backto-Back Games 1-0 (1) Beat a Ranked Opponent at Home Beat a Ranked Opponent on the Road Beat a Ranked Opponent on the Road Beat a Ranked Opponent at Neutral Site	11-1 & 7-4 vs. Rice (2/25/2:  4-0 & 15-6 vs. Cal State Fullerton (2/16/2:  13-6 (11) at Utah (3/30/2: 97 (11) vs. Washington State (4/7/2: 7-6 vs. Santa Clara (4/30/2: 10-9 (11) at Texas Tech (4/1/2: 5-5 (13) at California (4/7/0: 8-0 vs. Arizona State (4/8/2: 19-0 at Santa Clara (5/7/2: 4-0 vs. Cal State Fullerton (61) (2/16/2: 5-0 at #21 Arizona (5/4/2: 0) vs. Santa Clara (5/5/15) & 1-0 at USC (5/8/1: 10-7 vs. #16 Oregon (4/21/2: 9-5 vs. #4 Oregon State (4/7/2: 9-5 vs. #4 Oregon State (5/29/2:
Lost Both Games of a Doubleheader  Won in Extra Innings Lost in Extra Innings  Won a One-Run Game Lost a One-Run Game Played to a Tie  Shut Out Opponent at Home Shut Out Opponent on the Road/Neutral Shut Out Opponent in Back to-Back Games 13-0 (7) vs. Ind  Was Shut Out at Home Was Shut Out on the Road/Neutral Was Shut Out in Back to-Back Games 1-0 (1)  Beat a Ranked Opponent at Home Beat a Ranked Opponent on the Road Beat a Ranked Opponent at Neutral Site Beat a Top-10 Opponent at Home	11-1 & 7-4 vs. Rice (2/25/23) 4-0 & 15-6 vs. Cal State Fullerton (2/16/24) 13-6 (11) at Utah (3/30/24) 9-7 (11) vs. Washington State (4/7/24) 7-6 vs. Santa Clara (4/30/24) 10-9 (11) at Texas Tech (4/7/24) 5-5 (13) at California (4/7/04) 8-0 vs. Arizona State (4/8/25) 19-0 at Santa Clara (5/7/23) 4-0 vs. Cal State Fullerton (61) (2/16/24) 5-0 at #21 Arizona (5/4/24) 10) vs. Santa Clara (5/5/15) & 1-0 at USC (5/8/15) 10-7 vs. #16 Oregon (4/21/24) 11-10 at #5 Oregon State (4/14/24) 9-5 vs. #4 Oregon State (5/29/23)
Lost Both Games of a Doubleheader  Won in Extra Innings Lost in Extra Innings Won a One-Run Game Lost a One-Run Game Played to a Tie Shut Out Opponent at Home Shut Out Opponent on the Road/Neutral Shut Out Opponent in Back to-Back Games 13-0 (7) vs. Ind Was Shut Out at Home Was Shut Out on the Road/Neutral Was Shut Out in Back to-Back Games 1-0 (1) Beat a Ranked Opponent at Home Beat a Ranked Opponent at Home Beat a Ranked Opponent at Neutral Site Beat a Top-10 Opponent at Home	11-1 & 7-4 vs. Rice (2/25/23 4-0 & 15-6 vs. Cal State Fullerton (2/16/24 13-6 (11) at Utah (3/30/24 9-7 (11) vs. Washington State (4/7/24 7-6 vs. Santa Clara (4/30/24 10-9 (11) at Texas Tech (4/1/24 5-5 (13) at California (4/7/06 8-0 vs. Arizona State (4/8/25 19-0 at Santa Clara (5/7/23 4-0 vs. Cal State Fullerton (61) (2/16/24 5-0 at #21 Arizona (5/4/24 0) vs. Santa Clara (5/5/15) & 1-0 at USC (5/8/15) 10-7 vs. #16 Oregon (4/21/24 9-5 vs. #4 Oregon State (4/14/24 9-5 vs. #4 Oregon State (5/9/23 11-10 at #5 Oregon State (5/9/23 11-10 at #5 Oregon State (4/14/24
Won in Extra Innings Lost in Extra Innings Lost in Extra Innings Won a One-Run Game Lost a One-Run Game Played to a Tie Shut Out Opponent at Home Shut Out Opponent on the Road/Neutral Shut Out Opponent in Back to-Back Games 13-0 (7) vs. Ind Was Shut Out at Home Was Shut Out on the Road/Neutral Was Shut Out in Back to-Back Games 1-0 (1) Beat a Ranked Opponent at Home Beat a Ranked Opponent at Home Beat a Ranked Opponent at Neutral Site Beat a Top-10 Opponent at Home Beat a Top-10 Opponent at Home	11-1 & 7-4 vs. Rice (2/25/23) 4-0 & 15-6 vs. Cal State Fullerton (2/16/24) 13-6 (11) at Utah (3/30/24) 9-7 (11) vs. Washington State (4/7/24) 7-6 vs. Santa Clara (4/30/24) 10-9 (11) at Texas Tech (4/1/24) 5-5 (13) at California (4/7/04) 8-0 vs. Arizona State (4/8/22) 19-0 at Santa Clara (5/7/23) 4-0 vs. Cal State Fullerton (61) (2/16/24) 5-5 0 at #21 Arizona (5/4/24) 0) vs. Santa Clara (5/5/15) & 1-0 at USC (5/8/15) 10-7 vs. #16 Oregon (4/21/24) 9-5 vs. #4 Oregon State (4/14/24) 9-5 vs. #4 Oregon State (5/9/25) 8-2 vs. #9 Arizona (5/9/25) 11-10 at #5 Oregon State (4/14/24)
Won in Extra Innings Lost in Extra Innings Lost in Extra Innings Won a One-Run Game Lost a One-Run Game Played to a Tie Shut Out Opponent at Home Shut Out Opponent on the Road/Neutral Shut Out Opponent in Backto-Back Games 13-0 (7) vs. Ind Was Shut Out at Home Was Shut Out in Backto-Back Games 1-0 (1 Beat a Ranked Opponent at Home Beat a Ranked Opponent at Neutral Site Beat a Top-10 Opponent at Home Beat a Top-10 Opponent at Neutral Site Beat a Top-10 Opponent at Neutral Site	11-1 & 7-4 vs. Rice (2/25/23 4-0 & 15-6 vs. Cal State Fullerton (2/16/24 13-6 (11) at Utah (3/30/24 9-7 (11) vs. Washington State (4/7/24 10-9 (11) at Texas Tech (4/7/24 10-9 (11) at Texas Tech (4/7/24 5-5 (13) at California (4/7/08 8-0 vs. Arizona State (4/8/22 19-0 at Santa Clara (6/7/22 4-0 vs. Cal State Fullerton (61) (2/16/24 5-0 at #21 Arizona (5/4/24 00) vs. Santa Clara (5/5/15) & 1-0 at USC (5/8/15 11-10 at #5 Oregon State (4/74/24 9-5 vs. #4 Oregon State (5/29/23 3-2 vs. #4 UCLA (4/5/15
Won in Extra Innings Lost in Extra Innings Lost in Extra Innings Won a One-Run Game Lost a One-Run Game Played to a Tie Shut Out Opponent at Home Shut Out Opponent on the Road/Neutral Shut Out Opponent in Backto-Back Games 13-0 (7) vs. Ind Was Shut Out at Home Was Shut Out in Backto-Back Games 1-0 (1) Beat a Ranked Opponent at Home Beat a Ranked Opponent on the Road Beat a Ranked Opponent at Neutral Site Beat a Top-10 Opponent at Neutral Site	11-1 & 7-4 vs. Rice (2/25/23  4-0 & 15-6 vs. Cal State Fullerton (2/16/24  13-6 (11) at Utah (3/30/24  9-7 (11) vs. Washington State (4/7/24  7-6 vs. Santa Clara (4/30/24  10-9 (11) at Texas Tech (4/1/24  5-5 (13) at California (4/7/05  8-0 vs. Arizona State (4/8/22  19-0 at Santa Clara (5/7/23  4-0 vs. Cal State Fullerton (61) (2/16/24  5-5 0 at #21 Arizona (5/4/24  00) vs. Santa Clara (5/5/15) & 1-0 at USC (5/8/15  10-7 vs. #16 Oregon State (4/14/24  9-5 vs. #4 Oregon State (4/14/24

Won a Series Over a Ranked Opponent at Home (3+ Gam	
	2-1 vs. #16 Oregon (4/19 - 4/21/24
Won a Series Over a Ranked Opponent on the Road (3+ G	
	3-0 at #20 Arizona State (5/5 - 5/7/23
Won a Series Over a Top-10 Opponent at Home (3+ Games	g)
Mont a series over a tob to appoint the fronte (s. danie	2-1 vs. #9 Arizona (5/7 - 5/9/21
Won a Series Over a Top-10 Opponent on the Road (3+ Ga	
	2-1 at #3 Oregon State (4/1 - 4/3/22
Won a Series Over a Top-5 Opponent at Home (3+ Games	)
	2-1 vs. #4 Rice (3/9 - 3/11/12
Won a Series Over a Top-5 Opponent on the Road (3+ Gar	mes)
	2-1 at #3 Oregon State (4/1 - 4/3/22
Swept a Series (3+ Games)	3-0 at Rice (3/1 - 3/3/24
Swept Back-to-Back Series (3+ Games)	3-0 vs. Oregon State (3/17 - 3/19/23
	3-0 vs. Utah (3/25 - 3/27/23
	3-0 vs. California (4/6 - 4/8/23
Swept 3+ Consecutive Series (3+ Games)	3-0 vs. Oregon State (3/17 - 3/19/23
	3-0 vs. Utah (3/25 - 3/27/23
	3-0 vs. California (4/6 - 4/8/23
Output a Day 10 Opping (O. Compa)	0 0 at Machineton Otato (F/10 F/00/00
	3-0 at Washington State (5/18 - 5/20/23
Swept Backto-Back Pac-12 Series (3+ Games)	3-0 vs. Oregon State (3/17 - 3/19/23
	3-0 vs. uregun state (3/17 - 3/19/23 3-0 vs. Utah (3/25 - 3/27/23
	3-0 vs. California (4/6 - 4/8/23
Swept 3+ Consecutive Pac-12 Series (3+ Games)	3 0 V3. DUIIIDI IIIU (4/0 4/0/20
owopt or donocoutive rue is donoc (or dunies)	3-0 vs. Oregon State (3/17 - 3/19/23
	3-0 vs. Utah (3/25 - 3/27/23
	3-0 vs. California (4/6 - 4/8/23
Was Swept in a Series (3+ Games)	
	3-0 vs. Arizona State (5/10 - 5/12/24
Was Swept in Back-to-Back Series (3+ Games)	
	3-0 at #21 Arizona (5/3 - 5/5/24
	3-0 vs. Arizona State (5/10 - 5/12/24
Was Swept in 3+ Consecutive Series (3+ Games)	
	3-0 vs. Arizona (3/20 - 3/22/15
	3-0 at #6 Arizona State (3/27 - 3/29/15
	3-0 vs. Washington (4/2 - 4/4/15
Wes Ownship - Des 10 Owning (O. Ownship)	
Was Swept in a Pac-12 Series (3+ Games)	0.0 up Anizona Otata / F/10 F/10/10/
	3-0 vs. Arizona State (5/10 - 5/12/24
Was Swept in a Pac-12 Series (3+ Games)  Was Swept in Back-to-Back Pac-12 Series (3+ Games)	
	3-0 at #21 Arizona (5/3 - 5/5/24
Was Swept in Back-to-Back Pac-12 Series (3+ Games)	3-0 at #21 Arizona (5/3 - 5/5/24
	3-0 at #21 Arizona (5/3 - 5/5/24 3-0 vs. Arizona State (5/10 - 5/12/24
Was Swept in Back-to-Back Pac-12 Series (3+ Games)	3-0 at #21 Arizona (5/3 - 5/5/2/4 3-0 vs. Arizona State (5/10 - 5/12/24 3-0 vs. Arizona (3/20 - 3/22/15
Was Swept in Back-to-Back Pac-12 Series (3+ Games)	3-0 vs. Arizona State (5/10 - 5/12/24 3-0 at #21 Arizona (5/3 - 5/5/24 3-0 vs. Arizona State (5/10 - 5/12/24 3-0 vs. Arizona (3/20 - 3/22/15 3-0 at #6 Arizona State (3/27 - 3/29/15 3-0 vs. Washinoton (4/2 - 4/4/15

ALP	HABETICAL ROSTER						2024	STANFORD NUMERICAL RO	OSTER					
#	NAME	POSITION	HEIGHT	WEIGHT	B / T		#	NAME	POSITION	HEIGHT	WEIGHT	B/T	CLASS	HOMETOWN / HIGH SCHOOL / LAST SCHOOL
<u>CLA:</u> 2	<u>SS</u> Temo Becerra	INF	6-1	190	R/R	JR	1 2	Owen Cobb Temo Becerra	INF/OF INF	6-3 6-1	195 190	R/R R/R	GR JR	Seattle, Wash. / Seattle Academy Clovis. Calif. / Buchanan
44	Brett Blair	OF/C	6-1	225	R/R	JR	4	Saborn Campbell	OF	5-11	202	R/R	JR	Bloomfield Hills, Mich. / Detroit Country Day
23	Jaden Bruno	RHP	6-4	222	R/R	SR	5	Trevor Haskins	INF	6-0	183	R/R	JR	San Jose, Calif. / Valley Christian
4	Saborn Campbell	OF	5-11	202	R/R	JR	6	Jimmy Nati	INF	6-1	213	R/R	SO	Sydney, Australia / Oakhill College
1	Owen Cobb Sebastian David	INF/OF INF	6-3 6-1	195 193	R/R R/R	GR	10	Malcolm Moore	C C/1B	6-2 6-3	216 200	L/R L/R	SO FR	Sacramento, Calif. / C.K. McClatchy
14 25	Sebastian baviu Nick Dugan	RHP	6-2	202	R/R	FR SO	11 12	Luke Lavin Toran O'Harran	C/ IB RHP	0-3 6-1	200 198	R/R	SO	Laguna Beach, Calif. / Santa Margarita Catholic Rocklin. Calif. / Rocklin
20	Nathan Fleischli	RHP	6-4	205	R/R	GR	13	Ethan Hott	OF	5-10	185	R/R	SO	Paradise Valley, Ariz. / Chaparral
26	Sam Garewal	LHP	6-4	230	L/L	SO	14	Sebastian David	INF	6-1	193	R/R	FR	Medina, Wash. / Lakeside
15	Champ Hampton	OF	5-10	208	R/R	FR	15	Champ Hampton	OF AR	5-10	208	R/R	FR	Ooltewah, Tenn. / Baylor School
5 13	Trevor Haskins Ethan Hott	INF OF	6-0 5-10	183 185	R/R R/R	JR SO	16 18	Brandon Larson Kassius Thomas	1B RHP	6-6 6-2	235 190	L/R R/R	SO SO	Rocklin, Calif. / Rocklin / UC San Diego Los Angeles. Calif. / Sierra Canvon / Duke
13 24	Aidan Keenan	RHP	6-1	192	R/R	SU FR	19	Joey Volchko	RHP	6-4	205	R/R	SU FR	Los Angeles, Call. / Sierra Canyon / Duke Visalia. Calif. / Redwood
16	Brandon Larson	1B	6-6	235	L/R	SO	20	Nathan Fleischli	RHP	6-4	205	R/R	GR	Atherton, Calif. / Sacred Heart Prep
11	Luke Lavin	C/1B	6-3	200	L/R	FR	21	Charlie Saum	C	6-0	200	R/R	JR	Thousand Oaks, Calif. / Thousand Oaks
42	Christian Lim	LHP	5-10	193	L/L	FR	22	Cort MacDonald	OF	6-1	197	L/L	SO	Arlington, Texas / Pantego Christian Academy
22	Cort MacDonald	OF C	6-1 6-2	197 216	L/L L/R	SO co	23	Jaden Bruno	RHP RHP	6-4 6-1	222 192	R/R R/R	SR	Wellington, Fla. / American Heritage School
10 34	Malcolm Moore Trevor Moore	rhp	0-2 6-1	210 210	R/R	SO SO	24 25	Aidan Keenan Nick Dugan	RHP	6-2	202	R/R	FR SO	Morgan Hill, Calif. / Live Oak Eureka. Calif. / St. Bernard's Academy
50	Gavin Nalu	LHP	6-0	205	L/L	JR	26	Sam Garewal	LHP	6-4	230	L/L	SO	San Diego, Calif. / Canyon Crest Academy / Northwestern
6	Jimmy Nati	INF	6-1	213	R/R	SO	27	Brady Reynolds	C/OF	6-1	218	L/R	FR	Bakersfield, Calif. / Liberty
12	Toran O'Harran	RHP	6-1	198	R/R	SO	28	Matt Scott	RHP	6-7	247	R/R	SO	Redding, Conn. / Joel Barlow
37	Tommy O'Rourke	RHP	6-2	218	R/R	SR	30	Ryan Speshyock	RHP	6-1	199	R/R	FR	Goleta, Calif. / Dos Pueblos
40 27	Ben Reimers Brady Reynolds	RHP C/OF	6-3 6-1	193 218	R/R L/R	FR FR	33 34	Gabe Springer Trevor Moore	INF RHP	6-0 6-1	205 210	S/R R/R	SO SO	Boulder, Colo. / Fairview Golden. Colo. / Mullen
39	Jake Sapien	1B	6-2	220	R/R	JR	36	Ty Uber	RHP	6-4	240	R/R	JR	Cameron Park. Calif. / Ponderosa
21	Charlie Saum	C	6-0	200	R/R	JR	37	Tommy O'Rourke	RHP	6-2	218	R/R	SR	Morristown, N.J. / Seton Hall Prep
28	Matt Scott	RHP	6-7	247	R/R	SO	38	Jack Svinth	RHP	6-1	197	R/R	FR	Rancho Santa Margarita, Calif. / Santa Margarita Catholic
30	Ryan Speshyock	RHP	6-1	199	R/R	FR	39	Jake Sapien	1B	6-2	220	R/R	JR	Atwater, Calif. / Buhach Colony
33 38	Gabe Springer Jack Svinth	INF RHP	6-0 6-1	205 197	S/R R/R	SO FR	40 42	Ben Reimers Christian Lim	RHP LHP	6-3 5-10	193 193	R/R L/L	FR FR	Aliso Viejo, Calif. / JSerra Catholic Nashville, Tenn. / Montgomery Bell Academy
36 18	Kassius Thomas	RHP	6-2	190	R/R	SO	44	Brett Blair	OF/C	6-1	225	R/R	JR	Gainesville, Fla. / Buchholz
36	Ty Uber	RHP	6-4	240	R/R	JR	50	Gavin Nalu	LHP	6-0	205	L/L	JR	La Mesa, Calif. / Cathedral Catholic
19	Joey Volchko	RHP	6-4	205	R/R	FR								
00.0	OLUMO OTREE							IUNCIATIONS	-	FF 840/DUU 04DF		Ocuin	. Nal.	NAVIGO
B 8	CHING STAFF David Esquer	Clark & Flizahe	oth Nelson Dir	ector of Baseba	all	7th Year		o Becerra rn Campbell	ļ	EE-MO/BUH-SARE Say-Born	-UH		n Nalu n O'Harran	NAY-LOO Tore-Un/oh-Hair-Un
U	Duvia Loquoi	Stanford '87	ATT NOISON DIT	GOTOL OLDUSCHI	ıII	7tii ittii		Dugan		DOO-GUN			Reimers	RHYME-ERS
17	Thomas Eager	Kathy Wolff As	sistant Baseb	all Coach / Pitch	ning Coach	7th Year		Esquer		ESS-KERR		Jake	Sapien	SAPE-E-EN
3	Steve Rodriguez	Assistant Coad				5th Year		nn Fleischli		FLY-SHLEE			lie Saum	SOM
7	Andre Mercurio	Assistant Coad	ch / First Base	Coach		3rd Year		Garewal		GAR-WALL			Speshyock	SPESH-YOCK
GIID	PORT STAFF						Ethar Aidar	HOTT Keenan		HOT A-DEN/KEY-NEN	ı		Svinth ius Thomas	SWINTH Cash-ISS
	nette Morganti	Assistant Athl	etics Director	. Baseball Oper	ations			e Mercurio		MARE-KOO-RIO	! 	Ty Ut		YOU-BER
	ı Kirby	Director of Pla		,			Jimn	ny Nati		NAT-EYE			Volchko	VOLCH-CO
Gunr	nar Cederberg	Sports Perfor	mance											
	1 Ursone	Sports Medici					0.576	urno				FIDOT	DAGERAFII	
	Combo v Miraglia	Academic Ser Sports Equipn					10	HERS Malcolm Moore	L/R	SO		<u>FIRST</u> 11	BASEMEN Luke Lavin *	L/R FR
DIE	v iviii ayiia	opurto Equipii	IIGIIL				11	Luke Lavin *	L/R	FR		16	Brandon Larson	L/R SO
							21	Charlie Saum	R/R	JR		39	Jake Sapien	R/R JR
ROS	TER BY CLASS						27	Brady Reynolds *	L/R	FR				
	shmen	0.40	Junior				44	Brett Blair *	R/R	JR		INFIEL		
11 14	Luke Lavin Sebastian David	C/1B Inf		iemo Becerra Saborn Campbe		INF Of	ICTT	HANDED PITCHERS				1 2	Owen Cobb * Temo Becerra	R/R GR R/R JR
15	Champ Hampton	OF		รสมบาก Gampbe Trevor Haskins		ur INF	26	Sam Garewal	L/L	SO		5	Trevor Haskins	R/R JR R/R JR
19	Joey Volchko	RHP		Charlie Saum		C	42	Christian Lim	L/L	FR		6	Jimmy Nati	R/R SO
24	Aidan Keenan	RHP	36 T	Ty Uber		RHP	50	Gavin Nalu	L/L	JR		14	Sebastian David	R/R FR
27	Brady Reynolds	C/OF		Jake Sapien		1B						33	Gabe Springer	S/R SO
30	Ryan Speshyock	RHP		Brett Blair		)F/C		T-HANDED PITCHERS	D/D			OUTE	ri prpo	
38 40	Jack Svinth Ben Reimers	RHP RHP	50 G	Gavin Nalu		LHP	12 18	Toran O'Harran Kassius Thomas	R/R R/R	SO SO		<u>UUIFI</u>	ELDERS Owen Cobb *	R/R GR
40	Christian Lim	LHP	Senior	'S			19	Joey Volchko	R/R	FR		4	Saborn Campbell	R/R JR
	om loddin Eim			Jaden Bruno	ı	RHP	20	Nathan Fleischli	R/R	GR		13	Ethan Hott	R/R SO
_	homores		37 T	Tommy O'Rourk	e f	RHP	23	Jaden Bruno	R/R	SR		15	Champ Hampton	R/R FR
6	Jimmy Nati	INF					24	Aidan Keenan	R/R	FR		22	Cort MacDonald	L/L SO
10	Malcolm Moore	C		ate Students		IL/UL	25	Nick Dugan	R/R	SO		27	Brady Reynolds *	L/R FR
12 13	Toran O'Harran Ethan Hott	RHP OF		Owen Cobb Iathan Fleischli		IF/OF RHP	28 30	Matt Scott Ryan Speshyock	R/R R/R	SO FR		44	Brett Blair *	R/R JR
16	Brandon Larson	1B	בט וו	rualuli i 161861111	ı	uil	34	Trevor Moore	R/R	SO				
18	Kassius Thomas	RHP					36	Ty Uber	R/R	JR				
22	Cort MacDonald	OF					37	Tommy O'Rourke	R/R	SR				
25	Nick Dugan	RHP					38	Jack Svinth	R/R	FR				
26	Sam Garewal	LHP					40	Ben Reimers	R/R	FR				
28 33	Matt Scott Gabe Springer	RHP Inf					*. i	sted at Multiple Positions						
34	Trevor Moore	RH						scoa ac marapio i odiliono						



OWEN COBB GR | INF/OF | 6-3 | 195 | R/R SEATTLE, WASH.



2 TEMO BECERRA Jr | Inf | 61 | 190 | R/R Clovis, Calif.



4 SABORN CAMPBELL JR | OF | 5-11 | 202 | R/R BLOOMFIELD HILLS, MICH.



TREVOR HASKINS Jr | Inf | 6-0 | 183 | R/R San Jose, Calie



6 JIMMY NATI SO | INF | 6-1 | 213 | R/R Sydney, Australia



10 MALCOLM MOORE SO | C | 6-2 | 216 | L/R SACRAMENTO, CALIF.



11 LUKE LAVIN FR | C/16 | 6-3 | 200 | L/R Laguna Beach, Calie.



TORAN O'HARRAN SO | RHP | 6-1 | 198 | R/R ROCKLIN, CALIF.



13 ETHAN HOTT SO | OF | 5-10 | 185 | R/R



14 SEBASTIAN DAVID
FR | INF | 6-1 | 193 | R/R



15 CHAMP HAMPTON FR | OF | 5-10 | 208 | R/R



BRANDON LARSON
SO | 18 | 6-6 | 235 | L/R



KASSIUS THOMAS SO | RHP | 6-2 | 190 | R/R LOS ANGELES, CALIF.



JOEY VOLCHKO FR | RHP | 6-4 | 205 | R/R



20 NATHAN Fleischli Gr | RHP | 6-4 | 205 | R/R Atherton, Calif.



21 CHARLIE Saum Jr | c | 6-0 | 200 | r/r Thousand Oaks, calie



22 CORT Macdonald So | of | 6-1 | 197 | L/L Arlington, Texas



JADEN BRUNO SR | RHP | 6-4 | 222 | R/R



24 AIDAN KEENAN FR | RHP | 64 | 192 | R/R Morgan Hill, Calif.



NICK DUGAN SO | RHP | 6-2 | 202 | R/R



26 SAM GAREWAL SO | LHP | 6-4 | 230 | L/L



27 BRADY REYNOLDS FR | C/OF | 6-1 | 218 | L/R BAKERSFIELD, CALIF.



28 MATT SCOTT SO | RHP | 6-7 | 247 | R/R REDDING, CONN.



RYAN
SPESHYOCK
FR | RHP | 61 | 199 | R/R
GOLETA, CALIF.



33 GABE SPRINGER SO | INF | 6-0 | 205 | S/R BOULDER, COLO.



TREVOR MOORE
SO | RHP | 6-1 | 210 | R/R GOLDEN, COLO.



36 UBER
JR | RHP | 6-4 | 240 | R/R
CAMERON PARK, CALIF.



37 TOMMY O'ROURKE SR | RHP | 6-2 | 218 | R/R MORRISTOWN, N.J.



38 JAGK SVINTH FR | RHP | 6-1 | 197 | R/R RANCHO SANTA MARGARITA, CALIF.



39 JAKE Sapien Jr | 18 | 6-2 | 220 | R/R Atwater, Calif.



40 REIMERS
FR | RHP | 6-3 | 193 | R/R
ALISO VIEJO, CALIF.



42 CHRISTIAN LIM FR | LHP | 5-10 | 193 | L/L NASHVILLE, TENN.



BRETT
BLAIR

JR | OF/C | 6-1 | 225 | R/R
GAINESVILLE, FLA.



50 GAVIN NALU JR | LHP | 6-0 | 205 | L/L LA MESA. CALIF.



8 DAVID ESQUER

CLARKE & ELIZABETH NELSON DIRECTOR OF BASEBALL



THOMAS EAGER

KATHY WOLFF
ASSISTANT BASEBALL COACH



3 STEVE RODRIGUEZ
ASSISTANT COACH



7 ANDRE MERCURIO ASSISTANT COACH



JEANETTE MORGANTI ASSISTANT ATHLETICS DIRECTOR, BASEBALL OPERATIONS