

# STANFORD BASEBALL

# THREE CONSECUTIVE COLLEGE WORLD SERIES APPEARANCES

1987 & 1988 National Champions // 19 CWS Appearances // 21 Conference Championships // 58 All-Americans // 34 First-Round MLB Draft Picks
Baseball Contact: Tyler Geivett // Email: tgeivett@stanford.edu // Cell: 650.313.9338

# **2024 SCHEDULE**

OVERALL: 22-32 | PAC-12: 11-19 H: 13-16 | A: 7-16 | N: 2-0

| FEBRUARY (3-5) |                |                                       |  |                            |  |  |
|----------------|----------------|---------------------------------------|--|----------------------------|--|--|
| Fri.           | 16             | Cal State Fullerton (G1)              | Stanford Live Stream                         | L, 0-4                     |  |  |
| п.             | 16             | Cal State Fullerton (G2)              | Stanford Live Stream                         | L, 6-15                    |  |  |
| Sun.           | 18             | Cal State Fullerton                   | Stanford Live Stream                         | W, 4-1                     |  |  |
| Mon.           | 19             | UNLV                                  | Pac-12 Networks                              | L, 8-10                    |  |  |
| Fri.           | 23             | Penn State                            | Stanford Live Stream                         | L, 4-15                    |  |  |
| Sat.           | 24             | Penn State                            | Stanford Live Stream                         | L, 2-13 (7)                |  |  |
| Sun.           | 25             | Penn State                            | Stanford Live Stream                         | W, 9-5                     |  |  |
| Mon.           |                | San Jose State                        | Pac-12 Networks                              | W, 9-4                     |  |  |
|                |                | oun occo otato                        | T GO IL MOCIFOT NO                           | 11,01                      |  |  |
| MARC           | H (8-8)        |                                       |  |                            |  |  |
| Fri.           | 1              | at Rice                               | ESPN+  | W, 6-2                     |  |  |
| Sat.           | 2              | at Rice                               | ESPN+  | W, 8-2                     |  |  |
| Sun.           | 3              | at Rice                               | ESPN+  | W, 4-3                     |  |  |
| Tue.           | 5              | at California                         | Pac-12 Networks                              | L, 0-5                     |  |  |
| Fri.           | 8              | at Washington *                       | Washington Live Stream                       | W, 3-2                     |  |  |
| Sat.           | 9              | at Washington *                       | Washington Live Stream                       | W, 4-2                     |  |  |
| Sun.           | 10             | at Washington *                       | Washington Live Stream                       | L, 2-9                     |  |  |
| Fri.           | 15             | USC *                                 | Stanford Live Stream                         | L, 2-5                     |  |  |
| Sat.           | 16             | USC *                                 | Stanford Live Stream                         | W, 7-1                     |  |  |
| Sun.           | 17             | USC *                                 | Stanford Live Stream                         | L, 8-11                    |  |  |
| Sat.           | 23             | Creighton                             | Stanford Live Stream                         | L, 2-3                     |  |  |
| Sun.           | 24             | Creighton                             | Stanford Live Stream                         | L, 2-8                     |  |  |
| Mon.           | 25             | Creighton                             | Stanford Live Stream                         | W, 6-3                     |  |  |
| Thu.           | 28             | at Utah *                             | Utah Live Stream                             | L, 2-3                     |  |  |
| Fri.           | 29             | at Utah *                             | Utah Live Stream                             | L, 5-7                     |  |  |
| Sat.           | 30             | at Utah *                             | Utah Live Stream                             | W, 13-6 (11)               |  |  |
|                | (a a)          |                                       |  |                            |  |  |
| APRIL          |                | at Taura Taub                         | FORM   | 1 0 40 (44)                |  |  |
| Mon.           | 1              | at Texas Tech                         | ESPN+  | L, 9-10 (11)               |  |  |
| Tue.           | 2              | at Texas Tech                         | ESPN+  | L, 12-15                   |  |  |
| Fri.           | 5              | Washington State *                    | Stanford Live Stream                         | W, 5-3                     |  |  |
| Sat.<br>Sun.   | 6<br>7         | Washington State * Washington State * | Stanford Live Stream<br>Stanford Live Stream | W, 3-1                     |  |  |
| Mon.           | 8              | Arizona                               | Stanford Live Stream                         | L, 7-9 (11)<br>L, 1-12 (8) |  |  |
| Fri.           | <b>o</b><br>12 | at #5 Oregon State *                  | Pac-12 Oregon                                | L, 1-12 (6)<br>L, 0-6      |  |  |
| Sat.           | 13             | at #5 Oregon State *                  | Pac-12 Networks                              | L, 0-0<br>L, 1-3           |  |  |
| Sun.           | 14             | at #5 Oregon State *                  | Pac-12 Networks                              | W, 11-10                   |  |  |
| Tue.           | 16             | Sacramento State                      | Stanford Live Stream                         | W, 12-8                    |  |  |
| Fri.           | 19             | #16 Oregon *                          | Stanford Live Stream                         | W, 12-7                    |  |  |
| Sat.           | 20             | #16 Oregon *                          | Stanford Live Stream                         | L, 5-17                    |  |  |
| Sun.           | 21             | #16 Oregon *                          | Stanford Live Stream                         | W, 10-7                    |  |  |
| Tue.           | 23             | at Santa Clara                        | ESPN+  | L, 2-4                     |  |  |
| Fri.           | 26             | California *                          | Pac-12 Bay Area                              | W, 8-6                     |  |  |
| Sat.           | 27             | California *                          | Pac-12 Networks                              | W, 15-6                    |  |  |
| Sun.           | 28             | California *                          | Pac-12 Networks                              | L, 4-7                     |  |  |
| Tue.           | 30             | Santa Clara                           | Pac-12 Networks                              | W, 7-6                     |  |  |
|                |                |                                       |  |                            |  |  |
| MAY (          |                |                                       |  |                            |  |  |
| Fri.           | 3              | at #21 Arizona *                      | Arizona Live Stream                          | L, 8-12                    |  |  |
| Sat.           | 4              | at #21 Arizona *                      | Arizona Live Stream                          | L, 0-5                     |  |  |
| Sun.           | 5              | at #21 Arizona *                      | Arizona Live Stream                          | L, 2-7                     |  |  |
| Fri.           | 10             | Arizona State *                       | Stanford Live Stream                         | L, 1-13                    |  |  |
| Sat.           | 11             | Arizona State *                       | Stanford Live Stream                         | L, 1-10                    |  |  |
| Sun.           | 12             | Arizona State *                       | Stanford Live Stream                         | L, 7-16                    |  |  |
| Mon.           | 13             | at California                         | Pac-12 Networks                              | L, 3-5                     |  |  |
| Thu.           | 16             | at UCLA *                             | Pac-12 Los Angeles                           | L, 3-8                     |  |  |
| Fri.           | 17             | at UCLA *                             | Pac-12 Los Angeles                           | L, 3-8                     |  |  |
| Sat.           | 18             | at UCLA *                             | Pac-12 Los Angeles                           | L, 8-10                    |  |  |
| Tue.           | 21             | vs. Arizona State!                    | Pac-12 Networks                              | W, 8-7                     |  |  |
| Wed.           | 22             | vs. #6 Oregon State !                 | Pac-12 Networks                              | W, 2-1                     |  |  |
| Fri.           | 24             | vs. #18 Arizona !                     | Pac-12 Networks                              | 7 p.m.                     |  |  |
| Sat.           | 25             | TBD                                   | ESPNU<br>FCDN Notwoodko                      | 7 p.m.                     |  |  |
| Fri.           | 31             | NCAA Regionals                        | ESPN Networks                                | TBD                        |  |  |
| JUNE           | (n-n)          |                                       |  |                            |  |  |
| Sat-Mon.       | 1-3            | NCAA Regionals                        | ESPN Networks                                | TBD                        |  |  |
| Fri-Mon.       | 7-10           | NCAA Super Regionals                  | ESPN Networks                                | TBD                        |  |  |
| Ini Mon        | 10.00          | NCAA Collogo Monld Conico             | FCDN Notwonko                                | TDD                        |  |  |



# **MAY 24. 2024**

# STANFORD CARDINAL (22-32) at 2024 PAC-12 BASEBALL TOURNAMENT

Scottsdale Stadium | Scottsdale, Ariz.

| DATE              | TIME (PT) | TV              | LIVE STREAM     | RADIO        | LIVE STATS        |
|-------------------|-----------|-----------------|-----------------|--------------|-------------------|
| Fri., 5/24 - ARIZ |           | Pac-12 Networks | Pac-12 Networks | KZSU 90.1 FM | StanfordStats.com |
| Sat., 5/25 - TBD  | 7 p.m.    | ESPNU           | WatchESPN       | KZSU 90.1 FM | StanfordStats.com |

| PROBABLE PITCHING MATCHUP |                      |                        |                     |  |  |
|---------------------------|----------------------|------------------------|---------------------|--|--|
| STANFORD                  | STATS                | #18 ARIZONA            | STATS               |  |  |
| SO RHP Matt Scott         | 4-9. 5.92 ERA. 101 K | SR RHP Clark Candiotti | 6-3. 3.27 ERA. 87 K |  |  |

### LEADING OFF

- STANFORD has won back-to-back games after dropping the previous 10 straight ... has lost 10 of the last 12, 11 of its last 14, and 26 of the last 40 overall ... 10-game losing streak was the longest for the Cardinal since at least 1959 ... was swept in the final three series, marking the first time the Cardinal has been swept in three straight sets snce dropping three straight series vs. Arizona (3/20-3/22/15), at then-No. 6 Arizona State (3/27-3/29/15) and vs. Washington (4/2-4/4/15) ... is 21-16 when scoring at least three runs in a game, but 1-16 when falling short of three runs the only victory being Stanford's 2-1 win over No. 6 Oregon State on Wednesday ... averaging 9.76 strikeouts per nine innings to rank second in the Pac-12 and 34th nationally ... allowed the first unin seven of its first eight games of the season, but has scored first in 28 of the last 46 including five of the 10 over the 10-game losing streak ... is 15-14 when scoring first and 7-18 when the opponent scores first ... is 19-9 when posting more hits than its opponent, 2-22 when the opponent manages more hits, and 1-1 when hits are even ... dropped consecutive weekend series to start the year for the first time since losing two-of-three to Rice and Texas over the first two weekends of the 2014 campaign ... finished the 2023 season ranked No. 4 in the nation according to D1Baseball ... made its 19th College World Series appearance (38th postseason appearance overall) last year, including its third consecutive trip to Omaha the only team in the nation to make the College World Series in each of the last three seasons ... clinched a second consecutive Pac-12 conference title in 2023 and won the Pac-12 by five games ... is the only D1 program to host a regional in each of the last six tournaments, and the only program to have made the super regional round in each of the last four.
- >> TEMO BECERRA has hit safely in nine straight, 25 of his last 33 games and 31 of his last 39 overall ... has amassed 14 multi-hit games this season ... batted .313 (31-for-99) with 12 runs scored, seven doubles, a triple and eight RBIs in Pac-12 play ... hit. 455 (5-for-11) with three RBIs in the series vs. Creighton (March 23-25).
- OWEN COBB Pac-12 All-Conference and All-Defensive team ... has hit safely in five straight, 19 of his last 21 games and 26 of his last 32 overall, managing multiple hits in 18 of those 32 contests including three of the last five, four of his last seven, and nine of his last 15 games ... has compiled a team-best 22 multi-hit games ... had a 13-game hitting streak snapped on May 11 vs. Arizona State, but batted .431 (25-for-59) with 14 runs scored, five doubles, a homer and 10 RBIs over the streak ... has raised his average 115 points (203 to 318) over the last 31 games and is hitting .381 (53-for-139) with 26 runs scored, 12 doubles, four homers and 20 RBIs over the span ... batted .378 (48-for-127) with 20 runs scored, 3 doubles, three homers and 18 RBIs in Pac-12 play ... has managed four hits in a game four times this year ... batted .500 (7-for-14) with four runs scored, three doubles, a homer and eight RBIs in the series against Oregon ... launched a grand slam to help Stanford to a 9-5 victory over Penn State on February 25 before connecting for a pair of solo homers in a 9-4 victory over San Jose State on February 26 ... contributed a double and two triples in Stanford's 4-1 victory over Cal State Fullerton on February 18.
- DAVID ESQUER was named Pac-12 Coach of the Year last season for the third time while at Stanford (2018, 2022) and fourth overall (2001, California) ... earned a second consecutive ABCA West Region Coach of the Year last year... has amassed a 248-124 overall record at Stanford and owns a 773-591-2 record as a Division I head coach (18 seasons at California) ... 667 win percentage at Stanford is the second-best in program history ... won his 100th game at the helm of the program on March 4, 2021 as Stanford walked off with a 7-6 victory over San Francisco in 10 innings ... 700th career win came in a 5-4 triumph vs. Arizon of May 28, 2022 at Pac-12 Tournament ... collected win No. 200 at Stanford with a 16-5 win at Oklahoma on April 2, 2023 ... 300th career Pac-12 win came against USC on May 21, 2022 to claim sole possession of 2022 Pac-12 title, while his 100th Pac-12 win at Stanford came in a 9-4 win at No. 20 Arizona State to sweep a three-game series on May 7, 2023 ... made his 10th postseason appearance as a head coach (fifth with Stanford) last year and fourth trip to Omaha after previously guiding California to Omaha in 2011 while saming National Coach of the Year honors.
- > TREVOR HASKINS has hit safely in 16 of his last 23, 25 of 33, and 29 of 40 overall ... had a nine-game hitting streak snapped on April 28 vs. California, but batted .417 (15-for-36) with 13 runs scored, four doubles, four homers and nine RBIs over the streak ... batting .328 (38-for-116) with 23 runs scored, nine doubles, a triple, six homers and 20 RBIs over the last 31 games ... had a nine-game hit streak snapped at No. 5 Oregon State on April 12 ... batted .457 (16-for-35) with eight runs scored, four doubles, a triple, two homers and 11 RBIs over the span ... has improved his average 110 points (170 to .280) over his last 38 games played ... totaled 15 runs scored, seven doubles, five homers and 17 RBIs in Poa-12 play ... hit for the cycle at Texas Tech on April 2 ... went 4-for-5 with four runs scored and three RBIs, managed a two-RBI triple in the fifth, singled in the seventh, led off the eighth with a double, and hit a towering homer run for his second round-tripper of the year in the ninth to complete the cycle ... the cycle was the first for Stanford since Brian Ragina vs. Santa Clara on March 22, 2011 and the first in the Pac-12 this season ... connected for a pair of homers and drove in five vs. California on April 27. .. went 4-for-5 with two runs scored, a double, a homer and five RBIs at Utah on March 30 ... five RBIs were the most for a Cardinal player since Carter Graham had five against No. 25 Texas ABM on June 4, 2023.
- » ETHAN HOTT has hit safely in 11 of his last 14 and 16 of his last 20 overall ... hit .340 (32-for-94) with 14 runs scored, six doubles and seven RBIs in Pac-12 play.
- BRANDON LARSON batted. 417 (5-for-12) with three runs scored, two homers and five RBIs in the series against Cal from April 26-28 ... went 6-for-12 (.500) with a run scored and three RBIs in a three-game series at No. 21 Arizona (May 3-5), including a four-hit game to open that series ... compiled three doubles, three homers and drove in 15 runs in Pac-12 play.
- CHRISTIAN LIM Pac-12 All-Conference ... has been named Pac-12 Pitcher of the Week twice this season (March 2 & March 25) ... is the first Stanford pitcher to earn the honor multiple times in a season since Quinn Mathews won it three times and Alex Williams twice in 2022.
- CORT MACDONALD has hit safely in 18 of his last 22, 26 of his last 31 and 32 of his last 38, and has reached in all but six of his games played ... has hit safely in all but eight contests he's played on the season and has not been held hitless in back-to-back games ... has amassed 21 multi-hit games, including multiple hits in 10 of his last 20 ... compiled 20 runs scored, four doubles, a triple, two homers and 17 RBIs while batting .301 (37-for-123) in Pac-12 play ... strung together a seven-game hit streak from April 13-26, batting .407 (11-for-27) with seven runs scored, a double, a triple and seven RBIs over the span ... had an eight-game hit streak snapped on April 12 at No. 5 Oregon State after batting .351 (13-for-37) with five runs scored, four doubles, a home run and five RBIs over the span ilt safely in his first 10 games played this season, but had the No. 5 Oregon State after batting .351 (13-for-37) with five runs scored, a homer and seven RBIs over the 10-game hitting streak ... hit safely in six straight games from March 15-25, batting .474 (9-for-19) with four runs scored and three RBIs in the series vs. Oregon ... hit .545 (6-for-11) with two runs scored and two RBIs in the three-game series against Creighton (March 23-25) ... batted .385 (5-for-13) with four runs scored, four RBIs and two multi-hit games in the three-game series at Rice.

# BY THE NUMBERS

488

Stanford is the winningest Division I program in California since the 2011 season, compiling 488 victories. 99

Stanford is +99 in strikeouts this year, punching out 513 batters while striking out 414 times offensively. 19

Stanford made its 19th appearance in the College World Series last year advancing for the third straight year. Including a 2-0 record so far this season, Stanford is 7-2 (778) all-time at the Pac-12

**Rasehall Tournament** 

All times Pacific | Home Games in Bold | \* Pac-12 Conference game | ! Pac-12 Tournament

NCAA College World Series ESPN Networks

# 2 | 5 | MAY 24 AT 2024 PAC-12 BASEBALL TOURNAMENT

- MALCOLM MOORE Pac-12 All-Conference honorable mention ... has homered in back-to-games for the third time this season and sixth time in his career ... has connected for 16 round-trippers this year and 31 in two seasons on The Farm ... launched a pair of homers in the top of the fourth inning against Arizona State (May 21) at the Pac-12 Tournament ... had a seven-game hit streak snapped May 13 at Cal, but batted .333 (9-for-27) with six runs scored, two doubles and two RBIs over the string ... connected for three home runs vs. #16 Oregon on April 19 and finished the series with a grand slam on April 21 ... batted .500 (4-for-8) with six runs scored, four homers and eight RBIs to total a 2.000 SLOD (4-for-8) with six runs scored four homers and eight RBIs to total a 2.000 SLOD (3-for-8) with six runs scored four homers and eight RBIs to total a 2.000 SLOD (3-for-8) with six runs scored four homers and eight RBIs to total a 2.000 SLOD (3-for-8) with six runs scored four homers and eight RBIs to total a 2.000 SLOD (3-for-8) with six runs scored four homers and eight RBIs to total a 2.000 SLOD (3-for-8) with six runs scored four homers and eight RBIs to total a 2.000 SLOD (3-for-8) with six runs scored four homers and eight RBIs to total a 2.000 SLOD (3-for-8) with six runs scored four homers and eight RBIs to total a 2.000 SLOD (3-for-8) with six runs scored four homers and eight RBIs to total a 2.000 SLOD (3-for-8) with six runs scored four homers and eight RBIs to total a 2.000 SLOD (3-for-8) with six runs scored four homers and eight RBIs to total a 2.000 SLOD (3-for-8) with six runs scored four homers and eight RBIs to total a 2.000 SLOD (3-for-8) with six runs scored four homers and eight RBIs to total a 2.000 SLOD (3-for-8) with six runs scored four homers and eight RBIs to total a 2.000 SLOD (3-for-8) with six runs scored four homers and eight RBIs to total a 2.000 SLOD (3-for-8) with six runs scored four homers and eight RBIs to total a 2.000 SLOD (3-for-8) with six runs scored four homers and eight RBIs
- » JIMMY NATI Pac-12 All-Conference honorable mention ... has hit safely in all but 15 games this season, including three straight, 13 of his last 18, and 19 of his last 26 overall, and has reached in all but 13 ... hit safely in the first 10 contests of the season, batting .474 (18-for-38) with five runs scored, eight doubles, a triple and eight RBIs ... 22 doubles rank second in the Pac-12 and 13th nationally ... has managed 19 multi-hit games this season ... scored 20 runs with 10 doubles, eight homers and 25 RBIs while batting .299 (35-for-117) in Pac-12 play ... finished 4-for-5 with two runs scored, a pair of homers and five RBIs vs. Arizona State on May 12 ... batted .615 (8-for-13) with five runs scored, two doubles, two homers and nine RBIs in the series against Cal to register a 1.231 slugging percentage ... homered twice in a nine-run fifth inning on April 27 vs. Cal to become the first Cardinal to homer twice in an inning since Michael Taylor hit a pair in the top of the fourth at USC on May 26, 2007 ... batted .464 (13-for-28) with seven runs scored, four doubles, three homers and 14 RBIs over a seven-agame hit streak from April 21 to May 3.
- » TORAN O'HARRAN ranks fifth in the Pac-12 in saves (7) ... has inherited 34 runners this year, allowing 11 to score (32%)
- » BRADY REYNOLDS strung together a seven-game hit streak from March 3-16, batting .333 (8-for-24) with two runs scored and a double.
- CHARLIE SAUM has hit safely in five of his last six and 13 of his last 16 games overall ... connected for a double, four home runs and 10 RBIs in Pac-12 play ... hit safely in six straight games from April 14-23 and batted .385 (10-for-26) with seven runs scored, two doubles, three homers and seven RBIs over the span ... batted .462 (6-for-13) with five runs scored, a double, two homers and four RBIs against Oregon.
- » MATT SCOTT was named Pac-12 Pitcher of the Week after tossing seven innings, allowing one run on three hits and two walks while striking out nine at Washington to open Pac-12 play on March 8 ... has struck out a Pac-12-best 101 batters over 15 appearances (14 starts) and 76 innings on the season to rank 29th in the nation ... averaging 11.96 strikeouts per nine innings to rank second in the conference ... Preseason All-America third team according to Baseball America ... Preseason All-Pac-12.

### PAC-12 BASEBALL TOURNAMENT

- Stanford entered the 2024 Pac-12 Baseball Tournament as the No. 8 seed and won Pool B consisting of No. 2 seed Oregon State and No. 5 seed Arizona State.
- » The Cardinal defeated Arizona State 8-7 on Tuesday before topping No. 6 Oregon State 2-1 on Wednesday.
- » Stanford now advances to play top-seed No. 18 Arizona on Thursday night at 7 p.m. in the semifinal round.
- » Roxy Bernstein and Wes Clements will have the broadcast call for the game against Arizona.
- » The Cardinal has now advanced to the semifinal round in each of the three Pac-12 Baseball Tournaments (won the Pac-12 Tournament in the inaugural season of 2022) ... is 7-2 all-time in games played at the Pac-12 Tournament.
- » The 2024 Pac-12 Baseball Tournament returns to Scottsdale Stadium from May 21-25 ... coverage of the event will take place across Pac-12 Networks ... nine teams will again compete, beginning with a round-robin pool play across Tuesday, Wednesday and Thursday of the tournament, each day featuring three games ... the three pool winners will advance to the Friday single-elimination semifinals along with one Wild Card team ... the Wild Card will be determined by the best record of the non-advancing teams ... any tiebreaker will be awarded to the highest seeded team ... semifinal matchups will pit the highest-seeded team against the lowest-seeded team on one side with the second-highest seed and second-lowest seed on the other ... teams from the same pool however will not play each other in the semifinals.
- » Pool A will include seeds #1, #6 and #9 with Pool B made up of seeds #2, #5, and #8 ... seeds #3, #4 and #7 will compete in Pool C.
- » Each team in the tournament is guaranteed two games, while the two teams that advance to Saturday's championship will play four games ... all teams will have at least one day off.

### **ALL-CONFERENCE CARDINAL**

- » Owen Cobb and Christian Lim were named Pac-12 All-Conference, and Cobb was named to the All-Defensive Team, prior to the start of the 2024 Pac-12 Baseball Tournament.
- » In addition to the two on the All-Conference squad, sophomores Malcolm Moore and Jimmy Nati were named honorable mention.
- » Cobb and Moore were each named All-Conference honorable mention a year ago, with Moore also being named 2023 Pac-12 Freshman of the Year.

# A LOOK BACK

- » Malcolm Moore homered twice in an eight-run fourth inning as Stanford held on for an 8-7 victory over Arizona State on Tuesday morning to open the 2024 Pac-12 Baseball Tournament
  ... Moore broke a scoreless game with a solo home run leading off the fourth before launching a two-run shot to cap the eight-run frame ... sophomore Jimmy Nati also delivered a big hit in the inning, clearing the bases with a three-RBI double into left-center field to stretch Stanford's lead to 6-0.
- » Christian Lim struggled a bit with command, walking six batters, but he limited ASU's high-powered offense to just two runs on two hits while striking out six over 4 2/3 innings.
- » Pitching in a must-win game for Stanford against No. 6 Oregon State at the 2024 Pac-12 Baseball Tournament on Wednesday morning, freshman Joey Volchko twirled six shutout innings and struck out nine while allowing just two hits to lead Stanford to a 2-1 victory over the Beavers ... Volchko, who improved to 2-1 on the year, allowed a two-out triple to Gavin Turley in the first inning, but did not allow another hit until a chopper over the mound for an infield single with two outs in the sixth ... the right-hander worked through some command issues, as he walked four and threw just 55 of his 107 pitches for strikes, but the strikeout proved to be an effective weapon ... the native of Visalia, Calif. finished three of his six frames via the strikeout, including striking out Brady Kasper to punch out the side with the bases loaded and keep the game scoreless in the third.
- » Malcolm Moore again came up with the big hit on Wednesday launching a solo homer leading off the fourth ... Moore came to the plate once again with a runner at second and two outs in the fifth, but Oregon State elected to walk him ... that move backfired when Ethan Hott shot an RBI-double inside the bad at third to run Stanford's advantage to 2-0.

### BATS COMING ALIVE AFTER SLOW START

Stanford was hitting .259 through the first 23 games of the season, but has batted .301 over the last 31 games to raise its average to .284.

OOO/I DAG 10 CTANDINGS

- » Stanford's high-water mark in terms of average came on May 3 as Stanford was hitting .293 through that game at Arizona the first loss of what proved to be a 10-game skid.
- » The Cardinal has scored 190 runs on 335 hits over those 31 games, compiling 75 doubles, three triples and 38 home runs.
- » Stanford had amassed 34 doubles, four triples and 17 home runs over the first 23 games of the season.
- » Graduate student Owen Cobb and junior Trevor Haskins have been key cogs in the offensive shift, with Cobb batting .381 (53-for-139) with 26 runs scored, 12 doubles, four homers and 20 RBIs and Haskins hitting .328 (38-for-116) with 23 runs scored, nine doubles, a triple, six homers and 20 RBIs.
- » Charlie Saum has launched six home runs and driven in 18 while batting .311 (23-for-74) and playing in 21 of the 31 games, while Cort MacDonald is hitting .323 (40-for-124) with 24 runs scored, six doubles, a triple, a homer and 15 RBIs.
- » Ethan Hott has amassed a 316 average (31-for-98) with 15 runs scored, five doubles and nine RBIs over the 31 games, while Malcolm Moore has connected for 10 homers while scoring 28 runs and driving in 21 over the string
- » Jimmy Nati is batting .309 (38-for-123) with 18 runs scored, 13 doubles, seven homers and 33 RBIs over the 31 games.

| 2024 PAG-12 STANDINGS |        |      |     |         |      | PAU  | :-12 PKESEASUN      | I PULL |                  |     |
|-----------------------|--------|------|-----|---------|------|------|---------------------|--------|------------------|-----|
| SCHOOL .              | PAC-12 | %    | GB  | OVERALL | %    | STRK | NEXT                | NO     | SCHOOL (1ST)     | PTS |
| Arizona               | 20-10  | .667 | -   | 34-21   | .618 | L1   | 5/24 vs. Stanford   | 1.     | Oregon State (8) | 95  |
| Oregon State          | 19-10  | .655 | 0.5 | 42-14   | .750 | W1   |                     | 2.     | Stanford (2)     | 85  |
| Oregon                | 19-11  | .633 | 1   | 37-18   | .673 | L2   |                     | 3.     | UCLA (1)         | 82  |
| USC                   | 17-12  | .586 | 2.5 | 30-27   | .526 | W8   | 5/24 vs. California | 4.     | Oregon           | 74  |
| California            | 17-13  | .567 | 3   | 36-18   | .667 | W6   | 5/24 vs. USC        | 5.     | USC              | 64  |
| Arizona State         | 17-13  | .567 | 3   | 32-26   | .552 | L2   |                     | 6.     | Arizona State    | 50  |
| Utah                  | 16-14  | .533 | 4   | 33-22   | .600 | W1   |                     | 7.     | Washington       | 49  |
| Stanford              | 11-19  | .367 | 9   | 22-32   | .407 | W2   | 5/24 vs. Arizona    | 8.     | California       | 40  |
| Washington            | 10-20  | .333 | 10  | 19-31-1 | .373 | L8   |                     | 9.     | Arizona          | 31  |
| Washington State      | 9-21   | .300 | 11  | 21-32   | .396 | L5   |                     | 10.    | Utah             | 20  |
| UCLA                  | 9-21   | .300 | 11  | 19-33   | .365 | W3   | -                   | 11.    | Washington State | 15  |

# STANFORD QUICK FACTS

| UNIVERSITY INFORMATION |                               |
|------------------------|-------------------------------|
| Location               | Stanford, Calif.              |
| Founded                | 1891                          |
| Enrollment             | 16,937 (7,645 undergraduate)  |
| Nickname               | Cardina                       |
| Colors                 | Cardinal and White            |
| Conference             | Pac-12                        |
| President              | Richard Saller                |
| Provost                | Jenny Martinez                |
| Director of Athletics  | Bernard Muir                  |
| Faculty Representative | Jeff Kosefi                   |
| Ticket Office Phone    | 1-800-STANFORD                |
| Home Field             | Klein Field at Sunken Diamond |
|                        | 2,113 Seats   4,000 Tota      |
|                        | 335-400-335                   |
| Web Site               | www.gostanford.com            |
|                        |                               |

| BASEBALL STAFF          |
|-------------------------|
| Clarke & Elizabeth Nels |

| Clarke & Elizabeth Nelson Director of Baseball    |                                |
|---|--------------------------------|
| Seasons   |                                |
| Alma Mater  | Stanford '87                   |
| Stanford Overall Record                           | 248-124                        |
| Stanford Pac-12 Record                            | 116-60                         |
| Career Record                                     | 773-591-2                      |
| Career Pac-12 Record                              | 334-318                        |
| Kathy Wolff Assistant Baseball Coach              | Thomas Eager (seventh season)  |
| Assistant Coach                                   | Steve Rodriguez (fifth season) |
| Assistant Coach                                   | Andre Mercurio (third season)  |
| Assistant Athletics Director, Baseball Operations | Jeanette Morganti              |
| Director of Player Development                    | Ryan Kirby                     |
|   |                                |

### TEAM FACTS

| 2023 Record                        | 44-20                |
|------------------------------------|----------------------|
| 2023 Pac-12 Record   Finish        | 23-7   1st           |
| Postseason Finish                  | College World Series |
| Position Starters Returning   Lost | 3 6                  |
| Starting Pitchers Returning   Lost | 2 2                  |
| Letterwinners Returning   Lost     | 20   16              |
| Newcomers                          | 13                   |

...1987 | 1988

....1931 (CIBA) | 1950 (CIBA) | 1953 (CIBA)

..1965 (CIBA) | 1967 | 1983 (Southern Division)

.1999 | 2000 | 2003 | 2004 | 2018 | 2022 | 2023

. 1985 (Southern Division) | 1987 (Southern Division)

.1990 (Southern Division) | 1994 (Southern Division)

.1997 (Southern Division) | 1998 (Southern Division)

# BASEBALL HISTORY NCAA Championships (2)

| CWS Appearances (19)   41-35 Record                 |
|---|
| 1953   1967   1982   1983   1985   1987   1988      |
| 1990   1995   1997   1999   2000   2001   2002      |
| 2003   2008   2021   2022   2023                    |
| NCAA Super Regional Appearances (14)   19-14 Record |
| 1999   2000   2001   2002   2003   2006   2008      |
| 2011   2012   2014   2019   2021   2022   2023      |
| NCAA Regional Appearances (35)   101-37 Record      |
| 1981   1982   1983   1984   1985   1986   1987      |
| 1988   1990   1991   1992   1994   1995   1996      |
| 1997   1998   1999   2000   2001   2002   2003      |
| 2004   2005   2006   2008   2010   2011   2012      |
| 2014   2017   2018   2019   2021   2022   2023      |
| NCAA District-8 Appearances (3)   4-4 Record        |
| 1953   1965   1967                                  |
| Pac-12 Conference Championships (21)                |
| 1924   1925 (Southern Division)                     |

# ATHLETIC COMMUNICATIONS

DAC 10 DECEMBON DOLL

Pac-12 Conference Tournament Championships (1)

| Baseball Contact | Tyler Geivett                    |
|------------------|----------------------------------|
| Cell Phone       | 650-313-9338                     |
| Email            | tgeivett@stanford.edu            |
| Mailing Address  | Stanford Athletic Communications |
|                  | 641 East Campus Drive            |
|                  | Arrillaga Family Sports Center   |
|                  | Stanford, CA, 94305              |

# FORMER CARDINAL IN THE PROS

| PLAYER (MLB)  | ORGANIZATION         |
|---------------|----------------------|
| Tristan Beck  | San Francisco Giants |
| Kris Bubic    | Kansas City Royals   |
| Tommy Edman   | St. Louis Cardinals  |
| Nico Hoerner  | Chicago Cubs         |
| Erik Miller   | San Francisco Giants |
| Cal Quantrill | Colorado Rockies     |
| Austin Slater | San Francisco Giants |
| Kyle Stowers  | Baltimore Orioles    |
|               |                      |

#### PLAYER (TRIPLE-A) ORGANIZATION Mayerick Handley Raltimore Orioles Stephen Piscotty **Oakland Athletics**

| PLAYER (DOUBLE-A)  | ORGANIZATION         |
|--------------------|----------------------|
| Kody Huff          | Cleveland Guardians  |
| Jack Little        | Los Angeles Dodgers  |
| Christian Molfetta | Detroit Tigers       |
| Jake Palisch       | Chicago White Sox    |
| Carson Rudd        | Cincinnati Reds      |
| Tim Tawa           | Arizona Diamondbacks |
|                    |                      |

| PLAYER (A)    | ORGANIZATION         |
|---------------|----------------------|
| Brendan Beck  | New York Yankees     |
| Adam Crampton | Baltimore Orioles    |
| Drew Dowd     | Tampa Bay Rays       |
| Carter Graham | Cincinnati Reds      |
| Brock Jones   | Tampa Bay Rays       |
| Quinn Mathews | St. Louis Cardinals  |
| Eddie Park    | Chicago White Sox    |
| Alberto Rios  | Los Angeles Angels   |
| Tommy Troy    | Arizona Diamondbacks |
| Alex Williams | Miami Marlins        |
|               |                      |

| ROOKIE        | ORGANIZATION         |
|---------------|----------------------|
| Alex Blandino | Cincinnati Reds      |
| Drew Bowser   | Chicago Cubs         |
| Ryan Bruno    | Arizona Diamondbacks |
| Joey Dixon    | Houston Astros       |
|               |                      |

List current as of May 2, 2024

# FORMER CARDINAL IN THE **2023 WORLD BASEBALL CLASSIC**

| PLAYER        | COUNTRY       |
|---------------|---------------|
| Alex Blandino | Nicaragua     |
| Tommy Edman   | Korea         |
| Cal Quantrill | Canada        |
| Chris Reed    | Great Britain |

# **CARDINAL RANKINGS**

|         | BA | CBF | D1 | NCBWA | PG | USA |
|---------|----|-----|----|-------|----|-----|
| Pre.    | 15 | 20  |    | 17    | 12 | 23  |
| Feb. 19 |    | 23  |    | 23    | 23 | *   |
| Feb. 26 |    | RV  |    |       |    | RV  |
| Mar. 4  |    |     |    |       |    | RV  |
| Mar. 11 |    |     |    |       |    |     |
| Mar. 18 |    |     |    |       |    |     |
| Mar. 25 |    |     |    |       |    |     |
| Apr. 1  |    |     |    |       |    |     |
| Apr. 8  |    |     |    |       |    |     |
| Apr. 15 |    |     |    |       |    |     |
| Apr. 22 |    |     |    |       |    |     |
| Apr. 29 |    |     |    |       |    |     |
| May 6   |    |     |    |       |    |     |
| May 13  |    |     |    |       |    |     |
| May 20  |    |     |    |       |    |     |
| May 27  |    |     |    |       |    |     |

- \* No Poll / Not Yet Released
- BA Baseball America
- CRF College Baseball Foundation
- D1 D1Baseball.com
- NCBWA National Collegiate Baseball Writers Association
- PG Perfect Game
- USA USA Today Coaches Poll

### HASKINS HITS FOR THE CYCLE

- » Junior Trevor Haskins hit for the cycle in a 15-12 loss at Texas Tech on April 2, nearly sparking a comeback that originally saw Stanford trailing 12-0 after four innings.
- » Haskins, who finished 4-for-5 with four runs scored and three RBIs, managed a two-RBI triple in the fifth, singled in the seventh, led off the eighth with a double, and hit a towering home run for his second roundtripper of the year in the ninth to complete the cycle
- » The cycle was the first for Stanford since Brian Ragira vs. Santa Clara on March 22, 2011 and the first in the Pac-12 this season.

### CALIFORNIA KINGS

- » Stanford is the winningest Division I program in California since the 2011 season, compiling 488 victories.
- » UCLA has won 484 games since 2011, followed by UC Santa Barbara (474), UC Irvine (466) and Cal State Fullerton (433).

### HITS COMING IN BUNCHES FOR COBB

- » Owen Cobb has compiled a team-high 22 multi-hit games this season, including recording four games with four hits.
- The native of Seattle, Wash. has posted multiple hits in three of his last five games, and four of his last seven overall.
- » He batted 4-for-7 with a run scored and a double at Utah on March 30, including a pair of hits in a seven-run 11th inning.
- The native of Seattle finished 4-for-5 with a pair of runs scored, a double, a homer and four RBIs at Texas Tech on April 2
- Cobb went 4-for-6 with two doubles, a homer and three RBIs vs. Washington State on April 7.
- » Most recently, he managed a pair of doubles, scored twice and drove in three as part of a 4-for-5 day to conclude a series win over No. 16 Oregon on April 21.
- » In addition to the quartet of four-hit days. Cobb has posted two-hit games 13 times and has finished with three hits five times.
- » Though Cobb has reached four hits four times, Jimmy Nati holds the single-season Stanford high with five hits against Cal on April 27.
- » Trevor Haskins has posted a pair of four-hit game this season, doing so in games in which Cobb also reached four at Utah (March 30) and Texas Tech (April 2), while Brandon Larson posted four at No. 21 Arizona on May 3 and Nati finished with four vs. Arizona State on May 12.

# PRETTY GOOD IN A PINCH

- » The Cardinal is hitting .315 in pinch-hit opportunities this year, batting 17-for-54 with five doubles, two homers, nine walks and six RBIs.
- » Pinch-hit home runs from Charlie Saum and Gabe Springer on March 17 vs. USC highlight the opportunities.
- » Brett Blair is 4-for-8 in the pinch, collecting a double, while Springer has gone 3-for-11 with two RBIs and two walks.
- » Saborn Campbell is 2-for-5 with a pair of doubles, while Jake Sapien is also 2-for-5.
- » Stanford's pinch hitters have combined to post a .422 on-base percentage while slugging .519.

### PAC-12 PITCHERS OF THE WEEK

- » Stanford has won a trio of Pac-12 Pitcher of the Week honors, with Christian Lim most recently selected for the second time this year on March 25.
- » Stanford garnered Pac-12 Pitcher of the Week in back to-back weeks during March, with Lim earning the honor on March 4 before Matt Scott on March 11.
- » The back-to-back selections were the first for Stanford since Alex Williams and Quinn Mathews in April of 2022.
- » Lim became the first Pac-12 pitcher to win the award multiple times in the same season since Oregon's Jace Stoffel earned three honors in 2023 ... also was the first Stanford pitcher to earn the honor multiple times in a season since Quinn Mathews won it three times and Alex Williams twice in 2022.
- » Following a stellar start at Rice in game two of a three-game series on March 2, Lim was named Pac-12 Pitcher of the Week for the first time in his career ... Lim tossed six scoreless innings and struck out a career-best 10 batters to record his first career win and help Stanford sweep Rice on the road ... the left-hander did not allow a hit over the first 4 1/3 innings, striking out seven batters compared to just one walk over the string ... Lim threw 66 of his 97 pitches for strikes in the dominant performance against Rice as Stanford carried a shutout through 8 2/3 innings.
- Scott earned the victory after tossing seven innings, allowing one run on three hits and two walks while striking out nine in his start to open Pac-12 play at Washington on March 8 ... the right-hander retired 10 straight batters from the first inning through two outs in the fourth, including a string of five consecutive strikeouts that began with the first out of the second inning ... Scott navigated the seven frames on 99 pitches, including 60 for strikes, with the only blemish coming on a solo homer in the bottom of the sixth.
- Lim allowed just three hits and two walks while striking out a career-best 11 batters over 61/3 scoreless innings vs. Creighton on March 24 ... he retired 12 straight batters from the second out in the second inning through one out in the sixth and recorded eight of his first nine out via strikeout.
- » Including the one this year. Scott has now been named Pac-12 Pitcher of the Week twice in his career (March 27, 2023; March 11, 2024).

# SINGLES GALORE

- » All 11 of Stanford's hits in a 6-3 victory over Creighton on March 25 were singles the first time the Cardinal has posted 11 hits without an extra-base hit in a game since collecting 12 vs. Vanderbilt on March 2, 2016.
- » The Cardinal managed 26 hits in the three-game series against Creighton, with Malcolm Moore's ninth-inning solo homer on March 24 serving as the lone extra-base hit.
- » Prior to the series against Creighton, Stanford had recorded at least one extra-base hit in each of the first 18 games of the season, and has been held without an extra-base hit just six times this year

### FXTDA-RASE HIT DDANIICTION

- » Stanford has recorded 171 extra-base hits (109 doubles, seven triples, 55 home runs) in 54 games this season.
- » The extra-base hits account for 32% of Stanford's hit total of 529.
- » Jimmy Nati paces the squad with 31 extra-base hits (22 doubles, one triple, eight home runs), while Owen Cobb (16 doubles, two triples, seven home runs) has 25 ... Malcolm Moore has collected 23 extra-base hits (seven doubles, 16 home runs), while Trevor Haskins (15 doubles, a triple, six home runs) has contributed 22 extra-base hits.

### LONG BALLS NO LONGER LEADING THE WAY

- Stanford hit 117 homers last year to lead the Pac-12, including 15 from Malcolm Moore ... the 117 round-trippers ranked 10th in the nation, while the 1.83 homers per game led the Pac-12 and were 15th nationally.
- The Cardinal was +39 in home runs last year, having connected for 117 while allowing 78.
- Stanford homered in all but 14 games in 2023 and totaled multiple homers in 34 of the 64 games.
- The Cardinal clubbed 17 homers in the final 12 games, 22 in the last 15, 43 in the last 20, 56 in the last 25, 62 in the last 28, and 68 in the last 32 games overall.
- » Stanford twice hit six homers in a game last year a 20-17 victory at Santa Clara on May 9 and a 21-20 loss to Arizona on May 14.
- » Stanford was 39-11 when hitting at least one home run in a game and 28-6 when hitting two or more this season.
- Stanford's lineup featured 13 different players with a home run, including 11 with multiple and six with double-digit homers.
- » The Cardinal hit 15 homers in the nostseason in 2023
- » So far this season, Stanford has hit just 55 home runs in 54 games 16 from Malcolm Moore, eight from Jimmy Nati and Charlie Saum, seven from Owen Cobb, six from Trevor Haskins, four from Brandon Larson, three from Cort MacDonald, two from Brady Reynolds, and one from Gabe Springer.
- The Cardinal has connected for multiple home runs in a game just 15 times this season.
- Stanford is -7 in home runs this year, having allowed 62 long balls.
- Stanford had not homered in a season-high six consecutive games entering May 12's two-homer performance from Jimmy Nati.

### **BUT...APRIL SHOWERS BROUGHT CARDINAL POWERS**

- » The Cardinal played 18 games in the month of April, batting .318 with 51 doubles, two triples and 29 home runs.
- Stanford had hit just 20 home runs with 39 doubles in February and March combined a span of 24 games.

| PAC-12 RANKINGS THIS WEEK   |      |     |     |     |     |      |      |     |      |      |     |  |
|-----------------------------|------|-----|-----|-----|-----|------|------|-----|------|------|-----|--|
| Poll                        | ARIZ | ASU | CAL | ORE | OSU | STAN | UCLA | USC | UTAH | WASH | WSU |  |
| Baseball America            | 21   |     |     | 20  | 6   | -    |      | -   |      |      |     |  |
| College Baseball Foundation | RV   | -   |     | 25  | 3   |      |      |     |      |      |     |  |
| D1Baseball                  | 18   | -   |     | 23  | 6   |      |      |     |      |      |     |  |
| NCBWA                       | 21   | -   | RV  | 22  | 7   |      |      |     | RV   |      |     |  |
| Perfect Game                |      | -   |     |     | 4   |      |      |     |      |      |     |  |
| USA Today                   | 21   | -   |     | 23  | 7   |      |      | -   |      |      | -   |  |

# 4 | 5 | MAY 24 AT 2024 PAC-12 BASEBALL TOURNAMENT

### FEELING RIGHT AT HOME IN TEXAS

- » Returning to his home state, sophomore Cort MacDonald hit .385 (5-for-13) with four runs scored, a walk, two stolen bases and four RBIs in a three-game series at Rice (March 1-3).
- » The native of Arlington, Texas posted multiple hits in the first two games at Rice, including going 2-for-4 with a pair of runs scored and three RBIs in an 8-2 game-two victory.
- MacDonald continued his Texas tear in a pair of game at Texas Tech April 1-2, batting .300 (3-for-10) with two doubles, two runs scored and two RBIs.
- » A 2022 graduate of Pantego Christian Academy, MacDonald was a five-sport athlete in high school (baseball, football, basketball, track, golf), earned 2022 Texas Association of Private and Parochial Schools Athlete of the Year and was a three-time Pantego Athlete of the Year (2020-22).

### **FAREWELL TO THE PAC-12**

- » The 2024 season will be Stanford's final in the Pac-12 conference, as the Cardinal will join Bay Area rival California as new members of the Atlantic Coast Conference in 2025.
- » Stanford is one of the oldest members of the conference, joining the then Pacific Coast Conference, founded in 1915, for the 1918 season.
- » The Cardinal boasts 21 conference titles, with the first coming in 1924 and the most recent in 2023.

### FAMILY ON THE FARM

- » Stanford has a handful of players on this year's roster with ties back to The Farm.
- » Jaden Bruno's brother. Rvan was a teammate from 2021-23 before being drafted in the seventh round (No. 205) of the 2023 MLB Draft (Arizona Diamondbacks)
- Trevor Moore's father, Tim, played baseball at Stanford in 1992 and was a fifth-round pick of the Chicago White Sox that season.
- Ben Reimers' father, Tom, played baseball at Stanford from 1994-96 and helped the Cardinal to a conference title in 1994 and a trip to the College World Series in 1995 ... was drafted by the Chicago White Sox in the 15th round of the 1996 MLB June Amateur Draft.

### FREE PASSES HURT VS. PENN STATE

- » The Cardinal pitching staff issued 36 free passes over three games against Penn State from February 23-25, walking 28 batters and hitting eight more.
- » Stanford walked 17 batters in the series opener, two in game two, and nine more in the series finale.
- » While the walk was not a problem in game two of the series, the Cardinal did issue five hit by pitches in that contest.
- » The two teams combined to issue 58 free passes over the three games in the series with Penn State walking 15 and hitting seven.
- » Stanford pitching has walked 290 batters second most in the Pac-12 behind Arizona State.
- » The Cardinal has issued double-digit walks four times in a game this season (17 vs. Penn State, February 23; 11 at Washington, March 10; 12 at No. 5 Oregon State, April 13; 13 vs. Arizona State, May 21)

# THE FARM US. THE LONE STAR STATE

- » In the David Esquer era, which began in 2018, Stanford has played eight teams from Texas going a combined 26-11 in those contests.
- With a weekend series sweep over Rice from March 1-3. Stanford is 10-0 against the Owls under Esquer.
- The Cardinal wrapped up its regular-season games against Texas schools with a pair of losses at Texas Tech to open the month of April.
- > The Cardinal has met Texas the most over the span, posting an 8-3 record including a 2-1 series victory in the 2023 Super Regional to advance to the College World Series.
- » The last three runs to Omaha have seen the Cardinal go head-to-head with a Texas-based squad, with Stanford defeating Texas Tech in a 2021 Super Regional on the road, Texas State in the 2022 Stanford Regional and Texas A&M in the 2023 Stanford Regional before defeating the Longhorns in last year's Super Regional.
- » Under Esquer, Stanford is 1-0 vs. Baylor, 0-1 vs. Houston, 10-0 against Rice, 8-3 vs. Texas, 2-1 against Texas A&M, 2-1 vs. Texas State, 3-4 vs. Texas Tech and 0-1 against UTSA.

### ALL-AMERICANS ON THE FARM

- » Sophomores Malcolm Moore and Matt Scott have each been tabbed Preseason All-Americans entering the 2024 season.
- » Moore earned a spot on Baseball America's Preseason All-America first team, while also landing on Perfect Game's second team.
- » Scott was also lauded by Baseball America, placing on its Preseason All-America third team squad.
- » Moore earned Freshman All-America honors from Baseball America, Collegiate Baseball and Perfect Game and was listed on D1Baseball and NCBWA's Freshman All-America second team a year ago.
- » Scott also earned Perfect Game All-America honors in 2023, landing on the second team.
- » Moore, the 2023 Pac-12 Freshman of the Year, started all 64 games as a freshman while batting .311 with 50 runs scored, 20 doubles, 15 homers and 63 RBIs ... the power-hitting backstop slugged .564 while compiling 23 multi-hit games and 17 multi-RBI contests ... in Pac-12 play, Moore batted .282 with 19 runs scored, eight doubles, five homers and 25 RBIs.
- » Scott went 5-5 with 62 strikeouts over 67 innings and 24 appearances, including 12 starts, in 2023 while converting one save ... the right-hander finished third in the Pac42 in hits allowed per nine innings (7,93) and averaged 8.33 strikeouts per game while limiting opponents to a 227 average against.

# OPENING WEEKEND NOTES

- » Since 1959, Stanford has opened the season with a three-game series against Cal State Fullerton 12 times (1994, 2002, 2004, 2006, 2007, 2016, 2017, 2018, 2020, 2022, 2023 and 2024) ... the Cardinal has won seven of the 12 series and has amassed a 21-15 record over the 36 games in those sets.
- » Including an 4-O setback this year, Stanford is 49-16-1 overall on Opening Day since 1959, but has won five of its last nine games to open a season.
- » The shutout loss to open the season was the first for the Cardinal since being blanked 1-0 at No. 8 Cal State Fullerton on February 16, 2017.
- » Having dropped the opener at Fullerton 8-1 in 2023, Stanford has lost the season opener in back-to-back years for the first time since losing three straight from 2013-15.
- » The Cardinal has played 26 opening weekend series of three-or-more games since 1959 and is 18-9 in those series ... Stanford has compiled a 54-28 record over the 82 games in those sets.

# CARDINAL TABBED SECOND IN PRESEASON POLL

- » Following backto-back Pac12 titles and three straight trips to the College World Series, Stanford was selected to finish second in the Pac12 in 2024 following a poll of the Conference's head coaches.
- » Stanford garnered 85 points and two first-place votes, trailing only Oregon State with eight first-place votes and 95 total points.
- » After the Beavers and Cardinal, UCLA followed in third place with 82 points and one first-place vote, ahead of Oregon (74 points) and USC (64) to round out the top five.
- » Arizona State was slated to finish sixth after earning 50 points, followed by Washington (49), California (40), Arizona (31), Utah (20) and Washington State (15) to round out the poll.
- » In addition to the poll, the Pac-12 revealed the preseason all-conference team, also voted on by the league's coaches ... sophomores Malcolm Moore and Matt Scott were each selected Preseason All-Pac-12.

### **NEW LOOK CARDINAL IN 2024**

- Having lost a handful of key contributors, including nine to the MLB Draft a year ago, Stanford will rely heavily on new faces across the diamond in 2024.
- » Stanford returned 20 players who had spent at least one season on The Farm, but welcomed 13 total newcomers including three transfers.
- » The Cardinal returned just seven pitchers who had appeared in game at Stanford entering this year, with those hurlers combining for 173 1/3 of Stanford's 577 innings (30%) from 2023.
- » Sophomores Matt Scott (67 innings) and Nick Dugan (61.2 innings) accounted for nearly 75% of the returning innings from a year ago.
- Right-handers Nathan Fleischli (29 career innings) and Tommy O'Rourke (57 career innings) are both back after missing all of last year due to injury.
- > Ty Uber, who missed the bulk of last year due to injury, returned the most career innings of any pitcher on staff entering 2024 totaling 69.2 innings entering his junior campaign.
- » Offensively, Stanford returned three position players with more than 15 starts from last year Owen Cobb, Malcolm Moore and Jake Sapien.
- » The Cardinal returned only 769 of its 2,354 (33%) at bats from a year ago, and brought back just 27 of its 117 home runs (23%) from 2023.
- » Stanford lost 392 runs, 527 hits, 107 doubles, nine triples, 90 home runs and 377 RBIs from last year's squad as those eight non-returning hitters batted a combined .332 a year ago.
- » On the mound, Stanford lost 403 2/3 innings, 36 wins, 40 starts, 16 saves and 493 strikeouts from last year's squad.

# REPRESENTING THE GOLDEN STATE & THE PAC-12

- Stanford was the last Division I baseball team from California still competing in the NCAA Tournament at the start of super regionals a year ago
- » The Cardinal were joined by Cal State Fullerton (Stanford Regional), San Jose State (Stanford Regional) and Santa Clara (Fayetteville Regional) in the tournament field.
- » Stanford was also the last team from California competing in 2021 and 2022 the only team from California to reach a super regional in either season.
- » Oregon hosted Oral Roberts in a super regional last year, but was defeated in a winner-take-all game on Sunday leaving Stanford as the lone Pac-12 school headed to Omaha.

# **CARDINAL HONORS**

### OWEN COBB

Pac-12 All-Conference Pac-12 All-Defensive Team

### **CHRISTIAN LIM**

Pac-12 All-Conference
Pac-12 Pitcher of the Week March 4
Pac-12 Pitcher of the Week March 25

### MALCOLM MOORE

Pac-12 All-Conference Honorable Mention
USA Baseball Golden Spikes Award Watch List
Bobby Bragan Collegiate Slugger Award Watch List
Buster Posey Award Semifinalist
Watch List
Preseason All-America 1st BA

Preseason All-Pac-12

### JIMMY NATI

Pac-12 All-Conference Honorable Mention Golden Snikes Award Performance of the Week

Week 11

2nd: PG

### MATT SCOTT

Preseason All-America 3rd: BA
Preseason All-Pac-12
Pac-12 Pitcher of the Week March 11

# 5 | \$ | MAY 24 AT 2024 PAC-12 BASEBALL TOURNAMENT

### HE'S GOLDEN

- » Considered one of the top players in the nation, sophomore Malcolm Moore has been named to the Golden Spikes Award Watch List.
- » The preseason list includes 55 players across high school and college baseball and features eight players who were named Golden Spikes Award semifinalists a season ago.
- Overall, 41 schools and 16 conferences are represented on the 2024 Preseason Watch List.
- » The Pac-12 boasts four players on the Golden Spikes Award watch list, as Oregon State's Travis Bazzana and California's Rodney Green Jr. and Caleb Lomavita join Moore.
- » LSU's Dylan Crews is the most recent winner of the Golden Spikes Award, earning the prestigious honor after helping lead the Tigers to a College World Series title in 2023 ... he joins an elite group of recent winners including Ivan Melendez (2022), Kevin Kopps (2021), Adley Rutschman (2019), Andrew Vaughn (2018), Brendan McKay (2017), Kyle Lewis (2016), Andrew Benintendi (2015), A.J. Reed (2014), Kris Bryant (2013), Mike Zunino (2012), Trevor Bauer (2011), Bryce Harper (2010), Stephen Strasburg (2009), Buster Posey (2008), and David Price (2017)
- » Fan voting will again play a part in the Golden Spikes Award in 2024 ... amateur baseball fans can vote for their favorite players on GoldenSpikesAward.com, beginning on May 20 with the naming of
- » the semifinalists ... USA Baseball will announce the finalists for the award on June 5 before naming the winner on June 23.

### SASAKI HEADED TO THE FARM

- » Rintaro Sasaki, the top-ranked high school baseball player in Japan, has signed a National Letter of Intent with Stanford and will join the Cardinal program for the 2025 season.
- » The power-hitting first baseman graduated from Hanamaki-Higashi High School in March, enrolled at Stanford for the spring quarter in April, and began practicing with the program upon his arrival.
- While he will practice with the team during the 2024 campaign, Sasaki is not expected to play in a game for the Cardinal until the 2025 season.
- » "We are excited to welcome Rintaro into our Stanford family," David Esquer said following Sasaki's signing. "He may be the most high-profile international prospect to play college baseball in the United States in a long time. His power bat plays right into our style of play, and we look forward to him contributing immediately to help us achieve our goals of competing for and winning national titles."
- » Sasaki hit a Japanese high school record 140 home runs, and was projected to be selected first overall in the Nippon Professional Baseball Draft, but forewent the Draft to attend Stanford.
- » According to scouts, in addition to boasting elite raw power, Sasaki has also shown an advanced approach at the plate walking twice as many times as he struck out
- » Training under his father, Hiroshi Sasaki, Sasaki posted an impressive slash line of 413/514/.808 during his high school career.
- » Shohei Ohtani also starred for Hanamaki-Higashi (while being coached by the elder Sasaki) before signing with the Hokkaido Nippon-Ham Fighters.
- » Helping to blaze a trail for Japanese high school players looking to play in the United States, Sasaki chose to attend Stanford, which has made three consecutive trips to the College World Series, for the quality of education and to take steps toward achieving his dream of playing in Major League Baseball.

### BATTLE TESTED IN THE POSTSEASON

- » Stanford won three consecutive elimination games, including defeating #25 Texas A&M twice, to advance out of the Stanford Regional last year.
- » 2023 marked the fourth consecutive regional that Stanford has played a winner-take-all game, advancing in all four (2019, 2021, 2022, 2023).
- » Once again playing with its back to the wall, Stanford dropped the opener of a super regional with Texas only to win the next two elimination games.
- The Cardinal had a similar path in 2022, dropping the opener to Connecticut before winning the final two games to advance to Omaha.
- Having won five elimination games in each of the last two seasons, Stanford has now won 14 straight postseason elimination games played at Sunken Diamond dating back to the 2019 regional and is 12-0 all-time in winner-take-all postseason games played at home.

### REPEAT REGIONAL COACH OF THE YEAR

- » Having guided Stanford back to Omaha for the third consecutive season last year, Clarke and Elizabeth Nelson Director of Baseball David Esquer was named ABCA West Region Coach of the Year for the second consecutive season.
- » Esquer, the 2023 Pac-12 Coach of the Year, guided Stanford to a 44-20 overall record and a 23-7 mark in the Pac-12 en route to an appearance in the 2023 College World Series the 19th in program history and third under his command.
- » The Cardinal also claimed the Pac-12 regular season title for the second consecutive season and third time with Esquer at the helm (2018, 2022-23).
- » Through six seasons at Stanford, Esquer has compiled a 226-92 overall record to post a 711 winning percentage the highest percentage of any coach in Stanford baseball history
- » Having completed his 24th season as a Division I head coach, Esquer carries a 751-559-2 career record.
- » Including a selection in each of the last two seasons, the region coach of the year honor is the third for Esquer after winning the award in 2011 while at California.

### REPPING THE RED, WHITE AND BLUE

- Malcolm Moore and Matt Scott were invited to participate in the 2023 Collegiate National Team Training Camp following the conclusion of the season a year ago.
- » Following the four-game intrasquad series played at the National Training Complex in Cary, North Carolina, Moore earned a spot on the U.S. roster.
- » Kathy Wolff Assistant Baseball Coach Thomas Eager also donned the Red, White and Blue, serving as the team's pitching coach.
- » Team USA concluded its CNT campaign with a 7-3 overall mark that included a five-game sweep of Chinese Taipei in the International Friendship Series.
- $\hspace{-0.1cm}>\hspace{-0.1cm}>\hspace{-0.1cm}$  Moore batted 1.88 with four runs scored and a double while playing in six games and starting four for the U.S.

# **2023 SEASON IN REVIEW**

- » Stanford went 44-20 overall and 23-7 in the Pac-12 to win back-to-back conference regular season titles and punch a third consecutive ticket to the College World Series.
- $\hspace{0.5cm}\hspace{0.5cm}\hspace{0.5cm}\hspace{0.5cm}\hspace{0.5cm}\hspace{0.5cm}$  The Cardinal finished the season ranked No. 4 in the nation according to D1Baseball.
- » Stanford won five of the last eight games, 17 of the last 24, 20 of 28, 21 of 30, and 22 of 32 overall.
- » Stanford made its 19th College World Series appearance (38th postseason appearance overall), including its third consecutive trip to Omaha ... 19 appearances are seventh-most in the nation.
- » The Cardinal hosted a regional for the 21st time in program history this year and won a bracket featuring No. 25 Texas A&M, Cal State Fullerton and San Jose State to advance to the super regionals.
- » Stanford won three straight elimination games in the regional, including defeating #25 Texas A&M twice, before winning two more against Texas in the super regional to punch a ticket to Omaha ... also won five elimination games in 2022 to advance to Omaha.
- » The Cardinal hosted a super regional for the seventh time in program history and improved to 14-4 in super regional games played at Sunken Diamond while advancing to the College World Series in all seven seasons hosting a super regional.
- » The back-to-back Pac-12 crowns, running Stanford's overall total to 21 conference championships, were the first for Stanford since 2003 and 2004 ... Stanford is the first team to win consecutive Pac-12 titles since Oregon State in 2013 and 2014.
- Stanford hit. 316 as a team (first in Pac-12 and 10th nationally) and scored 8.36 runs per game to place second in the Pac-12 (17th nationally)... ranked first in the conference and 10th nationally in home runs (117) and was second (10th nationally) in slugging percentage (.539) ... also led the Pac-12 in hits while ranking third in the nation (745) ... ranked second in the Pac-12 (32nd nationally) in on-base percentage (.403) and paced the Pac-12 (14th in the nation) in strikeouts per game (10.47) while registering a program-record 671 strikeouts to lead the Pac-12 and rank sixth in the nation.

# **2023 SUPER REGIONAL RECAP**

- » The Cardinal came back to win a three-game super regional over Texas to advance to the College World Series.
- » Stanford took a 5-2 lead into the ninth inning, but could not hold on and fell 7-5 to the Longhorns Saturday in the first game.
- > Making his final career home appearance from Sunken Diamond, senior Quinn Mathews struck out 16 Texas hitters in a complete game effort to guide Stanford to an 8-3 victory over Texas in a must-win game on Sunday to keep the season alive.
- » Mathews threw 156 pitches to finish what he started, allowing three runs on eight hits and just one walk to accompany the career-best 16 strikeouts.
- » The strikeout total eclipsed his previous career high of 13 set on April 6, 2023 at California ... the native of Aliso Viejo, Calif. struck out two in the first, two in the second, one in the third, the side in the fourth, two more in the fifth, one in the sixth, two in the seventh, two in the eighth and the first batter in the ninth becoming the first Cardinal pitcher to strike out 16 since Jason Young on March 5, 1999 vs. Arizona State.
- » With two outs and the game knotted at 6-6 in the bottom of the ninth inning on Monday, junior Drew Bowser lifted a fly ball to right-center field that was lost in the lights and fell for a walk-off RBI single as Stanford punched a third consecutive ticket to the College World Series by way of a 7-6 victory over Texas in a winner-take-all super regional game.
- $\hspace{-0.1cm}>\hspace{-0.1cm}>\hspace{-0.1cm}$  Bowser homered in all three games against Texas, batting .308 with four runs scored and six RBIs.
- » Freshman catcher Malcolm Moore hit. 500 (6-for-12) with four runs scored, two doubles, a homer and five RBis.Braden Montgomery (.462, 2 R, 2 B, 2 RBis), Eddie Park (.385, R, 2 RBis) and Temo Becerra (.375, 2 R, 2 B, RBi) each contributed big hits offensively in the series.

### **2023 STANFORD REGIONAL WRAP**

- » The Cardinal went 41 from the Stanford Regional, including winning three consecutive elimination games, to advance to the super regional round.
- » Stanford hit .331 in the regional, scoring 44 runs while compiling eight doubles, a triple, 11 homers and 43 RBIs.
- » The Cardinal opened the postseason with a 13-2 victory over San Jose State Friday before dropping the 1-0 game to #25 Texas A&M 8-5 on Saturday night.
- » Facing elimination and needing two wins on Sunday, Stanford rallied for 6-5 and 13-5 wins over Cal State Fullerton and Texas A&M, respectively.
- Meeting the Aggies in a winner-take-all game on Monday night, the Cardinal turned in a complete effort en route to posting a 71 win.
- > Following the regional, six Cardinal players were named to the All-Stanford Regional Team junior Tommy Troy was named the Most Valuable Player, while Quinn Mathews, Malcolm Moore, Braden Montgomery, Eddie Park and Nick Dugan all earned spots on the team.
- » Troy hit .571 (12-for-21) with seven runs scored, a double, three homers and 11 RBIs in the Stanford Regional.
- Park batted 409 (9-for-22) with eight runs scored, a homer and four RBIs.
- » Montgomery connected for a pair of homers while batting .318 (7-for-22) with five runs scored, a double and four RBIs.
- » Moore also launched two home runs and added a double while driving in five.
- » Mathews made two appearances and earned a pair of victories while pitching to a 1.64 ERA with 12 strikeouts in 11 innings during the Stanford Regional.
- » Dugan pitched in both elimination games on Sunday, collecting a victory and a save while allowing just one run on seven hits with six strikeouts over 7 1/3 innings to post a 1.23 ERA.

# 6 | \$ | MAY 24 AT 2024 PAC-12 BASEBALL TOURNAMENT

### PUT UP HISTORIC NUMBERS

- » Stanford hit 117 home runs through 64 games last year an average of 1.83 per game.
- » The Cardinal fell one homer shy of the program record of 118 set in 2022.
- Stanford's .316 team average was the best for the Cardinal in a single season since the 2004 squad hit .324.
- Stanford also drove in the third-most runs in program history (511) while compiling the third-most total bases (1,269).
- » Tommy Troy's .394 average was the best for a Cardinal in a season since Jed Lowrie hit .399 during the 2004 season.
- » Stanford's 145 doubles were the most since the 2003 squad managed 156 .. Alberto Rios managed 24 doubles the third-most in program history and the most since Chris Minaker had 25 in 2005.
- » The Cardinal boasted six players with 10 or more home runs a year (Rios 18; Montgomery 17; Troy 17; Graham 15; Moore 15; Bowser 14)
- » Stanford's 671 strikeouts were the most for a Cardinal pitching staff in program history, surpassing the 605 from 1999.
- » Quinn Mathews led the way on the hill, striking out 158 batters second only to Jason Young's 178 from 1999 in program history.

# BASEBALL COACHING ENDOWMENT CELEBRATES KATHY WOLFF

- » Thanks to a gift from an anonymous donor family, an endowed assistant coach position pays tribute to Kathy Wolff a longtime administrative associate for more than two decades to Stanford's baseball and women's volleyball programs.
- » Thomas Eager was named the inaugural Kathy Wolff Assistant Baseball Coach prior to the start of the 2022 season.
- » Often considered the "heart and soul" of the baseball program, Wolff was hired as an administrative assistant in the marketing department in 1985 \_ the native of Palo Alto began working with the baseball program in 1987, later adding administrative duties with the women's volleyball program.
- » Wolff, who saw the Cardinal win two national championships during her first two seasons with the program, helped coordinate 11 trips to the College World Series in Omaha ... the beloved member of the Stanford Baseball family was busy coordinating another College World Series trip when she passed away on June 11, 2008 ... the Cardinal honored Wolff that year by wearing "KW" patches on its sleeves throughout the College World Series run.
- » In addition to helping the program recruit and retain the best coaching staff, the endowed assistant coaching position recognizes the influence that Wolff still has on the athletics department today ... Stanford's Department of Athletics, Physical Education and Recreation (DAPER) annually recognizes a staff member with the Kathy Wolff Award for best exemplifying her spirit—a passion for Stanford and an ongoing desire to help and support his/her colleagues ... in the week leading up to baseball season every year, the athletics department celebrates Cake Week—a time when staff members are encouraged to continue Wolffs tradition of bringing in baked goods to enjoy together:

### NO PLACE LIKE HOME

- » Often considered one of the most beautiful college baseball facilities in the country, Klein Field at Sunken Diamond is the home to Stanford baseball.
- » The "Sunken Diamond" name comes from the excavation to provide fill for the earthen berm within which Stanford Stadium was built in 1921, leaving a large, sunken field.
- » The fixed seating capacity of Klein Field at Sunken Diamond is 2,113 ... with the addition of disabled seating and general admission lawn seating, the total capacity of the facility is 4,000.
- The original dimensions were 360 feet to left field, 350 to right, and 500 feet to center ... the outfield fence was increased to 10 feet in 1995.

OCCUPATIONAL DEDLAY OUR LENGTO

» Sunken Diamond features ample foul ground from first to third base, with home plate sitting approximately 70 feet from the backstop.

|  | 2024 OFFICIAL REPLAY CHALLENGES |                     |        |                 |                  |  |   |            |  |  |  |  |  |
|--|---------------------------------|---------------------|--------|-----------------|------------------|--|---|------------|--|--|--|--|--|
| 227 or Am Starbet         Starbord         37 bit decimal Mome Starbord         Mome Starbord moment of antimate of position of a posi   | GAME                            | CHALLENGED          | INNING | AT BAT          | PITCHER          | PLAY AS RULED ON THE FIELD   | REVIEWED                                      | RESULT     |  |  |  |  |  |
| 2-24 No. Prom State   Saudro      | 2/16 vs. Cal State Fullerton    | Cal State Fullerton | B5     | Jimmy Nati      | Mikiah Negrete   | Nati tripled to right center, 3 RBI; Sapien scored; Becerra scored; Campbell scored      | Nati safe at third base                       | Upheld     |  |  |  |  |  |
| 250 No. Perm State   Perm State   Set   List Lei Am   Moston Ribbart   List Lei Am      | 2/23 vs. Penn State             | Stanford            | B7     | Malcolm Moore   | Anthony Steele   | Moore leaned in to get hit by a 1-2 pitch; strikeout                                     | Moore leaned into pitch vs. hit by pitch      | Upheld     |  |  |  |  |  |
| 26% for Prom State         Penn State         E3         Lude Lain in Life Draft         Lain in Life Draft         Lain in Life Draft         Upbeld           25% for Prom State         Stanford         15         Idea State         Lear Michine         Ceser with by gride         Ceser with by gride         Ceser with by gride         Lear by Life Life of Ceser with by gride         Lear by Life Life of Ceser with by gride         Lear by Life Life of Ceser with by gride         Lear by Life Life of Ceser with by gride         Lear by Life Life of Ceser with by gride         Lear by Life Life of Ceser with by gride         Lear by Life Life Of Ceser with by gride         Lear by Life Life Of Ceser with by gride         Lear by Life Life Of Ceser with by gride         Lear by Life Life Of Ceser with by gride         Lear by Life Life Of Ceser with by gride         Lear by Life Life Of Ceser with by gride         Lear by Life Life Of Ceser with by gride         Lear by Life Life Of Ceser with by gride         Lear by Life Life Of Ceser with by gride         Lear by Life Life Of Ceser with by gride         Lear by Life Life Of Ceser with by gride         Lear by Life Life Of Ceser with by gride         Lear by Life Life Of Ceser with by gride         Lear by Life Life Of Ceser with by gride         Lear by Life Life Of Ceser with by Life Lear by Life Life of Ceser with by Life Life Ceser with by Life Life Life Life Life Life Ceser with by Life Life Life Life Life Life Life Life  | 2/24 vs. Penn State             | Stanford            | T2     | Grant Norris    | Christian Lim    | Norris homered to center field, 3 RBI; Kelley scored; Cecere scored                      | Home run & runners passing at first base      | Upheld     |  |  |  |  |  |
| 2/25 /rs. Pam State         State   Pam State         15   Adom Career         Mich Durant         Document by york         Coorse mit by york         Cathor for group of yoal in left led   Upsheld             2/25 /rs. Pam State         Pine         81         Jake Mich Maloropy         Upsheld and second base         Upsheld           Cathor for group of Yoal in left led   Upsheld             37 of Rice         Pine         81         Previor Rank         Upsheld Campbell and at second to tax second to to second to seco  | 2/24 vs. Penn State             | Penn State          | B5     | Jake Sapien     | Mason Horwat     | Sapien singled to third base   | Sapien safe at first base                     | Upheld     |  |  |  |  |  |
| 225 ke Penn State  | 2/25 vs. Penn State             | Penn State          | B2     | Luke Lavin      | Mason Butash     | Lavin hit by pitch   | Lavin hit by pitch                            | Upheld     |  |  |  |  |  |
| 2/25 New Tourner   2/25 New To   | 2/25 vs. Penn State             | Stanford            | T6     | Adam Cecere     | Nick Dugan       | Cecere hit by pitch  | Cecere hit by pitch                           | Upheld     |  |  |  |  |  |
|  | 2/25 vs. Penn State             | Penn State          | T6     | Matt Maloney    | Joey Volchko     | Maloney flied out to lf, SF, RBI; Marr scored  | Catch or dropped fly ball in left field       | Upheld     |  |  |  |  |  |
| 9.8 et Meshington 9.8 et Meshi | 2/25 vs. Penn State             | Stanford            | B7     | Jake Sapien     | David Lee        | Campbell out at second c to 2b, caught stealing  | Campbell out at second base                   | Upheld     |  |  |  |  |  |
| 19-91   Meshington   19-1   Melonim Moore   Manuel Shinn Moore   Melonim Shinn Moore   Melonim Moore   Melon   | 3/3 at Rice                     | Rice                | B4     | Treyton Rank    | Nick Dugan       | Rank reached on a fielder's choice; Gallo out at second 2b to ss                         | Gallo out at second base                      | Upheld     |  |  |  |  |  |
| 3.77 ks LISC   USC   B4   Persy Reynolds   Channing Austin   Motifold own the filling advisced by the throw, Rift Besser's sourced   Besser's section of the more in the property of the pro   | 3/8 at Washington               | Washington          | T7     | Brady Reynolds  | Grant Cunningham | MacDonald stole second, advanced to third on a throwing error by c                       | MacDonald safe at third base                  | Upheld     |  |  |  |  |  |
| 3.77 ks LISC   USC   B4   Persy Reynolds   Channing Austin   Motifold own the filling advisced by the throw, Rift Besser's sourced   Besser's section of the more in the property of the pro   | 3/9 at Washington               | Washington          | T9     | Malcolm Moore   | Gianluca Shinn   | Moore flied out to cf, SF, RBI; Hott scored, unearned                                    | Hott tag up at third base                     | Upheld     |  |  |  |  |  |
| 9.77 st. USC USC 77 bean Exprendier by 10 beautiful 1971 st. USC 1972 st. Chelpfron Stanford 19 Will Medical and From More Medical and by 10 beautiful 1972 st. Chelpfron 1972 st. Chelp |                                 | Stanford            | B4     | Brady Reynolds  | Channing Austin  | Hott out at second c to ss, caught stealing  | Hott out at second base                       | Upheld     |  |  |  |  |  |
| 9.77 st. USC USC 77 bean Exprendier by 10 beautiful 1971 st. USC 1972 st. Chelpfron Stanford 19 Will Medical and From More Medical and by 10 beautiful 1972 st. Chelpfron 1972 st. Chelp | 3/17 vs. USC                    | USC                 | B6     | Owen Cobb       | Xavier Martinez  | Cobb doubled down the If line, advanced to third on the throw, RBI; Becerra scored       | Becerra safe at home                          | Upheld     |  |  |  |  |  |
|  | 3/17 vs. USC                    | USC                 |        | Dean Carpentier | Toran O'Harran   | Carpentier reached on a fielder's choice to pitcher, bunt; Wells out at home p to c      | Wells out at home                             | Upheld     |  |  |  |  |  |
| 2/28 at Litah   Utah   81   Utah   87   Michael Davin   Trevor Moore   Davin struck out swinging   Check swings hit by pitch   Upahel   4/5 vs. Washington State   4/6 vs. Washington State   4/7 vs. Washington   | 3/23 vs. Creighton              | Stanford            | T9     | Will MacLean    | Trevor Moore     | MacLean hit by pitch   | MacLean hit by pitch                          | Upheld     |  |  |  |  |  |
| 4/3 tulth  | 3/25 vs. Creighton              | Creighton           | B8     | Malcolm Moore   | Daniel Hammond   | Moore hit by pitch   | Moore hit by pitch                            | Upheld     |  |  |  |  |  |
| 47 is. Weshington State Washington State Vashington Vashington State Vashington Vashing | 3/28 at Utah                    | Utah                | B1     | Drake Digiorno  | Nick Dugan       | Digiorno grounded out to ss  | Digiornio out at first base                   | Upheld     |  |  |  |  |  |
| 47 vs. Weshington State Washington State Washington State Washington State Washington State Washington State Washington State BIO Ethan Hott Kaden Wickersham K | 3/30 at Utah                    | Utah                | B7     | Michael Davinni | Trevor Moore     | Davinni struck out swinging  | Check swing hit by pitch                      | Upheld     |  |  |  |  |  |
| 47 vs. Weshington State Weshington State Weshington State B10 Ethan Hott Adden Wickersham Horvow leaned into get hit by a 0-2 pitcht; strikeout Hott saigled first base Upheld 47 vs. Weshington State Weshington State B160 Ethan Hott Adden Wickersham Hortos and Frizona Fr | 4/5 vs. Washington State        | Stanford            | B3     | Brady Reynolds  | Grant Taylor     | Reynolds reached on an error by rf, advanced to second, out at third rf to ss to 3b      | Reynolds out at third base                    | Upheld     |  |  |  |  |  |
| 4/7 vs. Washington State 4/8 vs. Arizona Arizona 74 Bible Motionald Kassius Thomas Equer out at first 5 to 16, picked off Equer out at first 5 to 26, picked off Equer out at first 5 to 26, picked off Equer out at first 5 to 26, picked off Equer out at first 5 to 26, picked off Equer out at first 5 to 26, picked off Equer out at 16, picked out 16, picked out 16, picked out 16, picked out 16, picked off Indicate at 16, picked out 16, pick | 4/7 vs. Washington State        | Washington State    | T4     | Jack Weise      | Trevor Moore     | Weise reached on a fielder's choice to shortstop; Morrow out at second ss to 2b          | Morrow out at second base                     | Upheld     |  |  |  |  |  |
| 4/8 vs. Arizona Arizona T4 Blake McDonald Kassius Thomas Esquer out at first to 1b, picked off Fairor foul hall Overturned Ar/2 at #5 Oregon State Oregon State P4 Dallas Michaels Matt Scott Foul hall down ther If line Fairor foul hall Overturned P4/3 at #5 Oregon State P4 Dallas Michaels Bridger Holms Rati doubled to center field Matthew Morel Upheld Ar/3 at #5 Oregon State Stanford T9 Ethan Hott Matthew Morrell Hott leaned in to get hit by a 3-2 pitch; strikeout Hott leaned into pitch vs. hit by pitch Upheld Ar/3 is x. Sacramento State State Sacramento State Stat | 4/7 vs. Washington State        | Washington State    | T10    | Jacob Morrow    | Nick Dugan       | Morrow leaned in to get hit by a 0-2 pitch; strikeout                                    | Morrow leaned into pitch vs. hit by pitch     | Upheld     |  |  |  |  |  |
| 4/12 at #5 Oregon State  | 4/7 vs. Washington State        | Washington State    | B10    | Ethan Hott      | Kaden Wickersham | Hott singled to shortstop  | Hott safe at first base                       | Upheld     |  |  |  |  |  |
| 4/12 at #5 Oregon State  | 4/8 vs. Arizona                 | Arizona             | T4     | Blake McDonald  | Kassius Thomas   | Esquer out at first c to 1b, picked off  | Esquer out at first base                      | Upheld     |  |  |  |  |  |
| 4/14 at #5 Oregon State Stanford 79 Ethan Hott Matthew Morrell Hott leaned in to get hit by a 3-2 pitch; strikeout Hott leaned in to get hit by a 3-2 pitch; strikeout Hott leaned in to get hit by a 3-2 pitch; strikeout Hott leaned in to pitch vs. hit by pitch Upheld 4/16 vs. Sacramento State 83 Owen Cobb Jasepr Nelson Cobb singled to third base Cobb singled to third base Ben Reimers Beottcher out at second c to ss, caught stealing Beottcher out at second base Overturned 4/20 vs. #16 Oregon Oregon B8 Charle Saum Bradley Mullan Saum singled up the middle Saum sale at first base Upheld 4/21 vs. #16 Oregon Oregon B1 Jimmy Nati Kevin Seltter Nati popped up to 2b; Hott sale at third, MacDonald sale at second Hott sale at third & MacDonald sale at second Upheld 4/21 vs. #16 Oregon Oregon T9 Jeffery Heard Toran Offeraran Nevilleo unt at second c to ss, caught stealing Nevilleout at second base Upheld 4/26 vs. California Stanford T7 Nico Button Trevor Moore Button singled up the middle; even advanced to second, Handron advanced to third & MacDonald sale at second Upheld 4/27 vs. California Stanford B8 Cort MacDonald Trey Newmann MacDonald singled to left center; Cobb advanced to second, out at second et to 2b Cobb out at second base Upheld 4/28 hat #21 Arizona Stanford B6 Mason White Kassius Thomas Summerhill stole second Stanford B6 Mason White Kassius Thomas Summerhill stole second Stanford B6 Mason White Kassius Thomas Summerhill stole second White sale at second base Upheld 5/3 at #21 Arizona Stanford B6 Baren Caulifield Nick Dugan White stole second White sale at second base Upheld 5/16 at #21 Arizona Stanford B7 New Cobb Clark Candiotti Cobb singled to third base, bunt Cobb safe at first base Upheld 5/16 at #21 Arizona Stanford B7 New Cobb Clark Candiotti Cobb singled to third base, bunt Cobb safe at first base Upheld 5/16 at #21 Arizona Stanford B7 New Cobb Mason Ryan Speshyock Jackson hit by pitch Jackson hit | 4/12 at #5 Oregon State         | Oregon State        | B4     | Dallas Macias   | Matt Scott       | Foul ball down the rf line   |   | Overturned |  |  |  |  |  |
| 4/6 vs. Sacramento State Sacramento Sacramento Sacramento Sacramento Sacramento Sacramento Sacramento Sacramento Sacramento S | 4/13 at #5 Oregon State         | Oregon State        | T9     | Jimmy Nati      | Bridger Holmes   | Nati doubled to center field   | Nati safe at second base                      | Upheld     |  |  |  |  |  |
| 4/20 vs. #16 Oregon Oregon B8 Charlie Saum Bradley Mullan Saum singled up the middle A/20 vs. #16 Oregon Oregon B1 Jimmy Nati Kevin Seiter Nati popped up to 2b. Hott safe at third', MacDonald safe at second Hott safe at third' & MacDonald safe at second Upheld A/21 vs. #16 Oregon Oregon T9 Jeffery Heard Toran O'Harran Neville out at second c to ss, caught stealing Neville out at second asse Upheld A/26 vs. California Stanford T7 Nico Button Trevor Moore Button singled up the middle, Gwynn advanced to second', Handron advanced to third Gwynn safe at second base Upheld A/27 vs. California Stanford T7 Nico Button Trevor Moore Button singled up the middle, Gwynn advanced to second', Handron advanced to third Gwynn safe at second Upheld A/28 vs. California Stanford B6 Cort MacDonald Trey Newmann MacDonald singled to left center', Cobb advanced to second, out at second c to 2b Cobb out at second base Upheld A/28 vs. California Stanford B6 Mason White Kassius Thomas Summerhill stole second Stanford B6 Mason White Kassius Thomas Summerhill stole second White stole second White Stanford B6 Geren Caulfield Nick Dugan White stole second White stole second White stole second Stanford B6 Geren Caulfield Nick Dugan White stole second White stole second White stole second Stanford B6 Geren Caulfield Nick Dugan White stole second White stole second White stole second Stanford B7 George Caulfield Nick Dugan White stole second White stole second White stole second White stole second Stanford B7 George Caulfield Nick Dugan White stole second Stanford B7 Roch Chlolowsky shell by Deld Stanford B7 Roch Chlolowsky Rasius Thomas Stanford B7 Roch Chlolowsky Rasius  | 4/14 at #5 Oregon State         | Stanford            | T9     | Ethan Hott      | Matthew Morrell  | Hott leaned in to get hit by a 3-2 pitch; strikeout                                      | Hott leaned into pitch vs. hit by pitch       | Upheld     |  |  |  |  |  |
| 4/20 vs. #16 Oregon Oregon B1 Jimmy Nati Kevin Saltter Nati popped up the middle Saum safe at first base Upheld 4/21 vs. #16 Oregon Oregon B1 Jimmy Nati Kevin Saltter Nati popped up to 2t, Hott safe at third; MacDonald safe at second Hott safe at third & MacDonald safe at second Upheld 4/21 vs. #16 Oregon Oregon T9 Jeffery Heard Toran O'Harran Neville out at second to ss. caught stealing Neville out at second base Upheld 4/27 vs. California Stanford T7 Nico Button Trevor Moore Button singled up the middle; Gwynn advanced to second; Handron advanced to third Gwynn safe at second Upheld 4/27 vs. California California B3 Ethan Hott Ian May Hott reached on a fielder's choice to first base, RBI; Clobb scored Cobb safe at home Upheld 4/28 vs. California Stanford B6 Cort MacDonald Trey Newmann MacDonald singled to left center; Cobb advanced to second, out at second cobb safe at home Upheld 5/4 at #21 Arizona Arizona B5 Blake McDonald Christian Lim Corona out at second to 2b, caught stealing Corona out at second base Upheld 5/4 at #21 Arizona Arizona B6 Blake McDonald Christian Lim Corona out at second to 2b, caught stealing Corona out at second base Upheld 5/4 at #21 Arizona Arizona B6 Garen Caulfield Nick Dugan White stole second Summerhill stole second White safe at second base Upheld 5/10 vs. Arizona Stanford B6 Garen Caulfield Nick Dugan White stole second White safe at second base Upheld 5/10 vs. Arizona State Stanford T5 Isaiah Jackson Ryan Speshyock Jackson hit by pitch Jackson hit by pitch Jackson hit by pitch Upheld 5/16 at UCLA Stanford T4 Brandon Luke Jewett Larson grounded out to sup the middle Larson out at first base Overturned 5/17 at UCLA Stanford T4 Drone Stanford B7 Roch Cholowsky Kassis Thomas Cholowsky singled to third base, bunt Corb bunt at first base Overturned 5/17 at UCLA Stanford T4 Cort MacDonald Michael Barnett Cobb grounded out to third base, bunt  | 4/16 vs. Sacramento State       | Sacramento State    | В3     | Owen Cobb       | Jasper Nelson    | Cobb singled to third base   | Cobb safe at first base                       | Upheld     |  |  |  |  |  |
| 4/21 vs. #16 Oregon Oregon 79 Jeffery Heard Toran O'Harran Neville out at second c to ss, caught stealing Neville out at second base Upheld 4/26 vs. California Stanford 77 Nico Button Trevor Moore Button singled up the middle; Gwynn advanced to second; Handron advanced to third Gwynn safe at second Upheld 4/27 vs. California Stanford 86 Cort MacDonald Trevor Moore Button singled up the middle; Gwynn advanced to second; Handron advanced to third Gwynn safe at second Upheld 4/27 vs. California Stanford 86 Cort MacDonald Trey Newmann MacDonald singled to left center; Cobb advanced to second, out at second c for 2b, caught stealing Corona out at second of to 2b Cobb out at second second overturned 5/4 at #21 Arizona Arizona 85 Blake McDonald Christian Lim Corona out at second c to 2b, caught stealing Corona out at second base Upheld 5/4 at #21 Arizona Stanford 86 Mason White Kassius Thomas Summerhill stole second Stanford 86 Mason White Kassius Thomas Summerhill stole second Corona out at second Corona out at second base Upheld 5/5 at #21 Arizona Stanford 86 Garen Caulfield Nick Dugan White stole second White safe at second base Upheld 5/3 out Arizona Stanford 86 Garen Caulfield Nick Dugan White stole second White safe at second base Upheld 5/10 vs. Arizona State Stanford 15 Isaiah Jackson Ryan Speshyock Jackson hit by pitch Jackson hit by pitch Jackson hit by pitch Jackson hit by pitch Upheld 5/16 at UCLA Stanford 14 Brandon Larson Luke Jewett Larson grounded out to su pthe middle Larson out at first base Overturned 5/17 at UCLA Stanford 17 Owen Cobb Michael Barnett Cobb grounded out to third base, bunt Cobb out at first base Overturned 5/17 at UCLA Stanford 17 Owen Cobb Michael Barnett Cobb grounded out to third base, bunt Cobb out at first base Upheld MacDonald out at fir | 4/20 vs. #16 Oregon             | Oregon              | T8     | Carter Garate   | Ben Reimers      | Boettcher out at second c to ss, caught stealing   | Boettcher out at second base                  | Overturned |  |  |  |  |  |
| 4/21 vs. #16 Oregon Oregon T9 Jeffery Heard Toran O'Harran Neville out at second c to ss, caught stealing Neville out at second base Upheld 4/26 vs. California Stanford T7 Nico Button Trevor Moore Button singled up the middle; Gwynn advanced to second; Handron advanced to third Gwynn safe at second Upheld 4/27 vs. California B3 Ethan Hott Ian May Hott reached on a fielder's choice to first base, RBI; Cobb scored Cobb safe at home Upheld 4/28 vs. California Stanford B6 Cort MacDonald Trey Newmann MacDonald singled to left center; Cobb advanced to second, out at second c to 2b Cobb out at second c to 2b; A at #21 Arizona Arizona B5 Blake McDonald Christian Lim Corona out at second c to 2b; Caught stealing Corona out at second base Upheld 5/4 at #21 Arizona Stanford B6 Mason White Kassius Thomas Summerhill stolle second White sole at first base Upheld 5/5 at #21 Arizona Stanford B6 Garen Caulfield Nick Dugan White stole second White stole second White safe at second base Upheld 5/10 vs. Arizona State Stanford T5 Isaiah Jackson Ryan Speshyock Jackson hit by pitch Jackson hit by pitch Upheld 5/16 at UCLA Stanford T8 Jacob Tobias Trevor Moore Tobias homered to center field, 3 RBI; McLain scored; Vu scored Tobias passed McClain on base paths Upheld 5/16 at UCLA Stanford T4 Brandon Larson Lluke Jewett Larson grounded out to sup the middle second Cobb out at second base Overturned 5/17 at UCLA Stanford T4 Cort MacDonald Michael Barnett Cobb grounded out to third base, bunt Cobb out at first base Overturned 5/17 at UCLA Stanford T4 Cort MacDonald Michael Barnett MacDonald out at first pto 2b to 1b   | 4/20 vs. #16 Oregon             | Oregon              | B8     | Charlie Saum    | Bradley Mullan   |  | Saum safe at first base                       | Upheld     |  |  |  |  |  |
| 4/26 vs. California Stanford T7 Nico Button Trevor Moore Button singled up the middle; Gwynn advanced to second; Handron advanced to third Gwynn safe at second Upheld 4/27 vs. California B3 Ethan Hott Ian May Hott reached on a fielder's choice to first base, RBI; Cobb scored Cobb safe at home Upheld 4/28 vs. California Stanford B6 Cort MacDonald Trey Newmann MacDonald singled to left center; Cobb advanced to second, out at second of to 2b Cobb out at second Dese Upheld 5/4 at #21 Arizona Arizona B5 Blake McDonald Christian Lim Corona out at second to 2b, caught stealing Corona out at second base Upheld 5/4 at #21 Arizona Stanford B6 Mason White Kassius Thomas Summerhill stole second Summerhill safe at second base Upheld 5/4 at #21 Arizona Stafe Stanford B6 Garen Caulfield Nick Dugan White stole second White second White safe at second base Upheld 5/10 vs. Arizona State Stanford T5 Isaiah Jackson Ryan Speshyock Jackson hit by pitch Jackson hit by pitch UCAA Stanford T8 Jacob Tobias Trevor Moore Tobias homered to center field, 3 RBI; McLain scored; Vu scored Tobias passed McClain on base paths Upheld 5/16 at UCLA Stanford T4 Brandon Larson Like Jewett Larson grounded out to ss up the middle Larson out at first base Overturned 5/17 at UCLA Stanford T2 Owen Cobb Michael Barnett Cobb grounded out to third base, bunt Cobb out at first base Overturned 5/17 at UCLA Stanford T4 Stanford T4 Gort MacDonald Michael Barnett Cobb grounded out to third base, bunt   | 4/21 vs. #16 Oregon             | Oregon              | B1     | Jimmy Nati      | Kevin Seitter    | Nati popped up to 2b; Hott safe at third; MacDonald safe at second                       | Hott safe at third & MacDonald safe at second | Upheld     |  |  |  |  |  |
| 4/27 vs. California California B3 Ethan Hott Ian May Hott reached on a fielder's choice to first base, RBI; Cobb scored Cobb safe at home Upheld 4/28 vs. California Stanford B6 Cort MacDonald Trey Newmann MacDonald singled to left center; Cobb advanced to second, out at second cf to 2b Cobb out at second Description of the Arizona Arizona B5 Blake McDonald Christian Lim Corona out at second to 2b, caught stealing Corona out at second base Upheld 5/4 at #21 Arizona Stanford B6 Mason White Kassius Thomas Summerhill stole second Summerhill safe at second base Upheld 5/3 at #21 Arizona Arizona T7 Owen Cobb Clark Candiotti Cobb singled to third base, bunt Cobb safe at first base Upheld 5/3 at #21 Arizona State Stanford B6 Garen Caulfield Nick Dugan White stole second White safe at second base Upheld 5/10 vs. Arizona State Stanford T5 Isaiah Jackson Ryan Speshyock Jackson hit by pitch Jackson hit by pitch UCA Stanford T8 Jacob Tobias Trevor Moore Tobias homered to center field, 3 RBI; McLain scored; Vu scored Tobias passed McClain on base paths Upheld 5/16 at UCLA Stanford T4 Brandon Larson Like Jewett Larson grounded out to ss up the middle Larson out at first base Overturned 5/17 at UCLA Stanford T2 Owen Cobb Michael Barnett Cobb grounded out to third base, bunt Cobb out at first base Overturned 5/17 at UCLA Stanford T4 Stanford T4 Oven Cobb Michael Barnett Cobb grounded out to third base, bunt MacDonald out at first base Overturned 5/17 at UCLA Stanford T4 Stanford T4 Oven Cobb Michael Barnett Cobb grounded out to third base, bunt MacDonald out at first base Upheld Cobb out at first base Upheld Michael Barnett MacDonald out at first p to 2b to 1b  | 4/21 vs. #16 Oregon             | Oregon              | T9     | Jeffery Heard   | Toran O'Harran   | Neville out at second c to ss, caught stealing   | Neville out at second base                    | Upheld     |  |  |  |  |  |
| 4/28 vs. California Stanford B6 Cort MacDonald Trey Newmann MacDonald singled to left center; Cobb advanced to second, out at second of to 2b Cobb out at second Overturned 5/4 at #21 Arizona Arizona B5 Blake McDonald Christian Lim Corona out at second c to 2b, caught stealing Corona out at second base Upheld 5/4 at #21 Arizona Stanford B6 Mason White Kassius Thomas Summerhill stole second Summerhill safe at second base Upheld 5/6 at #21 Arizona Arizona T7 Owen Cobb Clark Candiotti Cobb singled to third base, bunt Cobb safe at first base Upheld 5/5 at #21 Arizona State Stanford B6 Garen Caulfield Nick Dugan White stole second White stole second White safe at second base Upheld 5/10 vs. Arizona State Stanford T5 Isaiah Jackson Ryan Speshyock Jackson hit by pitch Jackson hit by pitch Jackson hit by pitch Upheld 5/10 vs. Arizona State Stanford T8 Jacob Tobias Trevor Moore Tobias homered to center field, 3 RBi; McLain scored; Vu scored Tobias passed McClain on base paths Upheld 5/16 at UCLA Stanford T4 Brandon Larson Luke Jewett Larson grounded out to ss up the middle 5/17 at UCLA Stanford T2 Owen Cobb Michael Barnett Cobb grounded out to third base, bunt Cobb out at first base Overturned 5/17 at UCLA Stanford T4 Cort MacDonald Michael Barnett Cobb grounded out at first base, Upheld Stanford T4 Stanford T4 Over MacDonald Michael Barnett Cobb grounded out at first base Upheld Stanford T4 Stanford T4 Over MacDonald Michael Barnett Cobb grounded out at first base Upheld Stanford T4 Upheld Stanford T4 Over MacDonald Michael Barnett Cobb grounded out at first base Upheld Stanford T4 Upheld Stanford T4 Over MacDonald Michael Barnett Cobb grounded out at first base Upheld Stanford T4 Uph | 4/26 vs. California             | Stanford            | T7     | Nico Button     | Trevor Moore     | Button singled up the middle; Gwynn advanced to second; Handron advanced to third        | Gwynn safe at second                          | Upheld     |  |  |  |  |  |
| 5/4 at #21 Arizona Arizona B5 Blake McDonald Christian Lim Corona out at second to 2b, caught stealing Corona out at second base Upheld 5/4 at #21 Arizona Stanford B6 Mason White Kassius Thomas Summerhill stole second Summerhill safe at second base Upheld 5/5 at #21 Arizona Arizona T7 Owen Cobb Clark Candiotti Cobb singled to third base, bunt Cobb safe at first base Upheld 5/5 at #21 Arizona State Stanford B6 Garen Caulfield Nick Dugan White stole second White safe at second base Upheld 5/10 xs. Arizona State Stanford T5 Isaiah Jackson Ryan Speshyock Jackson hit by pitch Jackson hit by pitch Jackson hit by pitch Jackson hit by pitch Upheld 5/12 xs. Arizona State Stanford T8 Jackson Tobias Trevor Moore Tobias homered to center field, 3 RBI; McLain scored; Vu scored Tobias passed McClain on base paths Upheld 5/16 at UCLA Stanford T4 Brandon Larson Luke Jewett Larson grounded out to sup the middle Larson out at first base Overturned 5/17 at UCLA Stanford T2 Owen Cobb Michael Barnett Cobb grounded out to third base, bunt Cobb out at first base Overturned 5/17 at UCLA Stanford T4 Cort MacDonald Michael Barnett MacDonald out at first p to 2b to 1b  | 4/27 vs. California             | California          | В3     | Ethan Hott      | lan May          | Hott reached on a fielder's choice to first base, RBI; Cobb scored                       | Cobb safe at home                             | Upheld     |  |  |  |  |  |
| 5/4 at #21 Arizona Stanford B6 Mason White Kassius Thomas Summerhill stole second Summerhill safe at second base Upheld 5/4 at #21 Arizona Arizona T7 Owen Cobb Clark Candiotti Cobb singled to third base, bunt Cobb safe at first base Upheld 5/5 at #21 Arizona Stanford B6 Garen Caulfield Nick Dugan White stole second White safe at second base Upheld 5/10 vs. Arizona State Stanford T5 Isaiah Jackson Ryan Speshyock Jackson hit by pitch Jackson hit by pitch Jackson hit by pitch Upheld 5/12 vs. Arizona State Stanford T8 Jacob Tobias Trevor Moore Tobias homered to center field, 3 RBI; McLain scored; Vu scored Tobias passed McClain on base paths Upheld 5/16 at UCLA Stanford T4 Brandon Larson Luke Jewett Larson grounded out to ss up the middle Larson quat at first base Overturned 5/17 at UCLA Stanford T2 Owen Cobb Michael Barnett Cobb grounded out to third base, bunt Cobb out at first base Overturned 5/17 at UCLA Stanford T4 Cort MacDonald Michael Barnett MacDonald out at first p to 2b to 1b  | 4/28 vs. California             | Stanford            | B6     | Cort MacDonald  | Trey Newmann     | MacDonald singled to left center; Cobb advanced to second, out at second cf to 2b        | Cobb out at second                            | Overturned |  |  |  |  |  |
| 5/4 at #21 Arizona Arizona T7 Owen Cobb Clark Candiotti Cobb singled to third base, bunt Cobb safe at first base Upheld 5/5 at #21 Arizona Stanford B6 Garen Caulfield Nick Dugan White stole second White safe at second base Upheld 5/10 vs. Arizona State Stanford T5 Isaiah Jackson Ryan Speshyock Jackson hit by pitch Jackson hit by pitch Jackson hit by pitch Upheld 5/12 vs. Arizona State Stanford T8 Jacob Tobias Trevor Moore Tobias homered to center field, 3 RBI; McLain scored; Vu scored Tobias passed McClain on base paths Upheld 5/16 at UCLA Stanford T4 Brandon Larson Luke Jewett Larson grounded out to ss up the middle Larson out at first base Upheld 5/17 at UCLA Stanford T2 Owen Cobb Michael Barnett Cobb grounded out to third base, bunt Cobb out at first base Upheld 5/17 at UCLA Stanford T4 Cort MacDonald Michael Barnett MacDonald out at first p to 2 bt to 1b   | 5/4 at #21 Arizona              | Arizona             | B5     | Blake McDonald  | Christian Lim    | Corona out at second c to 2b, caught stealing  | Corona out at second base                     | Upheld     |  |  |  |  |  |
| 5/5 at #21 Arizona Stanford B6 Garen Caulfield Nick Dugan White sole second White sole at second base Upheld 5/10 vs. Arizona State Stanford T5 Isaiah Jackson Ryan Speshyock Jackson hit by pitch Jackson hit by pitch Jackson hit by pitch Upheld 5/12 vs. Arizona State Stanford T8 Jacob Tobias Trevor Moore Tobias homered to center field, 3 RBI; McLain scored; Vu scored Tobias passed McClain on base paths Upheld 5/16 at UCLA Stanford T4 Brandon Larson Luke Jewett Larson grounded out to ss up the middle Larson out at first base Upheld 5/16 at UCLA Stanford B7 Roch Cholowsky Kassius Thomas Cholowsky singled to third base Cholowsky safe at first base Overturned 5/17 at UCLA Stanford T4 Over MacDonald Michael Barnett MacDonald out at first p to 2b to 1b MacDonald out at first base Upheld MacDonald out at first base Upheld  | 5/4 at #21 Arizona              | Stanford            | B6     | Mason White     | Kassius Thomas   | Summerhill stole second  | Summerhill safe at second base                | Upheld     |  |  |  |  |  |
| 5/10 vs. Arizona State Stanford T5 Isaiah Jackson Ryan Speshyock Jackson hit by pitch Jackson hit by pitch Upheld 5/12 vs. Arizona State Stanford T8 Jacob Tobias Trevor Moore Tobias homered to center field, 3 RBI; McLain scored; Vu scored Tobias passed McClain on base paths Upheld 5/16 at UCLA Stanford T4 Brandon Larson Luke Jewett Larson grounded out to ss up the middle Larson out at first base Upheld 5/16 at UCLA Stanford B7 Roch Cholowsky Kassius Thomas Cholowsky singled to third base Cholowsky safe at first base Overturned 5/17 at UCLA Stanford T4 Over MacDonald Michael Barnett MacDonald out at first p to 2b to 1b MacDonald out at first base Upheld MacDonald out at fir | 5/4 at #21 Arizona              | Arizona             | T7     | Owen Cobb       | Clark Candiotti  | Cobb singled to third base, bunt   | Cobb safe at first base                       | Upheld     |  |  |  |  |  |
| 5/12 vs. Arizona State Stanford T8 Jacob Tobias Trevor Moore Tobias homered to center field, 3 RBI; McLain scored; Vu scored Tobias passed McClain on base paths Upheld 5/16 at UCLA Stanford T4 Brandon Larson Luke Jewett Larson grounded out to ss up the middle Larson out at first base Upheld 5/16 at UCLA Stanford B7 Roch Cholowsky Kassius Thomas Cholowsky singled to third base Cholowsky safe at first base Overturned 5/17 at UCLA Stanford T2 Owen Cobb Michael Barnett Cobb grounded out to third base, bunt Cobb out at first base Upheld MacDonald out at first base Upheld Upheld Stanford T4 Cort MacDonald Michael Barnett MacDonald out at first p to 2b to 1b  | 5/5 at #21 Arizona              | Stanford            | B6     | Garen Caulfield | Nick Dugan       | White stole second   | White safe at second base                     | Upheld     |  |  |  |  |  |
| 5/16 at UCLA Stanford T4 Brandon Larson Luke Jewett Larson grounded out to ss up the middle Larson out at first base Upheld 5/16 at UCLA Stanford B7 Roch Cholowsky Kassius Thomas Cholowsky singled to third base Cholowsky safe at first base Overturned 5/17 at UCLA Stanford T2 Owen Cobb Michael Barnett Cobb grounded out to third base, bunt Cobb out at first base Overturned 5/17 at UCLA Stanford T4 Cort MacDonald Michael Barnett MacDonald out at first p to 2b to 1b MacDonald out at first base Upheld  | 5/10 vs. Arizona State          | Stanford            | T5     | Isaiah Jackson  | Ryan Speshyock   | Jackson hit by pitch   | Jackson hit by pitch                          | Upheld     |  |  |  |  |  |
| 5/16 at UCLA Stanford B7 Roch Cholowsky Kassius Thomas Cholowsky singled to third base Cholowsky safe at first base Overturned 5/17 at UCLA Stanford T2 Owen Cobb Michael Barnett Cobb grounded out to third base, bunt Cobb out at first base Overturned 5/17 at UCLA Stanford T4 Cort MacDonald Michael Barnett MacDonald out at first p to 2b to 1b MacDonald out at first base Upheld  | 5/12 vs. Arizona State          | Stanford            | T8     | Jacob Tobias    | Trevor Moore     | Tobias homered to center field, 3 RBI; McLain scored; Vu scored                          | Tobias passed McClain on base paths           | Upheld     |  |  |  |  |  |
| 5/17 at UCLA Stanford T2 Owen Cobb Michael Barnett Cobb grounded out to third base, bunt Cobb out at first base Overturned<br>5/17 at UCLA Stanford T4 Cort MacDonald Michael Barnett MacDonald out at first p to 2b to 1b MacDonald out at first base Upheld  | 5/16 at UCLA                    | Stanford            | T4     | Brandon Larson  | Luke Jewett      | Larson grounded out to ss up the middle  | Larson out at first base                      | Upheld     |  |  |  |  |  |
| 5/17 at UCLA Stanford T2 Owen Cobb Michael Barnett Cobb grounded out to third base, bunt Cobb out at first base Overturned<br>5/17 at UCLA Stanford T4 Cort MacDonald Michael Barnett MacDonald out at first p to 2b to 1b MacDonald out at first base Upheld  | 5/16 at UCLA                    | Stanford            | В7     | Roch Cholowsky  | Kassius Thomas   | Cholowsky singled to third base  | Cholowsky safe at first base                  | Overturned |  |  |  |  |  |
| 5/17 at UCLA Stanford T4 Cort MacDonald Michael Barnett MacDonald out at first p to 2b to 1b MacDonald out at first base Upheld  | 5/17 at UCLA                    | Stanford            |        | Owen Cobb       | Michael Barnett  | Cobb grounded out to third base, bunt  | Cobb out at first base                        | Overturned |  |  |  |  |  |
| FIG. 1018 DO Don Most Tray on Most Standard to DC out at account of to the co. O.D.D. University of the co. O.D. University of the co. O.D.D. University of the co. O.D. University  | 5/17 at UCLA                    | Stanford            |        | Cort MacDonald  | Michael Barnett  |  | MacDonald out at first base                   | Upheld     |  |  |  |  |  |
| D/17 AL UGLA UGLA UGLA BD DEAN WEST I PEVOT MOOPE WEST SINGIEO TO KY, DUT AT SECONO PITO ID TO SS, Z KBI, HOIMAN SCOPEO, UNDIOWSKY SCOPED WEST OUT AT SECONO DASE UDNEID   | 5/17 at UCLA                    | UCLA                | В6     | Dean West       | Trevor Moore     | West singled to RF, out at second rf to 1b to ss, 2 RBI; Holman scored; Cholowsky scored | West out at second base                       | Upheld     |  |  |  |  |  |

STANFORD CHALLENGES (18) UPHELD: 15 OVERTURNED: 3
OPPONENT CHALLENGES (27) UPHELD: 25 OVERTURNED: 2



42 CHRIS IIAN LIIVI FR | LHP | 5-10 | 193 | Nashville, Tenn. | Montgomery Bell Acad

# **CAREER HIGHS**

| IP: | 8.0 vs. Washington State, 4/6/24 | HR: | 2 vs. Arizona State, 5/11/24           |
|-----|----------------------------------|-----|--|
| H:  | 9 vs. #16 Oregon, 4/20/24        | BB: | 6 vs. Arizona State, 5/21/24           |
| R:  | 8 vs. #16 Oregon, 4/20/24        | SO: | 11 vs. Creighton, 3/24/24              |
| ER: | 8 vs. #16 Oregon, 4/20/24        | NP: | 110 (2x), last: at #21 Arizona, 5/4/24 |

# FULL BIO AT GOSTANFORD.COM

### LIM NOTES

Start will be his 15th of the season and of his career ... ranks sixth in the Pac-12 in strikeouts per nine innings (10.05) and sixth in strikeouts (86)

### CAREER ACCOLADES

Pac-12 All-Conference (2024) ... two-time Pac-12 Pitcher of the Week (March 4, 2024, March 25, 2024)

# AS A FRESHMAN (2024)

First career start came vs. Cal State Fullerton (Feb. 16) ... struck out six over 4 1/3 innings vs. Penn State (Feb. 24) ... named Pac-12 Pitcher of the Week after tossing six shutout innings while allowing three hits with 10 strikeouts to earn his first career victory at Rice (March 2) ... struck out six over 4 1/3 innings in a no-decision at Washington ... tossed a career-best seven innings, allowing one run on three hits with six strikeouts, to earn the victory vs. USC (March 16) ... struck out a career-best 11 batters over 6 1/3 scoreless innings vs. Creighton (March 24) to earn his second career Pac-12 Pitcher of the Week honor ... allowed three runs over six innings with five strikeouts in a no-decision at Utah (March 30) ... carried a no-hitter, facing just one over the minimum, through 7 1/3 innings vs. Washington State (April 6), ultimately tossing a career-high eight innings and allowing one run on two hits and a walk while striking out gift ... struck out nine over seven innings vs. No. 16 Oregon (April 20) ... earned the victory over California after tossing seven innings and allowing three runs with three strikeouts (April 27)

# PRIOR TO STANFORD

2023 graduate of Montgomery Bell Academy in Nashville, Tenn. ... Tennessee State Pitcher of the Year (2023) ... two-time All-State (2022-23) ... three-time All-Region (2021-23) ... ranked No. 5 left-handed pitcher in Tennessee (No. 13 player overall) according to Perfect Game

# PERSONAL

Son of Mikyung Kim and Paul Lim ... father played baseball at Yale

|              | 2024 GAME LOG            |    |    |     |      |    |    |    |    |    |    |    |    |     |       |     |    |       |      |
|--------------|--------------------------|----|----|-----|------|----|----|----|----|----|----|----|----|-----|-------|-----|----|-------|------|
| DATE         | OPPONENT                 | GS | QS | DEC | IP   | Н  | R  | ER | BB | SO | 2B | 3B | HR | HBP | SCORE | W-L | SV | ERA   | NP   |
| Feb 16, 2024 | Cal State Fullerton (G2) | *  |    | L   | 1.2  | 4  | 3  | 3  | 1  | 2  | 4  | 0  | 0  | 0   | 6-15  | 0-1 | 0  | 16.20 | 46   |
| Feb 24, 2024 | Penn State               | *  |    | L   | 4.1  | 3  | 4  | 4  | 2  | 6  | 0  | 0  | 1  | 3   | 2-13  | 0-2 | 0  | 10.50 | 86   |
| Mar 2, 2024  | at Rice                  | *  | \$ | W   | 6.0  | 3  | 0  | 0  | 1  | 10 | 1  | 0  | 0  | 0   | 8-2   | 1-2 | 0  | 5.25  | 97   |
| Mar 9, 2024  | at Washington            | *  |    | ND  | 4.1  | 6  | 2  | 2  | 1  | 6  | 3  | 0  | 1  | 1   | 4-2   | 1-2 | 0  | 4.96  | 78   |
| Mar 16, 2024 | USC                      | *  | \$ | W   | 7.0  | 3  | 1  | 1  | 2  | 6  | 0  | 0  | 0  | 0   | 7-1   | 2-2 | 0  | 3.86  | 97   |
| Mar 24, 2024 | Creighton                | *  | \$ | ND  | 6.1  | 3  | 0  | 0  | 2  | 11 | 1  | 1  | 0  | 0   | 2-8   | 2-2 | 0  | 3.03  | 95   |
| Mar 30, 2024 | at Utah                  | *  | \$ | ND  | 6.0  | 6  | 3  | 3  | 2  | 5  | 0  | 0  | 0  | 1   | 13-6  | 2-2 | 0  | 3.28  | 109  |
| Apr 6, 2024  | Washington State         | *  | \$ | W   | 8.0  | 2  | 1  | 1  | 1  | 8  | 1  | 0  | 0  | 0   | 3-1   | 3-2 | 0  | 2.89  | 102  |
| Apr 13, 2024 | at #5 Oregon State       | *  |    | L   | 4.2  | 3  | 2  | 2  | 5  | 4  | 1  | 0  | 0  | 1   | 1-3   | 3-3 | 0  | 2.98  | 110  |
| Apr 20, 2024 | #16 Oregon               | *  |    | L   | 7.0  | 9  | 8  | 8  | 2  | 9  | 1  | 1  | 1  | 2   | 5-17  | 3-4 | 0  | 3.90  | 107  |
| Apr 27, 2024 | California               | *  | \$ | W   | 7.0  | 7  | 3  | 3  | 2  | 3  | 3  | 0  | 1  | 0   | 15-6  | 4-4 | 0  | 3.90  | 99   |
| May 4, 2024  | at #21 Arizona           | *  |    | L   | 5.0  | 7  | 3  | 3  | 4  | 5  | 2  | 1  | 0  | 0   | 0-5   | 4-5 | 0  | 4.01  | 110  |
| May 11, 2024 | Arizona State            | *  |    | L   | 5.0  | 8  | 5  | 5  | 5  | 5  | 1  | 0  | 2  | 0   | 1-10  | 4-6 | 0  | 4.35  | 101  |
| May 21, 2024 | vs. Arizona State        | *  |    | ND  | 4.2  | 2  | 2  | 2  | 6  | 6  | 1  | 0  | 0  | 1   | 8-7   | 4-6 | 0  | 4.32  | 100  |
| Totals       | 14 Appearances           | 14 | 6  |     | 77.0 | 66 | 37 | 37 | 36 | 86 | 19 | 3  | 6  | 9   | 75-96 | 4-6 | 0  | 4.32  | 1337 |

| L           | LIM'S 2024 RUN SUPPORT (STARTS ONLY) |     |     |     |     |     |     |     |     |     |     |  |  |  |  |
|-------------|--------------------------------------|-----|-----|-----|-----|-----|-----|-----|-----|-----|-----|--|--|--|--|
| RUNS SCORED | 0                                    | 1   | 2   | 3   | 4   | 5   | 6   | 7   | 8   | 9   | 10+ |  |  |  |  |
| GAMES       | 1                                    | 2   | 2   | 1   | 1   |     | 1   | 1   | 2   | 0   | 2   |  |  |  |  |
| LIM W-L     | 0-1                                  | 0-2 | 0-1 | 1-0 | 0-0 | 0-1 | 0-1 | 1-0 | 1-0 | 0-0 | 1-0 |  |  |  |  |
| TEAM W-L    | 0-1                                  | 0-2 | 0-2 | 1-0 | 1-0 | 0-1 | 0-1 | 1-0 | 2-0 | 0-0 | 2-0 |  |  |  |  |

|       | CAREER STATS |   |   |     |    |    |     |     |    |      |    |    |    |    |    |    |    |    |     |       |    |     |    |     |     |
|-------|--------------|---|---|-----|----|----|-----|-----|----|------|----|----|----|----|----|----|----|----|-----|-------|----|-----|----|-----|-----|
| YEAR  | ERA          | W | L | APP | GS | CG | SHO | CBO | SV | IP   | Н  | R  | ER | BB | SO | 2B | 3B | HR | BF  | B/AVG | WP | HBP | BK | SFA | SHA |
| 2024  | 4.32         | 4 | 6 | 14  | 14 | 0  | 0   | 0   | 0  | 77.0 | 66 | 37 | 37 | 36 | 86 | 19 | 3  | 6  | 331 | .234  | 5  | 9   | 1  | 3   | 1   |
| TOTAL | 4.32         | 4 | 6 | 14  | 14 | 0  | 0   | 0   | 0  | 77.0 | 66 | 37 | 37 | 36 | 86 | 19 | 3  | 6  | 331 | .234  | 5  | 9   | 1  | 3   | 1   |



# 28 MATT SCOTT

SO | RHP | 6-7 | 247 | Redding, Conn. | Joel Barlow

# **CAREER HIGHS**

| IP: | 8.0 vs. Utah, 3/26/23      | HR: | 3 at #25 Oregon, 4/15/23 |
|-----|----------------------------|-----|--------------------------|
| H:  | 10 vs. California, 4/26/24 | BB: | 6 at Utah, 3/29/24       |
| R:  | 8 at #21 Arizona, 5/3/24   | SO: | 12 at Rice, 3/1/24       |
| ER: | 7 at #21 Arizona, 5/3/24   | NP: | 115 vs. USC, 3/15/24     |

### FULL BIO AT GOSTANFORD.COM

#### SCOTT NOTES

Start will be his 15th of the season and 27th of his career ... Stanford is 12-14 in his 26 career starts ... has struck out a Pac-12-best 101 batters over 15 appearances (14 starts) and 76 innings on the season to rank 29th nationally ... averaging 11.96 strikeouts per nine innings to place second in the conference and 31st in the nation

### CAREER ACCOLADES

Perfect Game Freshman All-America second team (2023) ... Two-time Pac-12 Pitcher of the Week (March 27, 2023; March 11, 2024)

### AS A SOPHOMORE (2024)

Baseball America Preseason All-America third team ... Pac-12 Preseason All-Conference ... Pac-12 Pitcher of the Week (March 11) ... got the Opening Day start and struck out nine batters in a loss to Cal State Fullerton (Feb. 16) ... struck out a career-best 12 batters and allowed just one hit over six-plus innings in a victory at Rice (March 1) ... named Pac-12 Pitcher of the Week after earning the victory in Stanford's Pac-12 opener at Washington, throwing seven innings and allowing one run on three hits while striking out nine (March 8) ... quality start with six strikeouts over 6 2/3 innings vs. USC (March 15) ... fourth consecutive quality start after tossing seven innings and allowing three runs with seven strikeouts vs. Creighton (March 23) ... carried a no-hitter through 5 2/3 innings before ultimately allowing an unearned run on one hit and three walks with nine strikeouts over six innings in a no-decision vs. Washington State (April 5) ... struck out nine over six innings at No. 5 Oregon State (April 12) ... earned the victory against No. 16 Oregon after striking out seven batters over five innings (April 19) ... got the victory against California after working 5 1/3 innings with three strikeouts (April 26)

# AS A FRESHMAN (2023) • PAC-12 CHAMPIONS

Perfect Game Freshman All-America second team ... Pac-12 Pitcher of the Week (March 27) ... went 5-5 with 62 strikeouts over 67 innings and 24 appearances, including 12 starts, while earning one save ... averaged 8.33 strikeouts per game and limited the opposition to a .227 average against ... surrendered just 59 hits and finished third in the Pac-12 in hits allowed per nine innings (7.93) ... 3-3 with a 5.49 ERA and 36 strikeouts over 41 innings and 11 appearances, including eight starts, in Pac-12 play ... earned the victory in his collegiate debut after throwing two scoreless innings with three strikeouts at Cal State Fullerton (Feb. 18) ... first career save after logging three strikeouts in two innings vs. Rice (Feb. 24) ... struck out five over 12/3 innings to earn the victory vs. Rice (Feb. 25) ... two scoreless innings with a pair of strikeouts vs. CSU Bakersfield (March 4) ... struck out five over three innings in his first career start at USC (March 11) ... earned the victory in a quality start over Oregon State after allowing one run on five hits and a walk over six innings with six strikeouts (March 18) ... tossed eight shutout innings while allowing three hits and three walks with six strikeouts to post a victory over Utah (March 26) and earn Pac-12 Pitcher of the Week honors ... struck out a season-best seven batters over 5 2/3 innings in a victory at California (April 7) ... made two starts in elimination games during the Stanford Regional as the Cardinal beat Cal State Fullerton (June 4) and #25 Texas A&M (June 5) - the latter being a winner-take-all game for the regional title ... allowed one run over three innings in the start vs. #25 Texas A&M (June 5) ... was invited to training camp with the 2023 USA Collegiate National Team

### PRIOR TO STANFORD

2022 graduate of Joel Barlow High School in Redding, Conn. ... Guided Joel Barlow to Class M state championship (2022) ... Gatorade Player of the Year (2022) ... Connecticut Player of the Year (2022) ... Topranked player coming out of Connecticut according to Perfect Game (No. 40 overall right-handed pitcher in the nation) ... Max Preps All-American (2022) ... Four-time All-State first team (2019-22) ... Southwest Conference MVP (2022) ... Four-time All-State first team (2019-22) ... O.38 ERA with 156 strikeouts as a senior ... Competed with Dirtbags Baseball (Nc) on the club circuit ... Perfect Game Tournament All-American (2019) ... Competed in the Prospect Development Pipeline League for USA Baseball

### PERSONAL

Son of Sandra and Andrew Scott ... Has two sisters, Allison and Laura, and two brothers, Andrew and Will

# SCOTT'S 2024 RUN SUPPORT (STARTS ONLY)

| RUNS SCORED | 0   | 1   | 2   | 3   | 4   | 5   | 6   | 7   | 8   | 9   | 10÷ |
|-------------|-----|-----|-----|-----|-----|-----|-----|-----|-----|-----|-----|
| GAMES       | 1   | 1   | 2   | 2   | 1   | 2   | 1   | 0   | 2   | 0   | 1   |
| SCOTT W-L   | 0-2 | 0-1 | 0-2 | 1-1 | 0-1 | 0-1 | 1-0 | 0-0 | 1-1 | 0-0 | 1-0 |
| TEAM W-L    | 0-2 | 0-1 | 0-2 | 1-1 | 0-1 | 1-1 | 1-0 | 0-0 | 1-1 | 0-0 | 1-0 |

|               | 2023 GAME LOG  DATE OPPONENT GS OS DEC IP H R ER RR SO 2R 3R HR HRP SCORE W-I SV FRA NP |    |    |     |      |    |    |    |    |    |    |    |    |     |         |     |    |      |      |
|---------------|---|----|----|-----|------|----|----|----|----|----|----|----|----|-----|---------|-----|----|------|------|
| DATE          | OPPONENT  | GS | QS | DEC | IP   | Н  | R  | ER | BB | SO | 2B | 3B | HR | HBP | SCORE   | W-L | SV | ERA  | NP   |
| Feb 18, 2023  | at Cal State Fullerton  |    |    | W   | 2.0  | 0  | 0  | 0  | 3  | 3  | 0  | 0  | 0  | 0   | 7-5     | 1-0 | 0  | 0.00 | 34   |
| Feb 24, 2023  | Rice  |    |    | S   | 2.0  | 0  | 0  | 0  | 0  | 3  | 0  | 0  | 0  | 0   | 6-3     | 1-0 | 1  | 0.00 | 24   |
| Feb 25, 2023  | Rice (G2)   |    |    | W   | 1.2  | 1  | 0  | 0  | 0  | 5  | 0  | 0  | 0  | 0   | 7-4     | 2-0 | 1  | 0.00 | 25   |
| Mar 4, 2023   | Cal State Bakersfield   |    |    | ND  | 2.0  | 0  | 0  | 0  | 0  | 2  | 0  | 0  | 0  | 0   | 8-4     | 2-0 | 1  | 0.00 | 33   |
| Mar 11, 2023  | at USC (G2)   | *  |    | ND  | 3.0  | 3  | 4  | 3  | 1  | 5  | 1  | 0  | 1  | 0   | 7-10    | 2-0 | 1  | 2.53 | 72   |
| Mar 18, 2023  | Oregon State  | *  | \$ | W   | 6.0  | 5  | 1  | 1  | 1  | 6  | 0  | 0  | 0  | 0   | 8-5     | 3-0 | 1  | 2.16 | 93   |
| Mar 26, 2023  | Utah  | *  | \$ | W   | 8.0  | 3  | 0  | 0  | 3  | 6  | 0  | 0  | 0  | 0   | 5-1     | 4-0 | 1  | 1.46 | 102  |
| Apr 1, 2023   | at Oklahoma   | *  |    | ND  | 4.1  | 3  | 2  | 2  | 5  | 1  | 0  | 0  | 0  | 0   | 5-6     | 4-0 | 1  | 1.86 | 81   |
| Apr 7, 2023   | at California   | *  |    | W   | 5.2  | 3  | 2  | 2  | 3  | 7  | 0  | 0  | 2  | 0   | 18-8    | 5-0 | 1  | 2.08 | 99   |
| Apr 15, 2023  | at #25 Oregon   | *  |    | L   | 5.1  | 8  | 6  | 6  | 1  | 3  | 3  | 0  | 3  | 2   | 1-8     | 5-1 | 1  | 3.15 | 77   |
| Apr 22, 2023  | Washington  | *  |    | L   | 2.1  | 2  | 3  | 3  | 4  | 2  | 0  | 0  | 0  | 0   | 0-9     | 5-2 | 1  | 3.61 | 53   |
| Apr 25, 2023  | California  |    |    | ND  | 1.0  | 0  | 0  | 0  | 0  | 3  | 0  | 0  | 0  | 0   | 6-5     | 5-2 | 1  | 3.53 | 14   |
| Apr 29, 2023  | UCLA  | *  |    | L   | 2.0  | 2  | 3  | 3  | 4  | 2  | 1  | 0  | 0  | 0   | 6-9     | 5-3 | 1  | 3.97 | 57   |
| May 6, 2023   | at #20 Arizona State  | *  |    | ND  | 1.2  | 3  | 4  | 4  | 1  | 1  | 1  | 0  | 1  | 0   | 12-11   | 5-3 | 1  | 4.60 | 40   |
| May 9, 2023   | at Santa Clara  |    |    | ND  | 1.1  | 1  | 1  | 1  | 1  | 1  | 0  | 0  | 0  | 1   | 20-17   | 5-3 | 1  | 4.66 | 30   |
| May 13, 2023  | Arizona   |    |    | ND  | 1.0  | 1  | 0  | 0  | 0  | 1  | 0  | 0  | 0  | 0   | 9-2     | 5-3 | 1  | 4.56 | 12   |
| May 14, 2023  | Arizona   |    |    | ND  | 2.0  | 3  | 2  | 2  | 0  | 1  | 0  | 0  | 1  | 0   | 20-21   | 5-3 | 1  | 4.73 | 29   |
| May 18, 2023  | at Washington State   |    |    | ND  | 4.0  | 6  | 1  | 1  | 1  | 2  | 0  | 1  | 0  | 0   | 7-6     | 5-3 | 1  | 4.55 | 50   |
| May 24, 2023  | vs. California  | *  |    | ND  | 4.1  | 6  | 5  | 3  | 2  | 3  | 3  | 0  | 0  | 0   | 18-10   | 5-3 | 1  | 4.68 | 68   |
| June 4, 2023  | Cal State Fullerton   | *  |    | ND  | 2.0  | 4  | 4  | 3  | 2  | 2  | 1  | 0  | 1  | 0   | 6-5     | 5-3 | 1  | 4.96 | 48   |
| June 5, 2023  | #25 Texas A&M   | *  |    | ND  | 3.0  | 1  | 1  | 1  | 2  | 1  | 0  | 0  | 1  | 0   | 7-1     | 5-3 | 1  | 4.87 | 51   |
| June 10, 2023 | Texas   |    |    | L   | 1.0  | 1  | 2  | 0  | 2  | 1  | 0  | 0  | 0  | 0   | 5-7     | 5-4 | 1  | 4.80 | 24   |
| June 12, 2023 | Texas   |    |    |     | 1.0  | 2  | 1  | 1  | 0  | 1  | 1  | 0  | 0  | 0   | 7-6     | 5-4 | 1  | 4.86 | 22   |
| June 19, 2023 | vs. #21 Tennessee   |    |    | L   | 0.1  | 1  | 2  | 2  | 1  | 0  | 1  | 0  | 0  | 0   | 4-6     | 5-5 | 1  | 5.10 | 14   |
| Totals        | 24 Appearances  | 12 | 2  |     | 67.0 | 59 | 44 | 38 | 37 | 62 | 12 | 1  | 10 | 3   | 199-169 | 5-5 | 1  | 5.10 | 1152 |

|              |                          |    |    |     |      | 20 | 124 G | AME | LOG |     |    |    |    |     |        |     |    |      |      |
|--------------|--------------------------|----|----|-----|------|----|-------|-----|-----|-----|----|----|----|-----|--------|-----|----|------|------|
| DATE         | OPPONENT                 | GS | QS | DEC | IP   | Н  | R     | ER  | BB  | SO  | 2B | 3B | HR | HBP | SCORE  | W-L | SV | ERA  | NP   |
| Feb 16, 2024 | Cal State Fullerton (G1) | *  |    | L   | 5.1  | 4  | 4     | 3   | 1   | 9   | 3  | 0  | 0  | 1   | 0-4    | 0-1 | 0  | 5.06 | 84   |
| Feb 23, 2024 | Penn State               | *  |    | L   | 4.0  | 4  | 4     | 4   | 5   | 7   | 0  | 0  | 2  | 0   | 4-15   | 0-2 | 0  | 6.75 | 95   |
| Mar 1, 2024  | at Rice                  | *  | \$ | W   | 6.0  | 1  | 1     | 1   | 2   | 12  | 0  | 0  | 1  | 0   | 6-2    | 1-2 | 0  | 4.70 | 94   |
| Mar 8, 2024  | at Washington            | *  | \$ | W   | 7.0  | 3  | 1     | 1   | 2   | 9   | 0  | 0  | 1  | 0   | 3-2    | 2-2 | 0  | 3.63 | 99   |
| Mar 15, 2024 | USC                      | *  | \$ | L   | 6.2  | 7  | 3     | 3   | 1   | 6   | 1  | 1  | 0  | 1   | 2-5    | 2-3 | 0  | 3.72 | 115  |
| Mar 23, 2024 | Creighton                | *  | \$ | L   | 7.0  | 5  | 3     | 3   | 2   | 7   | 2  | 1  | 0  | 0   | 2-3    | 2-4 | 0  | 3.75 | 95   |
| Mar 29, 2024 | at Utah                  | *  |    | L   | 4.2  | 4  | 5     | 5   | 6   | 6   | 0  | 0  | 1  | 1   | 5-7    | 2-5 | 0  | 4.43 | 99   |
| Apr 5, 2024  | Washington State         | *  | \$ | ND  | 6.0  | 1  | 1     | 0   | 2   | 9   | 0  | 0  | 0  | 1   | 5-3    | 2-5 | 0  | 3.86 | 112  |
| Apr 12, 2024 | at #5 Oregon State       | *  | \$ | L   | 6.0  | 3  | 3     | 3   | 2   | 9   | 2  | 0  | 1  | 0   | 0-6    | 2-6 | 0  | 3.93 | 109  |
| Apr 19, 2024 | #16 Oregon               | *  |    | W   | 5.0  | 7  | 5     | 5   | 2   | 7   | 2  | 0  | 2  | 0   | 19-7   | 3-6 | 0  | 4.37 | 106  |
| Apr 26, 2024 | California               | *  |    | W   | 5.1  | 10 | 5     | 5   | 2   | 3   | 3  | 0  | 0  | 0   | 8-6    | 4-6 | 0  | 4.71 | 104  |
| May 3, 2024  | at #21 Arizona           | *  |    | L   | 4.1  | 9  | 8     | 7   | 0   | 7   | 5  | 2  | 0  | 0   | 8-12   | 4-7 | 0  | 5.35 | 88   |
| May 10, 2024 | Arizona State            | *  |    | L   | 4.1  | 6  | 5     | 2   | 2   | 5   | 2  | 0  | 2  | 1   | 1-13   | 4-8 | 0  | 5.27 | 96   |
| May 16, 2024 | at UCLA                  | *  |    | L   | 3.0  | 5  | 6     | 6   | 4   | 4   | 1  | 0  | 0  | 1   | 3-8    | 4-9 | 0  | 5.79 | 89   |
| May 21, 2024 | vs. Arizona State        |    |    | ND  | 1.1  | 1  | 2     | 2   | 3   | 1   | 0  | 0  | 0  | 0   | 8-7    | 4-9 | 0  | 5.92 | 32   |
| Totals       | 15 Appearances           | 14 | 6  |     | 76.0 | 70 | 56    | 50  | 36  | 101 | 21 | 4  | 10 | 6   | 74-100 | 4-9 | 0  | 5.92 | 1417 |

|       |      |   |    |     |    |    |     |     |    |       | (   | CAREER | STATS | ;  |     |    |    |    |     |       |    |     |    |     |     |
|-------|------|---|----|-----|----|----|-----|-----|----|-------|-----|--------|-------|----|-----|----|----|----|-----|-------|----|-----|----|-----|-----|
| YEAR  | ERA  | W | L  | APP | GS | CG | SHO | CBO | SV | IP    | Н   | R      | ER    | BB | SO  | 2B | 3B | HR | BF  | B/AVG | WP | HBP | BK | SFA | SHA |
| 2023  | 5.10 | 5 | 5  | 24  | 12 | 0  | 0   | 0   | 1  | 67.0  | 59  | 44     | 38    | 37 | 62  | 12 | 1  | 10 | 306 | .227  | 13 | 3   | 0  | 5   | 1   |
| 2024  | 5.92 | 4 | 9  | 15  | 14 | 0  | 0   | 0   | 0  | 76.0  | 70  | 56     | 50    | 36 | 101 | 21 | 4  | 10 | 340 | .239  | 8  | 6   | 0  | 3   | 2   |
| ΤΠΤΔΙ | 5 54 | 9 | 14 | 39  | 26 | Π  | Π   | Π   | 1  | 143 N | 129 | 100    | 88    | 73 | 163 | 33 | 5  | 20 | 646 | 233   | 21 | 9   | Π  | 8   | 3   |



# **25 NICK DUGAN**

SO | RHP | 6-2 | 202 | Eureka, Calif. | St. Bernard's Academy

# **CAREER HIGHS**

| IP: | 6.0 vs. #25 Oregon, 5/25/23               | HR: | 3 (2x), last: #16 Oregon, 4/21/24 |
|-----|---|-----|-----------------------------------|
| H:  | 8 (3x), last: California, 4/28/24         | BB: | 4 (2x), last: #16 Oregon, 4/21/24 |
| R:  | 7 (4x), last: at #5 Oregon State, 4/14/24 | SO: | 7 (2x), last: at Rice, 3/3/24     |
| ER: | 7 (3x), last: at #5 Oregon State, 4/14/24 | NP: | 99 (2x), last: at Rice, 3/3/24    |

### FULL BIO AT GOSTANFORD.COM

### **DUGAN NOTES**

Start will be his 11th of the season and 18th of his career ... Stanford is 10.7 and has averaged 9.82 runs per game in his 17 career starts (167 runs) ... has made seven appearances out of the bullpen this season, recording three saves while allowing 16 runs (15 earned) on 25 hits and 10 walks with 20 strikenuts over 21 inninos.

### **CAREER ACCOLADES**

Stanford Regional All-Regional Team (2023)

### AS A SOPHOMORE (2024)

Earned the victory in his first start of the year vs. Cal State Fullerton, tossing 5 1/3 innings and allowing a run on five hits with five strikeouts (Feb. 18) ... struck out five over five innings in a victory over Penn State (Feb. 25) ... earned the victory after striking out seven in 5 2/3 innings at Rice (March 3) ... converted second career save after tossing the final two scoreless innings with five strikeouts in a 6-3 victory over Cellet in the tree strikeouts at Texas Teach (April 2) ... converted the save in a 3-1 victory over Washington State the cossing a scoreless ninth inning and striking out two batters (April 6) ... no decision after striking out four and allowing three runs over 5 2/3 innings at UCLA (May 17) ... converted the save in an 8-7 victory over Arizona State to open the 2024 Pac-12 Baseball Tournament (May 21)

# AS A FRESHMAN (2023) • PAC-12 CHAMPIONS

Stanford Regional All-Regional Team ... made 24 appearances, including seven starts, compiling a 1-0 record and a 7:30 ERA over 61 2/3 innings ... struck out 63 hitters to average 9:19 strikeouts per game ... made 10 appearances in Pac-12 play, including one start, striking out 23 batters in 19 innings of work ... appeared in four games, making one start, while accumulating a 1-0 record and a 3.75 ERA over 12 innings pitched during the postseason ... stranded 11 of his 19 inherited runners out of the bullpen ... made first career start in his collegiate debut at Cal State Fullerton (Feb. 19) ... two scoreless innings of relief with three strikeouts vs. Rice (Feb. 25) ... struck out seven while allowing one run or two hits while striking out four over four relief innings (April 25) ... tossed six innings while allowing two runs with four strikeouts vs. Oregon (May 25) ... pitched in both elimination games against Cal State Fullerton and No. 25 Texas A&M during Stanford Regional, tossing 3 2/3 innings in each (June 4) ... earned first career win against the Titans and a save against the Aggies while striking out Six against Texas A&M (June 4)

# PRIOR TO STANFORD

2022 graduate of St. Bernard's High School in Eureka, Calif. ... Guided St. Bernard's to CIF a Division 5 state championship (2022) ... Rated seventh-best right-handed high school pitcher in California according to Perfect Game (No. 17 overall player in California) ... St. Bernard's Team MVP (2022)

### PERSONAL

Son of Susan and Eric Dugan ... Has one brother, Joey

# DUGAN'S 2024 RUN SUPPORT (STARTS ONLY)

| RUNS SCORED | 0   | 1   | 2   | 3   | 4   | 5   | 6   | 7   | 8   | 9   | 10÷ |
|-------------|-----|-----|-----|-----|-----|-----|-----|-----|-----|-----|-----|
| GAMES       | 0   | 0   | 3   | 1   | 2   | 0   | 0   | 1   | 1   | 1   | 1   |
| DUGAN W-L   | 0-0 | 0-0 | 0-3 | 0-0 | 2-0 | 0-0 | 0-0 | 0-0 | 0-0 | 1-0 | 0-0 |
| TEAM W-L    | 0-0 | 0-0 | 0-3 | 0-1 | 2-0 | 0-0 | 0-0 | 0-1 | 0-1 | 1-0 | 1-0 |

|               |                        |    |    |     |      | 20 | 23 G | AME | LOG |    |    |    |    |     |         |     |    |       |      |
|---------------|------------------------|----|----|-----|------|----|------|-----|-----|----|----|----|----|-----|---------|-----|----|-------|------|
| DATE          | OPPONENT               | GS | QS | DEC | IP   | Н  | R    | ER  | BB  | SO | 2B | 3B | HR | HBP | SCORE   | W-L | SV | ERA   | NP   |
| Feb 19, 2023  | at Cal State Fullerton | *  |    | ND  | 0.2  | 4  | 5    | 5   | 1   | 1  | 0  | 0  | 1  | 0   | 21-13   | 0-0 | 0  | 67.50 | 36   |
| Feb 21, 2023  | California             |    |    | ND  | 1.2  | 1  | 2    | 0   | 2   | 2  | 0  | 0  | 0  | 0   | 4-8     | 0-0 | 0  | 19.29 | 35   |
| Feb 25, 2023  | Rice                   |    |    | ND  | 2.0  | 2  | 0    | 0   | 1   | 3  | 0  | 0  | 0  | 0   | 7-4     | 0-0 | 0  | 10.38 | 38   |
| Mar 1, 2023   | at Pacific             | *  |    | ND  | 2.0  | 3  | 1    | 1   | 2   | 1  | 0  | 0  | 0  | 0   | 15-5    | 0-0 | 0  | 8.53  | 35   |
| Mar 5, 2023   | Cal State Bakersfield  | *  |    | ND  | 4.0  | 7  | 4    | 4   | 2   | 6  | 1  | 1  | 0  | 0   | 24-9    | 0-0 | 0  | 8.71  | 79   |
| Mar 11, 2023  | at USC                 |    |    | ND  | 2.2  | 1  | 3    | 3   | 3   | 2  | 0  | 0  | 0  | 0   | 7-10    | 0-0 | 0  | 9.00  | 49   |
| Mar 18, 2023  | Oregon State           |    |    | ND  | 2.0  | 2  | 2    | 2   | 1   | 2  | 2  | 0  | 0  | 1   | 8-5     | 0-0 | 0  | 9.00  | 39   |
| Mar 27, 2023  | Utah                   |    |    | ND  | 0.1  | 3  | 1    | 1   | 0   | 0  | 0  | 0  | 0  | 0   | 16-8    | 0-0 | 0  | 9.39  | 11   |
| Mar 30, 2023  | at Oklahoma            | *  |    | ND  | 3.2  | 6  | 7    | 4   | 2   | 1  | 2  | 0  | 2  | 2   | 23-11   | 0-0 | 0  | 9.47  | 86   |
| Apr 7, 2023   | at California          |    |    | ND  | 0.1  | 0  | 0    | 0   | 0   | 0  | 0  | 0  | 0  | 0   | 18-8    | 0-0 | 0  | 9.31  | 2    |
| Apr 10, 2023  | #21 Texas Tech         | *  |    | ND  | 3.0  | 6  | 4    | 4   | 1   | 6  | 1  | 0  | 0  | 1   | 6-4     | 0-0 | 0  | 9.67  | 76   |
| Apr 15, 2023  | at #25 Oregon          |    |    | ND  | 1.2  | 3  | 2    | 2   | 0   | 2  | 1  | 0  | 0  | 0   | 1-8     | 0-0 | 0  | 9.75  | 29   |
| Apr 22, 2023  | Washington             |    |    | ND  | 4.0  | 2  | 1    | 1   | 2   | 7  | 0  | 0  | 0  | 0   | 0-9     | 0-0 | 0  | 8.68  | 65   |
| Apr 25, 2023  | California             |    |    | ND  | 4.0  | 2  | 1    | 1   | 1   | 4  | 0  | 0  | 1  | 0   | 6-5     | 0-0 | 0  | 7.88  | 55   |
| Apr 29, 2023  | UCLA                   |    |    | ND  | 2.1  | 1  | 1    | 1   | 2   | 2  | 0  | 0  | 0  | 0   | 6-9     | 0-0 | 0  | 7.60  | 45   |
| May 6, 2023   | at #20 Arizona State   |    |    | ND  | 1.2  | 5  | 5    | 5   | 2   | 3  | 0  | 0  | 2  | 0   | 12-11   | 0-0 | 0  | 8.50  | 45   |
| May 9, 2023   | at Santa Clara         |    |    | ND  | 3.2  | 2  | 2    | 2   | 1   | 3  | 0  | 0  | 1  | 0   | 20-17   | 0-0 | 0  | 8.17  | 56   |
| May 14, 2023  | Arizona                | *  |    | ND  | 2.0  | 6  | 7    | 7   | 1   | 3  | 1  | 0  | 1  | 1   | 20-21   | 0-0 | 0  | 9.29  | 59   |
| May 20, 2023  | at Washington State    |    |    | ND  | 2.0  | 2  | 0    | 0   | 1   | 2  | 0  | 0  | 0  | 0   | 15-5    | 0-0 | 0  | 8.86  | 27   |
| May 25, 2023  | vs. Oregon             |    |    | ND  | 6.0  | 7  | 2    | 2   | 0   | 4  | 0  | 0  | 0  | 0   | 6-8     | 0-0 | 0  | 8.15  | 85   |
| Jun 4, 2023   | Cal State Fullerton    |    |    | W   | 3.2  | 3  | 1    | 1   | 1   | 0  | 1  | 0  | 0  | 0   | 6-5     | 1-0 | 0  | 7.76  | 42   |
| Jun 4, 2023   | #25 Texas A&M          |    |    | S   | 3.2  | 4  | 0    | 0   | 1   | 6  | 1  | 0  | 0  | 0   | 13-5    | 1-0 | 1  | 7.26  | 68   |
| Jun 12, 2023  | Texas                  | *  |    | ND  | 3.2  | 5  | 3    | 3   | 1   | 2  | 1  | 0  | 0  | 0   | 7-6     | 1-0 | 1  | 7.27  | 72   |
| June 17, 2023 | vs. #1 Wake Forest     | -  |    | ND  | 1.0  | 2  | 1    | 11  | 11  | 11 | 0  | 0  | 0  | 0   | 2-3     | 1-0 | 1  | 7.30  | 23   |
| Totals        | 24 Appearances         | 7  | 0  |     | 61.2 | 79 | 55   | 50  | 29  | 63 | 11 | 1  | 8  | 5   | 263-197 | 1-0 | 1  | 7.30  | 1157 |

|              |                     |    |    |     |      | 20 | 124 G | AME | LOG |    |    |    |    |     |         |     |    |      |      |
|--------------|---------------------|----|----|-----|------|----|-------|-----|-----|----|----|----|----|-----|---------|-----|----|------|------|
| DATE         | OPPONENT            | GS | QS | DEC | IP   | Н  | R     | ER  | BB  | SO | 2B | 3B | HR | HBP | SCORE   | W-L | SV | ERA  | NP   |
| Feb 18, 2024 | Cal State Fullerton | *  |    | W   | 5.1  | 5  | 1     | 1   | 0   | 5  | 0  | 0  | 1  | 0   | 4-1     | 1-0 | 0  | 1.69 | 86   |
| Feb 25, 2024 | Penn State          | *  |    | W   | 5.0  | 5  | 4     | 4   | 3   | 5  | 0  | 1  | 1  | 2   | 9-5     | 2-0 | 0  | 4.35 | 99   |
| Mar 3, 2024  | at Rice             | *  |    | W   | 5.2  | 7  | 3     | 3   | 3   | 7  | 3  | 0  | 0  | 0   | 4-3     | 3-0 | 0  | 4.50 | 99   |
| Mar 10, 2024 | at Washington       | *  |    | L   | 2.1  | 5  | 7     | 7   | 2   | 3  | 3  | 0  | 0  | 1   | 2-9     | 3-1 | 0  | 7.36 | 55   |
| Mar 17, 2024 | USC                 | *  |    | ND  | 3.2  | 4  | 3     | 3   | 2   | 1  | 0  | 0  | 0  | 1   | 8-11    | 3-1 | 0  | 7.36 | 63   |
| Mar 25, 2024 | Creighton           |    |    | S   | 2.0  | 1  | 0     | 0   | 1   | 5  | 1  | 0  | 0  | 1   | 6-3     | 3-1 | 1  | 6.75 | 45   |
| Mar 28, 2024 | at Utah             | *  |    | L   | 5.0  | 6  | 3     | 2   | 1   | 2  | 0  | 1  | 0  | 1   | 2-3     | 3-2 | 1  | 6.21 | 90   |
| Apr 2, 2024  | at Texas Tech       |    |    | ND  | 3.0  | 2  | 0     | 0   | 0   | 3  | 0  | 0  | 0  | 0   | 12-15   | 3-2 | 1  | 5.62 | 39   |
| Apr 6, 2024  | Washington State    |    |    | S   | 1.0  | 0  | 0     | 0   | 1   | 2  | 0  | 0  | 0  | 0   | 3-1     | 3-2 | 2  | 5.45 | 25   |
| Apr 7, 2024  | Washington State    |    |    | L   | 4.1  | 5  | 3     | 2   | 1   | 5  | 2  | 0  | 0  | 1   | 7-9     | 3-3 | 2  | 5.30 | 73   |
| Apr 14, 2024 | at #5 Oregon State  |    |    | ND  | 5.0  | 8  | 7     | 7   | 4   | 4  | 0  | 0  | 3  | 0   | 11-10   | 3-3 | 2  | 6.17 | 97   |
| Apr 21, 2024 | #16 Oregon          | *  |    | ND  | 3.2  | 8  | 5     | 5   | 4   | 4  | 1  | 0  | 3  | 0   | 10-7    | 3-3 | 2  | 6.65 | 89   |
| Apr 28, 2024 | California          |    |    | ND  | 4.2  | 8  | 5     | 5   | 1   | 1  | 2  | 1  | 0  | 1   | 4-7     | 3-3 | 2  | 6.93 | 86   |
| May 5, 2024  | at #21 Arizona      | *  |    | L   | 5.0  | 4  | 3     | 2   | 2   | 5  | 1  | 1  | 0  | 0   | 2-7     | 3-4 | 2  | 6.63 | 97   |
| May 12, 2024 | Arizona State       | *  |    | ND  | 4.0  | 7  | 5     | 5   | 1   | 3  | 2  | 0  | 1  | 2   | 7-16    | 3-4 | 2  | 6.94 | 88   |
| May 17, 2024 | at UCLA             | *  |    | ND  | 5.2  | 5  | 3     | 3   | 1   | 4  | 1  | 0  | 0  | 0   | 3-8     | 3-4 | 2  | 6.75 | 75   |
| May 21, 2024 | vs. Arizona State   |    |    | S   | 1.0  | 1  | 1     | 1   | 2   | 0  | 0  | 0  | 0  | 0   | 8-7     | 3-4 | 3  | 6.78 | 22   |
| Totals       | 17 Appearances      | 10 | 0  |     | 66.1 | 81 | 53    | 50  | 29  | 59 | 16 | 4  | 9  | 10  | 102-122 | 3-4 | 3  | 6.78 | 1228 |

|       |      |   |   |     |    |    |     |     |    |       | (   | CAREER | STATS | }  |     |    |    |    |     |       |    |     |    |     |     |
|-------|------|---|---|-----|----|----|-----|-----|----|-------|-----|--------|-------|----|-----|----|----|----|-----|-------|----|-----|----|-----|-----|
| YEAR  | ERA  | W | L | APP | GS | CG | SHO | CBO | SV | IP    | Н   | R      | ER    | BB | SO  | 2B | 3B | HR | BF  | B/AVG | WP | HBP | BK | SFA | SHA |
| 2023  | 7.30 | 1 | 0 | 24  | 7  | 0  | 0   | 0   | 1  | 61.2  | 79  | 55     | 50    | 29 | 63  | 11 | 1  | 8  | 295 | .312  | 10 | 5   | 1  | 4   | 4   |
| 2024  | 6.78 | 3 | 4 | 17  | 10 | 0  | 0   | 0   | 3  | 66.1  | 81  | 53     | 50    | 29 | 59  | 16 | 4  | 9  | 312 | .301  | 4  | 10  | 0  | 2   | 2   |
| TOTAL | 7.03 | 4 | 4 | 41  | 17 | Ο  | Π   | Ω   | 4  | 128.0 | 160 | 108    | 100   | 58 | 122 | 27 | 5  | 17 | 607 | .307  | 14 | 15  | 1  | 6   | 6   |

|                  | STAR   | TING I | PITC | HER SI | JMN | IARY  |   |
|------------------|--|--------|------|--------|-----|-------|---|
| STARTER          | LAST START (DEC-IP-H-R-ER-HR-BB-K)           | GS     | QS   | TM W-L | R   | R/G   | SUPPORT HIGH SUPPORT LOW                                      |
| Nick Dugan       | 5/17 at UCLA (ND-5.2-5-3-3-0-1-4)            | 10     | 0    | 4-6    | 51  | 5.10  | 10, 4/21 vs. #16 Oregon 2 (3x), last: 5/5 at #21 Arizona      |
| Nathan Fleischli | 2/19 vs. UNLV (ND-1.0-3-4-4-0-1-0)           | 1      | 0    | 0-1    | 8   | 8.00  | 8, 2/19 vs. UNLV 8, 2/19 vs. UNLV                             |
| Aidan Keenan     | 4/1 at Texas Tech (ND-1.0-1-1-0-3-0)         | 2      | 0    | 0-2    | 9   | 4.50  | 9, 4/1 at Texas Tech 0, 3/5 at California                     |
| Christian Lim    | 5/21 vs. Arizona State (ND-4.2-2-2-0-6-6)    | 14     | 6    | 7-7    | 75  | 5.36  | 15, 4/27 vs. California 0, 5/4 at #21 Arizona                 |
| Trevor Moore     | 2/26 vs. San Jose State (ND-4.2-4-3-0-0-1-4) | 1      | 0    | 1-0    | 9   | 9.00  | 9, 2/26 vs. San Jose State 9, 2/26 vs. San Jose State         |
| Toran O'Harran   | 4/14 at #5 Oregon State (ND-2.0-3-2-2-0-0-5) | 1      | 0    | 1-0    | 11  | 11.00 | 11, 4/14 at #5 Oregon State 11, 4/14 at #5 Oregon State       |
| Matt Scott       | 5/16 at UCLA (L-3.0-5-6-6-0-4-4)             | 14     | 6    | 5-9    | 66  | 4.71  | 19, 4/19 vs. #16 Oregon 0 (2x), last: 4/12 at #5 Oregon State |
| Ryan Speshyock   | 5/18 at UCLA (ND-4.0-4-3-3-0-2-5)            | 5      | 0    | 1-4    | 27  | 5.40  | 12, 4/16 vs. Sacramento State 1, 4/8 vs. Arizona              |
| Joey Volchko     | 5/22 vs. #6 Oregon State (W-6.0-2-0-0-0-4-9) | 6      | 2    | 3-3    | 37  | 6.17  | 12, 4/2 at Texas Tech 2, 5/22 vs. #6 Oregon State             |
| TOTALS           | 13-23 RECORD                                 | 54     | 14   | 22-32  | 293 | 5.43  |   |

| BULLPEN SI       | UMMARY (RELIEF APPEARANCES (                | INLY)  |
|------------------|---|--------|
| STARTER          | LAST APP (DEC-IP-H-R-ER-HR-BB-K)            | RI/RS  |
| Jaden Bruno      | 5/18 at UCLA (ND-0.2-2-2-2-1-0-1)           | 3/2    |
| Nick Dugan       | 5/21 vs. Arizona State (S-1.0-1-1-0-2-0)    | 9/4    |
| Nathan Fleischli | 5/10 vs. Arizona State (ND-1.0-1-1-1-1-0)   | 8/8    |
| Aidan Keenan     | 3/10 at Washington (ND-1.2-0-0-0-3-1)       | 2/1    |
| Trevor Moore     | 5/22 vs. #6 Oregon State (ND-2.1-1-1-0-1-1) | 27/14  |
| Gavin Nalu       | 2/23 vs. Penn State (ND-0.1-0-3-3-0-2-1)    | 0/0    |
| Toran O'Harran   | 5/22 vs. #6 Oregon State (S-0.2-0-0-0-0-0)  | 34/11  |
| Ben Reimers      | 5/18 at UCLA (ND-0.1-2-3-3-0-1-0)           | 26/18  |
| Charlie Saum     | 5/17 at UCLA (ND-0.1-0-0-0-0-1)             | 2/0    |
| Matt Scott       | 5/21 vs. Arizona State (ND-1.1-1-2-2-0-3-1) | 1/0    |
| Ryan Speshyock   | 5/13 at California (L-2.1-3-3-3-1-2-5)      | 11/4   |
| Kassius Thomas   | 5/18 at UCLA (ND-1.0-1-0-0-0-1-2)           | 15/5   |
| Joey Volchko     | 5/5 at #21 Arizona (ND-0.2-2-4-4-0-1-0)     | 14/8   |
| TOTALS           | 9-9 RECORD. 13 SAVE                         | 152/75 |

| STARTING PITCHERS GAME LOG<br># of starters used QS era W-L IP H R ER HR BB SO |                  |                                   |              |                    |                 |              |   |                 |                 |               |                  |                |      |                          | PEN GAM          | E LOC |                 |                  |          |    |                  |                  |
|--|------------------|-----------------------------------|--------------|--------------------|-----------------|--------------|---|-----------------|-----------------|---------------|------------------|----------------|------|--------------------------|------------------|-------|-----------------|------------------|----------|----|------------------|------------------|
| # <b>OF STARTERS U</b> 9 Dugan, Fleischl                                       |                  | <b>QS ERA</b><br>m 14 5.62        | W-L<br>13-23 | <u>IP</u><br>250.0 | <b>H</b><br>239 | <b>R</b> 171 |   | <b>ER</b><br>56 | <b>HR</b><br>26 | <b>BB</b> 122 | <b>SO</b><br>291 | BULLPEN TOTALS |      |                          | IP H<br>23.0 254 | 1     | <b>R</b><br>207 | <b>ER</b><br>188 | HR<br>36 |    | <b>BB</b><br>168 | <u>SO</u><br>222 |
|  | , ,              | iii 14 5.62<br>Speshyock, Volchko | 13-23        | 200.0              | 239             | 1/1          |   | 00              | 20              | 122           | 291              |                |      | 1.09 9-9-13 2            | 23.0 204         | +     | 207             | 100              | 30       |    | 00               | 222              |
| 1. 101001 0, 0 1101  | 11 011, 00011, 1 | pooriyook, voionko                |              |                    |                 |              |   |                 |                 |               |                  | # RELIEVERS    | DATE | OPPONENT                 | DEC              | IP    | Н               | R                | ER       | HR | BB               | SO               |
| STARTER  | DATE             | OPPONENT                          | QS           | DEC                | IP              | Н            | R | ER              | HR              | BB            | SO               | 3              | 2/16 | Cal State Fullerton (G1) |                  | 3.2   | 1               | 0                | 0        | 0  | 0                | 7                |
| Matt Scott   | 2/16             | Cal State Fullerton (G1)          |              | L                  | 5.1             | 4            | 4 | 3               | 0               | 1             | 9                | 5              | 2/16 | Cal State Fullerton (G2  | ) ND             | 7.1   | 11              | 12               | 12       | 2  | 5                | 11               |
| Christiam Lim  | 2/16             | Cal State Fullerton (G2)          |              | L                  | 1.2             | 4            | 3 | 3               | 0               | 1             | 2                | 4              | 2/18 | Cal State Fullerton      | S                | 3.2   | 2               | 0                | 0        | 0  | 4                | 3                |
| Nick Dugan   | 2/18             | Cal State Fullerton               |              | W                  | 5.1             | 5            | 1 | 1               | 1               | 0             | 5                | 4              | 2/19 | UNLV                     | L                | 8.0   | 13              | 6                | 6        | 0  | 3                | 7                |
| Nathan Fleischli   | 2/19             | UNLV                              |              | ND                 | 1.0             | 3            | 4 | 4               | 0               | 1             | 0                | 5              | 2/23 | Penn State               | ND               | 5.0   | 9               | 11               | 11       | 0  | 12               | 7                |
| Matt Scott   | 2/23             | Penn State                        |              | L                  | 4.0             | 4            | 4 | 4               | 2               | 5             | 7                | 2              | 2/24 | Penn State               | ND               | 2.2   | 8               | 9                | 9        | 2  | 0                | 2                |
| Christian Lim  | 2/24             | Penn State                        |              | L                  | 4.1             | 3            | 4 | 4               | 1               | 2             | 6                | 2              | 2/25 | Penn State               | ND               | 4.0   | 2               | 1                | 1        | 0  | 6                | 4                |
| Nick Dugan   | 2/25             | Penn State                        |              | W                  | 5.0             | 5            | 4 | 4               | 1               | 3             | 5                | 3              | 2/26 | San Jose State           | W                | 4.1   | 4               | 1                | 1        | 1  | 0                | 4                |
| Trevor Moore   | 2/26             | San Jose State                    |              | ND                 | 4.2             | 4            | 3 | 0               | 0               | 1             | 4                | 3              | 3/1  | at Rice                  | S                | 3.0   | 1               | 1                | 1        | 0  | 7                | 3                |
| Matt Scott   | 3/1              | at Rice                           | *            | W                  | 6.0             | 1            | 1 | 1               | 1               | 2             | 12               | 2              | 3/2  | at Rice                  | ND               | 3.0   | 1               | 2                | 2        | 1  | 2                | 3                |
| Christian Lim  | 3/2              | at Rice                           | *            | W                  | 6.0             | 3            | 0 | 0               | 0               | 1             | 10               | 2              | 3/3  | at Rice                  | S                | 3.1   | 0               | 0                | 0        | 0  | 2                | 3                |
| Nick Dugan   | 3/3              | at Rice                           |              | W                  | 5.2             | 7            | 3 | 3               | 0               | 3             | 7                | 3              | 3/5  | at California            | ND               | 6.0   | 3               | 2                | 0        | 0  | 2                | 7                |
| Aidan Keenan   | 3/5              | at California                     |              | L                  | 2.0             | 1            | 3 | 3               | 0               | 3             | 4                | 2              | 3/8  | at Washington            | S                | 2.0   | 3               | 1                | 1        | 0  | 1                | 2                |
| Matt Scott   | 3/8              | at Washington                     | *            | W                  | 7.0             | 3            | 1 | 1               | 1               | 2             | 9                | 2              | 3/9  | at Washington            | W/S              | 4.2   | 1               | 0                | 0        | 0  | 0                | 6                |
| Christian Lim  | 3/9              | at Washington                     |              | ND                 | 4.1             | 6            | 2 | 2               | 1               | 1             | 6                | 4              | 3/10 | at Washington            | ND               | 5.2   | 5               | 2                | 2        | 0  | 9                | 3                |
| Nick Dugan   | 3/10             | at Washington                     |              | L                  | 2.1             | 5            | 7 | 7               | 0               | 2             | 3                | 1              | 3/15 | USC                      | ND               | 2.1   | 1               | 2                | 2        | 0  | 3                | 2                |
| Matt Scott   | 3/15             | USC                               | *            | L                  | 6.2             | 7            | 3 | 3               | 0               | 1             | 6                | 1              | 3/16 | USC                      | ND               | 2.0   | 1               | 0                | 0        | 0  | 1                | 0                |
| Christian Lim  | 3/16             | USC                               | *            | W                  | 7.0             | 3            | 1 | 1               | 0               | 2             | 6                | 5              | 3/17 | USC                      | L                | 5.1   | 8               | 8                | 4        | 1  | 4                | 6                |
| Nick Dugan   | 3/17             | USC                               |              | ND                 | 3.2             | 4            | 3 | 3               | 0               | 2             | 1                | 1              | 3/23 | Creighton                | ND               | 2.0   | 1               | 0                | 0        | 0  | 0                | 1                |
| Matt Scott   | 3/23             | Creighton                         | *            | L                  | 7.0             | 5            | 3 | 3               | 0               | 2             | 7                | 3              | 3/24 | Creighton                | L                | 2.2   | 8               | 8                | 8        | 0  | 3                | 2                |
| Christian Lim  | 3/24             | Creighton                         | *            | ND                 | 6.1             | 3            | 0 | 0               | 0               | 2             | 11               | 2              | 3/25 | Creighton                | W/S              | 5.0   | 3               | 1                | 1        | 0  | 1                | 9                |
| Joey Volchko   | 3/25             | Creighton                         |              | ND                 | 4.0             | 2            | 2 | 2               | 0               | 3             | 7                | 2              | 3/28 | at Utah                  | ND               | 3.0   | 0               | 0                | 0        | 0  | 1                | 2                |
| Nick Dugan   | 3/28             | at Utah                           |              | L                  | 5.0             | 6            | 3 | 2               | 0               | 1             | 2                | 3              | 3/29 | at Utah                  | ND               | 3.1   | 4               | 2                | 2        | 0  | 3                | 3                |
| Matt Scott   | 3/29             | at Utah                           |              | L                  | 4.2             | 4            | 5 | 5               | 1               | 6             | 6                | 2              | 3/30 | at Utah                  | W                | 5.0   | 6               | 3                | 3        | 1  | 1                | 4                |
| Christian Lim  | 3/30             | at Utah                           | *            | ND                 | 6.0             | 6            | 3 | 3               | 0               | 2             | 5                | 3              | 4/1  | at Texas Tech            | L                | 9.0   | 10              | 9                | 9        | 4  | 5                | 10               |
| Aidan Keenan   | 4/1              | at Texas Tech                     |              | ND                 | 1.0             | 1            | 1 | 1               | 0               | 3             | 0                | 4              | 4/2  | at Texas Tech            | ND               | 5.2   | 6               | 6                | 6        | 1  | 4                | 5                |
| Joey Volchko   | 4/2              | at Texas Tech                     |              | L                  | 2.1             | 7            | 9 | 9               | 2               | 5             | 1                | 2              | 4/5  | Washington State         | W                | 3.0   | 2               | 2                | 2        | 0  | 4                | 8                |
| Matt Scott   | 4/5              | Washington State                  | *            | ND                 | 6.0             | 1            | 1 | 0               | 0               | 2             | 9                | 1              | 4/6  | Washington State         | S                | 1.0   | 0               | 0                | 0        | 0  | 1                | 2                |
| Christian Lim  | 4/6              | Washington State                  | *            | W                  | 8.0             | 2            | 1 | 1               | 0               | 1             | 8                | 4              | 4/7  | Washington State         | L                | 8.0   | 11              | 7                | 6        | 1  | 5                | 9                |
| Joey Volchko   | 4/7              | Washington State                  |              | ND                 | 3.0             | 5            | 2 | 2               | 0               | 1             | 5                | 2              | 4/8  | Arizona                  | ND               | 5.0   | 4               | 8                | 6        | 1  | 5                | 1                |
| Ryan Speshyock   | 4/8              | Arizona                           |              | L                  | 3.0             | 4            | 4 | 4               | 1               | 0             | 2                | 2              | 4/12 | at #5 Oregon State       | ND               | 2.0   | 2               | 3                | 3        | 0  | 4                | 3                |
| Matt Scott   | 4/12             | at #5 Oregon State                | *            | L                  | 6.0             | 3            | 3 | 3               | 1               | 2             | 9                | 2              | 4/13 | at #5 Oregon State       | ND               | 3.1   | 2               | 1                | 1        | 1  | 7                | 3                |
| Christian Lim  | 4/13             | at #5 Oregon State                |              | L                  | 4.2             | 3            | 2 | 2               | 0               | 5             | 4                | 4              | 4/14 | at #5 Oregon State       | W/S              | 7.0   | 9               | 8                | 8        | 4  | 5                | 4                |
| Toran O'Harran   | 4/14             | at #5 Oregon State                |              | ND                 | 2.0             | 3            | 2 | 2               | 0               | 0             | 5                | 3              | 4/16 | Sacramento State         | W                | 4.2   | 6               | 5                | 3        | 0  | 1                | 4                |
| Ryan Speshyock   | 4/16             | Sacramento State                  |              | ND                 | 4.1             | 4            | 3 | 2               | 1               | 2             | 3                | 2              | 4/19 | #16 Oregon               | ND               | 4.0   | 5               | 2                | 2        | 1  | 0                | 7                |
| Matt Scott   | 4/19             | #16 Oregon                        |              | W                  | 5.0             | 7            | 5 | 5               | 2               | 2             | 7                | 2              | 4/20 | #16 Oregon               | ND               | 2.0   | 7               | 9                | 8        | 2  | 2                | 2                |
| Christian Lim  | 4/20             | #16 Oregon                        |              | L                  | 7.0             | 9            | 8 | 8               | 1               | 2             | 9                | 2              | 4/21 | #16 Oregon               | W/S              | 5.1   | 4               | 2                | 2        | 1  | 3                | 1                |
| Nick Dugan   | 4/21             | #16 Oregon                        |              | ND                 | 3.2             | 8            | 5 | 5               | 3               | 4             | 4                | 2              | 4/23 | at Santa Clara           | ND               | 4.2   | 5               | 1                | 1        | 0  | 5                | 4                |
| Ryan Speshyock   | 4/23             | at Santa Clara                    | -            | L                  | 3.1             | 0            | 3 | 1               | 0               | 4             | 3                | 2              | 4/26 | California               | S                | 3.2   | 4               | 1                | 1        | 0  | 3                | 7                |
| Matt Scott   | 4/26             | California                        |              | W                  | 5.1             | 10           | 5 | 5               | 0               | 2             | 3                | 1              | 4/27 | California               | ND               | 2.0   | 3               | 3                | 3        | 2  | 0                | 1                |
| Christian Lim  | 4/27             | California                        | *            | W                  | 7.0             | 7            | 3 | 3               | 1               | 2             | 3                | 4              | 4/28 | California               | ND               | 7.2   | 13              | 6                | 6        | 1  | 4                | 6                |
| Ryan Speshyock   | 4/28             | California                        |              | L                  | 1.1             | 2            | 1 | 1               | 0               | 1             | 3                | 3              | 4/30 | Santa Clara              | S                | 3.0   | 5               | 5                | 3        | 0  | 2                | 0                |
| Joey Volchko   | 4/30             | Santa Clara                       | *            | W                  | 6.0             | 1            | 1 | 0               | 0               | 0             | 11               | 4              | 5/3  | at #21 Arizona           | ND               | 3.2   | 5               | 4                | 4        | 0  | 5                | 3                |
| Matt Scott   | 5/3              | at #21 Arizona                    | -            | L                  | 4.1             | 9            | 8 | 7               | 0               | 0             | 7                | 1              | 5/4  | at #21 Arizona           | ND               | 3.0   |                 | 2                | 1        | 0  | 3                | 2                |
| Christian Lim  | 5/4              | at #21 Arizona                    | -            | L                  | 5.0             | 7            | 3 | 3               | 0               | 4             | 5                | 2              | 5/5  | at #21 Arizona           | ND               | 3.0   | 4               | 4                | 0        | 0  | 1                | 1                |
| Nick Dugan   | 5/5              | at #21 Arizona                    | -            | L                  | 5.0             | 4            | 3 | 2               | 0               | 2             | 5                | 3              | 5/10 | Arizona State            | ND               | 4.2   | 7               | 8                | 8        | 1  | 5                | 3                |
| Matt Scott   | 5/10             | Arizona State                     |              | L                  | 4.1             | 6            | 5 | 2               | 2               | 2             | 5                | 3              | 5/11 | Arizona State            | ND               | 4.0   | 6               | 5                | 5        | 1  | 2                | 3                |
| Christian Lim  | 5/11             | Arizona State                     |              | L                  | 5.0             | 8            | 5 | 5               | 2               | 5             | 5                | 3              | 5/12 | Arizona State            | L                | 5.0   | 12              | 11               | 11       | 4  | 2                | 5                |
| Nick Dugan   | 5/12             | Arizona State                     |              | ND                 | 4.0             | I            | 5 | 5               | 1               | 1             | 3                | 2              | 5/13 | at California            | L                | 3.0   | 4               | 3                | 3        | 1  | 2                | 6                |
| Joey Volchko   | 5/13             | at California                     | -            | ND                 | 5.0             | 5            | 2 | 2               | 0               | 4             | 4                | 2              | 5/16 | at UCLA                  | ND               | 5.0   | 1               | 2                | 2        | 0  | 5                | 7                |
| Matt Scott   | 5/16             | at UCLA                           |              | L                  | 3.0             | 5            | 6 | 6               | 0               | 4             | 4                | 2              | 5/17 | at UCLA                  | L                | 2.1   | 7               | 5                | 5        | 0  | 1                | 3                |
| Nick Dugan   | 5/17             | at UCLA                           |              | ND                 | 5.2             | 5            | 3 | 3               | 0               | 1             | 4                | 4              | 5/18 | at UCLA                  | L                | 4.0   | 7               | 7                | 7        | 1  | 4                | 5                |
| Ryan Speshyock   | 5/18             | at UCLA                           |              | ND                 | 4.0             | 4            | 3 | 3               | 0               | 2             | 5                | 4              | 5/21 | vs. Arizona State        | W/S              | 4.1   | 4               | 5                | 5        | 1  | 7                | 5                |
| Christian Lim  | 5/21             | vs. Arizona State                 |              | ND                 | 4.2             | 2            | 2 | 2               | 0               | 6             | 6                | 2              | 5/22 | vs. #6 Oregon State      | S                | 3.0   | 1               | 1                | 1        | 0  | 1                | 1                |
| Joey Volchko   | 5/22             | vs. #6 Oregon State               | *            | W                  | 6.0             | 2            | 0 | 0               | 0               | 4             | 9                |                |      |                          |                  |       |                 |                  |          |    |                  |                  |

| INI. SCH       | DEN BRUNO               |    |     |     |   |   |    |    |    | PIIC | HFK2.    | GAKE |        | EARANCES<br>ATHAN FLEISCHLI |
|----------------|-------------------------|----|-----|-----|---|---|----|----|----|------|----------|------|--------|-----------------------------|
| #23 JA<br>2024 | OPPONENT                | GS | DEC | IP  | Н | R | ER | HR | BB | SO   | BF       | NP   | 2020   | OPPONENT                    |
| 2/23           | Penn State              |    | ND  | 1.0 | 1 | 0 | 0  | 0  | 2  | 2    | 6        | 23   | 2/15   | Cal State Fullert           |
| /11            | Arizona State           |    | ND  | 2.0 | 1 | 0 | 0  | 0  | 0  | 1    | 7        | 24   | 2/18   | at Santa Clara              |
| /13            | at California           |    | ND  | 0.2 | 1 | 0 | 0  | 0  | 0  | 1    | 3        | 12   | 2/22   | vs. #6 Texas Tec            |
| /18            | at UCLA                 |    | ND  | 0.2 | 2 | 2 | 2  | 1  | 0  | 1    | 4        | 13   | 2/23   | vs. Tennessee               |
| 710            | at oobt                 |    | 110 | 0.2 | - | - | -  | •  | ٠  |      |          | 10   | 2/28   | Grand Canyon                |
| ‡25 NIC        | CK DUGAN                |    |     |     |   |   |    |    |    |      |          |      | 3/1    | Grand Canyon                |
| 2023           | OPPONENT                | GS | DEC | IP  | Н | R | ER | HR | BB | SO   | BF       | NP   | 3/6    | Kansas State                |
| 2/19           | at Cal State Fullerton  | *  | ND  | 0.2 | 4 | 5 | 5  | 1  | 1  | 1    | 7        | 36   | 3/8    | Kansas State                |
| 1/21           | California              |    | ND  | 1.2 | 1 | 2 | Ō  | 0  | 2  | 2    | 9        | 35   | ""     |                             |
| 1/25           | Rice (G2)               |    | ND  | 2.0 | 2 | 0 | Ō  | Ō  | 1  | 3    | 8        | 38   | 2021   | OPPONENT                    |
| 1/1            | at Pacific              | *  | ND  | 2.0 | 3 | 1 | 1  | Ō  | 2  | 1    | 10       | 35   | 2/27   | Santa Clara                 |
| 3/5            | Cal State Bakersfield   | *  | ND  | 4.0 | 7 | 4 | 4  | Ō  | 2  | 6    | 19       | 79   | 2/28   | at Santa Clara              |
| 1/11           | at USC                  |    | ND  | 2.2 | 1 | 3 | 3  | Ō  | 3  | 2    | 12       | 49   | 3/7    | at San Francisco            |
| 1/18           | Oregon State            |    | ND  | 2.0 | 2 | 2 | 2  | Ō  | 1  | 2    | 10       | 39   | 3/13   | UC Irvine (G2)              |
| 3/27           | Utah                    |    | ND  | 0.1 | 3 | 1 | 1  | Ō  | Ö  | 0    | 4        | 11   |        |                             |
| 3/30           | at Oklahoma             | *  | ND  | 3.2 | 6 | 7 | 4  | 2  | 2  | 1    | 22       | 86   | 2022   | OPPONENT                    |
| 1/7            | at California           |    | ND  | 0.1 | 0 | Ô | Ö  | Ō  | Ō  | Ö    | 1        | 2    | 4/5    | Saint Mary's                |
| 1/10           | #21 Texas Tech          | *  | ND  | 3.0 | 6 | 4 | 4  | Ō  | 1  | 6    | 17       | 76   | 4/10   | Arizona State               |
| 1/15           | at #25 Oregon           |    | ND  | 1.2 | 3 | 2 | 2  | Ō  | Ö  | 2    | 8        | 29   | 4/12   | San Francisco               |
| 1/22           | Washington              |    | ND  | 4.0 | 2 | 1 | 1  | 0  | 2  | 7    | 17       | 65   | 4/22   | vs. Grand Canyo             |
| 1/25           | California              |    | ND  | 4.0 | 2 | 1 | 1  | 1  | 1  | 4    | 15       | 55   | 5/1    | at Washington               |
| 1/29           | UCLA                    |    | ND  | 2.1 | 1 | 1 | 1  | Ö  | 2  | 2    | 9        | 45   | 5/3    | UC Davis                    |
| 5/6            | at #20 Arizona State    |    | ND  | 1.2 | 5 | 5 | 5  | 2  | 2  | 3    | 12       | 45   | 5/10   | at San Francisco            |
| 5/9            | at Santa Clara          |    | ND  | 3.2 | 2 | 2 | 2  | 1  | 1  | 3    | 14       | 56   | 6/4    | #13 Texas State             |
| 5/14           | Arizona                 | *  | ND  | 2.0 | 6 | 7 | 7  | 1  | 1  | 3    | 14       | 59   | 6/11   | Connecticut                 |
| 5/20           | at Washington State     |    | ND  | 2.0 | 2 | Ö | Ö  | Ö  | 1  | 2    | 8        | 27   | 6/18   | vs. #23 Arkansa             |
| 5/25           | vs. Oregon              |    | ND  | 6.0 | 7 | 2 | 2  | Ö  | Ö  | 4    | 25       | 85   | 00     | 201 11 20 711 1101100       |
| 3/4            | Cal State Fullerton     |    | W   | 3.2 | 3 | 1 | 1  | 0  | 1  | Ö    | 15       | 42   | 2024   | OPPONENT                    |
| 6/4            | #25 Texas A&M           |    | S   | 3.2 | 4 | Ö | Ö  | 0  | 1  | 6    | 16       | 68   | 2/16   | Cal State Fullert           |
| 5/12           | Texas                   | *  | ND  | 3.2 | 5 | 3 | 3  | 0  | 1  | 2    | 17       | 72   | 2/19   | UNLV                        |
| 3/17           | vs. #1 Wake Forest      |    | ND  | 1.0 | 2 | 1 | 1  | 0  | 1  | 1    | 6        | 23   | 2/24   | Penn State                  |
| ,, ,,          | vo. In revulto 1 or out |    | 110 | 1.0 | - |   |    | Ü  |    |      | Ü        |      | 4/2    | at Texas Tech               |
| 2024           | OPPONENT                | GS | DEC | IP  | Н | R | ER | HR | BB | SO   | BF       | NP   | 4/20   | #16 Oregon                  |
| 2/18           | Cal State Fullerton     | *  | W   | 5.1 | 5 | 1 | 1  | 1  | 0  | 5    | 21       | 86   | 5/10   | Arizona State               |
| 2/25           | Penn State              | *  | W   | 5.0 | 5 | 4 | 4  | 1  | 3  | 5    | 23       | 99   | 0/10   | All IEGITA OLULO            |
| 3/3            | at Rice                 | *  | W   | 5.2 | 7 | 3 | 3  | Ö  | 3  | 7    | 27       | 99   | #26 SA | IM GAREWAL (PLA             |
| 3/10           | at Washington           | *  | Ĺ   | 2.1 | 5 | 7 | 7  | 0  | 2  | 3    | 15       | 55   | 2023   | OPPONENT                    |
| 3/17           | USC                     | *  | ND  | 3.2 | 4 | 3 | 3  | 0  | 2  | 1    | 18       | 63   | 2/19   | at Texas State              |
| 3/25           | Creighton               |    | S   | 2.0 | 1 | 0 | 0  | 0  | 1  | 5    | 9        | 45   | 2/25   | at Presbyterian             |
| 3/28           | at Utah                 | *  | Ĺ   | 5.0 | 6 | 3 | 2  | 0  | i  | 2    | 22       | 90   | 3/5    | at Louisiana Tec            |
| 1/2            | at Texas Tech           |    | ND  | 3.0 | 2 | 0 | 0  | 0  | Ö  | 3    | 11       | 39   | 3/10   | at Saint Louis              |
| 1/6            | Washington State        |    | S   | 1.0 | 0 | 0 | 0  | 0  | 1  | 2    | 5        | 25   | 3/20   | at Butler                   |
| 17             | Washington State        |    | Ĺ   | 4.1 | 5 | 3 | 2  | 0  | 1  | 5    | 21       | 73   | 3/25   | at Houston                  |
| 1/14           | at #5 Oregon State      |    | ND  | 5.0 | 8 | 7 | 7  | 3  | 4  | 4    | 26       | 97   | 4/2    | at Purdue                   |
| 1/21           | #16 Oregon              | *  | ND  | 3.2 | 8 | 5 | 5  | 3  | 4  | 4    | 21       | 89   | 4/8    | Illinois                    |
| 1/28           | California              |    | ND  | 4.2 | 8 | 5 | 5  | 0  | 1  | 1    | 24       | 86   | 4/14   | at Nebraska                 |
| 5/5            | at #21 Arizona          | *  | L   | 5.0 | 4 | 3 | 2  | 0  | 2  | 5    | 21       | 97   | 4/18   | at NIU                      |
| 1/12           | Arizona State           | *  | ND  | 4.0 | 7 | 5 | 5  | 1  | 1  | 3    | 20       | 88   | 4/23   | Rutgers                     |
| 1/17           | at UCLA                 | *  | ND  | 5.2 | 5 | 3 | 3  | 0  | 1  | 4    | 20<br>22 | 75   | 4/29   | at Michigan Sta             |
| 5/21           | vs. Arizona State       |    | S   | 1.0 | 1 | 1 | 1  | 0  | 2  | 0    | 6        | 22   | 5/6    | Indiana                     |
| 11 6 1         | Va. Al IZUITA STATE     |    | J   | 1.0 | ' | ' | '  | U  | Ĺ  | U    | U        | 22   | 5/13   | at Michigan                 |
|                |                         |    |     |     |   |   |    |    |    |      |          |      | 5/19   | lowa                        |
|                |                         |    |     |     |   |   |    |    |    |      |          |      | 2024   | OPPONENT                    |
|                |                         |    |     |     |   |   |    |    |    |      |          |      |        | DAN KEENAN                  |

| 2020        | UPPUNENI                 | GS            | DEG      | IP OO  | H       | K      | EK     | HK | RR | SU      | RL       | NP        |
|-------------|--------------------------|---------------|----------|--------|---------|--------|--------|----|----|---------|----------|-----------|
| 2/15        | Cal State Fullerton      |               | ND       | 3.0    | 4       | 2      | 2      | 0  | 0  | 1       | 13       | 34        |
| 2/18        | at Santa Clara           |               | ND       | 1.0    | 0       | 0      | 0      | 0  | 0  | 0       | 3        | 6         |
| 2/22        | vs. #6 Texas Tech        |               | ND       | 1.0    | 2       | 0      | 0      | 0  | 0  | 1       | 4        | 12        |
| 2/23        | vs. Tennessee            |               | ND       | 1.0    | 1       | 1      | 0      | 0  | 2  | 2       | 7        | 32        |
| 2/28        | Grand Canyon             |               | ND       | 3.0    | 1       | 0      | 0      | 0  | 2  | 2       | 12       | 42        |
| 3/1         | Grand Canyon             |               | ND       | 0.2    | 0       | 0      | 0      | 0  | 2  | 1       | 4        | 16        |
| 3/6         | Kansas State             | *             | ND       | 1.2    | 1       | 1      | 0      | 0  | 0  | 0       | 6        | 19        |
| 3/8         | Kansas State             | *             | ND       | 2.2    | 0       | 0      | 0      | 0  | 0  | 1       | 9        | 27        |
|             |                          |               |          |        |         |        |        |    |    |         |          |           |
| 2021        | OPPONENT                 | GS            | DEC      | IP     | Н       | R      | ER     | HR | BB | SO      | BF       | NP        |
| 2/27        | Santa Clara              |               | ND       | 1.1    | 1       | 1      | 1      | 0  | 1  | 1       | 6        | 20        |
| 2/28        | at Santa Clara           |               | ND       | 1.0    | 0       | 0      | 0      | 0  | 0  | 0       | 3        | 11        |
| 3/7         | at San Francisco         |               | ND       | 0.1    | 0       | 3      | 3      | 0  | 2  | 0       | 4        | 15        |
| 3/13        | UC Irvine (G2)           |               | ND       | 1.0    | 0       | 0      | 0      | 0  | 0  | 1       | 3        | 8         |
|             |                          |               |          |        |         |        |        |    |    |         |          |           |
| 2022        | OPPONENT                 | GS            | DEC      | IP     | Н       | R      | ER     | HR | BB | SO      | BF       | NP        |
| 4/5         | Saint Mary's             |               | ND       | 1.2    | 1       | 0      | 0      | 0  | 1  | 2       | 7        | 20        |
| 4/10        | Arizona State            |               | ND       | 1.0    | 3       | 2      | 2      | Ō  | Ö  | 1       | 5        | 23        |
| 4/12        | San Francisco            |               | ND       | 0.2    | 2       | 1      | 1      | Ö  | 1  | 2       | 6        | 20        |
| 4/22        | vs. Grand Canyon         |               | ND       | 1.0    | 0       | Ö      | Ö      | 0  | 1  | Ō       | 4        | 14        |
| 5/1         | at Washington            |               | ND       | 1.2    | 1       | 1      | 1      | 0  | i  | 1       | 7        | 33        |
| 5/3         | UC Davis                 |               | ND       | 0.2    | 3       | 3      | 3      | 0  | 2  | Ö       | 7        | 36        |
| 5/10        | at San Francisco         |               | ND       | 0.2    | 2       | 1      | 1      | 0  | 0  | 0       | 4        | 9         |
|             |                          |               |          |        |         |        |        |    | 0  |         | 3        |           |
| 6/4         | #13 Texas State          |               | ND       | 1.0    | 0       | 0      | 0      | 0  | -  | 1       |          | 11        |
| 6/11        | Connecticut              |               | ND       | 2.0    | 3       | 2      | 2      | 0  | 0  | 2       | 9        | 29        |
| 6/18        | vs. #23 Arkansas         |               | ND       | 1.0    | 2       | 2      | 2      | 0  | 1  | 1       | 6        | 19        |
| 2024        | OPPONENT                 | GS            | DEC      | IP     | Н       | R      | ER     | HR | BB | SO      | BF       | NP        |
| 2/16        | Cal State Fullerton (G1) |               | ND       | 1.0    | 0       | 0      | 0      | 0  | 0  | 30<br>1 | 3        | 10        |
| 2/19        | UNLV                     | *             | ND       | 1.0    | 3       | 4      | 4      | 0  | 1  | 0       | 8        | 30        |
| 2/19        | Penn State               |               | ND       | 1.0    | 2       |        | 3      | 0  | 0  | 1       | 6        | 30<br>17  |
|             |                          |               |          |        |         | 3      |        |    |    |         |          |           |
| 4/2         | at Texas Tech            |               | ND       | 0.0    | 0       | 2      | 2      | 0  | 2  | 0       | 3        | 14        |
| 4/20        | #16 Oregon               |               | ND       | 1.2    | 3       | 4      | 3      | 1  | 1  | 1       | 11       | 41        |
| 5/10        | Arizona State            |               | ND       | 1.0    | 1       | 1      | 1      | 1  | 1  | 0       | 5        | 19        |
| #26 GVI     | N GAREWAL (PLAYED 20     | <b>33 GEV</b> | CUN VI N | пртимя | CIEDNI) |        |        |    |    |         |          |           |
| 2023        | OPPONENT                 | GS            | DEC      | IP     | H       | R      | ER     | HR | BB | SO      | BF       | NP        |
| 2/19        | at Texas State           |               | ND       | 1.1    | 6       | 7      | 6      | 1  | 2  | 2       | 11       | 48        |
| 2/19        |                          |               | ND       | 2.1    | 3       | 1      | 1      | 0  | 3  |         | 12       | 40        |
|             | at Presbyterian          |               |          |        |         |        |        |    |    | 3       |          |           |
| 3/5         | at Louisiana Tech        | *             | L        | 1.0    | 2       | 5      | 5      | 0  | 3  | 0       | 10       |           |
| 3/10        | at Saint Louis           |               | ND       | 3.0    | 2       | 2      | 2      | 1  | 1  | 1       | 11       |           |
| 3/20        | at Butler                | *             | L        | 3.2    | 5       | 3      | 1      | 0  | 2  | 3       | 20       |           |
| 3/25        | at Houston               |               | ND       | 1.0    | 0       | 0      | 0      | 0  | 0  | 1       | 3        | 13        |
| 4/2         | at Purdue                | *             | ND       | 4.0    | 2       | 3      | 0      | 0  | 1  | 3       | 16       | 52        |
| 4/8         | Illinois                 |               | ND       | 4.1    | 3       | 3      | 1      | 0  | 2  | 5       | 18       | 55        |
| 4/14        | at Nebraska              |               | L        | 0.2    | 4       | 5      | 4      | 1  | 0  | 0       | 8        | 25        |
| 4/18        | at NIU                   | *             | ND       | 3.0    | 2       | 0      | 0      | 0  | 0  | 4       | 11       | 39        |
| 4/23        | Rutgers                  |               | ND       | 3.0    | 2       | 1      | 1      | 1  | 2  | 1       | 13       | 50        |
| 4/29        | at Michigan State        | *             | L        | 5.0    | 7       | 6      | 6      | 2  | 1  | 4       | 22       | 81        |
| 5/6         | Indiana                  | *             | ND       | 6.1    | 4       | 0      | 0      | 0  | 0  | 7       | 24       | 86        |
| 5/13        | at Michigan              | *             | ND       | 5.1    | 5       | 2      | 2      | 1  | 2  | 10      | 23       | 92        |
| 5/19        | lowa                     | *             | ND       | 5.0    | 4       | 2      | 2      | 0  | 0  | 4       | 21       | 93        |
|             |                          |               |          |        |         |        |        |    |    |         |          |           |
| 2024        | OPPONENT                 | GS            | DEC      | IP     | Н       | R      | ER     | HR | BB | SO      | BF       | NP        |
| #04 #ID     | AN KEENAN                |               |          |        |         |        |        |    |    |         |          |           |
| 2024        | OPPONENT                 | GS            | DEC      | IP     | Н       | R      | ER     | HR | ВВ | SO      | BF       | NP        |
| 2/16        | Cal State Fullerton (G2) |               | ND       | 1.0    | 2       | 1      | 1      | 1  | 0  | 2       | 5        | 17        |
| 2/18        | Cal State Fullerton      |               | S        | 1.0    | 0       | Ó      | Ö      | Ó  | 1  | 0       | 4        | 13        |
| 3/5         | at California            | *             | L        | 2.0    | 1       | 3      | 3      | 0  | 3  | 4       | 10       | 44        |
|             |                          |               |          |        |         |        |        |    |    |         |          |           |
| 3/10        | at Washington            | *             | ND       | 1.2    | 0       | 0      | 0      | 0  | 3  | 1       | 8        | 34        |
| 4/1         | at Texas Tech            | т             | ND       | 1.0    | 1       | 1      | 1      | 0  | 3  | 0       | 8        | 40        |
| #42 CHI     | RISTIAN LIM              |               |          |        |         |        |        |    |    |         |          |           |
| 2024        | OPPONENT                 | GS            | DEC      | IP     | Н       | R      | ER     | HR | BB | SO      | BF       | NP        |
| 2/16        | Cal State Fullerton (G2) | *             | L        | 1.2    | 4       | 3      | 3      | 0  | 1  | 2       | 10       | 46        |
| 2/24        | Penn State               | *             | Ĺ        | 4.1    | 3       | 4      | 4      | 1  | 2  | 6       | 22       | 86        |
| 3/2         | at Rice                  | *             | W        | 6.0    | 3       | Ö      | Ö      | Ö  | 1  | 10      | 22       | 97        |
| 3/9         | at Washington            | *             | ND       | 4.1    | 6       | 2      | 2      | 1  | i  | 6       | 21       | 78        |
| 3/16        | USC                      | *             | W        | 7.0    | 3       | 1      | 1      | Ö  | 2  | 6       | 25       | 97        |
| 3/24        | Creighton                | *             | ND       | 6.1    | 3       | 0      | 0      | 0  | 2  | 11      | 23       | 95        |
| 3/30        | at Utah                  | *             | ND       | 6.0    | ა<br>6  | 3      | 3      | 0  | 2  | 5       | 23<br>27 | 90<br>109 |
| 3/3U<br>4/6 |                          | *             | W        |        | b<br>2  | ง<br>1 | ა<br>1 |    | 1  |         | 27       |           |
|             | Washington State         | *             |          | 8.0    |         | 2      | 2      | 0  |    | 8<br>л  |          | 102       |
| 4/13        | at #5 Oregon State       | *             | L        | 4.2    | 3       |        |        | 0  | 5  | 4       | 22       | 110       |
| 4/20        | #16 Oregon               | *             | L        | 7.0    | 9       | 8      | 8      | 1  | 2  | 9       | 31       | 107       |
| 4/27        | California               |               | W        | 7.0    | 7       | 3      | 3      | 1  | 2  | 3       | 29       | 99        |
| 5/4         | at #21 Arizona           | *             | L        | 5.0    | 7       | 3      | 3      | 0  | 4  | 5       | 25       | 110       |
| 5/11        | Arizona State            | *             | L        | 5.0    | 8       | 5      | 5      | 2  | 5  | 5       | 25       | 101       |
| 5/21        | vs. Arizona State        | *             | ND       | 4.2    | 2       | 2      | 2      | 0  | 6  | 6       | 22       | 100       |
|             |                          |               |          |        |         |        |        |    |    |         |          |           |
|             |                          |               |          |        |         |        |        |    |    |         |          |           |

GS DEC IP H R ER HR BB SO BF

NP

# 12 | \$ | MAY 24 AT 2024 PAC-12 BASERALL TOURNAMENT

| #34 TR | EVOR MOORE               |    |     |     |   |   |    |    |    |    |    |    |
|--------|--------------------------|----|-----|-----|---|---|----|----|----|----|----|----|
| 2023   | OPPONENT                 | GS | DEC | IP  | Н | R | ER | HR | BB | SO | BF | NP |
| 2/17   | at Cal State Fullerton   |    | ND  | 1.0 | 2 | 1 | 1  | 0  | 0  | 2  | 5  | 16 |
| 2/19   | at Cal State Fullerton   |    | ND  | 0;0 | 0 | 0 | 0  | 0  | 2  | 0  | 3  | 15 |
| 3/1    | at Pacific               |    | ND  | 0.2 | 2 | 2 | 2  | 0  | 1  | 1  | 5  | 21 |
| 3/7    | Santa Clara              | *  | L   | 1.0 | 0 | 1 | 1  | 0  | 1  | 0  | 5  | 25 |
| 4/11   | #21 Texas Tech           |    | ND  | 1.2 | 2 | 3 | 3  | 1  | 2  | 2  | 9  | 37 |
| 4/29   | UCLA                     |    | ND  | 0.1 | 1 | 0 | 0  | 0  | 1  | 1  | 3  | 16 |
| 5/9    | at Santa Clara           |    | ND  | 1.0 | 1 | 1 | 1  | 0  | 2  | 2  | 7  | 32 |
| 5/26   | vs. Arizona              |    | ND  | 1.0 | 1 | 1 | 0  | 0  | 1  | 0  | 6  | 28 |
| 2024   | OPPONENT                 | GS | DEC | IP  | н | R | ER | HR | BB | SO | BF | NP |
| 2/16   | Cal State Fullerton (G2) |    | ND  | 2.0 | 5 | 4 | 4  | 1  | 1  | 3  | 12 | 56 |
| 2/19   | UNLV                     |    | ND  | 2.0 | 8 | 3 | 3  | 0  | Ö  | 4  | 13 | 44 |
| 2/23   | Penn State               |    | ND  | 2.0 | 6 | 6 | 6  | 0  | 3  | 2  | 15 | 53 |
| 2/26   | San Jose State           | *  | ND  | 4.2 | 4 | 3 | Ö  | Ö  | 1  | 4  | 20 | 70 |
| 3/2    | at Rice                  |    | ND  | 2.0 | Ö | Ö | 0  | Ö  | 1  | 2  | 7  | 25 |
| 3/5    | at California            |    | ND  | 2.0 | Ö | Ö | 0  | Ö  | 1  | 2  | 7  | 23 |
| 3/9    | at Washington            |    | W   | 3.2 | 0 | 0 | 0  | 0  | 0  | 4  | 11 | 49 |
| 3/17   | USC                      |    | ND  | 2.2 | 4 | 2 | 0  | 0  | 0  | 2  | 12 | 36 |
| 3/23   | Creighton                |    | ND  | 2.0 | 1 | 0 | 0  | 0  | 0  | 1  | 8  | 26 |
| 3/25   | Creighton                |    | W   | 3.0 | 2 | 1 | 1  | 0  | 0  | 4  | 12 | 39 |
| 3/28   | at Utah                  |    | ND  | 1.0 | 0 | 0 | 0  | 0  | 0  | 0  | 3  | 16 |
| 3/30   | at Utah                  |    | ND  | 1.2 | 6 | 3 | 3  | 1  | 0  | 2  | 11 | 34 |
| 4/2    | at Texas Tech            |    | ND  | 1.2 | 2 | 1 | 1  | 0  | 1  | 1  | 8  | 36 |
| 4/5    | Washington State         |    | ND  | 2.0 | 2 | 2 | 2  | 0  | 3  | 5  | 11 | 47 |
| 4/7    | Washington State         |    | ND  | 2.0 | 3 | 2 | 2  | 1  | 0  | 1  | 9  | 36 |
| 4/13   | at #5 Oregon State       |    | ND  | 3.1 | 1 | 1 | 1  | 1  | 5  | 3  | 16 | 68 |
| 4/16   | Sacramento State         |    | ND  | 1.0 | 1 | 0 | 0  | 0  | 0  | 1  | 4  | 12 |
| 4/21   | #16 Oregon               |    | W   | 3.1 | 4 | 2 | 2  | 1  | 1  | 1  | 15 | 50 |
| 4/26   | California               |    | ND  | 2.0 | 3 | 1 | 1  | 0  | 2  | 3  | 11 | 35 |
| 4/28   | California               |    | ND  | 1.2 | 3 | 0 | 0  | 0  | 0  | 2  | 8  | 29 |
| 4/30   | Santa Clara              |    | S   | 1.0 | 0 | 0 | 0  | 0  | 0  | 0  | 3  | 11 |
| 5/3    | at #21 Arizona           |    | ND  | 0.2 | 1 | 1 | 1  | 0  | 2  | 0  | 5  | 29 |
| 5/11   | Arizona State            |    | ND  | 2.0 | 1 | 0 | 0  | 0  | 1  | 2  | 8  | 35 |
| 5/12   | Arizona State            |    | ND  | 1.0 | 2 | 3 | 3  | 1  | 0  | 1  | 6  | 21 |
| 5/17   | at UCLA                  |    | L   | 2.0 | 7 | 5 | 5  | 0  | 1  | 2  | 14 | 51 |
| 5/21   | vs. Arizona State        |    | ND  | 1.1 | 1 | 0 | 0  | 0  | 0  | 3  | 6  | 29 |
| 5/22   | vs. #6 Oregon State      |    | ND  | 2.1 | 1 | 1 | 1  | 0  | 1  | 1  | 9  | 32 |
| #50 GA | VIN NALU                 |    |     |     |   |   |    |    |    |    |    |    |
| 2024   | OPPONENT                 | GS | DEC | IP  | Н | R | ER | HR | BB | SO | BF | NP |
| 2/19   | UNLV                     |    | ND  | 1.0 | 1 | 0 | 0  | 0  | 1  | 0  | 6  | 21 |
| 2/23   | Penn State               |    | ND  | 0.1 | 0 | 3 | 3  | 0  | 2  | 1  | 4  | 17 |

| l mo tor        | ASH OWADDAN              |    |     |     |   |   |    |    |    |    |    |    |
|-----------------|--------------------------|----|-----|-----|---|---|----|----|----|----|----|----|
| #12 TOF<br>2023 | NAN O'HARRAN<br>Opponent | GS | DEC | IP  | Н | R | ER | HR | BB | SO | BF | NP |
| 2/19            | at Cal State Fullerton   |    | ND  | 0.1 | 0 | 1 | 1  | 0  | 0  | 1  | 2  | 12 |
| 2/21            | California               | *  | L   | 1.0 | 4 | 4 | 4  | 1  | 2  | 1  | 8  | 28 |
| 3/7             | Santa Clara              |    | ND  | 2.0 | 0 | 0 | 0  | Ö  | 3  | 5  | 9  | 46 |
| 4/2             | at Oklahoma              |    | ND  | 0.1 | 0 | 0 | 0  | 0  | 0  | 1  | 1  | 6  |
| 4/11            | #21 Texas Tech           |    | ND  | 0.2 | 1 | 2 | 2  | 0  | 1  | 1  | 4  | 23 |
| 4/15            | at #25 Oregon            |    | ND  | 1.0 | 0 | 0 | 0  | 0  | Ö  | 1  | 4  | 13 |
| 4/18            | Sacramento State         |    | ND  | 2.0 | 3 | 3 | 1  | 0  | 3  | 3  | 13 | 54 |
| 4/22            | Washington               |    | ND  | 0.1 | 2 | 1 | 1  | Ö  | 1  | Ö  | 4  | 19 |
| 4/25            | California               |    | W   | 1.0 | 1 | 0 | 0  | 0  | Ö  | 0  | 4  | 8  |
| 4/29            | UCLA                     |    | ND  | 2.2 | 2 | 2 | 2  | 1  | 1  | 4  | 12 | 54 |
| 5/9             | at Santa Clara           |    | ND  | 0.0 | 2 | 2 | 2  | Ö  | 1  | Ö  | 4  | 13 |
| 5/14            | Arizona                  |    | ND  | 2.2 | 2 | 2 | 2  | Ō  | 3  | 3  | 13 | 54 |
| 5/19            | at Washington State      |    | ND  | 0.1 | 0 | 0 | 0  | 0  | 0  | 1  | 1  | 4  |
| 5/20            | at Washington State      |    | ND  | 1.0 | 2 | 1 | 1  | 1  | 0  | 2  | 5  | 21 |
| 5/24            | vs. California           |    | ND  | 0.2 | 2 | 4 | 4  | 1  | 2  | 1  | 6  | 24 |
| 5/25            | vs. Oregon               |    | ND  | 0.2 | 0 | 1 | 1  | 0  | 2  | 1  | 4  | 21 |
| 6/3             | #25 Texas A&M            |    | ND  | 0.1 | 0 | 1 | 1  | 0  | 1  | 0  | 2  | 10 |
| 2024            | OPPONENT                 | GS | DEC | IP  | Н | R | ER | HR | ВВ | SO | BF | NP |
| 2/16            | Cal State Fullerton (G2) |    | ND  | 1.2 | 2 | 1 | 1  | 0  | 1  | 3  | 8  | 40 |
| 2/18            | Cal State Fullerton      |    | ND  | 0.2 | 0 | 0 | 0  | 0  | 0  | 2  | 2  | 12 |
| 2/25            | Penn State               |    | ND  | 2.0 | 1 | 0 | 0  | 0  | 3  | 3  | 10 | 54 |
| 3/1             | at Rice                  |    | S   | 1.2 | 0 | 0 | 0  | 0  | 2  | 2  | 7  | 28 |
| 3/3             | at Rice                  |    | S   | 1.1 | 0 | 0 | 0  | 0  | 0  | 1  | 4  | 13 |
| 3/8             | at Washington            |    | S   | 1.1 | 1 | 0 | 0  | 0  | 1  | 1  | 6  | 21 |
| 3/9             | at Washington            |    | S   | 1.0 | 1 | 0 | 0  | 0  | 0  | 2  | 5  | 23 |
| 3/17            | USC                      |    | L   | 0.2 | 1 | 1 | 1  | 0  | 2  | 0  | 6  | 28 |
| 3/24            | Creighton                |    | L   | 1.0 | 3 | 5 | 5  | 0  | 2  | 0  | 8  | 30 |
| 3/28            | at Utah                  |    | ND  | 2.0 | 0 | 0 | 0  | 0  | 1  | 2  | 7  | 38 |
| 3/30            | at Utah                  |    | W   | 3.1 | 0 | 0 | 0  | 0  | 1  | 2  | 11 | 37 |
| 4/2             | at Texas Tech            |    | ND  | 1.0 | 2 | 3 | 3  | 1  | 1  | 1  | 6  | 30 |
| 4/7             | Washington State         |    | ND  | 1.2 | 2 | 0 | 0  | 0  | 2  | 3  | 9  | 46 |
| 4/12            | at #5 Oregon State       |    | ND  | 1.2 | 0 | 0 | 0  | 0  | 2  | 3  | 7  | 31 |
| 4/14            | at #5 Oregon State       | *  | ND  | 2.0 | 3 | 2 | 2  | 0  | 0  | 5  | 9  | 44 |
| 4/19            | #16 Oregon               |    | ND  | 3.0 | 3 | 1 | 1  | 1  | 0  | 6  | 12 | 48 |
| 4/21            | #16 Oregon               |    | S   | 2.0 | 0 | 0 | 0  | 0  | 2  | 0  | 7  | 29 |
| 4/26            | California               |    | S   | 1.2 | 1 | 0 | 0  | 0  | 1  | 4  | 7  | 31 |
| 4/28            | California               |    | ND  | 1.0 | 2 | 1 | 1  | 1  | 2  | 2  | 7  | 18 |
| 5/5             | at #21 Arizona           |    | ND  | 2.1 | 2 | 0 | 0  | 0  | 0  | 1  | 10 | 21 |
| 5/12            | Arizona State            |    | L   | 3.0 | 6 | 5 | 5  | 3  | 2  | 4  | 17 | 72 |
| 5/18            | at UCLA                  |    | L   | 2.0 | 2 | 2 | 2  | 0  | 2  | 2  | 10 | 48 |
| 5/21            | vs. Arizona State        |    | W   | 0.2 | 1 | 2 | 2  | 1  | 2  | 1  | 5  | 20 |
| 5/22            | vs. #6 Oregon State      |    | S   | 0.2 | 0 | 0 | 0  | 0  | 0  | 0  | 2  | 9  |

| 13   33    | MAY 24 AT 2024 F                  | PAU-12 | RHOFRI   | ILL TU     | JKNAIVI | ENI    |        |        |        |        |        |          |              |                                  |         |          |            |         |        |        |        |        |         |          |            |
|------------|-----------------------------------|--------|----------|------------|---------|--------|--------|--------|--------|--------|--------|----------|--------------|----------------------------------|---------|----------|------------|---------|--------|--------|--------|--------|---------|----------|------------|
| #37 TOI    | VIMY O'ROURKE                     |        |          |            |         |        |        |        |        |        |        |          | #40 BEI      | N REIMERS                        |         |          |            |         |        |        |        |        |         |          |            |
| 2021       | OPPONENT                          | GS     | DEC      | IP         | Н       | R      | ER     | HR     | BB     | SO     | BF     | NP       | 2024         | OPPONENT                         | GS      | DEC      | IP         | Н       | R      | ER     | HR     | BB     | SO      | BF       | NP         |
| 3/13       | UC Irvine (G2)                    |        | ND       | 1.0        | 0       | 0      | 0      | 0      | 0      | 1      | 3      | 16       | 2/16         | Cal State Fullerton (G2)         |         | ND       | 2.1        | 2       | 3      | 3      | 0      | 1      | 3       | 12       | 40         |
| 3/14       | UC Irvine                         |        | ND       | 0.1        | 1       | 2      | 2      | 0      | 1      | 0      | 3      | 13       | 2/19         | UNLV                             |         | L        | 2.0        | 2       | 2      | 2      | 0      | 1      | 1       | 9        | 34         |
| 3/20       | Utah<br>Engana Otata              |        | ND       | 1.1        | 1       | 0      | 0      | 0      | 1      | 1      | 6      | 21       | 2/23         | Penn State                       |         | ND       | 1.0        | 1       | 0      | 0      | 0      | 1      | 1       | 5        | 17         |
| 3/27       | Fresno State                      |        | ND       | 2.0        | 0       | 0      | 0      | 0      | 3      | 3      | 9      | 39       | 2/26         | San Jose State                   | -       | W        | 2.1        | 3       | 1      | 1      | 1      | 0      | 3       | 10       | 39         |
| 4/1        | at Washington State               |        | ND       | 1.0        | 0<br>0  | 0<br>0 | 0<br>0 | 0<br>0 | 0<br>0 | 2<br>1 | 3<br>1 | 10<br>5  | 3/2          | at Rice                          |         | ND       | 1.0        | 1<br>2  | 2<br>0 | 2<br>0 | 1<br>0 | 1      | 1<br>1  | 5        | 21         |
| 4/2<br>4/6 | at Washington State<br>California |        | ND<br>ND | 0.1<br>1.2 | 0       | 0      | 0      | 0      | U<br>2 | 3      | 7      | ວ<br>29  | 3/10<br>3/17 | at Washington<br>USC             |         | ND<br>ND | 2.2<br>1.1 | 3       | υ<br>3 | u<br>3 | U<br>1 | 2      | 2       | 12<br>9  | 48<br>34   |
| 4/10       | #17 UCLA                          |        | ND       | 1.2        | 0       | 0      | 0      | 0      | 0      | 2      | 5      | 29<br>22 | 3/24         | Creighton                        |         | ND       | 0.1        | 3<br>4  | 3      | 3      | 0      | 0      | 0       | 5        | 34<br>11   |
| 4/10       | #17 UCLA                          |        | ND       | 1.1        | 2       | 1      | 1      | 0      | 1      | 1      | 6      | 25       | 4/1          | at Texas Tech                    | _       | ND       | 5.0        | 1       | ა<br>1 | ა<br>1 | 1      | 2      | 4       | 18       | 69         |
| 4/11       | Pacific                           |        | ND       | 1.0        | 0       | 0      | 0      | 0      | 0      | 1      | 3      | 16       | 4/5          | Washington State                 | _       | W        | 1.0        | 0       | Ö      | 0      | Ö      | 1      | 3       | 5        | 34         |
| 4/14       | at Arizona State                  | -      | ND       | 0.1        | 0       | 0      | 0      | 0      | 0      | 0      | 3<br>1 | 3        | 4/8          | Arizona                          |         | ND       | 3.1        | 4       | 4      | 4      | 1      | 2      | 3<br>1  | 18       | 67         |
| 4/17       | at Arizona State                  |        | W        | 1.2        | 1       | 0      | 0      | 0      | 2      | 1      | 8      | 27       | 4/12         | at #5 Oregon State               |         | ND       | 0.1        | 2       | 3      | 3      | Ö      | 2      | Ö       | 5        | 22         |
| 4/28       | at Pacific                        |        | ND       | 0.0        | 1       | 2      | 2      | 0      | 0      | 1      | 3      | 3        | 4/14         | at #5 Oregon State               |         | W        | 1.0        | 1       | 1      | 1      | 1      | 1      | 0       | 5        | 21         |
| 5/1        | at USC                            |        | ND       | 0.0        | Ö       | 0      | 0      | 0      | 0      | Ö      | 1      | 9        | 4/19         | #16 Oregon                       |         | ND       | 1.0        | 2       | 1      | 1      | Ö      | Ö      | 1       | 5        | 19         |
| 5/2        | at USC                            |        | ND       | 0.2        | 1       | 0      | 0      | 0      | 1      | 0      | 3      | 14       | 4/20         | #16 Oregon                       |         | ND       | 0.1        | 4       | 5      | 5      | 1      | 1      | 1       | 6        | 22         |
| 5/7        | #9 Arizona                        |        | ND       | 3.0        | Ö       | 0      | 0      | 0      | 1      | 4      | 10     | 39       | 4/23         | at Santa Clara                   |         | ND       | 0.2        | 1       | 0      | 0      | Ö      | Ö      | 1       | 3        | 12         |
| 5/9        | #9 Arizona                        |        | ND       | 0.0        | 2       | 2      | 2      | 0      | Ö      | 0      | 3      | 11       | 4/27         | California                       |         | ND       | 2.0        | 3       | 3      | 3      | 2      | 0      | 1       | 9        | 34         |
| 5/11       | San Jose State                    |        | ND       | 1.2        | 2       | 0      | 0      | 0      | 2      | 1      | 9      | 39       | 4/30         | Santa Clara                      |         | ND       | 0.1        | 3       | 3      | 3      | 0      | 0      | Ö       | 4        | 9          |
| 5/15       | at California                     |        | ND       | 0.1        | 1       | 0      | 0      | 0      | Ō      | Ö      | 2      | 7        | 5/3          | at #21 Arizona                   |         | ND       | 2.1        | 2       | 1      | 1      | Ö      | 1      | 1       | 9        | 28         |
| 5/17       | California                        |        | ND       | 1.0        | Ö       | 0      | 0      | 0      | 1      | 1      | 5      | 20       | 5/11         | Arizona State                    |         | ND       | 0.0        | 4       | 5      | 5      | 1      | 1      | Ö       | 5        | 22         |
| 5/23       | at #13 Oregon                     |        | ND       | 1.1        | 0       | 2      | 2      | 0      | 3      | 1      | 7      | 32       | 5/16         | at UCLA                          |         | ND       | 3.0        | Ö       | 0      | 0      | Ö      | 3      | 5       | 10       | 46         |
| 5/28       | Oregon State                      |        | ND       | 1.0        | 0       | 0      | 0      | 0      | 0      | 1      | 3      | 9        | 5/18         | at UCLA                          |         | ND       | 0.1        | 2       | 3      | 3      | 0      | 1      | 0       | 4        | 17         |
| 5/29       | Oregon State                      |        | ND       | 0.1        | 3       | 2      | 1      | 0      | 0      | Ö      | 5      | 21       | 0710         | ut oobii                         |         | 110      | 0.1        | -       | Ü      | Ü      | Ü      | •      | Ü       |          | "          |
| 6/6        | #17 UC Irvine                     |        | ND       | 0.2        | 1       | Ō      | Ö      | Ö      | 0      | 0      | 3      | 16       | #21 CH/      | ARLIE SAUM                       |         |          |            |         |        |        |        |        |         |          |            |
| 6/7        | #17 UC Irvine                     |        | ND       | 0.0        | Ö       | 1      | 1      | 0      | 2      | 0      | 2      | 10       | 2024         | OPPONENT                         | GS      | DEC      | IP         | Н       | R      | ER     | HR     | BB     | SO      | BF       | NP         |
|            |                                   |        |          |            |         |        |        |        |        |        |        |          | 5/17         | at UCLA                          |         | ND       | 0.1        | 0       | 0      | 0      | 0      | 0      | 1       | 1        | 6          |
| 2022       | OPPONENT                          | GS     | DEC      | IP         | Н       | R      | ER     | HR     | BB     | SO     | BF     | NP       |              |                                  |         |          |            |         |        |        |        |        |         |          |            |
| 2/18       | Cal State Fullerton               |        | ND       | 0.1        | 1       | 0      | 0      | 0      | 1      | 1      | 3      | 12       | #28 MA       | ITT SCOTT                        |         |          |            |         |        |        |        |        |         |          |            |
| 2/20       | Cal State Fullerton               |        | ND       | 1.0        | 0       | 0      | 0      | 0      | 0      | 0      | 3      | 8        | 2023         | OPPONENT                         | GS      | DEC      | IP         | Н       | R      | ER     | HR     | BB     | SO      | BF       | NP         |
| 2/27       | vs. #2 Arkansas                   |        | ND       | 2.0        | 0       | 0      | 0      | 0      | 0      | 4      | 5      | 18       | 2/18         | at Cal State Fullerton           |         | W        | 2.0        | 0       | 0      | 0      | 0      | 3      | 3       | 9        | 34         |
| 2/28       | at UTSA                           |        | L        | 1.0        | 1       | 1      | 0      | 0      | 0      | 2      | 6      | 22       | 2/24         | Rice                             |         | S        | 2.0        | 0       | 0      | 0      | 0      | 0      | 3       | 6        | 24         |
| 3/5        | CSUN                              |        | ND       | 1.0        | 1       | 1      | 0      | 0      | 0      | 2      | 4      | 15       | 2/25         | Rice (G2)                        |         | W        | 1.2        | 1       | 0      | 0      | 0      | 0      | 5       | 6        | 25         |
| 3/6        | CSUN                              |        | ND       | 1.0        | 0       | 0      | 0      | 0      | 0      | 0      | 3      | 12       | 3/4          | Cal State Bakersfield            |         | ND       | 2.0        | 0       | 0      | 0      | 0      | 0      | 2       | 8        | 33         |
| 3/11       | Oregon                            |        | L        | 0.2        | 1       | 1      | 1      | 1      | 2      | 2      | 5      | 28       | 3/11         | at USC                           | *       | ND       | 3.0        | 3       | 4      | 3      | 1      | 1      | 5       | 14       | 72         |
| 3/12       | Oregon                            |        | ND       | 0.1        | 0       | 1      | 1      | 0      | 1      | 0      | 2      | 7        | 3/18         | Oregon State                     | *       | W        | 6.0        | 5       | 1      | 1      | 0      | 1      | 6       | 25       | 93         |
| 3/19       | at #16 Arizona                    |        | L        | 0.2        | 2       | 1      | 0      | 0      | 0      | 0      | 5      | 23       | 3/26         | Utah                             | *       | W        | 8.0        | 3       | 0      | 0      | 0      | 3      | 6       | 28       | 102        |
| 3/20       | at #16 Arizona                    |        | ND       | 0.0        | 0       | 1      | 1      | 0      | 1      | 0      | 1      | 5        | 4/1          | at Oklahoma                      | *       | ND       | 4.1        | 3       | 2      | 2      | 0      | 5      | 1       | 21       | 81         |
| 3/26       | Washington State                  |        | ND       | 1.0        | 1       | 0      | 0      | 0      | 0      | 2      | 4      | 14       | 4/7          | at California                    | *       | W        | 5.2        | 3       | 2      | 2      | 2      | 3      | 7       | 25       | 99         |
| 4/1        | at #3 Oregon State                |        | ND       | 1.0        | 2       | 0      | 0      | 0      | 2      | 2      | 6      | 28       | 4/15         | at #25 Oregon                    | *       | L        | 5.1        | 8       | 6      | 6      | 3      | 1      | 3       | 27       | 77         |
| 4/2        | at #3 Oregon State                |        | ND       | 3.1        | 1       | 0      | 0      | 0      | 0      | 3      | 13     | 55       | 4/22         | Washington                       | *       | L        | 2.1        | 2       | 3      | 3      | 0      | 4      | 2       | 14       | 53         |
| 4/9        | Arizona State                     |        | W        | 1.0        | 2       | 0      | 0      | 0      | 0      | 0      | 5      | 13       | 4/25         | California                       |         | ND       | 1.0        | 0       | 0      | 0      | 0      | 0      | 3       | 3        | 14         |
| 4/10       | Arizona State                     |        | ND       | 1.0        | 2       | 1      | 1      | 0      | 0      | 2      | 5      | 23       | 4/29         | UCLA                             | *       | L        | 2.0        | 2       | 3      | 3      | 0      | 4      | 2       | 12       | 57         |
| 4/15       | at #12 UCLA                       |        | L        | 2.0        | 2       | 1      | 0      | 0      | 0      | 3      | 8      | 34       | 5/6          | at #20 Arizona State             | *       | ND       | 1.2        | 3       | 4      | 4      | 1      | 1      | 1       | 9        | 40         |
| 4/19       | at Cal Poly                       |        | ND       | 2.0        | 2       | 2      | 2      | 0      | 1      | 3      | 11     | 39       | 5/9          | at Santa Clara                   |         | ND       | 1.1        | 1       | 1      | 1      | 0      | 1      | 1       | 7        | 30         |
| 4/23       | vs. Grand Canyon                  |        | L        | 1.0        | 2       | 2      | 2      | 2      | 0      | 1      | 5      | 12       | 5/13         | Arizona                          |         | ND       | 1.0        | 1       | 0      | 0      | 0      | 0      | 1       | 4        | 12         |
| 4/24       | at San Diego State                |        | ND       | 2.0        | 2       | 1      | 1      | 0      | 0      | 2      | 9      | 35       | 5/14         | Arizona                          |         | ND       | 2.0        | 3       | 2      | 2      | 1      | 0      | 1       | 9        | 29         |
| 4/29       | at Washington                     |        | ND       | 0.1        | 0       | 0      | 0      | 0      | 0      | 0      | 1      | 6        | 5/18         | at Washington State              |         | ND       | 4.0        | 6       | 1      | 1      | 0      | 1      | 2       | 17       | 50         |
| 4/30       | at Washington                     |        | ND       | 0.1        | 0       | 0      | 0      | 0      | 0      | 0      | 1      | 5        | 5/24         | vs. California                   | *       | ND       | 4.1        | 6       | 5      | 3      | 0      | 2      | 3       | 22       | 68         |
| 5/1        | at Washington                     |        | ND       | 0.0        | 1       | 0      | 0      | 0      | 0      | 0      | 2      | 6        | 6/4          | Cal State Fullerton              | *       | ND       | 2.0        | 4       | 4      | 3      | 1      | 2      | 2       | 13       | 48         |
| 5/10       | at San Francisco                  |        | ND       | 0.1        | 0       | 3      | 3      | 0      | 3      | 0      | 4      | 20       | 6/5          | #25 Texas A&M                    | *       | ND       | 3.0        | 1       | 1      | 1      | 1      | 2      | 1       | 12       | 51         |
| 5/17       | at Santa Clara                    | *      | W        | 2.0        | 1       | 0      | 0      | 0      | 0      | 0      | 6      | 20       | 6/10         | Texas                            |         | L        | 1.0        | 1       | 2      | 0      | 0      | 2      | 1       | 7        | 24         |
| 5/20       | USC                               |        | ND       | 1.0        | 2       | 1      | 1      | 0      | 0      | 1      | 5      | 15       | 6/12         | Texas                            |         | ND       | 1.0        | 2       | 1      | 1      | 0      | 0      | 1       | 5        | 22         |
| 5/26       | vs. Arizona                       | *      | ND       | 0.2        | 1       | 0      | 0      | 0      | 2      | 1      | 5      | 22       | 6/19         | vs. #21 Tennessee                |         | L        | 0.1        | 1       | 2      | 2      | 0      | 1      | 0       | 3        | 14         |
| 5/29       | vs. #4 Oregon State               |        | ND       | 3.0        | 1       | 1      | 1      | 0      | 1      | 4      | 11     | 42       | 000#         | ODDONENT                         | 00      | DEO      | ın         |         |        | rn.    | ш      | nn.    | 00      | DE       | ND.        |
| 6/3        | Binghamton                        |        | W        | 1.0        | 4       | 2      | 2      | 0      | 0      | 0      | 9      | 29       | 2024         | OPPONENT                         | GS<br>* | DEC      | IP<br>F1   | H       | R      | ER     | HR     | BB     | SO .    | BF       | NP         |
| 6/11       | Connecticut                       |        | ND       | 1.1        | 0       | 0      | 0      | 0<br>N | 2      | 0      | 6      | 24<br>10 | 2/16         | Cal State Fullerton (G1)         | *       | L        | 5.1        | 4       | 4      | 3      | 0      | 1      | 9       | 22       | 84         |
| 6/18       | vs. #23 Arkansas                  |        | ND       | 0.1        | 2       | 0      | 0      | U      | 0      | 0      | 3      | IU       | 2/23         | Penn State                       | *       | L<br>W   | 4.0        | 4<br>1  | 4<br>1 | 4<br>1 | 2<br>1 | 5<br>2 | 7<br>12 | 20<br>21 | 95<br>04   |
| ากาส       | ODDONENT                          | CC     | DEC      | IP         | ш       | R      | ER     | HR     | DD     | en     | BF     | ND       | 3/1          | at Rice                          | *       | W        | 6.0<br>7.0 | 3       | 1      | 1      | 0      | 2      | 9       | 25       | 94<br>99   |
| 2024       | OPPONENT                          | GS     | DEC      | IP         | Н       | К      | EK     | пк     | BB     | SO     | Br     | NP       | 3/8          | at Washington                    | *       |          |            | 3<br>7  |        | 3      | 0      | 1      |         |          |            |
|            |                                   |        |          |            |         |        |        |        |        |        |        |          | 3/15<br>3/23 | USC<br>Creighton                 | *       | L        | 6.2<br>7.0 | ,<br>5  | 3      | 3      | 0      | 2      | 6<br>7  | 28<br>26 | 115<br>95  |
|            |                                   |        |          |            |         |        |        |        |        |        |        |          | 1            | •                                | *       | -        | 4.2        | 4       | 5<br>5 | 5<br>5 | 1      | 6      |         |          |            |
|            |                                   |        |          |            |         |        |        |        |        |        |        |          | 3/29         | at Utah<br>Washington State      | *       | L<br>ND  |            | 1       | ວ<br>1 | 5<br>0 | 0      | р<br>2 | 6<br>9  | 25<br>23 | 99<br>112  |
|            |                                   |        |          |            |         |        |        |        |        |        |        |          | 4/5<br>4/12  | Washington State                 | *       | NU<br>L  | 6.0<br>e.n | 3       | 3      | U<br>3 | U<br>1 | 2      | 9       | 23       |            |
|            |                                   |        |          |            |         |        |        |        |        |        |        |          | 4/12         | at #5 Oregon State<br>#16 Oregon | *       | W        | 6.0<br>5.0 | 3<br>7  | ა<br>5 | ა<br>5 | 2      | 2      | 9<br>7  | 23<br>25 | 109<br>106 |
|            |                                   |        |          |            |         |        |        |        |        |        |        |          | 4/19         | #16 oregon<br>California         | *       | W        | 5.0<br>5.1 | 10      | 5      | 5      | 0      | 2      | 3       | 20<br>28 | 104        |
|            |                                   |        |          |            |         |        |        |        |        |        |        |          | 1            |                                  | *       | VV<br>I  | 5.I<br>4.1 | 1U<br>9 | 5<br>8 | อ<br>7 | 0      | 0      | 3<br>7  | 28       | 104<br>88  |
|            |                                   |        |          |            |         |        |        |        |        |        |        |          | 5/3<br>5/10  | at #21 Arizona<br>Arizona State  | *       | L        | 4.1<br>4.1 | 9<br>6  | 8<br>5 | 2      | U<br>2 | U<br>2 | ,<br>5  | 23<br>24 | 98         |
|            |                                   |        |          |            |         |        |        |        |        |        |        |          | 5/16         | at UCLA                          | *       | L        | 3.0        | o<br>5  | 5<br>6 | 6      | 0      | 4      | о<br>4  | 24<br>19 | 90<br>89   |
|            |                                   |        |          |            |         |        |        |        |        |        |        |          | 5/21         | vs. Arizona State                |         | ND       | 3.U<br>1.1 | ວ<br>1  | 0<br>2 | 0<br>2 | 0      | 3      | 1       | 19<br>8  | 89<br>32   |
|            |                                   |        |          |            |         |        |        |        |        |        |        |          | 0/21         | VJ. AI IZUITA SLALE              |         | ND       | 1.1        | 1       | ۷      | ۷      | U      | J      | 1       | 0        | JC         |

# 14 | \$ | MAY 24 AT 2024 PAC-12 BASERALL TOURNAMENT

| 14   😘  | MAY 24 AT 2024 P         | AC-12  | BASEBA   | ALL TOU | RNAM   | ENT    |        |    |    |    |         |          |        |                          |    |     |     |        |   |      |    |     |        |        |          |
|---------|--------------------------|--------|----------|---------|--------|--------|--------|----|----|----|---------|----------|--------|--------------------------|----|-----|-----|--------|---|------|----|-----|--------|--------|----------|
| #30 RYA | IN SPESHYOCK             |        |          |         |        |        |        |    |    |    |         |          | #36 TY | UBER                     |    |     |     |        |   |      |    |     |        |        |          |
| 2024    | OPPONENT                 | GS     | DEC      | IP      | Н      | R      | ER     | HR | BB | SO | BF      | NP       | 2022   | OPPONENT                 | GS | DEC | IP  | Н      | R | ER   | HR | BB  | SO     | BF     | NP       |
| 2/16    | Cal State Fullerton (G2) |        | ND       | 0.1     | 0      | 3      | 3      | 0  | 2  | 0  | 4       | 18       | 2/18   | Cal State Fullerton      |    | ND  | 2.0 | 1      | 0 | 0    | 0  | 0   | 1      | 7      | 27       |
| 2/19    | UNLV                     |        | ND       | 3.0     | 2      | 1      | 1      | 0  | 1  | 2  | 14      | 54       | 2/22   | Santa Clara              | *  | W   | 4.0 | 2      | 0 | 0    | 0  | 1   | 5      | 14     | 66       |
| 2/23    | Penn State               |        | ND       | 0.2     | 1      | 2      | 2      | 0  | 4  | 1  | 7       | 30       | 2/28   | at UTSA                  | *  | ND  | 3.0 | 5      | 4 | 2    | 0  | 0   | 4      | 17     | 61       |
| 2/26    | San Jose State           |        | ND       | 1.0     | 0      | 0      | 0      | 0  | 0  | 1  | 7       | 29       | 3/12   | Oregon                   |    | ND  | 2.0 | 2      | 1 | 1    | 0  | 1   | 4      | 9      | 41       |
| 3/5     | at California            |        | ND       | 1.0     | 0      | 0      | 0      | 0  | 0  | 1  | 3       | 11       | 3/20   | at #16 Arizona           |    | ND  | 0.1 | 0      | 0 | 0    | 0  | 0   | 0      | 1      | 7        |
| 3/10    | at Washington            |        | ND       | 1.1     | 3      | 2      | 2      | 0  | 2  | 1  | 8       | 41       | 3/21   | at #11 Arizona           |    | L   | 0.1 | 1      | 3 | 3    | 0  | 2   | 0      | 4      | 11       |
| 3/29    | at Utah                  |        | ND       | 2.0     | 1      | 0      | 0      | 0  | 0  | 3  | 7       | 24       | 4/2    | at #3 Oregon State       | *  | ND  | 4.0 | 4      | 2 | 2    | 0  | 2   | 5      | 18     | 67       |
| 4/1     | at Texas Tech            |        | ND       | 2.0     | 3      | 5      | 5      | 2  | 2  | 2  | 10      | 58       | 4/9    | Arizona State            |    | ND  | 3.2 | 2      | 1 | 1    | 0  | 0   | 6      | 14     | 44       |
| 4/8     | Arizona                  | *      | L        | 3.0     | 4      | 4      | 4      | 1  | 0  | 2  | 14      | 54       | 4/15   | at #12 UCLA              |    | ND  | 4.2 | 4      | 2 | 2    | 0  | 2   | 5      | 20     | 81       |
| 4/16    | Sacramento State         | *      | ND       | 4.1     | 4      | 3      | 2      | 1  | 2  | 3  | 19      | 76       | 4/23   | at San Diego State       | *  | W   | 5.0 | 3      | 1 | 1    | 0  | 2   | 2      | 21     | 69       |
| 4/23    | at Santa Clara           | *      | L        | 3.1     | 0      | 3      | 1      | 0  | 4  | 3  | 15      | 70       | 5/1    | at Washington            |    | ND  | 0.0 | 1      | 3 | 2    | 1  | 1   | 0      | 3      | 10       |
| 4/28    | California               | *      | L        | 1.1     | 2      | 1      | 1      | 0  | 1  | 3  | 7       | 33       | 5/3    | UC Davis                 |    | ND  | 2.2 | 0      | 0 | 0    | 0  | 3   | 5      | 11     | 52       |
| 4/30    | Santa Clara              |        | ND       | 1.2     | 2      | 2      | 0      | 0  | 2  | 0  | 10      | 35       | 5/8    | California               | *  | W   | 6.0 | 4      | 2 | 2    | 0  | 1   | 6      | 25     | 84       |
| 5/3     | at #21 Arizona           |        | ND       | 0.2     | 1      | 1      | 1      | 0  | 2  | 2  | 5       | 29       | 5/15   | at Utah                  | *  | ND  | 1.0 | 1      | 4 | 4    | 0  | 4   | 0      | 8      | 32       |
| 5/10    | Arizona State            |        | ND       | 2.2     | 2      | 1      | 1      | 0  | 1  | 2  | 11      | 47       | 5/21   | USC                      | *  | ND  | 1.0 | 3      | 3 | 3    | 1  | 1   | 1      | 7      | 21       |
| 5/13    | at California            |        | L        | 2.1     | 3      | 3      | 3      | 1  | 2  | 5  | 14      | 58       | 5/25   | vs. Arizona State        | *  | ND  | 3.1 | 4      | 0 | 0    | 0  | 1   | 1      | 14     | 38       |
| 5/18    | at UCLA                  | *      | ND       | 4.0     | 4      | 3      | 3      | 0  | 2  | 5  | 20      | 79       | 6/5    | #13 Texas State          | *  | W   | 5.0 | 3      | 3 | 3    | 2  | 4   | 2      | 21     | 81       |
| 0/10    | dt dobit                 |        | 110      | 1.0     |        |        | Ü      | Ü  | -  | Ü  |         | 70       | 6/12   | Connecticut              | *  | ND  | 0.2 | 2      | 1 | 1    | 0  | 1   | 2      | 5      | 22       |
| #38 JAC | CK SVINTH                |        |          |         |        |        |        |    |    |    |         |          | 0712   | Commoditate              |    | 140 | 0.2 | -      |   |      | Ü  |     | -      | Ü      |          |
| 2024    | OPPONENT                 | GS     | DEC      | IP      | Н      | R      | ER     | HR | BB | SO | BF      | NP       | 2023   | OPPONENT                 | GS | DEC | IP  | Н      | R | ER   | HR | BB  | SO     | BF     | NP       |
|         |                          |        |          |         |        |        |        |    |    |    |         |          | 2/19   | at Cal State Fullerton   |    | ND  | 2.2 | 3      | 1 | 1    | 0  | 3   | 4      | 14     | 61       |
| #18 KAS | SIUS THOMAS (PLAYED      | 2023 S | EASON A  | T DUKE) |        |        |        |    |    |    |         |          | 2/25   | Rice (G1)                | *  | ND  | 3.1 | 1      | 0 | 0    | Ö  | 3   | 3      | 14     | 53       |
| 2023    | OPPONENT                 | GS     | DEC      | IP      | Н      | R      | ER     | HR | BB | SO | BF      | NP       | 3/12   | at USC                   |    | ND  | 2.0 | 2      | 0 | 0    | 0  | 2   | 1      | 9      | 31       |
| 2/24    | Baylor                   |        | ND       | 1.0     | 0      | 0      | 0      | 0  | 1  | 3  | 4       | 18       | 3/17   | Oregon State             |    | ND  | 0.0 | 1      | 3 | 3    | 1  | 2   | Ö      | 3      | 16       |
| 3/4     | Princeton                |        | ND       | 1.0     | Ö      | Ö      | 0      | 0  | Ö  | 2  | Δ.      | 13       | 3/27   | Utah                     |    | W   | 1.0 | 2      | 1 | 1    | Ö  | Ō   | 0      | 4      | 13       |
| 3/8     | Northeastern             |        | ND       | 1.0     | 1      | 0      | 0      | 0  | 1  | 2  | Δ       | 21       | 3/30   | at Oklahoma              |    | ND  | 2.2 | 1      | Ö | Ö    | 0  | 2   | 1      | 12     | 59       |
| 3/15    | vs. Presbyterian College |        | ND       | 0.1     | Ö      | 0      | 0      | 0  | 3  | 1  | Δ       | 22       | 4/2    | at Oklahoma              |    | ND  | 2.0 | Ö      | 0 | 0    | 0  | 1   | Ö      | 9      | 30       |
| 4/11    | Davidson                 | '      | ND       | 1.0     | 0      | 0      | 0      | 0  | 0  | 3  | 3       | 16       | 4/11   | #21 Texas Tech           |    | ND  | 2.1 | 3      | 1 | 1    | 0  | 2   | 2      | 11     | 52       |
| 4/11    | at #9 Campbell           | *      | ND       | 1.0     | 3      | 2      | 2      | 0  | 3  | 0  | 8       | 35       | 4/18   | Sacramento State         |    | ND  | 0.2 | 3      | 6 | 6    | 2  | 2   | 1      | 8      | 24       |
| 4/20    | at #9 campuch            |        | ND       | 1.0     | J      | ۷      | ۷      | U  | J  | U  | 0       | υŪ       | 5/14   | Arizona                  |    | ND  | 0.2 | 2      | 4 | Δ    | 0  | 2   | 2      | 6      | 27       |
| 2024    | OPPONENT                 | GS     | DEC      | IP      | Н      | R      | ER     | HR | ВВ | SO | BF      | NP       | 5/20   | at Washington State      |    | ND  | 1.0 | 1      | 1 | 1    | 1  | 1   | 3      | 5      | 18       |
| 2/16    | Cal State Fullerton (G1) |        | ND       | 1.2     | n<br>1 | 0      | 0      | 0  | 0  | 4  | 6       | 29       | 5/25   | vs. Oregon               | *  | ND  | 2.0 | 3      | 2 | 2    | 0  | 0   | 3      | 9      | 32       |
| 2/18    | Cal State Fullerton      |        | ND       | 1.2     | 1      | 0      | 0      | 0  | 1  | 1  | 7       | 29<br>27 | 6/4    | #25 Texas A&M            | *  | ND  | 0.2 | ა<br>5 | Δ | Δ    | 2  | 0   | ა<br>0 | 9<br>7 | 32<br>26 |
|         |                          | -      | ND       | 1.2     | 6      | 0<br>6 | 0<br>6 | 2  | 0  | 1  |         | 44       | 0/4    | #20 IEXA9 AØINI          |    | MD  | U.2 | Ü      | 4 | 4    | ۷  | U   | U      | 1      | 20       |
| 2/24    | Penn State               |        |          | 1.0     |        | 0      | 0      | 0  | 0  |    | 12<br>3 |          | 0007   | ODDONENT                 | 00 | DEO | IP  | Н      | n | ER   | HR | ВВ  | SO     | BF     | NP       |
| 2/26    | San Jose State           |        | ND<br>ND | 1.0     | 1      | 0      | 0      | 0  | -  | 0  | ა<br>5  | 9        | 2024   | OPPONENT                 | GS | DEC | IP  | п      | R | EK   | пк | DD  | อบ     | Dr     | MP       |
| 3/1     | at Rice                  |        |          |         | 0      | -      | -      | -  | 3  | -  |         | 24       | 440 10 |                          |    |     |     |        |   |      |    |     |        |        |          |
| 3/3     | at Rice                  |        | ND       | 2.0     | 0      | 0      | 0<br>1 | 0  | 2  | 2  | 9       | 41       |        | EY VOLCHKO               | 00 | DEO | ID. |        | - | - FD | un | DD. | 00     | DE     | - ND     |
| 3/8     | at Washington            |        | ND       | 0.2     | 2      | 1      |        | 0  | 0  | 1  | 5       | 17       | 2024   | OPPONENT                 | GS | DEC | IP  | H      | R | ER   | HR | BB  | SO     | BF     | NP       |
| 3/16    | USC                      | -      | ND       | 2.0     | 1      | 0      | 0      | 0  | I  | 0  | 9       | 31       | 2/16   | Cal State Fullerton (G1) |    | ND  | 1.0 | 0      | 0 | 0    | 0  | 0   | 2      | 4      | 16       |
| 3/17    | USC                      |        | ND       | 0.1     | 0      | 2      | 1      | 0  | 0  | 1  | 3       | 9        | 2/18   | Cal State Fullerton      |    | ND  | 0.1 | 1      | 0 | 0    | 0  | 2   | 0      | 4      | 18       |
| 3/24    | Creighton                |        | ND       | 1.1     | 1      | 0      | 0      | 0  | 1  | 2  | 6       | 29       | 2/25   | Penn State               |    | ND  | 2.0 | 1      | 1 | 1    | 0  | 3   | 1      | 9      | 38       |
| 3/29    | at Utah                  |        | ND       | 0.1     | 2      | 2      | 2      | 0  | 2  | 0  | 5       | 15       | 3/1    | at Rice                  |    | ND  | 0.1 | 1      | 1 | 1    | 0  | 2   | 1      | 4      | 20       |
| 4/1     | at Texas Tech            |        | L        | 2.0     | 6      | 3      | 3      | 1  | 1  | 4  | 13      | 60       | 3/5    | at California            |    | ND  | 3.0 | 3      | 2 | 0    | 0  | 1   | 4      | 12     | 51       |
| 4/7     | Washington State         |        | ND       | 0.0     | 1      | 2      | 2      | 0  | 2  | 0  | 3       | 15       | 3/10   | at Washington            |    | ND  | 0.0 | 0      | 0 | 0    | 0  | 1   | 0      | 1      | 6        |
| 4/8     | Arizona                  |        | ND       | 1.2     | 0      | 4      | 2      | 0  | 3  | 0  | 9       | 37       | 3/15   | USC                      |    | ND  | 2.1 | 1      | 2 | 2    | 0  | 3   | 2      | 11     | 42       |
| 4/14    | at #5 Oregon State       |        | ND       | 0.2     | 0      | 0      | 0      | 0  | 0  | 0  | 2       | 7        | 3/17   | USC                      |    | ND  | 0.1 | 0      | 0 | 0    | 0  | 0   | 1      | 2      | 7        |
| 4/16    | Sacramento State         |        | W        | 2.2     | 1      | 2      | 0      | 0  | 1  | 1  | 11      | 39       | 3/25   | Creighton                | *  | ND  | 4.0 | 2      | 2 | 2    | 0  | 3   | 7      | 17     | 74       |
| 4/28    | California               |        | ND       | 0.1     | 0      | 0      | 0      | 0  | 1  | 1  | 2       | 9        | 3/29   | at Utah                  |    | ND  | 1.0 | 1      | 0 | 0    | 0  | 1   | 0      | 4      | 13       |
| 5/3     | at #21 Arizona           |        | ND       | 0.0     | 1      | 1      | 1      | 0  | 0  | 0  | 1       | 3        | 4/2    | at Texas Tech            | *  | L   | 2.1 | 7      | 9 | 9    | 2  | 5   | 1      | 18     | 74       |
| 5/4     | at #21 Arizona           |        | ND       | 3.0     | 2      | 2      | 1      | 0  | 3  | 2  | 16      | 59       | 4/7    | Washington State         | *  | ND  | 3.0 | 5      | 2 | 2    | 0  | 1   | 5      | 15     | 58       |
| 5/10    | Arizona State            |        | ND       | 1.0     | 4      | 6      | 6      | 0  | 3  | 1  | 10      | 40       | 4/13   | at #5 Oregon State       |    | ND  | 0.0 | 1      | 0 | 0    | 0  | 2   | 0      | 3      | 11       |
| 5/12    | Arizona State            |        | ND       | 1.0     | 4      | 3      | 3      | 0  | 0  | 0  | 7       | 21       | 4/14   | at #5 Oregon State       |    | S   | 0.1 | 0      | 0 | 0    | 0  | 0   | 0      | 1      | 2        |
| 5/16    | at UCLA                  |        | ND       | 2.0     | 1      | 2      | 2      | 0  | 2  | 2  | 9       | 35       | 4/16   | Sacramento State         |    | ND  | 1.0 | 4      | 3 | 3    | Ō  | Ō   | 2      | 7      | 23       |
| 5/18    | at UCLA                  |        | ND       | 1.0     | 1      | Ō      | Ō      | Ö  | 1  | 2  | 6       | 19       | 4/23   | at Santa Clara           |    | ND  | 4.0 | 4      | 1 | 1    | Ö  | 5   | 3      | 18     | 76       |
|         |                          |        |          |         |        | -      | -      | -  | •  | -  | -       |          | 4/30   | Santa Clara              | *  | W   | 6.0 | 1      | 1 | Ö    | Ö  | Ö   | 11     | 20     | 84       |
|         |                          |        |          |         |        |        |        |    |    |    |         |          | 5/5    | at #21 Arizona           |    | ND  | 0.2 | 2      | 4 | 4    | 0  | 1   | 0      | 6      | 14       |
|         |                          |        |          |         |        |        |        |    |    |    |         |          | 5/13   | at California            | *  | ND  | 5.0 | 5      | 2 | 2    | 0  | 4   | 4      | 24     | 88       |
|         |                          |        |          |         |        |        |        |    |    |    |         |          | 5/22   | vs. #6 Oregon State      | *  | W   | 6.0 | 2      | 0 | 0    | 0  | 4   | 9      | 25     | 107      |
|         |                          |        |          |         |        |        |        |    |    |    |         |          | 0,55   | ะง. กาง งกางหูบทางเนเง   |    | v V | 0.0 | L      | U | U    | U  | 7   | U      | LU     | 101      |

# 2024 Stanford Baseball AB-R-H-RBI Breakdown for Stanford (as of May 23, 2024) (All games)



| <b>?</b>                   |  |                    |                          |                |         |                    |                   |                          |         |                    |           |                |                    |         |                    |                  |                  |               |              |              |                            |         |                       |            |                    |              |                    |         |               |                    |                    |             |                       |              |
|----------------------------|--|--------------------|--------------------------|----------------|---------|--------------------|-------------------|--------------------------|---------|--------------------|-----------|----------------|--------------------|---------|--------------------|------------------|------------------|---------------|--------------|--------------|----------------------------|---------|-----------------------|------------|--------------------|--------------|--------------------|---------|---------------|--------------------|--------------------|-------------|-----------------------|--------------|
| #33<br>Springer,G          | 3-0-0-1  | 1-0-0-0            | ! !                      |                | 1-0-1-0 | :                  |                   | 0-0-0-0                  |         | 1-1-1-2            |           | 2-1-1-0        |                    | 0-0-0-0 | 2-0-0-0            |                  | 0-0-0-6          | 1-0-0-0       |              |              | 3-1-0-0                    | 1-0-0-0 |                       |            | 2-0-0-0            | )<br>)<br>!  | :                  |         | 1-0-0-0       | 0-0-::             |                    |             | Def                   |              |
| #21<br>Saum,C<br>3-0-0-0   | 3-0-0-0  | 2-0-0-1            |                          | 5-0-1-1        |         |                    |                   |                          |         | 1-0-0-0            | 1-0-0-0   | 0-0-           | 1-0-0-0            |         | 3-2-2-4            | 3-0-2-1          | 3-1-0-0          | 3-0-1-0       | 4-0-1-0      | 5-1-1-       | 5-1-1-2                    | 4-2-3-1 | 4-2-2-1               | : 0        | 7-0-0-0            |              |                    |         |               |                    | 3-1-1-2            | 3-1-1-0     | 5-0-1-0               | 3-0-0-0      |
| #39<br>Sapien,J            | 8-1-1-0<br>0-0-0-0   | 2-0-1-1<br>2-0-0-1 | 2-0-1-0<br>2-1-0-1       | i              |         | 3-0-3-0            |                   | 2-0-1-0                  | - :0    | 7-0-0-0            | 0-0-0-0   | 1-0-0-0        | 1-0-1-0            | 6-2-2-1 | 1-1-0-0            | )<br> -<br> -    | :                | 1-0-0-0       |              |              |                            | 1-0-1-0 |                       | 4-0-1-2    | 2-0-0-0            | 0 10         | 2-0-0-0            |         | 1-0-0-0       |                    |                    |             | 2-1-1-0               | 2-0-1-0      |
| #27<br>Reynolds,B          |  | 1-0-1-0            | 3-0-0-0<br>2-2-1-3       | 4-0-2-2        | 3-2-0-0 | 3-0-1-0            | 3-1-1-0           | 3-0-1-0                  | 4-1-1-0 | 2-0-1-0            | 2-0-0-0   | 4-1-1-0        | 4-0-0-0<br>2-0-0-0 | 2-0-0-0 | 2-1-1-0            | 4-1-1-3          | 3-0-0-0          | )<br> -<br> - | :            | Def          | 2-1-1-0                    |         |                       | : 0        | 0-0-0-1            | Def          | 1-0-0-0            | 4-0-1-1 | : 0           | 3-0-0-0            |                    | 4-1-1-1     | 1-0-0-0               | 1-0-0-0      |
| #6<br>Nati,J               | 4-1-2-3  | 2-1-3-2<br>2-1-2-0 | 3-0-1-0                  | 4-1-2-1        | 4-0-2-2 | 3-1-0-0            | 5-1-1-0           | 3-1-2-0                  | 4-0-0-0 | 3-0-0-0            | 3-0-0-1   | 2-0-0-0        | 4-0-0-0            | 5-2-1-0 | 5-0-2-2            | 4-0-0-0          | 3-1-2-2          | 4-0-0-0       | 3-0-1-0      | 4-1-3-3      | 1-7-1-6                    | 4-0-0-0 | 4-1-1-2               | 5-2-2-1    | 2-1-1-2            | 4-0-2-2      | 3-0-1-1            | 4-0-0-0 | 4-0-0-0       | 5-2-4-5            | 3-0-1-1            | 5-0-0-0     | 5-0-2-1<br>4-1-1-3    | 4-0-1-0      |
| #10<br>Moore,M<br>3-0-0-0  | 9.00<br>9.00<br>9.00<br>9.00<br>9.00<br>9.00<br>9.00<br>9.00 | 4-1-1-4<br>4-1-0-0 | 3-0-1-0                  | 4-1-2-1        | 2-0-0-0 | 2-2-2-3            | 4-0-0-0           | 3-1-1-2                  | 4-0-0-0 | 2-0-0-0            | 3-0-0-0   | 2-1-1-1        | 3-0-0-0            | 7-1-2-1 | 5-2-3-2            | 2-1-0-0          | 3-0-2-0          | 2-0-0-0       | 3-0-0-0      | 5-1-2-1      | 3-5-3-4                    | 3-0-0-0 | 3-0-1-0               | 5-2-2-1    | 4-3-1-0            | 3-0-1-1      | 3-3-1-0            | 4-1-1-0 | 4-0-2-1       | 5-2-2-0            | 3-0-0-0            | 2-1-0-0     | 5-2-2-3               | 2-1-1-1      |
| #22<br>MacDonald,          | 2-1-1-2  | 3-1-1-0<br>4-0-1-1 | 3-0-1-0                  | 3-3-1-0        | 4-2-2-3 | 4-1-1-0            | 5-0-2-1           | 5-0-1-1                  | 3-1-1-1 | 1-0-1-0            | 4-1-2-1   | 4-1-3-1        | 4-0-0-0            | 7-2-2-2 | 6-2-2-1            | 4-0-2-0          | 6-0-2-0          | 2-0-1-0       | 3-0-0-0      | 4-2-1-2      | 3-3-2-2                    | 5-0-2-1 | 3-1-2-0               | 5-1-2-2    | 3-1-2-0            | 4-1-2-1      | 5-2-2-1            | 3-0-1-0 | 4-0-1-0       | 5-1-1-0            | 4-1-1-0            | 5-0-0-1     | 4-1-0-0<br>4-1-0-0    | 4-1-3-0      |
| #11<br>Lavin,L             |  | 1-1-0-0            | 0-0-0-0<br>2-2-1-0       | 1-0-0-1        | 3-1-2-0 | 3-0-0-0            | 3-0-0-1           | 3-0-0-0                  | 3-0-1-0 |                    | i         |                | 2-1-1-1            | 4-0-2-1 | 4-0-2-0<br>2-1-1-0 | 2-0-0-0          | 3-0-1-0          | 3-1-1-0       | 3-0-0-0      | 3-0-1-0      | D-1-1-G                    | 1-0-0-0 |                       | i          |                    |              | 0-0-0-6            | 0 :     |               |                    |                    |             | 3-0-0-5               |              |
| #16<br>Larson,B            | 1-0-0-0  | 0-1-0-0            | 3-1-1-2                  | i              | 1-0-0-0 | 1-0-0-0            | )<br>)<br>)<br> - | 1-0-0-0                  | 0 10    | 3-1-1-0            | 3-0-1-0   | 2-0-1-0        | 4-0-0-0            |         | 3-0-1-0            | 0-0-0-0          | 1-0-0-0          | 1-0-0-0       | 3-0-1-0      | 5-0-1-3      | 5-1-1-3                    | 3-0-0   | 2-1-1-0               | 5-1-2-2    | 3-1-2-1<br>4-1-1-2 | 3-0-0-0      | 3-0-0-0            | 4-1-2-1 | 3-0-0-0       | 4-0-1-0<br>4-0-1-0 | 4-0-0-0<br>4-0-1-1 | 4-0-1-0     |                       |              |
| #13<br>Hott,E              | 4-1-1-0  | 0-1-0-4            | 1-0-0-0                  | 0-0-0-0        | 2-1-1-2 | 4-0-0-0            | 3-1-3-0           | 3-0-1-0                  | 3-0-0-0 | 5-0-1-0            | 4-0-1-0   | 0-1-1-0        | 2-0-0-0            | 2-0-2-1 | 0-0-0-0            | 1-1-1-0          | 1-0-0-0          | 2-0-0-0       | 3-0-2-0      | 5-2-1-0      | 4-2-2-1<br>5-2-2-2         | 4-1-1-0 | 5-0-0-0               | 4-1-3-0    | 5-0-1-0            | 4-2-1-1      | 5-1-2-1<br>4-0-1-0 | 4-0-2-0 | 3-0-0-0       | 4-1-1-0<br>1-1-0   | 0-0-0-0            | , ;         | 5-0-2-0               | 4-0-1-1      |
| #5<br>Haskins,T<br>4-0-1-0 | 3-0-2-0  | 4-0-1-1<br>6-0-1-1 | 4-0-0-0<br>4-0-1-0       | 5-0-2-0        | 3-0-0-0 | 3-0-0-1            | 2-0-0-0           | 4-0-0-0                  | 2-0-0-0 | 5-0-2-1<br>5-0-2-1 | 4-0-0-0   | 1-0-0-0        | 3-0-1-0            | 5-2-4-5 | 5-2-1-0            | 3-0-1-0          | 3-0-1-0          | 3-0-2-1       | 3-0-0-0      | 4-2-2-1      | 9-5-4-1<br>0-1-6-6         | 3-1-1-1 | 4-2-2-0               | 5-0-1-0    | 3-0-0-0            | 3-0-1-0      | 3-0-0-1            | 4-0-0-0 | 3-0-1-0       | 3-0-0-0<br>4-1-2-0 | 3-0-1-0            | 4-0-1-0     | 5-0-0-0<br>4-1-2-0    | 3-0-0-0      |
| #15<br>Hampton,C           | 1-0-1-0  | 1-0-0-0            | Det                      | 1-0-0-0        |         |                    |                   | :                        |         |                    |           | P              | :                  |         |                    | 0-1-0-0          | :                |               |              |              |                            | i       |                       | 1          |                    |              |                    |         | 1-0-0-0       | 1-0-1-1            |                    |             |                       |              |
| #1<br>Cobb,O               | 5-0-0-0-0-0-0-0-0-0-0-0-0-0-0-0-0-0-0-0                      | 5-0-1-2-0          | 3-0-0-0                  | 5-2-2-2        | 2-1-0-0 | 3-0-0-0            | 0-0-0             | 2-0-0-0                  | 3-0-1-0 | 5-1-1-3            | 3-1-0-0   | 3-1-0-0        | 2-0-0-0            | 7-14-0  | 6-1-1-1            | 4-0-0-0          | 6-2-4-3          | 3-0-0-0       | 4-0-0-0      | 3-1-0-0      | 6-1-2-1                    | 3-1-1-1 | 3-0-1-0               | 4-1-1-0    | 5-1-3-0            | 4-3-2-0      | 5-1-2-1            | 5-0-2-0 | 3-1-1-0       | 5-0-2-0            | 4-0-0-0            | 4-0-2-0     | 5-1-1-0               | 2-0-1-0      |
| #4<br>Campbell,S           | 3-1-2-1  | 3-1-0-0            | 0-0-0-0                  | Def            | 0 ::    | Def                | 5 ! 1             | Def<br>1-0-0-0           |         | 1-1-1-0            | 90        | 4-0-1-0        | 0-1-0-0            | 1-1-0-0 | 1-0-0-0            | 0-1-0-0          |                  |               | Def          | 1-1-0-0      |                            | 1-0-0-0 |                       | i          |                    |              |                    |         | 1-0-1-0       | 1-0-0-0            |                    |             |                       |              |
| #44<br>Blair,B             | 1-0-0-0  | 1-0-0-0            |                          | i              |         | i                  |                   | 1-0-0-0                  |         | 0-1-0-0<br>Def     | Def       | 1-1-1<br>1-1-0 |                    |         |                    |                  | Def              | 1-0-1-0       |              |              |                            | 1-0-1-0 |                       |            | 0-1-1-1            | 4-0-1-0      | 7-0-0-0            |         | 1-0-0-0       | 0-0-0-0            |                    |             |                       |              |
| #2<br>Becerra,T<br>4-0-0-0 | 4-1-2-0  | 3-0-0-0            | 3-0-0-0<br>4-2-2-1       | 4-2-2-1        | 3-1-1-0 | 4-0-1-0<br>3-0-0-0 | 4-0-0-0           | 3-1-1-0                  | 3-0-1-1 | 3-0-1-1<br>4-2-2-1 | 3-0-3-0   | 4-0-5-3        | 3-0-2-1            | 6-2-3-0 | 4-1-2-0<br>5-0-0-0 | 3-0-1-0          | 3-1-1-0          | 2-0-0-0       | 2-0-1-0      | 0 1          | 1-0-1-0                    | 3-0-1-0 | 3-0-0-1               | 4-0-2-0    | 4-0-0-0            | 2-1-0-0      | 3-0-1-0            | 4-0-0-0 | 3-0-1-0       | 4-0-1-0<br>1-1-1-1 | 4-1-1-0            | 3-0-1-1     | 4-1-1-2               | 4-0-1-0      |
| Date                       | Teb 16<br>18 18 18 18 18 18 18 18 18 18 18 18 18 1           | eb 19              | eb 24<br>eb 25           | eb 26          | lar 02  | lar 03<br>Iar 05   | lar 08            | lar 09<br>Iar 10         | lar 15  | lar 10             | lar 23    | lar 25         | lar 28<br>Iar 29   | lar 30  | pr 01              | pr 05            | pr 06            | pr 08         | pr 12        | Apr 14       | pr 16<br>pr 19             | pr 20   | pr 21<br>pr 23        | pr 26      | pr 2/<br>pr 28     | pr 30        | lay 03             | lay 05  | lay 10        | May 12             | May 13<br>May 16   | May 17      | way 18<br>May 21      | May 22       |
|                            |  | <b>-</b> Ш I       | <u>. L</u>               | u 2            | 2       | <b>~</b> 2         | . 2               | 22                       | 2       | < <b>2</b>         | 22        | ≥≥             | 22                 | 2       | Q 4                |                  |                  |               | ∢            |              |                            | A .     | 4 🗸                   | Α.         | 4 A                | . <b>∀</b> ? | <b>~</b> 2         | 2       | 23            | 22                 | <b>~ ~</b>         | 22          | 22                    | 2            |
| Opponent                   | Cal State Fullerton  | UNLV<br>Penn State | Penn State<br>Penn State | San Jose State | y g     | Rice<br>California | Washington        | Washington<br>Washington | SC      | ညွှင့              | Creighton | Creighton      | Jtah<br>Itah       | Jtah    | exas Tech          | Vashington State | Washington State | Arizona       | Oregon State | Oregon State | Sacramento state<br>Oregon | Oregon  | Oregon<br>Santa Clara | California | California         | Santa Clara  | Arizona<br>Arizona | Arizona | Arizona State | Arizona State      | California         | OCLA<br>100 | OCLA<br>Arizona State | Oregon State |
| 90                         | :రోరో  | 58,                | դ ዋ                      | San            | Riga    | Sign<br>Big        | ĭ Š :             | ≶``                      | 33      | ž Š<br>O           | 56        | ວວັ            | Ctar<br>Etar       | ž,      | <u>Ф</u> 4         | ? ××             | ≆`\$             | Ā             | ōċ           | 00           | ၈<br>ဝ                     | ŏö      | S C                   | ပိုင်      | පී පී              | Sa           | ĀĀ                 | Ā       | Ā             | ĀĀ                 | ë<br>≧ë            | 3           | ξĒ                    | ō            |

# 2023 (6-4; t-7th College World Series)

NCAA Regional -- Stanford, Calif. (4-1) June 2 Stanford 13, San Jose State 2 June 3 Texas A&M 8, Stanford 5 June 4 Stanford 6. Cal State Fullerton 5 June 4 Stanford 13. Texas A&M 5 June 5 Stanford 7. Texas A&M 1

NCAA Super Regional -- Stanford, Calif. (2-1) June 10 Texas 7, Stanford 5 June 11 Stanford 8, Texas 3 June 12 Stanford 7, Texas 6

College World Series (0-2) June 17 Wake Forest 3. Stanford 2 June 19 Tennessee 6. Stanford 4

# 2022 (6-4; t-7th College World Series)

NCAA Regional -- Stanford, Calif. (4-1) June 3 Stanford 20, Binghamton 7 June 4 Texas State 5. Stanford 2 June 5 Stanford 8, UC Santa Barbara 4 June 5 Stanford 8, Texas State 4 June 6 Stanford 4, Texas State 3

NCAA Super Regional -- Stanford, Calif. (2-1) June 11 Connecticut 13, Stanford 12 June 12 Stanford 8. Connecticut 2 June 13 Stanford 10, Connecticut 5

College World Series (0-2) June 18 Arkansas 17, Stanford 2 June 20 Auburn 6, Stanford 2

# 2021 (6-3; t-5th College World Series)

NCAA Regional -- Stanford, Calif. (3-1) June 4 Stanford 9, North Dakota State 1 June 5 Stanford 12, UC Irvine 4 June 6 UC Irvine 8, Stanford 4 June 7 Stanford 11, UC Irvine 8

NCAA Super Regional -- Lubbock, Texas (2-0) June 11 Stanford 15, Texas Tech 3 June 12 Stanford 9. Texas Tech O

College World Series (1-2, t-5th) June 19 NC State 10, Stanford 4 June 21 Stanford 14 Arizona 5 June 23 Vanderbilt 6, Stanford 5

# 2019 (4-3; NCAA Super Regional)

NCAA Regional -- Stanford, Calif. (4-1) May 31 Stanford 11, Sacramento State O June 1 Fresno State 7. Stanford 2 June 2 Stanford 12, Sacramento State 3 June 2 Stanford 8, Fresno State 6 June 3 Stanford 9, Fresno State 7

NCAA Super Regional -- Starkville, Miss. (0-2) June 8 Mississippi State 6, Stanford 2 June 9 Mississippi State 8, Stanford 1

# 2018 (2-2: NCAA Regional)

NCAA Regional -- Stanford, Calif. (2-2) June 1 Stanford 4, Wright State 3 June 2 Cal State Fullerton 2. Stanford 1 June 3 Stanford 4, Baylor 2 June 3 Cal State Fullerton 5, Stanford 2

### 2017 (2-2; NCAA Regional)

NCAA Regional - Stanford, Calif. (2-2) June 1 Stanford 10, Sacramento State 0 June 2 Cal State Fullerton 4. Stanford 1 June 3 Stanford 9 RVII 1 June 3 Cal State Fullerton 4, Stanford 2

# 2014 (5-3; NCAA Super Regional)

NCAA Regional - Bloomington, Ind. (4-1) May 30 Stanford 8, Indiana State 1 May 31 Indiana 4, Stanford 2 June 1 Stanford 12, Youngstown State 4 June 1 Stanford 10, Indiana 7 June 2 Stanford 5, Indiana 4

NCAA Super Regional - Nashville, Tenn. (1-2) June 6 Vanderbilt 11, Stanford 6 June 7 Stanford 5, Vanderbilt 4 June 8 Vanderbilt 12, Stanford 5

# STANFORD IN THE POSTSEASON (165-90 OVERALL) 1996 (2-2; NCAA Regional)

#### 2002 (7-2; t-3rd College World Series) 2012 (3-2; NCAA Super Regional) NCAA Regional - Stanford, Calif. (3-0) NCAA Regional - Stanford, Calif. (3-0) June 1 Stanford 9. Fresno State 1 June 2 Stanford 5, Pepperdine 4

2011 (3-2; NCAA Super Regional)

NCAA Regional - Fullerton, Calif. (3-0)

June 4 Stanford 1, Cal State Fullerton 0

June 10 North Carolina 5, Stanford 2

June 11 North Carolina 7. Stanford 5

NCAA Regional - Fullerton, Calif. (0-2)

June 4 New Mexico 9, Stanford 5

June 5 at CS Fullerton 6, Stanford 5

**2008 (8-3; t-3rd College World Series)** *NCAA Regional - Stanford, Calif. (4-1)* 

NCAA Super Regional - Fullerton, Calif. (2-0)

June 6 Stanford 4, Cal State Fullerton 3

June 7 Stanford 8, Cal State Fullerton 5

College World Series (2-2, t-3rd)

June 16 Georgia 4, Stanford 3

June 18 Stanford 8, Miami 3

June 3 Stanford 12 Texas 8

June 21 Georgia 10, Stanford 8

June 14 Stanford 16, Florida State 5

2006 (3-2; NCAA Super Regional)

June 2 Stanford 7. North Carolina State 2

June 4 Stanford 17. North Carolina State 7

NCAA Super Regional - Corvallis, Ore. (0-2)

June 10 Oregon State 4, Stanford 3

June 11 Oregon State 15, Stanford O

2005 (2-2; NCAA Regional)

June 5 Stanford 6 LITSA 2

June 5 Stanford 12, TCU 4

NCAA Regional - Waco, Texas (2-2) June 4 TCU 5, Stanford 1

June 6 Baylor 4, Stanford 3 (12)

2004 (2-2; NCAA Regional)

June 5 Stanford 7. St. John's 2

June 4 Stanford 10. UNLV 4

NCAA Regional - Stanford, Calif. (2-2)

June 5 Long Beach State 7, Stanford 4

June 6 Long Beach State 8, Stanford 4

NCAA Regional - Stanford, Calif. (3-0)

May 30 Stanford 9, Illinois-Chicago 2

June 6 Stanford 5. Long Beach State 1

June 7 Stanford 4, Long Beach State 2

College World Series (5-3, 2nd)

June 21 Rice 4, Stanford 3 (10)\*

June 22 Stanford 8, Rice 3\*

June 23 Rice 14, Stanford 2\*

\*CWS Championship Series

June 13 Stanford 8, South Carolina O

June 15 Cal State Fullerton 6, Stanford 5

June 18 Stanford 5, Cal State Fullerton 3

June 19 Stanford 7. Cal State Fullerton 5 (10 )

June 17 Stanford 13, South Carolina 6

May 31 Stanford 13, UC Riverside 6

June 1 Stanford 19, Richmond 6

2003 (10-3; 2nd College World Series)

NCAA Super Regional - Stanford, Calif. (2-0)

NCAA Regional - Austin. Texas (3-0)

2010 (0-2; NCAA Regional)

May 30 UC Davis 4 Stanford 2

May 31 Stanford 5, Arkansas 1

June 1 Stanford 8, UC Davis 4

June 1 Stanford 13, Pepperdine 1

June 2 Stanford 9, Pepperdine 7

NCAA Super Regional - Chapel Hill. N.C. (0-2)

June 3 Stanford 10. Kansas State 3

June 5 Stanford 14. Illinois 2

May 31 Stanford 3, Cal State Fullerton 2 (13) June 1 Stanford 5, Long Beach State 4 June 3 Stanford 8, Pepperdine 7 June 2 Stanford 8, Long Beach State 4

NCAA Super Regional - Tallahasee, Fla. (0-2) NCAA Super Regional - Stanford, Calif. (2-0) June 8 Florida State 17, Stanford 1 June 7 Stanford 4, USC 2 June 10 Florida State 18. Stanford 7 June 8 Stanford 5, USC 3

> College World Series (2-2, t-3rd) June 15 Stanford 4, Notre Dame 3 June 17 Texas 8, Stanford 7 June 18 Stanford 5, Notre Dame 3 June 20 Texas 6. Stanford 5

# 2001 (9-3; 2nd College World Series)

NCAA Regional - Stanford, Calif. (4-1) May 25 Stanford 4. Marist 3 May 26 Texas 4, Stanford 3 (DH Gm 1) May 26 Stanford 6, Marist 0 (DH Gm 2) May 27 Stanford 10, Texas 9 (10 ) (DH Gm 1) May 27 Stanford 4, Texas 3 (DH Gm 2)

NCAA Super Regional - Stanford, Calif. (2-1) June 1 Stanford 11. South Carolina 1 June 2 South Carolina 4. Stanford 3 June 3 Stanford 3. South Carolina 2

College World Series (3-1, 2nd) June 8 Stanford 13, Tulane 11 June 10 Stanford 5, Cal State Fullerton 2 (10) June 13 Stanford 4, Cal State Fullerton 1 June 16 Miami 12, Stanford 1

### 2000 (8-3; 2nd College World Series)

NCAA Regional - Stanford, Calif. (3-1) May 26 Stanford 5, Fresno State 1 May 27 Stanford 8, Alabama 6 May 28 Alabama 14, Stanford 9 May 28 Stanford 16, Alabama 6

NCAA Super Regional - Stanford, Calif. (2-1) June 2 Nebraska 7. Stanford 3 June 3 Stanford 7. Nebraska 1 June 4 Stanford 5, Nebraska 3

College World Series (3-1, 2nd) June 9 Stanford 6, Louisiana-Lafayette 4 June 11 Stanford 10, Clemson 4 June 15 Stanford 19, Louisiana-Lafayette 9 June 17 LSU 6, Stanford 5

# 1999 (7-2; t-3rd College World Series)

NCAA Regional - Stanford, Calif. (3-0) May 28 Stanford 10. Lovola Marymount 2 May 29 Stanford 7 North Carolina 4 May 30 Stanford 7. Nevada 4

NCAA Super Regional - Stanford, Calif. (2-0) June 4 Stanford 1, USC 0 June 5 Stanford 5, USC 3

College World Series (2-2, t-3rd) June 12 Stanford 9, Cal State Fullerton 2 June 14 Stanford 10, Florida State 6 June 17 Florida State 8, Stanford 6 June 18 Florida State 14, Stanford 11 (13)

### 1998 (1-2; NCAA Regional)

NCAA West Regional - Stanford, Calif. (1-2) May 21 Loyola Marymount 6, Stanford 2 May 22 Stanford 19. Minnesota 1 May 23 Long Beach State 5, Stanford 1

# **1997 (6-2; t-3rd College World Series)** *NCAA West Regional - Stanford, Calif. (4-0)*

May 22 Stanford 12, Northeastern 3 May 23 Stanford 3, Texas A&M 1 May 24 Stanford 9, Santa Clara 2 May 25 Stanford 5, Fresno State 2

College World Series (2-2, t-3rd) May 30 Stanford 8. Auburn 3 June 1131110 Stanford 5 June 3 Stanford 11. Auburn 4 June 4 LSU 13, Stanford 9

# May 24 Stanford 8, Mississippi State 6

NCAA West Regional - Stanford, Calif. (2-2) May 23 Stanford 10, Cal State Northridge 5 May 25 Florida State 5, Stanford 4 May 25 CS Northridge 4, Stanford 3

# 1995 (6-3; t-5th College World Series)

NCAA Midwest Regional - Wichita. Kan. (5-1) May 27 Stanford 10. Arkansas 3 May 28 Stanford 8, Lamar 1 May 28 Texas Tech 3, Stanford 1 May 29 Stanford 16, Lamar 9 May 29 Stanford 3, Texas Tech 2 May 30 Stanford 6. Texas Tech 5

College World Series (1-2, t-5th) June 3 Cal State Fullerton 6. Stanford 5 June 5 Stanford 8, Clemson 3 June 6 Tennessee 6, Stanford 2

# 1994 (0-2; NCAA Regional)

NCAA Central Regional - Austin, Texas (0-2) May 27 Texas 8, Stanford 4 May 28 Oklahoma 10, Stanford 4

# 1992 (2-2: NCAA Regional)

NCAA South II Regional - Tallahassee, Fla. (2-2) May 21 Stanford 2, Stetson 1 (12) May 22 Stanford 7, Georgia 3 May 23 W. Carolina 5, Stanford 0 May 23 Florida State 9, Stanford 4

# 1991 (2-2; NCAA Regional)

NCAA West II Regional - Fresno, Calif. (2-2) May 23 Stanford 12, San Diego State 5 May 24 Fresno State 4, Stanford 2 May 25 Stanford 15 Miami 7 May 25 Fresno State 7, Stanford 5

# 1990 (7-2; t-3rd College World Series)

NCAA West I Regional - Stanford, Calif. (4-0) May 24 Stanford 7, Campbell 0 May 25 Stanford 6. Middle Tennessee St. 1 May 26 Stanford 6, San Diego State 2 May 28 Stanford 6, San Diego State 2

College World Series (3-2, t-3rd) June 1 Stanford 5, Georgia Southern 4 June 3 Georgia 16, Stanford 2 June 5 Stanford 6, Mississippi State 1 June 6 Stanford 4. Georgia 2 June 8 Georgia 5, Stanford 1

### 1988 (9-2: National Champions)

NCAA Northeast Regional - New Britain. Conn. (4-1) May 27 St. John's 5, Stanford 3 May 27 Stanford 7, Fordham 5 May 29 Stanford 8, Rutgers 1 May 30 Stanford 6, Kentucky 5 May 31 Stanford 16, Kentucky 2

College World Series (5-1, 1st) June 4 Stanford 10, Fresno State 3 June 6 Cal State Fullerton 5, Stanford 3 June 7 Stanford 2. Miami 1 June 9 Stanford 4, Cal State Fullerton 1 June 10 Stanford 9, Cal State Fullerton 5 June 11 Stanford 9, Arizona State 4

# 1987 (9-1; National Champions)

NCAA West I Regional - Stanford, Calif. (4-0) May 22 Stanford 10. Minnesota 1 May 23 Stanford 12, UC Santa Barbara 5 May 24 Stanford 12, Washington State 11 May 25 Stanford 9, Oral Roberts 4

College World Series (5-1, 1st) June 1 Stanford 3, Georgia 2 completion of game started May 31 June 2 Stanford 6. Texas 1 June 4 Oklahoma State 6. Stanford 2 June 5 Stanford 6 LSU 5 (10) June 6 Stanford 9 Texas 3 June 7 Stanford 9, Oklahoma State 5

### 1986 (3-2; NCAA Regional)

NCAA Midwest Regional - Stillwater, Okla. (3-2) May 22 Stanford 11, Appalachian State 1 May 23 Stanford 2, Arkansas 0 May 24 Oklahoma St. 16. Stanford 8 May 24 Stanford 10. Oregon State 7 May 25 Oklahoma St. 3, Stanford O

**1985 (4-3; t-5th College World Series)** *NCAA West I Regional - Stanford, Calif. (3-1)* May 24 Stanford 17, Oregon State 3 May 25 Stanford 9, Nebraska 8 May 26 Pepperdine 5, Stanford 1 May 27 Stanford 7, Pepperdine 1

College World Series (1-2. t-5th) June 1 Miami 17. Stanford 3 June 2 Stanford 9 Arizona 2 June 6 Arkansas 10. Stanford 4

# 1984 (2-2; NCAA Regional)

NCAA West II Regional - Tempe, Ariz. (2-2) May 25 Hawaii 10, Stanford 7 May 26 Stanford 3, Washington State 1 May 27 Stanford 11, Hawaii 7 May 27 Arizona State 5, Stanford 4

# 1983 (4-2; t-5th College World Series) NCAA West I Regional - Stanford, Calif. (3-0)

May 27 Stanford 14, Oregon State O May 28 Stanford 4, San Diego State 3 May 29 Stanford 11, UC Santa Barbara 5

College World Series (1-2. t-5th) June 3 Oklahoma State 3. Stanford 1 June 5 Stanford 3. James Madison 1 June 8 Michigan 11. Stanford 4

# 1982 (4-2; t-5th College World Series)

NCAA West I Regional - Fresno, Calif. (3-0) May 27 Stanford 10, Hawaii 5 May 28 Stanford 17, Fresno State 10 May 29 Stanford 15, Pepperdine 8

College World Series (1-2. t-5th) June 5 Stanford 15. South Carolina 4 June 8 Texas 8 Stanford 6 (12) June 9 Maine 8 Stanford 5

### 1981 (3-2; NCAA Regional)

NCAA Central Regional - Austin, Texas (3-2) May 22 Lamar 6, Stanford 5 May 23 Stanford 2, Brigham Young 1 May 24 Stanford 9, Lamar 1 May 26 Stanford 9, Texas 8 May 26 Texas 10, Stanford 2

### 1967 (5-3; t-3rd College World Series) District-8 Tournament - Stanford, Calif. (0-1) June 2 Fresno State 7. Stanford 3

District-8 Tournament - Fresno. Calif. (2-0) June 3 Stanford 6. Fresno State 3 June 3 Stanford 6. Fresno State 4

College World Series (3-2, t-3rd) June 12 Stanford 12, Houston 1 June 13 Stanford 6, Auburn 3 June 14 Arizona State 5, Stanford 3 June 15 Stanford 5, Auburn 3 (7) June 17 Arizona State 4, Stanford 3 (14)


# 1965 (2-3; District-8 Tournament)

District-8 Tournament - Stanford, Calif. (2-1) San Fernando Vallev State 2. Stanford 1 Stanford 12, San Fernando Valley State O Stanford 11, San Fernando Valley State 6

District-8 Tournament - Pullman, Wash. (0-2) Washington State 2, Stanford 1 Washington State 13, Stanford 3

# 1953 (1-2; t-5th College World Series) College World Series (1-2, t-5th)

June 11 Michigan 4, Stanford O June 12 Stanford 7, Houston 6 June 13 Lafayette 4, Stanford 3





Season: Seventh at Stanford / 25th Overall Alma Mater: Stanford '87 Stanford Overall Record: 248-124 (.667) Stanford Pac-12 Record: 116-60 (.659) Career Record: 773-591-2 (.567) Career Pac-12 Record: 334-318 (.512)

# **COACHING CAREER**

2018-Present: Stanford Head Coach 2000-2017: California Head Coach 1997-1999: Pepperdine Assistant Coach 1991-1996: Stanford Assistant Coach

# **HEAD COACHING HONORS**

2011 National Coach of the Year Four-time Pac-12 Coach of the Year 2001, 2018, 2022, 2023

Two-time ABCA Region Coach of the Year 2022, 2023

10 NCAA Tournament Appearances

2001, 2008, 2010, 2011, 2015, 2018, 2019, 2021, 2022, 2023, 2021, 2022, 2023, 2021, 2022, 2023, 2021, 2022, 2023, 2021, 2022, 2023, 2021, 2022, 2023, 2021, 2022, 2023, 2021, 2022, 2023, 2023, 2024

Four College World Series Appearances 2011, 2021, 2022, 2023

# **HEAD COACHING YEAR-BY-YEAR**

| Year     | School     | Record    | Postseason           |
|----------|------------|-----------|----------------------|
| 2000     | California | 25-28     |                      |
| 2001     | California | 34-25     | Regional             |
| 2002     | California | 29-27     |                      |
| 2003     | California | 28-27     |                      |
| 2004     | California | 25-31     |                      |
| 2005     | California | 34-23     |                      |
| 2006     | California | 26-28     |                      |
| 2007     | California | 29-26     |                      |
| 2008     | California | 33-21-2   | Regional             |
| 2009     | California | 24-29     |                      |
| 2010     | California | 29-25     | Regional             |
| 2011     | California | 38-23     | College World Series |
| 2012     | California | 29-25     |                      |
| 2013     | California | 23-31     |                      |
| 2014     | California | 26-27     |                      |
| 2015     | California | 36-21     | Regional             |
| 2016     | California | 32-21     |                      |
| 2017     | California | 25-29     |                      |
| 2018     | Stanford   | 46-12     | Super Regional       |
| 2019     | Stanford   | 45-14     | Super Regional       |
| 2020*    | Stanford   | 5-11      | (COVID-19)           |
| 2021     | Stanford   | 39-17     | College World Series |
| 2022     | Stanford   | 47-18     | College World Series |
| 2023     | Stanford   | 44-20     | College World Series |
| 2024     | Stanford   | 22-32     |                      |
| 25 Years | Overall    | 773-591-2 |                      |
| 7 Years  | Stanford   | 248-124   |                      |
| 18 Years | California | 525-467-2 |                      |

David Esquer '87 was named Stanford's Clarke and Elizabeth Nelson Director of Baseball on June 16, 2017, becoming the 21st head coach in program history.

Esquer succeeded Mark Marquess, who retired after 41 years at the helm of the program. Esquer played under Marquess on Stanford's 1987 national championship team, and served as an assistant on The Farm from 1991-96. Prior to taking over the reins at Stanford, Esquer spent the previous 18 seasons as the head coach at California, where he was the 2011 National Coach of the Year and led the Bears to five NCAA Regionals and the 2011 College World Series.

The 2024 season will be Esquer's seventh in charge of the program, having guided Stanford to the 2018, 2022 and 2023 Pac-12 Conference championships, the inaugural 2022 Pac-12 Conference Tournament championship, five NCAA Regional appearances, four NCAA Super Regional appearances, and three consecutive College World Series appearances in 2021, 2022 and 2023.

In six-plus seasons at the helm of Stanford, Esquer has amassed a 248-124 (.667) overall record - the second-highest winning percentage of any coach in Stanford baseball history (Ray Young, .668). Esquer owns a career record of 773-591-2 through 24 seasons as a collegiate head coach. Included in the overall ledger is a 334-318 record in Pac-12 play, including a 116-60 mark while at Stanford

Esquer has been named Pac-12 Coach of the Year four times in his career, earning the honor in 2018, 2022 and 2023 with Stanford, and in 2001 at California. The 2022 and 2023 ABCA West Region Coach of the Year won his 100th game as Stanford's head coach on March 4, 2021 as the Cardinal walked off with a 7-6 victory over San Francisco in 10 innings. His 300th career Pac-12 win came against USC on May 21, 2022 to claim sole possession of 2022 Pac-12 title, while his 700th career win came in a 5-4 triumph vs. Arizona on May 28, 2022 at the Pac-12 Tournament. Esquer added his 100th Pac-12 win at Stanford on May 7, 2023 as the Cardinal defeated No. 20 Arizona State 9-4 to sweep a three-game road series. In total as a head coach, Esquer has guided his teams to 10 postseason appearances and four College World Series berths.

Stanford made its third consecutive appearance in the College World Series in 2023, including its 19th in program history, finishing the year with a 44-20 overall record and a 23-7 mark in the Pac-12 to win the conference regular season championship for the second consecutive season. The Cardinal entered the postseason ranked No. 6 in the nation according to D1Baseball and won a regional featuring No. 25 Texas A&M, Cal State Fullerton and San Jose State to advance and host a super regional. The Cardinal won three consecutive elimination games in the regional including defeating No. 25 Texas A&M twice, before winning two more against Texas in the super regional to punch a ticket to Omaha. The Cardinal hit .316 as a team (first in Pac-12 and 10th nationally) and averaged 8.36 runs per game while also leading the conference in home runs (117) and finishing second in slugging percentage (.539). On the pitching side, Stanford hurlers paced the Pac-12 in strikeouts per game (10.47) while registering a program-record 671 strikeouts to lead the Pac-12 and rank sixth in the nation. For the second consecutive season, Stanford cleaned up in the Pac-12 yearly award voting, capturing four of the five major Pac-12 yearly awards in addition to the batting champion in Tommy Troy. Esquer was named Coach of the Year, Alberto Rios won Player of the Year, Quinn Mathews earned Pitcher of the Year and Malcolm Moore took home Freshman of the Year. In addition to the yearly award winners, 12 Cardinal players earned All-Pac-12 honors, with Ryan Bruno, Carter Graham, Mathews, Braden Montgomery, Rios and Troy earning a spot on the first team. Five different Cardinal players earned All-America honors, including Bruno, Rios, Montgomery, Mathews and Troy, while Owen Cobb, Carter Graham and Eddie Park were named College Sports Communicators Academic All-Americans. Capping the stellar season, Esquer saw nine of his players drafted - headlined by Troy going 12th overall in the first round to the Arizona Diamondbacks.

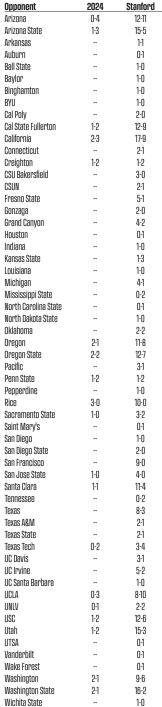
Stanford went 47-18 overall and 21-9 in the Pac-12 to win both the Pac-12 regular season and inaugural Pac-12 Tournament championships en route to advancing to Omaha in 2022. The 47 wins were tied for eighth-most in program history. Stanford, which entered the College World Series ranked No. 1 in the nation according to Collegiate Baseball, finished the year ranked No. 5 in the D1Baseball poll. Stanford hosted a regional and won its bracket to advance to the super regionals where it defeated Connecticut - winning five elimination games during the regional and super regional rounds to advance to Omaha. Putting together one of the best runs of baseball in program history, Stanford posted a 17-game win streak from May 3 to June 3 - the longest unbeaten streak since beginning the 1998 season 16-0-1, and the longest win streak since winning a program-best 18 straight from April 16 - May 24, 1996. Just as it did in 2021, Stanford led all teams in postseason home runs, connecting for 23 of its program-record 118 long balls during the 10-game postseason run. The Cardinal ranked second in the Pac-12 in average (.309) and led the Conference in slugging (536) and home runs (118) while hitting 71 in the last 27 games overall. On the pitching side. Stanford also led the Pac-12 in shutouts (9) - fifth-most in program history - and ranked third in ERA (4.23). Including Esquer's Pac-12 Coach of the Year selection, the Cardinal cleaned up in the Pac-12 postseason awards process, placing eight on All-Pac-12 teams and securing four of the five major Pac-12 yearly awards - with Alex Williams winning Pitcher of the Year, Adam Crampton winning Defensive Player of the Year and Braden Montgomery taking home Freshman of the Year. Williams was named a semifinalist for the 2022 College Baseball Hall of Fame National Pitcher of the Year Award and earned unanimous All-America honors, while Carter Graham and Brock Jones also earned All-America selections. Montgomery was a semifinalist for the 2022 John Olerud Two-Way Player of the Year and earned Freshman All-America honors after connecting for a Stanford freshman record 18 home runs. Standouts on the field and in the classroom, Williams and Jones were named CoSIDA Academic All-Americans. Williams was also named the 2022 Pac-12 Scholar-Athlete of the Year and was selected as Stanford's 2021-22 Pac-12 Tom Hansen Conference Medal recipient. The Cardinal saw six players drafted in the 2022 MLB Draft - headlined by Jones being selected 65th overall in the second round by the Rays.

Stanford finished the historic 2021 season ranked No. 5 nationally according to Collegiate Baseball and in the NCBWA poll, No. 7 according to Baseball America and the USA Today Coaches poll, and No. 8 according to D1Baseball after going 39-17 and 17-10 in Pac-12 play to claim third place in the conference standings. Esquer's Cardinal dropped back-to-back games just once in 2021 and finished the year 12-1 in weekend series. Stanford won the Stanford Regional and swept a Super Regional at Texas Tech to earn the berth in Omaha. Brendan Beck was a unanimous All-American and was named 2021 Pac-12 Pitcher of the Year, while Brock Jones and Zach Grech also earned All-America honors. Eight Cardinal players claimed All-Conference recognition, while Grech also earned Pac-12 Scholar Athlete of the Year. The Cardinal's 85 home runs, including an NCAA-high 22 in the postseason, were the eighth-most in Stanford history, while the .979 fielding percentage was the third-best in program history. Three Cardinal were drafted following the 2021 season, headlined by Beck being selected 55th overall in the second round by the New York Yankees.

Stanford posted a 45-14 record in 2019 before registering a 5-11 mark in a 2020 season cut short by the COVID-19 global pandemic. The Cardinal's .763 win percentage in 2019 tied for the fifth-best in program history, while its 14 losses matched the third-fewest. Stanford finished 22-7 in Pac-12 play, claiming second place before earning its 11th Super Regional berth overall, and the first since 2014. Nine Cardinal were drafted following the 2019 season, and Maverick Handley was named Co-Defensive Player of the Year.


In 2018, his first season in charge of the program, Esquer guided Stanford to its first Pac-12 Conference title since 2004, matching a program record for fewest losses with 12 (minimum 50 games played) while picking up Pac-12 Coach of the Year honors. Stanford's 46 wins equaled the 10th-most in program history to that point, while the Cardinal's .793 winning percentage ranked second. Nine Cardinal were named All-Pac-12, and Stanford hosted an NCAA Regional for the 17th time

#### DAVID ESQUER VS. ALL OPPONENTS Opponent 2024 Stanford Arizona **N-4** 12-11 Arizona State 1-3 15-5 Arkansas 1-1 Auburn N-1 Ball State 1-0 Baylor 1-0 Binghamton 1-0 RYII 1-0 Cal Poly 2-0 Cal State Fullerton 1-2 12-9 California 2-3 17-9 Connecticut 2-1 1-2 Creighton 1-2 CSU Bakersfield 3-0 CSUN 2-1 Fresno State 5-1



Wright State

1-0



Through 18 seasons at Cal, Esquer compiled a 525-467-2 (.529) overall record and mentored five MLB first-round selections. Conor Jackson was the first of the five first-round picks, selected by the Arizona Diamondbacks in 2003 before Brandon Morrow was selected fifth overall by the Seattle Mariners in 2006. David Cooper (Toronto Blue Jays, 2008) and Brett Jackson (Chicago Cubs, 2009) followed before right-hander Daulton Jefferies was drafted in 2016 by the Oakland A's.

During his time at the helm of the Cardinal program, Esquer has seen three more players selected in the first round of an MLB draft, running the total to eight in his career. Nico Hoerner was drafted 24th overall by the Chicago Cubs in 2018, while Kris Bubic was selected 40th overall by the Kansas City Royals in that same draft. Most recently, Tommy Troy was selected 12th overall by the Arizona Diamondbacks in the 2023 MLB draft.

Through 24 seasons as a collegiate head coach in the Pac-12, Esquer has seen 19 of his players garner All-America honors, 22 named All-Region, three claim Conference Player, Pitcher, and Freshman of the Year, and two more earn Conference Defensive Player of the Year.

A shortstop at Stanford from 1984-87, Esquer was a starter on the Cardinal's 1987 College World Series championship team. He earned all-tournament honors after hitting .350 with six RBIs in Omaha. He also earned All-Pac-10 Southern Division honors as a senior, batting .318 with 41 RBIs and 16 stolen bases. Esquer went on to play professional baseball for four seasons with the Baltimore Orioles, California Angels and Milwaukee Brewers.

Following his playing career, Esquer spent six seasons as an assistant under Coach Marquess. His time as an assistant with the Cardinal included five NCAA Regional appearances and a fifth-place finish at the 1995 College World Series. In three seasons as the top assistant at Pepperdine from 1997-99, Esquer was the program's chief recruiting coordinator as well as hitting instructor, infield coach and handler of the third base coaching duties.

Esquer was a three-sport star and class valedictorian at Palma High School in Salinas, Calif. He was tabbed the "Athlete of the Year" at Palma High School after being named team captain and MVP in baseball, football and basketball. Esquer earned a bachelor's degree in economics and a master's degree in sociology from Stanford in 1987. He and his wife, Lynn, have a daughter, Gabrielle, and son, Xavier.

# 19 | \$\int | MAY 24 AT 2024 PAC-12 BASEBALL TOURNAMENT

| Multiple Hit Games | 2   | 3  | 4 | 5+ | Total | Multiple RBI Games | 2  | 3  | 4 | 5+ | Total |
|--------------------|-----|----|---|----|-------|--------------------|----|----|---|----|-------|
| 1 Cobb, Owen       | 13  | 5  | 4 | -  | 22    | 6 Nati, Jimmy      | 7  | 3  | - | 2  | 12    |
| 22 MacDonald, Cort | 19  | 2  | - | -  | 21    | 10 Moore, Malcolm  | 2  | 2  | 3 | -  | 7     |
| 6 Nati, Jimmy      | 14  | 3  | 1 | 1  | 19    | 1 Cobb, Owen       | 1  | 3  | 3 | -  | 7     |
| 5 Haskins, Trevor  | 11  | 1  | 2 | -  | 14    | 22 MacDonald, Cort | 5  | 1  | - | -  | 6     |
| 2 Becerra, Temo    | 11  | 3  | - | -  | 14    | 16 Larson, Brandon | 4  | 2  | - | -  | 6     |
| 10 Moore, Malcolm  | 10  | 2  | - | -  | 12    | 21 Saum, Charlie   | 4  | -  | 1 | -  | 5     |
| 13 Hott, Ethan     | 9   | 2  | - | -  | 11    | 27 Reynolds, Brady | 2  | 2  | - | -  | 4     |
| 21 Saum, Charlie   | 6   | 1  | - | -  | 7     | 13 Hott, Ethan     | 3  | -  | - | -  | 3     |
| 16 Larson, Brandon | 5   | -  | 1 | -  | 6     | 2 Becerra, Temo    | 1  | 1  | 1 | -  | 3     |
| 39 Sapien, Jake    | 2   | 1  | - | -  | 3     | 5 Haskins, Trevor  | -  | 1  | - | 2  | 3     |
| 11 Lavin, Luke     | 3   | -  | - | -  | 3     | 39 Sapien, Jake    | 2  | -  | - | -  | 2     |
| 27 Reynolds, Brady | 2   | -  | - | -  | 2     | 33 Springer, Gabe  | 1  | -  | - | -  | 1     |
| 4 Campbell, Saborn | 1   | -  | - | -  | 1     | TEAM               | 32 | 15 | 8 | 4  | 59    |
| TEAM               | 106 | 20 | 8 | 1  | 135   |                    |    |    |   |    |       |

| Hitting Streaks    | Longest | Current | <b>Current Streak Notes</b>         | Reached Base Streaks | Longest | Current |
|--------------------|---------|---------|-------------------------------------|----------------------|---------|---------|
| 1 Cobb, Owen       | 13      | 5       | .409 (9x22), 4 R, 2 2B, RBI         | 22 MacDonald, Cort   | 16      | 3       |
| 6 Nati, Jimmy      | 10      | 3       | .308 (4x13), R, 3 2B, 4 RBIs        | 6 Nati, Jimmy        | 15      | 3       |
| 22 MacDonald, Cort | 10      | 1       |                                     | 27 Reynolds, Brady   | 15      | -       |
| 5 Haskins, Trevor  | 9       | -       |                                     | 10 Moore, Malcolm    | 13      | 13      |
| 2 Becerra, Temo    | 9       | 9       | .303 (10x33), 3 R, 2 2B, 3B, 4 RBIs | 5 Haskins, Trevor    | 13      | 2       |
| 13 Hott, Ethan     | 7       | 2       |                                     | 1 Cobb, Owen         | 13      | 5       |
| 27 Reynolds, Brady | 7       | -       |                                     | 13 Hott, Ethan       | 10      | 2       |
| 10 Moore, Malcolm  | 7       | 2       |                                     | 2 Becerra, Temo      | 9       | 9       |
| 21 Saum, Charlie   | 6       | -       |                                     | 39 Sapien, Jake      | 8       | 4       |
| 44 Blair, Brett    | 5       | -       |                                     | 11 Lavin, Luke       | 8       | 1       |
| 11 Lavin, Luke     | 5       | -       |                                     | 21 Saum, Charlie     | 7       | 6       |
| 16 Larson, Brandon | 5       | 2       |                                     | 16 Larson, Brandon   | 6       | 2       |
| 39 Sapien, Jake    | 3       | 2       |                                     | 44 Blair, Brett      | 5       | 1       |
| 4 Campbell, Saborn | 2       | -       |                                     | 4 Campbell, Saborn   | 4       | -       |
| 33 Springer, Gabe  | 2       | -       |                                     | 33 Springer, Gabe    | 3       | -       |
| 15 Hampton, Champ  | 1       | 1       |                                     | 15 Hampton, Champ    | 1       | 1       |

| STARTERS SUMMARY     |    |    |    |    |    |    |        |    |    |    |    |    |     |     |     |       |       |     |     |     |     |
|----------------------|----|----|----|----|----|----|--------|----|----|----|----|----|-----|-----|-----|-------|-------|-----|-----|-----|-----|
|                      |    |    |    |    |    | Po | sition | 1  |    |    |    |    |     |     |     | Batti | ng Or | der |     |     |     |
| Player               | GS | р  | с  | 1b | 2b | 3b | SS     | lf | cf | rf | of | dh | 1st | 2nd | 3rd | 4th   | 5th   | 6th | 7th | 8th | 9th |
| 1 Cobb, Owen         | 54 |    |    |    | 54 |    |        |    |    |    |    |    | 31  | 3   |     |       |       |     |     | 1   | 19  |
| 6 Nati, Jimmy        | 53 |    |    | 37 |    | 2  |        | 8  |    | 6  |    |    |     | 9   | 10  | 19    | 14    | 1   |     |     |     |
| 10 Moore, Malcolm    | 53 |    | 49 |    |    |    |        |    |    |    |    | 4  | 4   | 4   | 25  | 17    | 3     |     |     |     |     |
| 2 Becerra, Temo      | 52 |    |    |    |    | 50 | 2      |    |    |    |    |    |     | 6   |     |       | 2     | 10  | 21  |     | 13  |
| 5 Haskins, Trevor    | 52 |    |    |    |    |    | 52     |    |    |    |    |    | 2   |     |     | 7     | 5     | 1   | 2   | 35  |     |
| 22 MacDonald, Cort   | 51 |    |    |    |    |    |        | 30 | 15 | 6  |    |    | 14  | 14  | 18  |       |       |     |     | 1   | 4   |
| 13 Hott, Ethan       | 37 |    |    |    |    |    |        |    | 37 |    |    |    | 3   | 17  |     |       |       | 2   | 3   | 8   | 4   |
| 27 Reynolds, Brady   | 31 |    |    |    |    |    |        |    |    | 31 |    |    |     | 1   |     | 5     | 1     | 4   | 11  | 1   | 8   |
| 16 Larson, Brandon   | 27 |    |    | 17 |    |    |        |    |    |    |    | 10 |     |     | 1   | 1     | 9     | 15  | 1   |     |     |
| 21 Saum, Charlie     | 24 |    | 5  |    |    |    |        |    |    |    |    | 19 |     |     |     | 4     | 2     | 9   | 8   | 1   |     |
| 11 Lavin, Luke       | 22 |    |    |    |    |    |        | 11 |    | 4  |    | 7  |     |     |     |       | 15    | 5   | 1   | 1   |     |
| 39 Sapien, Jake      | 19 |    |    |    |    |    |        | 5  |    | 2  |    | 12 |     |     |     | 1     | 3     | 7   | 3   | 3   | 2   |
| 42 Lim, Christian    | 14 | 14 |    |    |    |    |        |    |    |    |    |    |     |     |     |       |       |     |     |     |     |
| 28 Scott, Matt       | 14 | 14 |    |    |    |    |        |    |    |    |    |    |     |     |     |       |       |     |     |     |     |
| 25 Dugan, Nick       | 10 | 10 |    |    |    |    |        |    |    |    |    |    |     |     |     |       |       |     |     |     |     |
| 4 Campbell, Saborn   | 7  |    |    |    |    |    |        |    | 2  | 5  |    |    |     |     |     |       |       |     | 1   | 3   | 3   |
| 19 Volchko, Joey     | 6  | 6  |    |    |    |    |        |    |    |    |    |    |     |     |     |       |       |     |     |     |     |
| 30 Speshyock, Ryan   | 5  | 5  |    |    |    |    |        |    |    |    |    |    | .   |     |     |       |       |     |     |     |     |
| 33 Springer, Gabe    | 2  |    |    |    |    | 2  |        |    |    |    |    |    |     |     |     |       |       |     | 1   |     | 1   |
| 44 Blair, Brett      | 2  |    |    |    |    |    |        |    |    |    |    | 2  |     |     |     |       |       |     | 2   |     |     |
| 24 Keenan, Aidan     | 2  | 2  |    |    |    |    |        |    |    |    |    |    | .   |     |     |       |       |     |     |     |     |
| 20 Fleischli, Nathan | 1  | 1  |    |    |    |    |        |    |    |    |    |    |     |     |     |       |       |     |     |     |     |
| 12 O'Harran, Toran   | 1  | 1  |    |    |    |    |        |    |    |    |    |    | .   |     |     |       |       |     |     |     |     |
| 34 Moore Trevor      | 1  | 1  |    |    |    |    |        |    |    |    |    |    |     |     |     |       |       |     |     |     |     |

| Score by innings<br>Stanford<br>Opponents | 1<br>25<br>32 | <b>2</b><br>37<br>32 | <b>3</b><br>38<br>53 | <b>4</b><br>38<br>33 | <b>5</b><br>51<br>56 | <b>6</b><br>30<br>38 | 7<br>13<br>32 | <b>8</b><br>33<br>60 | 9<br>21<br>39 | <b>EX</b> 7 3 | <b>Total</b> 293 378          |                       | _ |
|---|---------------|----------------------|----------------------|----------------------|----------------------|----------------------|---------------|----------------------|---------------|---------------|-------------------------------|-----------------------|---|
| Record when                               |               |                      |                      |                      |                      |                      |               |                      |               |               | 0                             | 1810                  |   |
| Overall                                   | 22-32         |                      |                      |                      | 6 lea                |                      |               | 20-4                 |               |               | Current Streak                | W2                    |   |
| Conference                                | 11-19         |                      |                      |                      |                      | iling                |               | 0-28                 |               |               | ngest Win Streak              | 5                     |   |
| Non-Conference                            | 11-13         |                      |                      |                      |                      | tied.                |               | 2-0                  |               | Long          | est Losing Streak             | 10                    |   |
| Home games                                | 13-16         |                      |                      |                      | 7 lea                |                      |               | 19-2                 |               |               | Last 5 / Last 10              | 2-3 / 2-8             |   |
| Away games                                | 7-16          |                      |                      |                      | tra                  |                      |               | 1-28                 |               |               |                               |                       |   |
| Neutral site                              | 2-0           |                      |                      |                      |                      | . tied               |               | 2-1                  |               |               | When ranked                   | 0-0                   |   |
| Day games                                 | 15-20         |                      |                      |                      | 8 lea                |                      |               | 18-2                 |               |               | When unranked                 | 22-32                 |   |
| Night games                               | 7-12          |                      |                      |                      | tra                  |                      |               | 1-27                 |               |               | vs. ranked                    | 4-6                   |   |
| vs Left starter                           | 4-11          |                      |                      |                      |                      | . tied               |               | 3-1                  |               |               | vs. unranked                  | 18-26                 |   |
| vs Right starter                          | 18-21         |                      |                      |                      |                      |                      |               |                      |               |               | vs. uili dikeu                | 18-20                 |   |
| 1-Run games                               | 6-3           |                      | -                    | Hit 0 h              |                      |                      |               | 6-17                 |               |               | a at also consider a consider | 074                   |   |
| 2-Run games                               | 4-7           |                      |                      |                      | hom                  |                      |               | 5-11                 |               |               | Midweek games                 | 3-7 *                 |   |
| 5+Run games                               | 6-16          |                      |                      | 2+ ŀ                 | iome                 | runs                 |               | 11-4                 |               |               | Weekend series                | 5-9 <b>*</b>          |   |
| Extra innings<br>Shutouts                 | 1-2<br>0-4    | 0-                   |                      |                      |                      |                      |               | 0.14                 |               |               | Sweeps / Swept                | 1/3*                  |   |
| Snutouts                                  | 0-4           | Op                   |                      | ent 0 h<br>1         |                      |                      |               | 8-14<br>10-8         |               |               |                               |                       |   |
| 6   | 1-16          |                      |                      |                      | nom                  |                      |               | 4-10                 |               |               | Monday                        | 2-4                   |   |
| Scoring 0-2 runs<br>3-5 runs              | 6-7           |                      |                      | ••••                 | Z <sup>7</sup>       | - HKS                |               | 4-10                 |               |               | Tuesday                       | 3.3                   |   |
| 5-5 runs                                  | 9-8           |                      |                      | Mac                  | le 0 e               | ****                 |               | 8-9                  |               |               | Wednesday                     | 1-0                   |   |
| 0-9 runs                                  | 9-8<br>6-1    |                      |                      | Mac                  |                      | error                |               | 9-14                 |               |               | Thursday                      | 0-2                   |   |
| 10+ Tulis                                 | 0-1           |                      |                      |                      | 1<br>. 2+ e          |                      |               | 5-14                 |               |               |                               |                       |   |
| Opponent 0.3 mins                         | 8-0           |                      |                      |                      | . z+ e               | 11015                |               | 5-9                  |               |               | Friday                        | 5-9                   |   |
| Opponent 0-2 runs<br>3-5 runs             | 5-9           |                      | 000                  | . mac                | 1.0.                 | ****                 |               | 7-16                 |               |               | Saturday                      | 6-7                   |   |
| 6-9 runs                                  | 8-9           |                      | Opp                  |                      |                      | error                |               | 7-10                 |               |               | Sunday                        | 5-7                   |   |
| 10+ runs                                  | 1-14          |                      |                      |                      |                      |                      |               | 8-6                  |               |               |                               |                       |   |
| 10+ runs                                  | 1-14          |                      |                      |                      | . z+ e               | 11015                |               | 0-0                  |               |               | February                      | 3-5                   |   |
| Scored in 1st inning                      | 8-8           |                      | 0                    | ut-hit               | onno                 | nont                 |               | 19-9                 |               |               | March                         | 8-8                   |   |
| Opp. scored in 1st                        | 2-15          |                      |                      | nit by               |                      |                      |               | 2-22                 |               |               | April                         | 9-9                   |   |
| Scores first                              | 15-14         |                      | Jut-I                |                      | oppo<br>ts are       |                      |               | 1-1                  |               |               |                               | 2-10                  |   |
| Opp. scores first                         | 7-18          |                      |                      | ПІ                   | to dit               | : ueu                |               | 1-1                  |               |               | May                           |                       |   |
| opp. scores ilist                         | 1-10          |                      |                      |                      |                      |                      |               |                      |               |               | June                          | 0-0                   |   |
|   |               |                      |                      |                      |                      |                      |               |                      |               | *             | Does not include Pac          | -19 Tournament (9-0)  |   |
| Record when opponen                       | t scores:     |                      |                      |                      |                      |                      |               |                      |               |               | DOGS HOL HIGHUG FOU           | IL TOUT HUMONIL (E-U) |   |

| Pacard      | when op    | nonont    | scoros:    |           |           |           |           |           |          | * Does no | t include   |
|-------------|------------|-----------|------------|-----------|-----------|-----------|-----------|-----------|----------|-----------|-------------|
| Runs<br>W-L | 0<br>0-0   | 1<br>4-0  | 2<br>4-0   | 3<br>3-3  | 4<br>1-2  | 5<br>1-4  | 6<br>4-1  | 7<br>3-3  | 8<br>1-3 | 9<br>0-2  | 10+<br>1-1- |
| Record      | when lea   | ding aft  | ter:       |           |           |           |           |           |          |           |             |
| Inn.<br>W-L | 1<br>8-4   | 2<br>8-10 | 3<br>11-10 | 4<br>17-7 | 5<br>21-5 | 6<br>20-4 | 7<br>19-2 | 8<br>18-2 |          |           |             |
| Record      | when tra   | iling aft | er:        |           |           |           |           |           |          |           |             |
| Inn.<br>W-L | 1<br>1-14  | 2<br>5-15 | 3<br>4-19  | 4<br>3-21 | 5<br>0-24 | 6<br>0-28 | 7<br>1-28 | 8<br>1-27 |          |           |             |
| Record      | when tie   | d after:  |            |           |           |           |           |           |          |           |             |
| Inn.<br>W-L | 1<br>13-14 | 2<br>9-7  | 3<br>7-3   | 4<br>2-4  | 5<br>1-3  | 6<br>2-0  | 7<br>2-1  | 8<br>3-1  |          |           |             |
| ** L        | 13 14      | 5 1       | 1 5        | 2 7       | 1.5       | 2 0       | 2 1       | 5 1       |          |           |             |

Current winning streak: 2 Longest winning streak: 5 Longest losing streak: 10

# STANFORD IN THE NCAA RANKINGS

Stanford - 2023-24 Baseball Ranking Summary thru games 05/22/2024

| Statistic                                   | National<br>Rank | Conference<br>Rank | Value | National Leader    | Value | Conference<br>Leader        | Value |
|---|------------------|--------------------|-------|--------------------|-------|-----------------------------|-------|
| Base on Balls (294 ranked)                  | 249              | 10                 | 205   | Troy               |       | Oregon St.                  | 358   |
| Batting Average (295 ranked)                | 118              | 5                  | 0.284 | Austin Peay        | 0.361 | Arizona St.                 | 0.316 |
| Double Plays (295 ranked)                   | 126              | 8                  | 36    | Rice               | 61    | Utah                        | 52    |
| Double Plays Per Game (295 ranked)          | 139              | 8                  | 0.67  | Col. of Charleston | 1.18  | Utah                        | 0.95  |
| Doubles (295 ranked)                        | 67               | 4                  | 109   | Austin Peay        | 154   | Arizona St.                 | 143   |
| Doubles Per Game (295 ranked)               | 72               | 4                  | 2.02  | Columbia           | 2.98  | Arizona St.                 | 2.51  |
| Earned Run Average (295 ranked)             | 194              | 10                 | 6.55  | Lamar University   | 3.52  | Oregon St.                  | 4.03  |
| Fielding Percentage (295 ranked)            | 124              | 5                  | 0.971 | Notre Dame         | 0.985 | Washington                  | 0.979 |
| Hit Batters (295 ranked)                    | 143              | 5                  | 71    | Saint Peter's      | 131   | Oregon St.                  | 81    |
| Hit by Pitch (294 ranked)                   | 243              | 8                  | 54    | UC Irvine          | 156   | Utah                        | 84    |
| Hits (295 ranked)                           | 101              | 6                  | 529   | Austin Peay        | 724   | Arizona St.                 | 648   |
| Hits Allowed Per Nine Innings (295 ranked)  | 97               | 5                  | 9.38  | Arkansas           | 7.01  | Oregon                      | 8.09  |
| Home Runs (295 ranked)                      | 163              | 6                  | 55    | Austin Peay        | 146   | Oregon St.                  | 111   |
| Home Runs Per Game (295 ranked)             | 171              | 6                  | 1.02  | Austin Peay        | 2.65  | Oregon St.                  | 2.02  |
| On Base Percentage (295 ranked)             | 217              | 7                  | 0.368 | Austin Peay        | 0.458 | Oregon St.                  | 0.425 |
| Runs (295 ranked)                           | 244              | 9                  | 293   | Austin Peay        | 605   | Oregon St.                  | 487   |
| Sacrifice Bunts (295 ranked)                | 86               | 3                  | 26    | Western Ky.        | 74    | Southern California<br>Utah | 33    |
| Sacrifice Flies (295 ranked)                | 196              | 8                  | 20    | Nicholls           | 47    | Southern California         | 30    |
| Scoring (295 ranked)                        | 263              | 10                 | 5.4   | Austin Peay        | 11.0  | Oregon St.                  | 8.9   |
| Shutouts (134 ranked)                       |                  |                    |       | Texas A&M          | 10    | Oregon St.                  | 6     |
| Slugging Percentage (295 ranked)            | 154              | 6                  | 0.438 | Austin Peay        | 0.667 | Oregon St.                  | 0.567 |
| Stolen Bases (295 ranked)                   | 235              | 10                 | 39    | VMI                | 178   | Utah                        | 88    |
| Stolen Bases Per Game (295 ranked)          | 242              | 10                 | 0.72  | VMI                | 3.18  | Utah                        | 1.60  |
| Strikeout-to-Walk Ratio (295 ranked)        | 145              | 10                 | 1.77  | Arizona            | 3.48  | Arizona                     | 3.48  |
| Strikeouts Per Nine Innings (295 ranked)    | 34               | 2                  | 9.8   | Arkansas           | 12.1  | Arizona St.                 | 10.1  |
| Triple Plays (1 ranked)                     |                  |                    |       | 8 teams tied       | 1     | Arizona St.<br>UCLA         | 1     |
| Triples (295 ranked)                        | 208              | 9                  | 7     | Wofford            | 30    | Arizona                     | 24    |
| Triples Per Game (295 ranked)               | 222              | 10                 | 0.13  | Wofford            | 0.57  | Arizona                     | 0.44  |
| WHIP (295 ranked)                           | 175              | 10                 | 1.66  | Lamar University   | 1.19  | Oregon St.                  | 1.34  |
| WL Pct (295 ranked)                         | 217              | 8                  | 0.407 | Tennessee          | 0.807 | Oregon St.                  | 0.745 |
| Walks Allowed Per Nine Innings (295 ranked) | 238              | 11                 | 5.52  | Arizona            |       | Arizona                     | 2.57  |

| Statistic  Player Rank Rank Rank Rank Rank Rank Rank Rank  | 2.07           |
|--|----------------|
| Base on Balls (22 ranked)  | Value          |
| Batting Average (250 ranked)  Complete (250 ranked)  Doubles (12 franked)  Doubles (12 f | 69             |
| Complete Games (47 ranked)  Doubles (126 ranked)  Doubles (126 ranked)  Doubles (126 ranked)  Jimmy Nati  2 2 2 17 yer MacGregor, Northeastern  29 Ryan Campos, Arzona St.  Doubles (126 ranked)  Jimmy Nati  24 2 0.42 17 yer MacGregor, Northeastern  29 Ryan Campos, Arzona St.  29 Ryan Campos, Arzona St.  20 Ryan Campos, Arzona St.  152 Adden May, Oregon St.  153 Adden May, Oregon St.  154 Adden May, Oregon St.  154 Adden May, Oregon St.  155 Adden May, Oregon St.  155 Adden May, Oregon St.  156 Adden May, Oregon St.  156 Adden May, Oregon St.  157 Landwehr, Mount St. Mary's  157 Landwehr, Mount St. Mary's  158 Adden May, Oregon St.  159 Adden May, Oregon St.  150 Adden May, Oregon St.  151 Landwehr, Mount St. Mary's  151 Landwehr, Mount St. Mary's  152 Adden May, Oregon St.  153 Adden May, Oregon St.  154 Landwehr, Mount St. Mary's  155 Adden May, Oregon St.  155 Adden May, Oregon St.  156 Adden May, Oregon St.  157 Landwehr, Mount St. Mary's  158 Adden May, Oregon St.  159 Adden May, Oregon St.  150 Adden  | 1.28           |
| Doubles (125 ranked)   | 0.423          |
| Double Pie Game (145 ranked)   | 2              |
| Earned Run Average (200 ranked)  | 25             |
| Games Started (77 ranked)  | 0.44           |
| Matt Scott   77  | 2.59           |
| His Py Pich   Per Game (150 ranked)  | 15<br>15<br>15 |
| Hist Dy Hoch (121 ranked)  | 17             |
| His Fird Faraked   | 0.32           |
| Has Allowed Per Nine Immings (150 ranked)  Allowed Per Ni | 16             |
| Hist Per Garne (149 ranked)  | 85             |
| Home Runs (12f ranked)   | 5.93           |
| Home Runs Per Game (150 ranked)   On Base Percenting (150 ranked)   On Base Per Came (150 ranked)   On Base Percenting (150 ranked)   On Bas   | 1.52           |
| On Base Percentage (150 ranked) Place Percentage (150 ranked) Place Rome (140  | 26             |
| Pitching Appearances (107 ranked)   Trevor Moore   45   2   27   Hunter Holmes, Wichita St.   35   Xavier Marinez, Southern Californ Runs (148 ranked)   Lyfe Miller-Green, Austin Peay   94   Travis Bazzana, Oregon St.  | 0.48           |
| Ryan Mullan, LMU (CA)   S5   | 0.582          |
| Runs Bated in (198 narked)   | 29             |
| Rune Batted in Per Gamer (150 ranked)  | 80             |
| Runs Per Game (148 ranked)   | 69             |
| Sacrifice Bunts (138 ranked)   | 1.25           |
| Scarriice Butts Per Game (149 ranked)   138   4   6  | 1.48           |
| Matt King, UTSA  | 8              |
| Crew Parke, Washington St.   Crew Parke, Washington St.  | 0.19           |
| Nick Dugan   231   10   SiEhan Bates, Louisiana Tech   15 Micah Ashman, Utah   | 7 7            |
| Solien Bases (135 ranked)   Justin Sierra, FDU 44  Kai Roberts, Utah   Sicilen Bases (145 ranked)   Jackson Strong, Canisius   Scilen Bases (146 ranked)   Jackson Strong, Canisius   Scilen Bases (146 ranked)   Jackson Strong, Canisius   Scilen Bases (146 ranked)   Jackson Strong, Canisius   Scilen Bases   Scilen Bases   Jackson Strong, Canisius   Scilen Bases   Jackson Strong, Canisius   Jackso   | 11<br>11       |
| Solein Bases Per Game (148 ranked)   Jackson Storog, Canisius   0.88 Kal Roberts, Utah   Strikeouts Own Hate (149 ranked)   Kyle Roche, Richmond   20 (20m Walty, Artzona   101 (Chase Burns, Wake Forest   169 Matt Scott   101 (Chase Burns, Wake Forest   169 Matt Scott, Stanford   169 Matt Scott   101 (Chase Burns, Wake Forest      | 0.948          |
| Kyle Roche, Richmond   22,00 Cam Walty, Arizona   Strikeout-to-Walk Ratio (149 ranked)   Kyle Roche, Richmond   22,00 Cam Walty, Arizona   Strikeouts (143 ranked)   Matt Scott   29   1   101 (Chase Burns, Walke Forest   169 Matt Scott, Stanford   169 Matt Scott   160 Matt Sco   | 33             |
| Matt Scott   29   101 (Thase Burns, Wake Forest   169 (Matt Scott, Stanford   167 (This Burns, Wake Forest   169 (Matt Scott, Stanford   167 (This Burns, Wake Forest   169 (Matt Scott, Stanford   167 (This Burns, Wake Forest   169 (Matt Scott, Stanford   167 (This Burns, Wake Forest   169 (Matt Scott, Stanford   169 (Matt Scott   167 (Matt Scott   16   | 0.60           |
| Christian Lim   76   6   86  | 5.75           |
| Christian Lim 116 6 10.05  | 101            |
| Total Bases (147 rankert) Charlie Condon Georgia 210 Travis Razzana Oranon St  | 13.65          |
|  | 184            |
| Toughest to Strike Out (150 ranked)  Jonathan Luders, Seton Hall  21.1 Jarren Advincula, California  | 13.1           |
| Triples (124 ranked) Ethan Conrad, Marist 13 Emilio Corona, Arizona  | 7              |
| Triples Per Game (149 ranked) Ethan Conrad, Marist 0.25 Emilio Corona, Arizona   | 0.13           |
| Victories (127 ranked)  Michael Ross, Samford Matthew Matthijs, North Carolina 12 Cam Walty, Arizona Matthew Matthijs, North Carolina 12   | 8              |
| WHIP (150 ranked) Ryan Gallagher, UC Santa Barbara 0.81 Aiden May, Oregon St.  | 1.03           |
| Walks Allowed Per Nine Innings (150 ranked) Kyle Roche, Richmond 0.33 (Cam Walty, Arizona  | 1.38           |

|    | STANFORD HOME RUNS # PLAYER(#) GM DATE OPPONENT PITCHER ON INN OUT COUNT SCORE FINAL |    |      |                          |                      |   |   |   |     |       |              |  |  |  |  |
|----|--|----|------|--------------------------|----------------------|---|---|---|-----|-------|--------------|--|--|--|--|
|    |  |    |      |                          |                      |   |   |   |     |       |              |  |  |  |  |
| 1  | Charlie Saum (1)   | 2  | 2/16 | Cal State Fullerton (G2) | Mikiah Negrete (L)   | 0 | 2 | 1 | 3-2 | 0-3   | L, 6-15      |  |  |  |  |
| 2  | Cort MacDonald (1)   | 3  | 2/18 | Cal State Fullerton      | Aaron Ceniceros (R)  | 1 | 7 | 0 | 2-1 | 2-1   | W, 4-1       |  |  |  |  |
| 3  | Malcolm Moore (1)  | 4  | 2/19 | UNLV                     | Rylan Charles (L)    | 2 | 9 | 0 | 0-0 | 5-10  | L, 8-10      |  |  |  |  |
| 4  | Brandon Larson (1)   | 6  | 2/24 | Penn State               | Jaden Henline (R)    | 1 | 2 | 0 | 1-0 | 0-3   | L, 2-13 (7)  |  |  |  |  |
| 5  | Brady Reynolds (1)   | 7  | 2/25 | Penn State               | Mason Butash (R)     | 2 | 2 | 0 | 2-0 | 0-3   | W, 9-5       |  |  |  |  |
| 6  | Owen Cobb (1)  | 7  | 2/25 | Penn State               | Ben DeMell (R)       | 3 | 3 | 2 | 1-1 | 5-3   | W, 9-5       |  |  |  |  |
| 7  | Owen Cobb (2)  | 8  | 2/26 | San Jose State           | Tyler Albanese (R)   | 0 | 5 | 2 | 3-2 | 5-3   | W, 9-4       |  |  |  |  |
| 8  | Owen Cobb (3)  | 8  | 2/26 | San Jose State           | Corey Sanchez (L)    | 0 | 7 | 1 | 1-1 | 6-4   | W, 9-4       |  |  |  |  |
| 9  | Malcolm Moore (2)  | 9  | 3/1  | at Rice                  | Parker Smith (R)     | 0 | 1 | 2 | 2-0 | 0-0   | W, 6-2       |  |  |  |  |
| 10 | Malcolm Moore (3)  | 11 | 3/3  | at Rice                  | Tom Vincent (L)      | 1 | 5 | 2 | 0-0 | 2-2   | W, 4-3       |  |  |  |  |
| 11 | Jimmy Nati (1)   | 14 | 3/9  | at Washington            | Calvin Kirchoff (R)  | 0 | 1 | 2 | 3-2 | 0-0   | W, 4-2       |  |  |  |  |
| 12 | Malcolm Moore (4) *  | 14 | 3/9  | at Washington            | Calvin Kirchoff (R)  | 0 | 5 | 0 | 0-0 | 1-1   | W, 4-2       |  |  |  |  |
| 13 | Malcolm Moore (5)  | 15 | 3/10 | at Washington            | Spencer Dessart (R)  | 0 | 1 | 1 | 1-2 | 0-0   | L, 2-9       |  |  |  |  |
| 14 | Cort MacDonald (2) *   | 16 | 3/15 | USC                      | Josh Blum (R)        | 0 | 9 | 0 | 1-2 | 1-5   | L, 2-5       |  |  |  |  |
| 15 | Charlie Saum (2) *   | 18 | 3/17 | USC                      | Josh Blum (R)        | 0 | 9 | 0 | 0-1 | 5-11  | L, 8-11      |  |  |  |  |
| 16 | Gabe Springer (1)  | 18 | 3/17 | USC                      | Josh Blum (R)        | 1 | 9 | 0 | 1-1 | 6-11  | L, 8-11      |  |  |  |  |
| 17 | Malcolm Moore (6) *  | 20 | 3/24 | Creighton                | Malakai Vetock (R)   | 0 | 9 | 0 | 3-2 | 1-8   | L, 2-8       |  |  |  |  |
| 18 | Cort MacDonald (3)   | 24 | 3/30 | at Utah                  | Brett Porthan (R)    | 0 | 1 | 1 | 1-1 | 0-0   | W, 13-6 (11) |  |  |  |  |
| 19 | Malcolm Moore (7)  | 24 | 3/30 | at Utah                  | Brett Porthan (R)    | 0 | 3 | 1 | 2-1 | 2-0   | W, 13-6 (11) |  |  |  |  |
| 20 | Trevor Haskins (1) *   | 24 | 3/30 | at Utah                  | Brett Porthan (R)    | 0 | 4 | 0 | 1-1 | 4-2   | W, 13-6 (11) |  |  |  |  |
| 21 | Malcolm Moore (8)  | 25 | 4/1  | at Texas Tech            | Jack Washburn (R)    | 1 | 3 | 2 | 2-0 | 0-1   | L, 9-10 (11) |  |  |  |  |
| 22 | Charlie Saum (3) *   | 26 | 4/2  | at Texas Tech            | Hudson Luce (L)      | 0 | 6 | 0 | 2-1 | 3-15  | L, 12-15     |  |  |  |  |
| 23 | Owen Cobb (4)  | 26 | 4/2  | at Texas Tech            | Carson Baugh (L)     | 2 | 7 | 0 | 3-1 | 4-15  | L, 12-15     |  |  |  |  |
| 24 | Charlie Saum (4)   | 26 | 4/2  | at Texas Tech            | Cole Kaase (R)       | 2 | 8 | 1 | 3-1 | 8-15  | L, 12-15     |  |  |  |  |
| 25 | Trevor Haskins (2)   | 26 | 4/2  | at Texas Tech            | Isaiah Rhodes (R)    | 0 | 9 | 1 | 0-0 | 11-15 | L, 12-15     |  |  |  |  |
| 26 | Brady Reynolds (2)   | 27 | 4/5  | Washington State         | Chase Grillo (R)     | 2 | 9 | 1 | 2-1 | 2-3   | W, 5-3       |  |  |  |  |
| 27 | Jimmy Nati (2)   | 28 | 4/6  | Washington State         | Connor Wilford (R)   | 0 | 2 | 0 | 0-0 | 0-0   | W, 3-1       |  |  |  |  |
| 28 | Owen Cobb (5)  | 28 | 4/6  | Washington State         | Connor Wilford (R)   | 0 | 3 | 1 | 1-0 | 1-0   | W, 3-1       |  |  |  |  |
| 29 | Owen Cobb (6)  | 29 | 4/6  | Washington State         | Kevin Haynes (R)     | 1 | 4 | 0 | 1-1 | 5-2   | L, 7-9 (11)  |  |  |  |  |
| 30 | Jimmy Nati (3) *   | 32 | 4/13 | at #5 Oregon State       | Jacob Kmatz (R)      | 0 | 2 | 0 | 0-1 | 0-0   | L, 1-3       |  |  |  |  |
| 31 | Trevor Haskins (3) *   | 33 | 4/14 | at #5 Oregon State       | Eric Segura (R)      | 0 | 3 | 0 | 0-0 | 0-0   | W, 11-10     |  |  |  |  |
| 32 | Charlie Saum (5) *   | 33 | 4/14 | at #5 Oregon State       | Laif Palmer (R)      | 0 | 9 | 0 | 0-0 | 10-10 | W, 11-10     |  |  |  |  |
| 33 | Malcolm Moore (9) *  | 35 | 4/19 | #16 Oregon               | RJ Gordon (R)        | 0 | 2 | 0 | 0-0 | 0-2   | W, 19-7      |  |  |  |  |
| 34 | Malcolm Moore (10)   | 35 | 4/19 | #16 Oregon               | RJ Gordon (R)        | 1 | 5 | 0 | 1-1 | 7-5   | W, 19-7      |  |  |  |  |
| 35 | Malcolm Moore (11)   | 35 | 4/19 | #16 Oregon               | Ryan Featherston (R) | 0 | 7 | 1 | 3-2 | 9-5   | W, 19-7      |  |  |  |  |
| 36 | Brandon Larson (2)   | 35 | 4/19 | #16 Oregon               | Matthew Grabmann (R) | 2 | 8 | 0 | 1-1 | 15-6  | W, 19-7      |  |  |  |  |
| 37 | Charlie Saum (6)   | 36 | 4/20 | #16 Oregon               | Grayson Grinsell (L) | 0 | 2 | 1 | 2-2 | 0-2   | L, 5-17      |  |  |  |  |
| 38 | Trevor Haskins (4) *   | 36 | 4/20 | #16 Oregon               | Grayson Grinsell (L) | 0 | 5 | 0 | 3-2 | 1-5   | L, 5-17      |  |  |  |  |
| 39 | Owen Cobb (7)  | 36 | 4/20 | #16 Oregon               | Grayson Grinsell (L) | 0 | 5 | 1 | 1-1 | 2-5   | L, 5-17      |  |  |  |  |
| 40 | Charlie Saum (7)   | 37 | 4/21 | #16 Oregon               | Kevin Seitter (R)    | 0 | 4 | 1 | 2-0 | 1-5   | W, 10-7      |  |  |  |  |
| 41 | Malcolm Moore (12)   | 37 | 4/21 | #16 Oregon               | Kevin Seitter (R)    | 3 | 4 | 2 | 1-0 | 3-5   | W, 10-7      |  |  |  |  |
| 42 | Jimmy Nati (4)   | 37 | 4/21 | #16 Oregon               | Logan Mercado (R)    | 0 | 6 | 2 | 2-1 | 8-6   | W, 10-7      |  |  |  |  |
| 43 | Malcolm Moore (13) *   | 39 | 4/26 | California               | Luke Short (L)       | 0 | 4 | 0 | 1-2 | 0-4   | W, 8-6       |  |  |  |  |
| 44 | Brandon Larson (3)   | 39 | 4/26 | California               | Luke Short (L)       | 0 | 4 | 1 | 0-0 | 1-4   | W, 8-6       |  |  |  |  |
| 45 | Jimmy Nati (5)   | 40 | 4/27 | California               | Tom Mayer (R)        | 1 | 5 | 0 | 1-2 | 3-1   | W, 15-6      |  |  |  |  |
| 46 | Trevor Haskins (5)   | 40 | 4/27 | California               | Robert Aivazian (R)  | 2 | 5 | 0 | 1-1 | 5-1   | W, 15-6      |  |  |  |  |
| 47 | Jimmy Nati (6)   | 40 | 4/27 | California               | Robert Aivazian (R)  | 2 | 5 | 2 | 1-0 | 9-1   | W, 15-6      |  |  |  |  |
| 48 | Trevor Haskins (6)   | 40 | 4/27 | California               | Tucker Bougie (R)    | 1 | 8 | 0 | 1-0 | 12-5  | W, 15-6      |  |  |  |  |
| 49 | Brandon Larson (4)   | 41 | 4/28 | California               | Trey Newmann (R)     | 1 | 6 | 2 | 1-0 | 2-6   | L, 4-7       |  |  |  |  |
| 50 | Jimmy Nati (7)   | 48 | 5/12 | Arizona State            | Hunter Omlid (R)     | 2 | 4 | 0 | 0-1 | 0-4   | L, 7-16      |  |  |  |  |
| 51 | Jimmy Nati (8)   | 48 | 5/12 | Arizona State            | Sean Fitzpatrick (L) | 1 | 5 | 2 | 0-0 | 4-6   | L, 7-16      |  |  |  |  |
| 52 | Charlie Saum (8)   | 49 | 5/13 | at California            | Andres Galan (R)     | 1 | 2 | 2 | 1-1 | 0-0   | L, 3-5       |  |  |  |  |
| 53 | Malcolm Moore (14) *   | 53 | 5/21 | vs. Arizona State        | Connor Markl (L)     | 0 | 4 | 0 | 1-0 | 0-0   | W, 8-7       |  |  |  |  |
| 54 | Malcolm Moore (15)   | 53 | 5/21 | vs. Arizona State        | Jonah Giblin (R)     | 1 | 4 | 2 | 1-1 | 6-0   | W, 8-7       |  |  |  |  |

Jaren Hunter (R)

0 4 0 2-1

W, 2-1

0-0

54

5/22

vs. #6 Oregon State

55 Malcolm Moore (16) \*

# HOME RUN TRACKER

| NAME           | 1R | 2R    | 3R      | GS S | SEASON  | CAREER      | LAST                           |
|----------------|----|-------|---------|------|---------|-------------|--------------------------------|
| Temo Becerra   |    |       |         |      |         | 2           | 6/4/23 vs. Cal State Fullerton |
| Owen Cobb      | 4  | 1     | 1       | 1    | 7       | 13          | 4/20/24 vs. #16 Oregon         |
| Trevor Haskins | 4  | 1     | 1       |      | 6       | 8           | 2, 4/27/24 vs. California      |
| Brandon Larson | 1  | 2     | 1       |      | 4       | 13*         | 4/28/24 vs. California         |
| Cort MacDonald | 2  | 1     |         |      | 3       | 3           | 3/30/24 at Utah                |
| Malcolm Moore  | 10 | 4     | 1       | 1    | 16      | 31          | 5/22/24 vs. #6 Oregon State    |
| Jimmy Nati     | 4  | 2     | 2       |      | 8       | 8           | 2, 5/12/24 vs. Arizona State   |
| Brady Reynolds |    |       | 2       |      | 2       | 2           | 4/5/24 vs. Washington State    |
| Jake Sapien    |    |       |         |      |         | 3           | 5/7/23 at #20 Arizona State    |
| Charlie Saum   | 6  | 1     | 1       |      | 8       | 8           | 5/13/24 at California          |
| Gabe Springer  |    | 1     |         |      | 1       | 1           | 3/17/24 vs. USC                |
|                |    | * Inn | ludoe f | homo | nune of | HIPON in Of | ากว                            |

<sup>\* -</sup> Includes 9 home runs at UCSD in 2023

| HOME RUN BREAKD                           |    |
|---|----|
| load                                      |    |
| eutral                                    |    |
|   |    |
| s. RHP                                    | 4  |
| 3. LHP                                    |    |
| s. Starter                                |    |
| s. Reliever                               | 3  |
|   |    |
| ac-12 Play                                |    |
| onconference Play                         | 2  |
| olo Home Run                              |    |
| Run Home Run                              |    |
| Run Home Run                              |    |
| rand Slam                                 |    |
| side-The-Park Home Run                    |    |
|   |    |
| t Inning                                  |    |
| nd Inning                                 |    |
| rd Inning                                 |    |
| th Inning                                 |    |
| h Inning                                  |    |
| h Inningh Inningh Inning                  |    |
| h Inning                                  |    |
| h Inning                                  |    |
| tra Inning                                |    |
| 3   |    |
| Outs                                      | 2  |
| Out                                       |    |
| Outs                                      |    |
|   |    |
| O Count                                   |    |
| 1 Count                                   |    |
| ·2 Count                                  |    |
| O Count                                   |    |
| 1 Count                                   |    |
| 2 Count                                   |    |
| 1 Count                                   |    |
| 2 Count                                   |    |
| O Count                                   |    |
| 1 Count                                   |    |
| 2 Count                                   |    |
|   |    |
| ebruary                                   |    |
| arch                                      |    |
| oril                                      |    |
| ay<br>ine                                 |    |
|   |    |
| eadoff Hitter                             |    |
| o. 2 in Lineup                            |    |
| o. 3 in Lineup                            |    |
| eanup Hitter                              |    |
| o. 5 in Lineup                            |    |
| o. 6 in Lineup                            |    |
| o. 7 in Lineup                            |    |
| o. 8 in Lineup                            |    |
| o. 9 in Lineupoph Litton                  |    |
| nch Hitter                                |    |
| ny Game                                   | л  |
| ght Game                                  |    |
| V   |    |
| Lead Off Game                             |    |
| Lead Off Inning                           |    |
| Tie The Game                              |    |
| Put Stanford Ahead                        |    |
| alk-Off Home Run                          |    |
| ack-to-Back Home Runs                     |    |
| and Misk Harry Dur                        |    |
| ecord With Home Runecord Without Home Run |    |
| eranar willing it Hilling ROM             | h- |

 $<sup>\</sup>ast$  - Leadoff Home Run (Inning) | ! - Leadoff Home Run (Game)

TEAM GAME HIGHS

Batting

at Utah (Mar 30, 2024) At bats: Runs scored: 19 22 vs Oregon (Apr 19, 2024) at Utah (Mar 30, 2024) RBIs: 19 vs Oregon (Apr 19, 2024) vs Sacramento State (Apr 16, 2024) Triples: vs Cal State Fullerton (Feb 16, 2024) vs Cal State Fullerton (Feb 18, 2024) at Texas Tech (Apr 02, 2024) Home runs: vs Oregon (Apr 19, 2024) vs California (Apr 27, 2024) Total bases: at Utah (Mar 30, 2024)

Walks: vs Oregon (Apr 19, 2024) at Texas Tech (Apr 01, 2024) Strikeouts: (4 times ) vs Santa Clara (Apr 30, 2024) Sac hits: Sac flies: Stolen bases: vs San Jose State (Feb 26, 2024) at Washington (Mar 08, 2024)

vs USC (Mar 16, 2024) Hit by pitch: vs Penn State (Feb 25, 2024) Caught stealing: (5 times) Runners LOB: at Texas Tech (Apr 01, 2024) Hit into DP: (8 times)

Putouts: at Utah (Mar 30, 2024)

vs Washington State (Apr 07, 2024) 33 Assists: (6 times ) vs USC (Mar 17, 2024) Errors:

vs California (Apr 28, 2024) Passed balls: (6 times) vs Creighton (Mar 23, 2024) DPs turned: vs Arizona State (May 11, 2024)

Pitching

at Utah (Mar 30, 2024) vs Washington State (Apr 07, 2024) Innings pitched: 11.0 Runs allowed: 17 vs Oregon (Apr 20, 2024) Earned runs: vs Oregon (Apr 20, 2024) vs Arizona State (May 12, 2024) 16 vs Penn State (Feb 23, 2024) vs Washington State (Apr 05, 2024) Walks allowed: Strikeouts: Hits allowed: Doubles allowed: vs Arizona State (May 12, 2024) vs Cal State Fullerton (Feb 16, 2024) Triples allowed: (5 times) Homers allowed: vs Arizona State (May 12, 2024) at Arizona (May 03, 2024) Wild pitches:

vs Penn State (Feb 24, 2024)

Hit batters:

INDIVIDUAL GAME HIGHS

Batting

Cobb, Owen at Utah (Mar 30, 2024) At bats: MacDonald, Cort at Utah (Mar 30, 2024) Moore, Malcolm at Utah (Mar 30, 2024) Moore, Malcolm vs Oregon (Apr 19, 2024) Nati, Jimmy vs California (Apr 27, 2024) Runs scored: RBIs: Nati, Jimmy vs California (Apr 27, 2024) (11 times ) Cobb, Owen vs Cal State Fullerton (Feb 18, 2024) Triples:

Home runs: Moore, Malcolm vs Oregon (Apr 19, 2024) Moore, Malcolm vs Oregon (Apr 19, 2024) Total bases: Lavin, Luke vs San Jose State (Feb 26, 2024) Moore, Malcolm vs USC (Mar 17, 2024) Walks: MacDonald, Cort at UCLA (May 18, 2024) MacDonald, Cort vs California (Apr 27, 2024) Strikeouts:

Cobb, Owen at Oregon State (Apr 14, 2024) Sac hits: Sac flies: (20 times ) MacDonald, Cort vs San Jose State (Feb 26, 2024) Stolen bases: Becerra, Temo vs UNLV (Feb 19, 2024) Nati, Jimmy at Arizona (May 03, 2024) Hit by pitch:

Caught stealing: (25 times )

Runners LOB: (7 times)

Fielding

Moore, Malcolm vs Washington State (Apr 05, 2024) Cobb, Owen vs Arizona State (May 12, 2024) Putouts: Assists:

Errors: (4 times) Passed balls: (6 times )

Pitching

Innings pitched: Runs allowed: Lim, Christian vs Washington State (Apr 06, 2024) Volchko, Joey at Texas Tech (Apr 02, 2024) Farned runs: Volchko, Joey at Texas Tech (Apr 02, 2024) Scott, Matt at Utah (Mar 29, 2024) Lim, Christian vs Arizona State (May 21, 2024 at Scottsdale, AZ) Walks allowed:

Scott, Matt at Rice (Mar 01, 2024) Scott, Matt vs California (Apr 26, 2024) Strikeouts: Hits allowed: 10 Scott, Matt at Arizona (May 03, 2024) Moore, Trevor vs San Jose State (Feb 26, 2024) Doubles allowed:

Triples allowed: Reimers, Ben vs USC (Mar 17, 2024) Scott, Matt at Arizona (May 03, 2024) Dugan, Nick at Oregon State (Apr 14, 2024) Homers allowed:

Dugan, Nick vs Oregon (Apr 21, 2024) O'Harran, Toran vs Arizona State (May 12, 2024) Wild nitches: Scott, Matt at Utah (Mar 29, 2024) Speshyock, Ryan vs San Jose State (Feb 26, 2024) Hit batters:

|                          |        | LAST A         | T-BAT WINS (4)   WALK-OFF WINS (1)  |           |
|--------------------------|--------|----------------|---|-----------|
| GAME                     | INNING | AT BAT         | GO-AHEAD PLAY   | FINAL     |
| 3/9 at Washington        | T9     | Cort MacDonald | MacDonald singled to third base, RBI; Hott advanced to third; Becerra scored, unearned. | 4-2       |
| 3/30 at Utah             | T11    | Cort MacDonald | MacDonald doubled down the If line, RBI; Cobb scored.                                   | 13-6 (11) |
| 4/5 vs. Washington State | B9     | Brady Reynolds | * Reynolds homered to right field, 3 RBI; Hampton scored; Campbell scored.              | 5-3       |
| 4/14 at #5 Oregon State  | T9     | Charlie Saum   | Saum homered to left field, RBI.  | 11-10     |

L, 7-16

L. 8-10

W, 8-7

5/3 at #21 Arizona

5/5 at #21 Arizona

5/10 vs. Arizona State

5/11 vs. Arizona State

5/17 at UCLA

5/18 at IICI A

|                        | OUTFIELD ASSIST | TS (4)                             |
|------------------------|-----------------|------------------------------------|
| GAME                   | PLAYER          | PLAY                               |
| 3/29 at Utah           | Saborn Campbell | 9-3-5, SF, Roberts out on the play |
| 5/11 vs. Arizona State | Ethan Hott      | 8-3-5, SF, Mendoza out on the play |
| 5/12 vs. Arizona State | Brady Reynolds  | 9-4-5, McLain out on the play      |
| 5/17 at UCLA           | Brady Reynolds  | 9-3-6, West out on the play        |

\* - Walk-Off Win

5/12 vs. Arizona State

5/21 vs. Arizona State

5/18 at LICLA

B4

T1

T4

8

8

12

4 5 0

4 4 0

8 6 1

| BIG INNI                  | NG TRA         | CKER - 4     | + RU      | INS (  | 16) |              | OPPONENT BI                     | G INNIN        | IG TRACK    | (ER -   | 4+ R     | UNS | (21)        | COMEBACK WINS (              | 10)   7TH INNI | NG OR LATEI | ₹ (2) |
|---------------------------|----------------|--------------|-----------|--------|-----|--------------|---------------------------------|----------------|-------------|---------|----------|-----|-------------|------------------------------|----------------|-------------|-------|
| STANFO                    | ORD IS 11-4 IN | I GAMES WITH | I A BIG I | INNING |     |              | STANFOR                         | D IS 2-15 IN ( | GAMES ALLOW | ING A B | IG INNIN | G   |             | GAME                         | DEFICIT        | INNING      | FINAL |
| GAME                      | INNING         | BATTERS      | R         | Н      | E   | FINAL        | GAME                            | INNING         | BATTERS     | R       | Н        | E   | FINAL       | 2/18 vs. Cal State Fullerton | 1-0            | 5th         | 4-1   |
| 2/25 vs. Penn State       | B3             | 11           | 6         | 2      | 0   | W, 9-5       | 2/16 vs. Cal State Fullerton (0 | 32) T5         | 8           | 5       | 2        | 0   | L, 6-15     | 2/25 vs. Penn State          | 3-0            | 2nd         | 9-5   |
| 3/2 at Rice               | T6             | 9            | 5         | 3      | 0   | W, 8-2       | 2/23 vs. Penn State             | T5             | 9           | 4       | 4        | 0   |             | 2/26 vs. San Jose State      | 1-0            | 1st         | 9-4   |
| 3/30 at Utah              | T11            | 12           | 7         | 7      | 2   | W, 13-6 (11) |                                 | T8             | 11          | 5       | 1        | 0   | L, 4-15     | 3/25 vs. Creighton           | 3-1            | 5th         | 6-3   |
| 4/2 at Texas Tech         | T8             | 8            | 4         | 3      | 0   | L, 12-15     | 2/24 vs. Penn State             | T5             | 9           | 5       | 5        | 1   |             | 4/5 vs. Washington State     | 3-1            | 9th         | 5-3   |
| 4/5 vs. Washington State  | B9             | 5            | 4         | 3      | 0   | W, 5-3       |                                 | T7             | 7           | 4       | 3        | 0   | L, 2-13 (7) | 4/14 at #5 Oregon State      | 4-3            | 4th         |       |
| 4/14 at #5 Oregon State   | T8             | 8            | 4         | 1      | 1   | W, 11-10     | 3/10 at Washington              | B3             | 11          | 7       | 4        | 0   | L, 2-9      |                              | 7-6            | 8th         | 11-10 |
| 4/18 vs. Sacramento State | B3             | 14           | 10        | 11     | 0   | W, 12-8      | 3/17 vs. USC                    | T8             | 8           | 4       | 3        | 1   | L, 8-11     | 4/19 vs. #16 Oregon          | 5-1            | 4th         | 19-7  |
| 4/19 vs. #16 Oregon       | B4             | 10           | 6         | 4      | 0   |              | 3/24 vs. Creighton              | T9             | 12          | 8       | 7        | 1   | L, 2-8      | 4/21 vs. #16 Oregon          | 5-1            | 4th         | 10-7  |
|                           | B8             | 13           | 9         | 6      | 1   | W, 19-7      | 4/2 at Texas Tech               | B3             | 14          | 9       | 5        | 0   | L, 12-15    | 4/26 vs. California          | 5-2            | 5th         | 8-6   |
| 4/21 vs. #16 Oregon       | B4             | 9            | 6         | 4      | 0   | W, 10-7      | 4/8 vs. Arizona                 | T5             | 10          | 4       | 0        | 1   | L, 1-12 (8) | 4/27 vs. California          | 1-0            | 3rd         | 15-6  |
| 4/26 vs. California       | B5             | 11           | 5         | 7      | 0   | W, 8-6       | 4/14 at #5 Oregon State         | В3             | 7           | 4       | 3        | 0   | W, 11-10    |                              |                |             |       |
| 4/27 vs. California       | B5             | 13           | 9         | 6      | 0   | W, 15-6      | 4/20 vs. #16 Oregon             | T8             | 11          | 7       | 6        | 0   | L, 5-17     |                              |                |             |       |
| 4/28 vs. California       | B6             | 7            | 4         | 4      | 0   | L, 4-7       | 4/21 vs. #16 Oregon             | T4             | 11          | 5       | 6        | 0   | W, 10-7     |                              |                |             |       |

9

10

10

8

8

7

9

B6

T9

T1

T8

B6

R8

R5

4 3

6 4

6 4 0

5 5 N

4 4 0

4

4 0

5 N

4

L, 8-12

1 2-7

L, 1-13

1 1-10

1 3-8

L, 8-10

1

### 2024 Stanford Baseball Team Game-by-Game for Stanford (as of May 23, 2024) Batting (All games)

| Date             | Opponent           | ab | r   | h  | rbi | 2b  | 3b | hr  | tb | bb  | ibb | sb  | cs  |   | ac | sf  | gdp | k      | ро | a   | е   | lob  | avg  |
|------------------|--------------------|----|-----|----|-----|-----|----|-----|----|-----|-----|-----|-----|---|----|-----|-----|--------|----|-----|-----|------|------|
| Feb 16           | CAL STATE FULLERTO | 29 | 0   | 4  | 0   | - 1 | 0  | 0   | 5  | 5   | 0   | 0   | 0   | 0 | 0  | 0   | 2   | 6      | 27 | 5   | 2   | 7    | .138 |
| Feb 16           | CAL STATE FULLERTO | 39 | 6   | 12 | 6   | 0   | 2  | 1   | 19 | 4   | 0   | 0   | 0   | 0 | 0  | 1   | 0   | 9      | 27 | 6   | 1   | 11   | .235 |
| Feb 18           | CAL STATE FULLERTO | 32 | 4   | 10 | 3   | 3   | 2  | 1   | 20 | 3   | - 1 | 0   | 0   | 0 | 2  | 0   | 0   | 3      | 27 | 10  | 0   | 9    | .260 |
| Feb 19           | UNLV               | 37 | 8   | 11 | 8   | 2   | 0  | 1   | 16 | 3   | 0   | 0   | 0   | 2 | 0  | 0   | 0   | 5      | 27 | 9   | 1   | 7    | .270 |
| Feb 23           | PENN STATE         | 33 | 4   | 6  | 4   | - 1 | 0  | 0   | 7  | 7   | 0   | - 1 | - 1 | 2 | 0  | 0   | 1   | 5      | 27 | 4   | 0   | 11   | .253 |
| Feb 24           | PENN STATE         | 27 | 2   | 7  | 2   | 0   | 0  | 1   | 10 | 1   | 0   | 0   | 0   | 0 | Ō  | 0   | - 1 | 3      | 21 | 6   | 2   | 5    | .254 |
| Feb 25           | PENN STATE         | 29 | 9   | 9  | 9   | ő   | Õ  | 2   | 15 | ż   | Õ   | ő   | 2   | 5 | Õ  | 0   | 1   | 4      | 27 | 10  | ō   | 8    | .261 |
| Feb 26           | SAN JOSE STATE     | 36 | 9   | 14 | 9   | 5   | 0  | 2   | 25 | 6   | 0   | 3   | 1   | 1 | 1  | 1   | 0   | 8      | 27 | 10  | 2   | 12   | .279 |
| Mar 01           | at Rice            | 34 | 6   | 9  | 5   | 1   | ő  | 1   | 13 | 6   | 1   | 2   | - 1 | 2 | 1  | - 1 | 1   | 10     | 27 | 7   | 0   | 11   | .277 |
|                  |                    | 31 |     | 7  | 7   | 3   | 0  |     | 10 | 6   | 0   | 0   | - 1 | 3 | 2  | 0   | 2   | 7      | 27 |     |     | 7    | .272 |
| Mar 02<br>Mar 03 | at Rice<br>at Rice | 30 | 8   | 5  | - / | 1   | 0  | 0   | 9  | 3   | 1   | 1   | 0   | 2 | 1  | 0   | 1   | 11     | 27 | 5   | 0   | 5    | .263 |
|                  |                    |    | 4   |    | 4   |     |    |     |    |     |     |     |     |   |    |     |     |        |    |     |     |      |      |
| Mar 05           | at California      | 32 | 0   | 6  | 0   | 1   | 0  | 0   | 7  | 3   | 0   | 1   | 0   | 1 | 1  | 0   | 0   | 9      | 24 | 8   | 2   | 10   | .257 |
| *Mar 08          | at Washington      | 32 | 3   | 7  | 2   | 1   | 0  | 0   | 8  | 3   | - 1 | 3   | 0   | 2 | 1  | 1   | 1   | 8      | 27 | - / | - 1 | 9    | .254 |
| *Mar 09          | at Washington      | 31 | 4   | 6  | 4   | - 1 | 0  | 2   | 13 | 5   | 0   | 0   | 0   | 0 | 2  | 1   | 1   | 9      | 27 | 9   | -1  | 8    | .250 |
| *Mar 10          | at Washington      | 34 | 2   | 8  | 2   | 2   | 0  | 1   | 13 | 5   | 0   | 1   | 0   | 0 | 1  | 0   | 0   | 8      | 24 | 9   | 0   | 11   | .249 |
| *Mar 15          | USC                | 29 | 2   | 5  | 2   | - 1 | 0  | 1   | 9  | 1   | 0   | 0   | 0   | 0 | 1  | 0   | 1   | 8      | 27 | 13  | 0   | 2    | .245 |
| *Mar 16          | USC                | 34 | 7   | 14 | 5   | 3   | 0  | 0   | 17 | 6   | 0   | 3   | 2   | 0 | 1  | 1   | 0   | 10     | 27 | 12  | - 1 | - 11 | .255 |
| *Mar 17          | USC                | 36 | 8   | 11 | 8   | 4   | 0  | 2   | 21 | 6   | - 1 | - 1 | 0   | 1 | 1  | 1   | 0   | 4      | 27 | 9   | 4   | 10   | .258 |
| Mar 23           | CREIGHTON          | 30 | 2   | 7  | 2   | 0   | 0  | 0   | 7  | 3   | 0   | - 1 | 0   | 0 | 1  | 1   | 2   | 5      | 27 | 10  | - 1 | 6    | .257 |
| Mar 24           | CREIGHTON          | 35 | 2   | 8  | 2   | 0   | 0  | 1   | 11 | 5   | 1   | - 1 | 0   | 0 | 1  | 0   | 1   | 4      | 27 | 6   | 1   | 12   | .255 |
| Mar 25           | CREIGHTON          | 33 | 6   | 11 | 5   | Õ   | Õ  | 0   | 11 | 4   | Ó   | - 1 | 0   | 1 | 0  | 0   | Ó   | 8      | 27 | 10  | 1   | 8    | .259 |
| *Mar 28          | at Utah            | 30 | 2   | 5  | 2   | 1   | 0  | 0   | 6  | 2   | 0   | 0   | 0   | Ó | 1  | 0   | 1   | 6      | 24 | 13  | 1   | 4    | .255 |
| *Mar 29          | at Utah            | 37 | 5   | 12 | 5   | 3   | Õ  | Õ   | 15 | 3   | Õ   | ő   | ŏ   | 2 | ò  | 1   | 1   | 8      | 24 | 5   | - 1 | 11   | .259 |
| *Mar 30          | at Utah            | 52 | 13  | 22 | 11  | 5   | Ö  | 3   | 36 | 2   | 0   | 1   | 2   | 2 | 0  | 1   | 1   | 7      | 33 | 12  | 1   | 11   | .269 |
| Apr 01           | at Texas Tech      | 45 | 9   | 15 | 7   | 6   | 0  | 1   | 24 | 7   | 0   | - 1 | 1   | 1 | 1  | - 1 | - 1 | 17     | 30 | 13  | 2   | 13   | 273  |
| Apr 02           | at Texas Tech      | 38 | 12  | 14 | 12  | 3   | 1  | 4   | 31 | 7   | 0   | 0   | 0   | 2 | 0  | 1   | 1   | 7      | 24 | 10  | 0   | 9    | .277 |
| *Apr 05          | WASHINGTON STATE   | 30 | 5   | 8  | 4   | 1   | Ó  | 4   | 12 | 3   | 0   | 0   | 1   | 2 | 1  | ó   | 0   | 7      | 27 | 3   | 2   | 6    | .277 |
|                  |                    | 31 | 3   | 10 | 3   | 3   | 0  | 2   | 19 | 2   | 0   | 0   | 2   | 0 | 0  | 1   | 1   |        | 27 | 8   | 1   | 7    | .278 |
| *Apr 06          | WASHINGTON STATE   |    |     |    |     |     |    | 4   |    |     |     |     |     |   |    |     |     | 5      |    |     |     |      |      |
| *Apr 07          | WASHINGTON STATE   | 43 | 7   | 11 | 6   | 3   | 0  | 1   | 17 | 4   | 0   | 1   | 0   | 1 | 1  | 0   | _ 1 |        | 33 | 11  | 1   | 9    | .277 |
| Apr 08           | ARIZONA            | 28 | 1   | 6  | 1   | 1   | 0  | 0   | 7  | 1   | 0   | 0   | 2   | 2 | 0  | 0   | 1   | 5      | 24 | 8   | 2   | 6    | .275 |
| *Apr 12          | at Oregon State    | 29 | 0   | 5  | 0   | 0   | 0  | 0   | .5 | 3   | 0   | 0   | 0   | 1 | 0  | 0   | 2   | 9      | 24 | 3   | 0   | 6    | .272 |
| *Apr 13          | at Oregon State    | 33 | 1   | 8  | 1   | 3   | 0  | 1   | 14 | 2   | 0   | 1   | - 1 | 0 | 0  | 0   | 0   | 11     | 24 | 13  | 0   | 7    | .272 |
| *Apr 14          | at Oregon State    | 39 | 11  | 12 | 11  | 5   | 1  | 2   | 25 | 2   | 0   | 0   | 0   | 3 | 2  | 0   | 0   | 11     | 27 | 8   | 0   | 8    | .273 |
| Apr 16           | SACRAMENTO STATE   | 41 | 12  | 18 | 12  | 8   | 0  | 0   | 26 | 3   | 0   | - 1 | - 1 | 1 | 0  | 0   | 0   | 8      | 27 | 12  | 2   | 9    | .279 |
| *Apr 19          | OREGON             | 36 | 19  | 14 | 19  | 4   | 0  | 4   | 30 | 9   | 0   | 0   | - 1 | 1 | 0  | 0   | 0   | 8      | 27 | 4   | 1   | 3    | .282 |
| *Apr 20          | OREGON             | 37 | 5   | 11 | 4   | - 1 | 0  | 3   | 21 | 5   | 0   | 0   | 0   | 1 | 0  | 0   | 1   | 5      | 27 | 8   | 1   | 11   | .282 |
| *Apr 21          | OREGON             | 34 | 10  | 13 | 10  | 3   | 0  | 3   | 25 | 4   | 0   | 2   | - 1 | 2 | 1  | 1   | 0   | 4      | 27 | 6   | 0   | 8    | .285 |
| Apr 23           | at Santa Clara     | 31 | 2   | 8  | 2   | 2   | 0  | 0   | 10 | 4   | 0   | 0   | - 1 | 1 | 1  | 1   | 1   | 13     | 24 | 9   | 1   | 9    | .285 |
| *Apr 26          | CALIFORNIA         | 41 | 8   | 16 | 8   | 4   | 0  | 2   | 26 | 2   | 0   | - 1 | 0   | 0 | 1  | 0   | 0   | 9      | 27 | - 1 | 0   | 12   | .288 |
| *Apr 27          | CALIFORNIA         | 46 | 15  | 19 | 14  | 0   | 0  | 4   | 31 | 5   | - 1 | 2   | 0   | 0 | 0  | 0   | 0   | 11     | 27 | 13  | 1   | 12   | .292 |
| *Apr 28          | CALIFORNIA         | 34 | 4   | 8  | 4   | 1   | 0  | 1   | 12 | 3   | 0   | 0   | 0   | 1 | 0  | 0   | 1   | 10     | 27 | 6   | 4   | 7    | .291 |
| Apr 30           | SANTA CLARA        | 31 | 7   | 10 | 5   | 3   | 0  | 0   | 13 | 5   | - 1 | 2   | 0   | 2 | 0  | 3   | 1   | 5      | 27 | 11  | 2   | 10   | .291 |
| *May 03          | at Arizona         | 38 | 8   | 13 | 7   | 3   | 0  | 0   | 16 | 3   | 0   | - 1 | - 1 | 3 | 0  | 1   | 0   | 12     | 24 | 8   | 2   | 10   | .293 |
| *May 04          | at Arizona         | 31 | Ō   | 5  | Ö   | 0   | 0  | 0   | 5  | 0   | Ō   | - 1 | 0   | Ö | Ō  | 0   | 1   | 7      | 24 | 7   | 1   | 4    | .290 |
| *May 05          | at Arizona         | 36 | 2   | 9  | 2   | 1   | 0  | 0   | 10 | 1   | Ō   | 0   | 0   | 0 | Ō  | 0   | 2   | 5      | 24 | 8   | 1   | 8    | .289 |
| *May 10          | ARIZONA STATE      | 32 | ī   | 7  | ī   | - 1 | Ö  | 0   | 8  | 4   | Ö   | Ö   | 1   | Ő | Ö  | 0   | 1   | 13     | 27 | 11  | 2   | 8    | .288 |
| *May 11          | ARIZONA STATE      | 33 | - i | 6  | ó   | ó   | 0  | 0   | 6  | - 1 | 0   | 0   | ó   | ő | 0  | 0   | Ö   | 10     | 27 | 13  | 1   | 6    | .285 |
| *May 12          | ARIZONA STATE      | 41 | 7   | 15 | 7   | 2   | 1  | 2   | 25 | 3   | Ö   | Ö   | 0   | 1 | Ö  | 0   | Ö   | 7      | 27 | 12  | 1   | 11   | .287 |
| May 13           | at California      | 31 | 3   | 5  | 3   | 1   | ó  | 1   | 9  | 2   | Ö   | 2   | 1   | Ó | Ö  | Ö   | ő   | 10     | 24 | 7   | 0   | 3    | .285 |
| *May 16          | at UCLA            | 32 | 3   | 10 | 3   | 2   | 0  | 0   | 12 | 3   | 0   | 0   | 0   | 1 | 0  | 0   | 1   | 7      | 24 | 10  | 0   | 6    | .286 |
|                  | at UCLA            | 34 | 3   | 7  | 3   | 0   | 0  | 0   | 7  | 2   | 0   | 1   | 0   | 2 | 0  | 0   | 0   | 8      | 24 | 11  | 0   | 8    | .284 |
| *May 17          | at UCLA            | 36 | 8   | 9  | 8   | 5   | 0  | 0   | 14 | 8   | 0   | 2   | 1   | 0 | 0  | 1   | 0   | 11     | 24 | 3   | 1   | 10   | .283 |
| *May 18          |                    |    |     |    |     |     |    | 2   |    |     |     | 1   |     |   |    |     |     |        |    |     |     |      |      |
| May 21           | vs Arizona State   | 39 | 8   | 12 | 6   | 3   | 0  | 4   | 21 | 5   | 0   |     | 0   | 0 | 0  | 0   | 1   | 7<br>4 | 27 | 9   | 2   | 7    | .284 |
| May 22           | vs Oregon State    | 32 | 2   | 9  |     |     | 0  | - 1 | 13 | 0   | - 1 | 0   | U   | 0 | 0  | 0   | 0   | 4      | 27 | 9   | - 1 | -11  | .284 |

### 2024 Stanford Baseball Opponent Game-by-Game for Stanford (as of May 23, 2024) Batting (All games)

| Feb   18   | Date<br>Feb 16 | Opponent<br>CAL STATE FULL ERTO | ab<br>33 | r<br>4 | h<br>5 | rbi<br>4 | 2b  | 3b  | hr  | tb<br>8 | bb<br>1 | ibb | sb  | cs  | hbp | sac | sf<br>() | gdp<br>() | 16  | ро<br>27 | 11   | e<br>0 | lob<br>4 | .152 |
|--|----------------|---------------------------------|----------|--------|--------|----------|-----|-----|-----|---------|---------|-----|-----|-----|-----|-----|----------|-----------|-----|----------|------|--------|----------|------|
| Feb 18 CAL STATE FULLERTO 34 1 7 1 0 0 1 10 4 0 0 0 0 0 0 8 24 12 1 10 252 Feb 29 PENN STATE 37 15 13 16 8 2 0 18 4 0 0 1 3 0 0 0 7 27 12 13 287 Feb 23 PENN STATE 32 131 11 12 1 0 3 21 2 0 2 0 5 0 1 1 1 1 0 14 27 9 2 15 299 Feb 24 PENN STATE 32 131 11 12 1 0 3 21 2 0 2 0 5 0 1 1 1 1 0 14 27 9 2 15 299 Feb 25 PENN STATE 32 131 11 12 1 0 3 21 2 0 2 0 0 1 5 0 1 0 8 21 9 0 6 306 Feb 25 PENN STATE 32 131 11 12 1 0 3 21 15 9 0 0 1 1 2 0 2 2 9 9 2 15 299 Feb 25 PENN STATE 32 13 11 12 1 0 1 0 3 21 15 9 0 0 1 1 2 0 2 2 9 9 2 15 299 Feb 25 PENN STATE 35 4 8 3 0 2 1 15 9 10 0 0 0 4 0 0 0 1 8 24 8 0 10 298 Feb 26 S PENN STATE 35 4 8 3 0 2 1 15 9 0 0 0 0 0 0 0 0 1 1 1 15 27 13 3 2 8 278 Mar 01 at Rice 33 2 4 2 1 0 1 8 8 3 0 0 0 0 0 0 0 0 0 1 1 1 15 27 13 3 2 8 278 Mar 01 at Rice 33 2 4 2 3 0 0 1 1 0 1 6 5 0 0 0 0 0 0 0 0 1 1 1 1 15 27 13 3 2 8 278 Mar 01 at Rice 33 2 4 2 3 0 0 1 0 1 6 5 0 0 0 0 0 0 0 0 1 1 1 1 1 1 27 10 0 1 3 2 2 7 2 4 4 8 4 8 3 0 1 1 2 2 2 8 2 9 1 1 1 1 1 1 1 1 1 1 1 1 1 1 1 1 1 1   |                |                                 |          |        |        |          |     | 1   |     |         | 6       | 0   | -1  |     | 3   | 0   |          |           |     |          |      |        |          |      |
| Feb   9  |                |                                 |          |        |        |          |     |     |     |         |         |     |     |     |     |     |          |           |     |          |      | - 1    |          |      |
| Feb 224 PENN STATE 32 131 11 12 10 3 21 20 2 0 5 0 1 1 1 1 1 0 14 27 9 2 15 299 Feb 24 PENN STATE 32 131 11 12 10 3 21 20 2 0 5 0 1 1 1 1 1 0 14 27 9 2 16 299 Feb 25 PENN STATE 32 131 11 12 10 0 0 1 1 2 0 0 2 2 9 24 8 0 10 298 Feb 26 SAN JOSE STATE 35 4 8 3 0 2 1 15 9 0 0 0 0 0 0 0 0 1 1 1 15 27 10 3 8 271 March 13 12 12 10 10 0 0 1 1 2 0 1 2 1 1 1 1 1 1   |                |                                 |          |        |        |          |     |     |     |         |         |     |     |     |     |     |          |           |     |          |      | - 1    |          |      |
| Feb 24   |                |                                 |          |        |        | 16       |     |     |     |         |         |     |     |     |     | 1   |          |           |     |          |      |        |          |      |
| Feb 25 PENN STATE  |                |                                 |          |        |        |          |     |     |     |         |         |     |     |     |     | - 1 |          |           |     |          |      |        |          |      |
| Feb   26   SAN JOSE STATE  |                |                                 |          |        |        |          |     | 0   | 3   |         |         |     |     |     | 5   |     |          | U         |     |          | 9    |        |          |      |
| Mar OL at Rice 27 2 2 2 2 0 0 1 5 9 0 0 0 0 0 0 1 1 15 27 10 3 8 271 Mar OL at Rice 31 2 4 2 1 0 1 8 5 9 0 0 0 0 0 0 0 1 1 15 27 10 3 8 271 Mar OL at Rice 31 3 3 3 7 3 3 0 0 10 6 5 0 1 0 1 0 1 1 1 0 0 10 27 10 0 10 254 Mar OL at Rice 33 3 3 7 3 3 0 0 1 0 6 5 0 0 0 2 1 1 0 0 1 1 27 10 0 10 254 Mar OL at Rice 3 3 2 2 6 7 2 0 0 1 1 9 3 1 0 1 0 0 1 1 1 1 27 3 0 3 2 2 4 4 1 1 1 1 1 1 1 1 1 1 1 1 1 1 1 1  |                |                                 |          |        |        |          |     | 1   | - ! |         | 9       |     |     |     |     |     |          |           |     |          |      |        |          |      |
| Mar Q2 at Rice 31 3 2 4 2 1 0 1 8 3 0 0 0 0 0 0 0 13 27 13 2 5 258 Mar Q3 at Rice 33 3 7 3 3 0 0 10 6 5 0 1 0 1 1 0 0 12 71 0 1 0 2 5 258 Mar Q5 at California 25 5 4 3 0 1 0 6 5 0 0 0 2 1 1 0 1 1 1 27 3 0 3 248 **Mar Q8 at Washington 32 2 6 2 0 0 1 9 3 0 0 0 1 0 0 2 1 1 0 1 1 1 27 3 0 3 248 **Mar Q8 at Washington 32 9 10 8 4 0 1 1 1 0 1 0 1 0 1 1 1 0 1 1 1 27 3 0 3 248 **Mar Q9 at Washington 32 9 10 8 4 0 1 1 1 0 1 0 1 0 1 0 1 0 1 1 1 0 1 1 1 27 3 0 3 248 **Mar Q8 at Washington 32 9 10 8 4 0 1 1 1 0 1 0 1 0 1 0 1 0 1 1 1 0 1 1 1 27 3 0 8 248 **Mar Q8 at Washington 32 9 10 8 4 0 1 1 1 0 0 1 0 1 0 1 0 1 0 1 1 1 0 1 1 1 1 27 3 0 8 241 **Mar 10 USC 30 1 1 4 1 1 0 0 5 6 3 0 0 2 1 1 0 0 1 0 0 1 2 7 1 0 1 2 2 2 0 6 2 7 1 1 1 0 1 1 1 2 2 2 0 6 2 7 1 1 1 0 1 1 1 2 2 2 0 6 2 7 1 1 1 0 1 1 1 1 2 2 2 0 1 8 2 2 1 1 1 1 1 1 1 1 1 1 1 1 1 1 1 1  |                |                                 | 35       |        | 8      | 3        |     | 2   | - ] |         | 1       |     |     |     |     |     |          |           |     |          |      |        | 9        |      |
| Mar 65   |                |                                 |          |        |        | 2        |     | 0   | 1   |         |         |     |     |     |     |     |          |           |     |          |      |        |          |      |
| Mar 65   |                |                                 |          | 2      | 4      | 2        |     |     | 1   |         |         |     | 0   |     | 0   | 0   |          | 0         |     |          |      | 2      |          |      |
| Mar  |                |                                 |          |        | 7      | 3        |     | 0   | 0   |         |         |     | - 1 |     | 1   | 1   |          |           |     |          |      |        |          |      |
| Mar   10   |                |                                 | 25       | 5      |        | 3        |     | - 1 | 0   |         |         |     |     |     | - 1 | - 1 |          |           |     |          |      | 0      |          |      |
| **Mar 15** USC   |                |                                 |          |        |        | 2        |     |     | 1   |         | 3       |     | 0   |     | 1   | 0   |          |           |     |          |      |        |          |      |
| **Mar 15** USC   |                |                                 | 34       | 2      |        | 2        | 3   | 0   | -1  |         | 1       |     | - 1 |     | - 1 | - 1 |          | 0         |     |          |      |        |          |      |
| **Mar 16** USC   |                |                                 |          |        |        |          | 4   | 0   | 0   |         |         |     |     |     | 1   |     |          |           |     |          |      |        |          |      |
| Mar 21   |                |                                 |          |        |        |          | - 1 |     |     |         |         |     |     | - 1 | - 1 |     |          |           |     |          |      |        |          |      |
| Mar 22 CEEIGHTON 31 3 6 3 2 1 0 10 2 0 3 0 1 0 0 2 8 27 11 1 4 242 Mar 25 CEEIGHTON 35 8 11 8 4 2 0 19 5 0 1 1 1 0 0 2 0 13 27 7 3 7 246 Mar 25 CEEIGHTON 35 8 11 8 4 2 0 19 5 0 1 1 1 0 0 2 0 13 27 7 3 7 246 Mar 25 CEEIGHTON 35 8 11 8 4 2 0 19 5 0 1 1 1 3 0 0 1 1 16 24 9 0 8 242 Mar 26 1 1 1 1 0 0 1 1 1 1 0 0 1 1 1 1 0 1 0  | *Mar 16        |                                 |          |        |        |          | - 1 |     | 0   |         |         |     |     | - 1 | - 1 | 0   |          |           |     |          |      |        |          |      |
| Mar 25 CREIGHTION 31 35 8 11 8 4 2 0 19 5 0 1 1 0 0 2 0 13 27 7 3 7 246 Mar 25 CREIGHTION 31 3 5 3 1 0 0 6 4 0 1 1 3 0 0 1 6 24 9 0 8 242 Mar 28 at Ulah 29 3 6 3 0 1 0 8 2 0 1 1 1 0 0 0 4 27 12 0 5 241 Mar 29 3 6 3 0 1 0 1 1 1 0 0 0 1 1 1 0 0 0 1 4 27 12 0 5 241 Mar 29 3 6 1 1 1 1 1 1 1 1 1 1 1 1 1 1 1 1 1 1  | *Mar 17        | USC                             | 39       | 11     | 12     | 8        |     | 2   | 1   | 21      |         | 0   |     | 0   | 4   | 1   | 0        | 0         |     | 27       | 7    | 0      | 12       |      |
| Mar 25   | Mar 23         | CREIGHTON                       |          |        |        |          | 2   | - 1 | 0   |         | 2       | 0   | 3   | 0   | 1   | 0   |          |           | 8   |          | - 11 | - 1    | 4        | .242 |
| Mar 28   | Mar 24         | CREIGHTON                       | 35       | 8      | 11     | 8        | 4   |     | 0   | 19      | 5       |     | 1   | 1   |     |     |          |           | 13  | 27       |      |        |          | .246 |
| **Mar 20 at Utah   | Mar 25         | CREIGHTON                       | 31       | 3      | 5      | 3        | - 1 | 0   | 0   | 6       |         | 0   | - 1 | - 1 | 3   | 0   | 0        | - 1       | 16  | 24       | 9    | 0      | 8        | .242 |
| **Mar 20 at Utah   | *Mar 28        | at Utah                         | 29       | 3      | 6      | 3        | 0   | 1   | 0   | 8       | 2       | 0   | 1   | 1   | 1   | 0   | 0        | 0         | 4   | 27       | 12   | 0      | 5        | .241 |
| Apr 01 at Texas Fech 40 10 11 10 0 0 4 23 8 0 0 0 1 1 0 0 2 10 33 12 3 9 246 Apr 02 at Texas Fech 35 15 13 15 1 13 15 1 1 3 25 9 0 0 0 1 1 0 0 0 2 10 33 12 3 9 246 Apr 03 WASHINISTON STATE 30 1 2 1 0 0 3 3 0 0 0 3 6 0 3 1 2 0 0 0 0 17 25 8 2 9 245 Apr 06 WASHINISTON STATE 49 9 16 9 2 0 1 21 6 0 1 0 1 1 0 1 0 0 14 33 13 1 15 244 Apr 08 ARZIONA 32 12 8 10 2 2 16 5 0 0 1 0 1 0 1 1 0 0 14 33 13 1 1 5 244 Apr 08 ARZIONA 32 12 8 10 2 2 16 5 0 0 1 0 1 0 1 1 0 0 14 33 13 1 1 5 244 Apr 18 ARZIONA 32 12 8 10 2 2 16 5 0 0 1 0 1 0 0 1 2 7 7 7 10 0 5 242 Apr 13 at Oregon Slate 28 13 7 10 12 10 0 0 0 4 24 2 5 0 0 0 0 0 0 0 0 0 0 1 2 7 7 8 0 2 6 2 6 2 6 6 6 2 1 1 1 12 6 0 0 1 0 0 0 0 0 0 0 0 0 0 1 2 7 7 8 0 2 6 2 6 2 6 6 6 2 7 1 1 1 2 6 0 0 1 0 0 0 0 0 0 0 0 0 0 1 2 7 7 8 0 2 6 2 6 2 6 6 6 2 7 1 1 1 2 6 0 0 1 0 0 0 0 0 0 0 0 0 0 0 1 2 7 7 8 0 2 6 2 6 2 6 6 6 2 7 1 1 1 2 6 0 0 1 1 0 0 0 0 0 0 0 0 0 1 1 2 7 7 8 0 1 6 2 6 2 6 2 6 6 6 2 7 1 1 1 2 6 0 0 0 1 1 0 0 0 0 0 0 0 0 1 1 2 7 7 8 0 1 6 2 6 2 6 2 6 6 6 2 7 1 1 1 2 6 0 0 0 1 1 0 0 0 0 0 0 0 1 1 2 7 7 8 0 1 6 2 6 2 6 2 6 6 6 2 7 1 1 1 2 6 0 0 0 1 1 0 0 0 0 0 0 0 0 1 1 2 7 7 8 0 1 6 2 6 2 6 2 6 6 6 2 7 1 1 1 2 6 0 0 0 1 1 0 0 0 0 0 0 0 0 1 1 2 7 7 8 0 1 6 2 6 2 6 2 6 2 6 2 6 2 6 2 6 2 6 2 6  | *Mar 29        | at Utah                         | 29       | 7      | 8      | 6        | - 1 | 0   | 1   | 12      | 9       | 0   | 2   | 0   | - 1 | - 1 | -1       | 0         | 9   | 27       | 8    | - 1    | 10       | .242 |
| Apr 01 at Texas Fech 40 10 11 10 0 0 4 23 8 0 0 0 1 1 0 0 2 10 33 12 3 9 246 Apr 02 at Texas Fech 35 15 13 15 1 13 15 1 1 3 25 9 0 0 0 1 1 0 0 0 2 10 33 12 3 9 246 Apr 03 WASHINISTON STATE 30 1 2 1 0 0 3 3 0 0 0 3 6 0 3 1 2 0 0 0 0 17 25 8 2 9 245 Apr 06 WASHINISTON STATE 49 9 16 9 2 0 1 21 6 0 1 0 1 1 0 1 0 0 14 33 13 1 15 244 Apr 08 ARZIONA 32 12 8 10 2 2 16 5 0 0 1 0 1 0 1 1 0 0 14 33 13 1 1 5 244 Apr 08 ARZIONA 32 12 8 10 2 2 16 5 0 0 1 0 1 0 1 1 0 0 14 33 13 1 1 5 244 Apr 18 ARZIONA 32 12 8 10 2 2 16 5 0 0 1 0 1 0 0 1 2 7 7 7 10 0 5 242 Apr 13 at Oregon Slate 28 13 7 10 12 10 0 0 0 4 24 2 5 0 0 0 0 0 0 0 0 0 0 1 2 7 7 8 0 2 6 2 6 2 6 6 6 2 1 1 1 12 6 0 0 1 0 0 0 0 0 0 0 0 0 0 1 2 7 7 8 0 2 6 2 6 2 6 6 6 2 7 1 1 1 2 6 0 0 1 0 0 0 0 0 0 0 0 0 0 1 2 7 7 8 0 2 6 2 6 2 6 6 6 2 7 1 1 1 2 6 0 0 1 0 0 0 0 0 0 0 0 0 0 0 1 2 7 7 8 0 2 6 2 6 2 6 6 6 2 7 1 1 1 2 6 0 0 1 1 0 0 0 0 0 0 0 0 0 1 1 2 7 7 8 0 1 6 2 6 2 6 2 6 6 6 2 7 1 1 1 2 6 0 0 0 1 1 0 0 0 0 0 0 0 0 1 1 2 7 7 8 0 1 6 2 6 2 6 2 6 6 6 2 7 1 1 1 2 6 0 0 0 1 1 0 0 0 0 0 0 0 1 1 2 7 7 8 0 1 6 2 6 2 6 2 6 6 6 2 7 1 1 1 2 6 0 0 0 1 1 0 0 0 0 0 0 0 0 1 1 2 7 7 8 0 1 6 2 6 2 6 2 6 6 6 2 7 1 1 1 2 6 0 0 0 1 1 0 0 0 0 0 0 0 0 1 1 2 7 7 8 0 1 6 2 6 2 6 2 6 2 6 2 6 2 6 2 6 2 6 2 6  | *Mar 30        | at Utah                         | 44       | 6      | 12     | 6        | - 1 | 0   | 1   | 16      | 3       | 0   | 0   | 1   | 2   | 0   | 0        | 0         | 9   | 33       | 10   | 2      | 10       | 244  |
| Agr 02   al Texas Tech   |                | at Texas Tech                   | 40       |        |        |          | 0   | Ō   | 4   |         | 8       | 0   | Õ   | Ó   |     | Ō   | Õ        | 2         | 10  |          |      | 3      | 9        |      |
| "Apr 05 WASHINTON STATE 31 3 3 3 3 0 0 0 3 3 6 0 3 1 2 0 0 0 0 17 25 8 2 9 245 "Apr 07 WASHINTON STATE 30 1 2 1 1 0 0 3 2 0 0 0 0 1 0 14 93 0 4 240 "Apr 08 ARZIONA 32 12 8 10 2 0 1 21 6 0 1 0 1 1 0 0 14 3 31 31 1 15 244 Apr 08 ARZIONA 32 12 8 10 2 0 1 21 6 0 1 0 1 1 0 0 14 3 31 31 1 15 244 Apr 08 ARZIONA 32 12 8 10 2 0 2 16 5 0 0 1 4 0 0 0 3 24 9 1 5 244 "Apr 12 at Oregon State 28 3 5 3 1 0 1 9 12 0 0 1 1 0 0 0 0 0 12 27 10 0 5 242 "Apr 14 at Oregon State 28 3 5 3 3 1 0 1 9 12 0 0 1 1 0 0 0 0 0 12 27 10 0 1 24 29 "Apr 14 at Oregon State 28 3 5 3 3 1 0 1 9 12 0 0 1 1 0 0 0 0 0 0 12 27 10 0 1 22 242 "Apr 14 at Oregon State 28 3 5 3 3 1 0 1 9 12 0 0 1 1 0 0 0 2 9 27 28 8 2 6 243 "Apr 14 at Oregon State 3 3 8 1 1 1 1 1 1 1 1 1 1 1 1 1 1 1 1 1   |                |                                 |          | 15     | 13     |          | 1   | 1   | 3   |         | 9       |     | 0   | 1   | 1   | 0   | 1        | 0         |     |          |      | 0      | 7        |      |
|  |                | WASHINGTON STATE                |          |        |        |          | 0   | Ó   | Õ   |         | 6       | 0   | 3   | 1   | 2   | Ō   | 0        |           | 17  |          |      | 2      | 9        |      |
|  |                |                                 |          |        |        |          | - 1 | 0   | 0   |         | 2       | 0   | Ü   | 0   |     | 0   | Û        |           |     |          |      |        | 4        |      |
| Apr 18 ARIZONA STATE  Apr 12 at Oregon State 29 6 5 6 2 1 1 12 6 0 1 0 0 0 0 0 1 2 27 10 0 14 24 0 1 0 5 244 1 1 2 1 1 1 1 1 1 1 1 1 1 1 1 1 1 1   |                |                                 |          |        |        |          | 2   | ň   | 1   |         |         |     | 1   |     |     | 1   |          |           |     |          |      |        |          |      |
| "Apri 12   at Oregon State   29   6   5   6   2   1   1   12   6   0   1   0   0   0   0   12   27   10   0   5   242   "Apri 14   at Oregon State   28   3   5   3   1   1   1   1   2   6   0   1   0   0   0   0   1   2   7   7   27   10   0   1   2   "Apri 14   at Oregon State   28   3   5   3   1   1   1   1   0   0   0   2   9   27   8   2   6   243   "Apri 16   SACRAMENTO STATE   36   8   10   8   4   1   19   9   3   0   0   1   0   1   0   0   2   9   27   8   2   6   243   "Apri 19   OREGON   39   17   16   17   2   1   3   29   4   0   1   3   1   1   1   2   1   2   4   251   "Apri 21   OREGON   39   17   16   17   2   0   4   26   7   0   0   2   0   0   0   0   1   2   4   251   "Apri 22   OREGON   39   17   16   17   2   0   4   26   7   0   0   2   0   0   0   0   2   5   7   6   1   2   4   251   "Apri 21   OREGON   39   17   16   17   2   0   4   26   7   0   0   2   0   0   0   0   2   5   7   6   1   9   2   4   251   "Apri 22   OREGON   39   17   16   17   2   0   4   26   7   0   0   2   0   0   0   0   2   5   7   6   1   9   2   4   251   "Apri 23   OREGON   39   17   16   17   2   0   4   26   7   0   0   2   0   0   0   0   2   5   7   6   1   9   2   4   251   "Apri 24   OREGON   39   17   16   17   2   0   4   26   7   0   0   2   0   0   0   0   2   5   7   6   1   9   2   4   251   "Apri 25   OREGON   39   17   15   1   1   1   1   1   1   1   1   |                |                                 |          |        |        |          |     |     | 2   |         |         |     | 'n  |     | 4   | 'n  |          |           |     |          |      |        |          |      |
| **Part   **Apri   *   |                |                                 |          |        |        |          |     | 1   | 1   |         |         |     | 1   | 'n  | 'n  |     |          |           |     |          |      |        |          |      |
|  |                |                                 |          | 3      |        | 3        | 1   | 'n  | 1   |         |         |     | 'n  |     | 1   |     |          | n         |     |          |      |        |          |      |
| April 6 SACRĂMENTO STATE 36 8 10 8 4 1 1 19 3 0 0 0 1 1 0 1 2 7 24 6 0 6 244 "Apr 20 OREGON 40 7 12 7 3 0 3 24 2 0 1 1 0 0 0 0 1 1 2 7 2 1 0 2 4 251 "Apr 21 OREGON 36 7 12 7 2 1 3 29 4 0 1 1 3 1 1 0 11 27 10 2 4 251 "Apr 21 OREGON 36 7 12 7 2 0 4 26 7 0 0 2 0 0 0 0 2 7 27 10 0 8 253 "Apr 23 at Santa Clara 26 4 5 2 1 0 0 6 9 0 0 1 1 0 0 2 7 27 10 0 8 253 "Apr 27 CALFORNIA 39 6 14 6 3 0 0 17 5 1 1 0 0 0 2 7 27 10 0 8 253 "Apr 27 CALFORNIA 39 6 6 10 6 3 0 3 22 2 0 0 1 0 0 0 1 4 24 10 2 5 256 "Apr 28 CALFORNIA 41 7 15 6 5 1 1 25 5 1 1 0 0 0 1 2 7 27 10 0 8 253 "Apr 30 SANTA CLARA 35 6 6 5 1 0 0 7 2 0 0 1 0 0 0 0 1 1 0 2 7 2 7 1 0 2 4 257 "May 03 SANTA CLARA 35 6 6 5 1 0 0 7 2 0 0 1 0 0 0 0 1 1 1 0 2 7 7 8 0 1 2 257 "May 04 at Artzona 36 12 14 11 5 2 0 23 7 0 1 0 0 0 1 1 1 0 7 7 8 0 1 2 258 "May 14 Attzona 36 12 14 11 5 2 0 23 7 0 1 1 2 1 0 0 1 1 0 7 7 8 0 1 2 2 2 2 1 0 1 0 1 1 0 1 1 0 7 7 8 0 1 2 2 2 2 1 0 1 0 1 1 0 1 1 1 0 1 1 0 2 7 7 1 0 2 2 2 2 1 0 1 0 1 1 0 1 1 1 0 1 1 1 0 1 1 1 0 1 1 1 0 1 1 1 0 1 1 1 0 1 1 1 0 1 1 1 0 1 1 1 0 1 1 1 0 1 1 1 0 1 1 1 0 1 1 1 0 1 1 1 0 1 1 1 0 1 1 1 0 1  |                |                                 |          |        |        |          | 'n  | 0   | À   |         |         |     |     |     | - 1 |     |          |           |     |          |      |        |          |      |
| "Apr'19 OREGON 40 7 12 7 3 0 3 24 2 0 1 0 0 0 0 14 24 8 1 8 246 1 2 4 7 1 3 1 1 2 1 0 1 2 1 2 1 2 1 2 1 2 1 3 29 4 0 1 1 1 3 1 1 0 1 1 27 1 0 2 4 25 1 1 3 2 1 3 3 3 3   |                |                                 |          |        |        |          |     | 1   | 1   | 10      |         |     |     |     |     |     |          | 2         |     |          |      | 0      |          |      |
| "Apr 20 OREGON 39 17 16 17 2 1 3 29 4 0 1 1 3 1 1 0 11 27 10 2 4 251 1 27 10 2 4 251 1 27 10 2 4 251 1 27 10 2 4 251 1 27 10 2 4 251 1 27 10 2 4 251 1 27 10 2 4 251 1 27 10 2 4 251 1 27 10 2 4 251 1 27 10 2 4 251 1 27 10 2 4 251 1 2 1 2 1 2 1 2 1 2 1 2 1 2 1 2 1 2   |                |                                 |          |        |        |          |     | 'n  | 3   |         |         |     | 1   |     |     |     |          |           |     |          |      |        |          |      |
|  |                |                                 |          |        |        |          |     | 1   |     |         |         |     | - 1 |     |     | 1   |          | 0         |     |          |      |        |          |      |
| Apr 23   |                |                                 |          |        |        |          |     |     | 4   |         | 7       |     | 0   |     |     |     |          |           |     |          |      |        |          |      |
| 'Abr 26         CALIFORNIA         39         6         14         6         3         0         17         5         1         1         0         0         2         0         10         24         7         1         13         256           "Apr 28         CALIFORNIA         41         7         15         6         5         1         1         0         0         2         0         10         1         4         4         0         2         2         0         0         0         0         0         0         1         4         4         0         2         2         0         0         0         0         0         1         4         4         0         2         2         0         0         0         0         0         0         0         0         0         0         1         1         2         2         0         0         0         0         0         0         0         0         0         0         0         0         0         0         0         1         1         4         2         7         2         1         0         0         1   |                |                                 | 36       |        |        |          |     | 0   | 0   |         | /       |     |     |     |     |     |          |           |     |          |      |        |          | .204 |
| "Apr 27 CALIFORNIA 56 6 10 6 3 0 3 22 2 0 0 1 0 0 0 1 4 24 10 2 5 256 "Apr 30 SANTA CLARA 35 6 6 5 1 0 0 7 2 0 1 0 0 0 1 1 2 4 5 1 4 257 "May 03 SANTA CLARA 35 6 6 5 1 0 0 7 2 0 1 0 0 0 0 1 1 2 4 5 1 4 257 "May 04 at Arizona 36 12 14 11 5 2 0 23 5 0 1 0 0 1 1 1 0 1 7 7 7 8 0 12 261 "May 04 at Arizona 30 5 9 4 3 1 0 13 3 0 1 0 2 1 0 1 1 0 7 7 7 8 0 12 261 "May 05 ARIZONA STATE 30 1 1 1 1 0 2 0 3 24 7 0 1 2 1 0 1 1 0 7 7 7 1 1 0 263 "May 10 ARIZONA STATE 36 1 1 1 1 1 0 2 0 3 24 7 0 1 2 1 0 1 1 0 1 8 27 7 1 1 0 263 "May 11 ARIZONA STATE 36 1 1 1 1 1 0 1 2 1 0 1 1 0 2 2 2 2 2 2 2   |                |                                 |          |        |        |          |     |     | 0   |         |         | 4   | 4   |     |     |     |          |           |     |          |      |        |          |      |
| "Apr 28 CALIFORNIA" 41 7 15 6 5 1 1 25 5 1 1 0 1 1 0 1 9 27 6 0 14 259 Apr 30 SANTA CLARA 35 6 6 5 1 0 0 7 2 0 1 1 0 0 1 0 1 9 27 6 0 14 259 Apr 30 SANTA CLARA 35 6 6 5 1 1 0 0 7 2 0 1 1 0 0 0 1 0 1 1 24 5 1 4 257 May 03 at Arizona 36 12 14 11 5 2 0 23 5 0 1 0 0 1 1 1 1 1 10 27 7 1 7 7 261 May 03 at Arizona 30 5 9 4 3 1 0 14 7 0 2 1 2 1 1 0 1 7 7 27 8 0 12 261 May 05 at Arizona 31 7 8 7 3 1 0 13 3 0 1 0 2 1 0 1 6 27 12 1 6 261 May 05 at Arizona 31 7 8 7 3 1 0 13 3 0 1 0 2 1 0 1 6 27 12 1 6 261 May 10 1 1 4 1 1 1 1 1 1 1 1 1 1 1 1 1 1 1  |                |                                 |          |        |        |          |     |     |     |         |         | 0   | 0   | - 1 |     |     |          |           |     |          |      |        |          |      |
| Agr 30   |                |                                 |          |        |        |          |     | 0   | 3   |         |         |     | 4   |     |     | 4   |          |           |     |          |      |        |          |      |
| May 03   |                |                                 |          |        |        | Ď        | 3   | 0   | 0   |         | 2       |     | 1   |     |     | 0   |          |           |     |          | 0    | - 1    |          |      |
| **Mey 04   |                |                                 |          |        |        |          |     | 0   | 0   |         |         |     | - 1 |     |     | 4   |          |           |     |          | 3    | - 1    |          |      |
| May 05   |                |                                 |          |        |        |          |     | 4   | U   |         | 2       |     |     |     |     | - 1 | - 1      |           |     |          | /    |        |          |      |
| May 10   ARIZONA STATE   |                |                                 |          |        |        |          |     | - ! | U   |         | /       |     | - 4 |     |     | - ! | 1        |           |     |          |      |        |          |      |
| May 11   |                |                                 |          |        |        |          |     | 1   | 0   |         |         |     | - 1 |     | 2   | 1   |          |           |     |          | 12   |        |          |      |
| "May 12         ARIZONA STATE         44         16         19         15         5         0         5         39         3         0         1         1         3         0         0         8         27         10         1         7         270           May 16         at California         34         5         9         5         2         0         1         4         0         1         0         0         0         1         0         0         1         0         0         1         0         0         1         0         0         1         0         0         1         0         0         1         0         0         1         0         0         1         0         0         1         0         0         1         0         0         1         0         0         1         0         0         1         1         1         0         0         1         1         0         0         1         1         2         1         1         1         0         0         0         0         0         1         7         7         9         0         0         0<  |                |                                 |          |        |        |          |     |     |     |         |         |     | 4   |     |     |     |          |           |     |          |      |        |          |      |
| May 13<br>May 12<br>May 13<br>May 13<br>May 13<br>May 13<br>May 13<br>May 14<br>May 16<br>May 17<br>May 18<br>May 18 |                |                                 |          |        |        |          |     |     |     |         | 7       |     | - 1 |     |     |     |          |           |     |          |      |        |          |      |
| **May 16 at UCLA   |                |                                 |          |        |        |          |     |     | 5   |         |         |     | 1   |     |     |     |          |           |     |          |      |        |          |      |
| "Mey17 at UCLA         35 bl         12 7 2 0 0 14 2 0 0 0 0 0 0 1 7 27 9 0 5 271           "Mey18 at UCLA         33 10 11 9 1 0 1 15 6 0 4 0 3 0 2 0 10 27 6 2 10 272           Mey 21 vs Arizona State         31 7 6 7 1 0 1 10 13 0 0 1 1 0 2 0 11 27 13 1 13 270           Mey2 2 vs Oregon State         31 1 3 1 0 1 0 5 5 0 3 0 0 0 0 0 10 24 12 0 8 267  |                |                                 | 34       |        |        |          | 2   |     | 1   |         |         |     | 3   | 0   | - 1 | 0   |          |           |     |          |      |        |          |      |
| **May 18 at UCLA** 33 10 11 9 1 0 1 15 6 0 4 0 3 0 2 0 10 27 6 2 10 272<br>May 21 vs Arizona State 31 7 6 7 1 0 1 10 13 0 0 1 1 0 2 0 11 27 13 1 13 270<br>May 22 vs Oregon State 31 1 3 1 0 1 0 5 5 0 3 0 0 0 0 0 10 24 12 0 8 267  |                |                                 |          |        |        |          | - 1 |     | 0   |         |         |     | 1   | 1   | 1   | 1   |          |           | 11  |          |      |        |          |      |
| May 21 vs Arizona State 31 7 6 7 1 0 1 10 13 0 0 1 1 0 2 0 11 27 13 1 13 270 May 22 vs Oregon State 31 1 3 1 0 1 0 5 5 0 3 0 0 0 0 0 10 24 12 0 8 267  |                |                                 |          |        |        |          | 2   |     | 0   |         |         |     |     |     |     |     |          |           | . 7 |          |      |        |          |      |
| May 22 vs Oregon State 31 1 3 1 0 1 0 5 5 0 3 0 0 0 0 0 10 24 12 0 8 .267  |                |                                 |          |        |        |          | 1   |     | 1   |         |         |     |     |     |     |     |          |           |     |          |      |        |          |      |
|  |                |                                 |          |        |        |          | - 1 | 0   | 1   |         |         |     |     |     |     |     |          |           |     |          |      |        |          |      |
| Totals 1843 378 493 353 99 23 62 824 290 2 57 27 71 15 24 27 513 1426 493 48 446 .267  |                | vs Oregon State                 |          |        |        |          |     | 1   |     |         |         | 0   |     |     |     |     |          |           |     |          |      |        |          |      |
|  | Totals         |                                 | 1843     | 378    | 493    | 353      | 99  | 23  | 62  | 824     | 290     | 2   | 57  | 27  | 71  | 15  | 24       | 27        | 513 | 1426     | 493  | 48     | 446      | .267 |

#### 2024 Stanford Baseball Team Game-by-Game for Stanford (as of May 23, 2024) Pitching (All games)

| Date               | Opponent           | ip    | h    | r   | er  | bb  | so  | 2b  | 3b | hr  | wp  | bk  | hbp | dp  | ibb | score      | w-l   | sv  | era  |
|--------------------|--------------------|-------|------|-----|-----|-----|-----|-----|----|-----|-----|-----|-----|-----|-----|------------|-------|-----|------|
| Feb 16             | CAL STATE FULLERTO | 9.0   | 5    | 4   | 3   | - 1 | 16  | 3   | 0  | 0   | - 1 | 0   | - 1 | 0   | 0   | 0-4        | 0-1   | 0   | 3.00 |
| Feb 16             | CAL STATE FULLERTO | 9.0   | 15   | 15  | 15  | 6   | 13  | 6   | 1  | 2   | 0   | 0   | 3   | 0   | 0   | 6-15       | 0-2   | 0   | 9.00 |
| Feb 18             | CAL STATE FULLERTO | 9.0   | 7    | - 1 | - 1 | 4   | 8   | 0   | 0  | - 1 | 2   | 0   | 0   | 0   | 0   | 4-1        | 1-2   | - 1 | 6.33 |
| Feb 19             | UNLV               | 9.0   | 16   | 10  | 10  | 4   | 7   | 2   | 0  | 0   | 2   | - 1 | 3   | 0   | 0   | 8-10       | 1-3   | - 1 | 7.25 |
| Feb 23             | PENN STATE         | 9.0   | 13   | 15  | 15  | 17  | 14  | 3   | 0  | 2   | - 1 | 0   | 1   | 1   | 0   | 4-15       | 1-4   | 1   | 8.80 |
| Feb 24             | PENN STATE         | 7.0   | 11   | 13  | 13  | 2   | 8   | 1   | 0  | 3   | 1   | 0   | 5   | 0   | 0   | 2-13       | 1-5   | 1   | 9.87 |
| Feb 25             | PENN STATE         | 9.0   | 7    | 5   | 5   | 9   | 9   | 0   | 1  | 1   | 0   | - 1 | 2   | 2   | 0   | 9-5        | 2-5   | - 1 | 9.15 |
| Feb 26             | SAN JOSE STATE     | 9.0   | 8    | 4   | 1   | 1   | 8   | 0   | 2  | - 1 | 0   | 0   | 4   | 1   | 0   | 9-4        | 3-5   | - 1 | 8.10 |
| Mar 01             | at Rice            | 9.0   | 2    | 2   | 2   | 9   | 15  | 0   | ō  | 1   | 1   | ő   | ó   | - 1 | 0   | 6-2        | 4-5   | 2   | 7.41 |
| Mar 02             | at Rice            | 9.0   | 4    | 2   | 2   | 3   | 13  | 1   | 0  | - 1 | 1   | 0   | ő   | Ó   | ű   | 8-2        | 5-5   | 2   | 6.85 |
| Mar 03             | at Rice            | 9.0   | 7    | 3   | 3   | 5   | 10  | 3   | 0  | ó   | - i | 0   | 1   | Õ   | 0   | 4-3        | 6-5   | 3   | 6.49 |
| Mar 05             | at California      | 8.0   | 4    | 5   | 3   | 5   | 11  | 0   | 1  | 0   | 1   | 0   | - 1 | 1   | 0   | 0-5        | 6-6   | 3   | 6.26 |
| *Mar 08            | at Washington      | 9.0   | 6    | 2   | 2   | 3   | 11  | 0   | Ó  | 1   | Ó   | 0   | 1   | 2   | 0   | 3-2        | 7-6   | 4   | 5.92 |
| *Mar 09            | at Washington      | 9.0   | 7    | 2   | 2   | 1   | 12  | 3   | 0  | 1   | 0   | 0   | - 1 | 0   | 0   | 4-2        | 8-6   | 5   | 5.63 |
| *Mar 10            | at Washington      | 8.0   | 10   | 9   | 9   | 11  | 6   | 4   | 0  | ó   | 2   | 0   | 1   | 2   | 0   | 2-9        | 8-7   | 5   | 5.91 |
|                    |                    | 9.0   | 8    | 5   |     | 4   | 8   | 1   | 2  | 0   | 1   | 0   | - 1 | 0   | 0   | 2-9        | 8-8   | 5   | 5.85 |
| *Mar 15            | USC                |       |      |     | 5   |     |     |     |    |     |     |     | - ! |     |     | 2-5<br>7-1 |       |     |      |
| *Mar 16            | USC                | 9.0   | 4    | 1   | 1   | 3   | 6   | 1   | 0  | 0   | 0   | 0   | - 1 | 1   | 0   |            | 9-8   | 5   | 5.56 |
| *Mar 17            | USC                | 9.0   | 12   | 11  | .7  | 6   | 7   | 2   | 2  | 1   | 0   | 0   | 4   | 0   | 0   | 8-11       | 9-9   | 5   | 5.64 |
| Mar 23             | CREIGHTON          | 9.0   | 6    | 3   | 3   | 2   | 8   | 2   | 1  | 0   | 1   | 0   | 1   | 3   | 0   | 2-3        | 9-10  | 5   | 5.50 |
| Mar 24             | CREIGHTON          | 9.0   | - 11 | 8   | 8   | 5   | 13  | 4   | 2  | 0   | - 1 | 0   | 0   | 0   | 0   | 2-8        | 9-11  | 5   | 5.62 |
| Mar 25             | CREIGHTON          | 9.0   | 5    | 3   | 3   | 4   | 16  | 1   | 0  | 0   | 2   | 0   | 3   | - 1 | 0   | 6-3        | 10-11 | 6   | 5.50 |
| *Mar 28            | at Utah            | 8.0   | 6    | 3   | 2   | 2   | 4   | 0   | 1  | 0   | - 1 | 0   | 1   | 0   | 0   | 2-3        | 10-12 | 6   | 5.36 |
| *Mar 29            | at Utah            | 8.0   | 8    | 7   | 7   | 9   | 9   | 1   | 0  | - 1 | 4   | 0   | 1   | 1   | 0   | 5-7        | 10-13 | 6   | 5.46 |
| *Mar 30            | at Utah            | 11.0  | 12   | 6   | 6   | 3   | 9   | 1   | 0  | - 1 | 0   | 0   | 2   | 0   | 0   | 13-6       | 11-13 | 6   | 5.43 |
| Apr 01             | at Texas Tech      | 10.0  | 11   | 10  | 10  | 8   | 10  | 0   | 0  | 4   | 0   | - 1 | 1   | 2   | 0   | 9-10       | 11-14 | 6   | 5.59 |
| Apr 02             | at Texas Tech      | 8.0   | 13   | 15  | 15  | 9   | 6   | 1   | 1  | 3   | 1   | 0   | 1   | 0   | 0   | 12-15      | 11-15 | 6   | 5.99 |
| *Apr 05            | WASHINGTON STATE   | 9.0   | 3    | 3   | 2   | 6   | 17  | 0   | 0  | 0   | 0   | 0   | 2   | 0   | 0   | 5-3        | 12-15 | 6   | 5.84 |
| *Apr 06            | WASHINGTON STATE   | 9.0   | 2    | 1   | 1   | 2   | 10  | 1   | 0  | 0   | 0   | 1   | 0   | 0   | 0   | 3-1        | 13-15 | 7   | 5.66 |
| *Apr 07            | WASHINGTON STATE   | 11.0  | 16   | 9   | 8   | 6   | 14  | 2   | Ō  | - 1 | 1   | 0   | 1   | ō   | 0   | 7-9        | 13-16 | 7   | 5.70 |
| Apr 08             | ARIZONA            | 8.0   | . 8  | 12  | 10  | 5   | 3   | 2   | Ő  | 2   | 3   | 0   | 4   | 0   | Õ   | 1-12       | 13-17 | 7   | 5.87 |
| *Apr 12            | at Oregon State    | 8.0   | 5    | 6   | 6   | 6   | 12  | 2   | 1  | - 1 | 0   | 0   | Ó   | Ō   | 0   | 0-6        | 13-18 | 7   | 5.89 |
| *Apr 13            | at Oregon State    | 8.0   | 5    | 3   | 3   | 12  | 7   | 1   | Ö  | - 1 | 1   | 0   | 1   | Ö   | 0   | 1-3        | 13-19 | 7   | 5.82 |
| *Apr 14            | at Oregon State    | 9.0   | 12   | 10  | 10  | 5   | 9   | ó   | ő  | 4   | - 1 | ő   | - 1 | 2   | Õ   | 11-10      | 14-19 | 8   | 5.95 |
| Apr 16             | SACRAMENTO STATE   | 9.0   | 10   | 8   | 5   | 3   | 7   | 4   | 1  | 1   | 3   | 0   | - 1 | 2   | 0   | 12-8       | 15-19 | 8   | 5.92 |
| *Apr 19            | OREGON             | 9.0   | 12   | 7   | 7   | 2   | 14  | 3   | Ó  | 3   | 0   | 0   | 0   | 0   | 0   | 19-7       | 16-19 | 8   | 5.95 |
|                    |                    | 9.0   | 16   | 17  | 16  | 4   | 11  | 2   | 1  | 3   | 2   | 0   | 3   | 2   | 0   | 5-17       | 16-19 | 8   | 6.24 |
| *Apr 20<br>*Apr 21 | OREGON<br>OREGON   | 9.0   | 12   | 1/  | 7   | 4   | 5   | 2   | 0  | 4   | 4   | 0   | 0   | 2   | 0   | 10-7       | 17-20 | 0   | 6.26 |
|                    |                    | 8.0   | 5    | 4   | 2   | 9   | 7   | 1   | 0  | 0   | 1   | 0   | 1   | 2   | 0   | 2-4        | 17-20 | 9   | 6.16 |
| Apr 23             | at Santa Clara     |       |      |     |     |     |     |     |    |     |     |     |     |     | 1   |            |       |     |      |
| *Apr 26            | CALIFORNIA         | 9.0   | 14   | 6   | 6   | 5   | 10  | 3   | 0  | 0   | 0   | 0   | 0   | 0   |     | 8-6        | 18-21 | 10  | 6.16 |
| *Apr 27            | CALIFORNIA         | 9.0   | 10   | 6   | 6   | 2   | 4   | 3   | 0  | 3   | 0   | 0   | 0   | - 1 | 0   | 15-6       | 19-21 | 10  | 6.15 |
| *Apr 28            | CALIFORNIA         | 9.0   | 15   | 7   | 7   | 5   | 9   | 5   | 1  | 1   | - 1 | 0   | - 1 | 1   | - 1 | 4-7        | 19-22 | 10  | 6.17 |
| Apr 30             | SANTA CLARA        | 9.0   | 6    | 6   | 3   | 2   | 11  | - 1 | 0  | 0   | 1   | 0   | 0   | 0   | 0   | 7-6        | 20-22 | 11  | 6.10 |
| *May 03            | at Arizona         | 8.0   | 14   | 12  | 11  | 5   | 10  | 5   | 2  | 0   | 5   | 0   | 0   | 1   | 0   | 8-12       | 20-23 | 11  | 6.23 |
| *May 04            | at Arizona         | 8.0   | 9    | 5   | .2  | 7   | 7   | 3   | 1  | 0   | 2   | - 1 | 2   | 0   | 0   | 0-5        | 20-24 | 11  | 6.19 |
| *May 05            | at Arizona         | 8.0   | 8    | 7   |     | 3   | 6   | 3   | 1  | 0   | ō   | 0   | 2   | 1   | 0   | 2-7        | 20-25 | 11  | 6.11 |
| *May 10            | ARIZONA STATE      | 9.0   | 13   | 13  | 10  | 7   | 8   | 2   | 0  | 3   | 2   | 0   | 2   | 0   | 0   | 1-13       | 20-26 | 11  | 6.20 |
| *May 11            | ARIZONA STATE      | 9.0   | 14   | 10  | 10  | 7   | 8   | 2   | 0  | 3   | 0   | 0   | 1   | 3   | 0   | 1-10       | 20-27 | 11  | 6.28 |
| *May 12            | ARIZONA STATE      | 9.0   | 19   | 16  | 16  | 3   | 8   | 5   | 0  | 5   | 2   | 0   | 3   | 0   | 0   | 7-16       | 20-28 | 11  | 6.49 |
| May 13             | at California      | 8.0   | 9    | 5   | 5   | 6   | 10  | 2   | ō  | - 1 | 3   | Õ   | 1   | Õ   | Õ   | 3-5        | 20-29 | 11  | 6.47 |
| *May 16            | at UCLA            | 8.0   | 6    | 8   | 8   | 9   | 11  | 1   | 0  | 0   | Ō   | 0   | 1   | Ō   | Ō   | 3-8        | 20-30 | 11  | 6.52 |
| *May 17            | at UCLA            | 8.0   | 12   | 8   | 8   | 2   | 7   | 2   | ő  | 0   | 0   | 1   | Ö   | 1   | 0   | 3-8        | 20-31 | 11  | 6.56 |
| *May 18            | at UCLA            | 8.0   | 11   | 10  | 10  | 6   | 10  | 1   | Ö  | 1   | 2   | Ó   | 3   | Ö   | Ö   | 8-10       | 20-32 | 11  | 6.65 |
| May 21             | vs Arizona State   | 9.0   | 6    | 7   | 7   | 13  | 11  | 1   | 0  | - 1 | 1   | ő   | 1   | Õ   | ñ   | 8-7        | 21-32 | 12  | 6.65 |
| May 22             | vs Oregon State    | 9.0   | 3    | 1   | 1   | 5   | 10  | Ó   | 1  | 0   | 0   | 0   | 0   | 0   | 0   | 2-1        | 22-32 | 13  | 6.55 |
| Totals             | va orogon otate    | 473.0 | 493  | 378 | 344 | 290 | 513 | 99  | 23 | 62  | 56  | 6   | 71  | 36  | 2   | 293-378    | 22-32 | 13  | 6.55 |
| roidis             |                    | 473.0 | 493  | 3/0 | 044 | 230 | 010 | 33  | 23 | UZ  | 30  | 0   | / 1 | 50  |     | 230-310    | 22-02 | 13  | 0.33 |

#### 2024 Stanford Baseball Opponent Game-by-Game for Stanford (as of May 23, 2024) Pitching (All games)

| Date               | Opponent            | ip    | h   | r       | er  | bb     | so  | 2b     | 3b | hr | wp  | bk | hbp | dp  | ibb | score        | w-l   | sv | era  |
|--------------------|---------------------|-------|-----|---------|-----|--------|-----|--------|----|----|-----|----|-----|-----|-----|--------------|-------|----|------|
| Feb 16             | Cal State Fullerton | 9.0   | . 4 | 0       | 0   | 5      | 6   | 1      | 0  | 0  | 0   | 0  | 0   | 2   | 0   | 4-0          | 1-0   | 1  | 0.00 |
| Feb 16             | Cal State Fullerton | 9.0   | 12  | 6       | 5   | 4      | 9   | 0      | 2  | 1  | 1   | 0  | 0   | 0   | 0   | 15-6         | 2-0   | 1  | 2.50 |
| Feb 18             | Cal State Fullerton | 8.0   | 10  | 4       | 3   | 3      | 3   | 3      | 2  | 1  | 1   | 0  | 0   | 0   | 1   | 1-4          | 2-1   | 1  | 2.77 |
| Feb 19             | UNLV                | 9.0   | 11  | 8       | 8   | 3      | 5   | 2      | 0  | 1  | 0   | 0  | 2   | 0   | 0   | 10-8         | 3-1   | 1  | 4.11 |
| Feb 23             | Penn State          | 9.0   | 6   | 4       | 4   | 7      | 5   | 1      | 0  | 0  | 2   | 0  | 2   | - 1 | 0   | 15-4         | 4-1   | 1  | 4.09 |
| Feb 24             | Penn State          | 7.0   | 7   | 2       | 2   | 1      | 3   | 0      | 0  | 1  | 0   | 0  | 0   | - 1 | 0   | 13-2         | 5-1   | 2  | 3.88 |
| Feb 25             | Penn State          | 8.0   | 9   | 9       | 9   | 7      | 4   | 0      | 0  | 2  | 0   | 0  | 5   | 2   | 0   | 5-9          | 5-2   | 2  | 4.73 |
| Feb 26             | San Jose State      | 8.0   | 14  | 9       | 8   | 6      | 8   | 5      | 0  | 2  | 0   | 0  | - 1 | 0   | 0   | 4-9          | 5-3   | 2  | 5.24 |
| Mar 01             | at Rice             | 9.0   | 9   | 6       | 4   | 6      | 10  | 1      | 0  | 1  | 1   | 0  | 2   | - 1 | 1   | 2-6          | 5-4   | 2  | 5.09 |
| Mar 02             | at Rice             | 9.0   | 7   | 8       | 7   | 6      | 7   | 3      | 0  | 0  | 0   | 0  | 3   | 2   | 0   | 2-8          | 5-5   | 2  | 5.29 |
| Mar 03             | at Rice             | 9.0   | 5   | 4       | 3   | 3      | 11  | 1      | 0  | 1  | 0   | 0  | 2   | - 1 | - 1 | 3-4          | 5-6   | 2  | 5.07 |
| Mar 05             | at California       | 9.0   | 6   | 0       | 0   | 3      | 9   | 1      | 0  | 0  | 1   | 0  | - 1 | 0   | 0   | 5-0          | 6-6   | 2  | 4.63 |
| *Mar 08            | at Washington       | 9.0   | 7   | 3       | 2   | 3      | 8   | 1      | 0  | 0  | 1   | 0  | 2   | - 1 | 1   | 2-3          | 6-7   | 2  | 4.42 |
| *Mar 09            | at Washington       | 9.0   | 6   | 4       | 2   | 5      | 9   | 1      | 0  | 2  | 0   | 0  | 0   | - 1 | 0   | 2-4          | 6-8   | 2  | 4.24 |
| *Mar 10            | at Washington       | 9.0   | 8   | 2       | 2   | 5      | 8   | 2      | 0  | 1  | 1   | 0  | 0   | 0   | 0   | 9-2          | 7-8   | 2  | 4.08 |
| *Mar 15            | USC                 | 9.0   | 5   | 2       | 2   | 1      | 8   | 1      | 0  | 1  | 1   | 0  | 0   | 1   | 0   | 5-2          | 8-8   | 2  | 3.95 |
| *Mar 16            | USC                 | 8.0   | 14  | 7       | 6   | 6      | 10  | 3      | Ō  | Ó  | 1   | 0  | ō   | Ó   | ō   | 1-7          | 8-9   | 2  | 4.10 |
| *Mar 17            | ÜSC                 | 9.0   | 11  | 8       | 8   | 6      | 4   | 4      | Ō  | 2  | 1   | 0  | 1   | 0   | 1   | 11-8         | 9-9   | 2  | 4.33 |
| Mar 23             | Creighton           | 9.0   | 7   | 2       | 2   | 3      | 5   | Ó      | ō  | 0  | 1   | Ō  | Ó   | 2   | Ó   | 3-2          | 10-9  | 3  | 4.20 |
| Mar 24             | Creighton           | 9.0   | 8   | 2       | 2   | 5      | 4   | Ō      | 0  | 1  | 1   | 0  | 0   | 1   | 1   | 8-2          | 11-9  | 3  | 4.09 |
| Mar 25             | Creighton           | 8.0   | 11  | 6       | 6   | 4      | 8   | Õ      | Õ  | ó  | 1   | 1  | 1   | - i | ò   | 3-6          | 11-10 | 3  | 4.20 |
| *Mar 28            | at Utah             | 9.0   | - 5 | 2       | 2   | 2      | 6   | 1      | 0  | Õ  | 1   | Ó  | Ó   | - 1 | Õ   | 3-2          | 12-10 | 4  | 4.10 |
| *Mar 29            | at Utah             | 9.0   | 12  | 5       | 3   | 3      | 8   | 3      | Õ  | 0  | 1   | 0  | 2   | - i | Õ   | 7-5          | 13-10 | 5  | 4.05 |
| *Mar 30            | at Utah             | 11.0  | 22  | 13      | 11  | 2      | 7   | 5      | 0  | 3  | Ó   | 0  | 2   | 1   | 0   | 6-13         | 13-11 | 5  | 4.31 |
| Apr 01             | at Texas Tech       | 11.0  | 15  | 9       | 6   | 7      | 17  | 6      | 0  | 1  | 1   | 0  | 1   | - 1 | 0   | 10-9         | 14-11 | 5  | 4.34 |
| Apr 02             | at Texas Tech       | 9.0   | 14  | 12      | 12  | 7      | 7   | 3      | 1  | 4  | 5   | 0  | 2   | - 1 | 0   | 15-12        | 15-11 | 5  | 4.64 |
| *Apr 05            | Washington State    | 8.1   | 8   | 5       | 5   | 3      | 7   | 1      | Ó  | 1  | 1   | 1  | 2   | 0   | 0   | 3-5          | 15-12 | 5  | 4.66 |
| *Apr 06            | Washington State    | 8.0   | 10  | 3       | 3   | 2      | 5   | 3      | 0  | 2  | 0   | 0  | 0   | 2   | 0   | 1-3          | 15-13 | 5  | 4.62 |
| *Apr 07            | Washington State    | 11.0  | 11  | 7       | 6   | 4      | 3   | 3      | 0  | 1  | 0   | 0  | 1   | 1   | 0   | 9-7          | 16-13 | 5  | 4.63 |
| Apr 08             | Arizona             | 8.0   | 6   | 1       | 1   | 1      | 5   | 1      | 0  | Ó  | 0   | 0  | 2   | 1   | 0   | 12-1         | 17-13 | 5  | 4.53 |
| *Apr 12            |                     | 9.0   | 5   | 0       | 0   | 3      | 9   | Ó      | 0  | 0  | 0   | 0  | 1   | 2   | 0   | 6-0          | 18-13 | 5  | 4.38 |
|                    | at Oregon State     | 9.0   | 8   | 1       | 1   | 3      | 11  | 0      | 0  | 1  | 0   | 0  | 0   | 0   | 0   | 3-1          | 19-13 | 6  | 4.27 |
| *Apr 13<br>*Apr 14 | at Oregon State     | 9.0   | 12  | 11      | 7   | 2      | 11  | 3<br>5 | 1  | 2  | 0   | 0  | 3   | 0   | 0   | 10-11        | 19-13 | 6  | 4.27 |
|                    | at Oregon State     | 8.0   | 18  | 12      | 11  | 3      | 8   | 8      | 0  | 0  | 0   | 0  | 1   | 0   | 0   | 8-12         | 19-14 | 6  | 4.57 |
| Apr 16             | Sacramento State    |       | 14  | 19      |     |        | 8   | 4      | 0  | 4  | 1   | 0  | 1   | 0   | 0   | 7-19         | 19-15 |    | 4.89 |
| *Apr 19            | Oregon              | 8.0   |     |         | 15  | 9      |     | 1      | 0  |    | - ! | 0  |     |     | 0   |              | 20-16 | 6  |      |
| *Apr 20            | Oregon              | 9.0   | 11  | 5<br>10 | 4   | 5<br>4 | 5   | 3      | 0  | 3  | - 1 | 0  | 1   | 1   | 0   | 17-5<br>7-10 | 20-16 | 6  | 4.86 |
| *Apr 21            | Oregon              | 8.0   | 8   | 2       | 2   | 4      | 13  | 2      | 0  | 0  | 1   | 2  | 2   | 1   | 0   | 4-2          | 21-17 |    | 4.99 |
| Apr 23             | at Santa Clara      | 9.0   |     |         | 7   |        |     |        |    |    |     |    |     |     |     |              |       | 7  | 4.91 |
| *Apr 26            | California          | 8.0   | 16  | 8       |     | 2      | 9   | 4      | 0  | 2  | 2   | 0  | 0   | 0   | 0   | 6-8          | 21-18 |    | 4.98 |
| *Apr 27            | California          | 8.0   | 19  | 15      | 15  | 5      | 11  | 0      | 0  | 4  | 2   | 0  | 0   | 0   | 1   | 6-15         | 21-19 | 8  | 5.25 |
| *Apr 28            | California          | 9.0   | 8   | 4       | 4   | 3      | 10  |        | 0  | 1  | - 1 | 0  |     | - 1 | 0   | 7-4          | 22-19 |    | 5.22 |
| Apr 30             | Santa Clara         | 8.0   | 10  | 7       | 6   | 5      | 5   | 3      | 0  | 0  | 1   | 0  | 2   | 1   | 1   | 6-7          | 22-20 | 8  | 5.25 |
| *May 03            | at Arizona          | 9.0   | 13  | 8       | 8   | 3      | 12  | 3      | 0  | 0  | 0   | 1  | 3   | 0   | 0   | 12-8         | 23-20 | 8  | 5.32 |
| *May 04            | at Arizona          | 9.0   | 5   | 0       | 0   | 0      | 7   | 0      | 0  | 0  | 1   | 0  | 0   | 1   | 0   | 5-0          | 24-20 | 8  | 5.19 |
| *May 05            | at Arizona          | 9.0   | 9   | 2       | 2   | 1      | 5   | 1      | 0  | 0  | 0   | 0  | 0   | 2   | 0   | 7-2          | 25-20 | 8  | 5.12 |
| *May 10            | Arizona State       | 9.0   | 7   | 1       | 0   | 4      | 13  | 1      | 0  | 0  | 0   | 0  | 0   | - 1 | 0   | 13-1         | 26-20 | 8  | 5.01 |
| *May 11            | Arizona State       | 9.0   | 6   | 1       | - 1 | 1      | 10  | 0      | 0  | 0  | 1   | 0  | 0   | 0   | 0   | 10-1         | 27-20 | 9  | 4.92 |
| *May 12            | Arizona State       | 9.0   | 15  | 7       | 7   | 3      | .7  | 2      | 1  | 2  | 0   | 0  | 1   | 0   | 0   | 16-7         | 28-20 | 9  | 4.97 |
| May 13             | at California       | 9.0   | 5   | 3       | 2   | 2      | 10  | 1      | 0  | 1  | 1   | 0  | 0   | 0   | 0   | 5-3          | 29-20 | 10 | 4.90 |
| *May 16            | at UCLA             | 9.0   | 10  | 3       | 3   | 3      | 7   | 2      | 0  | 0  | 0   | 0  | 1   | 2   | 0   | 8-3          | 30-20 | 10 | 4.86 |
| *May 17            | at UCLA             | 9.0   | 7   | 3       | 3   | 2      | 8   | 0      | 0  | 0  | 0   | 0  | 2   | 0   | 0   | 8-3          | 31-20 | 11 | 4.83 |
| *May 18            | at UCLA             | 9.0   | 9   | 8       | 6   | 8      | 11  | 5      | 0  | 0  | 0   | 0  | 0   | 0   | 0   | 10-8         | 32-20 | 12 | 4.85 |
| May 21             | vs Arizona State    | 9.0   | 12  | 8       | .5  |        | 7   | 3      | 0  | 2  | 1   | 0  | 0   | - 1 | 0   | 7-8          | 32-21 | 12 | 4.85 |
| May 22             | vs Oregon State     | 8.0   | 9   | 2       | 2   | 5      | 4   | 1      | 0  | 1  | 0   | 0  | 0   | 0   | 1   | 1-2          | 32-22 | 12 | 4.81 |
| Totals             |                     | 475.1 | 529 | 293     | 254 | 205    | 414 | 109    | 7  | 55 | 37  | 5  | 54  | 39  | 9   | 378-293      | 32-22 | 12 | 4.81 |
|                    |                     |       |     |         |     |        |     |        |    |    |     |    |     |     |     |              |       |    |      |

| 23   33   IVIAY 24 AT 2024   | + PAU-12  | DHOERI                                   | HLL IUL  | KNAME  | IV I   |   |   |   |   |  |   |   |   |  |   |  |  |  |   |   |                                     |  |  |                                     |  |
|--|---|--|--|--|--|---|---|---|---|--|---|---|---|--|---|--|--|--|---|---|-------------------------------------|--|--|-------------------------------------|--|
| DATE ODDONENT  | WIL   | en                                       | ΛD   | n  | ц  | 9p  | 20  | μn  |   | RIES-BY  |   |   |   |  | en.   | CDD  | NDQ/   | er.  | еп  | ÇD  | лтт                                 | חמ   | л  | c                                   | בו חמי   |
| DATE OPPONENT 2/16-216 Cal State Fullerton 2/23-2/25 Penn State 3/1-3/3 at Rice 3/8-3/10 at Washington 3/15-3/17 USC 3/28-3/25 Creighton 3/28-3/30 at Utah 4/1-4/2 at Texas Tech 4/5-4/7 Washington State 4/19-4/12 #16 Oregon 4/26-4/28 California 5/3-5/5 at #21 Arizona 5/16-5/18 at UCLA 5/21-5/25 Pac-12 Tournament | 260<br>247<br>221<br>216<br>303<br>265<br>328<br>349<br>279<br>248<br>355<br>257<br>264<br>255<br>296 | GP 3 3 3 3 3 3 3 3 3 3 3 3 3 3 3 3 3 3 3 | 95<br>97<br>99<br>98<br>119<br>83<br>104<br>101<br>107<br>121<br>105<br>106<br>102<br>71 | 10<br>15<br>18<br>9<br>17<br>10<br>20<br>21<br>15<br>12<br>34<br>27<br>10<br>9<br>14 | 26<br>22<br>21<br>21<br>30<br>26<br>39<br>29<br>29<br>25<br>38<br>43<br>27<br>28<br>26<br>21 | 4<br>1<br>5<br>4<br>8<br>0<br>9<br>9<br>7<br>8<br>8<br>5<br>4<br>3<br>7 | 3B<br>4<br>0<br>0<br>0<br>0<br>0<br>1<br>0<br>0<br>0<br>1<br>0<br>0 | HR 2 3 2 3 1 3 5 4 3 10 7 0 2 0 3         | 9<br>15<br>16<br>8<br>15<br>9<br>18<br>19<br>13<br>26<br>9<br>8 | 1 TB 44 32 32 34 47 29 57 55 48 44 76 69 31 39 33 34   | \$16%<br>440<br>360<br>.337<br>.351<br>.475<br>.296<br>.479<br>.663<br>.462<br>.436<br>.710<br>.570<br>.295<br>.368<br>.324<br>.479 | 12<br>15<br>15<br>13<br>13<br>12<br>7<br>14<br>9<br>7<br>18<br>10<br>4<br>8 | 9 HBP 0 7 7 2 1 1 4 3 3 4 4 4 1 3 3 1 3 0 0 |  | \$0<br>18<br>12<br>28<br>25<br>22<br>17<br>21<br>24<br>15<br>31<br>17<br>30<br>24<br>30<br>26<br>11 | 2<br>3<br>4<br>2<br>1<br>3<br>3<br>2<br>2<br>2<br>2<br>1<br>1<br>1<br>3<br>1 | 336<br>396<br>364<br>316<br>383<br>348<br>379<br>451<br>350<br>321<br>462<br>409<br>301<br>322<br>353<br>367 | \$F<br>1<br>0<br>1<br>2<br>2<br>1<br>2<br>2<br>1<br>0<br>1<br>0<br>1 | \$\frac{9}{4} & \frac{4}{3} & \frac{2}{2} & \frac{1}{1} & \frac{1}{2} & \frac{1}{2} & \frac{1}{1} & \frac{1}{0} & \ | SB 0 1 3 4 4 3 1 1 1 2 2 3 2 0 3 1  | ATT 0 4 5 4 6 3 3 2 4 2 4 3 3 1 4 1 | 81<br>75<br>81<br>88<br>81<br>81<br>81<br>54<br>87<br>75<br>81<br>81<br>72<br>81<br>72 | 21<br>20<br>20<br>25<br>34<br>26<br>30<br>23<br>22<br>24<br>18<br>20<br>23<br>36<br>24 | E 3 2 0 2 5 3 3 2 4 0 0 2 5 4 4 1 3 | 971<br>979<br>1.000<br>.981<br>.958<br>.973<br>.974<br>.975<br>.965<br>1.000<br>.985<br>.960<br>.957 |
|  |   |  |  |  |  |   |   |   | SFR   | RIES-BY  | SFRIFS  | : PITCI   | HING  |  |   |  |  |  |   |   |                                     |  |  |                                     |  |
| DATE OPPONENT 2/16-2/18 Cal State Fullerton 2/23-2/25 Penn State 3/1-3/3 at Rice 3/8-3/10 at Washington 3/15-3/10 USC 3/23-3/25 Creighton 3/28-3/30 at Utah 4/1-4/2 at Texas Tech 4/5-4/7 Washington State 4/12-4/14 at #5 Oregon State 4/19-4/21 #16 Oregon 4/26-4/28 California  | 6.33<br>11.88<br>2.33<br>4.50<br>4.33<br>4.67<br>5.00<br>12.50<br>3.41<br>6.84<br>10.00<br>6.33       | W 1 1 3 2 1 1 1 0 2 1 2 2 2              | 2<br>2<br>0<br>1<br>2<br>2<br>2<br>2<br>1<br>2   | APP 3 3 3 3 3 3 2 3 3 3 3 3 3 3 3 3 3 3 3  | GS 3 3 3 3 3 2 3 3 3 3 3 3 3 3 3 3 3 3 3   | CG 0 0 0 0 0 0 0 0 0 0 0 0 0 0 0 0 0 0 0                                | \$HO  0 0 0 0 0 0 0 0 0 0 0 0 0 0 0 0 0 0                           | CBO 0 0 0 0 0 0 0 0 0 0 0 0 0 0 0 0 0 0 0 | SV 1 0 2 2 0 1 0 0 1 1 1 1 1 1 1                                | 27.0<br>25.0<br>27.0<br>26.0<br>27.0<br>27.0<br>27.0<br>27.0<br>18.0<br>29.0<br>25.0<br>27.0 | H<br>27<br>31<br>13<br>23<br>24<br>22<br>26<br>24<br>21<br>22<br>40<br>39   | R 20 33 7 13 17 14 16 25 13 19 31 19  |   | 11<br>28<br>17<br>15<br>13<br>11<br>14<br>17<br>14<br>23<br>13 | 37<br>31<br>38<br>29<br>21<br>37<br>22<br>16<br>41<br>28<br>30<br>23                                | 9<br>4<br>4<br>7<br>4<br>7<br>2<br>1<br>3<br>3<br>7                          | 1<br>1<br>0<br>0<br>4<br>3<br>1<br>1<br>0<br>1   | HR 3 6 2 1 0 2 7 1 6 10 4  | 98<br>91<br>98<br>99<br>97<br>102<br>75<br>110<br>94<br>115   | B/AVG<br>252<br>316<br>143<br>235<br>242<br>227<br>255<br>320<br>191<br>234<br>348<br>336 | WP 3 2 3 2 1 4 5 1 1 2 3 1          | ### 4<br>8<br>1<br>3<br>6<br>4<br>4<br>2<br>3<br>2<br>3                                | 8K<br>0<br>1<br>0<br>0<br>0<br>0<br>0  | SFA 2 4 1 0 2 2 1 1 0 0 0 1 2 2     | SHA<br>0<br>1<br>1<br>1<br>3<br>0<br>1<br>0<br>1<br>0<br>1   |
| 5/3-5/5 at #21 Arizona<br>5/10-5/12 Arizona State<br>5/16-5/18 at UCLA<br>5/21-5/25 Pac-12 Tournament  | 6.38<br>12.00<br>9.75<br>4.00   | 0<br>0<br>0<br>2                         | 3<br>3<br>3<br>0   | 3<br>3<br>3<br>2   | 3<br>3<br>3<br>2   | 0<br>0<br>0<br>0  | 0<br>0<br>0<br>0  | 0<br>0<br>0<br>0                          | 0<br>0<br>0<br>0<br>2   | 24.0<br>27.0<br>24.0<br>18.0   | 31<br>46<br>29<br>9   | 24<br>39<br>26<br>8   | 17<br>36<br>26<br>8                         | 15<br>17<br>17<br>18   | 23<br>24<br>28<br>21  | 11<br>9<br>4<br>1  |  | 0<br>11<br>1<br>1  | 97<br>121<br>95<br>62   | .320<br>.380<br>.305<br>.145  | 7<br>4<br>2<br>1                    | 4<br>6<br>4<br>1   | 1<br>0<br>1<br>0   | 2<br>1<br>2<br>2                    | 3<br>0<br>1<br>0   |
|  | <b>AVG</b><br>.278  | <b>GP</b><br>42                          | <b>AB</b> 1443   | <b>R</b><br>220  | <b>H</b><br>401  | <b>2B</b> 73  | <b>3B</b>   | <b>HR</b><br>43                           | <b>WI RBI</b> 205   |  | SERIES<br>SLG%<br>.426  | S BATT<br>BB<br>156   | ING<br><u>HBP</u><br>41                     |  | <b>SO</b> 316   | <b>GDP</b> 29  | <b>OB</b> %  | <b>SF</b> 13   | <b>SH</b> 22  | <b>SB</b> 28  | <b>ATT</b><br>46                    | <b>PO</b> 1107   | <b>A</b><br>343  | <u>Е</u><br>38                      | <b>FLD%</b><br>.974  |
|  | ERA   | w  | L  | АРР  | GS   | CG  | SHO   | CBO                                       | WE<br>sv  | EKEND<br>IP  | SERIES<br>H   | PITCI<br>R  |   | BB   | SO  | 2B   | 3B   | HR   | AB  | B/AVG   | WP                                  | НВР  | ВК   | SFA                                 | SHA  |
|  | 6.63  | 17                                       | 25   | 42   | 42   | 0   | 0   | 0   | 10  | 369.0  | 394   | 291   | 272   | 220  | 412   | 85   | 17   | 49   | 1440  | .274  | 40                                  | 53   | 4  | 20                                  | 14   |
|  | <b>AVG</b><br>.306  | <b>GP</b>                                | <b>AB</b> 350  | <b>R</b><br>63   | <b>H</b> 107   | <b>2B</b><br>32   | <b>3B</b>   | <b>HR</b><br>9                            | <b>RBI</b> 59   | TB   | EEK BA<br><u>Slg%</u><br>.480   | ATTING<br>BB<br>41  | <b>HBP</b><br>13                            |  | <b>SO</b><br>87   | <b>GDP</b> 5   | <b>OB</b> %  | <b>SF</b> 7  | <b>SH</b><br>4  | <b>SB</b> 10  | <b>ATT</b> 17                       | <b>PO</b> 258  | <b>A</b><br>97   | <b>E</b><br>14                      | <b>FLD%</b><br>.962  |
|  | <b>ERA</b> 6.70   | <b>W</b><br>3                            | <b>L</b> 7   | <b>APP</b> 10  | <b>GS</b> 10   | <b>CG</b>   | <b>SHO</b>  | <b>CBO</b>                                | <b>SV</b>   | MIDW<br>IP<br>86.0   | <b>EEK PIT</b><br><b>H</b> 90   | <b>TCHINC</b><br><b>R</b><br>79   |   | <b>BB</b> 52   | <b>SO</b>   | <b>2B</b>  |  | <b>HR</b> 12   | <b>AB</b> 341   | <b>B/AVG</b><br>.264  | <b>WP</b><br>15                     | <b>HBP</b> 17  | <b>BK</b> 2  | <b>SFA</b> 2                        | <b>SHA</b><br>1  |
| MONTH  | AVG   | GP                                       | AB   | R  | Н  | 2B  | 3B  | HR  | MO<br>RBI   | NTH-BY   | -MONT<br>SLG%   | H BAT   | TING<br>HBP                                 |  | SO  | GDP  | <b>OB</b> %  | SF   | SH  | SB  | ATT                                 | PO   | Δ  | E                                   | FLD%   |
| February<br>March<br>April<br>May  | .279<br>.265<br>.318<br>.258  | 8<br>16<br>18<br>12                      | 262<br>540<br>647<br>415   | 42<br>74<br>131<br>46  | 73<br>143<br>206<br>107  | 12<br>27<br>51<br>19  | 4<br>0<br>2<br>1  | 8<br>12<br>29<br>6                        | 41<br>66<br>123<br>42   | 117<br>206<br>348  | .447<br>.381<br>.538<br>.352  | 36<br>63<br>71<br>35  | 10<br>16<br>21<br>7                         |  | 43<br>122<br>148<br>101   | 5<br>13<br>11<br>6   | .384<br>.354<br>.399<br>.325   | 2<br>8<br>8<br>2   | 3<br>15<br>8<br>0   | 4<br>16<br>11<br>8  | 8<br>22<br>22<br>22<br>12           | 210<br>426<br>480<br>303   | 60<br>143<br>147<br>103  | 8<br>15<br>20<br>12                 | .971<br>.974<br>.969<br>.971   |
| MONTH<br>February<br>March<br>April<br>May   | ERA<br>8.10<br>4.12<br>6.97<br>8.20   | <b>W</b> 3 8 9 2                         | <b>L</b><br>5<br>8<br>9  | 8<br>16<br>18<br>12  | <b>GS</b><br>8<br>16<br>18<br>12   | <b>CG</b> 0 0 0 0   | <b>SHO</b> 0 0 0 0  | <b>CBO</b> 0 0 0 0                        | 1<br>5<br>5<br>2  | 1P<br>70.0<br>142.0<br>160.0<br>101.0  | 82<br>112<br>175<br>124   | 67<br>72<br>137<br>102  | 63<br>65<br>124<br>92                       | <b>BB</b> 44 75 98 73  | 83<br>158<br>166<br>106   | 2B<br>15<br>24<br>33<br>27   | 4<br>9<br>5  | HR<br>10<br>7<br>31<br>14  | 283<br>512<br>639<br>409  | <b>B/AVG</b><br>.290<br>.219<br>.274<br>.303  | WP<br>7<br>16<br>16<br>17           | 19<br>19<br>19<br>17<br>16   | <b>BK</b> 2 0 2 2  | <b>SFA</b> 6 6 5 7                  | <b>SHA</b> 1 7 3 4   |
| HOME/ROAD/NEUTRAL  | AVG   | GP                                       | AB   | R  | Н  | 2B  | 3B  | HR  | HOM<br>RBI  | E-ROAD<br>TB   | -NEUTR<br>SLG%  | RAL BA  | TTING<br>HBP                                |  | SO  | GDP  | <b>OB</b> %  | SF   | SH  | SB  | ATT                                 | PO   | А  | E                                   | FLD%   |
| Home<br>Road<br>Neutral  | .302<br>.260<br>.296  | 29<br>23<br>2                            | 997<br>796<br>71   | 174<br>109<br>10   | 301<br>207<br>21   | 55<br>50<br>4   | 5<br>2<br>0   | 35<br>17<br>3                             | 163<br>101<br>8   | 471  | .472<br>.392<br>.479  | 115<br>82<br>8  | 26<br>28<br>0                               |  | 192<br>211<br>11  | 16<br>18<br>1  | .385<br>.346<br>.367   | 10<br>10<br>0  | 12<br>14<br>0   | 20<br>18<br>1   | 35<br>28<br>1                       | 780<br>585<br>54   | 247<br>193<br>13   | 37<br>15<br>3                       | .965<br>.981<br>.957   |
| HOME/ROAD/NEUTRAL<br>Home<br>Road<br>Neutral   | <b>ERA</b> 7.06 6.09 4.00   | <b>W</b><br>13<br>7<br>2                 | 16<br>16<br>0  | <b>APP</b> 29 23 2   | <b>GS</b> 29 23 2  | <b>CG</b> 0 0 0   | <b>SHO</b> 0 0 0  | <b>CBO</b> 0 0                            | <b>HOME SV</b> 6 5 2  | E-ROAD<br>1P<br>260.0<br>195.0<br>18.0   | 9<br>298<br>186<br>9  | 226<br>144<br>8   | ER<br>204<br>132<br>8                       | BB<br>134<br>138<br>18   | <b>SO</b><br>280<br>212<br>21   | 2B<br>63<br>35<br>1  | 14   | <b>HR</b><br>40<br>21<br>1   | 1044<br>737<br>62   | .285<br>.252<br>.145  | <b>WP</b> 28 27 1                   | <b>HBP</b> 47 23 1   | <b>BK</b> 3 3 0  | <b>SFA</b> 15 7 2                   | <b>SHA</b> 7 8 0   |
| <b>DAY/NIGHT</b><br>Day<br>Night   | <b>AVG</b><br>.291<br>.271  | <b>GP</b><br>35<br>19                    | AB<br>1225<br>639  | <b>R</b><br>200<br>93  | <b>H</b><br>356<br>173   | <b>2B</b><br>69<br>40   | <b>3B</b> 7 0   | <b>HR</b><br>44<br>11                     | <b>RBI</b><br>187<br>85   | <b>TB</b> 571  | GHT BA<br>SLG%<br>.466<br>.385  |   | # <b>BP</b><br>34<br>20                     |  | <b>SO</b><br>240<br>174   | <b>GDP</b> 23 12   | <b>OB</b> %<br>.376<br>.352  | <b>SF</b> 12 8   | <b>SH</b><br>17<br>9  | <b>SB</b> 23 16   | <b>ATT</b> 39 25                    | <b>PO</b><br>930<br>489  | <b>A</b><br>295<br>158   | <b>E</b><br>36<br>19                | <b>FLD%</b><br>.971<br>.971  |
| <b>DAY/NIGHT</b><br>Day<br>Night   | <b>ERA</b> 7.05 5.58  | <b>W</b><br>15<br>7                      | <b>L</b><br>20<br>12   | <b>APP</b><br>35<br>19   | <b>GS</b><br>35<br>19  | <b>CG</b><br>0<br>0   | <b>SHO</b> 0 0  | <b>CBO</b> 0 0                            | <b>SV</b><br>9<br>4   | <b>DAY-NI</b><br>IP<br>310.0<br>163.0  | <b>H</b><br>338   | R   | <b>ER</b><br>243                            | <b>BB</b> 190 100  | <b>SO</b><br>323<br>190   | <b>2B</b> 69 30  | 14   | <b>HR</b><br>47<br>15  | <b>AB</b><br>1221<br>622  | <b>B/AVG</b><br>.277<br>.249  | <b>WP</b><br>35<br>21               | <b>HBP</b><br>56<br>15   | <b>BK</b><br>3<br>3  | <b>SFA</b><br>16<br>8               | <b>SHA</b><br>9<br>6   |

|          |                     |           |          |        | GAME-BY | -GAME STARTE | RS BY POSITION | ON        |           |           |          |              |
|----------|---------------------|-----------|----------|--------|---------|--------------|----------------|-----------|-----------|-----------|----------|--------------|
| DATE     | OPPONENT            | P         | C        | 1B     | 2B      | 3B           | SS             | LF        | CF        | RF        | DH       | RESULT       |
| 2/16 (1) | Cal State Fullerton | Scott     | M. Moore | Nati   | Cobb    | Becerra      | Haskins        | Sapien    | MacDonald | Campbell  | Saum     | L, 0-4       |
| 2/16 (2) | Cal State Fullerton | Lim       | Saum     | Nati   | Cobb    | Springer     | Becerra        | Sapien    | Hott      | Campbell  | M. Moore | L, 6-15      |
| 2/18     | Cal State Fullerton | Dugan     | M. Moore | Nati   | Cobb    | Becerra      | Haskins        | Sapien    | MacDonald | Campbell  | Saum     | W, 4-1       |
| 2/19     | UNLV                | Fleischli | M. Moore | Nati   | Cobb    | Becerra      | Haskins        | MacDonald | Hott      | Campbell  | Sapien   | L, 8-10      |
| 2/23     | Penn State          | Scott     | M. Moore | Nati   | Cobb    | Becerra      | Haskins        | Sapien    | MacDonald | Campbell  | Saum     | L, 4-15      |
| 2/24     | Penn State          | Lim       | M. Moore | Larson | Cobb    | Becerra      | Haskins        | Nati      | MacDonald | Reynolds  | Sapien   | L, 2-13 (7)  |
| 2/25     | Penn State          | Dugan     | M. Moore | Nati   | Cobb    | Becerra      | Haskins        | Lavin     | MacDonald | Reynolds  | Sapien   | W, 9-5       |
| 2/26     | San Jose State      | T. Moore  | Saum     | Nati   | Cobb    | Becerra      | Haskins        | Lavin     | MacDonald | Reynolds  | M. Moore | W, 9-4       |
| 3/1      | at Rice             | Scott     | M. Moore | Nati   | Cobb    | Becerra      | Haskins        | MacDonald | Hott      | Reynolds  | Lavin    | W, 6-2       |
| 3/2      | at Rice             | Lim       | M. Moore | Nati   | Cobb    | Becerra      | Haskins        | MacDonald | Hott      | Reynolds  | Lavin    | W, 8-2       |
| 3/3      | at Rice             | Dugan     | M. Moore | Nati   | Cobb    | Becerra      | Haskins        | MacDonald | Hott      | Reynolds  | Lavin    | W, 4-3       |
| 3/5      | at California       | Keenan    | M. Moore | Nati   | Cobb    | Becerra      | Haskins        | Lavin     | MacDonald | Reynolds  | Sapien   | L, 0-5       |
| 3/8      | at Washington       | Scott     | M. Moore | Nati   | Cobb    | Becerra      | Haskins        | MacDonald | Hott      | Reynolds  | Lavin    | W, 3-2       |
| 3/9      | at Washington       | Lim       | M. Moore | Nati   | Cobb    | Becerra      | Haskins        | MacDonald | Hott      | Reynolds  | Lavin    | W, 4-2       |
| 3/10     | at Washington       | Dugan     | M. Moore | Nati   | Cobb    | Becerra      | Haskins        | MacDonald | Hott      | Reynolds  | Sapien   | L, 2-9       |
| 3/15     | USC                 | Scott     | M. Moore | Nati   | Cobb    | Becerra      | Haskins        | MacDonald | Hott      | Reynolds  | Lavin    | L, 2-5       |
| 3/16     | USC                 | Lim       | M. Moore | Nati   | Cobb    | Becerra      | Haskins        | Sapien    | Hott      | Reynolds  | Larson   | W, 7-1       |
| 3/17     | USC                 | Dugan     | M. Moore | Nati   | Cobb    | Becerra      | Haskins        | MacDonald | Hott      | Reynolds  | Larson   | L, 8-11      |
| 3/23     | Creighton           | Scott     | M. Moore | Nati   | Cobb    | Becerra      | Haskins        | MacDonald | Hott      | Reynolds  | Larson   | L, 2-3       |
| 3/24     | Creighton           | Lim       | M. Moore | Nati   | Cobb    | Becerra      | Haskins        | MacDonald | Hott      | Reynolds  | Larson   | L, 2-8       |
| 3/25     | Creighton           | Volchko   | M. Moore | Nati   | Cobb    | Springer     | Becerra        | MacDonald | Campbell  | Reynolds  | Larson   | W, 6-3       |
| 3/28     | at Utah             | Dugan     | M. Moore | Nati   | Cobb    | Becerra      | Haskins        | MacDonald | Hott      | Reynolds  | Larson   | L, 2-3       |
| 3/29     | at Utah             | Scott     | M. Moore | Nati   | Cobb    | Becerra      | Haskins        | MacDonald | Campbell  | Reynolds  | Sapien   | L, 5-7       |
| 3/30     | at Utah             | Lim       | M. Moore | Nati   | Cobb    | Becerra      | Haskins        | Lavin     | MacDonald | Reynolds  | Sapien   | W, 13-6 (11) |
| 4/1      | at Texas Tech       | Keenan    | M. Moore | Nati   | Cobb    | Becerra      | Haskins        | Lavin     | MacDonald | Reynolds  | Sapien   | L, 9-10 (11) |
| 4/2      | at Texas Tech       | Volchko   | M. Moore | Nati   | Cobb    | Becerra      | Haskins        | Lavin     | MacDonald | Reynolds  | Sapien   | L, 12-15     |
| 4/5      | Washington State    | Scott     | M. Moore | Nati   | Cobb    | Becerra      | Haskins        | Lavin     | MacDonald | Reynolds  | Saum     | W, 5-3       |
| 4/6      | Washington State    | Lim       | M. Moore | Nati   | Cobb    | Becerra      | Haskins        | Lavin     | MacDonald | Reynolds  | Saum     | W, 3-1       |
| 4/7      | Washington State    | Volchko   | M. Moore | Nati   | Cobb    | Becerra      | Haskins        | Lavin     | MacDonald | Reynolds  | Saum     | L, 7-9 (11)  |
| 4/8      | Arizona             | Speshyock | Saum     | Nati   | Cobb    | Becerra      | Haskins        | MacDonald | Hott      | Lavin     | M. Moore | L, 1-12 (8)  |
| 4/12     | at #5 Oregon State  | Scott     | M. Moore | Nati   | Cobb    | Becerra      | Haskins        | MacDonald | Hott      | Lavin     | Saum     | L, 0-6       |
| 4/13     | at #5 Oregon State  | Lim       | M. Moore | Larson | Cobb    | Nati         | Haskins        | MacDonald | Hott      | Lavin     | Saum     | L, 1-3       |
| 4/14     | at #5 Oregon State  | O'Harran  | M. Moore | Larson | Cobb    | Nati         | Haskins        | MacDonald | Hott      | Lavin     | Saum     | W, 11-10     |
| 4/16     | Sacramento State    | Speshyock | Saum     | Nati   | Cobb    | Becerra      | Haskins        | Lavin     | Hott      | Reynolds  | Larson   | W, 12-8      |
| 4/19     | #16 Oregon          | Scott     | M. Moore | Larson | Cobb    | Becerra      | Haskins        | MacDonald | Hott      | Reynolds  | Saum     | W, 19-7      |
| 4/20     | #16 Oregon          | Lim       | M. Moore | Larson | Cobb    | Becerra      | Haskins        | Nati      | Hott      | MacDonald | Saum     | L, 5-17      |
| 4/21     | #16 Oregon          | Dugan     | M. Moore | Larson | Cobb    | Becerra      | Haskins        | Nati      | Hott      | MacDonald | Saum     | W, 10-7      |
| 4/23     | at Santa Clara      | Speshyock | M. Moore | Larson | Cobb    | Becerra      | Haskins        | Nati      | Hott      | MacDonald | Saum     | L, 2-4       |
| 4/26     | California          | Scott     | M. Moore | Larson | Cobb    | Becerra      | Haskins        | Nati      | Hott      | MacDonald | Sapien   | W, 8-6       |
| 4/27     | California          | Lim       | M. Moore | Larson | Cobb    | Becerra      | Haskins        | Nati      | Hott      | MacDonald | Saum     | W, 15-6      |
| 4/28     | California          | Speshyock | M. Moore | Larson | Cobb    | Becerra      | Haskins        | Nati      | Hott      | MacDonald | Sapien   | L, 4-7       |
| 4/30     | Santa Clara         | Volchko   | M. Moore | Larson | Cobb    | Becerra      | Haskins        | MacDonald | Hott      | Nati      | Blair    | W, 7-6       |
| 5/3      | at #21 Arizona      | Scott     | M. Moore | Larson | Cobb    | Becerra      | Haskins        | MacDonald | Hott      | Nati      | Blair    | L, 8-12      |
| 5/4      | at #21 Arizona      | Lim       | M. Moore | Larson | Cobb    | Becerra      | Haskins        | MacDonald | Hott      | Nati      | Lavin    | L, 0-5       |
| 5/5      | at #21 Arizona      | Dugan     | M. Moore | Nati   | Cobb    | Becerra      | Haskins        | MacDonald | Hott      | Reynolds  | Larson   | L, 2-7       |
| 5/10     | Arizona State       | Scott     | M. Moore | Larson | Cobb    | Becerra      | Haskins        | MacDonald | Hott      | Nati      | Sapien   | L, 1-13      |
| 5/11     | Arizona State       | Lim       | M. Moore | Nati   | Cobb    | Becerra      | Haskins        | MacDonald | Hott      | Reynolds  | Larson   | L, 1-10      |
| 5/12     | Arizona State       | Dugan     | M. Moore | Nati   | Cobb    | Becerra      | Haskins        | MacDonald | Hott      | Reynolds  | Larson   | L, 7-16      |
| 5/13     | at California       | Volchko   | M. Moore | Larson | Cobb    | Becerra      | Haskins        | MacDonald | Hott      | Nati      | Saum     | L, 3-5       |
| 5/16     | at UCLA             | Scott     | M. Moore | Larson | Cobb    | Becerra      | Haskins        | MacDonald | Hott      | Nati      | Saum     | L, 3-8       |
| 5/17     | at UCLA             | Dugan     | M. Moore | Larson | Cobb    | Becerra      | Haskins        | Nati      | MacDonald | Reynolds  | Saum     | L, 3-8       |
| 5/18     | at UCLA             | Speshyock | Saum     | Nati   | Cobb    | Becerra      | Haskins        | Lavin     | MacDonald | Reynolds  | M. Moore | L, 8-10      |
| 5/21     | vs. Arizona State   | Lim       | M. Moore | Nati   | Cobb    | Becerra      | Haskins        | MacDonald | Hott      | Sapien    | Saum     | W, 8-7       |
| 5/22     | vs. #6 Oregon State | Volchko   | M. Moore | Nati   | Cobb    | Becerra      | Haskins        | MacDonald | Hott      | Sapien    | Saum     | W, 2-1       |
|          | •                   |           |          |        |         |              |                |           |           |           |          | •            |

| DATE                    | OPPONENT            | 1         | 2         | GAN<br>3  | ME-BY-GAME STA | ARTERS BY BAT | I ING UKDEK<br>6 | 7        | 8         | 9         | RESULT            |
|-------------------------|---------------------|-----------|-----------|-----------|----------------|---------------|------------------|----------|-----------|-----------|-------------------|
| <u>JATE</u><br>2/16 (1) | Cal State Fullerton | Cobb      | Becerra   | M. Moore  | Haskins        | Sapien        | Nati             | Saum     | MacDonald | Campbell  | L, 0-4            |
| 2/16 (2)                | Cal State Fullerton | Cobb      | Becerra   | M. Moore  | Sapien         | Nati          | Saum             | Springer | Hott      | Campbell  | L, 0-4<br>L. 6-15 |
| 2/18                    | Cal State Fullerton | Cobb      | Becerra   | M. Moore  | Nati           | Haskins       | Sapien           | Saum     | Campbell  | MacDonald | L, U-13<br>W. 4-1 |
| 2/19                    | UNLV                | Cobb      | Becerra   | M. Moore  | Nati           | Haskins       | Sapien           | Hott     | Campbell  | MacDonald | L. 8-10           |
| 2/23                    | Penn State          | Haskins   | Cobb      | M. Moore  | Nati           | Becerra       | Sapien           | Saum     | Campbell  | MacDonald | L, 4-15           |
| 2/24                    | Penn State          | Haskins   | Cobb      | M. Moore  | Nati           | Larson        | Becerra          | Reynolds | Sapien    | MacDonald | L, 2-13 (         |
| 2/25                    | Penn State          | MacDonald | Nati      | M. Moore  | Haskins        | Lavin         | Becerra          | Reynolds | Sapien    | Cobb      | W. 9-5            |
| 2/26                    | San Jose State      | MacDonald | Nati      | M. Moore  | Haskins        | Lavin         | Becerra          | Reynolds | Saum      | Cobb      | W, 9-4            |
| 3/1                     | at Rice             | MacDonald | Nati      | M. Moore  | Haskins        | Lavin         | Becerra          | Reynolds | Hott      | Cobb      | W. 6-2            |
| 3/2                     | at Rice             | MacDonald | Nati      | M. Moore  | Haskins        | Lavin         | Becerra          | Reynolds | Hott      | Cobb      | W, 8-2            |
| 3/3                     | at Rice             | MacDonald | Nati      | M. Moore  | Haskins        | Lavin         | Becerra          | Reynolds | Hott      | Cobb      | W, 4-3            |
| 3/5                     | at California       | MacDonald | Nati      | M. Moore  | Haskins        | Lavin         | Becerra          | Reynolds | Sapien    | Cobb      | L, 0-5            |
| 3/8                     | at Washington       | MacDonald | M. Moore  | Nati      | Revnolds       | Haskins       | Lavin            | Becerra  | Hott      | Cobb      | W. 3-2            |
| 3/9                     | at Washington       | MacDonald | M. Moore  | Nati      | Reynolds       | Haskins       | Lavin            | Becerra  | Hott      | Cobb      | W. 4-2            |
| 3/10                    | at Washington       | MacDonald | M. Moore  | Nati      | Reynolds       | Sapien        | Haskins          | Becerra  | Hott      | Cobb      | L, 2-9            |
| 3/15                    | USC                 | MacDonald | M. Moore  | Nati      | Reynolds       | Haskins       | Lavin            | Becerra  | Hott      | Cobb      | L, 2-5            |
| 3/16                    | USC                 | Hott      | Reynolds  | Nati      | M. Moore       | Sapien        | Larson           | Becerra  | Haskins   | Cobb      | W, 7-1            |
| 3/17                    | USC                 | MacDonald | Hott      | M. Moore  | Nati           | Reynolds      | Larson           | Becerra  | Haskins   | Cobb      | L, 8-11           |
| 3/23                    | Creighton           | MacDonald | Hott      | M. Moore  | Nati           | Larson        | Reynolds         | Becerra  | Haskins   | Cobb      | L, 2-3            |
| 3/24                    | Creighton           | M. Moore  | Hott      | MacDonald | Nati           | Larson        | Reynolds         | Becerra  | Haskins   | Cobb      | L. 2-8            |
| 3/25                    | Creighton           | M. Moore  | Nati      | MacDonald | Reynolds       | Larson        | Becerra          | Campbell | Cobb      | Springer  | W, 6-3            |
| 3/28                    | at Utah             | M. Moore  | Becerra   | MacDonald | Nati           | Larson        | Reynolds         | Hott     | Haskins   | Cobb      | L, 2-3            |
| 3/29                    | at Utah             | MacDonald | Cobb      | M. Moore  | Nati           | Becerra       | Sapien           | Reynolds | Haskins   | Campbell  | L, 5-7            |
| 3/30                    | at Utah             | Cobb      | MacDonald | M. Moore  | Nati           | Lavin         | Sapien           | Becerra  | Haskins   | Reynolds  | W, 13-6 (1        |
| 4/1                     | at Texas Tech       | Cobb      | MacDonald | M. Moore  | Nati           | Lavin         | Sapien           | Becerra  | Haskins   | Reynolds  | L, 9-10 (11       |
| 4/2                     | at Texas Tech       | Cobb      | MacDonald | M. Moore  | Nati           | Lavin         | Sapien           | Becerra  | Haskins   | Reynolds  | L, 12-15          |
| 4/5                     | Washington State    | Cobb      | MacDonald | M. Moore  | Nati           | Lavin         | Saum             | Becerra  | Haskins   | Reynolds  | W, 5-3            |
| 4/6                     | Washington State    | Cobb      | MacDonald | M. Moore  | Nati           | Lavin         | Saum             | Becerra  | Haskins   | Reynolds  | W, 3-1            |
| 4/7                     | Washington State    | Cobb      | MacDonald | M. Moore  | Nati           | Lavin         | Saum             | Becerra  | Haskins   | Reynolds  | L, 7-9 (11        |
| 4/8                     | Arizona             | Cobb      | MacDonald | M. Moore  | Nati           | Lavin         | Saum             | Becerra  | Haskins   | Hott      | L, 1-12 (8        |
| 4/12                    | at #5 Oregon State  | Cobb      | MacDonald | M. Moore  | Nati           | Lavin         | Saum             | Becerra  | Haskins   | Hott      | L, 0-6            |
| 4/13                    | at #5 Oregon State  | Cobb      | MacDonald | M. Moore  | Nati           | Lavin         | Saum             | Larson   | Haskins   | Hott      | L, 1-3            |
| 4/14                    | at #5 Oregon State  | Hott      | MacDonald | M. Moore  | Nati           | Larson        | Saum             | Lavin    | Haskins   | Cobb      | W, 11-10          |
| 4/16                    | Sacramento State    | Hott      | Becerra   | Nati      | Larson         | Saum          | Lavin            | Reynolds | Haskins   | Cobb      | W, 12-8           |
| 4/19                    | #16 Oregon          | Cobb      | Hott      | MacDonald | M. Moore       | Larson        | Saum             | Becerra  | Haskins   | Reynolds  | W, 19-7           |
| 4/20                    | #16 Oregon          | Cobb      | Hott      | MacDonald | M. Moore       | Nati          | Larson           | Saum     | Haskins   | Becerra   | L, 5-17           |
| 4/21                    | #16 Oregon          | Cobb      | Hott      | MacDonald | M. Moore       | Nati          | Larson           | Saum     | Haskins   | Becerra   | W, 10-7           |
| 4/23                    | at Santa Clara      | Cobb      | Hott      | MacDonald | M. Moore       | Nati          | Larson           | Saum     | Haskins   | Becerra   | L, 2-4            |
| 4/26                    | California          | Cobb      | Hott      | MacDonald | M. Moore       | Nati          | Larson           | Sapien   | Haskins   | Becerra   | W, 8-6            |
| 4/27                    | California          | Cobb      | Hott      | MacDonald | M. Moore       | Nati          | Larson           | Saum     | Haskins   | Becerra   | W, 15-6           |
| 4/28                    | California          | Cobb      | Hott      | MacDonald | M. Moore       | Nati          | Larson           | Sapien   | Haskins   | Becerra   | L, 4-7            |
| 4/30                    | Santa Clara         | Cobb      | Hott      | MacDonald | M. Moore       | Nati          | Larson           | Blair    | Haskins   | Becerra   | W, 7-6            |
| 5/3                     | at #21 Arizona      | Cobb      | Hott      | MacDonald | M. Moore       | Nati          | Larson           | Blair    | Haskins   | Becerra   | L, 8-12           |
| 5/4                     | at #21 Arizona      | Cobb      | Hott      | MacDonald | M. Moore       | Nati          | Larson           | Haskins  | Lavin     | Becerra   | L, 0-5            |
| 5/5                     | at #21 Arizona      | Cobb      | Hott      | MacDonald | M. Moore       | Nati          | Larson           | Haskins  | Reynolds  | Becerra   | L, 2-7            |
| 5/10                    | Arizona State       | Cobb      | Hott      | MacDonald | M. Moore       | Nati          | Larson           | Sapien   | Haskins   | Becerra   | L, 1-13           |
| 5/11                    | Arizona State       | Cobb      | Hott      | MacDonald | M. Moore       | Nati          | Larson           | Reynolds | Haskins   | Becerra   | L, 1-10           |
| 5/12                    | Arizona State       | Cobb      | Hott      | MacDonald | M. Moore       | Nati          | Larson           | Reynolds | Haskins   | Becerra   | L, 7-16           |
| 5/13                    | at California       | Cobb      | MacDonald | Nati      | M. Moore       | Larson        | Becerra          | Saum     | Haskins   | Hott      | L, 3-5            |
| 5/16                    | at UCLA             | M. Moore  | Nati      | MacDonald | Saum           | Larson        | Becerra          | Hott     | Haskins   | Cobb      | L, 3-8            |
| 5/17                    | at UCLA             | MacDonald | Nati      | Larson    | M. Moore       | Saum          | Reynolds         | Becerra  | Haskins   | Cobb      | L, 3-8            |
| 5/18                    | at UCLA             | Cobb      | MacDonald | Nati      | Saum           | M. Moore      | Lavin            | Becerra  | Haskins   | Reynolds  | L, 8-10           |
| 5/21                    | vs. Arizona State   | Cobb      | MacDonald | Nati      | Saum           | M. Moore      | Hott             | Becerra  | Haskins   | Sapien    | W, 8-7            |
| 5/22                    | vs. #6 Oregon State | Cobb      | MacDonald | Nati      | Saum           | M. Moore      | Hott             | Becerra  | Haskins   | Sapien    | W, 2-1            |



# 2024 Stanford Baseball Overall Statistics for Stanford (as of May 22, 2024) (All games Sorted by Batting avg)



Record: 22-32 Home: 13-16 Away: 7-16 Neutral: 2-0 Pac-12: 11-19

| Player             | avg  | gp-gs | ab   | r   | h   | 2b  | 3b | hr | rbi | tb  | slg% | bb  | hp | so  | gdp | ob%  | sf | sh | sb-att | ро   | a   | e  | fld%  |
|--------------------|------|-------|------|-----|-----|-----|----|----|-----|-----|------|-----|----|-----|-----|------|----|----|--------|------|-----|----|-------|
| 22 MacDonald, Cort | .328 | 52-51 | 204  | 37  | 67  | 7   | 1  | 3  | 29  | 85  | .417 | 23  | 3  | 37  | 4   | .401 | 2  | 1  | 12-17  | 108  | 0   | 2  | .982  |
| 1 Cobb, Owen       | .318 | 54-54 | 223  | 36  | 71  | 16  | 2  | 7  | 32  | 112 | .502 | 14  | 2  | 43  | 4   | .363 | 1  | 6  | 6-9    | 89   | 135 | 2  | .991  |
| 6 Nati, Jimmy      | .310 | 53-53 | 210  | 29  | 65  | 22  | 1  | 8  | 44  | 113 | .538 | 14  | 10 | 43  | 2   | .374 | 4  | 0  | 6-9    | 312  | 21  | 4  | .988  |
| 13 Hott, Ethan     | .302 | 47-37 | 149  | 23  | 45  | 10  | 0  | 0  | 12  | 55  | .369 | 16  | 3  | 21  | 3   | .381 | 0  | 5  | 4-7    | 79   | 1   | 1  | .988  |
| 2 Becerra, Temo    | .299 | 53-52 | 184  | 27  | 55  | 8   | 1  | 0  | 18  | 65  | .353 | 12  | 7  | 30  | 4   | .359 | 3  | 6  | 2-3    | 33   | 69  | 12 | .895  |
| 21 Saum, Charlie   | .281 | 31-24 | 96   | 16  | 27  | 2   | 0  | 8  | 22  | 53  | .552 | 8   | 2  | 27  | 1   | .349 | 0  | 2  | 0-3    | 46   | 4   | 0  | 1.000 |
| 5 Haskins, Trevor  | .280 | 53-52 | 193  | 25  | 54  | 15  | 1  | 6  | 27  | 89  | .461 | 10  | 7  | 46  | 2   | .332 | 4  | 4  | 2-4    | 59   | 113 | 12 | .935  |
| 16 Larson, Brandon | .271 | 37-27 | 107  | 10  | 29  | 6   | 0  | 4  | 18  | 47  | .439 | 9   | 2  | 38  | 3   | .339 | 0  | 0  | 1-1    | 114  | 15  | 3  | .977  |
| 10 Moore, Malcolm  | .254 | 53-53 | 185  | 41  | 47  | 7   | 0  | 16 | 36  | 102 | .551 | 44  | 8  | 34  | 4   | .413 | 3  | 0  | 0-2    | 466  | 44  | 3  | .994  |
| 27 Reynolds, Brady | .214 | 38-31 | 103  | 16  | 22  | 6   | 0  | 2  | 14  | 34  | .330 | 16  | 6  | 36  | 2   | .349 | 1  | 0  | 4-6    | 37   | 2   | 2  | .951  |
|                    |      |       |      |     |     |     |    |    |     |     |      |     |    |     |     |      |    |    |        |      |     |    |       |
| 44 Blair, Brett    | .357 | 16-2  | 14   | 3   | 5   | 2   | 0  | 0  | 0   | 7   | .500 | 1   | 0  | 5   | 0   | .400 | 0  | 0  | 0-0    | 0    | 0   | 0  | .000  |
| 15 Hampton, Champ  | .286 | 9-0   | 7    | 1   | 2   | 1   | 0  | 0  | 1   | 3   | .429 | 0   | 0  | 2   | 0   | .286 | 0  | 0  | 0-0    | 0    | 0   | 0  | .000  |
| 39 Sapien, Jake    | .262 | 26-19 | 61   | 7   | 16  | 2   | 0  | 0  | 8   | 18  | .295 | 18  | 0  | 16  | 2   | .430 | 0  | 2  | 1-1    | 9    | 0   | 1  | .900  |
| 11 Lavin, Luke     | .197 | 26-22 | 71   | 9   | 14  | 3   | 0  | 0  | 7   | 17  | .239 | 13  | 3  | 18  | 3   | .341 | 1  | 0  | 0-0    | 22   | 0   | 0  | 1.000 |
| 4 Campbell, Saborn | .188 | 25-7  | 32   | 9   | 6   | 2   | 1  | 0  | 1   | 10  | .313 | 4   | 1  | 9   | 1   | .297 | 0  | 0  | 1-2    | 17   | 1   | 0  | 1.000 |
| 33 Springer, Gabe  | .160 | 18-2  | 25   | 4   | 4   | 0   | 0  | 1  | 3   | 7   | .280 | 3   | 0  | 9   | 0   | .241 | 1  | 0  | 0-0    | 3    | 5   | 2  | .800  |
| Totals             | .284 | 54    | 1864 | 293 | 529 | 109 | 7  | 55 | 272 | 817 | .438 | 205 | 54 | 414 | 35  | .368 | 20 | 26 | 39-64  | 1419 | 453 | 55 | .971  |
| Opponents          | .267 | 54    | 1843 | 378 | 493 | 99  | 23 | 62 | 353 | 824 | .447 | 290 | 71 | 513 | 27  | .383 | 24 | 15 | 57-84  | 1426 | 493 | 48 | .976  |

LOB - Team (450), Opp (446). DPs turned - Team (36), Opp (39). TPs turned - Team (0), Opp (1). IBB - Team (9), Moore, M 7, MacDonald, C 1, Nati, J 1, Opp (2). Picked off - MacDonald, C 2, Moore, M 1, Hott, E 1, Reynolds, B 1.

# (All games Sorted by Earned run avg)

| Player               | era   | w-l   | арр | gs | cg | sho | sv | ip    | h   | r   | er  | bb  | so  | 2b  | 3b | hr | b/avg | wp | hp | bk | sfa | sha |
|----------------------|-------|-------|-----|----|----|-----|----|-------|-----|-----|-----|-----|-----|-----|----|----|-------|----|----|----|-----|-----|
| 42 Lim, Christian    | 4.32  | 4-6   | 14  | 14 | 0  | 0/0 | 0  | 77.0  | 66  | 37  | 37  | 36  | 86  | 19  | 3  | 6  | .234  | 5  | 9  | 1  | 3   | 1   |
| 34 Moore, Trevor     | 5.79  | 3-1   | 27  | 1  | 0  | 0/0 | 1  | 56.0  | 68  | 41  | 36  | 24  | 56  | 11  | 2  | 6  | .294  | 2  | 3  | 1  | 4   | 2   |
| 28 Scott, Matt       | 5.92  | 4-9   | 15  | 14 | 0  | 0/0 | 0  | 76.0  | 70  | 56  | 50  | 36  | 101 | 21  | 4  | 10 | .239  | 8  | 6  | 0  | 3   | 2   |
| 25 Dugan, Nick       | 6.78  | 3-4   | 17  | 10 | 0  | 0/0 | 3  | 66.1  | 81  | 53  | 50  | 29  | 59  | 16  | 4  | 9  | .301  | 4  | 10 | 0  | 2   | 2   |
|                      |       |       |     |    |    |     |    |       |     |     |     |     |     |     |    |    |       |    |    |    |     |     |
| 21 Saum, Charlie     | 0.00  | 0-0   | 1   | 0  | 0  | 0/0 | 0  | 0.1   | 0   | 0   | 0   | 0   | 1   | 0   | 0  | 0  | .000  | 0  | 0  | 0  | 0   | 0   |
| 23 Bruno, Jaden      | 4.15  | 0-0   | 4   | 0  | 0  | 0/0 | 0  | 4.1   | 5   | 2   | 2   | 2   | 5   | 0   | 0  | 1  | .294  | 1  | 1  | 0  | 0   | 0   |
| 12 O'Harran, Toran   | 5.26  | 2-4   | 24  | 1  | 0  | 0/0 | 7  | 39.1  | 33  | 23  | 23  | 29  | 50  | 6   | 1  | 7  | .226  | 5  | 3  | 1  | 3   | 1   |
| 19 Volchko, Joey     | 5.70  | 2-1   | 20  | 6  | 0  | 0/0 | 1  | 42.2  | 41  | 30  | 27  | 38  | 53  | 4   | 3  | 2  | .256  | 9  | 3  | 0  | 2   | 2   |
| 24 Keenan, Aidan     | 6.75  | 0-1   | 5   | 2  | 0  | 0/0 | 1  | 6.2   | 4   | 5   | 5   | 10  | 7   | 0   | 1  | 1  | .174  | 1  | 2  | 0  | 0   | 0   |
| 30 Speshyock, Ryan   | 7.53  | 0-4   | 17  | 5  | 0  | 0/0 | 0  | 34.2  | 32  | 34  | 29  | 27  | 36  | 9   | 0  | 5  | .237  | 9  | 12 | 0  | 1   | 0   |
| 18 Thomas, Kassius   | 9.31  | 1-1   | 23  | 0  | 0  | 0/0 | 0  | 29.0  | 36  | 36  | 30  | 27  | 25  | 5   | 0  | 3  | .313  | 8  | 12 | 1  | 2   | 3   |
| 40 Reimers, Ben      | 11.76 | 3-1   | 22  | 0  | 0  | 0/0 | 0  | 33.2  | 47  | 44  | 44  | 24  | 30  | 7   | 5  | 10 | .333  | 1  | 4  | 2  | 2   | 2   |
| 50 Nalu, Gavin       | 20.25 | 0-0   | 2   | 0  | 0  | 0/0 | 0  | 1.1   | 1   | 3   | 3   | 3   | 1   | 0   | 0  | 0  | .200  | 0  | 2  | 0  | 0   | 0   |
| 20 Fleischli, Nathan | 20.65 | 0-0   | 6   | 1  | 0  | 0/0 | 0  | 5.2   | 9   | 14  | 13  | 5   | 3   | 1   | 0  | 2  | .360  | 3  | 4  | 0  | 2   | 0   |
| Totals               | 6.55  | 22-32 | 54  | 54 | 0  | 0/0 | 13 | 473.0 | 493 | 378 | 344 | 290 | 513 | 99  | 23 | 62 | .267  | 56 | 71 | 6  | 24  | 15  |
| Opponents            | 4.81  | 32-22 | 54  | 54 | 1  | 4/3 | 12 | 475.1 | 529 | 293 | 254 | 205 | 414 | 109 | 7  | 55 | .284  | 37 | 54 | 5  | 20  | 26  |

PB - Team (6), Moore,M 5, Saum,C 1, Opp (4). Pickoffs - Team (7), Lim,C 4, Saum,C 2, Reimers,B 1, Opp (5). SBA/ATT - Moore,M (51-73), Scott,M (12-15), Lim,C (5-13), Volchko,J (7-11), Dugan,N (5-9), Thomas,K (8-8), Reimers,B (6-7), O'Harran,T (4-6), Saum,C (5-6), Moore,T (4-5), Bruno,J (4-5), Speshyock,R (2-4), Keenan,A (0-1).



# 2024 Stanford Baseball Overall Statistics for Stanford (as of May 23, 2024) (Pac-12 Tournament Sorted by Batting avg)



Record: 2-0 Home: 0-0 Away: 0-0 Neutral: 2-0 Pac-12: 0-0

| Player             | avg  | gp-gs | ab | r  | h  | 2b | 3b | hr | rbi | tb | slg%  | bb | hp | so | gdp | ob%  | sf | sh | sb-att | ро | a  | e | fld%  |
|--------------------|------|-------|----|----|----|----|----|----|-----|----|-------|----|----|----|-----|------|----|----|--------|----|----|---|-------|
| 39 Sapien, Jake    | .500 | 2-2   | 4  | 1  | 2  | 0  | 0  | 0  | 0   | 2  | .500  | 2  | 0  | 0  | 0   | .667 | 0  | 0  | 0-0    | 3  | 0  | 0 | 1.000 |
| 10 Moore, Malcolm  | .429 | 2-2   | 7  | 3  | 3  | 0  | 0  | 3  | 4   | 12 | 1.714 | 2  | 0  | 1  | 0   | .556 | 0  | 0  | 0-0    | 20 | 2  | 0 | 1.000 |
| 22 MacDonald, Cort | .375 | 2-2   | 8  | 2  | 3  | 0  | 0  | 0  | 0   | 3  | .375  | 1  | 0  | 2  | 0   | .444 | 0  | 0  | 0-0    | 7  | 0  | 0 | 1.000 |
| 2 Becerra, Temo    | .375 | 2-2   | 8  | 1  | 3  | 0  | 0  | 0  | 0   | 3  | .375  | 0  | 0  | 0  | 0   | .375 | 0  | 0  | 1-1    | 0  | 1  | 1 | .500  |
| 13 Hott, Ethan     | .333 | 2-2   | 9  | 0  | 3  | 1  | 0  | 0  | 1   | 4  | .444  | 0  | 0  | 0  | 0   | .333 | 0  | 0  | 0-0    | 4  | 0  | 0 | 1.000 |
| 5 Haskins, Trevor  | .286 | 2-2   | 7  | 1  | 2  | 1  | 0  | 0  | 0   | 3  | .429  | 1  | 0  | 1  | 0   | .375 | 0  | 0  | 0-0    | 4  | 2  | 2 | .750  |
| 6 Nati, Jimmy      | .250 | 2-2   | 8  | 1  | 2  | 1  | 0  | 0  | 3   | 3  | .375  | 1  | 0  | 1  | 0   | .333 | 0  | 0  | 0-0    | 13 | 2  | 0 | 1.000 |
| 1 Cobb, Owen       | .200 | 2-2   | 10 | 1  | 2  | 1  | 0  | 0  | 0   | 3  | .300  | 0  | 0  | 2  | 1   | .200 | 0  | 0  | 0-0    | 2  | 4  | 0 | 1.000 |
| 21 Saum, Charlie   | .125 | 2-2   | 8  | 0  | 1  | 0  | 0  | 0  | 0   | 1  | .125  | 1  | 0  | 3  | 0   | .222 | 0  | 0  | 0-0    | 0  | 0  | 0 | .000  |
|                    |      |       |    |    |    |    |    |    |     |    |       |    |    |    |     |      |    |    |        |    |    |   |       |
| 27 Reynolds, Brady | .000 | 2-0   | 2  | 0  | 0  | 0  | 0  | 0  | 0   | 0  | .000  | 0  | 0  | 1  | 0   | .000 | 0  | 0  | 0-0    | 1  | 0  | 0 | 1.000 |
| 33 Springer, Gabe  | .000 | 1-0   | 0  | 0  | 0  | 0  | 0  | 0  | 0   | 0  | .000  | 0  | 0  | 0  | 0   | .000 | 0  | 0  | 0-0    | 0  | 0  | 0 | .000  |
| Totals             | .296 | 2     | 71 | 10 | 21 | 4  | 0  | 3  | 8   | 34 | .479  | 8  | 0  | 11 | 1   | .367 | 0  | 0  | 1-1    | 54 | 13 | 3 | .957  |
| Opponents          | .145 | 2     | 62 | 8  | 9  | 1  | 1  | 1  | 8   | 15 | .242  | 18 | 1  | 21 | 0   | .337 | 2  | 0  | 3-4    | 51 | 25 | 1 | .987  |

LOB - Team (18), Opp (21). DPs turned - Team (0), Opp (1). IBB - Team (1), Moore, M 1.

# (Pac-12 Tournament Sorted by Earned run avg)

| Player             | era   | w-l  | ann | σc | ca | sho  | sv  | l ip | h   |    | er | bb | so | 2b | 3b | hr     | b/avg | wp | hp | hk | cfa | sha  |
|--------------------|-------|------|-----|----|----|------|-----|------|-----|----|----|----|----|----|----|--------|-------|----|----|----|-----|------|
|                    | Ela   | VV-L | app | gs | cg | 3110 | 3 V | קי   | - " |    | EI | טט | 30 | 20 | 30 | - 1111 | Djavg | wp | пр | UK | 31a | Sila |
| 19 Volchko, Joey   | 0.00  | 1-0  | 1   | 1  | 0  | 0/0  | 0   | 6.0  | 2   | 0  | 0  | 4  | 9  | 0  | 1  | 0      | .095  | 0  | 0  | 0  | 0   | 0    |
| 34 Moore, Trevor   | 2.45  | 0-0  | 2   | 0  | 0  | 0/0  | 0   | 3.2  | 2   | 1  | 1  | 1  | 4  | 0  | 0  | 0      | .143  | 0  | 0  | 0  | 0   | 0    |
| 42 Lim, Christian  | 3.86  | 0-0  | 1   | 1  | 0  | 0/0  | 0   | 4.2  | 2   | 2  | 2  | 6  | 6  | 1  | 0  | 0      | .143  | 1  | 1  | 0  | 1   | 0    |
|                    |       |      |     |    |    |      |     |      |     |    |    |    |    |    |    |        |       |    |    |    |     |      |
| 25 Dugan, Nick     | 9.00  | 0-0  | 1   | 0  | 0  | 0/0  | 1   | 1.0  | 1   | 1  | 1  | 2  | 0  | 0  | 0  | 0      | .333  | 0  | 0  | 0  | 1   | 0    |
| 12 O'Harran, Toran | 13.50 | 1-0  | 2   | 0  | 0  | 0/0  | 1   | 1.1  | 1   | 2  | 2  | 2  | 1  | 0  | 0  | 1      | .200  | 0  | 0  | 0  | 0   | 0    |
| 28 Scott, Matt     | 13.50 | 0-0  | 1   | 0  | 0  | 0/0  | 0   | 1.1  | 1   | 2  | 2  | 3  | 1  | 0  | 0  | 0      | .200  | 0  | 0  | 0  | 0   | 0    |
| Totals             | 4.00  | 2-0  | 2   | 2  | 0  | 0/0  | 2   | 18.0 | 9   | 8  | 8  | 18 | 21 | 1  | 1  | 1      | .145  | 1  | 1  | 0  | 2   | 0    |
| Opponents          | 3.71  | 0-2  | 2   | 2  | 0  | 0/0  | 0   | 17.0 | 21  | 10 | 7  | 8  | 11 | 4  | 0  | 3      | .296  | 1  | 0  | 0  | 0   | 0    |

SBA/ATT - Moore, M (3-4), Volchko, J (3-3), Lim, C (0-1).



# 2024 Stanford Baseball Conference statistics for Stanford (as of May 18, 2024) (Pac-12 games only Sorted by Batting avg)



Record: 11-19 Home: 7-8 Away: 4-11 Pac-12: 11-19

| Player             | avg  | gp-gs | ab   | r   | h   | 2b | 3b | hr | rbi | tb  | slg% | bb  | hp | so  | gdp | ob%  | sf | sh | sb-att | ро  | a   | e  | fld%  |
|--------------------|------|-------|------|-----|-----|----|----|----|-----|-----|------|-----|----|-----|-----|------|----|----|--------|-----|-----|----|-------|
| 1 Cobb, Owen       | .378 | 30-30 | 127  | 20  | 48  | 13 | 0  | 3  | 18  | 70  | .551 | 6   | 1  | 23  | 0   | .410 | 0  | 4  | 3-5    | 45  | 79  | 2  | .984  |
| 13 Hott, Ethan     | .340 | 28-23 | 94   | 14  | 32  | 6  | 0  | 0  | 7   | 38  | .404 | 8   | 2  | 13  | 1   | .404 | 0  | 2  | 3-6    | 52  | 1   | 1  | .981  |
| 2 Becerra, Temo    | .313 | 29-28 | 99   | 12  | 31  | 7  | 1  | 0  | 8   | 40  | .404 | 6   | 2  | 19  | 3   | .361 | 1  | 3  | 0-1    | 23  | 37  | 6  | .909  |
| 22 MacDonald, Cort | .301 | 30-29 | 123  | 20  | 37  | 4  | 1  | 2  | 17  | 49  | .398 | 13  | 1  | 22  | 2   | .372 | 0  | 0  | 5-8    | 63  | 0   | 1  | .984  |
| 6 Nati, Jimmy      | .299 | 29-29 | 117  | 20  | 35  | 10 | 0  | 8  | 25  | 69  | .590 | 6   | 6  | 24  | 2   | .359 | 2  | 0  | 5-7    | 162 | 9   | 1  | .994  |
| 21 Saum, Charlie   | .294 | 16-13 | 51   | 11  | 15  | 1  | 0  | 4  | 10  | 28  | .549 | 4   | 1  | 16  | 1   | .357 | 0  | 1  | 0-0    | 10  | 0   | 0  | 1.000 |
| 16 Larson, Brandon | .276 | 23-19 | 76   | 6   | 21  | 3  | 0  | 3  | 15  | 33  | .434 | 5   | 1  | 26  | 1   | .329 | 0  | 0  | 1-1    | 87  | 12  | 1  | .990  |
| 5 Haskins, Trevor  | .266 | 30-30 | 109  | 15  | 29  | 7  | 0  | 5  | 17  | 51  | .468 | 4   | 3  | 26  | 0   | .303 | 3  | 2  | 2-3    | 35  | 62  | 6  | .942  |
| 10 Moore, Malcolm  | .252 | 30-30 | 107  | 27  | 27  | 4  | 0  | 8  | 18  | 55  | .514 | 25  | 5  | 19  | 3   | .410 | 2  | 0  | 0-1    | 263 | 22  | 1  | .997  |
| 27 Reynolds, Brady | .169 | 21-18 | 59   | 7   | 10  | 1  | 0  | 1  | 8   | 14  | .237 | 9   | 2  | 22  | 1   | .296 | 1  | 0  | 2-2    | 18  | 2   | 2  | .909  |
|                    |      |       |      |     |     |    |    |    |     |     |      |     |    |     |     |      |    |    |        |     |     |    |       |
| 44 Blair, Brett    | .333 | 9-1   | 6    | 2   | 2   | 0  | 0  | 0  | 0   | 2   | .333 | 1   | 0  | 3   | 0   | .429 | 0  | 0  | 0-0    | 0   | 0   | 0  | .000  |
| 15 Hampton, Champ  | .333 | 4-0   | 3    | 1   | 1   | 1  | 0  | 0  | 1   | 2   | .667 | 0   | 0  | 1   | 0   | .333 | 0  | 0  | 0-0    | 0   | 0   | 0  | .000  |
| 39 Sapien, Jake    | .320 | 10-7  | 25   | 3   | 8   | 2  | 0  | 0  | 5   | 10  | .400 | 7   | 0  | 8   | 1   | .469 | 0  | 2  | 0-0    | 0   | 0   | 0  | .000  |
| 4 Campbell, Saborn | .167 | 13-1  | 12   | 5   | 2   | 2  | 0  | 0  | 0   | 4   | .333 | 1   | 1  | 4   | 1   | .286 | 0  | 0  | 0-0    | 4   | 1   | 0  | 1.000 |
| 33 Springer, Gabe  | .154 | 10-0  | 13   | 3   | 2   | 0  | 0  | 1  | 2   | 5   | .385 | 3   | 0  | 3   | 0   | .313 | 0  | 0  | 0-0    | 2   | 1   | 1  | .750  |
| 11 Lavin, Luke     | .150 | 14-12 | 40   | 1   | 6   | 2  | 0  | 0  | 5   | 8   | .200 | 4   | 1  | 12  | 1   | .239 | 1  | 0  | 0-0    | 13  | 0   | 0  | 1.000 |
| Totals             | .288 | 30    | 1061 | 167 | 306 | 63 | 2  | 35 | 156 | 478 | .451 | 102 | 26 | 241 | 17  | .362 | 10 | 14 | 21-34  | 789 | 256 | 30 | .972  |
| Opponents          | .287 | 30    | 1047 | 217 | 301 | 61 | 12 | 38 | 203 | 500 | .478 | 153 | 36 | 269 | 13  | .393 | 11 | 12 | 40-56  | 802 | 269 | 25 | .977  |

LOB - Team (244), Opp (253). DPs turned - Team (20), Opp (19). TPs turned - Team (0), Opp (1). IBB - Team (3), Moore, M 3, Opp (2). Picked off - MacDonald, C 2, Hott, E 1, Moore, M 1.

# (Pac-12 games only Sorted by Earned run avg)

| Player               | era   | w-l   | арр | gs | cg | sho | sv | ip    | h   | r   | er  | bb  | so  | 2b | 3b | hr | b/avg | wp | hp | bk | sfa | sha |
|----------------------|-------|-------|-----|----|----|-----|----|-------|-----|-----|-----|-----|-----|----|----|----|-------|----|----|----|-----|-----|
| 42 Lim, Christian    | 4.67  | 3-4   | 9   | 9  | 0  | 0/0 | 0  | 54.0  | 51  | 28  | 28  | 24  | 51  | 12 | 2  | 5  | .254  | 3  | 5  | 1  | 1   | 1   |
| 28 Scott, Matt       | 6.36  | 3-6   | 10  | 10 | 0  | 0/0 | 0  | 52.1  | 55  | 42  | 37  | 23  | 65  | 16 | 3  | 7  | .262  | 7  | 5  | 0  | 3   | 2   |
| 25 Dugan, Nick       | 8.32  | 0-4   | 11  | 7  | 0  | 0/0 | 1  | 44.1  | 60  | 44  | 41  | 20  | 34  | 12 | 3  | 7  | .321  | 4  | 7  | 0  | 0   | 1   |
|                      |       |       |     |    |    |     |    |       |     |     |     |     |     |    |    |    |       |    |    |    |     |     |
| 24 Keenan, Aidan     | 0.00  | 0-0   | 1   | 0  | 0  | 0/0 | 0  | 1.2   | 0   | 0   | 0   | 3   | 1   | 0  | 0  | 0  | .000  | 0  | 0  | 0  | 0   | 0   |
| 21 Saum, Charlie     | 0.00  | 0-0   | 1   | 0  | 0  | 0/0 | 0  | 0.1   | 0   | 0   | 0   | 0   | 1   | 0  | 0  | 0  | .000  | 0  | 0  | 0  | 0   | 0   |
| 12 O'Harran, Toran   | 3.77  | 1-3   | 15  | 1  | 0  | 0/0 | 4  | 28.2  | 24  | 12  | 12  | 18  | 37  | 4  | 0  | 5  | .222  | 4  | 3  | 0  | 0   | 1   |
| 30 Speshyock, Ryan   | 6.00  | 0-1   | 6   | 2  | 0  | 0/0 | 0  | 12.0  | 13  | 8   | 8   | 8   | 16  | 4  | 0  | 0  | .283  | 3  | 3  | 0  | 1   | 0   |
| 34 Moore, Trevor     | 6.21  | 2-1   | 14  | 0  | 0  | 0/0 | 0  | 29.0  | 37  | 22  | 20  | 15  | 28  | 6  | 0  | 5  | .306  | 1  | 1  | 1  | 2   | 1   |
| 23 Bruno, Jaden      | 6.75  | 0-0   | 2   | 0  | 0  | 0/0 | 0  | 2.2   | 3   | 2   | 2   | 0   | 2   | 0  | 0  | 1  | .300  | 0  | 1  | 0  | 0   | 0   |
| 19 Volchko, Joey     | 9.39  | 0-0   | 8   | 1  | 0  | 0/0 | 1  | 7.2   | 10  | 8   | 8   | 9   | 8   | 1  | 1  | 0  | .345  | 2  | 2  | 0  | 1   | 2   |
| 20 Fleischli, Nathan | 13.50 | 0-0   | 2   | 0  | 0  | 0/0 | 0  | 2.2   | 4   | 5   | 4   | 2   | 1   | 0  | 0  | 2  | .333  | 2  | 1  | 0  | 1   | 0   |
| 18 Thomas, Kassius   | 13.86 | 0-0   | 13  | 0  | 0  | 0/0 | 0  | 12.1  | 19  | 21  | 19  | 15  | 10  | 4  | 0  | 0  | .365  | 1  | 7  | 1  | 1   | 3   |
| 40 Reimers, Ben      | 14.67 | 2-0   | 12  | 0  | 0  | 0/0 | 0  | 15.1  | 25  | 25  | 25  | 16  | 15  | 2  | 3  | 6  | .385  | 1  | 1  | 0  | 1   | 1   |
| Totals               | 6.81  | 11-19 | 30  | 30 | 0  | 0/0 | 6  | 263.0 | 301 | 217 | 199 | 153 | 269 | 61 | 12 | 38 | .287  | 28 | 36 | 3  | 11  | 12  |
| Opponents            | 4.85  | 19-11 | 30  | 30 | 1  | 2/1 | 7  | 267.1 | 306 | 167 | 144 | 102 | 241 | 63 | 2  | 35 | .288  | 18 | 26 | 2  | 10  | 14  |

PB - Team (3), Moore,M 3, Opp (1). Pickoffs - Team (5), Lim,C 4, Reimers,B 1, Opp (4). SBA/ATT - Moore,M (35-47), Scott,M (10-12), Lim,C (3-9), Reimers,B (6-7), Dugan,N (4-7), Thomas,K (6-6), O'Harran,T (3-5), Saum,C (4-4), Moore,T (3-3), Bruno,J (2-3), Speshyock,R (1-2), Volchko,J (2-2).



# 2024 Stanford Baseball Individual Season/Career Summary for Stanford (as of May 23, 2024) (All games Sorted by Batting avg)



|                    |      |       |      |     |     | SEA       | SON     |              |       |        |      |        | _        |      |             |     |          | J   | SARE         | 쏦            |       |       |       |    |        |   |
|--------------------|------|-------|------|-----|-----|-----------|---------|--------------|-------|--------|------|--------|----------|------|-------------|-----|----------|-----|--------------|--------------|-------|-------|-------|----|--------|---|
| Player             | Avg  | G-GS  |      | œ   | I   | <b>7B</b> | 2B 3B H | 岩            |       | BB Hbp |      | SO Sk  | Sb-Att   | Avg  | <b>G-GS</b> | AB  | <u>~</u> |     | 2B           | 3B HR        | R RBI | 31 BB | 3 Hbp |    | Sb-Att | ¥ |
| 22 MacDonald, Cort | .328 | 52-51 |      | 37  | 29  | 7         | _       | က            |       |        |      |        | 2-17     | .327 | 62-51       | 208 | 38       | 89  | _            | _            |       |       |       |    | 12-1   |   |
| 1 Cobb, Owen       | .318 | 54-54 | 223  | 36  | 71  | 16        | 7       | 7            | 32    | 14     | 7    | 43 (   | 6-9      | .305 | 47-123      | 486 | 8        | 148 | 56           | 5            | 13 68 | 8 29  | 9 10  | 8  | `      | 0 |
| 6 Nati, Jimmy      | .310 | 53-53 |      | 59  | 65  | 22        | _       | œ            |       | ľ      |      |        | 6-6      | .276 | 76-61       | 254 | 89       | 20  | 23           | <u>_</u>     |       |       |       |    |        |   |
| 13 Hott, Ethan     | .302 | 47-37 |      | 23  | 45  | 10        | 0       |              |       |        |      |        | 4-7      | .302 | 47-37       | 149 | 23       | 45  | 10           | 0            |       |       |       |    |        |   |
| 2 Becerra, Temo    | .299 | 53-52 |      | 27  | 22  | ∞         | _       |              |       |        |      |        | 2-3      | .303 | 81-63       | 241 | 33       | 73  | 12           | <u>_</u>     |       |       |       |    |        |   |
| 21 Saum, Charlie   | .281 | 31-24 |      | 16  | 27  | 7         | 0       | <sub>∞</sub> |       |        |      |        | 0-3      | .252 | 60-32       | 131 | 20       | 33  | 4            | 0            |       |       |       |    |        |   |
| 5 Haskins, Trevor  | .280 | 53-52 |      | 52  | 24  | 15        | _       |              |       |        |      |        | 2-4      | .264 | 75-59       | 231 | 30       | 61  |              |              |       |       |       |    |        |   |
| 16 Larson, Brandon | .271 | 37-27 |      | 9   | 59  | 9         | 0       |              |       |        |      |        | <u>-</u> | .271 | 37-27       | 107 | 9        | 59  |              | 0            |       |       |       |    |        |   |
| 10 Moore, Malcolm  | .254 | 53-53 |      | 41  | 47  | 7         | 0       |              |       |        |      |        | 0-2      | .287 | 17-117      | 442 | 91       | 127 |              |              |       |       |       |    |        |   |
| 27 Reynolds, Brady | .214 | 38-31 |      | 16  | 22  | 9         | 0       |              |       |        |      |        | 4-6      | .214 | 38-31       | 103 | 16       | 22  |              |              |       |       |       |    | 9-4    |   |
|                    |      |       |      |     |     |           |         |              |       |        |      |        |          |      |             |     |          |     |              |              |       |       |       |    |        |   |
| 44 Blair, Brett    | .357 | 16-2  | 4    | က   | 2   | 7         | 0       | 0            | 0     | _      |      |        | -<br>0-0 | .313 | 18-2        | 16  | 4        | 2   | 7            |              |       |       |       | ų) | 0-0    |   |
| 15 Hampton, Champ  | .286 | 0-6   |      | _   | 7   | _         | 0       | 0            |       |        |      |        | <br>0-0  | .286 | 0-6         | 7   | _        | 7   | <del>-</del> |              |       |       |       |    |        |   |
| 39 Sapien, Jake    | .262 | 26-19 | 61   | 7   | 16  | 7         | 0       | 0            | ∞     |        | 0    | 91     | <u>-</u> | .286 | 59-46       | 154 | 23       | 44  | _            | <del>-</del> | 3 24  | 4 32  | 2     | 43 |        |   |
| 11 Lavin, Luke     | .197 | 26-22 |      | တ   | 14  | က         | 0       | 0            |       |        |      |        | 0-0      | .197 | 26-22       | 71  | တ        | 14  | က            |              |       |       |       | \$ |        |   |
| 4 Campbell, Saborn | .188 | 25-7  |      | တ   | 9   | 7         | _       | 0            |       |        |      |        | 1-2      | .202 | 58-20       | 68  | 22       | 9   | 7            |              | _     |       |       | 56 |        |   |
| 33 Springer, Gabe  | .160 | 18-2  |      | 4   | 4   | 0         | 0       |              |       | က      |      |        | 0-0      | .160 | 18-2        | 22  | 4        | 4   | 0            |              |       |       |       | 0, |        |   |
| Totals             | .284 | 54-54 | 1864 | 293 | 529 | 109       | 7       | 25           | 272 2 |        | 54 4 | 414 39 | 39-64    |      |             |     |          |     |              |              |       |       |       |    |        |   |
| Opponents          | .267 | 54-54 |      | 378 | 493 | 66        | 23      |              |       |        |      |        | 7-84     |      |             |     |          |     |              |              |       |       |       |    |        |   |
|                    |      |       |      |     |     |           |         |              |       |        |      |        |          |      |             |     |          |     |              |              |       |       |       |    |        |   |

|                                |        | 80       | 98                | 64               | 163            | 122            |   | _                | 2               | 75                 | 53               | 7                | 36                 | 25                 | 30              | _              | 23                   |        |           |
|--------------------------------|--------|----------|-------------------|------------------|----------------|----------------|---|------------------|-----------------|--------------------|------------------|------------------|--------------------|--------------------|-----------------|----------------|----------------------|--------|-----------|
|                                |        | BB       | 36                | 34               | 73             | 28             |   | 0                | 7               | 49                 | 38               | 10               | 27                 | 27                 | 24              | က              | 21                   |        |           |
|                                |        | ER       | 37                | 44               | 88             | 100            |   | 0                | 7               | 45                 | 27               | 2                | 29                 | 30                 | 44              | က              | 31                   |        |           |
|                                |        | ~        | 37                | 20               | 100            | 108            |   | 0                | 7               | 47                 | 30               | 2                | 34                 | 36                 | 44              | က              | 34                   |        |           |
|                                |        | I        | 99                | 77               | 129            | 160            |   | 0                | 2               | 24                 | 41               | 4                | 32                 | 36                 | 47              | <u>_</u>       | 36                   |        |           |
|                                | ~      | ₽        | 77.0              | 62.2             | 143.0          | 128.0          |   | 0.1              | 4.1             | 56.1               | 42.2             | 6.2              | 34.2               | 29.0               | 33.2            | <del>-</del> - | 34.2                 |        |           |
|                                | CAREER | S۷       | 0                 | <del>-</del>     | ·<br>-         | 4              |   | 0                | 0               | 7                  | _                | <del>-</del>     | 0                  | 0                  | 0               | 0              | 0                    |        |           |
|                                | S      | Sho      | 0                 | 0                | 0              | 0              |   | 0                | 0               | 0                  | 0                | 0                | 0                  | 0                  | 0               | 0              | 0                    |        |           |
|                                |        | <u>ප</u> | 0                 | 0                | 0              | 0              |   | 0                | 0               | 0                  | 0                | 0                | 0                  | 0                  | 0               | 0              | 0                    |        |           |
|                                |        | ဗ္ဗ      |                   | 7                | 56             | 17             |   | 0                | 0               | 7                  | 9                | 7                | 2                  | 0                  | 0               | 0              | က                    |        |           |
|                                |        | App G    |                   | 35               |                |                |   | <del>-</del>     | 4               | 41                 | 20               | 2                | 17                 | 23                 | 22              | 7              | 28                   |        |           |
|                                |        | _        |                   | 3-2              | 9-14           | 4-4            |   | 0-0              | 0-0             | 3-5                | 2-1              | 0-1              | 0-4                | <del>-</del> -     | 3-1             | 0-0            | 0-0                  |        |           |
| ( <u>g</u>                     |        |          |                   | 6.32             |                |                |   | 0.00             | 4.15            | 7.19               | 5.70             | 6.75             | 7.53               | 9.31               | 1.76            | 0.25           | 8.05                 |        |           |
| games Sorted by Earned run avg |        | SO       | 98                | 26               | 101            | 29             |   | _                | _               |                    | _                |                  |                    |                    |                 |                | _                    | 513    | 414       |
| Earned                         |        |          |                   | 24               | ·              |                |   | 0                | 7               |                    |                  |                  |                    |                    |                 |                |                      |        |           |
| ed by E                        |        |          |                   | 36               |                |                |   |                  | 7               |                    |                  |                  |                    |                    |                 |                |                      |        |           |
| s Sort                         |        | ~        | 37                | 41               | 26             | 23             |   |                  | 7               |                    |                  |                  |                    |                    |                 |                |                      |        |           |
| _                              |        | I        | 99                | 89               | 20             | 8              |   |                  | 2               |                    |                  |                  |                    |                    |                 |                |                      |        |           |
| ₹                              |        | ₽        | 7.0               | 26.0             | 0.9            | 96.1           |   | 0.1              | 4.1             | 39.1               | 12.2             | 6.2              | 34.2               | 29.0               | 33.2            | 1.1            | 5.2                  | '3.0 ′ | 5.1       |
|                                | SEASON | Sv<br>Sv | 0                 | <b>←</b>         | 0              | 3              |   | 0                | 0               | 7                  | 1                | <del>-</del>     | 0                  | 0                  | 0               | 0              | 0                    | 13 47  | 12 47     |
|                                | SE     | Sho      | 0                 | 0                | 0              | 0              |   | 0                | 0               | 0                  | 0                | 0                | 0                  | 0                  | 0               | 0              | 0                    | `<br>O | 4         |
|                                |        |          |                   | _                |                | $\overline{}$  |   | _                |                 | _                  |                  | _                | _                  | _                  | _               | _              |                      |        | _         |
|                                |        | es<br>CG | 4                 | _                | 4              | 0              |   | 0                | 0               | _                  | 0                | ~                | .0                 | 0                  | 0               | 0              | _                    | 4      | `         |
|                                |        | App GS   | 14 1,             | . 22             | 15 1           | 17 1           |   | <del>-</del>     | 4               | . 24               | 20               | 2                | 17                 | 23 (               | 22 (            | 7              | 9                    | 54 54  | 54 5      |
|                                |        | W-L A    | 9-                | 3-1              | 4-9            | 4-             |   | o<br>o           | 0-0             | 4                  | <u>-</u>         | <u>-</u>         | 4-                 | <u>-</u>           | <u>-</u>        | o<br>o         | 0-0                  | -32    | -22       |
|                                |        | _        | L .               | _                |                |                |   |                  |                 |                    |                  | 5                | 0                  | _                  |                 |                |                      | 55 22  | 32        |
|                                |        | ERA      | 4.3               | 5.79             | 5.0            | 9.             |   | 0.0              | 4.15            | 5.26               | 5.7              | 0.               | 7.                 | 9.3                | 11.76           | 20.25          | 20.6                 | 6.55   | —<br>∞.   |
|                                |        | Player   | 12 Lim, Christian | 34 Moore, Trevor | 28 Scott, Matt | 25 Dugan, Nick |   | 21 Saum, Charlie | 23 Bruno, Jaden | 12 O'Harran, Toran | 19 Volchko, Joey | 24 Keenan, Aidan | 30 Speshyock, Ryan | 18 Thomas, Kassius | 10 Reimers, Ben | 50 Nalu, Gavin | 20 Fleischli, Nathan | Fotals | Opponents |
|                                |        | _        | 7                 | . ,              | - 4            | . 4            | • | . 4              | - 4             |                    | •                | . 4              | . ,                | •                  | 7               | ٠,             | - 4                  |        | _         |



# 2024 Stanford Baseball Game Results for Stanford (as of May 23, 2024) (All games)



| Date           | Opponent              |   | Score | Inns | Overall | Pac-12  | Pitcher of record   | Attend | Time |
|----------------|-----------------------|---|-------|------|---------|---------|---------------------|--------|------|
| Feb 16, 2024   | CAL STATE FULLERTON-1 | L | 0-4   | 9    | 0-1-0   | 0-0-0   | Scott,M (L 0-1)     | 1458   | 2:33 |
| Feb 16, 2024   | CAL STATE FULLERTON-2 | L | 6-15  | 9    | 0-2-0   | 0-0-0   | Lim,C (L 0-1)       | 1547   | 3:30 |
| Feb 18, 2024   | CAL STATE FULLERTON   | W | 4-1   | 9    | 1-2-0   | 0-0-0   | Dugan,N (W 1-0)     | 1328   | 2:45 |
| Feb 19, 2024   | UNLV                  | L | 8-10  | 9    | 1-3-0   | 0-0-0   | Reimers,B (L 0-1)   | 1085   | 2:58 |
| Feb 23, 2024   | PENN STATE            | L | 4-15  | 9    | 1-4-0   | 0-0-0   | Scott,M (L 0-2)     | 1217   | 3:35 |
| Feb 24, 2024   | PENN STATE            | L | 2-13  | 7    | 1-5-0   | 0-0-0   | Lim,C (L 0-2)       | 1487   | 2:18 |
| Feb 25, 2024   | PENN STATE            | W | 9-5   | 9    | 2-5-0   | 0-0-0   | Dugan,N (W 2-0)     | 1244   | 3:21 |
| Feb 26, 2024   | SAN JOSE STATE        | W | 9-4   | 9    | 3-5-0   | 0-0-0   | Reimers,B (W 1-1)   | 927    | 2:56 |
| Mar 01, 2024   | at Rice               | W | 6-2   | 9    | 4-5-0   | 0-0-0   | Scott,M (W 1-2)     | 2341   | 3:00 |
| Mar 02, 2024   | at Rice               | W | 8-2   | 9    | 5-5-0   | 0-0-0   | Lim,C (W 1-2)       | 2727   | 2:37 |
| Mar 03, 2024   | at Rice               | W | 4-3   | 9    | 6-5-0   | 0-0-0   | Dugan,N (W 3-0)     | 2740   | 2:38 |
| Mar 05, 2024   | at California         | L | 0-5   | 9    | 6-6-0   | 0-0-0   | Keenan,A (L 0-1)    | 700    | 2:29 |
| * Mar 08, 2024 | at Washington         | W | 3-2   | 9    | 7-6-0   | 1-0-0   | Scott,M (W 2-2)     | 1130   | 2:55 |
| * Mar 09, 2024 | at Washington         | W | 4-2   | 9    | 8-6-0   | 2-0-0   | Moore,T (W 1-0)     | 1198   | 2:54 |
| * Mar 10, 2024 | at Washington         | L | 2-9   | 9    | 8-7-0   | 2-1-0   | Dugan,N (L 3-1)     | 982    | 3:22 |
| * Mar 15, 2024 | USC                   | L | 2-5   | 9    | 8-8-0   | 2-2-0   | Scott,M (L 2-3)     | 1616   | 2:45 |
| * Mar 16, 2024 | USC                   | W | 7-1   | 9    | 9-8-0   | 3-2-0   | Lim,C (W 2-2)       | 1677   | 3:02 |
| * Mar 17, 2024 | USC                   | L | 8-11  | 9    | 9-9-0   | 3-3-0   | O'Harran,T (L 0-1)  | 2316   | 3:47 |
| Mar 23, 2024   | CREIGHTON             | L | 2-3   | 9    | 9-10-0  | 3-3-0   | Scott,M (L 2-4)     | 1244   | 2:26 |
| Mar 24, 2024   | CREIGHTON             | L | 2-8   | 9    | 9-11-0  | 3-3-0   | O'Harran,T (L 0-2)  | 1342   | 3:16 |
| Mar 25, 2024   | CREIGHTON             | W | 6-3   | 9    | 10-11-0 | 3-3-0   | Moore,T (W 2-0)     | 1048   | 2:53 |
| * Mar 28, 2024 | at Utah               | L | 2-3   | 9    | 10-12-0 | 3-4-0   | Dugan,N (L 3-2)     | 1531   | 2:27 |
| * Mar 29, 2024 | at Utah               | L | 5-7   | 9    | 10-13-0 | 3-5-0   | Scott,M (L 2-5)     | 1554   | 3:30 |
| * Mar 30, 2024 | at Utah               | W | 13-6  | (11) | 11-13-0 | 4-5-0   | O'Harran,T (W 1-2)  | 1576   | 3:53 |
| Apr 01, 2024   | at Texas Tech         | L | 9-10  | (11) | 11-14-0 | 4-5-0   | Thomas,K (L 0-1)    | 3537   | 4:00 |
| Apr 02, 2024   | at Texas Tech         | L | 12-15 | 9    | 11-15-0 | 4-5-0   | Volchko,J (L 0-1)   | 3213   | 3:25 |
| * Apr 05, 2024 | WASHINGTON STATE      | W | 5-3   | 9    | 12-15-0 | 5-5-0   | Reimers,B (W 2-1)   | 1255   | 3:22 |
| * Apr 06, 2024 | WASHINGTON STATE      | W | 3-1   | 9    | 13-15-0 | 6-5-0   | Lim,C (W 3-2)       | 1510   | 2:23 |
| * Apr 07, 2024 | WASHINGTON STATE      | L | 7-9   | (11) | 13-16-0 | 6-6-0   | Dugan,N (L 3-3)     | 1306   | 3:57 |
| Apr 08, 2024   | ARIZONA               | L | 1-12  | 8    | 13-17-0 | 6-6-0   | Speshyock,R (L 0-1) | 1084   | 2:37 |
| * Apr 12, 2024 | at #5 Oregon State    | L | 0-6   | 9    | 13-18-0 | 6-7-0   | Scott,M (L 2-6)     | 3617   | 2:36 |
| * Apr 13, 2024 | at #5 Oregon State    | L | 1-3   | 9    | 13-19-0 | 6-8-0   | Lim,C (L 3-3)       | 3899   | 3:16 |
| * Apr 14, 2024 | at #5 Oregon State    | W | 11-10 | 9    | 14-19-0 | 7-8-0   | Reimers,B (W 3-1)   | 3830   | 3:15 |
| Apr 16, 2024   | SACRAMENTO STATE      | W | 12-8  | 9    | 15-19-0 | 7-8-0   | Thomas,K (W 1-1)    | 1140   | 2:55 |
| * Apr 19, 2024 | #16 OREGON            | W | 19-7  | 9    | 16-19-0 | 8-8-0   | Scott,M (W 3-6)     | 2377   | 3:15 |
| * Apr 20, 2024 | #16 OREGON            | L | 5-17  | 9    | 16-20-0 | 8-9-0   | Lim,C (L 3-4)       | 1958   | 3:00 |
| * Apr 21, 2024 | #16 OREGON            | W | 10-7  | 9    | 17-20-0 | 9-9-0   | Moore,T (W 3-0)     | 2031   | 3:06 |
| Apr 23, 2024   | at Santa Clara        | L | 2-4   | 9    | 17-21-0 | 9-9-0   | Speshyock,R (L 0-2) | 582    | 2:49 |
| * Apr 26, 2024 | CALIFORNIA            | W | 8-6   | 9    | 18-21-0 | 10-9-0  | Scott,M (W 4-6)     | 2043   | 3:16 |
| * Apr 27, 2024 | CALIFORNIA            | W | 15-6  | 9    | 19-21-0 | 11-9-0  | Lim,C (W 4-4)       | 1865   | 3:09 |
| * Apr 28, 2024 | CALIFORNIA            |   | 4-7   | 9    | 19-22-0 | 11-10-0 | Speshyock,R (L 0-3) | 2490   | 3:17 |
| Apr 30, 2024   | SANTA CLARA           | W | 7-6   | 9    | 20-22-0 | 11-10-0 | Volchko,J (W 1-1)   | 1113   | 2:42 |
| * May 03, 2024 | at #21 Arizona        | L | 8-12  | 9    | 20-23-0 | 11-11-0 | Scott,M (L 4-7)     | 4027   | 3:38 |
| * May 04, 2024 | at #21 Arizona        | L | 0-5   | 9    | 20-24-0 | 11-12-0 | Lim,C (L 4-5)       | 3933   | 2:54 |
| * May 05, 2024 | at #21 Arizona        | L | 2-7   | 9    | 20-25-0 | 11-13-0 | Dugan,N (L 3-4)     | 2634   | 2:28 |
| * May 10, 2024 | ARIZONA STATE         | L | 1-13  | 9    | 20-26-0 | 11-14-0 | Scott,M (L 4-8)     | 1898   | 3:23 |
| * May 11, 2024 | ARIZONA STATE         | L | 1-10  | 9    | 20-20-0 | 11-14-0 | Lim,C (L 4-6)       | 1786   | 2:51 |
| * May 12, 2024 | ARIZONA STATE         | L | 7-16  | 9    | 20-21-0 | 11-15-0 | O'Harran,T (L 1-3)  | 1818   | 3:20 |
| May 13, 2024   | at California         | L | 3-5   | 9    | 20-28-0 | 11-16-0 | Speshyock,R (L 0-4) | 1010   | 2:42 |
| * May 16, 2024 | at UCLA               | L | 3-8   | 9    | 20-29-0 | 11-16-0 | Scott,M (L 4-9)     | 580    | 3:03 |
| * May 17, 2024 | at UCLA               | L | 3-8   | 9    | 20-30-0 | 11-17-0 | Moore,T (L 3-1)     | 1042   | 2:44 |
| * May 18, 2024 | at UCLA               |   | 8-10  | 9    | 20-31-0 | 11-18-0 | O'Harran,T (L 1-4)  | 979    | 3:51 |
| •              | vs Arizona State      | L | 8-10  |      | 21-32-0 | 11-19-0 | O'Harran,T (W 2-4)  | 0      | 3:51 |
| # May 21, 2024 |                       | W |       | 9    |         |         |                     |        | 2:49 |
| # May 22, 2024 | vs #6 Oregon State    | W | 2-1   | 9    | 22-32-0 | 11-19-0 | Volchko,J (W 2-1)   | 2246   | 2.49 |

<sup>\* =</sup> Conference game

<sup># =</sup> Pac-12 Baseball Tournament (Scottsdale, Ariz.)

<sup>()</sup> extra inning game



### 2024 Stanford Baseball #6 Oregon State vs Stanford May 22, 2024 at Scottsdale, AZ (Scottsdale Stadium)

Stanford 2 (22-32)





# 2024 Stanford Baseball Stanford vs Arizona State



Oregon State 1 (41-14)

| Player              | ab | r | h | rbi | bb | so | ро | a  | lob | Player                | ab | r | h | rbi | bb | so | ро | a | lob |
|---------------------|----|---|---|-----|----|----|----|----|-----|-----------------------|----|---|---|-----|----|----|----|---|-----|
| Bazzana, Travis 2b  | 3  | 0 | 0 | 0   | 1  | 0  | 3  | 5  | 1   | Cobb, Owen 2b         | 5  | 0 | 1 | 0   | 0  | 0  | 1  | 3 | 2   |
| McDowell, Micah cf  | 3  | 0 | 0 | 0   | 1  | 2  | 3  | 1  | 0   | MacDonald, Cort If    | 4  | 1 | 3 | 0   | 0  | 1  | 3  | 0 | 0   |
| Turley, Gavin dh    | 4  | 0 | 1 | 0   | 0  | 1  | 0  | 0  | 0   | Nati, Jimmy 1b        | 4  | 0 | 1 | 0   | 0  | 1  | 9  | 1 | 2   |
| Macias, Dallas If   | 3  | 0 | 0 | 0   | 1  | 1  | 2  | 0  | 1   | Saum, Charlie dh      | 3  | 0 | 0 | 0   | 1  | 1  | 0  | 0 | 1   |
| Kasper, Brady rf    | 3  | 0 | 1 | 0   | 1  | 1  | 1  | 0  | 3   | Moore, Malcolm c      | 2  | 1 | 1 | 1   | 2  | 0  | 10 | 0 | 2   |
| Weber, Wilson c     | 3  | 1 | 0 | 0   | 1  | 1  | 4  | 0  | 1   | Hott, Ethan cf        | 4  | 0 | 1 | 1   | 0  | 0  | 1  | 0 | 0   |
| Hainline, Elijah ss | 4  | 0 | 1 | 0   | 0  | 1  | 1  | 3  | 0   | Becerra, Temo 3b      | 4  | 0 | 1 | 0   | 0  | 0  | 0  | 1 | 3   |
| Guerra, Mason 1b    | 3  | 0 | 0 | 0   | 0  | 1  | 9  | 0  | 1   | Haskins, Trevorss     | 3  | 0 | 0 | 0   | 1  | 0  | 1  | 2 | 0   |
| Talt, Easton ph     | 1  | 0 | 0 | 1   | 0  | 0  | 0  | 0  | 0   | Sapien, Jake rf       | 2  | 0 | 1 | 0   | 1  | 0  | 2  | 0 | 1   |
| Trosky, Jabin 3b    | 4  | 0 | 0 | 0   | 0  | 2  | 1  | 3  | 1   | Reynolds, Brady pr/rf | 1  | 0 | 0 | 0   | 0  | 1  | 0  | 0 | 0   |
| Lattery, AJ p       | 0  | 0 | 0 | 0   | 0  | 0  | 0  | 0  | 0   | Volchko, Joey p       | 0  | 0 | 0 | 0   | 0  | 0  | 0  | 1 | 0   |
| Oakes, Kellan p     | 0  | 0 | 0 | 0   | 0  | 0  | 0  | 0  | 0   | Moore, Trevor p       | 0  | 0 | 0 | 0   | 0  | 0  | 0  | 1 | 0   |
| Hunter, Jaren p     | 0  | 0 | 0 | 0   | 0  | 0  | 0  | 0  | 0   | O'Harran, Toran p     | 0  | 0 | 0 | 0   | 0  | 0  | 0  | 0 | 0   |
| Lawson, lan p       | 0  | 0 | 0 | 0   | 0  | 0  | 0  | 0  | 0   | Totals                | 32 | 2 | 9 | 2   | 5  | 4  | 27 | 9 | 11  |
| Mundt, Joey p       | 0  | 0 | 0 | 0   | 0  | 0  | 0  | 0  | 0   |                       |    |   |   |     |    |    |    |   |     |
| Totals              | 31 | 1 | 3 | 1   | 5  | 10 | 24 | 12 | 8   |                       |    |   |   |     |    |    |    |   |     |

 
 1
 2
 3
 4
 5
 6
 7
 8
 9

 0
 0
 0
 0
 0
 0
 0
 1

 0
 0
 0
 1
 1
 0
 0
 0
 X
 Score by Innings Stanford

E - Becerra,T(12). LOB - OSU 8; STAN 11. 2B - Hott,E(10). 3B - Turley(1). HR - Moore,M(16). SB - Bazzana(15); McDowell(2); Kasper(2).

| Oregon State  | ip  | h | r | er | bb | so | ab | bt | np |  |
|---------------|-----|---|---|----|----|----|----|----|----|--|
| Lattery, AJ   | 1.2 | 2 | 0 | 0  | 1  | 1  | 7  | 8  | 30 |  |
| Oakes, Kellan | 0.1 | 0 | 0 | 0  | 0  | 0  | 1  | 1  | 2  |  |
| Hunter, Jaren | 2.2 | 5 | 2 | 2  | 2  | 0  | 13 | 15 | 52 |  |
| Lawson, lan   | 1.2 | 2 | 0 | 0  | 2  | 2  | 6  | 8  | 32 |  |
| Mundt, Joey   | 1.2 | 0 | 0 | 0  | 0  | 1  | 5  | 5  | 22 |  |

Stanford 6.0 2 0 0 4 9 21 25 2.1 1 1 1 1 1 8 9 O'Harran, Toran

Win - Volchko, J (2-1). Loss - Hunter (1-2). Save - O'Harran, T (7).

Inherited runners/scored: Oakes 1/0; Lawson 2/0; Mundt 1/0; Moore,T 1/0; O'Harran,T 2/1. Pitches/strikes: Lattery 30/22; Oakes 2/1; Hunter 52/33; Lawson 32/18; Mundt 22/15; Volchko, J 107/55; Moore, T 32/18; O'Harran, T 9/5.

ab r h rhi bh so no a lob Plaver

Umpires - HP: Steve Mattingly 1B: Mike Lusky 2B: Joe Burleson 3B: Nate White Start: 10:08am Time: 2:49 Attendance: 2246 Weather: 81 degrees, Sunny

Volchko, J faced 1 batter in the 7th.

| C | an | רעו | UL  |
|---|----|-----|-----|
| J | шч |     | مند |
|   |    |     |     |
|   |    |     |     |

Stanford 8 (21-32)

# May 21, 2024 at Scottsdale, AZ (Scottsdale Stadium)

Arizona State 7 (32-25)

| Player              | ab | r | h | rbi | bb | so | ро | a | lob | Player               | ab | r | h | rbi | bb | so | ро | a  | ı |
|---------------------|----|---|---|-----|----|----|----|---|-----|----------------------|----|---|---|-----|----|----|----|----|---|
| Cobb, Owen 2b       | 5  | 1 | 1 | 0   | 0  | 2  | 1  | 1 | 0   | Campos, Ryan c       | 5  | 0 | 2 | 1   | 1  | 0  | 5  | 2  | _ |
| MacDonald, Cort If  | 4  | 1 | 0 | 0   | 1  | 1  | 4  | 0 | 0   | Vu, Kien cf          | 5  | 0 | 0 | 0   | 1  | 3  | 3  | 0  |   |
| Nati, Jimmy 1b      | 4  | 1 | 1 | 3   | 1  | 0  | 4  | 1 | 0   | McLain, Nick rf      | 4  | 1 | 1 | 0   | 0  | 0  | 0  | 0  |   |
| Saum, Charlie dh    | 5  | 0 | 1 | 0   | 0  | 2  | 0  | 0 | 2   | Tobias, Jacob 1b/3b  | 1  | 1 | 0 | 2   | 3  | 1  | 7  | 1  |   |
| Moore, Malcolm c    | 5  | 2 | 2 | 3   | 0  | 1  | 10 | 2 | 1   | Compton, Brandon dh  | 4  | 1 | 0 | 0   | 1  | 2  | 0  | 0  |   |
| Hott, Ethan cf      | 5  | 0 | 2 | 0   | 0  | 0  | 3  | 0 | 0   | Mendoza, Ethan 2b    | 4  | 1 | 1 | 0   | 1  | 1  | 2  | 4  |   |
| Becerra, Temo 3b/ss | 4  | 1 | 2 | 0   | 0  | 0  | 0  | 0 | 1   | Williams, Harris If  | 3  | 1 | 0 | 0   | 2  | 2  | 3  | 0  |   |
| Haskins, Trevor ss  | 4  | 1 | 2 | 0   | 0  | 1  | 3  | 0 | 0   | Karstetter, Kevin 3b | 1  | 0 | 0 | 0   | 0  | 1  | 0  | 2  |   |
| Springer, Gabe 3b   | 0  | 0 | 0 | 0   | 0  | 0  | 0  | 0 | 0   | Lance, Eamonn ph/1b  | 2  | 2 | 2 | 3   | 2  | 0  | 5  | 0  |   |
| Sapien, Jake rf     | 2  | 1 | 1 | 0   | 1  | 0  | 1  | 0 | 2   | Demera, Mario pr     | 0  | 0 | 0 | 0   | 0  | 0  | 0  | 0  |   |
| Reynolds, Brady rf  | 1  | 0 | 0 | 0   | 0  | 0  | 1  | 0 | 1   | Ondina, Steven ss    | 2  | 0 | 0 | 1   | 2  | 1  | 2  | 3  |   |
| Lim, Christian p    | 0  | 0 | 0 | 0   | 0  | 0  | 0  | 0 | 0   | Markl, Connor p      | 0  | 0 | 0 | 0   | 0  | 0  | 0  | 0  |   |
| O'Harran, Toran p   | 0  | 0 | 0 | 0   | 0  | 0  | 0  | 0 | 0   | Giblin, Jonah p      | 0  | 0 | 0 | 0   | 0  | 0  | 0  | 0  |   |
| Moore, Trevor p     | 0  | 0 | 0 | 0   | 0  | 0  | 0  | 0 | 0   | Fitzpatrick, Sean p  | 0  | 0 | 0 | 0   | 0  | 0  | 0  | 1  |   |
| Scott, Matt p       | 0  | 0 | 0 | 0   | 0  | 0  | 0  | 0 | 0   | Totals               | 31 | 7 | 6 | 7   | 13 | 11 | 27 | 13 |   |
| Dugan, Nick p       | 0  | 0 | 0 | 0   | 0  | 0  | 0  | 0 | 0   |                      |    |   |   |     |    |    |    |    |   |

0 0 0 8 0 0 0 0 0 **8 12 2** 0 0 0 1 1 2 0 0 3 **7 6 1** Arizona State

E - Haskins T 2(12): Karstetter(3), DP - ASU 1, LOB - STAN 7; ASU 13, 2B - Cobb.O(16): Nati.J(22): Haskins, T(15); McLain, Nick(18). HR - Moore,M 2(15); Lance, E.(7). HBP - McLain, Nick. SF - Tobias, J.(2); Ondina, S.(3). SB - Becerra,T(2). CS - Ondina, S.(3).

| Stanford        | ip  | h | r | er | bb | so | ab | bf | np  |
|-----------------|-----|---|---|----|----|----|----|----|-----|
| Lim, Christian  | 4.2 | 2 | 2 | 2  | 6  | 6  | 14 | 22 | 100 |
| O'Harran, Toran | 0.2 | 1 | 2 | 2  | 2  | 1  | 3  | 5  | 20  |
| Moore, Trevor   | 1.1 | 1 | 0 | 0  | 0  | 3  | 6  | 6  | 29  |
| Scott, Matt     | 1.1 | 1 | 2 | 2  | 3  | 1  | 5  | 8  | 32  |
| Dugan Nick      | 1.0 | 1 | 1 | 1  | 2  | Ω  | 3  | 6  | 22  |

Arizona State Markl, Conno Giblin, Jonah Fitzpatrick, Sean

Win - O'Harran,T (2-4). Loss - Markl, C. (6-4). Save - Dugan,N (3).

WP - Lim,C(5); Markl, C.(5). HBP - by Lim,C (McLain, Nick). Inherited runners/scored: O'Harran,T 3/0; Moore,T 1/0; Scott,M 10; Dugan,N 2/2; Giblin, J. 3/3. Pitches/strikes: Lim,C 100/53; O'Harran,T 20/10; Moore,T 29/20; Scott,M 32/14; Dugan,N 22/10; Markl, C. 64/35; Giblin, J. 68/43; Fitzpatrick 20/12.

Umpires - HP: Mike Fichter 1B: Pat Riley 2B: Ramon Armendariz 3B: Darren Hyman Start: 10:06am Time: 3:29 Attendance: Weather: 81 degrees, Sunny Scott,M faced 2 batters in the 9th



### 2024 Stanford Baseball Stanford at UCLA May 18, 2024 at Los Angeles, Calif. (Jackie Robinson Std.)



ab r h rhi bh so no a lob

### 2024 Stanford Baseball Stanford at UCLA May 17, 2024 at Los Angeles, Calif. (Jackie Robinson Std.)

UCLA 8 (18-33,8-21 Pac-12)



### Stanford 8 (20-32,11-19 Pac-12)

### UCLA 10 (19-33,9-21 Pac-12)

| Cobb, Owen 2b         | 4  | 2 | 3 | 1 | 1 | 0  | 1  | 1 | 0  | Salgado, AJ rf       | 4  | 0  | 0  | 0 | 0 | 2  | 2  | 0 | 1  |
|-----------------------|----|---|---|---|---|----|----|---|----|----------------------|----|----|----|---|---|----|----|---|----|
| MacDonald, Cort cf/lf | 2  | 3 | 1 | 0 | 3 | 0  | 4  | 0 | 2  | Kiakona, Kaena p     | 0  | 0  | 0  | 0 | 0 | 0  | 0  | 0 | 0  |
| Nati, Jimmy 1b        | 5  | 0 | 2 | 1 | 0 | 1  | 3  | 0 | 2  | Lee, Justin p        | 1  | 0  | 0  | 0 | 0 | 1  | 0  | 0 | 0  |
| Saum, Charlie c       | 4  | 1 | 1 | 2 | 1 | 0  | 10 | 0 | 0  | Landis, Quintt c     | 5  | 0  | 0  | 0 | 0 | 0  | 12 | 0 | 3  |
| Moore, Malcolm dh     | 3  | 1 | 0 | 1 | 1 | 0  | 0  | 0 | 0  | Gourson, Duce 2b     | 5  | 1  | 2  | 0 | 0 | 1  | 2  | 2 | 0  |
| Lavin, Luke If        | 3  | 0 | 0 | 1 | 1 | 2  | 2  | 0 | 1  | Cholowsky, Roch 3b   | 5  | 3  | 4  | 0 | 0 | 1  | 0  | 1 | 0  |
| Hott, Ethan pr/cf     | 1  | 0 | 0 | 0 | 0 | 0  | 1  | 0 | 0  | West, Dean cf        | 1  | 3  | 0  | 0 | 4 | 0  | 3  | 0 | 0  |
| Becerra, Temo 3b      | 4  | 1 | 1 | 2 | 1 | 2  | 1  | 2 | 3  | Schrier, Cody ss     | 3  | 0  | 1  | 2 | 0 | 2  | 0  | 2 | 2  |
| Haskins, Trevorss     | 5  | 0 | 0 | 0 | 0 | 2  | 1  | 0 | 1  | Reyes, Daylen 1b     | 3  | 2  | 1  | 2 | 1 | 0  | 7  | 0 | 1  |
| Reynolds, Brady rf    | 5  | 0 | 1 | 0 | 0 | 4  | 1  | 0 | 0  | Vaughns, JonJon dh/p | 4  | 0  | 1  | 1 | 0 | 3  | 0  | 0 | 3  |
| Speshyock, Ryan p     | 0  | 0 | 0 | 0 | 0 | 0  | 0  | 0 | 0  | Yates, Carson If     | 2  | 1  | 2  | 4 | 1 | 0  | 1  | 0 | 0  |
| Reimers, Ben p        | 0  | 0 | 0 | 0 | 0 | 0  | 0  | 0 | 0  | Rodriguez, Luke p    | 0  | 0  | 0  | 0 | 0 | 0  | 0  | 0 | 0  |
| Bruno, Jaden p        | 0  | 0 | 0 | 0 | 0 | 0  | 0  | 0 | 0  | Goldberg, Will p     | 0  | 0  | 0  | 0 | 0 | 0  | 0  | 1 | 0  |
| O'Harran, Toran p     | 0  | 0 | 0 | 0 | 0 | 0  | 0  | 0 | 0  | Gobel, Matthew p     | 0  | 0  | 0  | 0 | 0 | 0  | 0  | 0 | 0  |
| Thomas, Kassius p     | 0  | 0 | 0 | 0 | 0 | 0  | 0  | 0 | 0  | Totals               | 33 | 10 | 11 | 9 | 6 | 10 | 27 | 6 | 10 |
| Totals                | 36 | 8 | 9 | 8 | 8 | 11 | 24 | 3 | 10 |                      |    |    |    |   |   |    |    |   |    |

| Score by Innings | 1 | 2 | 3 | 4 | 5 | 6 | 7 | 8 | 9 | R  | Н  | E |
|------------------|---|---|---|---|---|---|---|---|---|----|----|---|
| Stanford         | 4 | 2 | 1 | 0 | 0 | 1 | 0 | 0 | 0 | 8  | 9  | 1 |
| LICI A           | 0 | 3 | 0 | 0 | 5 | 2 | 0 | Ω | Y | 10 | 11 | 2 |

E - Bruno, J(1); Schrier(8); Rodriguez(1). LOB - STAN 10; UCLA 10. 2B - Cobb, O(15); MacDonald, C(7); Nati, J 2(21); Becerra,T(8); Yates(1). HR - Yates(1). HBP - Schrier; Reyes; Yates. SF - Moore,M(3); Schrier(5); Vaughns(1). SB - MacDonald,C(12); Nati,J(6); Gourson(8); Cholowsky(6); West(3); Yates(1). CS - Nati,J(3).

| Stanford        | ip  | h | r | er | bb | so | ab | bf | np | UCLA            | ip  | h | r | er | bb | so | ab | bf | np |
|-----------------|-----|---|---|----|----|----|----|----|----|-----------------|-----|---|---|----|----|----|----|----|----|
| Speshyock, Ryan | 4.0 | 4 | 3 | 3  | 2  | 5  | 15 | 20 | 79 | Rodriguez, Luke | 1.1 | 5 | 6 | 4  | 2  | 2  | 11 | 13 | 59 |
| Reimers, Ben    | 0.1 | 2 | 3 | 3  | 1  | 0  | 2  | 4  | 17 | Goldberg, Will  | 2.2 | 3 | 1 | 1  | 1  | 2  | 9  | 11 | 38 |
| Bruno, Jaden    | 0.2 | 2 | 2 | 2  | 0  | 1  | 4  | 4  | 13 | Gobel, Matthew  | 1.1 | 1 | 1 | 1  | 1  | 2  | 5  | 6  | 33 |
| O'Harran, Toran | 2.0 | 2 | 2 | 2  | 2  | 2  | 8  | 10 | 48 | Vaughns, JonJon | 0.2 | 0 | 0 | 0  | 2  | 0  | 2  | 4  | 22 |
| Thomas, Kassius | 1.0 | 1 | 0 | 0  | 1  | 2  | 4  | 6  | 19 | Kiakona, Kaena  | 0.2 | 0 | 0 | 0  | 2  | 1  | 2  | 4  | 21 |
|                 |     |   |   |    |    |    |    |    |    | Lee Justin      | 2.1 | 0 | 0 | 0  | 0  | 4  | 7  | 7  | 30 |

Win - Vaughns (2-1). Loss - O'Harran, T (1-4). Save - Lee (1).

WP - O'Harran,T(5); Thomas,K(8), HBP - by Speshyock,R (Reyes); by Speshyock,R (Yates); by Thomas,K (Schrier). Inherited runners/scored: Bruno,J 2/2; Goldberg 3/1; Vaughns 1/0; Lee 2/0. Pitches/strikes: Speshyock,R 79/42; Reimers,B 17/10; Bruno,J 13/8; O'Harran,T 48/25; Thomas,K 19/9; Rodriguez 59/34; Goldberg 38/23; Gobel 33/18; Vaughns 22/11; Kiakona 21/9; Lee 30/20.

Umpires - HP: Patrick Riley 1B: Ryan Bleiberg 2B: Ramon Armendariz 3B: Jake Uhlenhopp Start: 12:05 PM Time: 3:51 Attendance: 979 Weather: 60s, overcast



Stanford 3 (20-31,11-18 Pac-12)

| Player             | ab | r | h | rbi | bb | so | ро | a  | lob | Player              | ab | r | h  | rbi | bb | so | ро | а | lob |
|--------------------|----|---|---|-----|----|----|----|----|-----|---------------------|----|---|----|-----|----|----|----|---|-----|
| MacDonald, Cort cf | 5  | 0 | 0 | 1   | 0  | 0  | 1  | 0  | 1   | Salgado, AJ rf      | 5  | 1 | 1  | 0   | 0  | 3  | 1  | 0 | 3   |
| Nati, Jimmy If     | 5  | 0 | 0 | 0   | 0  | 2  | 2  | 0  | 4   | Martin, Roman dh    | 4  | 0 | 0  | 0   | 0  | 2  | 0  | 0 | 0   |
| Larson, Brandon 1b | 4  | 0 | 1 | 0   | 0  | 1  | 6  | 2  | 0   | Gourson, Duce 2b    | 4  | 1 | 1  | 1   | 0  | 0  | 0  | 5 | 0   |
| Moore, Malcolm c   | 2  | 1 | 0 | 0   | 1  | 1  | 7  | 0  | 0   | Cholowsky, Roch 3b  | 4  | 2 | 3  | 0   | 0  | 0  | 3  | 1 | 0   |
| Saum, Charlie dh/p | 3  | 1 | 1 | 0   | 0  | 1  | 0  | 0  | 1   | Holman, Jack 1b     | 4  | 2 | 1  | 0   | 0  | 1  | 10 | 0 | 1   |
| Reynolds, Brady rf | 4  | 1 | 1 | 1   | 0  | 1  | 2  | 1  | 2   | West, Dean cf/lf    | 3  | 1 | 3  | 3   | 1  | 0  | 3  | 0 | 0   |
| Becerra, Temo 3b   | 3  | 0 | 1 | 1   | 1  | 0  | 1  | 3  | 0   | Schrier, Cody ss    | 4  | 1 | 1  | 1   | 0  | 0  | 0  | 2 | 1   |
| Haskins, Trevor ss | 4  | 0 | 1 | 0   | 0  | 2  | 2  | 1  | 0   | Balsz, Blake c      | 3  | 0 | 0  | 0   | 1  | 1  | 8  | 0 | 0   |
| Cobb, Owen 2b      | 4  | 0 | 2 | 0   | 0  | 0  | 2  | 3  | 0   | Kim, Cameron If     | 3  | 0 | 1  | 0   | 0  | 0  | 1  | 0 | 0   |
| Dugan, Nick p      | 0  | 0 | 0 | 0   | 0  | 0  | 1  | 1  | 0   | Call, Phoenix pr/cf | 1  | 0 | 1  | 2   | 0  | 0  | 0  | 0 | 0   |
| Moore, Trevor p    | 0  | 0 | 0 | 0   | 0  | 0  | 0  | 0  | 0   | Barnett, Michael p  | 0  | 0 | 0  | 0   | 0  | 0  | 1  | 1 | 0   |
| Totals             | 34 | 3 | 7 | 3   | 2  | 8  | 24 | 11 | 8   | Randall, Cal p      | 0  | 0 | 0  | 0   | 0  | 0  | 0  | 0 | 0   |
|                    |    |   |   |     |    |    |    |    |     | Tabela              | 25 | _ | 10 | -   | 2  | -7 | 27 | _ | -   |

| Score by Innings | 1 | 2 | 3 | 4 | 5 | 6 | 7 | 8 | 9 | R | н  | E |  |
|------------------|---|---|---|---|---|---|---|---|---|---|----|---|--|
| Stanford         | 0 | 3 | 0 | 0 | 0 | 0 | 0 | 0 | 0 | 3 | 7  | 0 |  |
| UCLA             | 0 | 0 | 0 | 0 | 0 | 4 | 0 | 4 | Х | 8 | 12 | 0 |  |

DP - STAN 1. LOB - STAN 8; UCLA 5. 2B - Salgado(5); Call(1). HBP - Moore,M; Saum,C. SB - Haskins,T(2).

| Stanford      | ip  | h | r | er | bb | so | ab | bf | np | UCLA             | ip  | h | r | er | bb | so | ab | bf | np  |
|---------------|-----|---|---|----|----|----|----|----|----|------------------|-----|---|---|----|----|----|----|----|-----|
| Dugan, Nick   | 5.2 | 5 | 3 | 3  | 1  | 4  | 21 | 22 | 75 | Barnett, Michael | 7.0 | 6 | 3 | 3  | 1  | 5  | 27 | 29 | 107 |
| Moore, Trevor | 2.0 | 7 | 5 | 5  | 1  | 2  | 13 | 14 | 51 | Randall, Cal     | 2.0 | 1 | 0 | 0  | 1  | 3  | 7  | 9  | 39  |
| Saum, Charlie | 0.1 | 0 | 0 | 0  | 0  | 1  | 1  | 1  | 6  |                  |     |   |   |    |    |    |    |    |     |

Win - Barnett (5-3). Loss - Moore,T (3-1). Save - Randall (1).

HBP - by Barnett (Saum,C); by Randall (Moore,M). BK - Moore,T(1). Inherited runners/scored: Moore,T 2/2; Saum,C

2/0. Pitches/strikes: Dugan,N 75/47; Moore,T 51/34; Saum,C 6/3; Barnett 107/69; Randall 39/24.

Umpires - HP: Jake Uhlenhopp 1B: Patrick Riley 2B: Ryan Bleiberg 3B: Ramon Armendariz Start: 6:05 PM Time: 2:44 Attendance: 1042 Weather: 70s, mostly clear



### **#1 OWEN COBB**

### INF/OF | 6-3 | 195 | R/R | GR | SEATTLE, WASH, / SEATTLE ACADEMY

| Year  | avg  | gp-gs   | ab  | r  | h   | 2b | 3b | hr | rbi | bb | SO | sb-att |
|-------|------|---------|-----|----|-----|----|----|----|-----|----|----|--------|
| 2020  | .250 | 8-4     | 12  | 3  | 3   | 2  | 0  | 0  | 1   | 1  | 2  | 0-0    |
| 2021  | .100 | 15-5    | 20  | 4  | 2   | 0  | 0  | 0  | 0   | 0  | 6  | 0-0    |
| 2022  | .190 | 14-4    | 21  | 5  | 4   | 1  | 0  | 0  | 3   | 1  | 3  | 0-0    |
| 2023  | .324 | 56-56   | 210 | 36 | 68  | 7  | 3  | 6  | 32  | 13 | 36 | 8-11   |
| 2024  | .318 | 54-54   | 223 | 36 | 71  | 16 | 2  | 7  | 32  | 14 | 43 | 6-9    |
| TOTAL | .305 | 147-123 | 486 | 84 | 148 | 26 | 5  | 13 | 68  | 29 | 90 | 14-20  |

SINGLE-GAME HIGHS [all-time ranking]

Hits: 5 [t-4th], at Oklahoma, Mar 30, 2023

Doubles: 2, Washington State, Apr 07, 2024; Oregon, Apr 21, 2024

Triples: 2 [t-2nd], Cal State Fullerton, Feb 18, 2024 Home runs: 2 [t-6th], San Jose State, Feb 26, 2024

Total bases: 10, at Oklahoma, Mar 30, 2023 RBI: 4, at Texas Tech, Apr 02, 2024; Oregon, Apr 19, 2024; Penn State, Feb 25, 2024

Runs scored: 3, Santa Clara, Apr 30, 2024; Utah, Mar 27, 2023; at Oklahoma, Mar 30, 2023 Walks: 2, at California, Apr 07, 2023; Oregon, Apr 20, 2024; vs California, May 24, 2023

Hit by pitch: 1, 10 times

Struck out: 3, at Texas Tech, Apr 01, 2024; at Santa Clara, Feb 26, 2021; at Washington State, May 18, 2023

Sac flies: 2 It-2ndl, CSU Bakersfield, Mar 04, 2023

Sac bunts: 2 [t-1st], at Oregon State, Apr 14, 2024 At bats: 7, at Utah, Mar 30, 2024

Stolen bases: 2 [t-4th], Oregon State, Mar 19, 2023

# **#2 TEMO BECERRA**

# INF | 6-1 | 190 | R/R | JR | CLOVIS, CALIF. / BUCHANAN

| Year  | avg  | gp-gs | ab  | r  | h  | 2b | 3b | hr | rbi | bb | so | sb-att |
|-------|------|-------|-----|----|----|----|----|----|-----|----|----|--------|
| 2023  | .316 | 28-11 | 57  | 12 | 18 | 4  | 0  | 2  | 7   | 6  | 11 | 1-1    |
| 2024  | .299 | 53-52 | 184 | 27 | 55 | 8  | 1  | 0  | 18  | 12 | 30 | 2-3    |
| TOTAL | .303 | 81-63 | 241 | 39 | 73 | 12 | 1  | 2  | 25  | 18 | 41 | 3-4    |

SINGLE-GAME HIGHS [all-time ranking]:

Hits: 3, Sacramento State, Apr 16, 2024; Creighton, Mar 23, 2024; at Utah, Mar 30, 2024

Doubles: 1 12 times

Triples: 1 [t-7th], Arizona State, May 12, 2024

Home runs: 1, Washington, Apr 23, 2023; at Cal State Fullerton, Jun 04, 2023 Total bases: 5, Washington, Apr 23, 2023; at Cal State Fullerton, Jun 04, 2023

RBI: 4, Sacramento State, Apr 16, 2024 Runs scored: 3, UNLV, Feb 19, 2024

Walks: 2. at Rice. Mar 01, 2024

Hit by pitch: 2 [t-4th], UNLV, Feb 19, 2024

Struck out: 2, 4 times Sac flies: 1, 4 times Sac bunts: 1, 11 times

At bats: 6, at Utah, Mar 30, 2024 Stolen bases: 1. San Jose State. Feb 26, 2024; Texas A&M, Jun 05, 2023; vs Arizona State. May 21, 2024

# #4 SABORN CAMPBELL

### OF | 5-11 | 202 | R/R | JR | BLOOMFIELD HILLS. MICH. / DETROIT COUNTRY DAY

| Year  | avg  | gp-gs | ab | r  | h  | 2b | 3b | hr | rbi | bb | so | sb-att |
|-------|------|-------|----|----|----|----|----|----|-----|----|----|--------|
| 2023  | .211 | 33-13 | 57 | 13 | 12 | 0  | 1  | 0  | 3   | 7  | 17 | 4-5    |
| 2024  | .188 | 25-7  | 32 | 9  | 6  | 2  | 1  | 0  | 1   | 4  | 9  | 1-2    |
| TOTAL | .202 | 58-20 | 89 | 22 | 18 | 2  | 2  | 0  | 4   | 11 | 26 | 5-7    |

SINGLE-GAME HIGHS [all-time ranking]:

Hits: 3, Texas A&M, Jun 05, 2023

Doubles: 1, USC, Mar 17, 2024; Arizona State, May 10, 2024

Triples: 1 [t-7th], Cal State Fullerton, Feb 16, 2024; Texas A&M, Jun 05, 2023

Total bases: 5. Texas A&M, Jun 05, 2023.

RBI: 1. 4 times Runs scored: 2, 4 times

Walks: 1, 10 times Hit by pitch: 1, at Utah, Mar 29, 2024

Struck out: 3, at Cal State Fullerton, Feb 19, 2023 Sac bunts: 1, Texas, Jun 12, 2023

At bats: 6, at Washington State, May 19, 2023

Stolen bases: 1, 5 times

# **#5 TREVOR HASKINS**

# INF | 6-0 | 183 | R/R | JR | SAN JOSE, CALIF, / VALLEY CHRISTIAN

| Year  | avg  | gp-gs | ab  | r  | h  | 2b | 3b | hr | rbi | bb | SO | sb-att |
|-------|------|-------|-----|----|----|----|----|----|-----|----|----|--------|
| 2022  | .357 | 10-1  | 14  | 3  | 5  | 1  | 0  | 1  | 6   | 0  | 7  | 0-0    |
| 2023  | .083 | 12-6  | 24  | 2  | 2  | 0  | 0  | 1  | 4   | 1  | 6  | 0-0    |
| 2024  | .280 | 53-52 | 193 | 25 | 54 | 15 | 1  | 6  | 27  | 10 | 46 | 2-4    |
| TOTAL | .264 | 75-59 | 231 | 30 | 61 | 16 | 1  | 8  | 37  | 11 | 59 | 2-4    |

SINGLE-GAME HIGHS [all-time ranking]:

Hits: 4, at Texas Tech, Apr 02, 2024; at Utah, Mar 30, 2024

Doubles: 2. Sacramento State. Apr 16, 2024; Cal State Fullerton, Feb 18, 2024; USC, Mar 16, 2024

Triples: 1 [t-7th], at Texas Tech, Apr 02, 2024 Home runs: 2 [t-6th], California, Apr 27, 2024 Total bases: 10, at Texas Tech, Apr 02, 2024 RBI: 5, California, Apr 27, 2024; at Utah, Mar 30, 2024

Runs scored: 4, at Texas Tech, Apr 02, 2024 Walks: 2, Oregon, Apr 19, 2024; at Rice, Mar 02, 2024

Hit by pitch: 1, 8 times

Struck out: 3, at Washington, Mar 09, 2024; Creighton, Mar 24, 2024

Sac flies: 1, 5 times At bats: 5, 10 times

Stolen bases: 1, at Washington, Mar 08, 2024; at UCLA, May 17, 2024

# #6 JIMMY NATI

### INF | 6-1 | 213 | R/R | SO | SYDNEY, AUSTRALIA / OAKHILL COLLEGE

| Year  | avg  | gp-gs | ab  | r  | h  | 2b | 3b | hr | rbi | bb | so | sb-att |
|-------|------|-------|-----|----|----|----|----|----|-----|----|----|--------|
| 2023  | .114 | 23-8  | 44  | 9  | 5  | 1  | 0  | 0  | 6   | 5  | 11 | 0-0    |
| 2024  | .310 | 53-53 | 210 | 29 | 65 | 22 | 1  | 8  | 44  | 14 | 43 | 6-9    |
| TOTAL | .276 | 76-61 | 254 | 38 | 70 | 23 | 1  | 8  | 50  | 19 | 54 | 6-9    |

SINGLE-GAME HIGHS [all-time ranking]: Hits: 5 [t-4th], California, Apr 27, 2024

Doubles: 2, 4 times

Triples: 1 [t-7th], Cal State Fullerton, Feb 16, 2024

Home runs: 2 [t-6th], California, Apr 27, 2024; Arizona State, May 12, 2024

Total bases: 11, California, Apr 27, 2024 RBI: 6. California. Apr 27, 2024

Runs scored: 2, 6 times

Walks: 2 California Apr 28 2024

Hit by pitch: 2 [t-4th], at Arizona, May 03, 2024 Struck out: 3. Arizona State. May 10, 2024

Sac flies: 1, 6 times

At bats: 6, Washington State, Apr 07, 2024; California, Apr 27, 2024

Stolen bases: 1, 6 times

# **#10 MALCOLM MOORE**

# C | 6-2 | 216 | L/R | SO | SACRAMENTO, CALIF. / C.K. MCCLATCHY

| Year  | avg  | gp-gs   | ab  | r  | h   | 2b | 3b | hr | rbi | bb | so | sb-att |
|-------|------|---------|-----|----|-----|----|----|----|-----|----|----|--------|
| 2023  | .311 | 64-64   | 257 | 50 | 80  | 20 | 0  | 15 | 63  | 21 | 50 | 3-4    |
| 2024  | .254 | 53-53   | 185 | 41 | 47  | 7  | 0  | 16 | 36  | 44 | 34 | 0-2    |
| TOTAL | .287 | 117-117 | 442 | 91 | 127 | 27 | 0  | 31 | 99  | 65 | 84 | 3-6    |

SINGLE-GAME HIGHS [all-time ranking]: Hits: 5 [t-4th], at Pacific, Mar 01, 2023 Doubles: 3 [t-1st], at Pacific, Mar 01, 2023

Home runs: 3 [t-2nd], Oregon, Apr 19, 2024

Total bases: 12 [t-5th], Oregon, Apr 19, 2024 RBI: 7 [t-4th], at Oklahoma, Mar 30, 2023

Runs scored: 5 [t-3rd], Oregon, Apr 19, 2024

Walks: 3, USC, Mar 17, 2024 Hit by pitch: 2 [t-4th], at Oklahoma, Apr 02, 2023; Rice, Feb 25, 2023

Struck out: 4 [t-3rd], Utah, Mar 25, 2023 Sac flies: 2 [t-2nd], California, Apr 25, 2023

At bats: 7, Washington, Apr 21, 2023; at Utah, Mar 30, 2024 Stolen bases: 1, at Oklahoma, Apr 02, 2023; CSU Bakersfield, Mar 03, 2023; vs California, May 24, 2023

# **#11 LUKE LAVIN**

# C/1B | 6-3 | 200 | L/R | FR | LAGUNA BEACH, CALIF. / SANTA MARGARITA CATHOLIC

| Year  | avg  | gp-gs | ab | r | h  | 2b | 3b | hr | rbi | bb | so | sb-att |
|-------|------|-------|----|---|----|----|----|----|-----|----|----|--------|
| 2024  | .197 | 26-22 | 71 | 9 | 14 | 3  | 0  | 0  | 7   | 13 | 18 | 0-0    |
| TOTAL | .197 | 26-22 | 71 | 9 | 14 | 3  | 0  | 0  | 7   | 13 | 18 | 0-0    |

SINGLE-GAME HIGHS [all-time ranking]:

Hits: 2, at Texas Tech, Apr 01, 2024; at Rice, Mar 01, 2024; at Utah, Mar 30, 2024

Doubles: 1, Washington State, Apr 06, 2024; at Oregon State, Apr 14, 2024; Sacramento State, Apr 16, 2024

Total bases: 2, 6 times

RBI: 1, 7 times Runs scored: 2, Penn State, Feb 25, 2024

Walks: 3, San Jose State, Feb 26, 2024 Hit by pitch: 1, at Oregon State, Apr 14, 2024; Penn State, Feb 25, 2024; at Rice, Mar 02, 2024

Struck out: 2, 4 times

Sac flies: 1, at Washington, Mar 08, 2024

At bats: 5. Sacramento State, Apr 16, 2024

# **#12 TORAN O'HARRAN**

# RHP | 6-1 | 198 | R/R | SO | ROCKLIN, CALIF. / ROCKLIN

| Year  | era   | w-l | app | gs | cg | sho | SV | ip   | h  | r  | er | bb | SO |
|-------|-------|-----|-----|----|----|-----|----|------|----|----|----|----|----|
| 2023  | 11.65 | 1-1 | 17  | 1  | 0  | 0/0 | 0  | 17.0 | 21 | 24 | 22 | 20 | 25 |
| 2024  | 5.26  | 2-4 | 24  | 1  | 0  | 0/0 | 7  | 39.1 | 33 | 23 | 23 | 29 | 50 |
| TOTAL | 7.19  | 3-5 | 41  | 2  | 0  | 0/0 | 7  | 56.1 | 54 | 47 | 45 | 49 | 75 |
|       |       |     |     |    |    |     |    |      |    |    |    |    |    |

SINGLE-GAME HIGHS [all-time ranking]: Innings pitched: 3.1, at Utah, Mar 30, 2024 Walks allowed: 3, 4 times Strikeouts: 6, Oregon, Apr 19, 2024

Batters faced: 17, Arizona State, May 12, 2024

# **#13 ETHAN HOTT**

# OF | 5-10 | 185 | R/R | SO | PARADISE VALLEY, ARIZ. / CHAPARRAL

| Year          | avg          | gp-gs          | ab         | r        | h        | 2b       | 3b | hr | rbi      | bb       | SO       | sb-att     |
|---------------|--------------|----------------|------------|----------|----------|----------|----|----|----------|----------|----------|------------|
| 2024<br>TOTAL | .302<br>.302 | 47-37<br>47-37 | 149<br>149 | 23<br>23 | 45<br>45 | 10<br>10 | 0  | 0  | 12<br>12 | 16<br>16 | 21<br>21 | 4-7<br>4-7 |

SINGLE-GAME HIGHS [all-time ranking]:

Hits: 3, California, Apr 26, 2024; at Washington, Mar 08, 2024 Doubles: 1, 10 times

Total bases: 4, at Washington, Mar 08, 2024 RBI: 2, Oregon, Apr 19, 2024; California, Apr 27, 2024; at Rice, Mar 02, 2024

Runs scored: 2, 5 times

Walks: 2, at Texas Tech, Apr 02, 2024

Hit by pitch: 1, at Rice, Mar 01, 2024; Arizona State, May 12, 2024; at UCLA, May 16, 2024

Struck out: 2, 4 times Sac bunts: 1, 5 times At bats: 6, California, Apr 27, 2024 Stolen bases: 1, 4 times

# **#14 SEBASTIAN DAVID** INF | 6-1 | 193 | R/R | FR | MEDINA, WASH, / LAKESIDE

# **#15 CHAMP HAMPTON**

### OF | 5-10 | 208 | R/R | FR | OOLTEWAH, TENN, / BAYLOR SCHOOL

| Year a | avg        | gp-gs      | ab     | r | h | 2b     | 3b | hr | rbi | bb | SO | sb-att     |
|--------|------------|------------|--------|---|---|--------|----|----|-----|----|----|------------|
|        | 286<br>286 | 9-0<br>9-0 | 7<br>7 | 1 | 2 | 1<br>1 | 0  | 0  | 1   | 0  | 2  | 0-0<br>0-0 |

SINGLE-GAME HIGHS [all-time ranking]:

Hits: 1, Cal State Fullerton, Feb 16, 2024; Arizona State, May 12, 2024 Doubles: 1, Arizona State, May 12, 2024

Total bases: 2, Arizona State, May 12, 2024 RBI: 1, Arizona State, May 12, 2024

Runs scored: 1, Washington State, Apr 05, 2024 Struck out: 1, San Jose State, Feb 26, 2024; Arizona State, May 10, 2024

At bats: 1, 7 times

# **#16 Brandon Larson**

# 1B | 6-6 | 235 | L/R | SO | ROCKLIN, CALIF. / ROCKLIN / UC SAN DIEGO

| Year  | avg  | gp-gs | ab  | r  | h  | 2b | 3b | hr | rbi | bb | so | sb-att |
|-------|------|-------|-----|----|----|----|----|----|-----|----|----|--------|
| 2023* | .295 | 46-35 | 149 | 22 | 44 | 5  | 2  | 9  | 45  | 14 | 42 | 0-0    |
| 2024  | .271 | 37-27 | 107 | 10 | 29 | 6  | 0  | 4  | 18  | 9  | 38 | 1-1    |
| TOTAL | .271 | 37-27 | 107 | 10 | 29 | 6  | 0  | 4  | 18  | 9  | 38 | 1-1    |
| All*  | .285 | 83-62 | 256 | 32 | 73 | 11 | 2  | 13 | 63  | 23 | 80 | 1-1    |

\* Statistics from prior team/school

SINGLE-GAME HIGHS [all-time ranking]

Hits: 4, at Arizona, May 03, 2024

Doubles: 1, 6 times Home runs: 1, 4 times

Total bases: 5, California, Apr 26, 2024

RBI: 3, at Oregon State, Apr 14, 2024; Oregon, Apr 19, 2024

Runs scored: 1 10 times

Walks: 2, at Santa Clara, Apr 23, 2024; California, Apr 27, 2024

Hit by pitch: 1, Washington State, Apr 05, 2024; Santa Clara, Apr 30, 2024 Struck out: 3, Oregon, Apr 19, 2024

At bats: 5, 5 times Stolen bases: 1, at Arizona, May 03, 2024

# **#18 KASSIUS THOMAS**

# RHP | 6-2 | 190 | R/R | SO | LOS ANGELES, CALIF. / SIERRA CANYON / DUKE

| Year  | era  | w-l | app | gs | cg | sho | sv | ip   | h  | r  | er | bb | so |
|-------|------|-----|-----|----|----|-----|----|------|----|----|----|----|----|
| 2023* | 3.38 | 0-0 | 6   | 1  | 0  | 0/1 | 0  | 5.1  | 4  | 2  | 2  | 8  | 11 |
| 2024  | 9.31 | 1-1 | 23  | 0  | 0  | 0/0 | 0  | 29.0 | 36 | 36 | 30 | 27 | 25 |
| TOTAL | 9.31 | 1-1 | 23  | 0  | 0  | 0/0 | 0  | 29.0 | 36 | 36 | 30 | 27 | 25 |
| All*  | 8.39 | 1-1 | 29  | 1  | 0  | 0/1 | 0  | 34.1 | 40 | 38 | 32 | 35 | 36 |

\* Statistics from prior team/school

SINGLE-GAME HIGHS [all-time ranking]:

Innings pitched: 3.0, at Arizona, May 04, 2024 Walks allowed: 3, 4 times

Strikeouts: 4. at Texas Tech. Apr 01, 2024; Cal State Fullerton, Feb 16, 2024

Batters faced: 16, at Arizona, May 04, 2024

# **#19 JOEY VOLCHKO**

# RHP | 6-4 | 205 | R/R | FR | VISALIA, CALIF. / REDWOOD

| Year  | era  | w-l | app | gs | cg | sho | SV | ip   | h  | r  | er | bb | SO |
|-------|------|-----|-----|----|----|-----|----|------|----|----|----|----|----|
| 2024  | 5.70 | 2-1 | 20  | 6  | 0  | 0/0 | 1  | 42.2 | 41 | 30 | 27 | 38 | 53 |
| TOTAL | 5.70 | 2-1 | 20  | 6  | 0  | 0/0 | 1  | 42.2 | 41 | 30 | 27 | 38 | 53 |

SINGLE-GAME HIGHS [all-time ranking]:

Innings pitched: 6.0, Santa Clara, Apr 30, 2024; vs Oregon State, May 22, 2024 Walks allowed: 5, at Texas Tech, Apr 02, 2024; at Santa Clara, Apr 23, 2024

Strikeouts: 11, Santa Clara, Apr 30, 2024

Batters faced: 25, vs Oregon State, May 22, 2024

# #20 NATHAN FLEISCHLI

### RHP | 6-4 | 205 | R/R | GR | ATHERTON, CALIF. / SACRED HEART PREP

| Year  | era   | w-l | app | gs | cg | sho | SV | ip   | h  | r  | er | bb | SO |
|-------|-------|-----|-----|----|----|-----|----|------|----|----|----|----|----|
| 2020  | 1.29  | 0-0 | 8   | 2  | 0  | 0/0 | 0  | 14.0 | 9  | 4  | 2  | 6  | 8  |
| 2021  | 9.82  | 0-0 | 4   | 0  | 0  | 0/0 | 0  | 3.2  | 1  | 4  | 4  | 3  | 2  |
| 2022  | 9.53  | 0-0 | 10  | 0  | 0  | 0/0 | 0  | 11.1 | 17 | 12 | 12 | 7  | 10 |
| 2024  | 20.65 | 0-0 | 6   | 1  | 0  | 0/0 | 0  | 5.2  | 9  | 14 | 13 | 5  | 3  |
| TOTAL | 8.05  | 0-0 | 28  | 3  | 0  | 0/0 | 0  | 34.2 | 36 | 34 | 31 | 21 | 23 |

SINGLE-GAME HIGHS [all-time ranking]:

Innings pitched: 3.0, Cal State Fullerton, Feb 15, 2020; GCU. Feb 28. 2020

Walks allowed: 2, 6 times Strikeouts: 2, 5 times

Batters faced: 13, Cal State Fullerton, Feb 15, 2020

# #21 CHARLIE SAUM

### C | 6-0 | 200 | R/R | JR | THOUSAND OAKS, CALIF. / THOUSAND OAKS

| Year  | avg  | gp-gs |     | ab | r  | h   | 2b | 3b | hr  | rbi | bb | so | sb-at | tt |
|-------|------|-------|-----|----|----|-----|----|----|-----|-----|----|----|-------|----|
| 2022  | .143 | 20-1  |     | 14 | 1  | 2   | 1  | 0  | 0   | 1   | 0  | 8  | 0-0   |    |
| 2023  | .190 | 9-7   |     | 21 | 3  | 4   | 1  | 0  | 0   | 2   | 4  | 10 | 0-0   |    |
| 2024  | .281 | 31-24 |     | 96 | 16 | 27  | 2  | 0  | 8   | 22  | 8  | 27 | 0-3   |    |
| TOTAL | .252 | 60-32 | 1   | 31 | 20 | 33  | 4  | 0  | 8   | 25  | 12 | 45 | 0-3   |    |
| Year  | era  | w-l   | арр | gs | cg | sho | sv |    | ip  | h   | r  | er | bb    | so |
| 2024  | 0.00 | 0-0   | 1   | 0  | 0  | 0/0 | 0  |    | 0.1 | 0   | 0  | 0  | 0     | 1  |
| TOTAL | 0.00 | 0-0   | 1   | 0  | 0  | 0/0 | 0  |    | 0.1 | 0   | 0  | 0  | 0     | 1  |

SINGLE-GAME HIGHS [all-time ranking]:

Hits: 3, Oregon, Apr 20, 2024

Doubles: 1, 4 times

Home runs: 2 [t-6th], at Texas Tech, Apr 02, 2024 Total bases: 8, at Texas Tech, Apr 02, 2024

RBI: 4, at Texas Tech, Apr 02, 2024

Runs scored: 2, at Texas Tech, Apr 02, 2024; Oregon, Apr 20, 2024; Oregon, Apr 21, 2024

Walks: 1, 12 times Hit by pitch: 1, 4 times

Struck out: 4 [t-3rd], at Oregon State, Apr 14, 2024
Sac bunts: 1, Washington State, Apr 07, 2024; Cal State Fullerton, Feb 18, 2024

At bats: 5, 4 times

# **#22 CORT MACDONALD**

# OF | 6-1 | 197 | L/L | SO | ARLINGTON, TEXAS / PANTEGO CHRISTIAN ACADEMY

| Year  | avg  | gp-gs | ab  | r  | h  | 2b | 3b | hr | rbi | bb | so | sb-att |
|-------|------|-------|-----|----|----|----|----|----|-----|----|----|--------|
| 2023  | .250 | 10-0  | 4   | 1  | 1  | 0  | 0  | 0  | 1   | 1  | 2  | 0-0    |
| 2024  | .328 | 52-51 | 204 | 37 | 67 | 7  | 1  | 3  | 29  | 23 | 37 | 12-17  |
| TOTAL | .327 | 62-51 | 208 | 38 | 68 | 7  | 1  | 3  | 30  | 24 | 39 | 12-17  |

SINGLE-GAME HIGHS [all-time ranking]:

Hits: 3, Creighton, Mar 25, 2024; vs Oregon State, May 22, 2024

Doubles: 2, at Texas Tech, Apr 01, 2024

Triples: 1 [t-7th], at Oregon State, Apr 14, 2024 Home runs: 1, Cal State Fullerton, Feb 18, 2024; USC, Mar 15, 2024; at Utah, Mar 30, 2024

Total bases: 6, at Utah, Mar 30, 2024 RBI: 3, at Rice, Mar 02, 2024

Runs scored: 3, Oregon, Apr 19, 2024; San Jose State, Feb 26, 2024; at UCLA, May 18, 2024 Walks: 3, at UCLA, May 18, 2024

Wild by Jitch: 1, Arizona, Apr 08, 2024; at Oregon State, Apr 14, 2024; at Santa Clara, Apr 23, 2024 Struck out: 5 [t-1st], California, Apr 27, 2024

Sac flies: 1, at Texas Tech, Apr 02, 2024; Santa Clara, Apr 30, 2024 Sac bunts: 1, Cal State Fullerton, Feb 18, 2024

At bats: 7, at Utah, Mar 30, 2024

Stolen bases: 2 [t-4th], San Jose State, Feb 26, 2024

# **#23 JADEN BRUNO**

# RHP | 6-4 | 222 | R/R | SR | WELLINGTON, FLA. / A.M.ERICAN HERITAGE SCHOOL

| Year  | era  | w-l | арр | gs | cg | sho | sv | ip  | h | r | er | bb | so |
|-------|------|-----|-----|----|----|-----|----|-----|---|---|----|----|----|
| 2024  | 4.15 | 0-0 | 4   | 0  | 0  | 0/0 | 0  | 4.1 | 5 | 2 | 2  | 2  | 5  |
| TOTAL | 4.15 | 0-0 | 4   | 0  | 0  | 0/0 | 0  | 4.1 | 5 | 2 | 2  | 2  | 5  |

SINGLE-GAME HIGHS [all-time ranking]: Innings pitched: 2.0, Arizona State, May 11, 2024 Walks allowed: 2, Penn State, Feb 23, 2024 Strikeouts: 2, Penn State, Feb 23, 2024 Batters faced: 7, Arizona State, May 11, 2024

# **#24 AIDAN KEENAN**

### RHP | 6-1 | 192 | R/R | FR | MORGAN HILL, CALIF. / LIVE OAK

| Year  | era  | w-l | app | gs | cg | sho | sv | ip  | h | r | er | bb | so |
|-------|------|-----|-----|----|----|-----|----|-----|---|---|----|----|----|
| 2024  | 6.75 | 0-1 | 5   | 2  | 0  | 0/0 | 1  | 6.2 | 4 | 5 | 5  | 10 | 7  |
| TOTAL | 6.75 | 0-1 | 5   | 2  | 0  | 0/0 | 1  | 6.2 | 4 | 5 | 5  | 10 | 7  |

SINGLE-GAME HIGHS [all-time ranking]:

Innings pitched: 2.0, at California, Mar 05, 2024

Walks allowed: 3, at Texas Tech, Apr 01, 2024; at California, Mar 05, 2024; at Washington, Mar 10, 2024 Strikeouts: 4, at California, Mar 05, 2024

Batters faced: 10, at California, Mar 05, 2024

### **#25 NICK DUGAN**

# RHP | 6-2 | 202 | R/R | SO | EUREKA, CALIF. / ST. BERNARD'S ACADEMY

| Year  | era  | w-l | арр | gs | cg | sho | sv | ip    | h   | r   | er  | bb | so  |
|-------|------|-----|-----|----|----|-----|----|-------|-----|-----|-----|----|-----|
| 2023  | 7.30 | 1-0 | 24  | 7  | 0  | 0/0 | 1  | 61.2  | 79  | 55  | 50  | 29 | 63  |
| 2024  | 6.78 | 3-4 | 17  | 10 | 0  | 0/0 | 3  | 66.1  | 81  | 53  | 50  | 29 | 59  |
| TOTAL | 7.03 | 4-4 | 41  | 17 | 0  | 0/0 | 4  | 128.0 | 160 | 108 | 100 | 58 | 122 |

SINGLE-GAME HIGHS [all-time ranking]: Innings pitched: 6.0, vs Oregon, May 25, 2023

Walks allowed: 4, at Oregon State, Apr 14, 2024; Oregon, Apr 21, 2024 Strikeouts: 7, Washington, Apr 22, 2023; at Rice, Mar 03, 2024

Batters faced: 27, at Rice, Mar 03, 2024

# **#26 SAM GAREWAL**

# LHP | 6-4 | 230 | L/L | SO | SAN DIEGO, CALIF. / CANYON CREST ACADEMY / NORTHWESTERN

| Year  | era  | w-l | арр | gs | cg | sho | sv | ip   | h  | r  | er | bb | so |
|-------|------|-----|-----|----|----|-----|----|------|----|----|----|----|----|
| 2023* | 5.69 | 0-4 | 15  | 8  | 0  | 0/0 | 0  | 49.0 | 51 | 40 | 31 | 19 | 48 |
| ΔII*  | 5 69 | 0-4 | 15  | 8  | Ω  | 0/0 | Λ  | 49 N | 51 | 40 | 31 | 19 | 48 |

\* Statistics from prior team/school

SINGLE-GAME HIGHS [all-time ranking]:

# **#27 BRADY REYNOLDS**

### C/OF | 6-1 | 218 | L/R | FR | BAKERSFIELD, CALIF. / LIBERTY

| Year  | avg  | gp-gs | ab  | r  | h  | 2b | 3b | hr | rbi | bb | so | sb-att |
|-------|------|-------|-----|----|----|----|----|----|-----|----|----|--------|
| 2024  | .214 | 38-31 | 103 | 16 | 22 | 6  | 0  | 2  | 14  | 16 | 36 | 4-6    |
| TOTAL | .214 | 38-31 | 103 | 16 | 22 | 6  | 0  | 2  | 14  | 16 | 36 | 4-6    |

SINGLE-GAME HIGHS [all-time ranking]:

Hits: 2, San Jose State, Feb 26, 2024; at California, Mar 05, 2024

Doubles: 2, San Jose State, Feb 26, 2024

Home runs: 1, Washington State, Apr 05, 2024; Penn State, Feb 25, 2024

Total bases: 4, Washington State, Apr 05, 2024; Penn State, Feb 25, 2024; San Jose State, Feb 26, 2024

RBI: 3, Washington State, Apr 05, 2024; Penn State, Feb 25, 2024 Runs scored: 2, 4 times

Walks: 2, 4 times Hit by pitch: 1, 6 times

Struck out: 4 [t-3rd], at UCLA, May 18, 2024

Sac flies: 1, USC, Mar 17, 2024

At bats: 5, Sacramento State, Apr 16, 2024; at UCLA, May 18, 2024

# **#28 MATT SCOTT**

### RHP | 6-7 | 247 | R/R | SO | REDDING, CONN. / JOEL BARLOW

| Year  | era  | w-l  | арр | gs | cg | sho | sv | ip    | h   | r   | er | bb | SO  |
|-------|------|------|-----|----|----|-----|----|-------|-----|-----|----|----|-----|
| 2023  | 5.10 | 5-5  | 24  | 12 | 0  | 0/0 | 1  | 67.0  | 59  | 44  | 38 | 37 | 62  |
| 2024  | 5.92 | 4-9  | 15  | 14 | 0  | 0/0 | 0  | 76.0  | 70  | 56  | 50 | 36 | 101 |
| TOTAL | 5.54 | 9-14 | 39  | 26 | 0  | 0/0 | 1  | 143.0 | 129 | 100 | 88 | 73 | 163 |

SINGLE-GAME HIGHS [all-time ranking] Innings pitched: 8.0, Utah, Mar 26, 2023 Walks allowed: 6 [t-6th], at Utah, Mar 29, 2024 Strikeouts: 12, at Rice, Mar 01, 2024

Batters faced: 28, California, Apr 26, 2024; USC, Mar 15, 2024; Utah. Mar 26, 2023

# **#30 RYAN SPESHYOCK**

# RHP | 6-1 | 199 | R/R | FR | GOLETA, CALIF. / DOS PUEBLOS

| Year  | era  | w-l | арр | gs | cg | sho | sv | ip   | h  | r  | er | bb | s |
|-------|------|-----|-----|----|----|-----|----|------|----|----|----|----|---|
| 2024  | 7.53 | 0-4 | 17  | 5  | 0  | 0/0 | 0  | 34.2 | 32 | 34 | 29 | 27 | 3 |
| TOTAL | 7.53 | 0-4 | 17  | 5  | 0  | 0/0 | 0  | 34.2 | 32 | 34 | 29 | 27 | 3 |

SINGLE-GAME HIGHS [all-time ranking]:

Innings pitched: 4.1, Sacramento State, Apr 16, 2024 Walks allowed: 4, at Santa Clara, Apr 23, 2024; Penn State, Feb 23, 2024

Strikeouts: 5, at California, May 13, 2024; at UCLA, May 18, 2024 Batters faced: 20, at UCLA, May 18, 2024

# **#33 GABE SPRINGER**

### INF | 6-0 | 205 | S/R | SO | BOULDER, COLO, / FAIRVIEW

| Year  | avg  | gp-gs | ab | r | h | 2b | 3b | hr | rbi | bb | SO | sb-att |
|-------|------|-------|----|---|---|----|----|----|-----|----|----|--------|
| 2024  | .160 | 18-2  | 25 | 4 | 4 | 0  | 0  | 1  | 3   | 3  | 9  | 0-0    |
| TOTAL | .160 | 18-2  | 25 | 4 | 4 | 0  | 0  | 1  | 3   | 3  | 9  | 0-0    |

SINGLE-GAME HIGHS [all-time ranking]

Hits: 1, 4 times

Home runs: 1, USC, Mar 17, 2024 Total bases: 4, USC, Mar 17, 2024 RBI: 2, USC, Mar 17, 2024

Runs scored: 1, 4 times Walks: 1, Oregon, Apr 19, 2024; at Washington, Mar 10, 2024; at Utah, Mar 30, 2024

Struck out: 2, at Texas Tech, Apr 01, 2024; California, Apr 28, 2024; Cal State Fullerton, Feb 16, 2024 Sac flies: 1, Cal State Fullerton, Feb 16, 2024

At bats: 3, Oregon, Apr 19, 2024; Cal State Fullerton, Feb 16, 2024

# **#34 TREVOR MOORE** RHP | 6-1 | 210 | R/R | SO | GOLDEN, COLO. / MULLEN

| Year  | era   | w-l | арр | gs | cg | sho | SV | ip   | h  | r  | er | bb | SO |
|-------|-------|-----|-----|----|----|-----|----|------|----|----|----|----|----|
| 2023  | 10.80 | 0-1 | 8   | 1  | 0  | 0/0 | 0  | 6.2  | 9  | 9  | 8  | 10 | 8  |
| 2024  | 5.79  | 3-1 | 27  | 1  | 0  | 0/0 | 1  | 56.0 | 68 | 41 | 36 | 24 | 56 |
| TOTAL | 6.32  | 3-2 | 35  | 2  | 0  | 0/0 | 1  | 62.2 | 77 | 50 | 44 | 34 | 64 |

SINGLE-GAME HIGHS [all-time ranking]: Innings pitched: 4.2, San Jose State, Feb 26, 2024 Walks allowed: 5, at Oregon State, Apr 13, 2024 Strikeouts: 5, Washington State, Apr 05, 2024 Batters faced: 20. San Jose State. Feb 26, 2024

# **#36 TY UBER**

# RHP | 6-4 | 240 | R/R | JR | CAMERON PARK, CALIF. / PONDEROSA

| Year  | era  | w-l | арр | gs | cg | sho | sv | ip   | h  | r  | er | bb | SO |
|-------|------|-----|-----|----|----|-----|----|------|----|----|----|----|----|
| 2022  | 4.99 | 4-1 | 18  | 10 | 0  | 0/2 | 0  | 48.2 | 42 | 30 | 27 | 26 | 49 |
| 2023  | 9.86 | 1-0 | 13  | 3  | 0  | 0/0 | 0  | 21.0 | 27 | 23 | 23 | 20 | 20 |
| TOTAL | 6.46 | 5-1 | 31  | 13 | 0  | 0/2 | 0  | 69.2 | 69 | 53 | 50 | 46 | 69 |

SINGLE-GAME HIGHS [all-time ranking]

Innings pitched: 6.0, California, May 08, 2022

Walks allowed: 4. Texas State, Jun 05, 2022; at Utah, May 15, 2022

Strikeouts: 6, Arizona State, Apr 09, 2022; California, May 08, 2022

Batters faced: 25. California, May 08, 2022

# **#37 TOMMY O'ROURKE**

### RHP | 6-2 | 218 | R/R | SR | MORRISTOWN, N.J. / SETON HALL PREP

| Year  | era  | w-l | app | gs | cg | sho | sv | ip   | h  | r  | er | bb | SO |
|-------|------|-----|-----|----|----|-----|----|------|----|----|----|----|----|
| 2021  | 4.07 | 1-0 | 25  | 0  | 0  | 0/2 | 0  | 24.1 | 16 | 12 | 11 | 20 | 25 |
| 2022  | 4.41 | 3-5 | 30  | 2  | 0  | 0/4 | 0  | 32.2 | 34 | 20 | 16 | 16 | 35 |
| TOTAL | 4.26 | 4-5 | 55  | 2  | 0  | 0/6 | 0  | 57.0 | 50 | 32 | 27 | 36 | 60 |

SINGLE-GAME HIGHS [all-time ranking]

Innings pitched: 3.1, at Oregon State, Apr 02, 2022

Walks allowed: 3. Fresno State, Mar 27, 2021; at San Francisco, May 10, 2022; at Oregon, May 23, 2021

Strikeouts: 4, vs Arkansas, Feb 27, 2022; Arizona, May 07, 2021; vs Oregon State, May 29, 2022

Batters faced: 13, at Oregon State, Apr 02, 2022

# **#38 JACK SVINTH**

### RHP | 6-1 | 197 | R/R | FR | RANCHO SANTA MARGARITA, CALIF, / SANTA MARGARITA CATHOLIC

# **#39 JAKE SAPIEN**

# 1B | 6-2 | 220 | R/R | JR | ATWATER, CALIF. / BUHACH COLONY

| Year  | avg  | gp-gs | ab  | r  | h  | 2b | 3b | hr | rbi | bb | so | sb-att |
|-------|------|-------|-----|----|----|----|----|----|-----|----|----|--------|
| 2023  | .301 | 33-27 | 93  | 16 | 28 | 5  | 1  | 3  | 16  | 14 | 27 | 0-0    |
| 2024  | .262 | 26-19 | 61  | 7  | 16 | 2  | 0  | 0  | 8   | 18 | 16 | 1-1    |
| TOTAL | .286 | 59-46 | 154 | 23 | 44 | 7  | 1  | 3  | 24  | 32 | 43 | 1-1    |

SINGLE-GAME HIGHS [all-time ranking]: Hits: 4, at Santa Clara, May 09, 2023 Doubles: 2, at Arizona State, May 05, 2023

Triples: 1 [t-7th], at USC, Mar 11, 2023 Home runs: 1, Utah, Mar 27, 2023; at Arizona State, May 06, 2023; at Arizona State, May 07, 2023

Total bases: 5, at Arizona State, May 06, 2023; at Santa Clara, May 09, 2023 RBI: 3, Utah, Mar 27, 2023; vs California, May 24, 2023

Runs scored: 3, Utah, Mar 27, 2023; at Santa Clara, May 09, 2023

Walks: 2, 7 times Hit by pitch: 1, San Jose State, Jun 02, 2023 Struck out: 3, at Oklahoma, Mar 30, 2023

Sac bunts: 1, California, Apr 26, 2024; USC, Mar 16, 2024

At bats: 6, at Utah, Mar 30, 2024

Stolen bases: 1, at California, Mar 05, 2024

# **#40 BEN REIMERS**

# RHP | 6-3 | 193 | R/R | FR | ALISO VIEJO, CALIF. / JSERRA CATHOLIC

| Year  | era   | w-l | арр | gs | cg | sho | sv | ip   | h  | r  | er | bb | so |
|-------|-------|-----|-----|----|----|-----|----|------|----|----|----|----|----|
| 2024  | 11.76 | 3-1 | 22  | 0  | 0  | 0/0 | 0  | 33.2 | 47 | 44 | 44 | 24 | 30 |
| TOTAL | 11.76 | 3-1 | 22  | 0  | 0  | 0/0 | 0  | 33.2 | 47 | 44 | 44 | 24 | 30 |

SINGLE-GAME HIGHS [all-time ranking]: Innings pitched: 5.0, at Texas Tech, Apr 01, 2024

Walks allowed: 3, at Washington, Mar 10, 2024; at UCLA, May 16, 2024 Strikeouts: 5, at UCLA, May 16, 2024

Batters faced: 18, at Texas Tech, Apr 01, 2024; Arizona, Apr 08, 2024

# **#42 CHRISTIAN LIM**

### LHP | 5-10 | 193 | L/L | FR | NASHVILLE, TENN. / MONTGOMERY BELL ACADEMY

| Year  | era  | w-l | арр | gs | cg | sho | sv | ip   | h  | r  | er | bb | so |
|-------|------|-----|-----|----|----|-----|----|------|----|----|----|----|----|
| 2024  | 4.32 | 4-6 | 14  | 14 | 0  | 0/0 | 0  | 77.0 | 66 | 37 | 37 | 36 | 86 |
| TOTAL | 4.32 | 4-6 | 14  | 14 | 0  | 0/0 | 0  | 77.0 | 66 | 37 | 37 | 36 | 86 |

SINGLE-GAME HIGHS [all-time ranking]: Innings pitched: 8.0, Washington State, Apr 06, 2024

Walks allowed: 6 [t-6th], vs Arizona State, May 21, 2024 Strikeouts: 11, Creighton, Mar 24, 2024

Batters faced: 31, Oregon, Apr 20, 2024

# #44 BRFTT BLAIR

# OF/C | 6-1 | 225 | R/R | JR | GAINESVILLE, FLA. / BUCHHOLZ

| Year  | avg  | gp-gs | ab | r | h | 2b | 3b | hr | rbi | bb | so | sb-att |   |
|-------|------|-------|----|---|---|----|----|----|-----|----|----|--------|---|
| 2023  | .000 | 2-0   | 2  | 1 | 0 | 0  | 0  | 0  | 0   | 0  | 0  | 0-0    | _ |
| 2024  | .357 | 16-2  | 14 | 3 | 5 | 2  | 0  | 0  | 0   | 1  | 5  | 0-0    |   |
| ΤΩΤΔΙ | 313  | 18-2  | 16 | Λ | 5 | 2  | Λ  | Λ  | Λ   | 1  | 5  | 0-0    |   |

SINGLE-GAME HIGHS [all-time ranking]:

Hits: 1. 5 times

Doubles: 1, Arizona, Apr 08, 2024; Santa Clara, Apr 30, 2024

Total bases: 2, Arizona, Apr 08, 2024; Santa Clara, Apr 30, 2024

Runs scored: 1, 4 times

Walks: 1. Arizona State. May 12, 2024 Struck out: 2, at Arizona, May 03, 2024

At bats: 4, Santa Clara, Apr 30, 2024

# **#50 GAVIN NALU**

# LHP | 6-0 | 205 | L/L | JR | LA MESA. CALIF. / CATHEDRAL CATHOLIC

| Year  | era   | w-l | app | gs | cg | sho | sv | ip  | h | r | er | bb | so  |
|-------|-------|-----|-----|----|----|-----|----|-----|---|---|----|----|-----|
| 2024  | 20.25 | 0-0 | 2   | 0  | 0  | 0/0 | 0  | 1.1 | 1 | 3 | 3  | 3  | 1   |
| TOTAL | 20.25 | 0-0 | 2   | 0  | 0  | 0/0 | 0  | 1.1 | 1 | 3 | 3  | 3  | - 1 |

SINGLE-GAME HIGHS [all-time ranking] Innings pitched: 1.0, UNLV, Feb 19, 2024 Walks allowed: 2, Penn State, Feb 23, 2024 Strikeouts: 1, Penn State, Feb 23, 2024 Batters faced: 6, UNLV, Feb 19, 2024



# 2024 Stanford Baseball Overall Statistics for Stanford (as of May 23, 2024) (All games vs Arizona Sorted by Batting avg)



Record: 0-4 Home: 0-1 Away: 0-3 Pac-12: 0-3

|                    | I    |       | Ι.  |    |    | _  |    |    |     | _  | 1    |    |    |    | _   | 1    | _  |    | _      | I   |    |   |       |
|--------------------|------|-------|-----|----|----|----|----|----|-----|----|------|----|----|----|-----|------|----|----|--------|-----|----|---|-------|
| Player             | avg  | gp-gs | ab  | r  | h  | 2b | 3b | hr | rbi | tb | slg% | bb | hp | so | gdp | ob%  | sf | sh | sb-att | ро  | a  | е | fld%  |
| 16 Larson, Brandon | .462 | 4-3   | 13  | 1  | 6  | 0  | 0  | 0  | 3   | 6  | .462 | 0  | 0  | 4  | 0   | .462 | 0  | 0  | 1-1    | 18  | 2  | 0 | 1.000 |
| 13 Hott, Ethan     | .333 | 4-4   | 15  | 1  | 5  | 1  | 0  | 0  | 1   | 6  | .400 | 1  | 0  | 2  | 0   | .375 | 0  | 0  | 0-1    | 5   | 0  | 0 | 1.000 |
| 1 Cobb, Owen       | .294 | 4-4   | 17  | 1  | 5  | 1  | 0  | 0  | 1   | 6  | .353 | 0  | 0  | 2  | 0   | .294 | 0  | 0  | 1-1    | 9   | 9  | 1 | .947  |
| 22 MacDonald, Cort | .286 | 4-4   | 14  | 2  | 4  | 0  | 0  | 0  | 1   | 4  | .286 | 1  | 1  | 4  | 1   | .375 | 0  | 0  | 0-1    | 11  | 0  | 0 | 1.000 |
| 10 Moore, Malcolm  | .231 | 4-4   | 13  | 4  | 3  | 1  | 0  | 0  | 0   | 4  | .308 | 2  | 1  | 3  | 2   | .375 | 0  | 0  | 0-0    | 23  | 2  | 0 | 1.000 |
| 5 Haskins, Trevor  | .231 | 4-4   | 13  | 0  | 3  | 0  | 0  | 0  | 2   | 3  | .231 | 0  | 1  | 3  | 0   | .267 | 1  | 0  | 0-0    | 7   | 9  | 1 | .941  |
| 2 Becerra, Temo    | .143 | 4-4   | 14  | 1  | 2  | 0  | 0  | 0  | 0   | 2  | .143 | 0  | 0  | 2  | 0   | .143 | 0  | 0  | 0-0    | 0   | 1  | 3 | .250  |
| 6 Nati, Jimmy      | .071 | 4-4   | 14  | 0  | 1  | 1  | 0  | 0  | 1   | 2  | .143 | 0  | 2  | 2  | 1   | .188 | 0  | 0  | 0-0    | 14  | 1  | 0 | 1.000 |
|                    |      |       |     |    |    |    |    |    |     |    |      |    |    |    |     |      |    |    |        |     |    |   |       |
| 44 Blair, Brett    | .333 | 2-1   | 3   | 0  | 1  | 1  | 0  | 0  | 0   | 2  | .667 | 0  | 0  | 2  | 0   | .333 | 0  | 0  | 0-0    | 0   | 0  | 0 | .000  |
| 21 Saum, Charlie   | .333 | 1-1   | 3   | 0  | 1  | 0  | 0  | 0  | 0   | 1  | .333 | 0  | 0  | 0  | 0   | .333 | 0  | 0  | 0-1    | 4   | 2  | 0 | 1.000 |
| 27 Reynolds, Brady | .200 | 2-1   | 5   | 0  | 1  | 0  | 0  | 0  | 1   | 1  | .200 | 0  | 0  | 2  | 0   | .200 | 0  | 0  | 0-0    | 2   | 0  | 0 | 1.000 |
| 11 Lavin, Luke     | .200 | 2-2   | 5   | 1  | 1  | 0  | 0  | 0  | 0   | 1  | .200 | 0  | 0  | 0  | 0   | .200 | 0  | 0  | 0-0    | 2   | 0  | 0 | 1.000 |
| 39 Sapien, Jake    | .000 | 2-0   | 3   | 0  | 0  | 0  | 0  | 0  | 0   | 0  | .000 | 1  | 0  | 2  | 0   | .250 | 0  | 0  | 0-0    | 0   | 0  | 0 | .000  |
| 33 Springer, Gabe  | .000 | 1-0   | 1   | 0  | 0  | 0  | 0  | 0  | 0   | 0  | .000 | 0  | 0  | 1  | 0   | .000 | 0  | 0  | 0-0    | 0   | 0  | 0 | .000  |
| Totals             | .248 | 4     | 133 | 11 | 33 | 5  | 0  | 0  | 10  | 38 | .286 | 5  | 5  | 29 | 4   | .299 | 1  | 0  | 2-5    | 96  | 31 | 6 | .955  |
| Opponents          | .302 | 4     | 129 | 36 | 39 | 13 | 4  | 2  | 32  | 66 | .512 | 20 | 8  | 26 | 2   | .421 | 2  | 3  | 4-6    | 105 | 36 | 3 | .979  |

LOB - Team (28), Opp (30). DPs turned - Team (2), Opp (4). Picked off - Hott,E 1.

# (All games vs Arizona Sorted by Earned run avg)

| Player             | era   | w-l | арр | gs | cg | sho | sv | ip   | h  | r  | er | bb | so | 2b | 3b | hr | b/avg | wp | hp | bk | sfa | sha |
|--------------------|-------|-----|-----|----|----|-----|----|------|----|----|----|----|----|----|----|----|-------|----|----|----|-----|-----|
| 25 Dugan, Nick     | 3.60  | 0-1 | 1   | 1  | 0  | 0/0 | 0  | 5.0  | 4  | 3  | 2  | 2  | 5  | 1  | 1  | 0  | .211  | 0  | 0  | 0  | 0   | 0   |
| 42 Lim, Christian  | 5.40  | 0-1 | 1   | 1  | 0  | 0/0 | 0  | 5.0  | 7  | 3  | 3  | 4  | 5  | 2  | 1  | 0  | .333  | 2  | 0  | 0  | 0   | 0   |
| 18 Thomas, Kassius | 7.71  | 0-0 | 3   | 0  | 0  | 0/0 | 0  | 4.2  | 3  | 7  | 4  | 6  | 2  | 1  | 0  | 0  | .214  | 2  | 4  | 1  | 1   | 1   |
| 40 Reimers, Ben    | 7.94  | 0-0 | 2   | 0  | 0  | 0/0 | 0  | 5.2  | 6  | 5  | 5  | 3  | 2  | 2  | 0  | 1  | .273  | 1  | 1  | 0  | 0   | 1   |
| 28 Scott, Matt     | 14.54 | 0-1 | 1   | 1  | 0  | 0/0 | 0  | 4.1  | 9  | 8  | 7  | 0  | 7  | 5  | 2  | 0  | .391  | 1  | 0  | 0  | 0   | 0   |
|                    |       |     |     |    |    |     |    |      |    |    |    |    |    |    |    |    |       |    |    |    |     |     |
| 12 O'Harran, Toran | 0.00  | 0-0 | 1   | 0  | 0  | 0/0 | 0  | 2.1  | 2  | 0  | 0  | 0  | 1  | 1  | 0  | 0  | .222  | 0  | 1  | 0  | 0   | 0   |
| 30 Speshyock, Ryan | 12.27 | 0-1 | 2   | 1  | 0  | 0/0 | 0  | 3.2  | 5  | 5  | 5  | 2  | 4  | 0  | 0  | 1  | .313  | 3  | 1  | 0  | 0   | 0   |
| 34 Moore, Trevor   | 13.50 | 0-0 | 1   | 0  | 0  | 0/0 | 0  | 0.2  | 1  | 1  | 1  | 2  | 0  | 0  | 0  | 0  | .500  | 1  | 0  | 0  | 1   | 0   |
| 19 Volchko, Joey   | 54.00 | 0-0 | 1   | 0  | 0  | 0/0 | 0  | 0.2  | 2  | 4  | 4  | 1  | 0  | 1  | 0  | 0  | .667  | 0  | 1  | 0  | 0   | 1   |
| Totals             | 7.59  | 0-4 | 4   | 4  | 0  | 0/0 | 0  | 32.0 | 39 | 36 | 27 | 20 | 26 | 13 | 4  | 2  | .302  | 10 | 8  | 1  | 2   | 3   |
| Opponents          | 2.83  | 4-0 | 4   | 4  | 1  | 1/0 | 0  | 35.0 | 33 | 11 | 11 | 5  | 29 | 5  | 0  | 0  | .248  | 1  | 5  | 1  | 1   | 0   |

PB - Team (1), Moore,M 1. Pickoffs - Team (1), Saum,C 1, Opp (1). SBA/ATT - Moore,M (4-5), Thomas,K (2-2), Dugan,N (1-1), Reimers,B (1-1), Lim,C (0-1), Speshyock,R (0-1), Saum,C (0-1).

# 36 | 5 | MAY 24 AT 2024 PAC-12 BASEBALL TOURNAMENT

| <b>THE LAST TIME A CARDINAL HIT</b><br>4+ Hits   | FER HAD<br>4. Jimmy Nati vs. Arizona State (5/12/24)   |
|--|--|
|  |  |
| 5+ Hits  |  |
| o+ nits<br>7+ Hits   | 6, Lonnie Kauppila at Washington State (4/2/11)<br>None Since 2001   |
| 7 1110   | Notice clines and  |
| 5+ RBIs  | 5, Jimmy Nati vs. Arizona State (5/12/24)  |
| 6+ RBIs  | 6, Jimmy Nati vs. California (4/27/24)   |
| 7+ RBIs  | 9, Alberto Rios vs. Arizona (5/14/23)  |
| 8+ RBIs  | 9, Alberto Rios vs. Arizona (5/14/23)  |
| 9+ RBIs  | 9, Alberto Rios vs. Arizona (5/14/23)  |
| 10+ RBIs   | 11, Alberto Rios vs. CSU Bakersfield (3/5/23)  |
| 11+ RBIS   |  |
|  |  |
| 4+ Runs  | 5, Malcolm Moore vs. #16 Oregon (4/19/24)  |
| 5+ Runs  | 5, Malcolm Moore vs. #16 Oregon (4/19/24)  |
| 6+ Runs  | 6, Carlos Quentin at Santa Clara (4/8/03)  |
| 0.0.11   | 0.44   1.44   1.77   (0.440)   |
| 3+ DOUDIES<br>4+ Doubles   | 3, Malcolm Moore at Pacific (3/1/23)<br>None Since 2001  |
| 4* NOUNIG2   | NUILE SIIICE 2001  |
| 2+ Triples   | 2, Owen Cobb vs. Cal State Fullerton (2/18/24)   |
| 3+ Triples   |  |
| 0 111pi00  | o, ood town out odmornia (Eremon)  |
| 2+ Home Runs   | 2, Malcolm Moore vs. Arizona State (5/21/24)   |
|  | 3, Malcolm Moore vs. #16 Oregon (4/19/24)  |
|  | 4, Andrew Daschbach vs. Cal Poly (5/14/19)   |
|  |  |
| 9+ Total Bases   | 10, Jimmy Nati vs. Arizona State (5/12/24)   |
| 10+ Total Bases  | 10, Jimmy Nati vs. Arizona State (5/12/24)   |
| 11+ Total Bases  | 11, Jimmy Nati vs. California (4/27/24)  |
|  | 12, Malcolm Moore vs. #16 Oregon (4/19/24)   |
| 15+ Total Bases  | 15, Alberto Rios vs. Arizona (5/14/23)   |
| 16+ Total Bases  | 16, Andrew Daschbach vs. Cal Poly (5/14/19)  |
|  |  |
|  | 2, Malcolm Moore vs. California (4/25/23)  |
| 3+ Sac Flies in Game   | 3, Chris Riordan vs. Cal Poly (3/2/02)   |
| 7 84 0-4- 7 0  | - O-bb O-st 88Dld 0 88-ll 88 st Ut-b (0/00/08)   |
|  | n Cobb, Cort MacDonald & Malcolm Moore at Utah (3/30/24)   |
| 8+ At Bats   | 8, Carter Graham & Tommy Troy vs. Washington (4/21/23)   |
| A Leadoff Home Run   | Eddie Park vs. San Jose State (6/2/23)   |
| A Leadoff Home Run on Road   |  |
|  | Renely Jongs at Heah (5/15/99)   |
|  | Brock Jones at Utah (5/15/22)  |
| Led Off Inning with a Home Run   | Brock Jones at Utah (5/15/22)  Malcolm Moore (T4) vs. #6 Oregon State (5/22/24)  |
| Led Off Inning with a Home Run<br>2 Home Runs in an Inning   | Brock Jones at Utah (5/15/22)  Malcolm Moore (T4) vs. #6 Oregon State (5/22/24)  Malcolm Moore (T4) vs. Arizona State (5/21/24)  |
| Led Off Inning with a Home Run<br>2 Home Runs in an Inning<br>A Grand Slam   | Brock Jones at Utah (5/15/22)  Malcolm Moore (T4) vs. #6 Oregon State (5/22/24)  Malcolm Moore (T4) vs. Arizona State (5/21/24)  Malcolm Moore vs. #16 Oregon (4/21/24)  |
| Led Off Inning with a Home Run<br>2 Home Runs in an Inning<br>A Grand Slam<br>2+ Grand Slams in a Game   | Brock Jones at Utah (5/15/22)  Malcolm Moore (T4) vs. #6 Oregon State (5/22/24)  Malcolm Moore (T4) vs. Arizona State (5/21/24)  Malcolm Moore vs. #16 Oregon (4/21/24)  2, Kody Huff vs. #17 UC Irvine (6/5/21)   |
| Led Off Inning with a Home Run<br>2 Home Runs in an Inning<br>A Grand Slam<br>2* Grand Slams in a Game<br>An Inside-the-Park Grand Slam  | Brock Jones at Utah (5/15/22)  Malcolm Moore (T4) vs. #6 Dregon State (5/22/24)  Malcolm Moore (T4) vs. Arizona State (5/22/24)  Malcolm Moore vs. #16 Dregon (4/21/24)  Alcolm Moore vs. #17 UC Irvine (6/5/21)  Sean Ratliff at Arizona State (4/6/17)   |
| Led Off Inning with a Home Run<br>2 Home Runs in an Inning<br>A Grand Slam<br>2+ Grand Slams in a Game<br>An Inside-the-Park Grand Slam<br>A Pinch-Hit Home Run  | Brock Jones at Utah (5/15/22)  Malcolm Moore (T4) vs. #6 Oregon State (5/22/24)  Malcolm Moore (T4) vs. Arizona State (5/21/24)  Malcolm Moore vs. #16 Oregon (4/21/24)  2, Kody Huff vs. #17 UC Irvine (6/5/21)  Sean Ratliff at Arizona State (4/6/07)  Gabe Springer (2-Run HR, B9) vs. USC (3/17/24)   |
| Led Off Inning with a Home Run<br>2 Home Runs in an Inning<br>A Grand Slam<br>2* Grand Slams in a Game<br>An Inside-the-Park Grand Slam  | Brock Jones at Utah (5/15/22)  Malcolm Moore (T4) vs. #6 Oregon State (5/22/24)  Malcolm Moore (T4) vs. Arizona State (5/22/24)  Malcolm Moore vs. #16 Oregon (4/21/24)  2, Kody Huff vs. #17 UC Irvine (6/5/21)  Sean Ratliff at Arizona State (4/6/07)  Gabe Springer (2-Run HR, B9) vs. USC (3/17/24)   |
| Led Off Inning with a Home Run<br>2 Home Runs in an Inning<br>A Grand Slam<br>2+ Grand Slams in a Game<br>An Inside-the-Park Grand Slam<br>A Pinch-Hit Home Run<br>An Inside-the-Park Home Run   | Brock Jones at Utah (5/15/22)  Malcolm Moore (T4) vs. #6 Dregon State (5/22/24)  Malcolm Moore (T4) vs. Arizona State (5/22/24)  Malcolm Moore vs. #16 Dregon (4/21/24)  Alcolm Moore vs. #16 Dregon (4/21/24)  2, Kody Huff vs. #17 UC Irvine (6/5/21)  Sean Ratliff at Arizona State (4/6/07)  Gabe Springer (2-Run HR. 89) vs. USC (3/17/24)  Quinn Brodey vs. San Jose State (5/2/17)  |
| Led Off Inning with a Home Run<br>2 Home Runs in an Inning<br>A Grand Slam<br>2+ Grand Slams in a Game<br>An Inside-the-Park Grand Slam<br>A Pinch-Hit Home Run<br>An Inside-the-Park Home Run   | Brock Jones at Utah (5/15/22)  Malcolm Moore (T4) vs. #6 Dregon State (5/22/24)  Malcolm Moore (T4) vs. Arizona State (5/22/24)  Malcolm Moore vs. #16 Dregon (4/21/24)  Alcolm Moore vs. #16 Dregon (4/21/24)  2, Kody Huff vs. #17 UC Irvine (6/5/21)  Sean Ratliff at Arizona State (4/6/07)  Gabe Springer (2-Run HR. 89) vs. USC (3/17/24)  Quinn Brodey vs. San Jose State (5/2/17)  |
| Led Off Inning with a Home Run<br>2 Home Runs in an Inning<br>A Grand Slam<br>2- Grand Slams in a Game<br>An Inside-the-Park Grand Slam<br>A Pinch-Hit Home Run<br>An Inside-the-Park Home Run<br>A Walk-Off Home Run  | Brock Jones at Utah (5/15/22)  Malcolm Moore (T4) vs. #6 Oregon State (5/22/24)  Malcolm Moore (T4) vs. Arizona State (5/22/24)  Malcolm Moore vs. #16 Oregon (4/21/24)  2. Kody Huff vs. #17 UC Irvine (6/5/21)  Sean Ratliff at Arizona State (4/6/07)  Gabe Springer (2-Run HR. 89) vs. USC (3/17/24)  Quinn Brodey vs. San Jose State (5/2/17)  y Reynolds (3-Run HR. 89), 5-3 vs. Washington State (4/5/24)   |
| Led Off Inning with a Home Run<br>2 Home Runs in an Inning<br>A Grand Slam<br>2+ Grand Slams in a Game<br>An Iniside-the-Park Grand Slam<br>A Pinch-Hit Home Run<br>An Inside-the-Park Home Run<br>A Walk Off Home Run Brad<br>Home Run in First Career Game   | Brock Jones at Utah (5/15/22)  Malcolm Moore (T4) vs. #6 Oregon State (5/22/24)  Malcolm Moore (T4) vs. Arizona State (5/22/24)  Malcolm Moore vs. #16 Oregon (4/21/24)  2. Kody Huff vs. #17 UC Irvine (6/5/21)  Sean Ratliff at Arizona State (4/6/07)  Gabe Springer (2-Run HR. B9) vs. USC (3/17/24)  Quinn Brodey vs. San Jose State (5/2/17)  y Reynolds (3-Run HR. B9). 5-3 vs. Washington State (4/5/24)  Malcolm Moore at Cal State Fullerton (2/17/23)   |
| Led Off Inning with a Home Run<br>2 Home Runs in an Inning<br>A Grand Slam<br>2+ Grand Slams in a Game<br>An Inside-the-Park Grand Slam<br>A Pinch-Hit Home Run<br>An Inside-the-Park Home Run<br>Brad<br>Home Run in First Career Game<br>Home Run in First Stanford At Bat   | Brock Jones at Utah (5/15/22)  Malcolm Moore (T4) vs. #6 Oregon State (5/22/24)  Malcolm Moore (T4) vs. Arizona State (5/22/24)  Malcolm Moore vs. #16 Oregon (4/21/24)  2. Kody Huff vs. #17 Uc Irvine (6/5/27)  Sean Ratliff at Arizona State (4/6/07)  Gabe Springer (2-Run HR, B9) vs. USC (3/17/24)  Quinn Brodey vs. San Jose State (5/2/17)  y Reynolds (3-Run HR, B9), 5-3 vs. Washington State (4/5/24)  Malcolm Moore at Cal State Fullerton (2/17/23)  Malcolm Moore at Cal State Fullerton (2/17/23)   |
| Led Off Inning with a Home Run<br>2 Home Runs in an Inning<br>A Grand Slam<br>2+ Grand Slams in a Game<br>An Iniside-the-Park Grand Slam<br>A Pinch-Hit Home Run<br>An Inside-the-Park Home Run<br>A Walk Off Home Run Brad<br>Home Run in First Career Game   | Brock Jones at Utah (5/15/22)  Malcolm Moore (T4) vs. #6 Oregon State (5/22/24)  Malcolm Moore (T4) vs. Arizona State (5/22/24)  Malcolm Moore vs. #16 Oregon (4/21/24)  2. Kody Huff vs. #17 UC Irvine (6/5/2)  Sean Ratliff at Arizona State (4/6/07)  Gabe Springer (2-Run HR, B9) vs. USC (3/17/24)  Quinn Brodey vs. San Jose State (5/2/17)  y Revnolds (3-Run HR, B9), 5-3 vs. Washington State (4/5/24)  Malcolm Moore at Cal State Fullerton (2/17/23)  Malcolm Moore at Cal State Fullerton (2/17/23)  Malcolm Moore at Cal State Fullerton (2/17/23)  |
| Led Off Inning with a Home Run<br>2 Home Runs in an Inning<br>A Grand Slam<br>2+ Grand Slams in a Game<br>An Inside-the-Park Grand Slam<br>A Pinch-Hit Home Run<br>An Inside-the-Park Home Run<br>A Walk-Off Home Run Brad<br>Home Run in First Career Game<br>Home Run in First Stanford At Bat<br>Home Run for First Career Hit  | Brock Jones at Utah (5/15/22)  Malcolm Moore (T4) vs. #6 Oregon State (5/22/24)  Malcolm Moore (T4) vs. Arizona State (5/22/24)  Malcolm Moore vs. #16 Oregon (4/21/24)  2. Kody Huff vs. #17 UC Irvine (6/5/2)  Sean Ratliff at Arizona State (4/6/07)  Gabe Springer (2-Run HR, B9) vs. USC (3/17/24)  Quinn Brodey vs. San Jose State (5/2/17)  y Revnolds (3-Run HR, B9), 5-3 vs. Washington State (4/5/24)  Malcolm Moore at Cal State Fullerton (2/17/23)  Malcolm Moore at Cal State Fullerton (2/17/23)  Malcolm Moore at Cal State Fullerton (2/17/23)  |
| Led Off Inning with a Home Run<br>2 Home Runs in an Inning<br>A Grand Slam<br>2+ Grand Slams in a Game<br>An Inside-the-Park Grand Slam<br>A Pinch-Hit Home Run<br>An Inside-the-Park Home Run<br>A Walk-Off Home Run Brad<br>Home Run in First Career Game<br>Home Run in First Stanford At Bat<br>Home Run for First Career Hit  | Brock Jones at Utah (5/15/22)  Malcolm Moore (T4) vs. #6 Oregon State (5/22/24)  Malcolm Moore (T4) vs. #1 Oregon State (5/22/24)  Malcolm Moore vs. #16 Oregon (4/21/24)  2. Kody Huff vs. #17 UC Irvine (6/5/21)  Sean Ratliff at Arizona State (4/6/07)  Gabe Springer (2-Run HR. B9) vs. USC (3/17/24)  Quinn Brodey vs. San Jose State (5/217)  y Reynolds (3-Run HR. B9), 5-3 vs. Washington State (4/5/24)  Malcolm Moore at Cal State Fullerton (2/17/23)  Malcolm Moore at Cal State Fullerton (2/17/23)  Malcolm Moore at Cal State Fullerton (2/17/23)  Brandon Larson vs. Penn State (2/24/24)   |
| Led Off Inning with a Home Run 2 Home Runs in an Inning A Grand Slam 2+ Grand Slams in a Game An Inside-the-Park Grand Slam A Pinch-Hit Home Run An Inside-the-Park Home Run A Walk Off Home Run Brad Home Run in First Career Game Home Run for First Career Hit Home Run for First Stanford Hit  | Brock Jones at Utah (5/15/22)  Malcolm Moore (T4) vs. #6 Oregon State (5/22/24)  Malcolm Moore (T4) vs. #16 Oregon State (5/22/24)  Malcolm Moore vs. #16 Oregon (4/21/24)  2. Kody Huff vs. #17 Uc Irvine (6/5/21)  Sean Ratliff at Arizona State (4/6/07)  Gabe Springer (2-Run HR. B9) vs. USC (3/17/24)  Quinn Brodey vs. San Jose State (5/2/17)  y Reynolds (3-Run HR. B9). 5-3 vs. Washington State (4/5/24)  Malcolm Moore at Cal State Fullerton (2/17/23)  Malcolm Moore at Cal State Fullerton (2/17/23)  Brandon Larson vs. Penn State (2/24/24)  2. Malcolm Moore vs. Arizona State (5/21/24)  3. Malcolm Moore vs. #16 Oregon (4/19/24)  |
| Led Off Inning with a Home Run 2 Home Runs in an Inning A Grand Slam 2+ Grand Slam in a Game An Iniside-the-Park Grand Slam A Pinch-Hit Home Run An Inside-the-Park Home Run A Walk Off Home Run Home Run in First Career Game Home Run in First Stanford At Bat Home Run for First Career Hit Home Run for First Stanford Hit Home Run for First Stanford Hit   | Brock Jones at Utah (5/15/22)  Malcolm Moore (T4) vs. #6 Oregon State (5/22/24)  Malcolm Moore (T4) vs. #16 Oregon State (5/22/24)  Malcolm Moore vs. #16 Oregon (4/21/24)  2. Kody Huff vs. #17 Uc Irvine (6/5/21)  Sean Ratliff at Arizona State (4/6/07)  Gabe Springer (2-Run HR. B9) vs. USC (3/17/24)  Quinn Brodey vs. San Jose State (5/2/17)  y Reynolds (3-Run HR. B9). 5-3 vs. Washington State (4/5/24)  Malcolm Moore at Cal State Fullerton (2/17/23)  Malcolm Moore at Cal State Fullerton (2/17/23)  Brandon Larson vs. Penn State (2/24/24)  2. Malcolm Moore vs. Arizona State (5/21/24)  3. Malcolm Moore vs. #16 Oregon (4/19/24)  |
| Led Off Inning with a Home Run 2 Home Runs in an Inning A Grand Slam 2+ Grand Slams in a Game An Inside-the-Park Grand Slam A Pinch-Hit Home Run An Inside-the-Park Home Run An Walk-Off Home Run Brad Home Run in First Career Game Home Run in First Stanford At Bat Home Run for First Career Hit Home Run for First Stanford Hit Home Runs in Consecutive AB Home Runs in 3+ Consecutive AB  | Brock Jones at Utah (5/15/22)  Malcolm Moore (T4) vs. #6 Oregon State (5/22/24)  Malcolm Moore (T4) vs. Arizona State (5/22/24)  Malcolm Moore vs. #16 Oregon (4/21/24)  2. Kody Huff vs. #17 UC Irvine (6/5/21)  Sean Ratliff at Arizona State (4/6/07)  Gabe Springer (2-Run HR. B9) vs. USC (3/17/24)  Quinn Brodey vs. San Jose State (5/2/17)  y Reynolds (3-Run HR. B9). 5-3 vs. Washington State (4/5/24)  Malcolm Moore at Cal State Fullerton (2/17/23)  Malcolm Moore at Gal State Fullerton (2/17/23)  Malcolm Moore at Gal State Fullerton (2/17/23)  Brandon Larson vs. Penn State (2/24/24)  2. Malcolm Moore vs. #16 Oregon (4/19/24)  4. Andrew Daschbach vs. Cal Poly (5/14/19)   |
| Led Off Inning with a Home Run 2 Home Runs in an Inning A Grand Slam 2+ Grand Slams in a Game An Inside-the-Park Grand Slam A Pinch-Hit Home Run An Inside-the-Park Home Run  A Walk Off Home Run  Brad Home Run in First Career Game Home Run for First Career Hit Home Run for First Stanford At Bat Home Run for First Stanford Hit Home Run for First Stanford Hit Home Runs in Consecutive AB Home Runs in Sonsecutive AB   | Brock Jones at Utah (5/15/22)  Malcolm Moore (T4) vs. #6 Oregon State (5/22/24)  Malcolm Moore (T4) vs. Arizona State (5/22/24)  Malcolm Moore vs. #16 Oregon (4/21/24)  2. Kody Huff vs. #17 UC Irvine (6/5/21)  Sean Ratliff at Arizona State (4/6/07)  Gabe Springer (2-Run HR. 89) vs. USC (3/17/24)  Quinn Brodey vs. San Jose State (5/2/17)  y Revnolds (3-Run HR. 89). 5-3 vs. Washington State (4/5/24)  Malcolm Moore at Cal State Fullerton (2/17/23)  Malcolm Moore at Cal State Fullerton (2/17/23)  Malcolm Moore at Cal State Fullerton (2/17/23)  Brandon Larson vs. Penn State (2/24/24)  2. Malcolm Moore vs. Arizona State (5/21/24)  4. Andrew Daschbach vs. Cal Poly (5/14/19)  2. Malcolm Moore  |
| Led Off Inning with a Home Run 2 Home Runs in an Inning A Grand Slam 2+ Grand Slam in a Game An Inside-the-Park Grand Slam A Pinch-Hit Home Run An Inside-the-Park Home Run A Walk Off Home Run Brad Home Run in First Career Game Home Run in First Stanford At Bat Home Run for First Career Hit Home Run for First Stanford Hit Home Runs in Consecutive AB Home Runs in 3+ Consecutive AB Home Runs in 4+ Consecutive AB Home Runs in Consecutive Games  | Brock Jones at Utah (5/15/22)  Malcolm Moore (T4) vs. #6 Oregon State (5/2/2/4)  Malcolm Moore (T4) vs. #10 Oregon State (5/2/2/4)  Malcolm Moore (T4) vs. Arizona State (5/2/2/4)  Malcolm Moore vs. #16 Oregon (4/2/2/4)  2. Kody Huff vs. #17 UC Irvine (6/5/21)  Sean Ratliff at Arizona State (4/6/07)  Gabe Springer (2-Run HR. B9) vs. USC (3/77/24)  Quinn Brodey vs. San Jose State (5/2/17)  y Reynolds (3-Run HR. B9). 5-3 vs. Washington State (4/5/24)  Malcolm Moore at Cal State Fullerton (2/77/23)  Malcolm Moore at Cal State Fullerton (2/77/23)  Malcolm Moore at Cal State Fullerton (2/77/23)  Brandon Larson vs. Penn State (2/24/24)  2. Malcolm Moore vs. #16 Oregon (4/19/24)  4. Andrew Daschbach vs. Cal Poly (5/14/19)  2. Malcolm Moore vs. Arizona State (5/21/24)  2. Malcolm Moore vs. #6 Oregon State (5/22/24)  |
| Led Off Inning with a Home Run 2 Home Runs in an Inning A Grand Slam 2+ Grand Slams in a Game An Inside-the-Park Grand Slam A Pinch-Hit Home Run An Inside-the-Park Home Run An Walk-Off Home Run Brad Home Run in First Career Game Home Run in First Stanford At Bat Home Run for First Career Hit Home Run for First Stanford Hit Home Runs in Consecutive AB Home Runs in 3+ Consecutive AB  | Brock Jones at Utah (5/15/22)  Malcolm Moore (T4) vs. #6 Oregon State (5/22/24)  Malcolm Moore (T4) vs. #10 Oregon State (5/22/24)  Malcolm Moore (T4) vs. Arizona State (5/22/24)  Malcolm Moore vs. #16 Oregon (4/21/24)  2. Kody Huff vs. #17 UC Irvine (6/5/21)  Sean Ratliff at Arizona State (4/6/07)  Gabe Springer (2-Run HR. B9) vs. USC (3/17/24)  Quinn Brodey vs. San Jose State (5/2/17)  y Reynolds (3-Run HR. B9). 5-3 vs. Washington State (4/5/24)  Malcolm Moore at Cal State Fullerton (2/17/23)  Malcolm Moore at Cal State Fullerton (2/17/23)  Malcolm Moore at Cal State Fullerton (2/17/23)  Brandon Larson vs. Penn State (2/24/24)  2. Malcolm Moore vs. #16 Oregon (4/19/24)  4. Andrew Daschbach vs. Cal Poly (5/14/19)  2. Malcolm Moore  vs. Arizona State (5/21/24) & vs. #6 Oregon State (5/22/24)  3. Drew Bowser   |
| Led Off Inning with a Home Run 2 Home Runs in an Inning A Grand Slam 2+ Grand Slams in a Game An Inside the Park Grand Slam A Pinch-Hit Home Run An Inside the Park Home Run An Inside the Park Home Run Brad Home Run in First Career Game Home Run in First Stanford At Bat Home Run for First Career Hit Home Run for First Stanford Hit Home Runs in Consecutive AB Home Runs in 3+ Consecutive AB Home Runs in Consecutive Games Home Runs in Gonsecutive Games Home Runs in 3- Consecutive Games   | Brock Jones at Utah (5/15/22)  Malcolm Moore (T4) vs. #6 Oregon State (5/21/24)  Malcolm Moore (T4) vs. #6 Oregon State (5/21/24)  Malcolm Moore (T4) vs. Arizona State (5/21/24)  Alalcolm Moore vs. #16 Oregon (4/21/24)  2. Kody Huff vs. #17 Uc Irvine (6/5/21)  Sean Ratliff at Arizona State (4/6/07)  Gabe Springer (2-Run HR. B9) vs. USC (3/17/24)  Quinn Brodey vs. San Jose State (5/2/17)  y Reynolds (3-Run HR. B9). 5-3 vs. Washington State (4/5/24)  Malcolm Moore at Cal State Fullerton (2/17/23)  Malcolm Moore at Cal State Fullerton (2/17/23)  Malcolm Moore at Cal State Fullerton (2/17/23)  Brandon Larson vs. Penn State (2/24/24)  2. Malcolm Moore vs. #16 Oregon (4/19/24)  4. Andrew Daschbach vs. Cal Poly (5/14/19)  vs. Arizona State (5/21/24) & vs. #6 Oregon State (5/21/24)  ss. 3. Drew Bowsel  vs. Texas (6/10/23), vs. Texas (6/11/23) & vs. Texas (6/12/23)   |
| Led Off Inning with a Home Run 2 Home Runs in an Inning A Grand Slam 2+ Grand Slam in a Game An Inside-the-Park Grand Slam A Pinch-Hit Home Run An Inside-the-Park Home Run A Walk Off Home Run Brad Home Run in First Career Game Home Run in First Stanford At Bat Home Run for First Career Hit Home Run for First Stanford Hit Home Runs in Consecutive AB Home Runs in 3+ Consecutive AB Home Runs in 4+ Consecutive AB Home Runs in Consecutive Games  | Brock Jones at Utah (5/15/22)  Malcolm Moore (T4) vs. #6 Oregon State (5/22/24)  Malcolm Moore (T4) vs. Arizona State (5/22/24)  Malcolm Moore vs. #16 Oregon (4/21/24)  2, Kody Huff vs. #17 UC Irvine (6/5/21)  Sean Ratliff at Arizona State (4/6/07)  Gabe Springer (2-Run HR. B9) vs. USC (3/17/24)  Quinn Brodey vs. San Jose State (4/6/07)  Reynolds (3-Run HR. B9). 5-3 vs. Washington State (4/5/24)  Malcolm Moore at Cal State Fullerton (2/17/23)  Malcolm Moore at Cal State Fullerton (2/17/23)  Malcolm Moore at Cal State Fullerton (2/17/23)  Brandon Larson vs. Penn State (2/24/24)  2, Malcolm Moore vs. Arizona State (5/21/24)  3, Malcolm Moore vs. Arizona State (5/21/24)  4, Andrew Daschbach vs. Cal Poly (5/14/19)  vs. Arizona State (5/21/24) & vs. #6 Oregon State (5/22/24)  vs. Arizona State (5/21/24) & vs. #6 Oregon State (5/22/24)  vs. Texas (6/10/23), vs. Texas (6/11/23) & vs. Texas (6/10/23)  |
| Led Off Inning with a Home Run 2 Home Runs in an Inning A Grand Slam 2+ Grand Slams in a Game An Inside the Park Grand Slam A Pinch-Hit Home Run An Inside the Park Home Run An Inside the Park Home Run Brad Home Run in First Career Game Home Run in First Stanford At Bat Home Run for First Career Hit Home Run for First Stanford Hit Home Runs in Consecutive AB Home Runs in 3+ Consecutive AB Home Runs in Consecutive Games Home Runs in Gonsecutive Games Home Runs in 3- Consecutive Games   | Brock Jones at Utah (5/15/22)  Malcolm Moore (T4) vs. #6 Oregon State (5/22/24)  Malcolm Moore (T4) vs. Arizona State (5/22/24)  Malcolm Moore vs. #16 Oregon (4/21/24)  2. Kody Huff vs. #17 UC Irvine (6/5/21)  Sean Ratliff at Arizona State (4/6/07)  Gabe Springer (2-Run HR. 89) vs. USC (3/17/24)  Quinn Brodey vs. San Jose State (5/2/17)  y Revnolds (3-Run HR. 89), 5-3 vs. Washington State (4/5/24)  Malcolm Moore at Cal State Fullerton (2/17/23)  Malcolm Moore at Cal State Fullerton (2/17/23)  Malcolm Moore at Cal State Fullerton (2/17/23)  Brandon Larson vs. Penn State (2/24/24)  2. Malcolm Moore vs. Arizona State (2/24/24)  3. Malcolm Moore vs. #16 Oregon State (5/22/24)  4. Andrew Daschbach vs. Cal Poly (5/14/19)  vs. Arizona State (5/21/24) & vs. #6 Oregon State (5/22/24)  vs. Texas (6/10/23), vs. Texas (6/11/23) & vs. Texas (6/10/23)  vs. #13 Texas State (6/6/22), vs. #13 Texas State (6/6/22)  |
| Led Off Inning with a Home Run 2 Home Runs in an Inning A Grand Slam 2+ Grand Slams in a Game An Inside-the-Park Grand Slam A Pinch-Hit Home Run An Inside-the-Park Home Run A Walk Off Home Run Brad Home Run in First Career Game Home Run in First Stanford At Bat Home Run for First Career Hit Home Run for First Stanford Hit Home Runs in Consecutive AB Home Runs in 3+ Consecutive AB Home Runs in 4+ Consecutive Games Home Runs in 3- Consecutive Games   | Brock Jones at Utah (5/15/22)  Malcolm Moore (T4) vs. #6 Oregon State (5/22/24)  Malcolm Moore (T4) vs. #16 Oregon State (5/22/24)  Malcolm Moore vs. #16 Oregon (4/21/24)  2. Kody Huff vs. #17 UC Irvine (6/5/21)  Sean Ratliff at Arizona State (4/6/07)  Gabe Springer (2-Run HR. 89) vs. USC (3/17/24)  Quinn Brodey vs. San Jose State (5/217)  y Reynolds (3-Run HR. 89), 5-3 vs. Washington State (4/5/24)  Malcolm Moore at Cal State Fullerton (2/17/23)  Brandon Larson vs. Penn State (2/24/24)  2. Malcolm Moore vs. #16 Oregon (4/19/24)  4. Andrew Daschbach vs. Cal Poly (5/14/19)  2. Malcolm Moore vs. #16 Oregon State (5/22/24)  ss. J. Drew Bowser vs. Texas (6/10/23), vs. Texas (6/11/23) & vs. Texas (6/10/23), vs. Texas (6/11/22), vs. #13 Texas State (6/12/22), vs. #13 Texas State (6/12/22), vs. #13 Texas State (6/12/22), vs. Connecticut (6/12/22)  |
| Led Off Inning with a Home Run 2 Home Runs in an Inning A Grand Slam 2+ Grand Slams in a Game An Inside the Park Grand Slam A Pinch-Hit Home Run An Inside the Park Home Run An Inside the Park Home Run Brad Home Run in First Career Game Home Run in First Stanford At Bat Home Run for First Career Hit Home Run for First Stanford Hit Home Runs in Consecutive AB Home Runs in 3+ Consecutive AB Home Runs in Consecutive Games Home Runs in Gonsecutive Games Home Runs in 3- Consecutive Games   | Brock Jones at Utah (5/15/22)  Malcolm Moore (T4) vs. #6 Oregon State (5/2/24)  Malcolm Moore (T4) vs. #16 Oregon State (5/2/24)  Malcolm Moore (T4) vs. Arizona State (5/2/24)  Malcolm Moore vs. #16 Oregon (4/2/24)  2. Kody Huff vs. #17 UC Irvine (6/5/21)  Sean Ratliff at Arizona State (4/6/07)  Gabe Springer (2-Run HR. B9) vs. USC (3/71/24)  Quinn Brodey vs. San Jose State (5/2/17)  y Reynolds (3-Run HR. B9). 5-3 vs. Washington State (4/6/24)  Malcolm Moore at Cal State Fullerton (2/71/23)  Malcolm Moore at Cal State Fullerton (2/71/23)  Malcolm Moore at Cal State Fullerton (2/71/23)  Brandon Larson vs. Penn State (2/24/24)  2. Malcolm Moore vs. #16 Oregon (4/19/24)  4. Andrew Daschbach vs. Cal Poly (5/14/19)  2. Malcolm Moore vs. #16 Oregon State (5/22/24)  3. Malcolm Moore vs. #16 Oregon State (5/22/24)  4. Andrew Daschbach vs. Cal Poly (5/14/19)  vs. Arizona State (5/21/24) & vs. #6 Oregon State (5/22/24)  vs. Texas (6/10/23), vs. Texas (6/11/23) & vs. Texas (6/12/23)  vs. Texas State (6/5/22), vs. #13 Texas State (6/6/22)  vs. #13 Texas State (6/5/22), vs. #13 Texas State (6/6/22)  vs. Connecticut (6/71/22) & vs. Connecticut (6/71/22)  |
| Led Off Inning with a Home Run 2 Home Runs in an Inning A Grand Slam 2+ Grand Slams in a Game An Inside-the-Park Grand Slam A Pinch-Hit Home Run An Inside-the-Park Home Run An Inside-the-Park Home Run Brad Home Run in First Career Game Home Run in First Stanford At Bat Home Run for First Career Hit Home Run for First Stanford Hit Home Runs in Consecutive AB Home Runs in 3+ Consecutive AB Home Runs in 3+ Consecutive Games Home Runs in 5+ Consecutive Games Home Runs in 5+ Consecutive Games   | Brock Jones at Utah (5/15/22)  Malcolm Moore (T4) vs. #6 Oregon State (5/22/24)  Malcolm Moore (T4) vs. #16 Oregon State (5/22/24)  Malcolm Moore vs. #16 Oregon (4/21/24)  2. Kody Huff vs. #17 UC Irvine (6/5/21)  Sean Ratliff at Arizona State (4/6/07)  Sean Ratliff at Arizona State (4/6/07)  Gabe Springer (2-Run HR. B9) vs. USC (3/17/24)  Quinn Brodey vs. San Jose State (5/2/17)  y Reynolds (3-Run HR. B9). 5-3 vs. Washington State (4/5/24)  Malcolm Moore at Cal State Fullerton (2/17/23)  Malcolm Moore at Cal State Fullerton (2/17/23)  Malcolm Moore at Cal State Fullerton (2/17/23)  Brandon Larson vs. Penn State (2/24/24)  2. Malcolm Moore vs. #16 Oregon (4/19/24)  4. Andrew Daschbach vs. Cal Poly (5/14/19)  2. Malcolm Moore vs. #16 Oregon (4/19/24)  4. Andrew Daschbach vs. Cal Poly (5/14/19)  2. Malcolm Moore vs. #16 Oregon State (5/22/24)  3. Drew Bowser vs. Frasa (6/10/23), vs. Texas (6/12/23)  vs. Texas (6/10/23), vs. Texas (6/17/23) & vs. Texas (6/12/23)  vs. #13 Texas State (6/5/22), vs. #13 Texas State (6/6/22)  vs. Connecticut (6/11/22) & vs. Connecticut (6/12/22)  et at Utah (5/15/22), at Santa Clara (5/17/22), vs. Usc. (5/19/22)  |
| Led Off Inning with a Home Run 2 Home Runs in an Inning A Grand Slam 2+ Grand Slams in a Game An Inside-the-Park Grand Slam A Pinch-Hit Home Run An Inside-the-Park Home Run An Inside-the-Park Home Run An Walk-Off Home Run Brad Home Run in First Career Game Home Run in First Stanford At Bat Home Run for First Career Hit Home Runs in Consecutive AB Home Runs in 3+ Consecutive AB Home Runs in 3+ Consecutive Games Home Runs in 3+ Consecutive Games Home Runs in 3+ Consecutive Games Home Runs in 3+ Consecutive Game Home Runs in 5+ Consecutive Game Home Runs in 5+ Consecutive Game   | Brock Jones at Utah (5/15/22)  Malcolm Moore (T4) vs. #6 Dregon State (5/22/24)  Malcolm Moore (T4) vs. Arizona State (5/22/24)  Malcolm Moore vs. #16 Dregon (4/21/24)  2. Kody Huff vs. #17 UC Irvine (6/5/21)  Sean Ratliff at Arizona State (4/6/07)  Gabe Springer (2-Run HR. B9) vs. USC (3/17/24)  Quinn Brodey vs. San Jose State (4/6/07)  Reynolds (3-Run HR. B9). 5-3 vs. Washington State (4/5/24)  Malcolm Moore at Cal State Fullerton (2/17/23)  Malcolm Moore at Cal State Fullerton (2/17/23)  Malcolm Moore at Gal State Fullerton (2/17/23)  Brandon Larson vs. Penn State (2/24/24)  2. Malcolm Moore vs. Arizona State (5/21/24)  3. Malcolm Moore vs. Arizona State (5/21/24)  4. Andrew Daschbach vs. Cal Poly (5/14/19)  4. Andrew Daschbach vs. Cal Poly (5/14/19)  vs. Arizona State (5/21/24) & vs. #6 Oregon State (5/22/24)  ss vs. Texas (6/10/23), vs. Texas (6/11/23) & vs. Texas (6/10/22)  vs. Connecticut (6/11/22) & vs. Connecticut (6/17/22)  vs. Connecticut (6/17/22) & vs. Connecticut (6/17/22)  usc (5/20/22), vs. USC (5/21/22) & vs. Arizona State (May 25)   |
| Led Off Inning with a Home Run 2 Home Runs in an Inning A Grand Slam 2+ Grand Slams in a Game An Inside-the-Park Grand Slam A Pinch-Hit Home Run An Inside-the-Park Home Run An Inside-the-Park Home Run A Walk-Off Home Run Brad Home Run in First Career Game Home Run in First Stanford At Bat Home Run for First Career Hit Home Run for First Stanford Hit Home Runs in 3+ Consecutive AB Home Runs in 3+ Consecutive Games Home Runs in 3+ Consecutive Games Home Runs in 3+ Consecutive Games Home Runs in 5+ Consecutive Game Home Runs in 5+ Consecutive Game   | Brock Jones at Utah (5/15/22)  Malcolm Moore (T4) vs. #6 Oregon State (5/22/24)  Malcolm Moore (T4) vs. Arizona State (5/22/24)  Malcolm Moore (T4) vs. Arizona State (5/22/24)  Malcolm Moore vs. #16 Oregon (4/21/24)  2. Kody Huff vs. #17 UC Irvine (6/5/21)  Sean Ratliff at Arizona State (4/6/07)  Gabe Springer (2-Run HR. B9) vs. USC (3/17/24)  Quinn Brodey vs. San Jose State (5/27/7)  y Revnolds (3-Run HR. B9). 5-3 vs. Washington State (4/5/24)  Malcolm Moore at Cal State Fullerton (2/17/23)  Malcolm Moore at Cal State Fullerton (2/17/23)  Malcolm Moore at Cal State Fullerton (2/17/23)  Brandon Larson vs. Penn State (2/24/24)  2. Malcolm Moore vs. #16 Oregon State (5/22/24)  3. Malcolm Moore vs. #16 Oregon State (5/22/24)  4. Andrew Daschbach vs. Cal Poly (5/14/19)  vs. Texas (6/10/23), vs. Texas (6/11/23) & vs. Texas (6/12/23)  vs. Texas (6/10/23), vs. Texas (6/11/23) & vs. Texas State (6/6/22)  vs. Connecticut (6/11/22) & vs. Connecticut (6/12/22)  vs. Connecticut (6/11/22) & vs. Arizona State (May 25)  st Utah (5/15/22), at Santa Clara (5/17/22), vs. USC (5/29/22), us. USC (5/21/22), vs. Arizona State (May 25)  st Second State (5/5/2/22), vs. Arizona State (May 25)  st Usta (5/15/22), us. USC (5/21/22) & vs. Arizona State (May 25)  st Second State (5/5/2/22), vs. Arizona State (May 25)  st Usta (5/15/22), us. USC (5/21/22) & vs. Arizona State (May 25)  st Second State (5/5/2/22), vs. Arizona State (May 25)  st Second State (5/5/2/22), vs. Arizona State (May 25)  st Second State (5/5/2/22), vs. Arizona State (May 25)  st Second State (5/5/2/22), vs. Arizona State (May 25)  st Second State (5/5/2/22), vs. Arizona State (May 25)  st Second State (5/5/2/22), vs. Arizona State (May 25)  st Second State (5/5/2/22), vs. Arizona State (May 25)  st Second State (5/5/2/2), vs. Arizona State (May 25)  st Second State (5/5/2/22), vs. Arizona State (May 25)  st Second State (5/5/2/22), vs. Arizona State (May 25)  st Second State (5/5/2/22), vs. Arizona State (May 25)  st Second State (5/5/2/22), vs. Arizona State (May 25 |
| Led Off Inning with a Home Run 2 Home Runs in an Inning A Grand Slam 2+ Grand Slam in a Game An Inside-the-Park Grand Slam A Pinch-Hit Home Run An Inside-the-Park Home Run An Inside-the-Park Home Run A Walk Off Home Run Brad Home Run in First Stanford At Bat Home Run in First Stanford At Bat Home Run for First Career Hit Home Run for First Stanford Hit Home Runs in 2+ Consecutive AB Home Runs in 3+ Consecutive Games Home Runs in 5+ Consecutive Games Home Runs in 5+ Consecutive Games Home Runs in 5+ Consecutive Games Home Runs in 6+ Consecutive Games Games Runs in 6+ Consecutive Games Games Runs in 6+ Consecutive Games Game | Brock Jones at Utah (5/15/22)  Malcolm Moore (T4) vs. #6 Oregon State (5/22/24)  Malcolm Moore (T4) vs. #16 Oregon State (5/22/24)  Malcolm Moore (T4) vs. Arizona State (5/22/24)  Malcolm Moore vs. #16 Oregon (4/21/24)  2. Kody Huff vs. #17 UC Irvine (6/5/21)  Sean Ratliff at Arizona State (4/6/07)  Gabe Springer (2-Run HR. B9) vs. USC (3/17/24)  Quinn Brodey vs. San Jose State (4/6/07)  y Revnolds (3-Run HR. B9), 5-3 vs. Washington State (4/5/24)  Malcolm Moore at Cal State Fullerton (2/17/23)  Brandon Larson vs. Penn State (2/24/24)  2. Malcolm Moore vs. Arizona State (5/21/24)  3. Malcolm Moore vs. #16 Oregon State (5/21/24)  4. Andrew Daschbach vs. Cal Poly (5/14/19)  vs. Arizona State (5/21/24) & vs. #6 Oregon State (5/22/24)  vs. Texas (6/10/23), vs. Texas (6/11/23) & vs. Texas (6/12/23)  ss.  |
| Led Off Inning with a Home Run 2 Home Runs in an Inning A Grand Slam 2+ Grand Slam in a Game An Inside-the-Park Grand Slam A Pinch-Hit Home Run An Inside-the-Park Home Run An Inside-the-Park Home Run A Walk Off Home Run Brad Home Run in First Stanford At Bat Home Run in First Stanford At Bat Home Run for First Career Hit Home Run for First Stanford Hit Home Runs in 2+ Consecutive AB Home Runs in 3+ Consecutive Games Home Runs in 5+ Consecutive Games Home Runs in 5+ Consecutive Games Home Runs in 5+ Consecutive Games Home Runs in 6+ Consecutive Games Games Runs in 6+ Consecutive Games Games Runs in 6+ Consecutive Games Game | Brock Jones at Utah (5/15/22)  Malcolm Moore (T4) vs. #6 Dregon State (5/22/24)  Malcolm Moore (T4) vs. #16 Dregon State (5/22/24)  Malcolm Moore vs. #16 Dregon (4/21/24)  2. Kody Huff vs. #17 UC Irvine (6/5/21)  Sean Ratliff at Arizona State (4/6/07)  Gabe Springer (2-Run HR. 89) vs. USC (3/17/24)  Quinn Brodey vs. San Jose State (5/21/7)  y Revnolds (3-Run HR. 89), 5-3 vs. Washington State (4/5/24)  Malcolm Moore at Cal State Fullerton (2/17/23)  Brandon Larson vs. Penn State (2/24/24)  2. Malcolm Moore vs. #16 Dregon (4/19/24)  4. Andrew Daschbach vs. Cal Poly (5/14/19)  2. Malcolm Moore vs. #16 Dregon State (5/22/24)  4. Andrew Daschbach vs. Cal Poly (5/14/19)  vs. Texas (6/10/23), vs. Texas (6/11/23) & vs. Texas (6/12/23)  vs. Texas State (6/5/22), vs. #13 Texas State (6/6/22)  vs. Connecticut (6/11/22) & vs. Connecticut (6/12/22)  vs. Conn |
| Led Off Inning with a Home Run 2 Home Runs in an Inning A Grand Slam 2+ Grand Slam in a Game An Inside-the-Park Grand Slam A Pinch-Hit Home Run An Inside-the-Park Home Run An Inside-the-Park Home Run A Walk Off Home Run in First Career Game Home Run in First Stanford At Bat Home Run for First Stanford At Bat Home Run for First Stanford Hit Home Runs in 3+ Consecutive AB Home Runs in 3+ Consecutive Games Home Runs in 3+ Consecutive Games Home Runs in 5+ Consecutive Games Home Runs in 6+ Consecutive Games Land Runs Runs In 6+ Consecutive Games Land Runs Runs Runs Runs Runs Runs Runs Runs                           | Brock Jones at Utah (5/15/22)  Malcolm Moore (T4) vs. #6 Dregon State (5/22/24)  Malcolm Moore (T4) vs. #16 Dregon State (5/22/24)  Malcolm Moore (T4) vs. Arizona State (5/22/24)  Malcolm Moore vs. #16 Dregon (4/21/24)  2. Kody Huff vs. #17 UC Irvine (6/5/21)  Sean Ratliff at Arizona State (4/6/07)  Gabe Springer (2-Run HR. 89) vs. USC (3/17/24)  Quinn Brodey vs. San Jose State (5/21/7)  y Reynolds (3-Run HR. 89), 5-3 vs. Washington State (4/5/24)  Malcolm Moore at Cal State Fullerton (2/17/23)  Malcolm Moore at Cal State Fullerton (2/17/23)  Malcolm Moore at Cal State Fullerton (2/17/23)  Brandon Larson vs. Penn State (2/24/24)  2. Malcolm Moore vs. #16 Dregon (4/19/24)  4. Andrew Daschbach vs. Cal Poly (5/14/19)  2. Malcolm Moore vs. #16 Dregon State (5/22/24)  3. Malcolm Moore vs. #16 Dregon State (5/22/24)  4. Andrew Daschbach vs. Cal Poly (5/14/19)  2. Malcolm Moore vs. #16 Dregon State (5/22/24)  3. Drew Bowser vs. Fexas (6/10/23), vs. Texas (6/11/23) & vs. Texas (6/12/23)  vs. Texas (6/10/23), vs. Texas (6/11/23) & vs. Texas (6/12/23)  vs. #13 Texas State (6/5/22), vs. #13 Texas State (6/6/22)  vs. #13 Texas State (6/5/22), vs. #13 Texas State (6/6/22)  vs. #13 Texas State (6/5/22), vs. #13 Texas State (6/6/22)  vs. #13 Texas State (6/5/22), vs. #13 Texas State (6/6/22)  vs. #13 Texas State (6/5/22), vs. #13 Texas State (6/6/22)  vs. #13 Texas State (6/5/22), vs. #13 Texas State (6/6/22)  vs. #14 Utah (5/15/22), at Santa Clara (5/17/22), vs. USC (5/79/22)  USC (5/20/22), vs. USC (5/21/22) & vs. Arizona State (May 25)  at Utah (5/15/22), at Santa Clara (5/17/22), vs. USC (5/79/22)  USC (5/20/22), vs. USC (5/21/22) & vs. Arizona State (May 25)   |
| Led Off Inning with a Home Run 2 Home Runs in an Inning A Grand Slam 2+ Grand Slams in a Game An Inside-the-Park Grand Slam A Pinch-Hit Home Run An Inside-the-Park Home Run An Inside-the-Park Home Run Brad Home Run in First Career Game Home Run in First Stanford At Bat Home Run for First Career Hit Home Run for First Stanford Hit Home Runs in 2+ Consecutive AB Home Runs in 3+ Consecutive Games Home Runs in 3+ Consecutive Games Home Runs in 5+ Consecutive Game Home Runs in 5+ Consecutive Game Home Runs in 5+ Consecutive Game Home Runs in 6+ Consecutive Game Home Runs in 6+ Consecutive Game Home Runs in 6+ Consecutive Game Vs.   | Brock Jones at Utah (5/15/22)  Malcolm Moore (T4) vs. #6 Oregon State (5/22/24)  Malcolm Moore (T4) vs. Arizona State (5/22/24)  Malcolm Moore vs. #16 Oregon (4/21/24)  Alloom Moore vs. #16 Oregon (4/21/24)  2. Kody Huff vs. #17 UC Irvine (6/5/21)  Sean Ratliff at Arizona State (4/6/07)  Gabe Springer (2-Run HR. B9) vs. USC (3/17/24)  Quinn Brodey vs. San Jose State (4/6/07)  Gabe Springer (2-Run HR. B9) vs. USC (3/17/24)  Quinn Brodey vs. San Jose State (4/5/21)  Alloolm Moore at Cal State Fullerton (2/17/23)  Malcolm Moore at Cal State Fullerton (2/17/23)  Malcolm Moore at Cal State Fullerton (2/17/23)  Malcolm Moore at Cal State Fullerton (2/17/23)  Brandon Larson vs. Penn State (2/24/24)  2. Malcolm Moore vs. Arizona State (5/21/24)  3. Malcolm Moore vs. Arizona State (5/21/24)  4. Andrew Daschbach vs. Cal Poly (5/14/19)  vs. Arizona State (5/21/24) & vs. #6 Oregon State (5/22/24)  ss J. Drew Bowser  vs. Texas (6/10/23), vs. Texas (6/11/23) & vs. Texas (6/12/23)  vs. Connecticut (6/11/22) & vs. Connecticut (6/12/22)  vs. Connecticut (6/11/22) & vs. Connecticut (6/12/22)  usc (5/20/22), vs. USC (5/21/22) & vs. Arizona State (May 25)  3. Cort MacDonald at UCLA (5/18/24)  3. Cort MacDonald at UCLA (5/18/24)  |
| Led Off Inning with a Home Run 2 Home Runs in an Inning A Grand Slam 2+ Grand Slams in a Game An Inside-the-Park Grand Slam A Pinch-Hit Home Run An Inside-the-Park Home Run An Inside-the-Park Home Run Brad Home Run in First Career Game Home Run in First Stanford At Bat Home Run for First Career Hit Home Run for First Stanford Hit Home Runs in 3+ Consecutive AB Home Runs in 3+ Consecutive Games Home Runs in 3+ Consecutive Games Home Runs in 3+ Consecutive Games Home Runs in 5+ Consecutive Games Home Runs in 5+ Consecutive Games Home Runs in 6+ Consecutive Games Ws.   | Brock Jones at Utlah (5/15/22)  Malcolm Moore (T4) vs. #6 Oregon State (5/22/24)  Malcolm Moore (T4) vs. Arizona State (5/22/24)  Malcolm Moore vs. #16 Oregon (4/21/24)  2. Kody Huff vs. #17 UC Irvine (6/5/21)  Sean Ratliff at Arizona State (4/6/07)  Gabe Springer (2-Run HR. B9) vs. USC (3/17/24)  Quinn Brodey vs. San Jose State (4/6/07)  Gabe Springer (2-Run HR. B9) vs. USC (3/17/24)  Quinn Brodey vs. San Jose State (5/2/17)  y Reynolds (3-Run HR. B9), 5-3 vs. Washington State (4/5/24)  Malcolm Moore at Cal State Fullerton (2/17/23)  Malcolm Moore at Cal State Fullerton (2/17/23)  Malcolm Moore at Cal State Fullerton (2/17/23)  Brandon Larson vs. Penn State (2/24/24)  2. Malcolm Moore vs. Arizona State (5/21/24)  3. Malcolm Moore vs. #16 Oregon State (5/22/24)  4. Andrew Daschbach vs. Cal Poly (5/14/19)  2. Malcolm Moore vs. Arizona State (5/22/24)  3. Drew Bowser  vs. Arizona State (5/21/24) & vs. #6 Oregon State (5/22/24)  sv. Texas (6/10/23), vs. Texas (6/11/23) & vs. Texas (6/6/22)  vs. Connecticut (6/11/22) & vs. Connecticut (6/12/22)  vs. Connecticut (6/11/22) & vs. Connecticut (6/19/22)  vs. Connecticut (6/11/22) & vs. Arizona State (May 25)  3. Cort MacDonald at UCLA (5/18/24)  4. Braden Montgomery at Oklahoma (3/30/23)  4. Braden Montgomery at Oklahoma (3/30/23)   |
| Led Off Inning with a Home Run 2 Home Runs in an Inning A Grand Slam 2+ Grand Slams in a Game An Inside-the-Park Grand Slam A Pinch-Hit Home Run An Inside-the-Park Home Run An Inside-the-Park Home Run A Walk-Off Home Run Brad Home Run in First Career Game Home Run in First Stanford At Bat Home Run for First Career Hit Home Run for First Stanford Hit Home Runs in 3+ Consecutive AB Home Runs in 3+ Consecutive Games Home Runs in 3+ Consecutive Games Home Runs in 5+ Consecutive Game Home Runs in 5+ Consecutive Game Home Runs in 5+ Consecutive Game Home Runs in 6+ Consecutive Game Home Runs in 6+ Consecutive Game Home Runs in 6+ Consecutive Game Vs.  3+ Walks 4+ Walks 5+ Walks   | Brock Jones at Utah (5/15/22) Malcolm Moore (T4) vs. #6 Oregon State (5/22/24) Malcolm Moore (T4) vs. #16 Oregon State (5/22/24) Malcolm Moore (T4) vs. Arizona State (5/22/24) Malcolm Moore vs. #16 Oregon (4/21/24) 2. Kody Huff vs. #17 UC Irvine (6/5/21) Sean Ratliff at Arizona State (4/6/07) Gabe Springer (2-Run HR. B9) vs. USC (3/17/24) Quinn Brodey vs. San Jose State (5/27/7) y Revnolds (3-Run HR. B9). 5-3 vs. Washington State (4/6/07) y Revnolds (3-Run HR. B9). 5-3 vs. Washington State (4/6/24) Malcolm Moore at Cal State Fullerton (2/17/23) Malcolm Moore at Cal State Fullerton (2/17/23) Malcolm Moore at Cal State Fullerton (2/17/23) Brandon Larson vs. Penn State (2/24/24) 2. Malcolm Moore vs. Arizona State (5/21/24) 3. Malcolm Moore vs. #16 Oregon State (5/21/24) 4. Andrew Daschbach vs. Cal Poly (5/14/19) vs. Arizona State (5/21/24) & vs. #6 Oregon State (5/22/24) ss. 3. Drew Bowser vs. Texas (6/10/23), vs. Texas (6/11/23) & vs. Texas (6/6/22) vs. Connecticut (6/11/22) & vs. Connecticut (6/12/22) ss. 6. Brock Jones at Utah (5/15/22), at Santa Clara (5/17/22), vs. USC (5/19/22) uSC (5/20/22), vs. USC (5/21/22) & vs. Arizona State (May 25) 3. Cort MacDonald at UCLA (5/18/24) 4. Braden Montgomery at Oklahoma (3/30/23) 6. Carson Greene vs. 6CU (2/28/20)  |
| Led Off Inning with a Home Run 2 Home Runs in an Inning A Grand Slam 2+ Grand Slams in a Game An Inside-the-Park Grand Slam A Pinch-Hit Home Run An Inside-the-Park Home Run An Inside-the-Park Home Run Brad Home Run in First Career Game Home Run in First Stanford At Bat Home Run for First Career Hit Home Run for First Stanford Hit Home Runs in 3+ Consecutive AB Home Runs in 3+ Consecutive Games Home Runs in 3+ Consecutive Games Home Runs in 3+ Consecutive Games Home Runs in 5+ Consecutive Games Home Runs in 5+ Consecutive Games Home Runs in 6+ Consecutive Games Ws.   | Brock Jones at Utah (5/15/22)  Malcolm Moore (T4) vs. #6 Oregon State (5/22/24)  Malcolm Moore (T4) vs. #16 Oregon State (5/22/24)  Malcolm Moore vs. #16 Oregon (4/21/24)  2. Kody Huff vs. #17 UC Irvine (6/5/21)  Sean Ratliff at Arizona State (4/6/07)  Gabe Springer (2-Run HR. 89) vs. USC (3/17/24)  Quinn Brodey vs. San Jose State (4/6/07)  Gabe Springer (2-Run HR. 89) vs. USC (3/17/24)  Quinn Brodey vs. San Jose State (4/6/07)  A Revnolds (3-Run HR. 89). 5-3 vs. Washington State (4/5/24)  Malcolm Moore at Cal State Fullerton (2/17/23)  Malcolm Moore at Cal State Fullerton (2/17/23)  Malcolm Moore at Cal State Fullerton (2/17/23)  Brandon Larson vs. Penn State (2/24/24)  2. Malcolm Moore vs. Arizona State (5/21/24)  3. Malcolm Moore vs. #16 Oregon (4/19/24)  4. Andrew Daschbach vs. Cal Poly (5/14/19)  2. Malcolm Moore vs. Arizona State (5/21/24) & vs. #6 Oregon State (5/22/24)  ss. 3. Drew Bowser vs. Texas (6/10/23), vs. Texas (6/11/23) & vs. Texas (6/6/22)  vs. Connecticut (6/11/22) & vs. Connecticut (6/12/22)  vs. Connecticut (6/11/22) & vs. Connecticut (6/12/22)  usc (5/20/22), vs. USC (5/21/22) & vs. Arizona State (May 25)  3. Cort MacDonald at UCLA (5/18/24)  4. Braden Montgomery at Oklahoma (3/30/23)  6. Carson Greene vs. 6CU (2/28/20)  |
| Led Off Inning with a Home Run 2 Home Runs in an Inning A Grand Slam 24 Grand Slam in a Game An Inside-the-Park Grand Slam A Pinch-Hit Home Run An Inside-the-Park Home Run An Inside-the-Park Home Run A Walk Off Home Run in First Stanford At Bat Home Run in First Stanford At Bat Home Run for First Career Hit Home Run for First Stanford Hit Home Runs in 34 Consecutive AB Home Runs in 34 Consecutive Games Home Runs in 54 Consecutive Games Home Runs in 54 Consecutive Games Home Runs in 55 Consecutive Games Home Runs in 56 Consecutive Games Home Runs in 66 Consecutive Games Home Runs in 67 Consecutive Games Home Runs in 68 Consecutive Games Home Run | Brock Jones at Utah (5/15/22)  Malcolm Moore (T4) vs. #6 Dregon State (5/22/24)  Malcolm Moore (T4) vs. #16 Dregon State (5/22/24)  Malcolm Moore vs. #16 Dregon (4/21/24)  2. Kody Huff vs. #17 UC Irvine (6/5/21)  Sean Ratliff at Arizona State (4/6/07)  Sean Ratliff at Arizona State (4/6/07)  Gabe Springer (2-Run HR. 89) vs. USC (3/17/24)  Quinn Brodey vs. San Jose State (5/2/17)  y Reynolds (3-Run HR. 89), 5-3 vs. Washington State (4/5/24)  Malcolm Moore at Cal State Fullerton (2/17/23)  Malcolm Moore at Cal State Fullerton (2/17/23)  Malcolm Moore at Cal State Fullerton (2/17/23)  Brandon Larson vs. Penn State (2/24/24)  2. Malcolm Moore vs. #16 Dregon (4/19/24)  4. Andrew Daschbach vs. Cal Poly (5/14/19)  2. Malcolm Moore vs. #16 Dregon State (5/22/24)  4. Andrew Daschbach vs. Cal Poly (5/14/19)  vs. Arizona State (5/21/24) & vs. #6 Dregon State (5/22/24)  vs. Texas (6/10/23), vs. Texas (6/11/23) & vs. Fexas (6/12/23)  vs. Texas (6/10/23), vs. Texas (6/11/23) & vs. Connecticut (6/11/22)  vs. Connecticut (6/11/22) & vs. Connecticut (6/12/22)  vs. Connecticut (6/11/22) & vs. Connecticut (6/12/22)  usc (5/20/22), vs. Usc (5/21/22) & vs. Arizona State (May 25)  3. Cort MacDonald at UCLA (5/18/24)  4. Braden Montgomery at Oklahoma (3/30/23)  6. Carson Greene vs. GCU (2/28/20)  6. Carson Greene vs. GCU (2/28/20)  |
| Led Off Inning with a Home Run 2 Home Runs in an Inning A Grand Slam 2+ Grand Slams in a Game An Inside-the-Park Grand Slam A Pinch-Hit Home Run An Inside-the-Park Home Run Brad Home Run in First Stanford At Bat Home Run for First Career Hit Home Run for First Career Hit Home Runs in Consecutive AB Home Runs in 3+ Consecutive Games Home Runs in 3+ Consecutive Games Home Runs in 5+ Consecutive Games Home Runs in 5+ Consecutive Games Home Runs in 6+ Consecutive Games Runs in 6+ Consecutive Gam | Brock Jones at Utah (5/15/22) Malcolm Moore (T4) vs. #6 Oregon State (5/22/24) Malcolm Moore (T4) vs. Arizona State (5/22/24) Malcolm Moore vs. #16 Oregon (4/21/24) Allcolm Moore vs. #16 Oregon (4/21/24) 2. Kody Huff vs. #17 UC Irvine (6/5/21) Sean Ratliff at Arizona State (4/6/07) Gabe Springer (2-Run HR. B9) vs. USC (3/17/24)  Quinn Brodey vs. San Jose State (4/6/07) Gabe Springer (2-Run HR. B9) vs. USC (3/17/24)  Quinn Brodey vs. San Jose State (4/5/21)  Quinn Brodey vs. San Jose State (5/2/17) y Reynolds (3-Run HR. B9). 5-3 vs. Washington State (4/5/24)  Malcolm Moore at Cal State Fullerton (2/17/23) Malcolm Moore at Cal State Fullerton (2/17/23) Malcolm Moore at Cal State Fullerton (2/17/23) Brandon Larson vs. Penn State (2/24/24)  2. Malcolm Moore vs. Arizona State (5/21/24) 3. Malcolm Moore vs. Arizona State (5/21/24) 4. Andrew Daschbach vs. Cal Poly (5/14/19) 4. Andrew Daschbach vs. Cal Poly (5/14/19)  vs. Arizona State (5/21/24) & vs. #6 Oregon State (5/22/24) iss 3. Drew Bowser vs. Texas (6/10/23), vs. Texas (6/11/23) & vs. Texas (6/10/23) vs. Connecticut (6/11/22) & vs. Connecticut (6/11/22) usc Connecticut (6/11/22) & vs. Connecticut (6/12/22) usc (5/20/22), vs. Usc (5/21/22) & vs. Arizona State (May 25) ss 6. Brock Jones at Utah (5/15/22), at Santa Clara (5/17/22), vs. Usc (5/19/22) usc (5/20/22), vs. Usc (5/21/22) & vs. Arizona State (May 25) 3. Cort MacDonald at UCLA (5/18/24) 4. Braden Montopmery at Oklahoma (3/30/23) 6. Carson Greene vs. GCU (2/28/20) 6. Carson Greene vs. GCU (2/28/20) 6. Carson Greene vs. GCU (2/28/20)   |
| Led Off Inning with a Home Run 2 Home Runs in an Inning A Grand Slam 2+ Grand Slams in a Game An Inside the Park Grand Slam A Pinch-Hit Home Run An Inside the Park Home Run An Inside the Park Home Run Brad Home Run in First Career Game Home Run in First Stanford At Bat Home Run for First Career Hit Home Run for First Stanford Hit Home Runs in 3+ Consecutive AB Home Runs in 3+ Consecutive Games Home Runs in 3+ Consecutive Games Home Runs in 5+ Consecutive Games Home Runs in 5+ Consecutive Games Home Runs in 6+ C | Brock Jones at Utah (5/15/22)  Malcolm Moore (T4) vs. #6 Oregon State (5/22/24)  Malcolm Moore (T4) vs. Arizona State (5/22/24)  Malcolm Moore vs. #16 Oregon (4/21/24)  2. Kody Huff vs. #17 UC Irvine (6/5/21)  Sean Ratliff at Arizona State (4/6/07)  Gabe Springer (2-Run HR. B9) vs. USC (3/17/24)  Quinn Brodey vs. San Jose State (4/6/07)  Gabe Springer (2-Run HR. B9) vs. USC (3/17/24)  Quinn Brodey vs. San Jose State (5/2/17)  y Reynolds (3-Run HR. B9), 5-3 vs. Washington State (4/5/24)  Malcolm Moore at Cal State Fullerton (2/17/23)  Malcolm Moore at Cal State Fullerton (2/17/23)  Malcolm Moore at Cal State Fullerton (2/17/23)  Brandon Larson vs. Penn State (2/24/24)  2. Malcolm Moore vs. Arizona State (5/21/24)  3. Malcolm Moore vs. #16 Oregon (4/19/24)  4. Andrew Daschbach vs. Cal Poly (5/14/19)  vs. Arizona State (5/21/24) & vs. #6 Oregon State (5/22/24)  sv. S. Texas (6/10/23), vs. Texas (6/11/23) & vs. Texas (6/6/22)  vs. Connecticut (6/11/22) & vs. Connecticut (6/12/22)  vs. Connecticut (6/11/22) & vs. Connecticut (6/12/22)  vs. Connecticut (6/11/22) & vs. Arizona State (May 25)  3. Cort MacDonald at UCLA (5/18/24)  4. Braden Montgomery at Oklahoma (3/30/23)  6. Carson Greene vs. GCU (2/28/20)  6. Carson Greene vs. GCU (2/28/20)  2. Jimmy Nati at #21 Arizona (5/3/24)  3. Toby Gerhart vs. UC Davis (5/22/21)  |
| Led Off Inning with a Home Run 2 Home Runs in an Inning A Grand Slam 2+ Grand Slams in a Game An Inside the Park Grand Slam A Pinch-Hit Home Run An Inside the Park Home Run An Inside the Park Home Run Brad Home Run in First Career Game Home Run in First Stanford At Bat Home Run for First Career Hit Home Run for First Stanford Hit Home Runs in 3+ Consecutive AB Home Runs in 3+ Consecutive Games Home Runs in 3+ Consecutive Games Home Runs in 5+ Consecutive Games Home Runs in 5+ Consecutive Games Home Runs in 6+ C | Brock Jones at Utah (5/15/22)  Malcolm Moore (T4) vs. #6 Dregon State (5/22/24)  Malcolm Moore (T4) vs. Arizona State (5/22/24)  Malcolm Moore vs. #16 Dregon (4/21/24)  Alcolm Moore vs. #16 Dregon (4/21/24)  2. Kody Huff vs. #17 UC Irvine (6/5/21)  Sean Ratilif at Arizona State (4/6/07)  Gabe Springer (2-Run HR. B9) vs. USC (3/17/24)  Quinn Brodey vs. San Jose State (5/2/17)  y Reynolds (3-Run HR. B9). 5-3 vs. Washington State (4/5/24)  Malcolm Moore at Cal State Fullerton (2/17/23)  Malcolm Moore at Cal State Fullerton (2/17/23)  Malcolm Moore at Cal State Fullerton (2/17/23)  Brandon Larson vs. Penn State (2/24/24)  2. Malcolm Moore vs. Arizona State (5/21/24)  3. Malcolm Moore vs. Arizona State (5/21/24)  4. Andrew Daschbach vs. Cal Poly (5/14/19)  vs. Arizona State (5/21/24) & vs. #16 Dregon (4/19/24)  vs. Arizona State (5/21/24) & vs. #6 Dregon State (5/22/24)  ss vs. Texas (6/10/23), vs. Texas (6/11/23) & vs. Texas (6/10/23)  vs. Texas (6/10/23), vs. Texas (6/11/23) & vs. Connecticut (6/11/22) & vs. Arizona State (May 25)  |
| Led Off Inning with a Home Run 2 Home Runs in an Inning A Grand Slam 2+ Grand Slams in a Game An Inside-the-Park Grand Slam A Pinch-Hit Home Run An Inside-the-Park Home Run An Inside-the-Park Home Run A Walk Off Home Run Brad Home Run in First Career Game Home Run in First Stanford At Bat Home Run for First Career Hit Home Run for First Stanford Hit Home Runs in 2+ Consecutive AB Home Runs in 3+ Consecutive Games Home Runs in 3+ Consecutive Games Home Runs in 5+ Consecutive Games Home Runs in 6+ Consecutive Gam | Brock Jones at Utah (5/15/22)  Malcolm Moore (T4) vs. #6 Oregon State (5/22/24)  Malcolm Moore (T4) vs. Arizona State (5/22/24)  Malcolm Moore vs. #16 Oregon (4/21/24)  2. Kody Huff vs. #17 UC Irvine (6/5/21)  Sean Ratliff at Arizona State (4/6/07)  Gabe Springer (2-Run HR. B9) vs. USC (3/17/24)  Quinn Brodey vs. San Jose State (4/6/07)  Gabe Springer (2-Run HR. B9) vs. USC (3/17/24)  Quinn Brodey vs. San Jose State (5/2/17)  y Reynolds (3-Run HR. B9), 5-3 vs. Washington State (4/5/24)  Malcolm Moore at Cal State Fullerton (2/17/23)  Malcolm Moore at Cal State Fullerton (2/17/23)  Malcolm Moore at Cal State Fullerton (2/17/23)  Brandon Larson vs. Penn State (2/24/24)  2. Malcolm Moore vs. Arizona State (5/21/24)  3. Malcolm Moore vs. #16 Oregon (4/19/24)  4. Andrew Daschbach vs. Cal Poly (5/14/19)  vs. Arizona State (5/21/24) & vs. #6 Oregon State (5/22/24)  sv. S. Texas (6/10/23), vs. Texas (6/11/23) & vs. Texas (6/6/22)  vs. Connecticut (6/11/22) & vs. Connecticut (6/12/22)  vs. Connecticut (6/11/22) & vs. Connecticut (6/12/22)  vs. Connecticut (6/11/22) & vs. Arizona State (May 25)  3. Cort MacDonald at UCLA (5/18/24)  4. Braden Montgomery at Oklahoma (3/30/23)  6. Carson Greene vs. GCU (2/28/20)  6. Carson Greene vs. GCU (2/28/20)  2. Jimmy Nati at #21 Arizona (5/3/24)  3. Toby Gerhart vs. UC Davis (5/22/21)  |

| 2+ Hits in an Inning<br>A Walk-Off Hit  | 2, Malcolm Moore (T4) vs. Arizona State (5/21/24<br>Brady Reynolds (Three-Run Home Run in B9   |
|---|--|
| A Cycle   | 5-3 vs. Washington State (4/5/24) Trevor Haskins (4-for-5) at Texas Tech (4/2/24)  |
|   | 5-3 / 3B / 1B / 2B / HF  |
| THE LAST TIME THE CARDINAL O  |  |
| 20+ Hits  | 21 at Utah (3/30/24)   |
| 21+ Hits  | 21 at Utah (3/30/24  |
| 22+ Hits  | 22 at California (4/7/23   |
| 23+ Hits  | 24 at Oregon (4/19/19  |
| 24+ Hits  | 24 at Oregon (4/19/19  |
| 25+ Hits  | 28 at Utah (5/5/18   |
| 5+ Runs   | 15 vs. California (4/27/24   |
| 16+ Runs  | 19 vs. #16 Oregon (4/19/24   |
| 7+ Runs   | 19 vs. #16 Oregon (4/19/24   |
| 8+ Runs   | 19 vs. #16 Oregon (4/19/24   |
| 9+ Runs   | 19 vs. #16 Oregon (4/19/24   |
| 20+ Runs  | 20 vs. Arizona (5/14/23  |
| 21+ Runs  | 23 at Oklahoma (3/30/23  |
| 22+ Runs  | 23 at Oklahoma (3/30/23  |
| 23+ Runs  | 23 at Oklahoma (3/30/23  |
| 24+ Runs  | 24 vs. CSU Bakersfield (3/5/23   |
| 25+ Runs  | 25 at Utah (5/5/18   |
| 26+ Runs  | 26 vs. USC (4/26/08  |
| 27+ Runs  | 27 at Arizona (3/27/94   |
| 3+ Runs in Inning   | 8, T4 vs. Arizona State (5/21/24   |
| 9+ Runs in Inning   | 9, B5 vs. California (4/27/24  |
| O+ Runs in Inning   | 10, B3 vs. Sacramento State (4/16/24   |
|   |  |
| 0+ Runs in 2+ Consecutive Games   |  |
|   | <u>4/24), 12 vs. Sac State (4/16/24) &amp; 19 vs. #16 Oregon (4/19/24</u>  |
| 0+ Runs in 3+ Consecutive Games   |  |
|   | 4/24), 12 vs. Sac State (4/16/24) & 19 vs. #16 Oregon (4/19/24   |
| 0+ Runs in 4+ Consecutive Games   |  |
|   | 4, 20 at Oregon (4/19/19), 10 at Oregon (4/20/19   |
|   | 11 vs. Gonzaga (4/22/19) & 15 vs. San Jose State (4/23/19  |
| 5+ Runs in 2+ Consecutive Games   |  |
| 2,  | 15 at Washington State (5/20/23) & 18 vs. California (5/24/23  |
| 5+ Runs in 3+ Consecutive Games   | None Since 200   |
| 20+ Runs in 2+ Consecutive Games  | None Since 200   |
|   |  |
| 6+ Doubles  | 8 vs. Sacramento State (4/16/24  |
| 7+ Doubles  | 8 vs. Sacramento State (4/16/24  |
| 3+ Doubles  | 8 vs. Sacramento State (4/16/24  |
|   |  |
| 2+ Triples  | 2 vs. Cal State Fullerton (2/18/24   |
| 3+ Triples  | 3 at Oklahoma (4/2/23  |
| 1+ Triples  | None Since 200   |
|   |  |
| 1+ Home Runs in a Game  | 4 vs. California (4/27/24  |
| 5+ Home Runs in a Game  | 6 vs. Arizona (5/14/23   |
| 6+ Home Runs in a Game  | 6 vs. Arizona (5/14/23   |
| 7+ Home Runs in a Game  | 8 vs. Connecticut (6/11/22   |
| 8+ Home Runs in a Game  | 8 vs. Connecticut (6/11/22   |
| 2+ Grand Slams in a Game  | 2 vs. #17 UC Irvine (6/5/21  |
|   | E vo. m 17 do n vino (Ofd/E)   |
| 3+ Home Runs in Inning  | limmy Nati (9) 0 Trougo Hagina (DE) va Galifonnia (#107104   |
| 3,<br>1+ Home Runs in Inning  | Jimmy Nati (2) & Trevor Haskins (B5) vs. California (4/27/24   |
|   | len Montgomery, Drew Bowser & Tommy Troy (89) vs. Connecticut (6/11/22   |
| Back-to-Back Home Runs  |  |
|   | aden Montgomery & Alberto Rios (T9) vs. California (5/24/23  |
|   |  |
| 8+ Consecutive Home Runs  |  |
| 3+ Consecutive Home Runs  |  |
| 3+ Consecutive Home Runs<br>Kod<br>2+ Pinch Hit Home Runs in Game   | iy Huff, Drew Bowser & Carter Graham (B4) vs. CSUN (3/4/22<br>2, Charlie Saum & Gabe Springer vs. USC (3/17/24   |
| 3- Consecutive Home Runs  Kod  2- Pinch Hit Home Runs in Game 2- Pinch Hit Home Runs in Inning 2- Players with 2- Home Runs in 6  | ly Huff, Drew Bowser & Carter Graham (84) vs. CSUN (3/4/22<br>2, Charlie Saum & Gabe Springer vs. USC (3/17/24<br>2, Charlie Saum & Gabe Springer (89) vs. USC (3/17/24<br>ame   |
| 3+ Consecutive Home Runs Kod  2+ Pinch Hit Home Runs in Game 2+ Pinch Hit Home Runs in Inning 2+ Players with 2+ Home Runs in 6   | ly Huff, Orew Bowser & Carter Graham (B4) vs. CSUN (3/4/22<br>2, Charlie Saum & Gabe Springer vs. USC (3/17/24<br>2. Charlie Saum & Gabe Springer (B9) vs. USC (3/17/24<br>ame<br>2. Jimmy Nati (2) & Trevor Haskins (2) vs. California (4/27/24   |
| 3- Consecutive Home Runs  Kod  2- Pinch Hit Home Runs in Game  2- Pinch Hit Home Runs in Inning  2- Players with 2- Home Runs in G  3- Players with 3- Hits in Game   | ly Huff, Drew Bowser & Carter Graham (84) vs. CSUN (3/4/22 2, Charlie Saum & Gabe Springer vs. USC (3/17/24 2, Charlie Saum & Gabe Springer (89) vs. USC (3/17/24 ame 2, Jimmy Nati (2) & Trevor Haskins (2) vs. California (4/27/24 4, Tommy Troy (4), Carter Graham (3   |
| 3- Consecutive Home Runs  Kod  2- Pinch Hit Home Runs in Game 2- Pinch Hit Home Runs in Inning 2- Players with 2- Home Runs in G  4- Players with 3- Hits in Game  Braden Montgon   | ly Huff, Drew Bowser & Carter Graham (84) vs. CSUN (3/4/22 2, Charlie Saum & Gabe Springer vs. USC (3/17/24 2, Charlie Saum & Gabe Springer (89) vs. USC (3/17/24 ame 2, Jimmy Nati (2) & Trevor Haskins (2) vs. California (4/27/24 4, Tommy Troy (4), Carter Graham (3 nery (3) & Malcolm Moore (3) at Washington State (5/20/23   |
| 3- Consecutive Home Runs  Kod  2- Pinch Hit Home Runs in Game 2- Pinch Hit Home Runs in Inning 2- Players with 2- Home Runs in G  4- Players with 3- Hits in Game  Braden Montgon   | ly Huff, Drew Bowser & Carter Graham (B4) vs. CSUN (3/4/22 2, Charlie Saum & Gabe Springer vs. USC (3/17/24 2, Charlie Saum & Gabe Springer (B9) vs. USC (3/17/24 ame 2, Jimmy Nati (2) & Trevor Haskins (2) vs. California (4/27/24 4, Tommy Troy (4), Carter Graham (3) nery (3) & Malcolm Moore (3) at Washington State (5/20/23 5, Brett Barrera (3), Kody Huff (3), Drew Bowser (3)   |
| 3+ Consecutive Home Runs  Kod  2+ Pinch Hit Home Runs in Game  2+ Pinch Hit Home Runs in Inning  2+ Players with 2+ Home Runs in 6  4+ Players with 3+ Hits in Game  Braden Montgon  5+ Players with 3+ Hits in Game  | ly Huff, Drew Bowser & Carter Graham (B4) vs. CSUN (3/4/22 2, Charlie Saum & Gabe Springer vs. USC (3/17/24 2, Charlie Saum & Gabe Springer (B9) vs. USC (3/17/24 ame 2, Jimmy Nati (2) & Trevor Haskins (2) vs. California (4/27/24 4, Tommy Troy (4), Carter Graham (3) nery (3) & Malcolm Moore (3) at Washington State (5/20/23 5, Brett Barrera (3), Kody Huff (3), Drew Bowser (3)   |
| 3- Consecutive Home Runs  Kod  2- Pinch Hit Home Runs in Game 2- Pinch Hit Home Runs in Inning 2- Players with 2- Home Runs in G  4- Players with 3- Hits in Game  Braden Montgon 5- Players with 3- Hits in Game  Braden Montgon 5- Players with 3- Hits in Game | ly Huff, Drew Bowser & Carter Graham (84) vs. CSUN (3/4/22 2, Charlie Saum & Gabe Springer vs. USC (3/17/24 2, Charlie Saum & Gabe Springer (89) vs. USC (3/17/24 ame 2, Jimmy Nati (2) & Trevor Haskins (2) vs. California (4/27/24 4, Tommy Troy (4), Carter Graham (3 nery (3) & Malcolm Moore (3) at Washington State (5/20/23 5, Brett Barrera (3), Kody Huff (3), Drew Bowser (3 Eddie Park (3) & Adam Crampton (3) vs. Arizona (5/26/22 |
| 3+ Consecutive Home Runs  Kod  2+ Pinch Hit Home Runs in Game  2+ Pinch Hit Home Runs in Inning  2+ Players with 2+ Home Runs in G  4+ Players with 3+ Hits in Game  Braden Montgon  5+ Players with 3+ Hits in Game  8+ Players with 3+ Hits in Game             | y Huff, Drew Bowser & Carter Graham (B4) vs. CSUN (3/4/22<br>2. Charlie Saum & Gabe Springer vs. USC (3/17/24<br>2. Charlie Saum & Gabe Springer (B9) vs. USC (3/17/24   |

Eddie Park (3) & Carter Graham (3) vs. Arizona (5/14/23)

| Homered in 10+ Consecutive Games | 12, 5/20/23-6/12/23 (22 H               |
|----------------------------------|---|
| Homered in 11+ Consecutive Games |   |
| 11 12 10 0 11 0                  | 12, 5/20/23-6/12/23 (22 H               |
|                                  | 18, 5/1/22-6/3/22 (52 H                 |
|                                  | 18, 5/1/22-6/3/22 (52 H                 |
|                                  | 18, 5/1/22-6/3/22 (52 H                 |
| 10+ Extra-Base Hits in Game      | 11 (4 2B, 3B, 6 HR) vs. Arizona (5/14/2 |
| 11+ Extra-Base Hits in Game      | 11 (4 2B, 3B, 6 HR) vs. Arizona (5/14/2 |
| 12+ Extra-Base Hits in Game      | 13 (8 2B, 3B, 4 HR) at Utah (5/5/1      |
| 13+ Extra-Base Hits in Game      | 13 (8 2B, 3B, 4 HR) at Utah (5/5/1      |
|                                  |   |
| 10+ Hits in Game (All Singles)   | 11 vs. Creighton (3/25/2                |
|                                  | 11 vs. Creighton (3/25/2                |
|                                  | 12 vs. Vanderbilt (3/3/1                |
|                                  | 15 vs. UCLA (4/24/                      |
| 14+ Hits in Game (All Singles)   | 15 vs. UCLA (4/24/                      |
| 15+ Hits in Game (All Singles)   | 15 vs. UCLA (4/24/                      |
|                                  |   |
| 10+ Walks                        | 10 at #25 Oregon (4/16/2                |
| 11+ Walks                        | 15 at Oklahoma (3/30/2                  |
| 12+ Walks                        | 15 at Oklahoma (3/30/2                  |
| 13+ Walks                        | 15 at Oklahoma (3/30/2                  |
| 14+ Walks                        | 15 at Oklahoma (3/30/2                  |
| 15+ Walks                        | 15 at Oklahoma (3/30/2                  |
| Did Not Draw A Walk in Game      | at #21 Arizona (5/4/2                   |
| 5+ Hit Batters                   | 5 vs. Penn State (2/25/2                |
| 6+ Hit Batters                   | 6 at Utah (5/15/2                       |
| U+ THE DOLLOT S                  | U at otali (J/ IJ/ i                    |
| 5+ Stolen Bases                  |   |
|                                  | 6 at Arizona State (3/23/0              |
| 7+ Stolen Bases                  | 7 vs. California (3/7/0                 |
| 1 or Fewer Strikeouts            |   |
| <u>Did Not Strike Out</u>        | vs. UNLV (6/4/0                         |
| Left 15+ Runner of Base          |   |
| Left 16+ Runner of Base          | 16 vs. Washington (4/21/                |
| Left 17+ Runner of Base          | 20 at Washington State (4/3/            |
| Left 18+ Runner of Base          | 20 at Washington State (4/3/            |
| Left 19+ Runner of Base          | 20 at Washington State (4/3/            |
| Left 20+ Runner of Base          | 20 at Washington State (4/3/            |
|                                  |   |
|                                  |   |

# 37 | \$\int \text{ MAY 24 AT 2024 PAC-12 BASEBALL TOURNAMENT}

| THE LAST TIME A CARDINAL PITCHER HA<br>A Complete Game (9+ IP)   | AD<br>Quinn Mathews (9 IP) vs. Texas (6/11/22  |
|--|--|
| •  | Quinn Mathews (9 IP) vs. Texas (6/11/22  |
| A Complete Game (7+ IP)  |  |
|  | 8-0, Alex Williams (9 IP) vs. Arizona State (4/8/22  |
| A Shutout (7+ IP)  | 8-0, Alex Williams (9 IP) vs. Arizona State (4/8/22  |
| A No-Hitter (5+ IP)  |  |
| [  | Chad Hutchinson (5 IP - Rain) at Fresno State (2/1/98  |
| A No-Hitter (9 IP)   | Jason Middlebrook vs. UCLA (5/8/94; GM 2   |
| Carried a No-Hitter Through 5+ Innings   |  |
| Carried a No-Hitter Through 6+ Innings<br>Carried a No-Hitter Through 7+ Innings   | Christian Lim (7.1) vs. Washington State (4/6/24<br>Christian Lim (7.1) vs. Washington State (4/6/24   |
| 10+ Strikeouts   | 11, Joey Volchko vs. Santa Clara (4/30/24  |
| 11+ Strikeouts   | 11, Joey Volchko vs. Santa Clara (4/30/24  |
| 12+ Strikeouts   | 12, Matt Scott at Rice (3/1/24   |
| 13+ Strikeouts   | 16, Quinn Mathews vs. Texas (6/11/23   |
| 14+ Strikeouts   | 16, Quinn Mathews vs. Texas (6/11/23   |
| 15+ Strikeouts   | 16, Quinn Mathews vs. Texas (6/11/23   |
| 16+ Strikeouts   | 16, Quinn Mathews vs. Texas (6/11/23   |
| 10+ Strikeouts in Consecutive Starts   | 6, Quinn Mathew  |
|  | 0, quiiii Matiew<br>13 at California (4/6/23), 10 at #25 Oregon (4/14/23,  |
|  | vs. UCLA (4/28/23) & 11 at #20 Arizona State (5/5/23   |
| 10 + Strikeouts in 3+ Consecutive Starts   | 6, Quinn Mathew<br>13 at California (4/6/23), 10 at #25 Oregon (4/14/23,   |
|  | vs. UCLA (4/28/23) & 11 at #20 Arizona State (5/5/23   |
| 10+ Strikeouts in 4+ Consecutive Starts  | 6, Quinn Mathew  |
|  | , 13 at California (4/6/23), 10 at #25 Oregon (4/14/23   |
|  | vs. UCLA (4/28/23) & 11 at #20 Arizona State (5/5/23   |
| 10+ Strikeouts in 5+ Consecutive Starts  | 6, Quinn Mathew  |
| 10 at Oklahoma (3/31/23).  | <u>, 13 at California (4/6/23), 10 at #25 Oregon (4/14/23</u>  |
| 10 vs. Washington (4/21/23), 10  | vs. UCLA (4/28/23) & 11 at #20 Arizona State (5/5/23   |
| 10+ Strikeouts in 6+ Consecutive Starts  | 6, Quinn Mathew  |
| 10 at Oklahoma (3/31/23).  | , 13 at California (4/6/23), 10 at #25 Oregon (4/14/23   |
|  | vs. UCLA (4/28/23) & 11 at #20 Arizona State (5/5/23   |
| 5. Panegoutiva Stoil/goute   | 5, Christian Lim (T4-T6) vs. #16 Oregon (4/20/24   |
| 6+ Consecutive Strikeouts  |  |
| 5 CONSCIUNT OU MOULE   | WONG GINGS ESC   |
| >9 Innings Pitched   |  |
| IO. Inninga Ditahad  | 11, Greg Reynolds vs. Baylor (6/6/0  |
| 10+ Innings Pitched  | 11, Greg Reynolds vs. Baylor (6/6/0  |
| 11+ Innings Pitched  |  |
|  | 11 Gran Daynolds vs. Raylor (6/6/0/  |
|  |  |
|  |  |
| V  | 13, Jeremy Guthrie vs. Cal State Fullerton (5/31/02  |
| 120+ Pitches Thrown  | 13, Jeremy Guthrie vs. Cal State Fullerton (5/31/02<br>156, Duinn Mathews vs. Texas (6/11/23   |
| 120+ Pitches Thrown<br>130+ Pitches Thrown   | 13, Jeremy Guthrie vs. Cal State Fullerton (5/31/03<br>156, Quinn Mathews vs. Texas (6/11/23<br>156, Quinn Mathews vs. Texas (6/11/23  |
| 120+ Pitches Thrown<br>130+ Pitches Thrown<br>140+ Pitches Thrown  | 13, Jeremy Guthrie vs. Cal State Fullerton (5/31/03<br>156, Quinn Mathews vs. Texas (6/11/23<br>156, Quinn Mathews vs. Texas (6/11/23<br>156, Quinn Mathews vs. Texas (6/11/23   |
| 120+ Pitches Thrown<br>130+ Pitches Thrown<br>140+ Pitches Thrown<br>50+ Pitches Thrown  | 13, Jeremy Guthrie vs. Cal State Fullerton (5/31/03<br>156, Quinn Mathews vs. Texas (6/11/23<br>156, Quinn Mathews vs. Texas (6/11/23<br>156, Quinn Mathews vs. Texas (6/11/23   |
| 120+ Pitches Thrown<br>130+ Pitches Thrown<br>140+ Pitches Thrown<br>150+ Pitches Thrown<br>THE LAST TIME THE CARDINAL PITCHING  | 13, Jeremy Guthrie vs. Cal State Fullerton (5/31/07) 156, Quinn Mathews vs. Texas (6/11/22) 156, Quinn Mathews vs. Texas (6/11/23) 156, Quinn Mathews vs. Texas (6/11/23) 156, Quinn Mathews vs. Texas (6/11/23)   |
| 120+ Pitches Thrown<br>130+ Pitches Thrown<br>140+ Pitches Thrown<br>150- Pitches Thrown<br>THE LAST TIME THE CARDINAL PITCHING<br>15+ Strikeouts  | 13, Jeremy Guthrie vs. Cal State Fullerton (5/31/02<br>156, Quinn Mathews vs. Texas (6/11/22<br>156, Quinn Mathews vs. Texas (6/11/23<br>156, Quinn Mathews vs. Texas (6/11/23<br>156, Quinn Mathews vs. Texas (6/11/23<br>G STAFF HAD   |
| 120+ Pitches Thrown 130+ Pitches Thrown 140+ Pitches Thrown 150+ Pitches Thrown THE LAST TIME THE CARDINAL PITCHING 15+ Strikeouts 16+ Strikeouts  | 13, Jeremy Guthrie vs. Cal State Fullerton (5/31/02<br>156, Quinn Mathews vs. Texas (6/11/23<br>156, Quinn Mathews vs. Texas (6/11/23<br>156, Quinn Mathews vs. Texas (6/11/23<br>G STAFF HAD<br>17 vs. Washington State (4/5/24<br>17 vs. Washington State (4/5/24  |
| 120+ Pitches Thrown 130+ Pitches Thrown 140+ Pitches Thrown 150+ Pitches Thrown THE LAST TIME THE CARDINAL PITCHING 15+ Strikeouts 16+ Strikeouts 17+ Strikeouts   | 13, Jeremy Guthrie vs. Cal State Fullerton (5/31/02) 156, Quinn Mathews vs. Texas (6/11/23) 17 vs. Washington State (4/5/24) 17 vs. Washington State (4/5/24)   |
| 120+ Pitches Thrown 130+ Pitches Thrown 140+ Pitches Thrown 150+ Pitches Thrown THE LAST TIME THE CARDINAL PITCHING 15- Strikeouts 16- Strikeouts 17- Strikeouts 18- Strikeouts  | 13, Jeremy Guthrie vs. Cal State Fullerton (5/31/02<br>156, Quinn Mathews vs. Texas (6/11/23<br>156, Quinn Mathews vs. Texas (6/11/23<br>156, Quinn Mathews vs. Texas (6/11/23<br>156, Quinn Mathews vs. Texas (6/11/23<br>17 vs. Washington State (4/5/24<br>17 vs. Washington State (4/5/24<br>23 vs. Washington (4/21/22  |
| 120+ Pitches Thrown 130+ Pitches Thrown 140+ Pitches Thrown 150+ Pitches Thrown THE LAST TIME THE CARDINAL PITCHING 15- Strikeouts 16- Strikeouts 17- Strikeouts 18- Strikeouts  | 13, Jeremy Guthrie vs. Cal State Fullerton (5/31/02<br>156, Quinn Mathews vs. Texas (6/11/23<br>156, Quinn Mathews vs. Texas (6/11/23<br>156, Quinn Mathews vs. Texas (6/11/23<br>156, Quinn Mathews vs. Texas (6/11/23<br>17 vs. Washington State (4/5/24<br>17 vs. Washington State (4/5/24<br>23 vs. Washington (4/21/22  |
| 120+ Pitches Thrown 130+ Pitches Thrown 140+ Pitches Thrown 150+ Pitches Thrown 150+ Pitches Thrown  THE LAST TIME THE CARDINAL PITCHING 15+ Strikeouts 16+ Strikeouts 18+ Strikeouts 19+ Strikeouts 19+ Strikeouts 20+ Strikeouts   | 13, Jeremy Guthrie vs. Cal State Fullerton (5/31/0): 156, Quinn Mathews vs. Texas (6/11/2): 157, Washington State (4/5/2): 17 vs. Washington State (4/5/2): 23 vs. Washington (4/21/2): 23 vs. Washington (4/21/2):   |
| 120+ Pitches Thrown 130+ Pitches Thrown 140+ Pitches Thrown 150+ Pitches Thrown THE LAST TIME THE CARDINAL PITCHINO 15- Strikeouts 17- Strikeouts 18- Strikeouts 19- Strikeouts 20+ Strikeouts   | 13, Jeremy Guthrie vs. Cal State Fullerton (5/31/02)  156, Quinn Mathews vs. Texas (6/11/22)  17 vs. Washington State (4/5/24)  17 vs. Washington State (4/5/24)  23 vs. Washington (4/21/23)  23 vs. Washington (4/21/23)  me at California (5/11/03)   |
| 120+ Pitches Thrown 130+ Pitches Thrown 140+ Pitches Thrown 150+ Pitches Thrown THE LAST TIME THE CARDINAL PITCHINO 15- Strikeouts 17- Strikeouts 18- Strikeouts 19- Strikeouts 20+ Strikeouts   | 13, Jeremy Guthrie vs. Cal State Fullerton (5/31/02)  156, Quinn Mathews vs. Texas (6/11/22)  17 vs. Washington State (4/5/24)  17 vs. Washington State (4/5/24)  23 vs. Washington (4/21/23)  23 vs. Washington (4/21/23)  me at California (5/11/03)   |
| 120+ Pitches Thrown 130+ Pitches Thrown 140+ Pitches Thrown 150+ Pitches Thrown THE LAST TIME THE CARDINAL PITCHING 15- Strikeouts 16- Strikeouts 18- Strikeouts 19- Strikeouts 20+ Strikeouts Did Not Strike Out an Opposing Batter in Gar 8+ Pitchers Used in a Game 9+ Pitchers Used in a Game  | 13, Jeremy Guthrie vs. Cal State Fullerton (5/31/03  156, Quinn Mathews vs. Texas (6/11/23  156, Quinn Mathews vs. Texas (6/11/23  156, Quinn Mathews vs. Texas (6/11/23)  156, Quinn Mathews vs. Texas (6/11/23)  157 vs. Washington State (4/5/24)  17 vs. Washington State (4/5/24)  23 vs. Washington (4/21/23)  23 vs. Washington (4/21/23)  10 at Santa Clara (5/9/23)   |
| 120+ Pitches Thrown 130+ Pitches Thrown 140+ Pitches Thrown 150+ Pitches Thrown THE LAST TIME THE CARDINAL PITCHING 15- Strikeouts 16- Strikeouts 18- Strikeouts 19- Strikeouts 20+ Strikeouts Did Not Strike Out an Opposing Batter in Gar 8+ Pitchers Used in a Game 9+ Pitchers Used in a Game  | 13, Jeremy Guthrie vs. Cal State Fullerton (5/31/03  156, Quinn Mathews vs. Texas (6/11/23  156, Quinn Mathews vs. Texas (6/11/23  156, Quinn Mathews vs. Texas (6/11/23)  156, Quinn Mathews vs. Texas (6/11/23)  157 vs. Washington State (4/5/24)  17 vs. Washington State (4/5/24)  23 vs. Washington (4/21/23)  23 vs. Washington (4/21/23)  10 at Santa Clara (5/9/23)   |
| 120+ Pitches Thrown 130+ Pitches Thrown 140+ Pitches Thrown 150+ Pitches Thrown THE LAST TIME THE CARDINAL PITCHING 15- Strikeouts 16- Strikeouts 17- Strikeouts 18- Strikeouts 19- Strikeouts 20+ Strikeouts 20+ Strikeouts 8- Pitchers Used in a Game 9- Pitchers Used in a Game 10+ Pitchers Used in a Game 9- Pitchers Used in a Game  | 13, Jeremy Guthrie vs. Cal State Fullerton (5/31/02  156, Quinn Mathews vs. Texas (6/11/22  17 vs. Washington State (4/5/24  17 vs. Washington State (4/5/24  23 vs. Washington (4/21/22  23 vs. Washington (4/21/22  23 vs. Washington (4/21/23  10 at Santa Clara (5/9/22  10 at Santa Clara (5/9/22  13 vs. Arizona State (5/21/24   |
| 120+ Pitches Thrown 130+ Pitches Thrown 140+ Pitches Thrown 150+ Pitches Thrown 150+ Pitches Thrown  THE LAST TIME THE CARDINAL PITCHINO 15- Strikeouts 16- Strikeouts 17- Strikeouts 18- Strikeouts 19- Strikeouts 20+ Strikeouts 20+ Strikeouts 20+ Strikeouts 20+ Pitchers Used in a Game 3+ Pitchers Used in a Game 10+ Pitchers Used in a Game 9+ Pitchers Used in a Game 9+ Walks 10+ Walks  | 13, Jeremy Guthrie vs. Cal State Fullerton (5/31/02  156, Quinn Mathews vs. Texas (6/11/22  17 vs. Washington State (4/5/24  17 vs. Washington State (4/5/24  23 vs. Washington (4/21/23  23 vs. Washington (4/21/23  23 vs. Washington (4/21/23  10 at Santa Clara (5/9/23  10 at Santa Clara (5/9/23  10 at Santa Clara (5/9/23  13 vs. Arizona State (5/21/24  13 vs. Arizona State (5/21/24  |
| 120+ Pitches Thrown 130+ Pitches Thrown 140+ Pitches Thrown 150+ Pitches Thrown 150+ Pitches Thrown  THE LAST TIME THE CARDINAL PITCHINO 15- Strikeouts 16- Strikeouts 17- Strikeouts 18- Strikeouts 19- Strikeouts 20+ Strikeouts 20+ Strikeouts 20+ Strikeouts 20+ Pitchers Used in a Game 3+ Pitchers Used in a Game 10+ Pitchers Used in a Game 9+ Pitchers Used in a Game 9+ Walks 10+ Walks  | 13, Jeremy Guthrie vs. Cal State Fullerton (5/31/02  156, Quinn Mathews vs. Texas (6/11/23  17 vs. Washington State (4/5/24  17 vs. Washington State (4/5/24  23 vs. Washington (4/21/23  23 vs. Washington (4/21/23)  me at California (5/11/03  10 at Santa Clara (5/9/23  10 at Santa Clara (5/9/23  10 at Santa Clara (5/9/23  13 vs. Arizona State (5/21/24  13 vs. Arizona State (5/21/24  |
| 120+ Pitches Thrown 130+ Pitches Thrown 140+ Pitches Thrown 150+ Pitches Thrown 150+ Pitches Thrown THE LAST TIME THE CARDINAL PITCHINO 15- Strikeouts 16- Strikeouts 17- Strikeouts 18- Strikeouts 19- Strikeouts 20+ Strikeouts 20+ Strikeouts 20+ Strikeouts 20+ Pitchers Used in a Game 3+ Pitchers Used in a Game 10+ Pitchers Used in a Game 9+ Walks 10+ Walks 11- Walks  | 13, Jeremy Guthrie vs. Cal State Fullerton (5/31/02  156, Quinn Mathews vs. Texas (6/11/22  17 vs. Washington State (4/5/24  17 vs. Washington State (4/5/24  23 vs. Washington (4/21/23  23 vs. Washington (4/21/23  23 vs. Washington (4/21/23  10 at Santa Clara (5/9/23  10 at Santa Clara (5/9/23  13 vs. Arizona State (5/21/24  13 vs. Arizona State (5/21/24)  |
| 120+ Pitches Thrown 130+ Pitches Thrown 140+ Pitches Thrown 150+ Pitches Thrown 150+ Pitches Thrown  THE LAST TIME THE CARDINAL PITCHING 15- Strikeouts 16- Strikeouts 18- Strikeouts 18- Strikeouts 19- Strikeouts 19- Strikeouts 20+ Strikeouts 20+ Pitchers Used in a Game 3+ Pitchers Used in a Game 10- Pitchers Used in a Game 10- Pitchers Used in a Game 10- Walks 11- Walks 11- Walks   | 13, Jeremy Guthrie vs. Cal State Fullerton (5/31/03/103/103/103/103/103/103/103/103/1  |
| 120+ Pitches Thrown 130+ Pitches Thrown 140+ Pitches Thrown 150+ Pitches Thrown 150+ Pitches Thrown  THE LAST TIME THE CARDINAL PITCHING 15- Strikeouts 16- Strikeouts 17- Strikeouts 18- Strikeouts 19- Strikeouts 20+ Strikeouts 20+ Strikeouts 20+ Strikeouts 20+ Pitchers Used in a Game 9+ Pitchers Used in a Game 10+ Pitchers Used in a Game 10+ Pitchers Used in a Game 9- Walks 10- Walks 11- Walks 11- Walks 11- Walks   | 13, Jeremy Guthrie vs. Cal State Fullerton (5/31/03  156, Quinn Mathews vs. Texas (6/11/23  17 vs. Washington State (4/5/24  17 vs. Washington State (4/5/24  23 vs. Washington (4/21/23  23 vs. Washington (4/21/23  23 vs. Washington (4/21/23  10 at Santa Clara (5/9/23  10 at Santa Clara (5/9/23  10 at Santa Clara (5/9/23  13 vs. Arizona State (5/21/24   |
| 120+ Pitches Thrown 130+ Pitches Thrown 140+ Pitches Thrown 150+ Pitches Thrown 150+ Pitches Thrown THE LAST TIME THE CARDINAL PITCHING 15- Strikeouts 17- Strikeouts 18- Strikeouts 19- Strikeouts 20+ Strikeouts 20+ Strikeouts 20+ Pitchers Used in a Game 9- Pitchers Used in a Game 10+ Pitchers Used in a Game 9- Pitchers Used in a Game 9- Walks 10+ Walks 11+ Walks 12+ Walks 13- Walks 14- Walks   | 13, Jeremy Guthrie vs. Cal State Fullerton (5/31/02/ 156, Quinn Mathews vs. Texas (6/11/22/ 17 vs. Washington State (4/5/24/ 17 vs. Washington State (4/5/24/ 23 vs. Washington (4/21/22/ 23 vs. Washington (4/21/22/ 23 vs. Washington (4/21/22/ 23 vs. Washington (4/21/22/ 23 vs. Washington (4/21/23/ 10 at Santa Clara (5/9/22/ 10 at Santa Clara (5/9/22/ 13 vs. Arizona State (5/21/24/  |
| 120+ Pitches Thrown 130+ Pitches Thrown 140+ Pitches Thrown 150+ Pitches Thrown 150+ Pitches Thrown THE LAST TIME THE CARDINAL PITCHING 15- Strikeouts 17- Strikeouts 18- Strikeouts 19- Strikeouts 20+ Strikeouts 20+ Strikeouts 20+ Pitchers Used in a Game 9- Pitchers Used in a Game 10+ Pitchers Used in a Game 9- Pitchers Used in a Game 9- Walks 10+ Walks 11+ Walks 12+ Walks 13- Walks 14- Walks   | 13, Jeremy Guthrie vs. Cal State Fullerton (5/31/02/ 156, Quinn Mathews vs. Texas (6/11/22/ 17 vs. Washington State (4/5/24/ 17 vs. Washington State (4/5/24/ 23 vs. Washington (4/21/22/ 23 vs. Washington (4/21/22/ 23 vs. Washington (4/21/22/ 23 vs. Washington (4/21/22/ 23 vs. Washington (4/21/23/ 10 at Santa Clara (5/9/22/ 10 at Santa Clara (5/9/22/ 13 vs. Arizona State (5/21/24/  |
| 120+ Pitches Thrown 130+ Pitches Thrown 140+ Pitches Thrown 150+ Pitches Thrown 150+ Pitches Thrown THE LAST TIME THE CARDINAL PITCHING 15+ Strikeouts 15+ Strikeouts 17+ Strikeouts 18+ Strikeouts 19+ Strikeouts 20+ Strikeouts 20+ Strikeouts 20+ Pitchers Used in a Game 9+ Pitchers Used in a Game 10+ Pitchers Used in a Game 9+ Pitchers Used in a Game 10+ Pitchers Used in a Game 10+ Pitchers Used in a Game 10+ Walks 11+ Walks 12+ Walks 13+ Walks 13+ Walks 15+ Walks 15- Walks | 13, Jeremy Guthrie vs. Cal State Fullerton (5/31/03/ 156, Quinn Mathews vs. Texas (6/11/23/ 157 vs. Washington State (4/5/24/ 17 vs. Washington State (4/5/24/ 23 vs. Washington (4/21/23/ 23 vs. Washington (4/21/23/ 23 vs. Washington (4/21/23/ 23 vs. Washington (4/21/23/ 24 vs. Washington (4/21/23/ 25 vs. Washington (4/21/23/ 26 vs. Washington (4/21/23/ 27 vs. Arizona State (5/21/24/ 28 vs. Arizona State (5/21/24/ 29 vs. Arizona State (5/21/24/ 29 vs. Arizona State (2/23/24/ 20 vs. Penn State (2/23/24/ 21 vs. Penn State |
| 120+ Pitches Thrown 130+ Pitches Thrown 140+ Pitches Thrown 150+ Pitches Thrown 150+ Pitches Thrown THE LAST TIME THE CARDINAL PITCHING 15+ Strikeouts 15+ Strikeouts 17+ Strikeouts 18+ Strikeouts 19+ Strikeouts 20+ Strikeouts 20+ Strikeouts 20+ Pitchers Used in a Game 9+ Pitchers Used in a Game 10+ Pitchers Used in a Game 9+ Pitchers Used in a Game 10+ Pitchers Used in a Game 10+ Pitchers Used in a Game 10+ Walks 11+ Walks 12+ Walks 13+ Walks 13+ Walks 15+ Walks 15- Walks | 13, Jeremy Guthrie vs. Cal State Fullerton (5/31/03/ 156, Quinn Mathews vs. Texas (6/11/23/ 157 vs. Washington State (4/5/24/ 17 vs. Washington State (4/5/24/ 23 vs. Washington (4/21/23/ 23 vs. Washington (4/21/23/ 23 vs. Washington (4/21/23/ 23 vs. Washington (4/21/23/ 24 vs. Washington (4/21/23/ 25 vs. Washington (4/21/23/ 26 vs. Washington (4/21/23/ 27 vs. Arizona State (5/21/24/ 28 vs. Arizona State (5/21/24/ 29 vs. Arizona State (5/21/24/ 29 vs. Arizona State (2/23/24/ 20 vs. Penn State (2/23/24/ 21 vs. Penn State |
| 120+ Pitches Thrown 130+ Pitches Thrown 130+ Pitches Thrown 150+ Pitches Thrown 150+ Pitches Thrown  THE LAST TIME THE CARDINAL PITCHING 15- Strikeouts 16- Strikeouts 18- Strikeouts 19- Strikeouts 19- Strikeouts 20+ Strikeouts 20+ Strikeouts 20+ Pitchers Used in a Game 9+ Pitchers Used in a Game 10+ Pitchers Used in a Game 10+ Walks 11- Walks 11- Walks 12- Walks 13- Walks 14- Walks 15- Walks 16- Walks   | 13, Jeremy Guthrie vs. Cal State Fullerton (5/31/02  156, Quinn Mathews vs. Texas (6/11/23  17 vs. Washington State (4/5/24  17 vs. Washington State (4/5/24  23 vs. Washington (4/21/23  23 vs. Washington (4/21/23  23 vs. Washington (4/21/23  10 at Santa Clara (5/9/23  10 at Santa Clara (5/9/23  10 at Santa Clara (5/9/23  13 vs. Arizona State (5/21/24  17 vs. Penn State (2/23/24  17 vs. Penn State (2/23/24  17 vs. Penn State (2/23/24)   |
| 120+ Pitches Thrown 130+ Pitches Thrown 140+ Pitches Thrown 150+ Pitches Thrown 150+ Pitches Thrown  THE LAST TIME THE CARDINAL PITCHING 15- Strikeouts 17- Strikeouts 18- Strikeouts 19- Strikeouts 20+ Strikeouts 20+ Strikeouts 20+ Strikeouts 20+ Pitchers Used in a Game 4+ Pitchers Used in a Game 10+ Pitchers Used in a Game 10+ Pitchers Used in a Game 19+ Walks 10+ Walks 11+ Walks 11+ Walks 15+ Walks 15+ Walks 16+ Walks 16+ Walks   | 13, Jeremy Guthrie vs. Cal State Fullerton (5/31/03/156, Quinn Mathews vs. Texas (6/11/23/156, Quinn Mathews vs. Texas (6/11/23/23/15/156, Quinn Mathews vs. Texas (6/11/23/23/15/156, Quinn Mathews vs. Texas (6/11/23/23/15/15/15/15/15/15/15/15/15/15/15/15/15/   |
| 120+ Pitches Thrown 130+ Pitches Thrown 140+ Pitches Thrown 150- Pitches Thrown 150- Pitches Thrown THE LAST TIME THE CARDINAL PITCHING 15- Strikeouts 15- Strikeouts 17- Strikeouts 18- Strikeouts 19- Strikeouts 20+ Strikeouts 20+ Strikeouts 20+ Pitchers Used in a Game 9+ Pitchers Used in a Game 10+ Pitchers Used in a Game 10+ Pitchers Used in a Game 10+ Walks 11+ Walks 12+ Walks 13+ Walks 15+ Walks 15- Walks 16- Walks 16- Walks 17- Walks                                    | G STAFF HAD  17 vs. Washington State (4/5/24  17 vs. Washington State (4/5/24  17 vs. Washington State (4/5/24  23 vs. Washington (4/21/23  23 vs. Washington (4/21/23  23 vs. Washington (4/21/23  23 vs. Washington (4/21/23)  me  at California (5/11/03  10 at Santa Clara (5/9/23  10 at Santa Clara (5/9/23  10 at Santa Clara (5/9/23  13 vs. Arizona State (5/21/24  13 vs. Arizona State (5/21/24  13 vs. Arizona State (5/21/24  17 vs. Penn State (2/23/24  at Arizona State (5/5/23  4 Arizona State (5/5/23  17 vs. Penn State (5/23/24  17 vs. Penn State (2/23/24  at Arizona State (5/5/23/24)   |

| A Shutout (9+ IP)  |   | ourke (2 IP), Max Meier (2 IP), Justin Moore (2<br>, Braden Montgomery (1 IP) & Cody Jensen (1 IF  |
|--|---|--|
|  | Nyun bi uno (1117)  | 19-0 at Santa Clara (5/17/2  |
| A Shutout (7+ IP)  | Tommy O'Ro  | ourke (2 IP), Max Meier (2 IP), Justin Moore (2  |
|  |   | , Braden Montgomery (1 IP) & Cody Jensen (1 IF   |
|  |   | 19-0 at Santa Clara (5/17/22   |
| A No-Hitter (5+ IP)  |   |  |
| H NUTILLEI (J+IF)  |   | Hutchinson (5 IP - Rain) at Fresno State (2/1/98   |
| A No-Hitter (9 IP)   |   | Jason Middlebrook vs. UCLA (5/8/94; GM 2   |
| A One-Hitter   |   | rik Miller & Carson Rudd (7 IP) vs. Texas (3/10/19   |
| A Two-Hitter   | Christian Lim (8 IP) 8  | <u> R Nick Dugan (1 IP) vs. Washington State (4/6/24</u>   |
| THE LAST TIME A CARDII   |   |  |
| Committed 3+ Errors in Ga  |   |  |
| Committed 4+ Errors in Ga  |   |  |
| COMMITTED 5+ EFFORS IN 68  | me  | 5, Lonnie Kauppila vs. USC (3/26/1   |
| Caught 3+ Runners Stealing   | 1   | 3, Joey Dixon at Oklahoma (4/2/23  |
| THE LAST TIME THE CAR  |   |  |
| Won 1-0  |   | at #3 Oregon State (10) (4/1/2)  |
| Lost 1-0   |   | at #8 Cal State Fullerton (2/16/1  |
| Had a Walk-Off Win   |   | 5-3 vs. Washington State (4/5/24   |
| Had a Walk-Off Loss  |   | 10-9 (11) at Texas Tech (4/1/24  |
| Overcame a Deficit Enterin   | a Ninth Innina or Late  | er for Win   |
|  |   | g 9th; Won 5-3 in 9 vs. Washington State (4/5/2  |
| Turned 3+ Double Plays   |   | 3 vs. Arizona State (5/11/24   |
| Turned 4+ Double Plays   |   | 5 vs. USC (4/3/1   |
| Turned 5+ Double Plays   |   | 5 vs. USC (4/3/1   |
| Turned 6+ Double Plays   |   | 6 at Texas (3/9/0  |
|  |   | 4-6-3, 1st Inning at Oregon State (5/11/1  |
| Hit into a Triple Play   |   | Lineout 1-6, 3rd Inning at UCLA (5/16/2  |
| Played 12+ Innings   |   | 16 vs. Washington (4/21/2  |
| Played 13+ Innings   |   |  |
| Played 14+ Innings   |   | 16 vs. Washington (4/21/2  |
| Played 15+ Innings   |   | 16 vs. Washington (4/21/2  |
|  |   | 16 vs. Washington (4/21/2  |
| Played 17+ Innings   |   | 18 vs. GCU (2/28/2   |
| Played 18+ Innings   |   | 18 vs. GCU (2/28/2   |
| Won Both Games of a Doub   |   | 11.1.0.7.4 vs. Dicc. (0.00F.00   |
| Lost Both Games of a Doubl   |   | 11-1 & 7-4 vs. Rice (2/25/2  |
|  |   | 4-0 & 15-6 vs. Cal State Fullerton (2/16/2   |
| Won in Extra Innings   |   | 13-6 (11) at Utah (3/30/2  |
| Lost in Extra Innings  |   | 9-7 (11) vs. Washington State (4/7/24  |
| W 0 D 0  |   | 0.1 vo. #6 Onogon State (6/00/0)   |
|  |   | 2-1 vs. #6 Oregon State (5/22/2)   |
|  |   | 10-9 (11) at lexas lech (4/1/24  |
| Lost a One-Run Game  |   |  |
| Lost a One-Run Game<br>Played to a Tie   |   | 5-5 (13) at California (4/7/01   |
| Lost a One-Run Game<br>Played to a Tie<br>Shut Out Opponent at Home  | 3   | 5-5 (13) at California (4/7/0i<br>8-0 vs. Arizona State (4/8/2)  |
| Lost a One-Run Game<br>Played to a Tie<br>Shut Out Opponent at Home<br>Shut Out Opponent on the F  | e<br>Road/Neutral   | 5-5 (13) at California (4/7/0<br>8-0 vs. Arizona State (4/8/2  |
| Lost a One-Run Game<br>Played to a Tie<br>Shut Out Opponent at Home<br>Shut Out Opponent on the F  | e<br>Road/Neutral<br>to-Back Games  | 5-5 (13) at California (4/7/0<br>8-0 vs. Arizona State (4/8/2<br>19-0 at Santa Clara (5/17/2   |
| Lost a One-Run Game Played to a Tie Shut Out Opponent at Homi Shut Out Opponent on the F Shut Out Opponent in Back   | e<br>Road/Neutral<br>to-Back Games<br>13-0 (7) vs. li   | 5-5 (13) at California (4/7/0<br>8-0 vs. Arizona State (4/8/2<br>19-0 at Santa Clara (5/7//2<br>ndiana (2/27/22) 8 5-0 vs. #2 Arkansas (2/27/2   |
| Lost a One-Run Game Played to a Tie Shut Out Opponent at Homi Shut Out Opponent on the F Shut Out Opponent in Back Was Shut Out at Home  | e<br>Road/Neutral<br>to-Back Games<br>13-0 (7) vs. li   | 5-5 (13) at California (4/7/0<br>8-0 vs. Arizona State (4/8/2<br>19-0 at Santa Clara (5/7//2<br>ndiana (2/27/22) 8 5-0 vs. #2 Arkansas (2/27/2<br>4-0 vs. Cal State Fullerton (61) (2/16/2   |
| Lost a One-Run Game  Played to a Tie  Shut Out Opponent at Homi Shut Out Opponent on the F Shut Out Opponent in Back  Was Shut Out at Home  Was Shut Out on the Road/  | a<br>Road/Neutral<br>to-Back Games<br>13-0 (7) vs. li<br>Neutral  | 5-5 (13) at California (4/7/0<br>8-0 vs. Arizona State (4/8/2<br>19-0 at Santa Clara (5/7//2<br>ndiana (2/27/22) 8 5-0 vs. #2 Arkansas (2/27/2<br>4-0 vs. Cal State Fullerton (61) (2/16/2   |
| Lost a One-Run Game  Played to a Tie  Shut Out Opponent at Homi Shut Out Opponent on the F Shut Out Opponent in Back  Was Shut Out at Home  Was Shut Out on the Road/  | a<br>Road/Neutral<br>to-Back Games<br>13-0 (7) vs. li<br>Neutral<br>ck Games  | 5-5 (13) at California (4/7/0<br>8-0 vs. Arizona State (4/8/2<br>19-0 at Santa Clara (5/17/2<br>ndiana (2/27/22) 8 5-0 vs. #2 Arkansas (2/27/2<br>4-0 vs. Cal State Fullerton (61) (2/16/2<br>5-0 at #21 Arizona (5/4/2  |
| Lost a One-Run Game Played to a Tie Shut Out Opponent at Home Shut Out Opponent on the F Shut Out Opponent in Back Was Shut Out at Home Was Shut Out on the Road// Was Shut Out in Back-to-Ba  | a<br>Doad/Neutral<br>to-Back Games<br>13-0 (7) vs. Ir<br>Neutral<br>ck Games  | 5-5 (13) at California (4/7/0<br>8-0 vs. Arizona State (4/8/2<br>19-0 at Santa Clara (5/7/2<br>Indiana (2/27/22) 8.5-0 vs. #2 Arkansas (2/27/2<br>4-0 vs. Cal State Fullerton (61) (2/16/2<br>5-0 at #21 Arizona (5/4/2<br>(10) vs. Santa Clara (5/5/15) 8.1-0 at USC (5/8/1   |
| Lost a One-Run Game Played to a Tie Shut Out Opponent at Homi Shut Out Opponent on the F Shut Out Opponent in Back Was Shut Out at Home Was Shut Out at Home Was Shut Out on the Road// Was Shut Out in Back to-Ba Beat a Ranked Opponent at   | e<br>load/Neutral<br>to-Back Games<br>13-0 (7) vs. li<br>Neutral<br>ck Games  | 5-5 (13) at California (4/7/0<br>8-0 vs. Arizona State (4/8/2<br>19-0 at Santa Clara (5/7/2<br>ndiana (2/27/22) & 5-0 vs. #2 Arkansas (2/27/2<br>4-0 vs. Cal State Fullerton (61) (2/16/2<br>5-0 at #21 Arizona (5/4/2<br>(10) vs. Santa Clara (5/5/15) & 1-0 at USC (5/8/1  |
| Lost a One-Run Game  Played to a Tie  Shut Out Opponent at Homn Shut Out Opponent on the F Shut Out Opponent in Back  Was Shut Out at Home  Was Shut Out on the Road//  Was Shut Out in Back to-Ba  Beat a Ranked Opponent at  Beat a Ranked Opponent at   | e<br>Joad/Neutral<br>to-Back Games<br>13-0 (7) vs. Ir<br>Neutral<br>ck Games<br>1-0<br>Home                                 | 5-5 (13) at California (4/7/0<br>8-0 vs. Arizona State (4/8/2<br>19-0 at Santa Clara (5/7/2<br>ndiana (2/27/22) & 5-0 vs. #2 Arkansas (2/27/2<br>4-0 vs. Cal State Fullerton (61) (2/16/2<br>5-0 at #21 Arizona (5/4/2<br>(10) vs. Santa Clara (5/5/15) & 1-0 at USC (5/8/1<br>10-7 vs. #16 Oregon (4/21/2<br>11-10 at #5 Oregon State (4/14/2   |
| Lost a One-Run Game  Played to a Tie  Shut Out Opponent at Homi Shut Out Opponent on the F Shut Out Opponent in Back  Was Shut Out at Home  Was Shut Out at Home  Was Shut Out in Back-to-Ba  Beat a Ranked Opponent or  Beat a Ranked Opponent at   | e<br>coad/Neutral<br>to-Back Games<br>13-0 (7) vs. Ir<br>Neutral<br>ck Games<br>1-0.<br>Home<br>the Road<br>Neutral Site    | 5-5 (13) at California (4/7/0  8-0 vs. Arizona State (4/8/2 19-0 at Santa Clara (5/7/2  ndiana (2/27/22) 8 5-0 vs. #2 Arkansas (2/27/2  4-0 vs. Cal State Fullerton (61) (2/16/2 5-0 at #21 Arizona (5/4/2  (10) vs. Santa Clara (5/5/15) 8 1-0 at USC (5/8/1  10-7 vs. #16 Oregon State (4/14/2 2-1 vs. #6 Oregon State (5/22/2   |
| Lost a One-Run Game  Played to a Tie  Shut Out Opponent at Homi Shut Out Opponent on the F Shut Out Opponent in Back  Was Shut Out at Home  Was Shut Out at Home  Was Shut Out in Back to-Ba  Beat a Ranked Opponent at Beat a Top-10 Opponent A Top-10 Opponent A Beat | Beack Games 13-0 (7) vs. In Neutral ck Games 1-0 Home 1 the Road Neutral Site   | 5-5 (13) at California (4/7/0  8-0 vs. Arizona State (4/8/2 19-0 at Santa Clara (5/7/2  Indiana (2/27/22) 8 5-0 vs. #2 Arkansas (2/27/2  4-0 vs. Cal State Fullerton (61) (2/16/2- 5-0 at #21 Arizona (5/4/2  (10) vs. Santa Clara (5/5/15) 8 1-0 at USC (5/8/1  10-7 vs. #16 Oregon (4/21/2- 11-10 at #5 Oregon State (4/14/2- 21 vs. #6 Oregon State (5/22/2- 8-2 vs. #9 Arizona (5/9/2  |
| Lost a One-Run Game  Played to a Tie  Shut Out Opponent at Homi Shut Out Opponent on the F Shut Out Opponent in Back  Was Shut Out at Home  Was Shut Out on the Road// Was Shut Out on the Road/ Baet a Ranked Opponent at Beat a Ranked Opponent or Beat a Ranked Opponent at Beat a Top-10 Opponent at Beat a Top-10 Opponent at   | e load/Neutral to-Back Games 13-0 (7) vs. Ir Neutral ck Games 1-0 Home the Road Neutral Site Home                           | 5-5 (13) at California (4/7/0  8-0 vs. Arizona State (4/8/2 19-0 at Santa Clara (5/7/2  Indiana (2/27/22) 8.5-0 vs. #2 Arkansas (2/27/2  4-0 vs. Cal State Fullerton (61) (2/16/2 5-0 at #21 Arizona (5/4/2  (10) vs. Santa Clara (5/5/15) 8.1-0 at USC (5/8/1  10-7 vs. #16 Oregon (4/21/2 11-10 at #5 Oregon State (4/14/2 2-1 vs. #6 Oregon State (5/22/2  8-2 vs. #9 Arizona (5/9/2 11-10 at #5 Oregon State (4/14/2                 |
| Lost a One-Run Game  Played to a Tie  Shut Out Opponent at Homs Shut Out Opponent on the F Shut Out Opponent in Back  Was Shut Out at Home  Was Shut Out at Home  Was Shut Out in Back to-Ba  Beat a Ranked Opponent at Beat a Ranked Opponent at Beat a Top-10 Opponent at Beat a Top-10 Opponent at 1  | e load/Neutral to-Back Games 13-0 (7) vs. Ir leutral ck Games 1-0 Home the Road Neutral Site load leutral Site leutral Site | 5-5 (13) at California (477/0  8-0 vs. Arizona State (4/8/2 19-0 at Santa Clara (5/77/2  4-0 vs. Cal State Fullerton (61) (2/16/2 5-0 at #21 Arizona (5/4/2  (10) vs. Santa Clara (5/5/15) & 1-0 at USC (5/8/1  10-7 vs. #16 Oregon (4/21/2 21 vs. #6 Oregon State (4/14/2 21 vs. #6 Oregon State (5/12/2  11-10 at #5 Oregon State (4/14/2 21 vs. #6 Oregon State (4/14/2 21 vs. #6 Oregon State (4/14/2 21 vs. #6 Oregon State (5/12/2 |
| Lost a One-Run Game  Played to a Tie  Shut Out Opponent at Homi Shut Out Opponent on the F Shut Out Opponent in Back  Was Shut Out at Home  Was Shut Out on the Road// Was Shut Out on the Road/ Baet a Ranked Opponent at Beat a Ranked Opponent or Beat a Ranked Opponent at Beat a Top-10 Opponent at Beat a Top-10 Opponent at   | e toad/Neutral to-Back Games 13-0 (7) vs. In Neutral ck Games 1-0. Home the Road Neutral Site the Road leetral Site ome     | 5-5 (13) at California (4/7/0  8-0 vs. Arizona State (4/8/2 19-0 at Santa Clara (5/7/2  Indiana (2/27/22) 8.5-0 vs. #2 Arkansas (2/27/2  4-0 vs. Cal State Fullerton (61) (2/16/2 5-0 at #21 Arizona (5/4/2  (10) vs. Santa Clara (5/5/15) 8.1-0 at USC (5/8/1  10-7 vs. #16 Oregon (4/21/2 11-10 at #5 Oregon State (4/14/2 2-1 vs. #6 Oregon State (5/22/2  8-2 vs. #9 Arizona (5/9/2 11-10 at #5 Oregon State (4/14/2                 |

| Won a Series Over a Ranked Opponent at Home (3+ Ga   |  |
|--|--|
|  | 2-1 vs. #16 Oregon (4/19 - 4/21/24<br>+ Games)                       |
| won a series over a nannea apponent on the road (s   | 3-0 at #20 Arizona State (5/5 - 5/7/2                                |
|  | O O de II EO NI IEO III Otato (O O O II E                            |
| Won a Series Over a Top-10 Opponent at Home (3+ Gan  | nes)   |
|  | 2-1 vs. #9 Arizona (5/7 - 5/9/2                                      |
| Won a Series Over a Top-10 Opponent on the Road (3+  | Games)   |
|  | 2-1 at #3 Oregon State (4/1 - 4/3/2)                                 |
|  |  |
| Won a Series Over a Top-5 Opponent at Home (3+ Gam   | _  |
| Man a Canica Oven a Ton E Opponent on the Deed (1).  | 2-1 vs. #4 Rice (3/9 - 3/11/1)                                       |
| Won a Series Over a Top-5 Opponent on the Road (3+ G | 2-1 at #3 Oregon State (4/1 - 4/3/2)                                 |
|  | 2"1 at #3 01"Ey0113tate (4/1" 4/3/2                                  |
| Swept a Series (3+ Games)                            | 3-0 at Rice (3/1 - 3/3/2   |
| Swept Backto-Back Series (3+ Games)                  | 3-0 vs. Oregon State (3/17 - 3/19/2)                                 |
| orrope basice basics is to to to barries,            | 3-0 vs. Utah (3/25 - 3/27/2  |
|  | 3-0 vs. California (4/6 - 4/8/2                                      |
| Swept 3+ Consecutive Series (3+ Games)               | 3-0 vs. Oregon State (3/17 - 3/19/2                                  |
|  | 3-0 vs. Utah (3/25 - 3/27/2  |
|  | 3-0 vs. California (4/6 - 4/8/2                                      |
|  |  |
| Swept a Pac-12 Series (3+ Games)                     | 3-0 at Washington State (5/18 - 5/20/2                               |
| Swept Back-to-Back Pac-12 Series (3+ Games)          |  |
|  | 3-0 vs. Oregon State (3/17 - 3/19/2                                  |
|  | 3-0 vs. Utah (3/25 - 3/27/2  |
|  | 3-0 vs. California (4/6 - 4/8/2                                      |
| Swept 3+ Consecutive Pac-12 Series (3+ Games)        | 0.0 vo. Onegon Otato (0.07, 0.00)                                    |
|  | 3-0 vs. Oregon State (3/17 - 3/19/2)<br>3-0 vs. Utah (3/25 - 3/27/2) |
|  | 3-0 vs. California (4/6 - 4/8/2)                                     |
|  | 3 0 V3. Odilioi Ilid (4/0 4/0/2)                                     |
| Was Swept in a Series (3+ Games)                     |  |
|  | 3-0 at UCLA (5/16 - 5/18/2   |
| Was Swept in Back-to-Back Series (3+ Games)          |  |
|  | 3-0 at #21 Arizona (5/3 - 5/5/2                                      |
|  | 3-0 vs. Arizona State (5/10 - 5/12/2                                 |
|  | 3-0 at UCLA (5/16 - 5/18/2   |
| Was Swept in 3+ Consecutive Series (3+ Games)        |  |
|  | 3-0 at #21 Arizona (5/3 - 5/5/2                                      |
|  | 3-0 vs. Arizona State (5/10 - 5/12/2                                 |
|  | 3-0 at UCLA (5/16 - 5/18/2   |
|  |  |
| Was Swept in a Pac-12 Series (3+ Games)              | 0.0 0+11014 (540 540)  |
| Man Durant in Deals to Deals Dea 10 Dealing (0. 0)   | 3-0 at UCLA (5/16 - 5/18/2   |
| Was Swept in Back-to-Back Pac-12 Series (3+ Games)   |  |
|  | 3-0 at #21 Arizona (5/3 - 5/5/2                                      |
|  | 3-0 vs. Arizona State (5/10 - 5/12/24<br>3-0 at UCLA (5/16 - 5/18/24 |
|  | 3-U al UULA (3/10 - 5/18/2)  |
| Mac Swant in 2. Consequitive Dec 19 Conice (2. Comes |  |
| Was Swept in 3+ Consecutive Pac-12 Series (3+ Games  | 3)   |
| Was Swept in 3+ Consecutive Pac-12 Series (3+ Games  |  |

| ALPHABETICAL  | L ROSTER      |  |                                |                            |            |  | 2024                    | STANFORD NUMERICAL RO            | STER                                      |   |   |                       |   |                              |   |
|---|---------------|--|--------------------------------|----------------------------|------------|--|-------------------------|----------------------------------|---|---|---|-----------------------|---|------------------------------|---|
| # NAME<br>Class   |               | POSITION   | HEIGHT                         | WEIGHT                     | B / T      |  | #1                      | NAME<br>Owen Cobb                | POSITION<br>INF/OF                        | HEIGHT<br>6-3                                 | WEIGHT<br>195   | B/T<br>R/R            | CLASS<br>GR                                   |                              | HIGH SCHOOL / LAST SCHOOL<br>Seattle, Wash. / Seattle Academy   |
| 2 Temo Bed  | cerra         | INF  | 6-1                            | 190                        | R/R        | JR   | 2                       | Temo Becerra                     | INF                                       | 6-1   | 190   | R/R                   | JR  | '                            | Clovis, Calif. / Buchanan                                       |
| 44 Brett Blai   |               | OF/C   | 6-1                            | 225                        | R/R        | JR   | 4                       | Saborn Campbell                  | OF  | 5-11  | 202   | R/R                   | JR  | Bloomfield                   | Hills, Mich. / Detroit Country Day                              |
| 23 Jaden Br   | uno           | RHP  | 6-4                            | 222                        | R/R        | SR   | 5                       | Trevor Haskins                   | INF                                       | 6-0   | 183   | R/R                   | JR  |                              | San Jose, Calif. / Valley Christian                             |
| 4 Saborn Ca   |               | OF   | 5-11                           | 202                        | R/R        | JR   | 6                       | Jimmy Nati                       | INF                                       | 6-1   | 213   | R/R                   | SO  |                              | ydney, Australia / Oakhill College                              |
| 1 Owen Col  |               | INF/OF   | 6-3                            | 195                        | R/R        | GR   | 10                      | Malcolm Moore                    | C   | 6-2   | 216   | L/R                   | SO  |                              | cramento, Calif. / C.K. McClatchy                               |
| 14 Sebastian  |               | INF  | 6-1                            | 193                        | R/R        | FR   | 11                      | Luke Lavin                       | C/1B                                      | 6-3   | 200   | L/R                   | FR  | Laguna Beach                 | Calif. / Santa Margarita Catholic                               |
| 25 Nick Duga<br>20 Nathan Fl                                  |               | RHP<br>RHP                                       | 6-2<br>6-4                     | 202<br>205                 | R/R<br>R/R | SO<br>GR   | 12<br>13                | Toran O'Harran<br>Ethan Hott     | RHP<br>OF                                 | 6-1<br>5-10                                   | 198<br>185  | R/R<br>R/R            | SO<br>SO                                      |                              | Rocklin, Calif. / Rocklin<br>Paradise Valley, Ariz. / Chaparral |
| 26 Sam Gare   |               | LHP  | 6-4                            | 230                        | L/L        | SO   | 14                      | Sebastian David                  | Ur<br>INF                                 | ე-10<br>6-1                                   | 193   | R/R                   | SU<br>FR                                      |                              | Medina, Wash. / Lakeside  |
| 15 Champ Ha   |               | OF   | 5-10                           | 208                        | R/R        | FR   | 15                      | Champ Hampton                    | OF  | 5-10  | 208   | R/R                   | FR  |                              | Ooltewah, Tenn. / Baylor School                                 |
| 5 Trevor Ha   |               | INF  | 6-0                            | 183                        | R/R        | JR   | 16                      | Brandon Larson                   | 1B  | 6-6   | 235   | L/R                   | SO  | Rock                         | lin, Calif. / Rocklin / UC San Diego                            |
| 13 Ethan Hot  |               | OF   | 5-10                           | 185                        | R/R        | SO   | 18                      | Kassius Thomas                   | RHP                                       | 6-2   | 190   | R/R                   | SO  |                              | eles, Calif. / Sierra Canyon / Duke                             |
| 24 Aidan Kee  | enan          | RHP  | 6-1                            | 192                        | R/R        | FR   | 19                      | Joey Volchko                     | RHP                                       | 6-4   | 205   | R/R                   | FR  |                              | Visalia, Calif. / Redwood                                       |
| 16 Brandon  | Larson        | 1B   | 6-6                            | 235                        | L/R        | SO   | 20                      | Nathan Fleischli                 | RHP                                       | 6-4   | 205   | R/R                   | GR  |                              | nerton, Calif. / Sacred Heart Prep                              |
| 11 Luke Lavi  |               | C/1B   | 6-3                            | 200                        | L/R        | FR   | 21                      | Charlie Saum                     | C   | 6-0   | 200   | R/R                   | JR  |                              | sand Oaks, Calif. / Thousand Oaks                               |
| 42 Christian  |               | LHP  | 5-10                           | 193                        | L/L        | FR   | 22                      | Cort MacDonald                   | OF  | 6-1   | 197   | L/L                   | SO  | • ,                          | as / Pantego Christian Academy                                  |
| 22 Cort Mac   |               | OF   | 6-1                            | 197                        | L/L        | SO   | 23                      | Jaden Bruno                      | RHP                                       | 6-4   | 222   | R/R                   | SR  | Wellington                   | , Fla. / American Heritage School                               |
| 10 Malcolm  |               | C  | 6-2                            | 216                        | L/R        | SO   | 24                      | Aidan Keenan                     | RHP                                       | 6-1   | 192   | R/R                   | FR  | Funo                         | Morgan Hill, Calif. / Live Oak                                  |
| 34 Trevor M<br>50 Gavin Nal                                   |               | RHP<br>LHP                                       | 6-1<br>6-0                     | 210<br>205                 | R/R<br>L/L | SO<br>ID   | 25<br>26                | Nick Dugan                       | RHP<br>LHP                                | 6-2<br>6-4                                    | 202<br>230  | R/R<br>L/L            | SO<br>co                                      |                              | ka, Calif. / St. Bernard's Academy                              |
| 6 Jimmy Na  |               | INF  | 6-0<br>6-1                     | 200<br>213                 | R/R        | JR<br>SO   | 20                      | Sam Garewal<br>Brady Reynolds    | C/OF                                      | 0-4<br>6-1                                    | 230<br>218  | L/R                   | SO<br>FR                                      | Sali dieân' raili' / railàni | Crest Academy / Northwestern<br>Bakersfield. Calif. / Libertv   |
| 12 Toran O'H  |               | RHP  | 6-1                            | 213<br>198                 | R/R        | SO   | 28                      | Matt Scott                       | C/OF<br>RHP                               | 6-7   | 210<br>247  | R/R                   | SO  |                              | Redding, Conn. / Joel Barlow                                    |
| 37 Tommy 0  |               | RHP  | 6-2                            | 218                        | R/R        | SR   | 30                      | Rvan Speshvock                   | RHP                                       | 6-1   | 199   | R/R                   | FR  |                              | Goleta, Calif. / Dos Pueblos                                    |
| 40 Ben Reim   |               | RHP  | 6-3                            | 193                        | R/R        | FR   | 33                      | Gabe Springer                    | INF                                       | 6-0   | 205   | S/R                   | SO SO   |                              | Boulder, Colo. / Fairview                                       |
| 27 Brady Re   |               | C/OF   | 6-1                            | 218                        | L/R        | FR   | 34                      | Trevor Moore                     | RHP                                       | 6-1   | 210   | R/R                   | SO  |                              | Golden, Colo. / Mullen  |
| 39 Jake Sapi  | •             | 1B   | 6-2                            | 220                        | R/R        | JR   | 36                      | Ty Uber                          | RHP                                       | 6-4   | 240   | R/R                   | JR  | (                            | Cameron Park, Calif. / Ponderosa                                |
| 21 Charlie Sa   | aum           | C  | 6-0                            | 200                        | R/R        | JR   | 37                      | Tommy O'Rourke                   | RHP                                       | 6-2   | 218   | R/R                   | SR  |                              | orristown, N.J. / Seton Hall Prep                               |
| 28 Matt Scot  | tt            | RHP  | 6-7                            | 247                        | R/R        | SO   | 38                      | Jack Svinth                      | RHP                                       | 6-1   | 197   | R/R                   | FR  | Rancho Santa Margarita       | Calif. / Santa Margarita Catholic                               |
| 30 Ryan Spe   |               | RHP  | 6-1                            | 199                        | R/R        | FR   | 39                      | Jake Sapien                      | 1B  | 6-2   | 220   | R/R                   | JR  |                              | Atwater, Calif. / Buhach Colony                                 |
| 33 Gabe Spri  | •             | INF  | 6-0                            | 205                        | S/R        | SO   | 40                      | Ben Reimers                      | RHP                                       | 6-3   | 193   | R/R                   | FR  |                              | lliso Viejo, Calif. / JSerra Catholic                           |
| 38 Jack Svin  |               | RHP  | 6-1                            | 197                        | R/R        | FR   | 42                      | Christian Lim                    | LHP                                       | 5-10  | 193   | L/L                   | FR  | Nashville, Te                | nn. / Montgomery Bell Academy                                   |
| 18 Kassius T  | homas         | RHP  | 6-2                            | 190                        | R/R        | SO   | 44                      | Brett Blair                      | OF/C                                      | 6-1   | 225   | R/R                   | JR  |                              | Gainesville, Fla. / Buchholz                                    |
| 36 Ty Uber<br>19 Joey Volo                                    | a la luc      | RHP<br>RHP                                       | 6-4<br>6-4                     | 240<br>205                 | R/R<br>R/R | JR<br>FR   | 50                      | Gavin Nalu                       | LHP                                       | 6-0   | 205   | L/L                   | JR  | Lâ                           | Mesa, Calif. / Cathedral Catholic                               |
| <ul><li>8 David Esq</li><li>17 Thomas E</li></ul>             |               |  | TTem<br>Sabor<br>Nick<br>David | Esquer                     | 1          | TEE-MO/BUH-SARE<br>SAY-BORN<br>DOO-GUN<br>ESS-KERR | -UH                     | Torar<br>Ben F<br>Jake           | n Nalu<br>n O'Harran<br>Reimers<br>Sapien | ТО  | NAY-LOO<br>RE-UN/OH-HAIR-UN<br>RHYME-ERS<br>SAPE-E-EN |                       |   |                              |   |
| 3 Steve Roc<br>7 Andre Me<br>Support Staf                     | ercurio<br>FF | Assistant Coac                                   | h / First Base                 | Coach                      |            | 5th Year<br>3rd Year                               | Sam (<br>Ethar<br>Aidar | Keenan                           |   | FLY-SHLEE<br>Gar-Wall<br>Hot<br>A-Den/Key-Nen |   | Ryan<br>Jack<br>Kassi | lie Saum<br>Speshyock<br>Svinth<br>ius Thomas |                              | SOM<br>SPESH-YOCK<br>SWINTH<br>CASH-ISS                         |
| Jeanette Morga<br>Ryan Kirby<br>Gunnar Cederbe<br>John Ursone |               | Director of Pla<br>Sports Perfor<br>Sports Medic | nyer Developr<br>mance<br>ine  | r, Baseball Opero<br>ment  | ations     |  | Jimm<br>                |                                  |   | MARE-KOO-RIO<br>NAT-EYE                       |   |                       | Volchko                                       |                              | YOU-BER<br>VOLCH-CO   |
| Nick Combo<br>Drew Miraglia                                   |               | Academic Ser                                     |                                |                            |            |  | 10                      | HERS<br>Malcolm Moore            | L/R                                       | SO  |   | <u>FIRST</u><br>11    | BASEMEN<br>Luke Lavin *                       | L/R                          | FR  |
| ni ess isili.gAlig  |               | Sports Equipn                                    | IGIIL                          |                            |            |  | 11                      | Malcolli Moore<br>Luke Lavin *   | L/R<br>L/R                                | SU<br>FR                                      |   | 11<br>16              | Euke Laviii * Brandon Larson                  | L/R<br>L/R                   | FR<br>SO  |
|   |               |  |                                |                            |            |  | 21                      | Charlie Saum                     | R/R                                       | JR  |   | 39                    | Jake Sapien                                   | R/R                          | JR  |
| ROSTER BY CLA   | ASS           |  |                                |                            |            |  | 27                      | Brady Reynolds *                 | L/R                                       | FR  |   |                       |   |                              |   |
| Freshmen  |               |  | <u>Junior</u>                  | 'S                         |            |  | 44                      | Brett Blair *                    | R/R                                       | JR  |   | INFIEL                | DERS  |                              |   |
| 11 Luke Lavi  |               | C/1B   | 2 1                            | Temo Becerra               |            | INF  |                         |                                  |   |   |   | 1                     | Owen Cobb *                                   | R/R                          | GR  |
| 14 Sebastian  |               | INF  |                                | Saborn Campbe              |            | OF   |                         | HANDED PITCHERS                  |   |   |   | 2                     | Temo Becerra                                  | R/R                          | JR  |
| 15 Champ Ha   |               | OF   |                                | Frevor Haskins             |            | INF  | 26                      | Sam Garewal                      | L/L                                       | SO  |   | 5                     | Trevor Haskins                                | R/R                          | JR  |
| 19 Joey Vold  |               | RHP  |                                | Charlie Saum               |            | C  | 42                      | Christian Lim                    | L/L                                       | FR  |   | 6<br>14               | Jimmy Nati                                    | R/R                          | SO  |
| 24 Aidan Kee  |               | RHP  |                                | Ty Uber<br>Jako Canion     |            | ≀HP<br>1D  | 50                      | Gavin Nalu                       | L/L                                       | JR  |   | 14<br>22              | Sebastian David                               | R/R                          | FR  |
| 27 Brady Reg  | •             | C/OF   |                                | Jake Sapien<br>Brott Blair |            | 1B<br>IF/C   | DICH                    | TUANNEN NITCUENC                 |   |   |   | 33                    | Gabe Springer                                 | S/R                          | SO  |
| 30 Ryan Spe<br>38 Jack Svin                                   |               | RHP<br>RHP                                       |                                | Brett Blair<br>Gavin Nalu  |            | IF/G<br>.HP  | 12                      | T-HANDED PITCHERS Toran O'Harran | R/R                                       | SO  |   | NIITEI                | ELDERS  |                              |   |
| 40 Ben Reim   |               | RHP  | ou t                           | JUVIII NAIU                |            | лг   | 18                      | Kassius Thomas                   | R/R                                       | SO  |   | <u>00171</u><br>1     | Owen Cobb *                                   | R/R                          | GR  |
| 42 Christian  |               | LHP  | Senior                         | rs                         |            |  | 19                      | Joey Volchko                     | R/R                                       | FR  |   | 4                     | Saborn Campbell                               | R/R                          | JR  |
| 0 1001011   |               | LIII   |                                | Jaden Bruno                | ı          | RHP  | 20                      | Nathan Fleischli                 | R/R                                       | GR  |   | 13                    | Ethan Hott                                    | R/R                          | SO  |
| Sophomores  |               |  |                                | Tommy O'Rourki             |            | RHP  | 23                      | Jaden Bruno                      | R/R                                       | SR  |   | 15                    | Champ Hampton                                 | R/R                          | FR  |
| 6 Jimmy Na  | ati           | INF  | -                              |                            |            |  | 24                      | Aidan Keenan                     | R/R                                       | FR  |   | 22                    | Cort MacDonald                                | L/L                          | \$0   |
| 10 Malcolm  |               | C  | <u>Gradua</u>                  | ate Students               |            |  | 25                      | Nick Dugan                       | R/R                                       | SO  |   | 27                    | Brady Reynolds *                              | L/R                          | FR  |
| 12 Toran O'H  |               | RHP  |                                | Owen Cobb                  |            | F/OF   | 28                      | Matt Scott                       | R/R                                       | SO  |   | 44                    | Brett Blair *                                 | R/R                          | JR  |
| 13 Ethan Hot  |               | OF   | 20 N                           | Nathan Fleischli           | I          | RHP  | 30                      | Ryan Speshyock                   | R/R                                       | FR  |   |                       |   |                              |   |
| 16 Brandon  |               | 1B   |                                |                            |            |  | 34                      | Trevor Moore                     | R/R                                       | SO  |   |                       |   |                              |   |
| 18 Kassius T  |               | RHP  |                                |                            |            |  | 36                      | Ty Uber                          | R/R                                       | JR  |   |                       |   |                              |   |
| 22 Cort Mac   |               | OF   |                                |                            |            |  | 37                      | Tommy O'Rourke                   | R/R                                       | SR  |   |                       |   |                              |   |
| 25 Nick Duga  |               | RHP  |                                |                            |            |  | 38                      | Jack Svinth                      | R/R                                       | FR  |   |                       |   |                              |   |
| 26 Sam Gare   |               | LHP  |                                |                            |            |  | 40                      | Ben Reimers                      | R/R                                       | FR  |   |                       |   |                              |   |
| 28 Matt Scot  |               | RHP  |                                |                            |            |  | ± 1;                    | tad at Multiple Desitions        |   |   |   |                       |   |                              |   |
| <ul><li>33 Gabe Spri</li><li>34 Trevor M</li></ul>            | -             | INF<br>RH  |                                |                            |            |  | LIS                     | ted at Multiple Positions        |   |   |   |                       |   |                              |   |
| o+ II €VUI. IVI   | וטטו ל        | III  |                                |                            |            |  |                         |                                  |   |   |   |                       |   |                              |   |



1 COBB GR | INF/OF | 6-3 | 195 | R/R SEATTLE, WASH.



2 TEMO BECERRA Jr | Inf | 6-1 | 190 | R/R Clovis, Calif.



4 SABORN CAMPBELL

JR | 0F | 5-11 | 202 | R/R
BLOOMFIELD HILLS, MICH.



TREVOR HASKINS Jr | Inf | 6-0 | 183 | R/R San Jose, Calie



6 JIMMY NATI SO | INF | 6-1 | 213 | R/R Sydney, Australia



10 MALCOLM MOORE SO | C | 6-2 | 216 | L/R SACRAMENTO, CALIF.



11 LUKE LAVIN FR | C/IB | 6-3 | 200 | L/R LAGUNA BEACH, CALIF.



TORAN O'HARRAN SO | RHP | 61 | 198 | R/R ROCKLIN, CALIF.



13 ETHAN HOTT SO | OF | 5-10 | 185 | R/R PARADISE VALLEY ARIZ



14 SEBASTIAN DAVID
FR | INF | 6-1 | 193 | R/R MEDINA, WASH.



CHAMP HAMPTON FR | OF | 5-10 | 208 | R/R



BRANDON LARSON
SO | 18 | 6-6 | 235 | L/R



18 KASSIUS THOMAS SO|RHP|6-2|190|R/R



JOEY VOLCHKO FR | RHP | 6-4 | 205 | R/R



NATHAN FLEISCHLI GR | RHP | 6-4 | 205 | R/R ATHERTON, CALIF.



21 CHARLIE Saum Jr | c | 6-0 | 200 | r/r Thousand Oaks, calie



22 CORT MACDONALD
SO | OF | 6-1 | 197 | L/L
ADLINGTION TEXAS



JADEN BRUNO Sr | RHP | 6-4 | 222 | R/R



AIDAN KEENAN FR | RHP | 61 | 192 | R/R



NICK DUGAN SO | RHP | 6-2 | 202 | R/R



26 SAM GAREWAL SO | LHP | 6-4 | 230 | L/L



27 BRADY REYNOLDS FR | C/OF | 6-1 | 218 | L/R BAKERSFIELD, CALIF.



28 MATT SCOTT SO | RHP | 6-7 | 247 | R/R REDDING, CONN.



RYAN SPESHYOCK FR | RHP | 6-1 | 199 | R/R GOLETA, CALIF.



33 GABE SPRINGER SO | INF | 6-0 | 205 | S/R BOULDER, COLO.



TREVOR MOORE
SO | RHP | 64 | 210 | R/R
GOLDEN, COLO.



JY UBER
JR | RHP | 6-4 | 240 | R/R
CAMERON PARK, CALIF.



37 TOMMY O'ROURKE SR | RHP | 6-2 | 218 | R/R MORRISTOWN, N.J.



38 JACK SVINTH FR | RHP | 6-1 | 197 | R/R RANCHO SANTA MARGARITA, CALIE



JAKE Sapien Jr | 18 | 6-2 | 220 | r/r atwater, calie.



40 REIMERS
FR | RHP | 6-3 | 193 | R/R
ALISO VIEJO, CALIF.



42 CHRISTIAN LIM FR | LHP | 5-10 | 193 | L/L NASHVILLE, TENN.



BRETT
BLAIR

JR | OF/C | 6-1 | 225 | R/R
GAINESVILLE, FLA.



50 GAVIN NALU JR | LHP | 6-0 | 205 | L/L LA MESA. CALIF.



8 DAVID ESQUER

CLARKE & ELIZABETH NELSON DIRECTOR OF BASEBALL



17 THOMAS EAGER

KATHY WOLFF
ASSISTANT BASEBALL COACH



3 STEVE RODRIGUEZ
ASSISTANT COACH



7 ANDRE MERCURIO ASSISTANT COACH



JEANETTE MORGANTI ASSISTANT ATHLETICS DIRECTOR, BASEBALL OPERATIONS