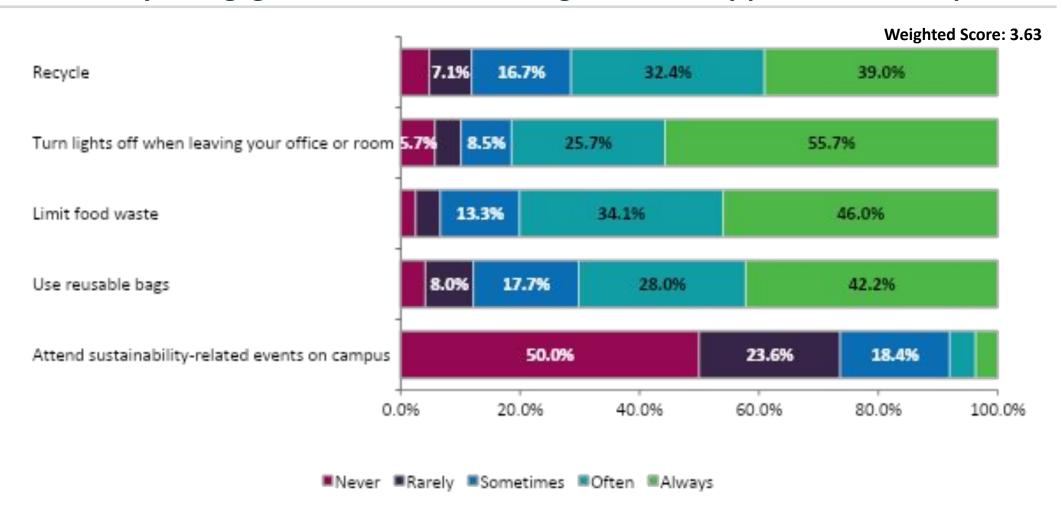
### NJIT Sustainable Culture Survey\_Student

Results and Analysis

#### How often do you engage in each of the following sustainability practices on-campus?

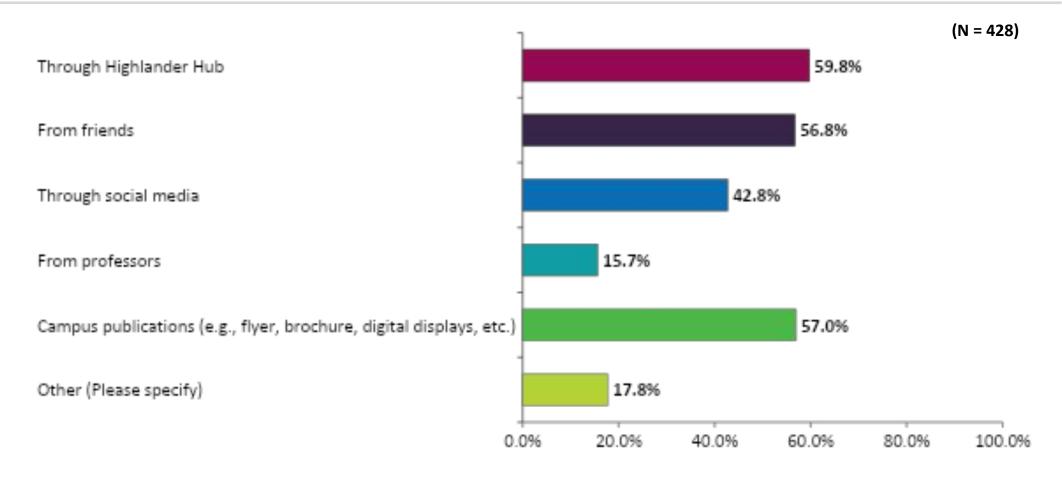


#### How often do you engage in each of the following sustainability practices on-campus?

Response	Never	Rarely	Someti mes	Often	Always	Weigh ted Score	Total Respo nses
Pocyclo	4.8%	7.1%	16.7%	32.4%	39.0%	3.94	420
Recycle	21	31	73	142	171	3.94	438
Turn lights off when leaving your office or room	5.7%	4.4%	8.5%	25.7%	55.7%	4.21	436
Turn lights off when leaving your office or room	25	19	37	112	243		
Limit food waste	2.5%	4.1%	13.3%	34.1%	46.0%	4.47	427
Limit 1000 waste	11	18	58	149	201	4.17	437
Hea rousable bage	4.1%	8.0%	17.7%	28.0%	42.2%	2.06	436
Use reusable bags	18	35	77	122	184	3.96	
Attand sustainability related ayants an earning	50.0%	23.6%	18.4%	4.4%	3.7%	1.00	126
Attend sustainability-related events on campus —	218	103	80	19	16	1.88	436
Weighted Score: 3.63							



#### How do you find out about campus events? (Check all that apply)





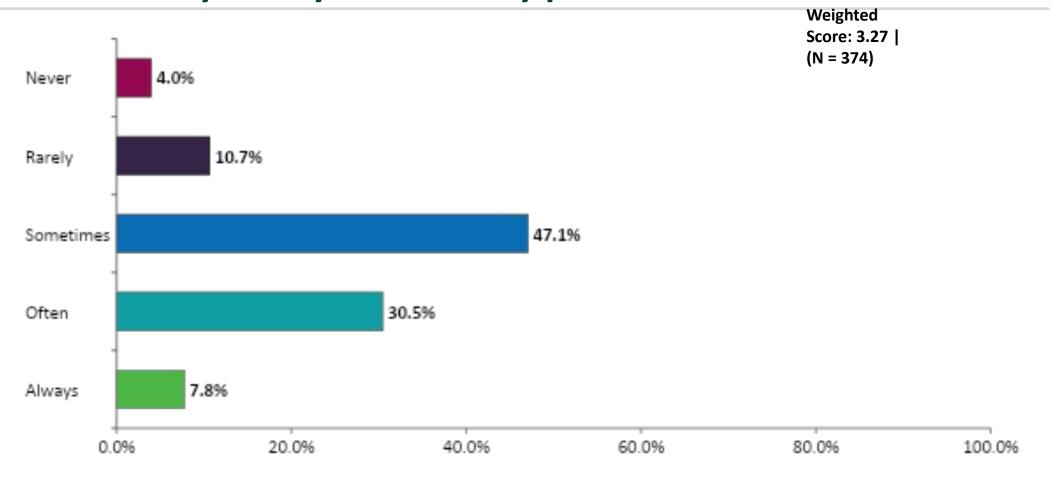
#### How do you find out about campus events? (Check all that apply)

Response	Count (N)	Percentage (%)
Through Highlander Hub	256	59.8%
From friends	243	56.8%
Through social media	183	42.8%
From professors	67	15.7%

#### How do you find out about campus events? (Check all that apply) (Continued)

Response	Count (N)	Percentage (%)
Campus publications (e.g., flyer, brochure, digital displays, etc.)	244	57.0%
Other (Please specify)	76	17.8%
Total Unique Responses	428	
Total Responses	1069	

### How often do you buy Eco-friendly products?



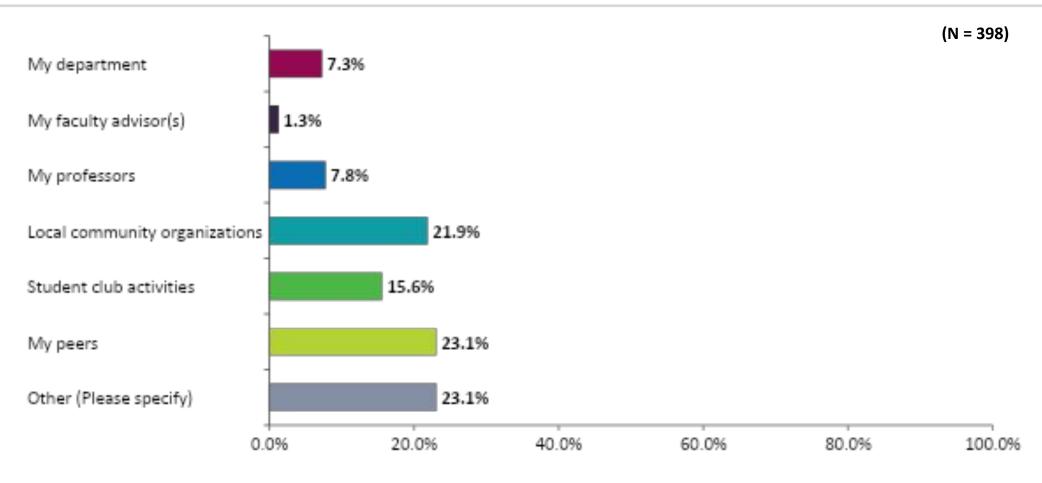


## How often do you buy Eco-friendly products?

Response	Count (N)	Value	Percentage (%)
Never	15	1	4.0%
Rarely	40	2	10.7%
Sometimes	176	3	47.1%
Often	114	4	30.5%
Always	29	5	7.8%
Total Responses	374		
Weighted Score	3.27		



#### Do you learn about sustainability ideas and practices from the following sources?





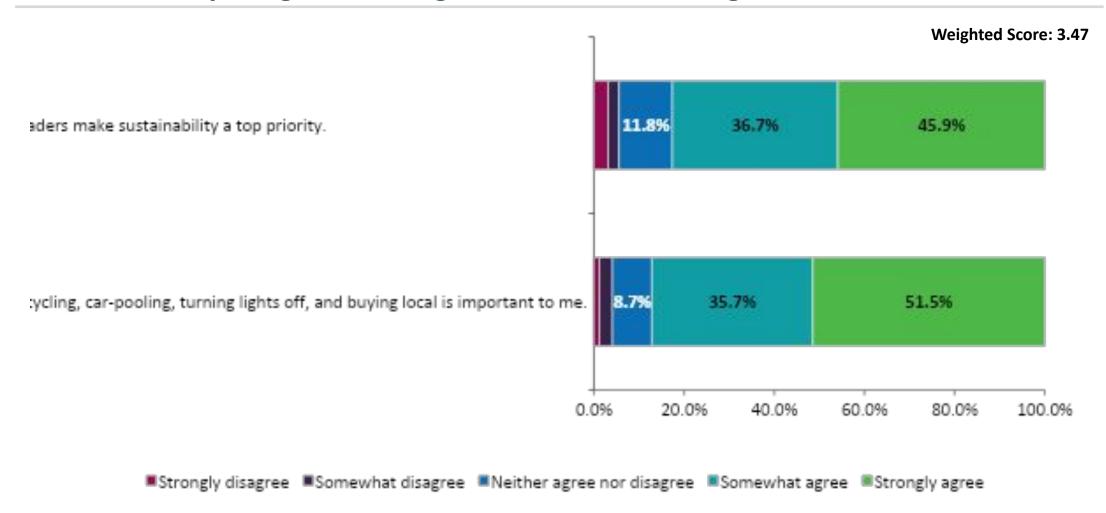
#### Do you learn about sustainability ideas and practices from the following sources?

Response	Count (N)	Percentage (%)
My department	29	7.3%
My faculty advisor(s)	5	1.3%
My professors	31	7.8%
Local community organizations	87	21.9%

#### Do you learn about sustainability ideas and practices from the following sources? (Continued)

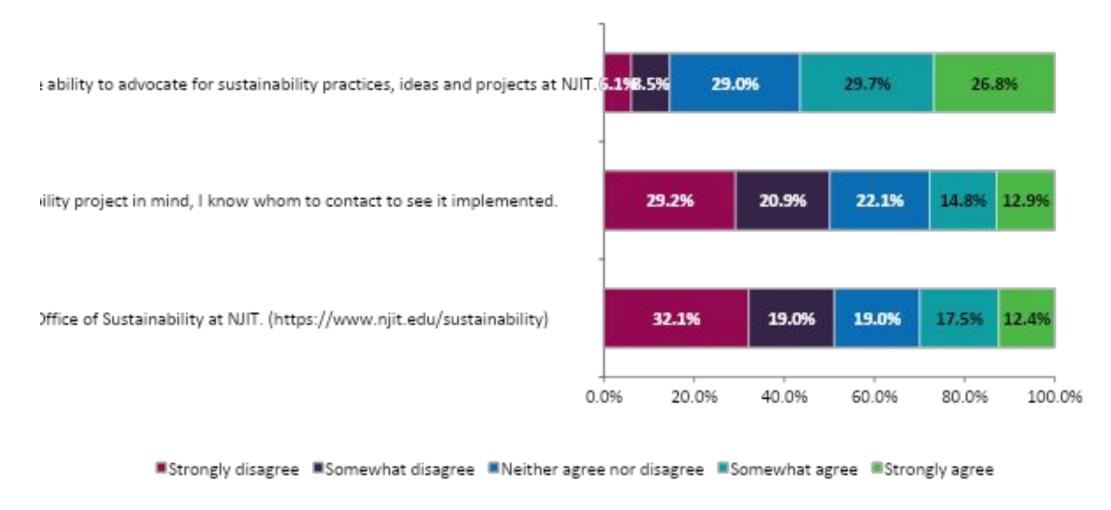
Response	Count (N)	Percentage (%)
Student club activities	62	15.6%
My peers	92	23.1%
Other (Please specify)	92	23.1%
Total Responses	398	

#### How much do you agree or disagree with the following statements?





#### How much do you agree or disagree with the following statements? (Continued)





#### How much do you agree or disagree with the following statements?

Response	Strongly disagree	Somew hat disagree	Neither agree nor disagree	Somew hat agree	Strongly agree	Weigh ted Score	Total Respo nses
It is important to me that the campus leaders	3.1%	2.4%	11.8%	36.7%	45.9%	4.2	414
make sustainability a top priority.	13	10	49	152	190		
Practicing sustainability behavior like recycling,	1.2%	2.9%	8.7%	35.7%	51.5%	4.33	
car-pooling, turning lights off, and buying local is important to me.	5	12	36	147	212		412

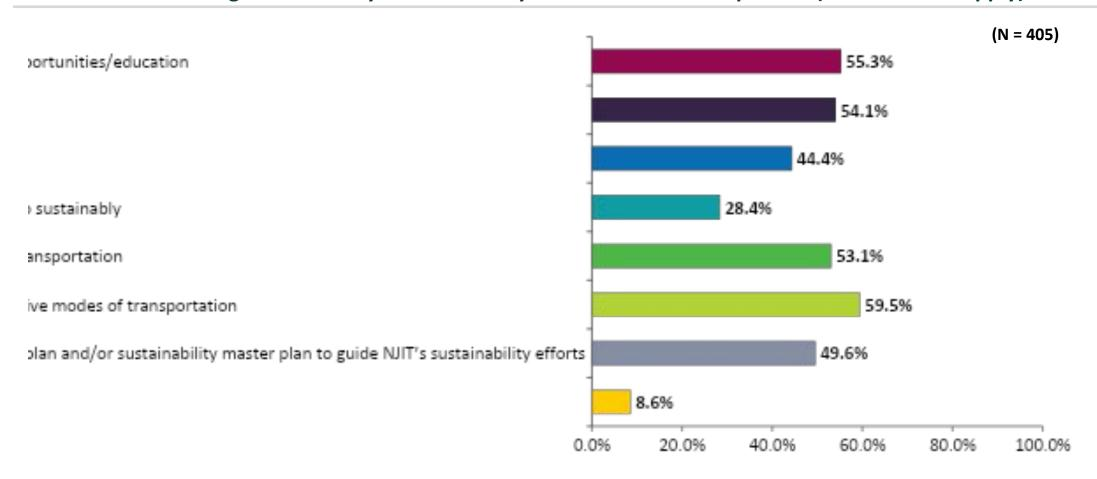


### How much do you agree or disagree with the following statements? (Continued)

Response	Strongly disagree	Somew hat disagree	Neither agree nor disagree	Somew hat agree	Strongly agree	Weigh ted Score	Total Respo nses
I believe I have the ability to advocate for	6.1%	8.5%	29.0%	29.7%	26.8%	3.63	411
sustainability practices, ideas and projects at NJIT.	25	35	119	122	110		
If I had a sustainability project in mind, I know	29.2%	20.9%	22.1%	14.8%	12.9%	2.61	
whom to contact to see it implemented.	120	86	91	61	53		411
I know about the Office of Sustainability at NJIT.	32.1%	19.0%	19.0%	17.5%	12.4%	2.59	
(https://www.njit.edu/sustainability)	132	78	78	72	51		411
Weighted Score: 3.47							



#### Which of the following sustainability initiatives do you think NJIT should pursue?(Check all that apply)





#### Which of the following sustainability initiatives do you think NJIT should pursue?(Check all that apply)

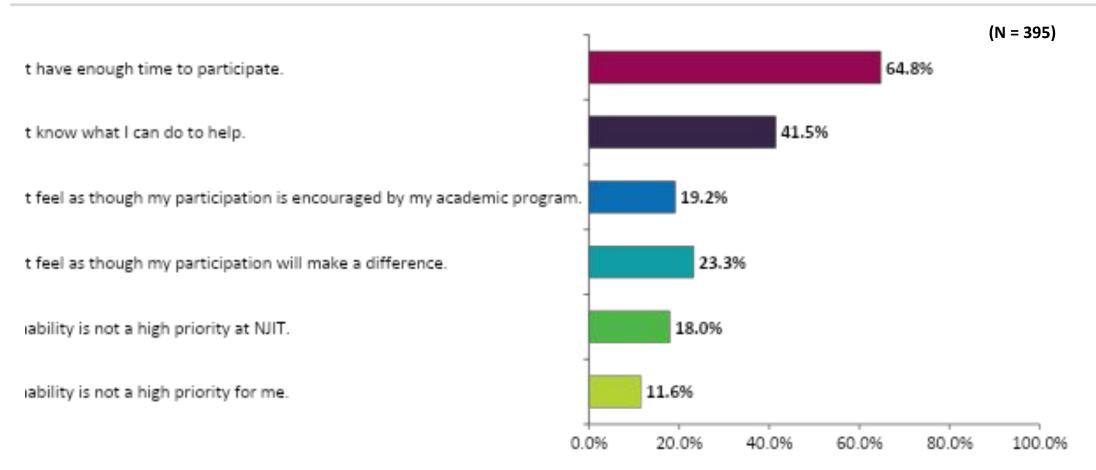
Response	Count (N)	Percentage (%)
Additional recycling opportunities/education	224	55.3%
On-campus composting	219	54.1%
Zero waste events	180	44.4%
More courses related to sustainably	115	28.4%
Alternative modes of transportation	215	53.1%
Accessibility to alternative modes of transportation	241	59.5%



# Which of the following sustainability initiatives do you think NJIT should pursue?(Check all that apply) (Continued)

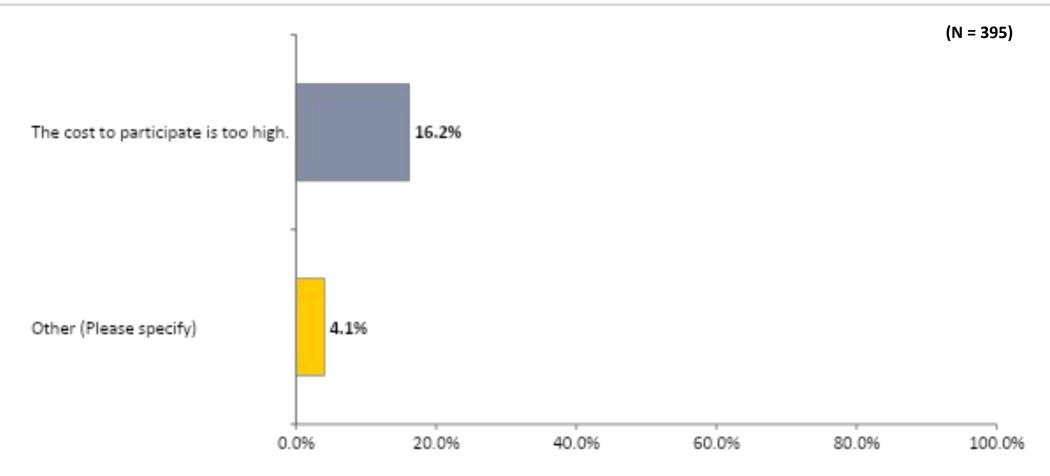
Response	Count (N)	Percentage (%)
Adopt a climate action plan and/or sustainability master plan to guide NJIT's sustainability efforts	201	49.6%
Other (Please specify)	35	8.6%
Total Unique Responses	405	
Total Responses	1430	

## Which of the following barriers apply to you when it comes to participating in sustainability-related efforts at NJIT? (Check all that apply)





# Which of the following barriers apply to you when it comes to participating in sustainability-related efforts at NJIT?(Check all that apply) (Continued)





# Which of the following barriers apply to you when it comes to participating in sustainability-related efforts at NJIT?(Check all that apply)

Response	Count (N)	Percentage (%)
I do not have enough time to participate.	256	64.8%
I do not know what I can do to help.	164	41.5%
I do not feel as though my participation is encouraged by my academic program.	76	19.2%
I do not feel as though my participation will make a difference.	92	23.3%
Sustainability is not a high priority at NJIT.	71	18.0%
Sustainability is not a high priority for me.	46	11.6%



# Which of the following barriers apply to you when it comes to participating in sustainability-related efforts at NJIT?(Check all that apply) (Continued)

Response	Count (N)	Percentage (%)
The cost to participate is too high.	64	16.2%
Other (Please specify)	16	4.1%
Total Unique Responses	395	
Total Responses	785	

## NJIT Sustainable Culture Survey\_Staff and Faculty

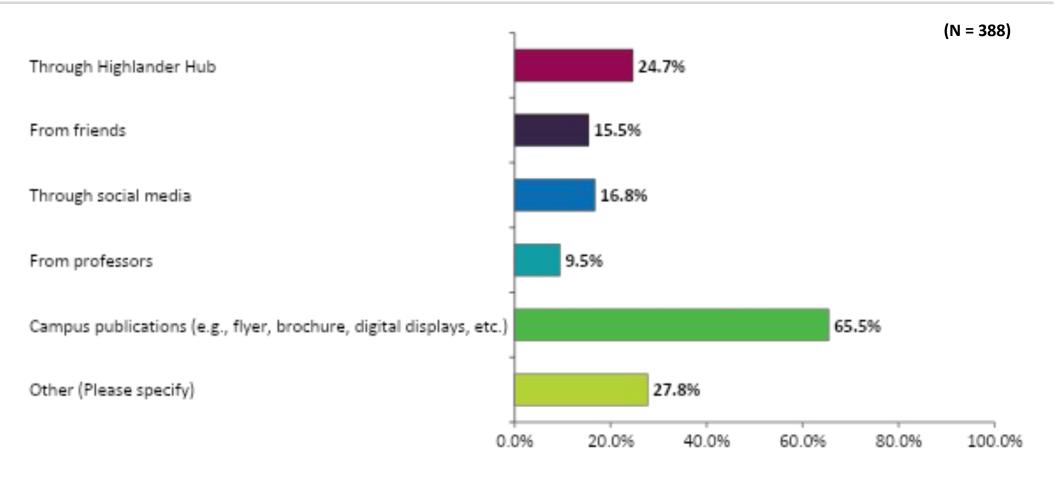
Results and Analysis

#### How often do you engage in each of the following sustainability practices on-campus?

Response	Never	Rarely	Sometim es	Often+Al ways	Weigh ted Score	Total Respo nses
Recycle -	2.5%	2.5%	11.0%	84.1%	4.22	402
	10	10	44	338	4.32	402
Turn lights off when leaving your office or room	1.7%	4.2%	10.0%	84.1%	4 27	402
	7	17	40	338	4.37	402
	1.5%	3.2%	14.1%	81.1%	4.19	402
Limit food waste	6	13	57	327		403
Hee would be as	3.7%	2.2%	10.0%	84.1%	4.24	402
Use reusable bags	15	9	40	338	4.24	
Attand sustainability related ayonts on savery	46.5%	25.8%	19.0%	8.8%	1.02	400
Attend sustainability-related events on campus -	186	103	76	35	1.93	400
Weighted Score: 3.81						



#### How do you find out about campus events? (Check all that apply)





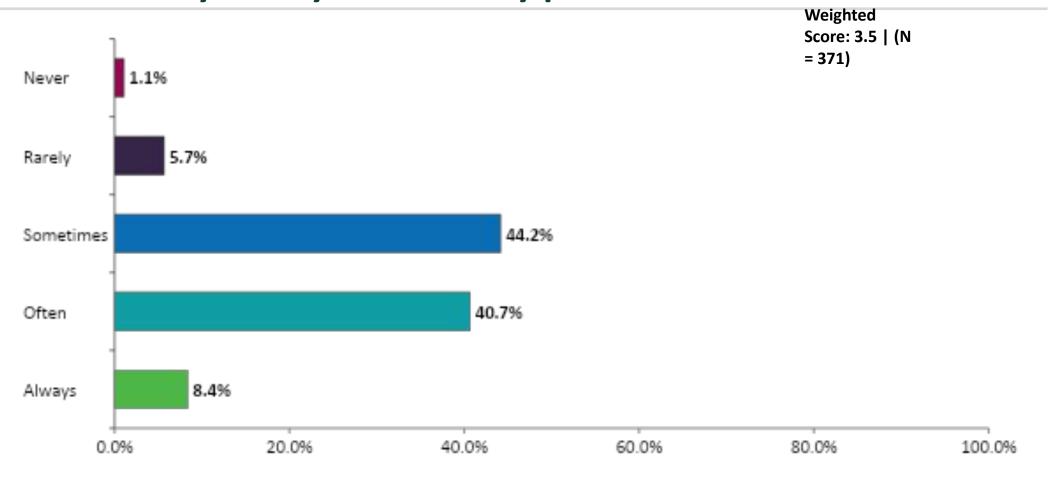
#### How do you find out about campus events? (Check all that apply)

Response	Count (N)	Percentage (%)
Through Highlander Hub	96	24.7%
From friends	60	15.5%
Through social media	65	16.8%
From professors	37	9.5%

#### How do you find out about campus events? (Check all that apply) (Continued)

Response	Count (N)	Percentage (%)
Campus publications (e.g., flyer, brochure, digital displays, etc.)	254	65.5%
Other (Please specify)	108	27.8%
Total Unique Responses	388	
Total Responses	620	

### How often do you buy Eco-friendly products?



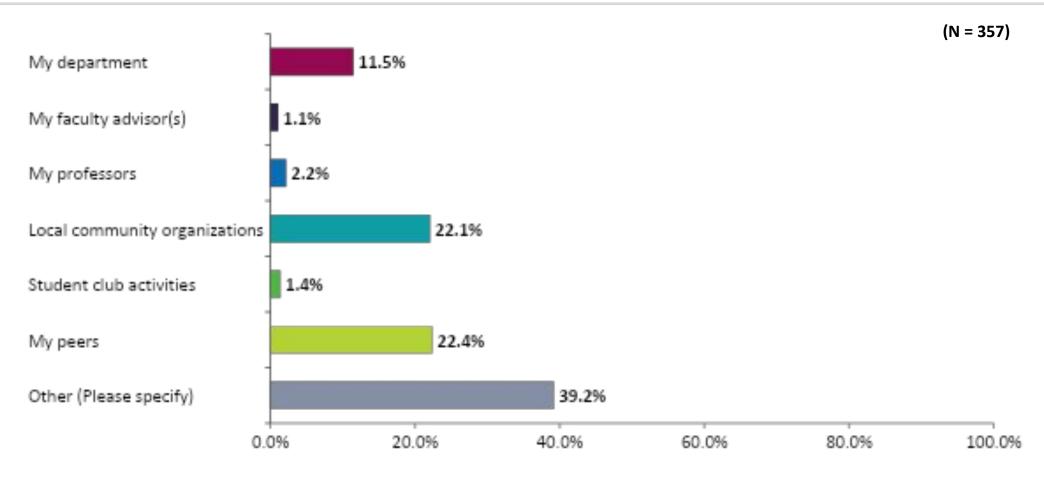


## How often do you buy Eco-friendly products?

Response	Count (N)	Value	Percentage (%)
Never	4	1	1.1%
Rarely	21	2	5.7%
Sometimes	164	3	44.2%
Often	151	4	40.7%
Always	31	5	8.4%
Total Responses	371		
Weighted Score	3.5		



#### Do you learn about sustainability ideas and practices from the following sources?





#### Do you learn about sustainability ideas and practices from the following sources?

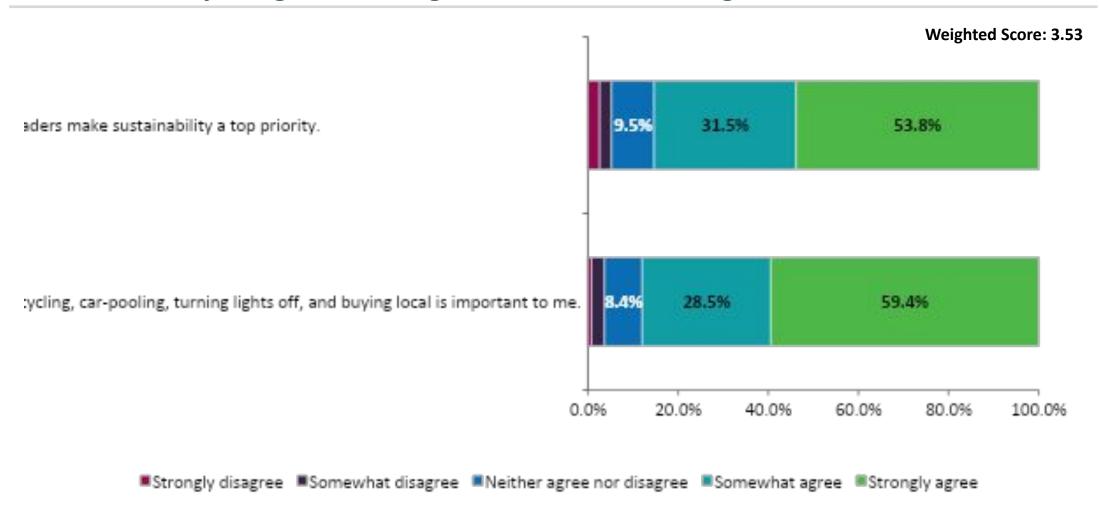
Response	Count (N)	Percentage (%)
My department	41	11.5%
My faculty advisor(s)	4	1.1%
My professors	8	2.2%
Local community organizations	79	22.1%



#### Do you learn about sustainability ideas and practices from the following sources? (Continued)

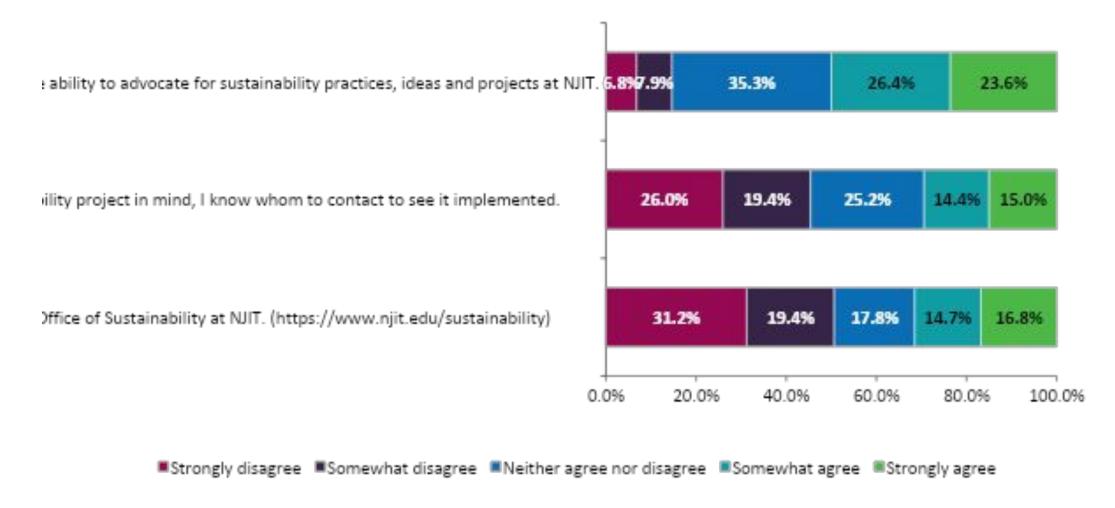
Response	Count (N)	Percentage (%)
Student club activities	5	1.4%
My peers	80	22.4%
Other (Please specify)	140	39.2%
Total Responses	357	

#### How much do you agree or disagree with the following statements?





#### How much do you agree or disagree with the following statements? (Continued)





#### How much do you agree or disagree with the following statements?

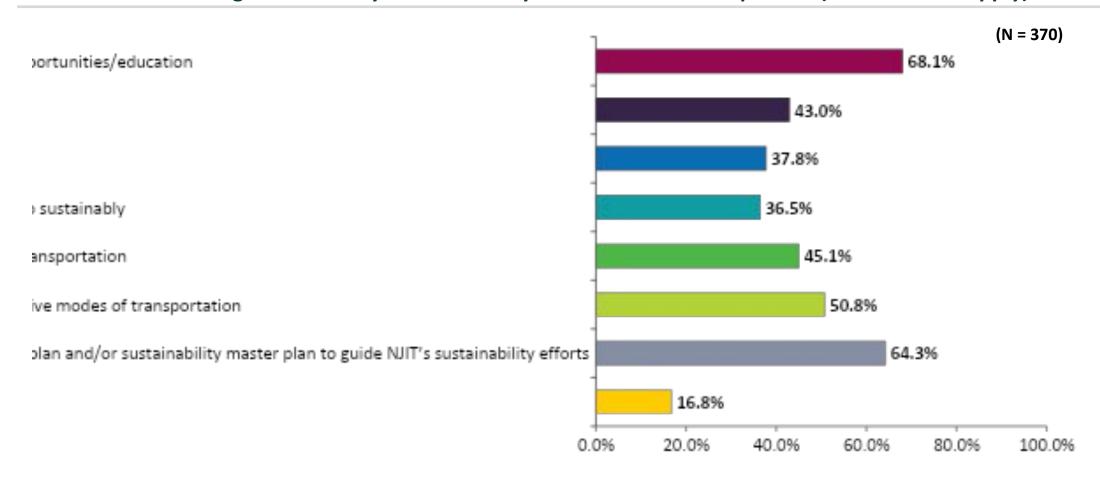
Response	Strongly disagree	Somew hat disagree	Neither agree nor disagree	Somew hat agree	Strongly agree	Weigh ted Score	Total Respo nses
It is important to me that the campus leaders	2.6%	2.6%	9.4%	31.5%	53.8%	4.31	381
make sustainability a top priority.	10	10	36	120	205		
Practicing sustainability behavior like recycling,	0.8%	2.9%	8.4%	28.5%	59.4%	4.43	
car-pooling, turning lights off, and buying local is important to me.	3	11	32	109	227		382



### How much do you agree or disagree with the following statements? (Continued)

Response	Strongly disagree	Somew hat disagree	Neither agree nor disagree	Somew hat agree	Strongly agree	Weigh ted Score	Total Respo nses
I believe I have the ability to advocate for	6.8%	7.8%	35.3%	26.4%	23.6%	3.52	
sustainability practices, ideas and projects at NJIT.	26	30	135	101	90		382
If I had a sustainability project in mind, I know	26.0%	19.4%	25.2%	14.4%	15.0%	2.73	
whom to contact to see it implemented.	99	74	96	55	57		381
I know about the Office of Sustainability at NJIT.	31.2%	19.4%	17.8%	14.7%	16.8%		
(https://www.njit.edu/sustainability)	119	74	68	56	64	2.66	381
Weighted Score: 3.53							

#### Which of the following sustainability initiatives do you think NJIT should pursue?(Check all that apply)





#### Which of the following sustainability initiatives do you think NJIT should pursue?(Check all that apply)

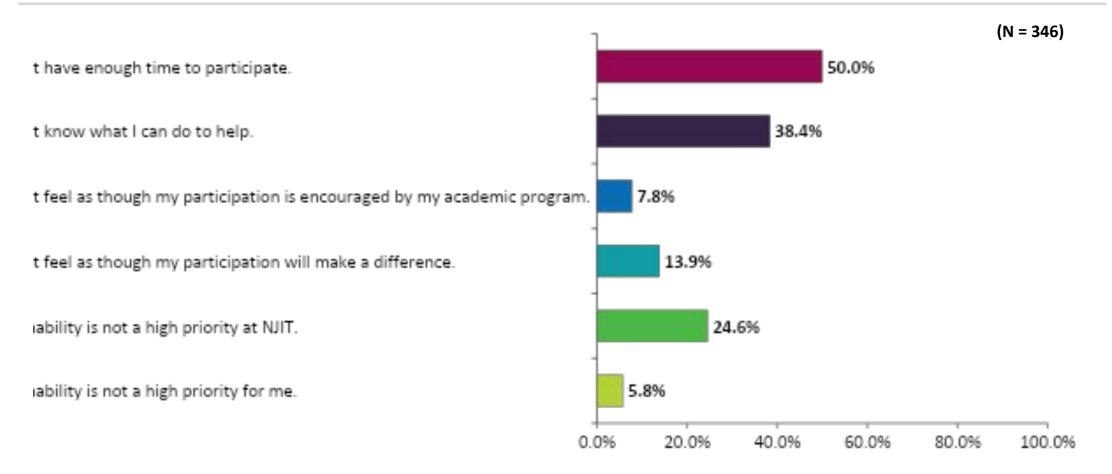
Response	Count (N)	Percentage (%)
Additional recycling opportunities/education	252	68.1%
On-campus composting	159	43.0%
Zero waste events	140	37.8%
More courses related to sustainably	135	36.5%
Alternative modes of transportation	167	45.1%
Accessibility to alternative modes of transportation	188	50.8%



#### Which of the following sustainability initiatives do you think NJIT should pursue?(Check all that apply) (Continued)

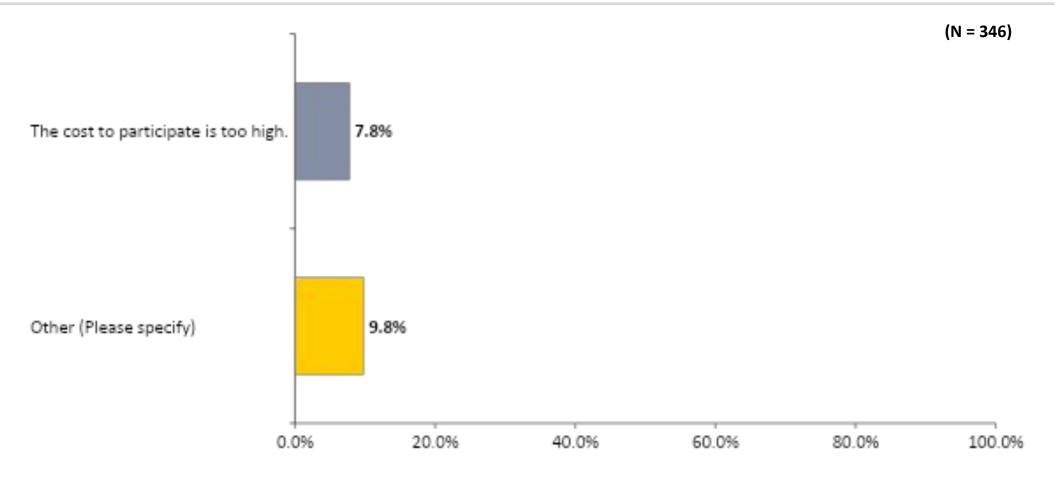
Response	Count (N)	Percentage (%)
Adopt a climate action plan and/or sustainability master plan to guide NJIT's sustainability efforts	238	64.3%
Other (Please specify)	62	16.8%
Total Unique Responses	370	
Total Responses	1341	

## Which of the following barriers apply to you when it comes to participating in sustainability-related efforts at NJIT? (Check all that apply)





## Which of the following barriers apply to you when it comes to participating in sustainability-related efforts at NJIT?(Check all that apply) (Continued)





## Which of the following barriers apply to you when it comes to participating in sustainability-related efforts at NJIT?(Check all that apply)

Response	Count (N)	Percentage (%)
I do not have enough time to participate.	173	50.0%
I do not know what I can do to help.	133	38.4%
I do not feel as though my participation is encouraged by my academic program.	27	7.8%
I do not feel as though my participation will make a difference.	48	13.9%
Sustainability is not a high priority at NJIT.	85	24.6%
Sustainability is not a high priority for me.	20	5.8%

## Which of the following barriers apply to you when it comes to participating in sustainability-related efforts at NJIT?(Check all that apply) (Continued)

Response	Count (N)	Percentage (%)
The cost to participate is too high.	27	7.8%
Other (Please specify)	34	9.8%
Total Unique Responses	346	
Total Responses	547	