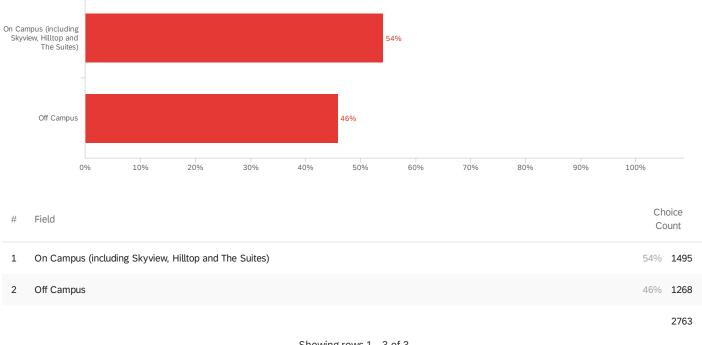
2022 Transportation Survey Report

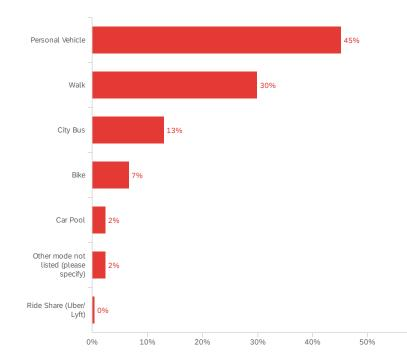
2022 Transportation Survey February 22, 2022 8:02 AM MST

Q1 - Where do you live?



Showing rows 1 - 3 of 3

Q2 - What is your primary mode when traveling to campus?



#	Field		oice ount
1	Personal Vehicle	45%	552
2	City Bus	13%	159
3	Walk	30%	366
4	Bike	7%	81
5	Car Pool	2%	29
6	Ride Share (Uber/ Lyft)	0%	5
7	Other mode not listed (please specify)	2%	29
			1221

70%

80%

60%

100%

90%

Showing rows 1 - 8 of 8



Other mode not listed (please specify)

Walking

Electric Longboard

longboard/car

Other mode not listed (please specify)

Other mode for listed (please specify)
Walk
Electric Skateboard
Only have to go in the summer. Via car
skateboard
Electric scooter
both personal vehicle and walking/biking depending on weather
skateboard
Walk
Personal vehicle then campus buses
Longboard
Campus bus
E-Scooter
Drive partway to campus then walk partway
MLINE
Campus Bus and Walking
Electronic Bike
Skateboard
School Bus
Electric scooter
Scooter
Electric scooter
Skateboard
Skate board
Car and walking

I walk and take the bus as parking is too expensive

campus?

During the past 12 months, approximately how many weeks did you commute to...

30+	
40	
40	
30	
28	
every week	
About 45	
50	
45	
2	
40	
7	
all of htem	
25	
30	
45	
24	
every week during the school year	
42	
22	

every week
12
roughly 20 - 25 weeks
12
7 weeks
0
100
50 weeks
24
16
Every week that I did not have online class so most weeks.
Every week
24 weeks
every week
20
32
24
36 weeks
28
32
30
21
7
52

30
21
42
30
Twice a week
Every week
Every week
8
27
40 weeks
7
20
about 15
52
28 weeks
33
20
32 weeks
50
I estimated about 28 weeks (from a few times during last spring but mostly from August 2021 until now.
every week we had class because i had labs during covid
Everyday
20
30

40
30
Every week multiple times in a day
35
40 weeks
100
40
200
28
19-21
150
50+
36
6
7
Every day but weekends
Every week
30
3
100+
8
All
everyday
40

25
most weeks
40
almost the majority of months except summer
23
roughly 50 weeks with holidays
30
24
Almost 5days a week
About 36 weeks
24
24 weeks
4
20
35
Every week
5 times a week
480
20
Everyday
20
45
40
26

30
40
0
20
6
6
45
30
52
100 times
every week that classes were in session
6
25
32
0
25
40
30 weeks
32
Every week
30
every week
36

Over 100
28
35
Everyday
25
22
52
35
36
30
22
36
40
32
52
Every week from aug-current
40
9 months
25
40
40
32
40
30

25
Every week
5 days a week for 6 months
32
35
20
35
25
All
Every week
32
7
10
9 months
34
6months
22
25
22
5
38
32
every week

30	
all weeks	
all	
every week for class	
about 48	
Everyday	
52	
25	
22	
Every week	
32	
38 weeks	
6	
20	
40	
32	
30	
32	
24	
38weeks	
10	
48	
48	
36	

40
4 times a week
0
20
Every week school was in session
Every week
every week
38
Every
6
36
everyday
30
Sweeks
2 months
12
1 month
30
No count lot of times
Every week there has been class in the Fall 2022 semester and Spring 2022 semester
30
23
every
0

30
around 30
36
50
30 or so
8
24
9 months
22
52
Every day that I went to school
30
20
20
45
16
every week
10
About 24 weeks
All of them
3
30
every week since school started, not over the summer though

40
all of them
20
Every Week
35
Every Week school has been in session
8
every day
38
30-40
Like 15
35
38
40
1-4
40
35
45
25
24
52
8 (spring semester only)

20
22
22
35
All (even during winter break)
16 weeks
26
45 weeks
Every day except weekends
32
Every week
28
every week besides summer
35
25
20
42 (all weeks excluding breaks) was in summer session, too
29
Most?
30 weeks
50% of the time
75% of the year
All of them

20
24
Every week for school
20
52
7
25
30
36
6
52
48
40
21
30
All of them
30
40
23
25 times
3
52
All weeks of the semesters within last 12 months

7			
1			
28			
0			
38			

Each week of the semester.

Everyday
all 12 months besides being on breaks
20
30
7
every week of school
1000
30
29
52
0
20
at least 40 weeks in a year
35
however many weeks is school
50
24
all

42		
20		
Every week		
40		
12		
32		
30		
30		
Every week		
26		
About 26 weeks		
50		
16		
Almost every week during school Spring/Fall Semester		
30		
48		
20 weeks		
34		
20		
None		
22		
every week during the 16 week semester.		
20-30		
At least 100 times		

At least 100 times

32
16
36
180
22
40
36
32
2
35
0
0
2
7
Every week I went to class at least 3 2 times a day.
everyweek we had class
28
16
8
60
35
36 weeks
52

Every week
30
32
9
250
22
36
90ish
20
26
Everyday of the week
16
6
I joined in Jan 2022 spring batch, I have travelled every week
20
35
5 weeks
5
15
25
16
25
208

All of them ...?

6			
24			
10			
40			
Most			

I have been here for a month only. I commute to campus every 5 days in a week.

25
18
18
6
35
28
Every week, approximately.
all of the weeks
19
~ 36 weeks
12
Every week besides spring 2021 semester
30
7
30
20
24
all

10 um alur
18 weeks
Everyday
24
12
24
2
Every week
30
44 weeks
6
30
36
23
32
every week
26
each week during the semester
10
22
52
40
105
25 weeks
all of them

18
22 weeks
6
50
6
what?? every week except break and summer
Monday-Friday and occasionally on the weekends
many of them
Every day
20
22
20
6
24
All
20
28
30 weeks
every week of school
30
30
6
45
20

Every week
30
20
20
36
32
25
Summers only
23 weeks
Most?
50
52
52
12
36
20-30
1
30 weeks
40
20
15
32
36
20

30
0
38
52 weeks
Every week
30
20
every week
0
52
32
45
32
28
Every week
every
0
32 Weeks
26
every week other than summer and winter
35
40
0
32

24
32
64
50
40 weeks
18 weeks at least
everyday
32
1
20
every week
300
36
6 months
26 weeks
every week beginning fall 2021
4
24
0
24
30
every single week.

I am a fresher and I am attending my classes without fail for the beginning of my semester.

every week
All school weeks
20
32 weeks
As many weeks as class has been in session for during the time period between 8/26-present
36
40
5
Everyday
17
48
200
32
every single week we had class so 16
32
36
5
20
8
30ish?
52
40
20
6

19
48
a lot
20
13
40
20
16
30
32
25
20
36
36 weeks
36
20
20 (but I've only been at NAU since Fall 2021)
30
20 weeks
5
2
23 weeks
16
12

6
6
35
4
5
40
20 weeks
52
32
25
5
45
40
3
32
48
almost every day of class
every week
50
Monday through Friday during school
8
30
40
21

5
30 weeks
39
46
48
8
48

I commute to campus every week when school is in session.

four			

all the days since i've came to the campus

peks	
y week	
y week	

20			
30			
35			
48			
30			
All of them			
36 weeks			
14 weeks			
8			
Every week			
28			
4			
35			
32 weeks			
52			
26			
40			
27			
21			
40			
45			
20 weeks			
1			

28 weeks

10
20
maybe a third of the school weeks
30
32
0
Every weekday during each semesters
20
30
16
12
20
All weeks school is in session
5 weeks
16
100s
0
every week once school started
21
At least twice a day
Every week ive lived here, so four.
37
every school week
Twice a week, 16 weeks

30-40
33
20
40
20
30
16
2
9 months
42
30
36
25
40
0
22
32
24
4
40
60
21
i walk to campus every week

36
36
9
30
6
0
Every week
maybe 30 or so
30
16
15
20+
0
52
8
Since school started
each week
32
all
4
40
21
4
51

21
20
4
16
23
32
All weeks
28
36
24
7
Every week (36)
10
40
30
40
45
14
16 times. This is my first semester at NAU
6 weeks
41
40
42
20

30	
5	
17	
30	
25	
15	
20	
52	
35	
33	
40	
Almost every week	
40	
40 weeks	
20	
16	
30	
40	
10	
45	
43	
32 weeks	
25	
60	

30			
52			
7			
32			
5			

Every week minus winter break

All school weeks	
35	
32	
31	
20	

Full fall semester and spring semester

20
5 weeks
0
40
All of them
Every class
30
24
30
18
40 weeks

Every week!

20

Every week, I work on campus as well

20 120
120
100
25
36
All
52
14
30
52
Every week that there was school
100
It's not much of a commute, I just have to cross the street
20
4
5
28
Every school day I rode my bike.

20 weeks
20
Every week
all of them
26
48
35
15
every week that we've had classes
48
40
5 weeks
25
22
52
Every week that school is in session
every week that school has been in session
44
4
almost every day
30
5
10
40

6 weeks
24 weeks
~30
35
SIXTEEN
40
50
44
All of the weeks that school is in session
50
52
45
40
38
34
every week of school
Every week
16
20
20
48
20
Once a day
28

5-7

Every week for the whole semester. I drive in from Williams.

every week
48
40
all
38
Ever week
Every Week
32
21
0
Every
30
12
6 weeks
20
25
48 weeks
Everyday
20
0
32
19

12	
20	
12	
almost all	
32	
20	
0	
12 (was abroad fall 2021)	
40	
30 weeks	
200	
all weeks	
6 months	
0	
6	
32	
36	
approximately 40 weeks	
32	
22	
Every Week	
30	
45	
8	

30
18
20
40
35
every week
35
35
9 months
30
15
25
50
All year
30
Everyday except weekends
20
a lot
every week
20
Everyday
4
30
20

Every week which school was in session

25
5
8
21
20
30
25
52
20 weeks in the last 12 months
40
45
60
35
20
12
40
9

Q20 - In a typical week, how many days do you commute to campus?

In a typical week, how many days do you commute to campus?

3	
5	
5	
4	
3	
4	
at least 3	
5-6	
4	
3	
0	
4	
2	
5 to 6	
4	
5	
4	
5	
4 days	
3	
3	
5	

4 out of 7
4
4 days
1
3 times a week
0
2 to 3
6 days a week
3
4
Three-four days per week
3
5 days
daily
4
2
5
7
5
2
5
5
4
4

4			
2			
4			
5			
4			
2			

3 days a week

4
2
5
5
4
7
5
5
4 days
6
3
2
5
5-7 times (sometimes on weekends for extracurriculars and studying in cline)

5

Everyday, neglect some weekends

5			
2			
3			
4			
4			
4			
8			
5			
5-6			
5			
5			
1			
6			
5			
4 days a week			
4			
4-5			
4			
4			
1			
4			
11			
All			
7 days			

5			
7			
5			
5			

about 3 days

4
4
all
5
5 days
4 or 5 days
7
4 days
4
5
1-2
5 days a week
5
10
4
Everyday
3
5
6

5
5
2
0
3 days
5
2
6
5
5
2 to 4 times
4 days a week (Mon-Thu)
6
5
2-4
0
3
8
4
3
All 7
4
3
4

5	
5	
4	
5	
6	
5	
4	
5	
4	
6	
5	
5	
4	
4	
7	
3	
4	
5	
4	
5	
5	
5	
4	
5	

5	
3	
5	
5	
5	
5	
4	
4	
5	
5	
Every day	
4	
4	
1-2	
2	
5	
4days	
5	
4	
4	
4-5 days	

3			
3			
4 days			

5
4-5
4
4
7
6
5
4
5
4
three to four

4-5 days
2
4
5
6
2
10
5
4-5
5
4
5

4 4 4 5 6 7 8 9 <td< th=""></td<>
4 4 6 7 6 7 7 7 8 9 <td< td=""></td<>
4 0 5 4 6 7 8 9 9 10 11 12 13 14 15 16 17 18 19 19 10 10 11 12 13 14 15 16 17 18 19 110 111 111 111 111 111 111 111 111 111 111 111 111 111 111 111 111 1111 1111 1111 1111 1111 1111 <
o s d <td< td=""></td<>
s c <td< td=""></td<>
4 6 2 5 6 7 6 7 6 7 7 8 9 <td< td=""></td<>
6 2 3 3 4 3 4 9 9 9 9 9 9 9 9 9 9 9 9 9 9 9
2 5 2 3 3 4 eveyday 4
5 2 6 3 everyday 4
2 6 3 everyday 4
6 3 everyday 4
3 everyday 4
everyday 4
4
3days
2 days
2
3 days
5
5
4 times a week
2

6
5
4
5
4
5
3
4
6
5 days a week
4
5
3
5
3
1-2
6
5
5 days a week
4
4
A good majority
1
6

4 out of 5 days
5
3
4
4-5
2
5
2-4 Days
4
five
5
6/7
5
3
5
4
1
5
3
5
4 days a week
5
5
3

2
10
4
4
4
3
5-7 days
5
5
1-2
5
Two
5 days a week
5
3
4
2
1 or 2. I take online classes and am Student Teaching
5-6
3
5
5
5
5-6

2-3
1
2
3
4
5
5
6
4
2
4
4
6
2-4
3
3
4
5
5
5
3
5 days
3
5

5		
4		
7		
0		
2-3		
0		
4		
4		
Two days		

4 days a week
5
3
5
4
5
7
6
5
5
5
5 days
5
5
5

5			
5			
5			
4			

3 days a week, twice a day on Tuesday and Thursdays

2
4
EveryDAY
5
4 days
4
5
3 days
3
3
5-6 days
4
5
4 days
4
4
None
5
6

3-4
Everyday
5
5
6
5
3.5
5
2
7
5
3
5
0
0
0
1
4 days
5
7
2
2
5
5

Every day
4
3
6
4
5
4
4
5
5
twice
4
3
6-8 times
4
3
4
4
4
3
2
3
5
3-4

5	
4	
4	
4	
3	
7	
5	
4	
5	
6	
4	
6	
2	
5	
4	
4 days a week.	
6days	
4	
4	
5	
4	
5	
4	
4	

4			
5			
3			
4			

Everyday

5			
3			
5			
0			
5 days			
2			
4			
2			
5			
5			
4			

5days

4 times a week	
4	
2	
5	
5	
6	
2-3	

5
4 days
5
5
2-3
7
31
5
5-6
5
5
7
5
5
7
2
3
3
3
7
2-3 days a week
5 days a week
5
5

2		
5		

5 days a week

2
2
4
4
5
5
4
Summer's
5 days
2-4
4-5
5
2
3 days
5
2
5
4 days/week
5
6
4

5		
5		
4		
4		
0		
4		
4 days		
4		
3		
4		
3		
0		
1		
3		
5		
4		
4		
5		
5 or 6		
0		
4 Days		
4		
5		
5		

5			
0			
3			
4			
4			
3			
4			
2			

three to four

5			
4			
0			
4			
5			
6			
5			

Five days

4-5 days a week	
5	
3	
5	
0	
4	
4	

monday through friday, 5	
Two days	
4	
5	
4	
5	
5 days a week	
4	
3	
5	
4	
5	
5	
5-6	
5	
3-4	
4 days	
3	
5	
2	
2	
2	
3	
6	

5
2
2
5
5
10
5
7
4
3
2
5
5
1
5
5
5
5
5
5
5
4 days
3
0

4 days	
5	
4	
5	
7	
7	
3	
3-4	
4	
4 days	
6	
5	
5	
4	
4	
4	
0	
5	
6	
3-4	
5	
5	
5	
5	

5	
5	
4	
6	
5 days	
3	
4	
5	
4	
5	

I commute to campus at least 4 days a week.

2 days

all the days

5		
4		
4		
5		
5		
4		
3		
4		
3		
5		
5		

5 days
5
5
2
6
5
6
3
5
5 days
1
2
2
5
2
4
3-4 days
2
5-6
7
2
3
5
5

5	
0	
6 days	
4	
5	
less than one	
4	
5	
0	
5	
5	
5	
5	
4	
5	
4	
twice	
4	
5	
5	
4-5	
5	
6	
At least five.	

In a typical week, how many days do you commute to campus?

4
7
4
2x - 3x
4
2
4
3
4
2
4
5
every day
5
5
5
3
4
0
6
4
4
4
4 5

4 Eduration 5 6 6 7 8 7 8 8 9 9 9 9 9 9 9 9 9 <tr td=""></tr>																																													
4 5 4 5 6 7 7 7 7 7 7 7 7 7 7 7 7 7 7 7 7 7 8 9 9 10 11 12 13 14 15 15 16 17 18 19 10 10 11 12 13 14 15 16 17 18 19 110 111 111 112 113 114 115 115 <tr td=""></tr>	4																																												
s 4 5 a b c d <tr td=""> <!--</td--><td>5 days a week</td></tr> <tr><td>4 5 3 6 7 8 7 7 7 7 8 9 <td< td=""><td>4</td></td<></td></tr> <tr><td>s a b c b c <td< td=""><td>5</td></td<></td></tr> <tr><td>3 3 6 Fixedys 3 1</td><td>4</td></tr> <tr><td>3 0 Fire days 3 1</td><td>5</td></tr> <tr><td>Redays S 3 THRE 0 7 0 5 6 7 8 9</td><td>3</td></tr> <tr><td>Fire days 5 3 THRE 4 7 0 5 6 Fire days 3 1</td><td>3</td></tr> <tr><td>5 3 THRE 4 7 0 5 6 Firedays 3 1 <tr <="" td=""><td>0</td></tr><tr><td>3 TRRE 4 7 7 9 9 5 6 Five days 3 1 <tr< td=""><td>Five days</td></tr<></td></tr><tr><td>THRE 4 7 6 Fire days 3 1 <tr< td=""><td>5</td></tr<></td></tr><tr><td>4 7 0 5 6 Five days 3 1</td><td>3</td></tr><tr><td>7 0 5 6 Five days 3 1 1 1 1 1 1 1 1 2 3 3 4</td><td>THREE</td></tr><tr><td>0 5 6 Five days 5 1 1</td><td>4</td></tr><tr><td>5 6 Five days 3 5 al 4</td><td>7</td></tr><tr><td>6 Five days 3 5 all 4</td><td>0</td></tr><tr><td>Five days 3 5 all 4</td><td>5</td></tr><tr><td>3 5 all 4</td><td>6</td></tr><tr><td>5 all 4</td><td>Five days</td></tr><tr><td>all 4</td><td>3</td></tr><tr><td>4</td><td>5</td></tr><tr><td></td><td>all</td></tr><tr><td>4</td><td>4</td></tr><tr><td></td><td>4</td></tr></td></tr>	5 days a week	4 5 3 6 7 8 7 7 7 7 8 9 <td< td=""><td>4</td></td<>	4	s a b c b c <td< td=""><td>5</td></td<>	5	3 3 6 Fixedys 3 1	4	3 0 Fire days 3 1	5	Redays S 3 THRE 0 7 0 5 6 7 8 9	3	Fire days 5 3 THRE 4 7 0 5 6 Fire days 3 1	3	5 3 THRE 4 7 0 5 6 Firedays 3 1 <tr <="" td=""><td>0</td></tr> <tr><td>3 TRRE 4 7 7 9 9 5 6 Five days 3 1 <tr< td=""><td>Five days</td></tr<></td></tr> <tr><td>THRE 4 7 6 Fire days 3 1 <tr< td=""><td>5</td></tr<></td></tr> <tr><td>4 7 0 5 6 Five days 3 1</td><td>3</td></tr> <tr><td>7 0 5 6 Five days 3 1 1 1 1 1 1 1 1 2 3 3 4</td><td>THREE</td></tr> <tr><td>0 5 6 Five days 5 1 1</td><td>4</td></tr> <tr><td>5 6 Five days 3 5 al 4</td><td>7</td></tr> <tr><td>6 Five days 3 5 all 4</td><td>0</td></tr> <tr><td>Five days 3 5 all 4</td><td>5</td></tr> <tr><td>3 5 all 4</td><td>6</td></tr> <tr><td>5 all 4</td><td>Five days</td></tr> <tr><td>all 4</td><td>3</td></tr> <tr><td>4</td><td>5</td></tr> <tr><td></td><td>all</td></tr> <tr><td>4</td><td>4</td></tr> <tr><td></td><td>4</td></tr>	0	3 TRRE 4 7 7 9 9 5 6 Five days 3 1 <tr< td=""><td>Five days</td></tr<>	Five days	THRE 4 7 6 Fire days 3 1 <tr< td=""><td>5</td></tr<>	5	4 7 0 5 6 Five days 3 1	3	7 0 5 6 Five days 3 1 1 1 1 1 1 1 1 2 3 3 4	THREE	0 5 6 Five days 5 1 1	4	5 6 Five days 3 5 al 4	7	6 Five days 3 5 all 4	0	Five days 3 5 all 4	5	3 5 all 4	6	5 all 4	Five days	all 4	3	4	5		all	4	4		4
5 days a week																																													
4 5 3 6 7 8 7 7 7 7 8 9 <td< td=""><td>4</td></td<>	4																																												
s a b c b c <td< td=""><td>5</td></td<>	5																																												
3 3 6 Fixedys 3 1	4																																												
3 0 Fire days 3 1	5																																												
Redays S 3 THRE 0 7 0 5 6 7 8 9	3																																												
Fire days 5 3 THRE 4 7 0 5 6 Fire days 3 1	3																																												
5 3 THRE 4 7 0 5 6 Firedays 3 1 <tr <="" td=""><td>0</td></tr> <tr><td>3 TRRE 4 7 7 9 9 5 6 Five days 3 1 <tr< td=""><td>Five days</td></tr<></td></tr> <tr><td>THRE 4 7 6 Fire days 3 1 <tr< td=""><td>5</td></tr<></td></tr> <tr><td>4 7 0 5 6 Five days 3 1</td><td>3</td></tr> <tr><td>7 0 5 6 Five days 3 1 1 1 1 1 1 1 1 2 3 3 4</td><td>THREE</td></tr> <tr><td>0 5 6 Five days 5 1 1</td><td>4</td></tr> <tr><td>5 6 Five days 3 5 al 4</td><td>7</td></tr> <tr><td>6 Five days 3 5 all 4</td><td>0</td></tr> <tr><td>Five days 3 5 all 4</td><td>5</td></tr> <tr><td>3 5 all 4</td><td>6</td></tr> <tr><td>5 all 4</td><td>Five days</td></tr> <tr><td>all 4</td><td>3</td></tr> <tr><td>4</td><td>5</td></tr> <tr><td></td><td>all</td></tr> <tr><td>4</td><td>4</td></tr> <tr><td></td><td>4</td></tr>	0	3 TRRE 4 7 7 9 9 5 6 Five days 3 1 <tr< td=""><td>Five days</td></tr<>	Five days	THRE 4 7 6 Fire days 3 1 <tr< td=""><td>5</td></tr<>	5	4 7 0 5 6 Five days 3 1	3	7 0 5 6 Five days 3 1 1 1 1 1 1 1 1 2 3 3 4	THREE	0 5 6 Five days 5 1 1	4	5 6 Five days 3 5 al 4	7	6 Five days 3 5 all 4	0	Five days 3 5 all 4	5	3 5 all 4	6	5 all 4	Five days	all 4	3	4	5		all	4	4		4														
0																																													
3 TRRE 4 7 7 9 9 5 6 Five days 3 1 <tr< td=""><td>Five days</td></tr<>	Five days																																												
THRE 4 7 6 Fire days 3 1 <tr< td=""><td>5</td></tr<>	5																																												
4 7 0 5 6 Five days 3 1	3																																												
7 0 5 6 Five days 3 1 1 1 1 1 1 1 1 2 3 3 4	THREE																																												
0 5 6 Five days 5 1 1	4																																												
5 6 Five days 3 5 al 4	7																																												
6 Five days 3 5 all 4	0																																												
Five days 3 5 all 4	5																																												
3 5 all 4	6																																												
5 all 4	Five days																																												
all 4	3																																												
4	5																																												
	all																																												
4	4																																												
	4																																												

5
2
5
5
5
3
4
3-4
4-5
5 days
3
3
3
7
4 times (m-th)
2
5
5
3
3
4
2
4
four days

3	
4	
5	
5	
4	
4	
5	
5	
3	
3	
3	
5	
2	
5	
4	
5	
5	
five	
5	
4	
4	
6	
30	
3	

2
5 days
2
5
6
5
3
4
3
5
4
5
5
5
5
6
3
10 days
0
2
4 days
5
5
5

5			
5			
4-5 days			
4			
5			
5			
4			
5			
4			
3			
5			
Five to six days			
4			
7			
5			
4			
3			
3-5			
5			
3 days a week			
2 days			
5			
4			
5			

4	
5	
5	
4	
5	
3	
5-6 days	
5 days	
3	
3	
4	
2	
4	
4	
4	
6 days	
5	
2	
4	
4-5	
4 times a week	
5	
4	
5 - 6 days a week	

4-5			
5			
0			
2			

Every day

4 days a week 2 times a day
3
4
FOUR
4-5
3
7
5 Days
7
4
4
2
5
4
5 days a week
3 to 4
5
5
1

4
5
everyday
3
5
Every day of the week.
6
4
5
4
4
6 days
5-6
5
5
0
Every
4
2
5
5
3-4
5 days
5

4	
0	
3	
4	
5	
4	
5	
5	
4	
5	
0	
5 days	
3	
5 days	
5	
all days	
5	
4	
6	
4	
3	
4-5x a week	
4	
6	

4
5
5
3
5
3
2-3
5
4
4 days a week
4
5
5 days a week
5
5
5 2-3
5 2-3 3
5 2-3 3 5
5 2-3 3 5 3
5 2-3 3 5 3 4
5 23 3 5 4 5
5 23 3 5 4 5 6

Everyday	
2	
3	
3	
4	
5 days a week	
5	
5	

3			
3			
4			

5			
2			

5-6 days a week

5

5			
5			
4			

Q21 - Please enter the approximate number of miles you travel one-way.

Please enter the approximate number of miles you travel one-way.

2
.5
2
9
2
1.2
1
3
3
0
1.4
2-4 depending on if I decide to walk or take the LOUIE Bus
25
2
1 mile
1.2
2
2
3
3
2
2 to 3 miles

1
5 miles
10
About .4-1 mile
0
1/4 of a mile
3 miles
8
1.2
1.5 miles
1 mile - 2 miles
3
1
1.5
1
2.4
2.5
1
60 miles from cottonwood
2
2
3
2

2

2
0.5
1
1
2 miles
2 miles
30 minutes travel
2
4
2
1
4
1.5
1
0.7 miles
2
4
10 mph
.3
1.6 miles (51 minute walk, 9 minute car ride)
2
0.5
2
1

0.5
2
4
1 mile
2
2-3
1.25
7 miles
2
0.4
2
10
1.5
8 miles
1.2
3
100
6 miles
5
4
2
2-3
1.2
3

1			
2			
5			
1.9 miles			
1.6 mi			
2 miles			
2			
3			
3			
4 miles			
1			
1 mile			
5			
1			
2			
100			
5			
1			
1			
.5			
3			
3			
4			
.5			

1
1
1.75
2
7
2
4
1
2
10
5
3.5
1.7
3
1.5
15
25
1.5 miles
7
2
1
0.25
6
4

Around 2
1.5
7
5
0.7
5
35
60
5
1.5
1
10 miles
3
1.5
3
1.7
3
7
1
1 3
3
3 2

1
1
5
3.3
5
1.5
6
.5
1
1
1.5
15
1
1
1
6
1 mile
2
1
1
4 miles
2
62
1.5 miles
.5

3	
3	
12	
3-4	
4.5	
5	
5 miles	
4	
2	
less than a mile	
1	
1.5	
2	
0.6	
1	
3	
.3	
1	
2-3	
3	
2	
.4	
4	
3	

1			
3			
.5			
0			
10			
5			
at least a mile			
5			
1			
3			
1			
1			
1.8 miles			
1			
1.2			
3 miles			
3			
2 miles			
3			
2			
1 mile			
0			
2			
1			

3
1
1.5
2
6.5
3
1.5
0.75
1.2
0.7
15
15
10
5
1
5
2
1.7 miles
2
1
Around 1.5 miles
1
1
about 1 mile

1 1 1 1 1 2 3 1 1 1 1 2 3 3 3 4 5 4 5 4 5 5 6 5 6 7 6 7 6 7 6 7 7 7 8 9 10 11 12 13 14 15 15 16 17 18 19 110 120 121 122 123 124 124 124 124				
1 1 2 3 mis 1 0.5 5 6 7 8 1 9 1 1 1 1. 2. 3. 4. 5. 4. 5. 5. 6. 7. 8. 9. 1. 1. 1. 2. 1. 3. 1. 3. 1. 3. 1. 3. 3. 3. 3. 3. 3. 3. 3. 3. 3. 3. 3. 3. 3. 3. 3. 3.	3			
1 1 3 miles 1 1 0 1	.5			
1 2 3mme 1 1 0 1 <	1			
2 3 miles 1 0.5 5 1 3 4 5 4 5 1 5 5 5 5 5 6 7 74 74	1			
3 niles 1 0.5 3 1 3 5 1 5 1 5 1 5 1 15 16 17 18 19 19 10 11 12 13 14 15 15 16 17 18 19 19 19 19 19 10 10 10	1			
1 0.5 5 1 3 5 1 5 1 5 1 5 1 5 1 5 1 5 1 5 1 5 1 5 1 5 1 5 6 1 5 5 6 1 5 5 6 5 5 6 5 6 7 74 74	2			
1. 5. 1. 3. 5. 1. 5. 1. 5. 1. 5. 1. 5. 1. 5. 1. 5. 1. 5. 1. 5. 1. 5. 1. 5. 1. 5. 1. 5. 1.	3 miles			
5 1 3 5 1 5 4 5 4 5 5 5 6 5 6 7 5 74 10	1			
1 3 -5 1 -5 4 5 1 5 1 5 1 5 1 5 1 5 1 <	0.5			
3 .5 1 .5 .6 .7 .1	5			
.5 1 .5 4 1 3 1 .5	1			
1 .5 4 1 1 3 2 1.5 miles 3 1.4 1.5 miles 1.4 1.5 miles 1.4 1.5 miles 1.4 1.5 miles 1.4	3			
.5 4 1 3 2 1.5 miles 3 14 14	.5			
 4 1 3 1.5 miles 7.4 140 	1			
1 3 2 1.5 miles 3 1.4 1.5	.5			
3 2 1.5 miles 3 7.4 140	4			
2 1.5 miles 3 7.4 140	1			
1.5 miles 3 7.4 140	3			
3 7.4 140	2			
7.4	1.5 miles			
140	3			
	7.4			
1.5	140			
	1.5			

6	
2	
2	
9	
2	
1	
2	
13 miles	
2 miles	
2 or 3 if walking	
45	
1mile	
0.5	
1	
5	
2	
5	
4-5	
4	
1	
2 miles	
4	
4	
3	

3

1	
1	
3	
30	
4	
3	
5	
1	
2	
1	
1 mile	
4	
7	
5	
5	
.5	
1/4 a mile just to get to campus	
1	
4	
.5	
2 miles	
5	
1	

2			
5			
.5			
0			
1			
1.5			

Less than a mile

2.5 rom my house to campus 10 min ride	
4	
3	
3	
2	
2	
0.2	
15	
about 5 miles	
3	
1	
2 miles	
1.5	
5	
8	
1.5	
4	

5		
1		
2 miles		
2		
.2		
.25		
5		
1 mile		
2		
1		
1		
11		
1		
2-3 miles		
2		
2		
3.5 miles		
5		
3		
1		
10		
1 mile		
4		
.6 miles		

1
1.5
0.3
2
1.5
18
1
1
5
2
2
6
1
1.5
10
3 miles
2
1
2
122
1.5
0.5
At least 5 a day
1 mile

Please enter the approximate number of miles you travel one-way.

5	
1	
7	
6	
6	
5	
6	
4	
4 miles	
1.20	
2	
2 miles	
1	
1	
8	
1.2	
5	
4.2 miles	
2	
60	
2	
1	
2	
1.6 miles	

5	
2	
2	
2.4mi	
2	
1.5	

In one month maybe 80 miles

10
1
2.5
75
2
2
0.6 miles
1mile
1.5
0.5
1 mile
.5
1
3
1.1
1
3

0.5	
3	
1.5	
8	
.5	
25	
3	
1 mile	
4	
1	
1	
6	
0.5	
2	
19	
5-10	
3	
5	
2	
3	
1.3	
5	
3 miles	
8 miles	

50		
1.5		
10 miles		
2		
1		
15		
<1		
0.5 miles		
3		
Don't know		
1/2		
1.5		
1.5		
1.5		
.5		
12		
4		
1		
1-1.5		
3 miles		
2		
8		
1.5		
5		

About 3
2
2.5
1
7
4
7
10
14
1 mile
7
8
12
3
1 mile
10
2
2
0.5
2
2
1
4
1.5

3
1-2
0
1
10 miles
.5
6
1.4
3
0
1
1
1
1.5
3
1
3
0
2 Miles
3
2
3

- 3 1
 - 7.5

3	
1.5	
8	
1	
15	
1	
1.5 miles	
8	
2	
1	
1.5	
1	
3	
1	
1.5 miles	
1.5	
1	
1.5	
1	
0	
3	
5	
3	
4	

5.5			
5 miles			
1			
1			
1.5			
17.5 miles			
2			
2			
1			
2			
0.25			
6			
2			
5-10			
1.5 miles			
2			
1			
15			
2			
2			
1-2			
2			
.5			
1			

1
1.33
2
5
10
3
2
2
2
12
5
2
2
0.7
3
.5
2.6
3
1
1 mile
4
0
4 miles
0.8

5
1
2
9
10
5
1
5 miles
7
2
2
6 miles
1.5 miles
2
1
2
.5
quarter mile
8
3
1 mile
1
10
10

1	
2	
3 miles	
2	
.5	
2	
15	
3	
approximately 2 miles	
2 miles	
2 miles	
2	
1	
10	
2.0	
15	
45	
1.2	
2.5	
1	
2	
30	
5 miles	
2	

2
60
1
5
3
5
8
1.5 miles
5
4
1 mile
0.5
~1
5
2miles
1
2
6
60
about 5
3
1.5
2
1

1 mile
4
1
half a mile
1
2
0
1
2
3
5
20
1
1.5
120 miles
200miles
1
2.5
1.5 miles
1
1
0. Always two way
5
1

5			
2-3			
5			
1.5			
5			
3 miles			
10			
8-10			
12			
2			
5			
10			
.75			
5			
1			
0			
2.4			
2			
.9			
2			
8			
4			
half a mile			

about 0.7miles to first class from off campus

0.2			
3			
4			
5			
0			
4			
2			
Three			
.1			
0.75			
5			
2			
5			
0			
1			
3			
0.5-1mile			
2			
.75			
5			
6			
1.5			
1			
5			

7	
1	
2	
2	
1	
6	
0	
3	
10	
10	
2	
1	
2.5	
1 mile	
2	
2	
5	
5	
5 1	
5 1 1	
5 1 1 1 1	
5 1 1 1 1 1.5	
5 1 1 1 1 3	
5 1 1 1 1 1.5 3 1 mile	
5 1 1 1 1.5 3 1 nile a nile	

2		
1-2		
2		
2		
4		
20		
2 miles		
17		
15		
46		
2		
3		
50		
1		
1.4		
two		
1		
2		
2		
1		
8		
5		
12		
15 miles		

1
2
2
2 miles
1
2
3
5
.25
18
3
7
3
5
2
1.5 miles
2
1
10
2
12
10
1
4

1
3
0.5 miles a day
2
2
1.5
4
7
1.5
6
5
1
1
10
25
1
1.5
.1
1 mile
1
6
0.5
1
1-2 depending on north or south

1
1
3
1-2
2
1
10
1
2
1
1.5
2
2
2
4
1
2.5 miles
maybe 5
1-2
5
4 miles
5
1
3

2	
2 miles	
1-2 miles	
2	
3	
FIVE	
1	
10	
4-5	
1-1.5	
0.25	
2	
2	
10	
2	
2	
about 1 or 2 miles a day	
2	
1	
2	
5	
2	

0.3

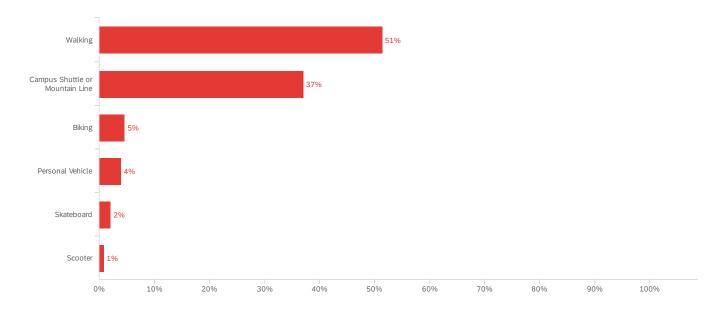
3

2
3
35
2-3
2
2
3
1.2
3
7
2
8
0.8
2
3.3
1
1
2
3
.5
5 Miles
2
5
3

2		
3		
5		
6		
1		
1.2		
1		
1.5		
1		
5		
2 miles		
4		
5		
3		
1		
5		
1		
3		
10 miles		
3		
1.5		
15		
10		
1.5		

>1	
1-2	
1	
0.2 miles	
2	
1	
1 mile	
3	
15	
2 miles	
1.5	
10	
2	
2	
3 miles	
1.5	
Maybe half a mile	
1	
1	
2	
1	
.5 miles	
.5	
2	

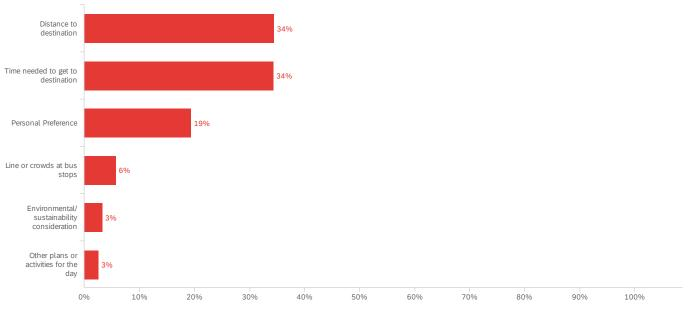
.5	
7	
2	
25	
15	
2	
7	
1.5	
5.2	
3.2	
15	
2 miles one-way	
1.5	
7	
4 miles	
1	
1	
1	



Q4 - What is your primary mode when travelling between locations on campus?

#	Field		oice ount
1	Campus Shuttle or Mountain Line	37%	1004
2	Walking	51%	1393
3	Biking	5%	125
4	Skateboard	2%	56
5	Scooter	1%	23
6	Personal Vehicle	4%	107
			2708

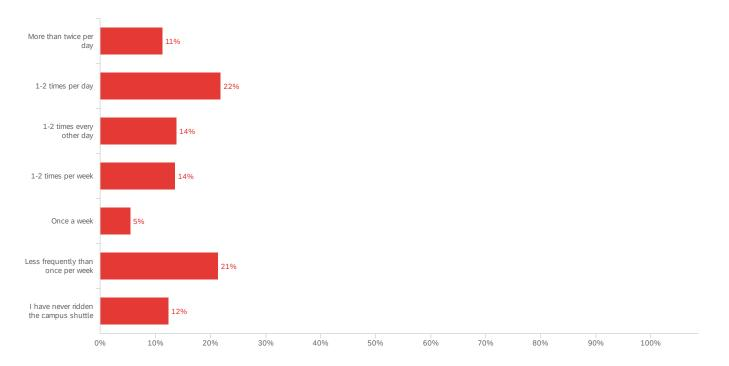
Showing rows 1 - 7 of 7



Q4 - Which of these factors most influences your mode of travel?

#	Field		oice ount
1	Personal Preference	19%	525
2	Time needed to get to destination	34%	929
3	Distance to destination	34%	931
4	Other plans or activities for the day	3%	70
5	Line or crowds at bus stops	6%	156
6	Environmental/ sustainability consideration	3%	89
			2700

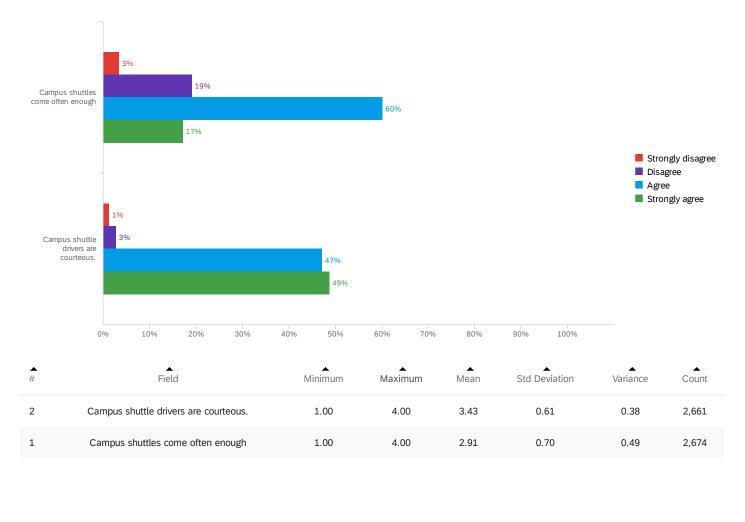
Showing rows 1 - 7 of 7



Q5 - On average, how often do you ride the campus shuttle?

#	Field		oice ount
1	More than twice per day	11%	306
2	1-2 times per day	22%	592
3	1-2 times every other day	14%	375
4	1-2 times per week	14%	368
5	Once a week	5%	148
6	Less frequently than once per week	21%	579
7	I have never ridden the campus shuttle	12%	336
			2704

Showing rows 1 - 8 of 8



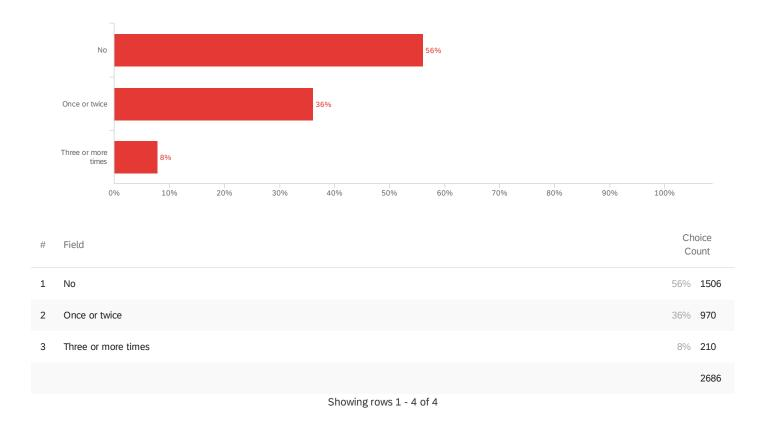
Q6 - Please indicate your level of agreement with the following statements:

#	Field	Strongly disagree	Disagree	Agree	Strongly agree	Total
1	Campus shuttles come often enough	3% 92	19% 512	60% 1610	17% 460	2674
2	Campus shuttle drivers are courteous.	1% 34	3% 73	47% 1256	49% 1298	2661

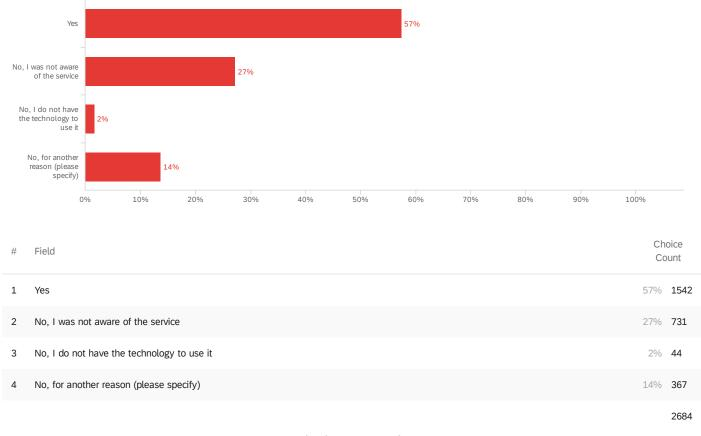
Showing rows 1 - 2 of 2

Q7 - This academic year, have you been late to class after waiting at the shuttle stop for

at least 20 minutes when buses were full on Louie or Jacks routes between 7 am - 3 pm?



Q8 - Do you use live GPS tracking system through the NAU app or online to find out when the next NAU bus will be arriving at your stop? For information visit



https://www.busgenius.com/map/nau or the GONAU app.

Showing rows 1 - 5 of 5

Q10_4_TEXT - No, for another reason (please specify)

No, for another reason (please specify)
Too lazy to get it
Don't use
no space on phone
I assume a bus will be there
Just don't use it
does not work

Don't feel like I need it It's a pain to use Looking up the times for busses is sufficent Doesn't work when I open it It usually doesn't work I know where to go The tracking for the Mountain Line is more often miss than hit. For Louie and Jacks line, it's fine but unnecessary because they come more often... I don't ride the bus I only use the MountianLine Live Map rarely works I'm just too lazy to be honest, i hope for the best when it comes to buses the city bus is the one that comes to my house I have used the shuttle once. just dont use it confusing UI I noticed when the bus comes out at the front Often doesn't load Connectivity issues it's confusing I have always known that was an option, but never knew what the service was called I don't ride the shuttle Don't want to It's confusing and I don't always have service.

I just wait

I use my personal vehicle to commute to class

Not needed

does not see to work correctly so I don't bother

Takes forever to pull it up on my phone-- I only use it if I am on a time crunch to get somewhere and I need to be sure I am taking the correct route

It has been glitchy for me and will not let me see the times anymore

I used to use it a lot and loved it but started walking more

I'm walking

Connection issues on campus make is difficult to use sometimes, so I avoid it.

I perceive it not to be as convenient as the MLINE tracking, where you just text the stop number to a phone number and times are provided for when the next bus will arrive

I don't use it

Don't really need it

I don't ride the bus

Very unreliable and inaccurate

App doesn't work

Sometimes doesn't work

i don't use the bus

it doesn't seem to work when i go on it

it's not accurate

I have never used the bus

I do not use the Campus shuttle

pure laziness

Not always correct

I know there will be a bus.

I don't feel the need to check the bus schedule

It is almost never accurate.

My phone broke twice last year and have not reinstalled it. The app was a bit confusing and had confusing graphic design.

It never loads.

I don't use it because I don't ride the shuttle

I don't use the shuttles

The GPS system never works well and is not very accurate

lags

It does not matter during high volume class changing times because you will either get there first or you won't

dont ride on the bus

The app is slow

Usually not in a hurry, so just wait.

Don't want to

I found it was often not functioning when I tried to use it

In the past it has not worked

Sometimes my phone won't load the information or it's not accurate always.

Don't use the bus

I don't use the bus

I do not ride the bus so I don't really pay attention to the service. I am aware of it though.

I don't ride the bus

Never used it

The tracking system is unreliable and hard to use

I typically don't need to use the shuttle service.

Don't take the shuttle

I use mountainline to get to work, and track their busses online. Dont use the other bussed though.

Dont ride the bus

i'm too cold in the mornings to open an extra app i just wait, me looking at a gps won't change anything

I looked at the beginning of the year and the timing doesn't work for me so I haven't used the technology

No need

It's inaccurate

dont need to

My app will not load it for some reason

I don't take the shuttle.

I have never tried

It is not easily tracked. Hard to tell direction and location.

I don't use the bus system

I do not use the shuttle

I don't ride the bus

every time I go into the app it says the bus stop is not active

inconvenient

too many apps

sometimes

I knew about it but they come pretty regularly

Because I do not get on the NAU bus

It doesn't really work or make sense when I use it

It's confusing to use

i have not taken the shuttle

I know the schedule well enough to not need it

I couldn't find it but I'll use it now

I don't use it
dont use bus
I don't take the shuttle
I don't use the bus.
i dont ride the bus
because i dont ride the bus.
I don't typically wait for a bus.
Not Accurate
I don't ride the shuttle
I have not needed to use the buses this year.
It's not always the most update so there's no purpose using it.
I don't need to
don't need to anymore as a 2nd year student
Doesn't work
the GPS system never works
I don't use the busses
I don't use the shuttle
I'm not using the shuttle
difficult to use
I don't use the NAU bus
Don't ride bus
I don't take the bus
I don't use the bus
I am confused and don't have time to learn to use it

no i have a select few times but i usually just wait about 5-8 minutes for the next bus

I don't use the bus system.

Doesn't always load with campus WiFi

I have never used the bus

Don't use the bus

I just leave myself enough time and I remember which service will be at the bus stop when I get there.

I just don't use it

Phone cannot download it

I use to but the buses will either come later or earlier than anticipated on the gps

Don't ride shuttle

I doesn't seem to work on my phone

I prefer walking to my classes

I do not use the bus system often enough

I don't use bus often but when I do I text the number with the stop

Don't use the bus

don't need to

Crashes my phone

I don't use the NAU bus service

I don't use the bus.

I do not use the bus

I don't need to use it

I just choose to walk, so I have no need for this system.

Doesn't work sometimes

I do not use the NAU buses

I don't use these services often enough.

Lazy

Not needed based on my class locations

i know the routes and it doesnt make a difference

i text the number

don't need it

I can fairly expect the bus to be close enough at any given time so it's not super important to me to need to check up on its exact location

They were quick enough and I did not bother checking the location

don't use it

The app will not work on my phone and never loads.

It's scary and I'm technologically inept.

The app is too cumbersome to use

It does not work

haven't used the bus

not accurate

I trust that one will be coming soon. I get to the bus stop early enough that it has never been important to me.

Lags on my phone

generally unreliable or not useful as I will be waiting for a bus no matter what the app reads

I did, but for the past year at least, the apps have not worked for me

it is hard to access it from the NAUgo app

it didn't work

Unnecessary

I don't use the shuttle

it doesnt work

If I have to go from sbs all the way to Wettaw in 20 minutes it will be quicker to wait regardless of when it'll come

I don't use the bus

App is difficult to navigate

They are not user friendly nor accurate.

I trust that the buses will arrive every 5-10 minutes, so I don't give it much thought.

No need to?

I am only on campus at times when the bus comes every 5 minutes, so that's plenty often enough for me and I don't need to track the bus

I have no need to track NAU buses because I do not ride them.

I attend classes and work remotely due to my disability

I dont bother

the GPS tracker does not seem to work when I try to use it.

I dont ride the shuttle

confusing

I do use it now but I just found out about it about 2 weeks ago and I've been on campus for 3 years now.

not always reliable

Nau app is annoying to use

I prefer not to ride the bus

I just forget that this is an option to look at

I could never get the app to work and show the busses schedule for when they were arriving.

Just not needed

Tried using it once, that app did not work at all.

it is confusing

I didn't need to

I just wait

Don't use the system often enough to look

Don't use the bus often enough to need it

They come pretty often.

I can wait

dont know how to access it

Don't want it

I use transit

I try to use it through the app but it never loads. I have not been able to get the tracker to work once this year

I don't think to do it

the app on NAUGo was too slow and I don't like having to click through all the links to find the map

it never loads

I used to use it in previous years but got rid of it because I did not find it very necessary for myself. I deleted it when we went online and kind of forgot that it existed.

I don't use the bus

I don't use the campus bus

Does work very well or show accurate times

Wifi does not work at the end of the hill at SOuth Village so I am not able to

Sometimes the website doesn't work but I don't use the buses to travel places when on a schedule so I have time to wait for the bus.

i just wait for it

dont know how o use it

the app isn't very accurate

The tracker in app doesn't work

if im using the bus I have to wait no matter what time it's expected

The app does not work correctly at all

The system is sometimes hard to load

I just wait. I haven't checked it out My phone is full not trying to get more apps I just don't. don't care I have it, never use it. Sometimes, only at nighttime. inconvenient It's too confusing, I prefer to guess. Dont ride the bus I don't know how the website works It's a clunky interface to use for a phone. it's hard to use I do not want to install NAU GO It doesn't work a lot of the time I don't think it's necessary for me not helpful app is funky It might be my phone, but I just couldn't see anything I'm just lazy. I don't use the shuttle often enough It's hard to read The app is confusing and difficult to use as opposed to Mountain Line

I've given up trying to ride the bus as it is always full and if I wait for the next one I am late

No, for another reason (please specify) The shuttles come regularly I don't use the bus anymore but I used to It does not give me accurate times I just don't use it. Limited cellular plan, cannot connect to wifi to check routes. I could never figure out how to use the app dont use the bus I just wing it meaning if it comes late it comes late if it comes early then its early I don't mind I don't use the bus because there is no stop at hilltop. Doesn't work on my phone (not sure why, I have an iPhone 13 and the newest version of the app) I Just wait for the bus to come I just wait for it I typically use the bus as my last option because I find it a little unreliable and I am usually on a time crunch don't really need to use it My phone doesn't have enough storage to download the app I don't care to track it I don't ride the bus I don't take the bus the gps tracking system isn't always accurate Bad user experience

The bus comes often enough I figure there will be one on the way in the next 5 minutes

I don't usually worry about when the next bus is going to come.

it is really confusing to figure out

They aren't accurate or don't work well most times

don't use the bus
The cell service on campus is pretty bad
I don't need to do so.
I don't ride the bus
l just wait
I always just wait. Mere laziness
i text the number
It's usually fast so i don't check
I just wait without checking for times.
It is not always accurate
Never needed to use it
Knowing when the bus will arrive does not change my decision to wait at that stop
don't need it
I use text message service for MLINE
No
I just haven't bothered to use it
I just get to the bus stop early enough so it doesn't matter
The app is buggy
i don't ride the bus
don't ride the shuttle
I don't use the shuttles; no need
I just choose to wait it out with anticipation
I have the tech to use it but not the tech savvy.
it hasn't had that info recently

not necissary

I don't ride the transit

The tracking this semester has been working very poorly.

I don't use the bus

I didn't want to

I do not use the buses often enough to download the app

Too many apps, not enough storage space

NA

I don't ride the shuttle or bus

I have never taken a bus

I know that the bus will eventually come, and watching it makes it seem like a longer wait

i've used it a few times, not every time

I don't want another app on my phone.

Doesn't work most of the time

n/a

I don't use the bus

Just don't want to

If I use a campus bus it's because it came before the mline

Tracking the bus via GPS won't make it arrive sooner, so I just wait.

Don't use buses

i just don't have the app

Don't really use the busses lol

Never ridden bus

I do not use the shuttle

No bad connection on campus

Don't care enough to check, I know they come very often

Don't know how to use it

No I just wait for the bus to come also I tried to use the tracker once but it wouldn't work on my phone w/o downloading the app first

The app doesn't work well.

Do not use the bus

just don't use it

I take mountain line outside of frequent NAU service hours.

I don't use the campus shuttle

wifi is too weak at bus stop

I never take the bus.

Dont have app

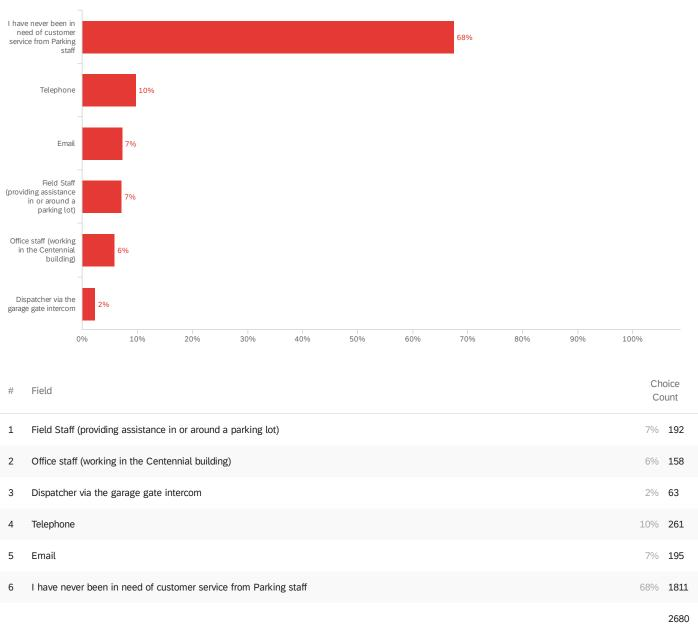
Not accurate

Haven't used it

I used to use it however I stopped because it was super buggy

I don't use the shuttle

Q9 - What customer service interaction have you predominately encountered with

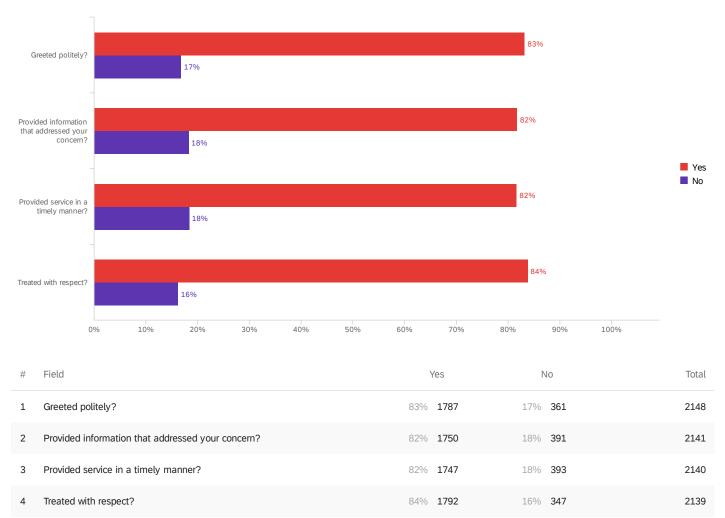


Parking staff?

Showing rows 1 - 7 of 7

Q10 - Thinking about the last time you received customer service from Parking staff via

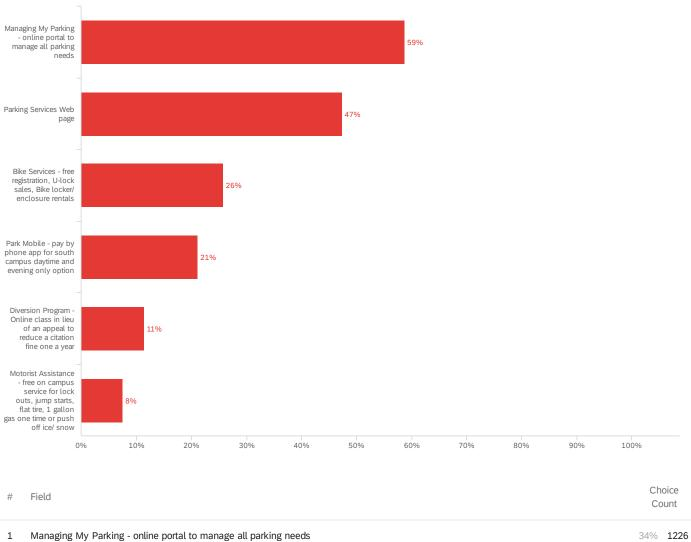
the method you selected in the prior question, were you...



Showing rows 1 - 4 of 4

Q11 - Parking Services strives to provide a wide array of options to better serve the

campus community. Please indicate all that you are aware of or have used.



1	Managing My Parking - online portal to manage all parking needs	34%	1226
2	Diversion Program - Online class in lieu of an appeal to reduce a citation fine one a year	7%	238
3	Parking Services Web page	28%	989
4	Bike Services - free registration, U-lock sales, Bike locker/ enclosure rentals	15%	538
5	Motorist Assistance - free on campus service for lock outs, jump starts, flat tire, 1 gallon gas one time or push off ice/ snow	4%	157
6	Park Mobile - pay by phone app for south campus daytime and evening only option	12%	441
			3589

Showing rows 1 - 7 of 7

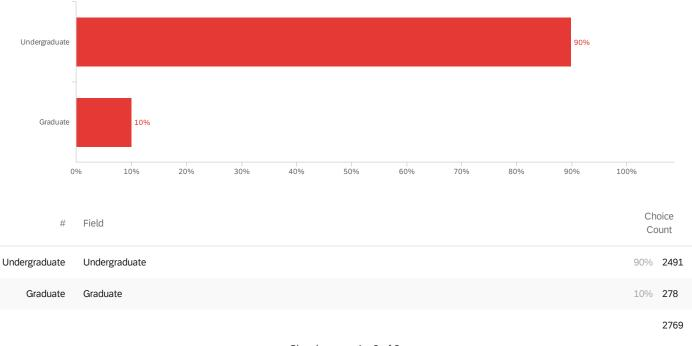








Career



Showing rows 1 - 3 of 3









Primary Academic College









Age	Э
-----	---

#	Field	Minimum	Maximum	Mean	Std Deviation	Variance	Count
1	Age	0.00	0.00	0.00	0.00	0.00	0







End of Report