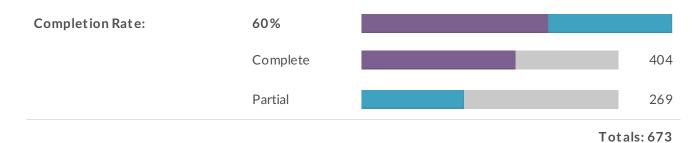
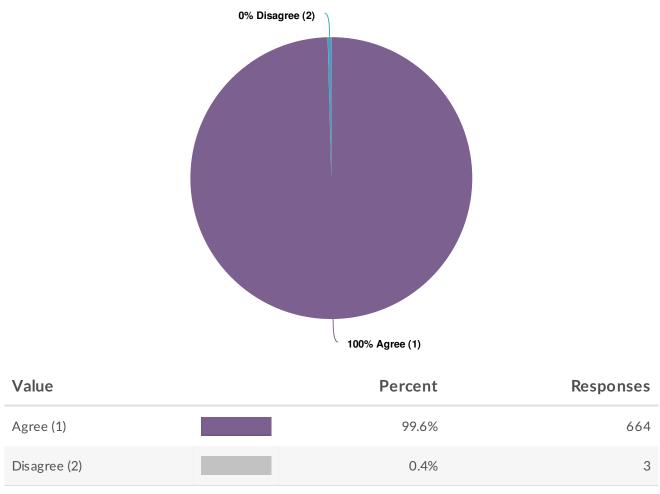
Report for SDSU Sustainability Survey

Response Counts



1. Statement of Consent By selecting "Agree", I amproviding my consent to this survey research effort, as described above and understand that I will be eligible for the prizes outlined above that will be awarded by a random lottery. I understand and will participate



Totals: 667

2. Please indicate how important you think the following sustainability-related topics are globally.

	Very Important (5)	Somewhat Important (4)	Neither Important nor Unimportant (3)	Somewhat Unimportant (2)	Not at all Important (1)	Responses
Climate Change (1) Count Row %	392 79.0%	79 15.9%	10 2.0%	6 1.2%	9 1.8%	496
Biodiversity Loss (2) Count Row %	341 69.0%	118 23.9%	21 4.3%	6 1.2%	8 1.6%	494
Population Growth (3) Count Row %	295 59.7%	148 30.0%	29 5.9%	12 2.4%	10 2.0%	494
Food Supply (4) Count Row %	324 65.7%	133 27.0%	18 3.7%	12 2.4%	6 1.2%	493

Totals

Total Responses

3. Please indicate how important you think the following sustainability-related topics are globally.

	Very Important (5)	Somewhat Important (4)	Neither Important nor Unimportant (3)	Somewhat Unimportant (2)	Not at all Important (1)	Responses
Economic Prosperity (1) Count Row %	196 39.7%	235 47.6%	44 8.9%	11 2.2%	8 1.6%	494
Public Health (2) Count Row %	395 80.0%	87 17.6%	8 1.6%	2 0.4%	2 0.4%	494
Access to Clean Water (3) Count Row %	450 91.3%	37 7.5%	2 0.4%	2 0.4%	2 0.4%	493
Access to Clean Air (4) Count Row %	431 87.2%	51 10.3%	7 1.4%	3 0.6%	2 0.4%	494

Totals

Total Responses

4. Please indicate how important you think the following sustainability-related topics are globally.

	Very Important (5)	Somewhat important (4)	Neither important nor unimportant (3)	Somewhat unimportant (2)	Not at all important (1)	Responses
Access to Quality Education (1) Count Row %	379 76.9%	95 19.3%	12 2.4%	4 0.8%	3 0.6%	493
Social Justice and Equity (2) Count Row %	364 73.7%	92 18.6%	20 4.0%	7 1.4%	11 2.2%	494
Diversity and Inclusion (3) Count Row %	326 66.0%	111 22.5%	34 6.9%	9 1.8%	14 2.8%	494
Totals Total Responses						494

5. Please indicate how important you think the following sustainability-related topics are for San Diego State University to address.

	Very Important (5)	Somewhat important (4)	Neither important nor unimportant (3)	Somewhat unimportant (2)	Not at all important (1)	Responses
Preparing for Climate Change (1) Count Row %	303 61.6%	133 27.0%	36 7.3%	9 1.8%	11 2.2%	492
Preventing Climate Change (2) Count Row %	336 68.3%	97 19.7%	36 7.3%	13 2.6%	10 2.0%	492
Using Renewable Energy (3) Count Row %	392 79.5%	82 16.6%	11 2.2%	3 0.6%	5 1.0%	493
Conserving Energy (4) Count Row %	371 75.6%	98 20.0%	11 2.2%	4 0.8%	7 1.4%	491
Conserving Water (5) Count Row %	396 80.5%	70 14.2%	14 2.8%	7 1.4%	5 1.0%	492
Totals Total Responses						493

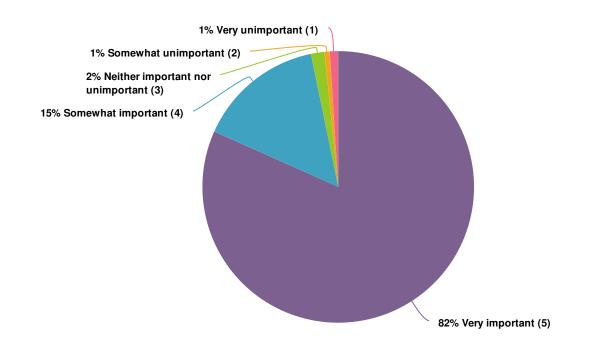
6. Please indicate how important you think the following sustainability-related topics are for San Diego State University to address.

	Very Important (5)	Somewhat important (4)	Neither important nor unimportant (3)	Somewhat unimportant (2)	Not at all important (1)	Responses
Adding Green Buildings (1) Count Row %	305 61.9%	134 27.2%	38 7.7%	9 1.8%	7 1.4%	493
Sustainable Purchasing (2) Count Row %	306 62.4%	136 27.8%	28 5.7%	12 2.4%	8 1.6%	490
Recycling (3) Count Row %	391 79.3%	76 15.4%	16 3.2%	6 1.2%	4 0.8%	493
Reducing waste (4) Count Row %	408 82.8%	69 14.0%	9 1.8%	3 0.6%	4 0.8%	493
Composting (5) Count Row %	303 61.5%	131 26.6%	38 7.7%	14 2.8%	7 1.4%	493
Totals Total Responses						493

7. Please indicate how important you think the following sustainability-related topics are for San Diego State University to address.

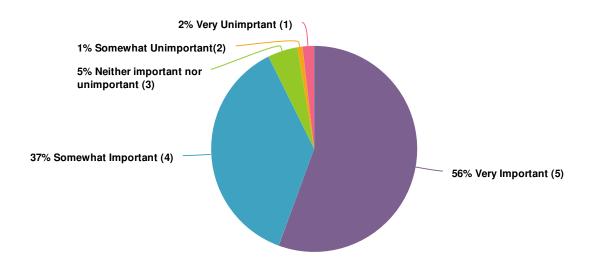
	Very Important (5)	Somewhat important (4)	Neither important nor unimportant (3)	Somewhat unimportant (2)	Not at all important (1)	Responses
Indoor Air Quality (1) Count Row %	295 59.8%	134 27.2%	44 8.9%	16 3.2%	4 0.8%	493
Using Local or Organic Food (2) Count Row %	248 50.3%	154 31.2%	56 11.4%	21 4.3%	14 2.8%	493
Public T ransportation (3) Count Row %	284 57.6%	153 31.0%	33 6.7%	18 3.7%	5 1.0%	493
Social Justice and Equity (4) Count Row %	326 66.1%	99 20.1%	41 8.3%	10 2.0%	17 3.4%	493
Diversity and Inclusion (5) Count Row %	332 67.3%	97 19.7%	32 6.5%	13 2.6%	19 3.9%	493
Totals Total Responses						493

8. How important do you think sustainability is?



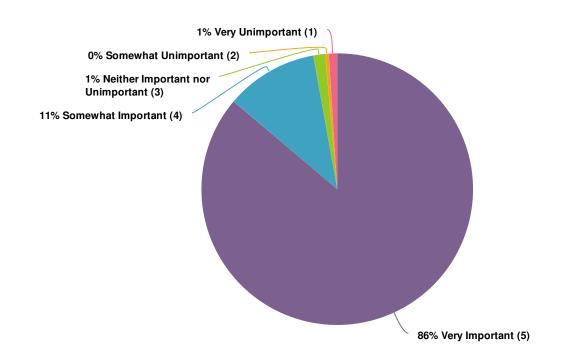
Value	Percent	Responses
Very important (5)	81.7%	401
Somewhat important (4)	15.1%	74
Neither important nor unimportant (3)	1.6%	8
Somewhat unimportant (2)	0.6%	3
Very unimportant (1)	1.0%	5

9. How important do you think the economy is to sustainability?



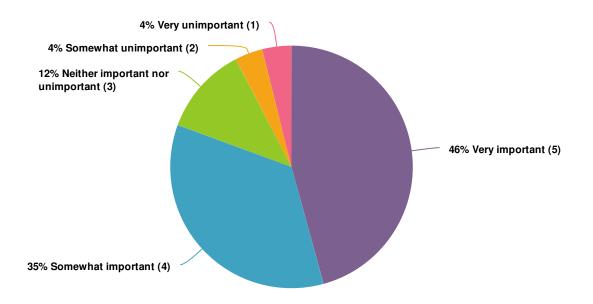
Value	Percent	Responses
Very Important (5)	55.6%	273
Somewhat Important (4)	37.1%	182
Neither important nor unimportant (3)	4.7%	23
Somewhat Unimportant(2)	0.8%	4
Very Unimprtant (1)	1.8%	9

10. How important do you think the environment is to sustainability?



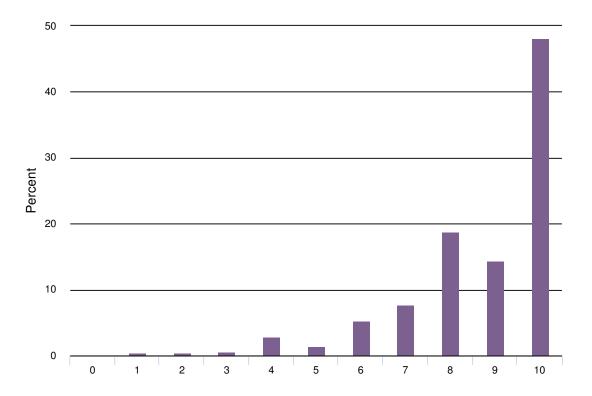
Value	Percent	Responses
Very Important (5)	86.2%	423
Somewhat Important (4)	11.0%	54
Neither Important nor Unimportant (3)	1.4%	7
Somewhat Unimportant (2)	0.4%	2
Very Unimportant (1)	1.0%	5

11. How important do you think social equity is to sustainability?

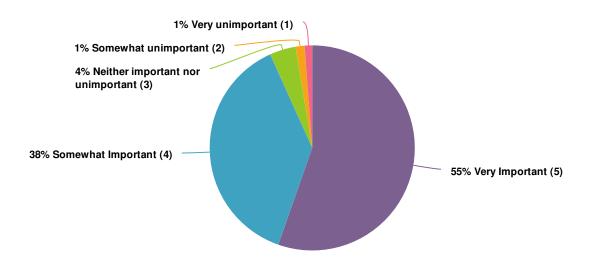


Value	Percent	Responses
Very important (5)	45.8%	226
Somewhat important (4)	34.9%	172
Neither important nor unimportant (3)	11.8%	58
Somewhat unimportant (2)	3.7%	18
Very unimportant (1)	3.9%	19

12. On a scale of 1-10, how important do you think it is for San Diego State University to incorporate sustainability in its planning and initiatives?

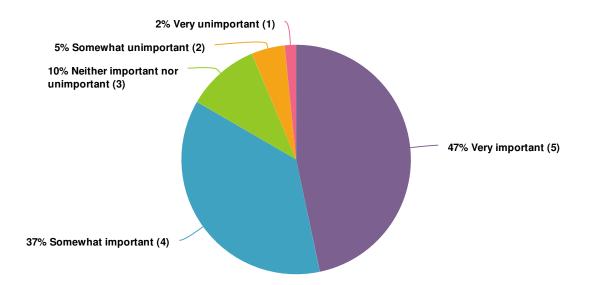


13. How important is it for you to incorporate sustainability in your everyday life?

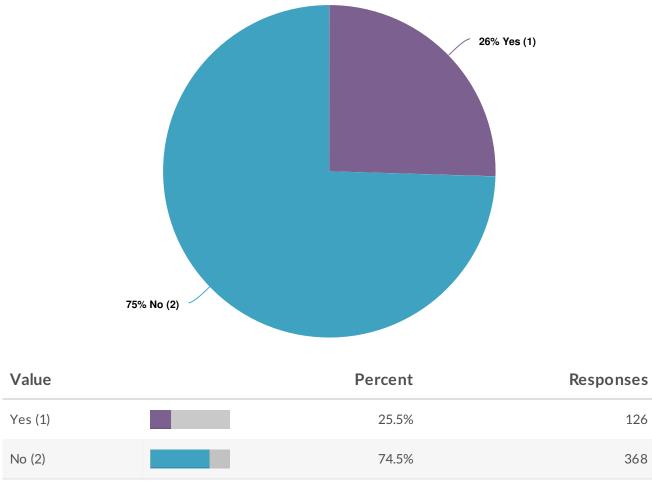


Value	Percent	Responses
Very Important (5)	55.4%	272
Somewhat Important (4)	37.9%	186
Neither important nor unimportant (3)	4.1%	20
Somewhat unimportant (2)	1.4%	7
Very unimportant (1)	1.2%	6

14. How important do you think it is for San Diego State University to add more sustainability-related courses?



Value	Percent	Responses
Very important (5)	46.7%	230
Somewhat important (4)	36.7%	181
Neither important nor unimportant (3)	10.3%	51
Somewhat unimportant (2)	4.7%	23
Very unimportant (1)	1.6%	8



15. Are you aware of the Sustainable SDSU site at sustainable.sdsu.edu?

16. Which of the following sustainable actions have you adopted?

	Always (5)	Most of the time (4)	Sometimes (3)	Rarely (2)	Never (1)	Responses
Use a reusable bottle/mug (1) Count Row %	286 61.6%	132 28.4%	32 6.9%	7 1.5%	7 1.5%	464
Use double-sided printing (2) Count Row %	178 38.4%	135 29.1%	79 17.0%	46 9.9%	26 5.6%	464
Turn off the lights in unused room (3) Count Row %	318 68.5%	125 26.9%	19 4.1%	0 0.0%	2 0.4%	464
Recycle (4) Count Row %	263 56.8%	145 31.3%	46 9.9%	8 1.7%	1 0.2%	463
Unplug unused power cords (5) Count Row %	86 18.5%	104 22.4%	130 28.0%	106 22.8%	38 8.2%	464
Refuse plastic straws (6) Count Row %	71 15.3%	81 17.5%	86 18.5%	123 26.5%	103 22.2%	464
Bring my own bag (7) Count Row %	230 49.6%	154 33.2%	55 11.9%	15 3.2%	10 2.2%	464
Totals Total Responses						464

17. Which of the following sustainable actions have you adopted

	Always (5)	Most of the time (4)	Sometimes (3)	Rarely (2)	Never (1)	Responses
Power down computers (1) Count Row %	141 30.3%	139 29.9%	81 17.4%	70 15.1%	34 7.3%	465
T ake shorter showers (2) Count Row %	106 22.8%	157 33.8%	133 28.6%	50 10.8%	19 4.1%	465
Conserve water (3) Count Row %	150 32.4%	179 38.7%	110 23.8%	18 3.9%	6 1.3%	463
Eat less meat (4) Count Row %	135 29.1%	93 20.0%	90 19.4%	77 16.6%	69 14.9%	464
Wash clothes in cold water (5) Count Row %	185 39.8%	97 20.9%	110 23.7%	47 10.1%	26 5.6%	465
Totals Total Responses						465

18. Which of the following sustainable actions have you adopted?

	Always (5)	Most of the time (4)	Sometimes (3)	Rarely (2)	Never (1)	Responses
Bike, walk, skateboard, or scooter to campus (1) Count Row %	172 37.0%	43 9.2%	36 7.7%	37 8.0%	177 38.1%	465
Carpool (2) Count Row %	79 17.0%	107 23.1%	106 22.8%	68 14.7%	104 22.4%	464
Ride share (3) Count Row %	64 13.8%	72 15.6%	105 22.7%	62 13.4%	160 34.6%	463
Participate in diversity/cultural activities (4) Count Row %	66 14.3%	93 20.1%	138 29.9%	93 20.1%	72 15.6%	462

Totals

Total Responses

19. State your other sustainable action:

reduce trolley based bome based bas based bas based based based ba

Count	Response
4	N/A
4	None
2	Vegan diet
2	Walk
1	
1	Avoid eating meat
1	Been vegan for a little over a year, only buy clothes from thrift stores
1	Began to build credit and invest in stocks I know will do well.
1	Being Vegan
1	Build Electric Vehicles
1	Buy local produce
1	Buy used clothing

1	Buying less things in general, especially if they are unnecessary and will contribute to waste very quickly.
1	Buying locally-produced food
1	Buying sustainable clothes
1	Changing landscaping to succulents and cacti, not using plastic bags for recycling collection, installed efficient shower head, blankets instead of heater.
1	Choose efficient automobiles
1	Cleaning up after my dog
1	Compost
1	Compost, gardening, raising chickens for eggs.
1	Composting
1	Composting, bringing my own utensils/straws, reusable produce bags, making my own toothpaste/deodorant to reduce waste, etc
1	Conscious consumerism
1	Consume food with little to no packaging
1	Cultural activities
1	Dismantling the patriarchy
1	Don't have plastic goods
1	Don't use hairdryer
1	Donating to foundations that promote sustainability, help others gain access to clean water, and other ecofriendly initiatives
1	Drive a hybrid car, don't flush the toilet every time, no electric yard tools, no A/C in house
1	Drive only when I need to
1	Eat chickn
1	Eat locally grown food
1	Eatorganic

1	Eat sustainably sources seafood
1	Eating healthy
1	Eating leftovers, saving cold water from showers in a bucket and using that to flush the toilet (when there's a certain amount of water in the toilet, it flushed itself due to gravity), grouping laundry to have less washing groups.
1	Educate myself
1	Educate others to be more sustainable
1	Educating high school students for sustainability
1	Educating my family/household members about the importance of sustainability.
1	Educating others about the benefits of sustainability for ourselves, our communities and our environment
1	Educating the little ones
1	Education on it
1	Energy efficient car
1	Energy saving light bulbs
1	Environmntal cleanups
1	Founded sustainable student org
1	Gardening at home
1	Getting involved on a macro level. Individual actions doesn't have as much of an impact compared to giant corporations.
1	Going Vegan
1	Going waste free!
1	Good
1	GreenFest Committee
1	Have less water dependent plants and use old water to water the plants.

1	I compost food scraps most of the time, buy used clothing
1	I do not own a car
1	I don't buy new clothes until my clothes are unrepairable.
1	I don't eat beef, I only eat meat and dairy products on occasion. I turn lights off, refuse straws and plastic bags/bottles/utensils, and conserve water. I reuse plastic containers
1	I don't leave the water running when I'm brushing my teeth
1	I don't use plastic silverware
1	I have a recycled bag that i use for grocery shopping
1	I own a Prius lo I
1	I take public transport as often as I am able to
1	I take the Bus and Trolley, why is this not an option? Sounds like the creators of this survey don't.
1	I teach my nephews and nieces to be aware of the environment by turning off the lights and many other things.
1	I try not to buy clothes more often than needed
1	I use recycled bags
1	I use the public bus
1	I walk around school
1	I'd need a book to explain it and you have many surveys to read. But #20 LED - not sure these are good for people and for learning. And solar panels are an issue when in 20 years they get dumped in rivers and are toxic. (http://environmentalprogress.org/big-news/2017/6/21/are-we-headed-for-a-solar-waste-crisis)
1	I've stopped purchasing excess materialistic things so I don't create more waste.
1	Installed solar panels
1	Leadership involvement
1	Learning to garden

1	Mediterranean diet
1	My family grows a lot of organic food and eats locally
1	Not live in a single family home.
1	Not wasting food and water
1	Own silverware
1	Picking up trash
1	Plants, use less plastic, avoid disposable utensils
1	Public transit
1	Purchase from fair trade businesses, bring lunch from home in reusable Tupperware
1	Purchase less new electronics, recycle electronics
1	Reading labels for harmful chemical ingredients
1	Recycle whenever possible
1	Recycle, plant small container garden
1	Recycling
1	Recycling plastic
1	Recycling!!
1	Reduce plastic bags
1	Reduce use of heat and A/C
1	Reduce, reuse, recycle
1	Repurpose old materials
1	Reusable cups and bottles
1	Reusable food containers
1	Reusable items instead of 1 time use

1	Reusable lunch tuperware
1	Reusable tupperware, reusable everything!! Buy reused clothing items, participate in Green Love events,
1	Reuse paper for scratch, lists, etc.
1	Reusing everything and trying to take less in the first place
1	Reusing old things
1	Reusing plates and silverware. Buying recycled paper. Thrift shopping.
1	Reusing water
1	San Diego
1	Smart clothing shopping, reusable containers for food, bamboo utensils
1	Strict plant based, local food
1	Studying a area of social science that helps us become expert in conflict resolution, to then promote and fight change for some of the dangerous actions we have been taking as a planet.
1	Support local businesses and cook at home
1	Take sustainability as a GE
1	Take the trolley; vegetarian; buy/use organic as often as possible
1	Taking public transit
1	Taking public transportation, planting native plants in gardens, and farms own vegetables
1	Taking transit
1	Teach my kids to conserve water, electricity and not to waste food and recycle
1	Teaching my kids about sustainable action
1	Thrift instead of buy clothes firsthand!
1	Train
1	Trolley as main transportation

1	Turn off electronic devices
1	Turning off unused energy
1	Use a diva cup; Bring my own reusable tupperware/cups/cup sleeves/water bottle and use when i can
1	Use less plastic
1	Use less waste
1	Use non plastic reusable tupperware
1	Use public transportation to get to campus and work
1	Use trolley to get to SDSU campus
1	Using a reusable water bottle
1	Using environmentally friendly cleaning supplies such as the laundry detergent "Biokleen". EWG website has a list of all cleaning supplies and how they rank.
1	Using grey water
1	Using less plastic
1	Using reusable produce/bulk bags, using reusable sand which/snack bags
1	Using the bulk section at grocery stores
1	Vegan
1	Vegan!
1	Vegan, purchase sustainable products for household and body care, shop at sustainable locally owned small businesses as much as possible
1	Veganism
1	Veganism!
1	Veganism! < 3
1	Vegetarian
1	Walk rather than ride

1	Wash clothes every other week
1	Wear clothes more than once
1	What?
1	Working towards an engineering based solution to the issue of plastics in the ocean, specifically micro plastic filtration
1	Zero waste as much as possible
1	Zero waste lifestyle
1	being conscious about what I am doing and putting into the environment
1	bring my own reusable cutlery to campus, use tupperware instead of single use ziplocs, shop locally at farmers markets in San Diego
1	bring tupperware
1	buy in bulk, get rid of plastic. use your own bags
1	buy secondhand clothing
1	buy sustainable food/shop local
1	buy used clothing or fair trade products
1	buying local produce
1	choose products based on their recyclability, e.g. glass over plastics, no packaging is ideal but not always avail.
1	compost all food scraps/waste in my gardent
1	drive an electric vehicle
1	drive electric cars
1	eat cleaner
1	eat plant based diet
1	eating local
1	give rides

1	going vegan
1	going vegetarian
1	having open conversations with people about issues related to the environment and sustainability
1	im adding sustainability as a minor and spreading awareness to family friends via talking and social media
1	insentivate people to avoid single use utensils
1	living life to the fullest
1	minimalism
1	my education will help protect biota against climate change
1	n/a
1	no ones business but my own
1	non-smoker
1	none
1	not littering
1	not using the dishwasher
1	nothing
1	picking up trash off the ground
1	public transportation
1	recycle
1	recycle clothes shop resale
1	recycled water to water my garden, grow my own fruits and veggies. compost, reusable bags and turning off lights when you don't need to use it are just a few examples that I do for sustainable action
1	recycling
1	reduce paper use

1	reminding others about composting, recycling
1	reusable ziplocs and glass tupperware
1	reuse any shopping bags I get from stores that aren't grocery stores
1	run appliances at night
1	sharing knowledge and sustainable practices with my peers
1	spay and neuter my cats
1	staying in school instead of going home back and forth
1	took the trolley to school for one year
1	use trolley to get around the city
1	using public transport
1	vegetarian
1	vermicomposting food waste in my apartment

20. Please indicate if you think that the following actions can help lower San Diego State University's energy use in its buildings.

	Yes (1)	No (2)	Not sure (3)	Responses
Replacing light bulbs with LEDs (1) Count Row %	385 83.2%	6 1.3%	72 15.6%	463
Using a smart power strip (2) Count Row %	368 79.3%	12 2.6%	84 18.1%	464
Unplugging devices when not in use (3) Count Row %	358 77.2%	42 9.1%	64 13.8%	464
Install Solar Panels (4) Count Row %	424 91.6%	16 3.5%	23 5.0%	463

Totals

Total Responses

21. Please indicate if you think that the following actions can help lower San Diego State University's energy use in its buildings.

	Yes (1)	No (2)	Not sure (3)	Responses
Turning lights off (1) Count Row %	402 95.0%	5 1.2%	16 3.8%	423
Washing clothes in cold water (2) Count Row %	314 74.1%	34 8.0%	76 17.9%	424
Reducing shower time (3) Count Row %	299 70.7%	49 11.6%	75 17.7%	423
Using double-sided printing (4) Count Row %	377 89.1%	20 4.7%	26 6.1%	423

Totals

Total Responses

22. Please indicate which of the following items can be recycled at San Diego State University?

	Yes (1)	No (2)	Not sure (3)	Responses
Newspaper and Magazines (1) Count Row %	391 92.2%	6 1.4%	27 6.4%	424
Paper (2) Count Row %	409 96.5%	5 1.2%	10 2.4%	424
Cardboard (3) Count Row %	370 87.7%	10 2.4%	42 10.0%	422
Plastic (1-7) (4) Count Row %	368 86.8%	9 2.1%	47 11.1%	424
Glass (5) Count Row %	347 81.8%	18 4.2%	59 13.9%	424
Styrofoam (6) Count Row %	114 27.0%	126 29.9%	182 43.1%	422

Totals

Total Responses

23. Please indicate which of the following items can be recycled at San Diego State?

	Yes (1)	No (2)	Not sure (3)	Responses
Aluminium (1) Count Row %	283 66.9%	32 7.6%	108 25.5%	423
E-waste (Cell phones, computers, etc.) (2) Count Row %	131 31.0%	80 18.9%	212 50.1%	423
Toner/Ink (3) Count Row %	115 27.1%	81 19.1%	228 53.8%	424
Clothes (4) Count Row %	155 36.6%	66 15.6%	202 47.8%	423
Light bulbs (5) Count Row %	95 22.5%	80 18.9%	248 58.6%	423
Totals Total Responses				424

24. I am familiar with the following San Diego State University initiatives and collaborations:

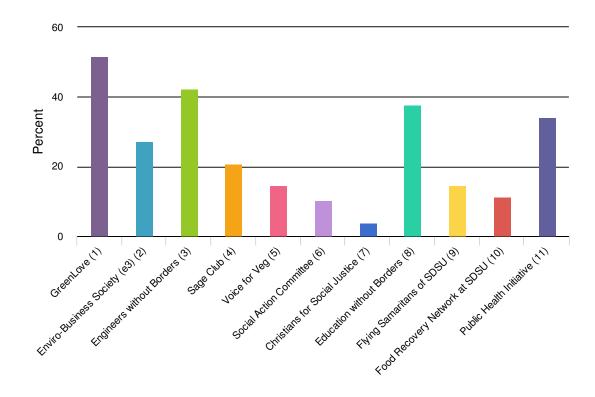
	Strongly agree (5)	Somewhat agree (4)	Neither agree nor disagree (3)	Disagree (2)	Strongly disagree (1)	Responses
GreenFest (1) Count Row %	154 36.4%	116 27.4%	50 11.8%	50 11.8%	53 12.5%	423
Earth week (2) Count Row %	69 16.3%	103 24.3%	87 20.6%	100 23.6%	64 15.1%	423
Green Lunch Bag Series (3) Count Row %	91 21.5%	65 15.4%	63 14.9%	111 26.2%	93 22.0%	423
Climate Action Plan (4) Count Row %	47 11.1%	57 13.5%	88 20.8%	136 32.2%	95 22.5%	423
Recycling on campus (5) Count Row %	230 54.4%	132 31.2%	23 5.4%	22 5.2%	16 3.8%	423
Totals Total Responses						423

25. I am familiar with the following San Diego State University initiatives and collaborations:

	Strongly agree (5)	Somewhat agree (4)	Neither agree nor disagree (3)	Disagree (2)	Strongly Disagree (1)	Responses
Bike Fix-it stations (1) Count Row %	79 18.7%	77 18.2%	71 16.8%	104 24.6%	92 21.7%	423
Zipcar (2) Count Row %	116 27.5%	122 28.9%	70 16.6%	57 13.5%	57 13.5%	422
Zimride (3) Count Row %	45 10.7%	44 10.5%	77 18.3%	129 30.6%	126 29.9%	421
Revolving Energy fund (4) Count Row %	36 8.6%	22 5.2%	72 17.1%	144 34.2%	147 34.9%	421
LEED Building certifications (5) Count Row %	106 25.1%	67 15.9%	62 14.7%	87 20.6%	100 23.7%	422
Totals Total Responses						423

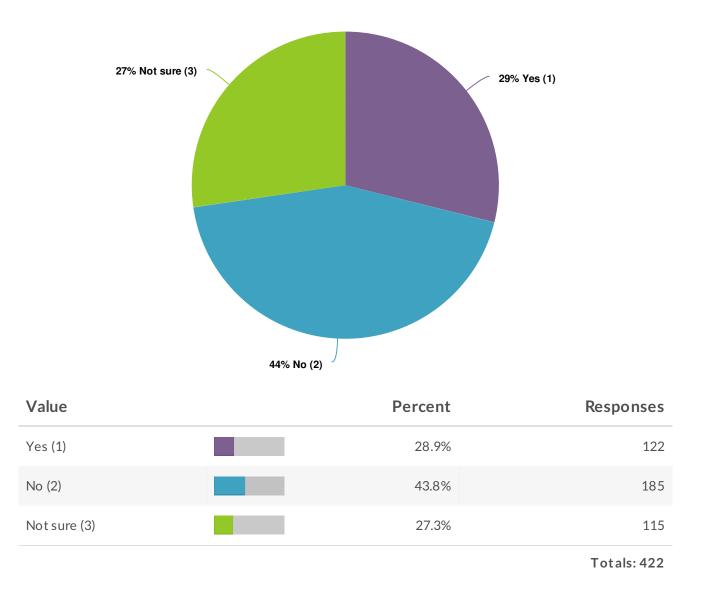
	Strongly agree (5)	Somewhat agree (4)	Neither agree nor disagree (3)	Disagree (2)	Strongly Disagree (1)	Responses
Sage Project (1) Count Row %	51 12.1%	46 10.9%	75 17.8%	109 25.9%	140 33.3%	421
Food Pantry (2) Count Row %	161 38.1%	91 21.5%	55 13.0%	57 13.5%	59 13.9%	423
Composting on campus (3) Count Row %	88 21.0%	93 22.1%	67 16.0%	85 20.2%	87 20.7%	420
Totals Total Responses						423

26. I am familiar with the following San Diego State initiatives and collaborations:



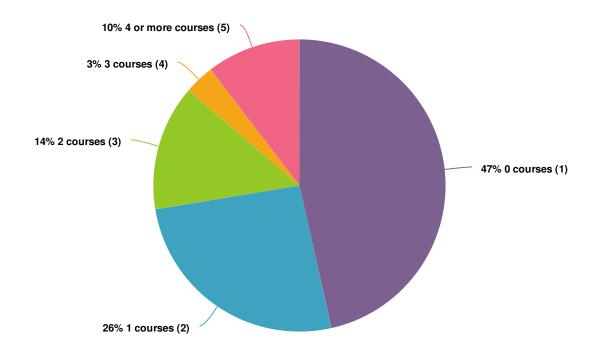
27. Which of these campus student groups are you aware of?

Value	Percent	Responses
GreenLove (1)	51.7%	165
Enviro-Business Society (e3) (2)	27.3%	87
Engineers without Borders (3)	42.3%	135
Sage Club (4)	20.7%	66
Voice for Veg (5)	14.4%	46
Social Action Committee (6)	10.3%	33
Christians for Social Justice (7)	3.8%	12
Education without Borders (8)	37.6%	120
Flying Samaritans of SDSU (9)	14.4%	46
Food Recovery Network at SDSU (10)	11.3%	36
Public Health Initiative (11)	34.2%	109

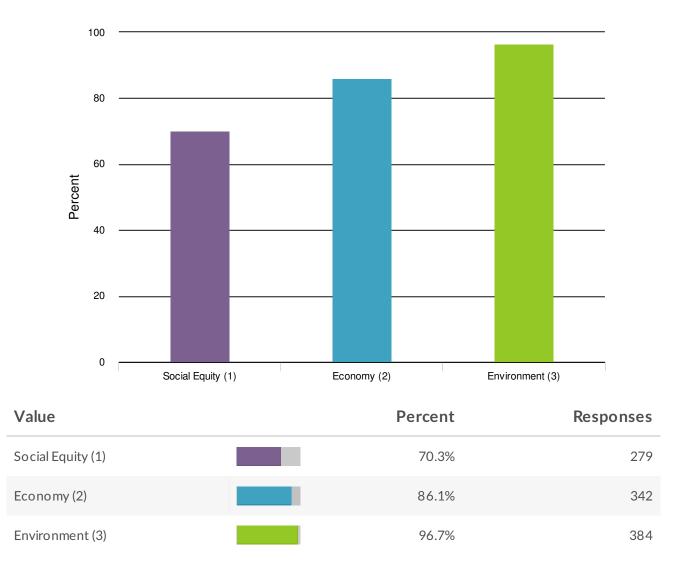


28. Would you be interested in accessing a low-cost bike sharing program?

29. During your time at San Diego State University, how many courses have you taken that address topics presented in this survey?

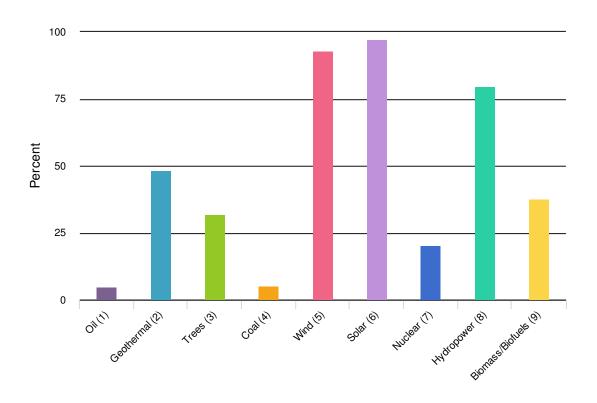


Value	Percent	Responses
0 courses (1)	46.5%	197
1 courses (2)	25.9%	110
2 courses (3)	13.9%	59
3 courses (4)	3.3%	14
4 or more courses (5)	10.4%	44



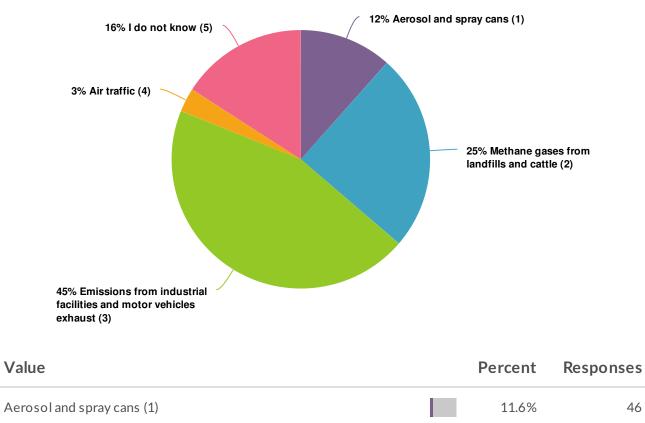
30. Which of the following are core components of sustainability? (Check all that apply)

31. Please indicate which of the following is a renewable energy resource? (Check all that apply)



Value	Percent	Responses
Oil (1)	4.8%	19
Geothermal (2)	48.4%	192
Trees (3)	31.7%	126
Coal (4)	5.3%	21
Wind (5)	92.9%	369
Solar (6)	97.2%	386
Nuclear (7)	20.2%	80
Hydropower (8)	79.8%	317
Biomass/Biofuels (9)	37.8%	150

32. Ground Level ozone (Bad ozone) is primarily caused by:

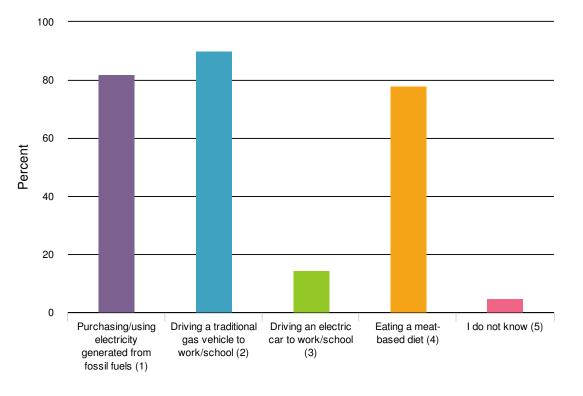


Methane gases from landfills and cattle (2)	24.7%	98
Emissions from industrial facilities and motor vehicles exhaust (3)	44.8%	178
Air traffic (4)	3.0%	12
I do not know (5)	15.9%	63

Totals: 397

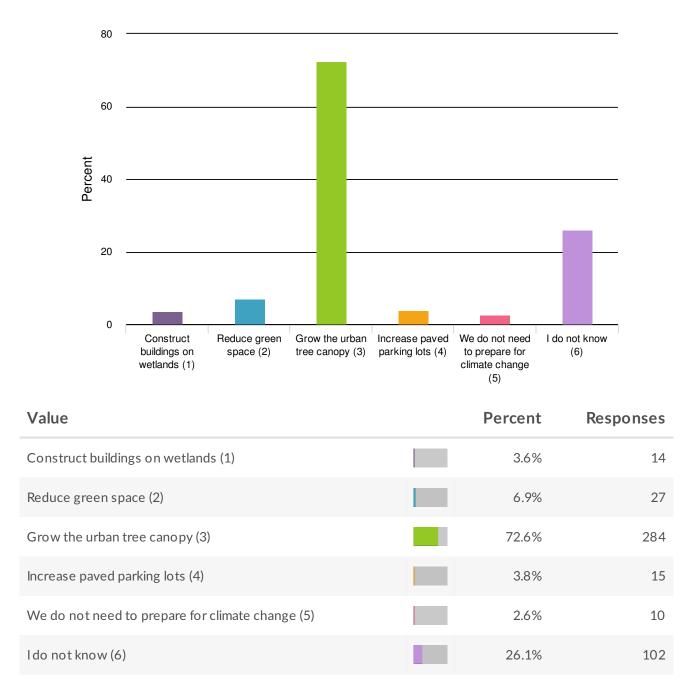
46

33. Which of the following activities increase an individual's carbon footprint? (Check all that apply)

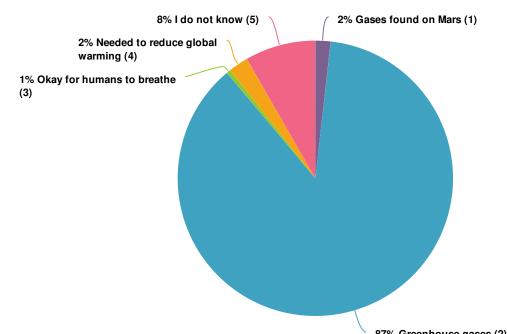


Value	Percent	Responses
Purchasing/using electricity generated from fossil fuels (1)	81.8%	323
Driving a traditional gas vehicle to work/school (2)	90.1%	356
Driving an electric car to work/school (3)	14.4%	57
Eating a meat-based diet (4)	78.2%	309
Ido not know (5)	4.8%	19

34. Which of the following actions can we take to prepare for a changing climate? (Check all that apply)



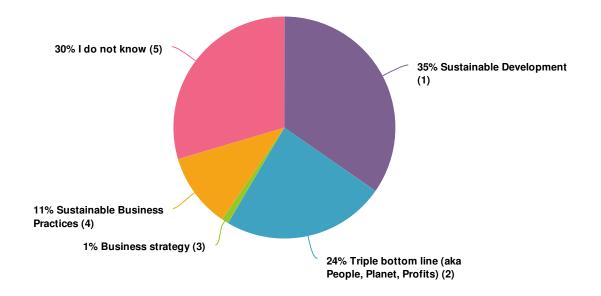




87%	Greennouse	gases	(2)

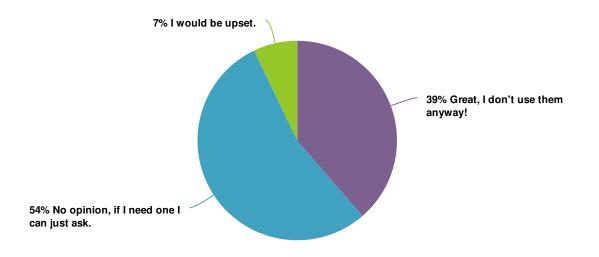
Value	Percent	Responses
Gases found on Mars (1)	1.8%	7
Greenhouse gases (2)	87.1%	345
Okay for humans to breathe (3)	0.5%	2
Needed to reduce global warming (4)	2.3%	9
I do not know (5)	8.3%	33

36. The idea that environmental quality and social equity are as important as economic stability and growth is:



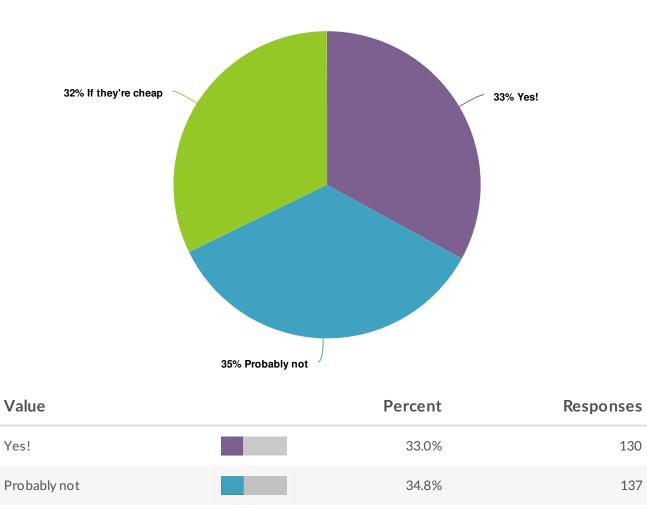
Value	Percen	t Responses
Sustainable Development (1)	34.7	% 137
Triple bottom line (aka People, Planet, Profits) (2)	23.89	% 94
Business strategy (3)	1.09	% 4
Sustainable Business Practices (4)	10.99	% 43
I do not know (5)	29.65	% 117

37. If straws were put behind counters at Aztec Shops, and you had to ask to get one, how would you feel?



Value	Percent	Responses
Great, I don't use them anyway!	38.7%	153
No opinion, if I need one I can just ask.	54.2%	214
l would be upset.	7.1%	28

38. If there were options to purchase reusable straws or utensils on campus, would you purchase one (or many)?

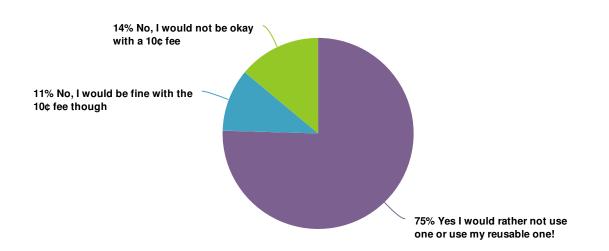


If they're cheap	32.2%

Totals: 394

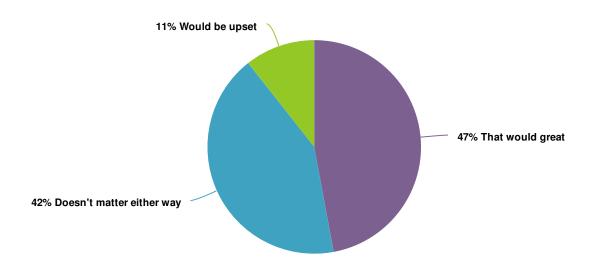
127

39. If plastic straw cost 10¢ like plastic bags across California, would you choose not to use one?



Value	Percent	Responses
Yes I would rather not use one or use my reusable one!	75.4%	298
No, I would be fine with the 10¢ fee though	10.6%	42
No, I would not be okay with a 10¢ fee	13.9%	55

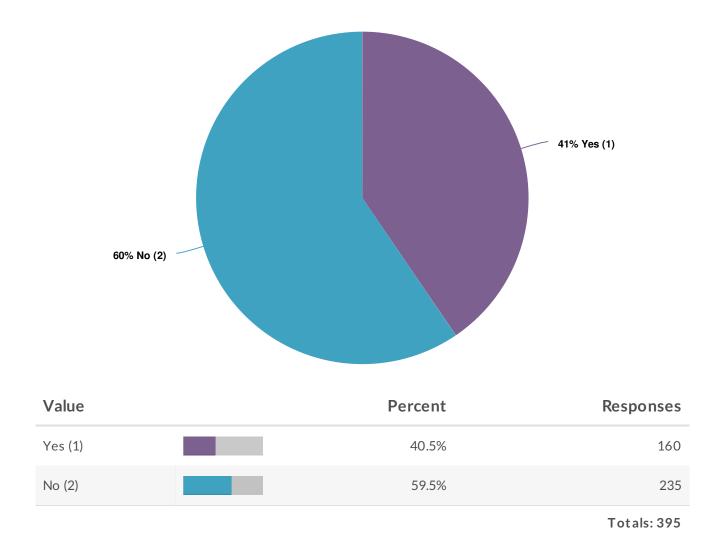
40. How would you feel about having paper straws instead of plastic straws?

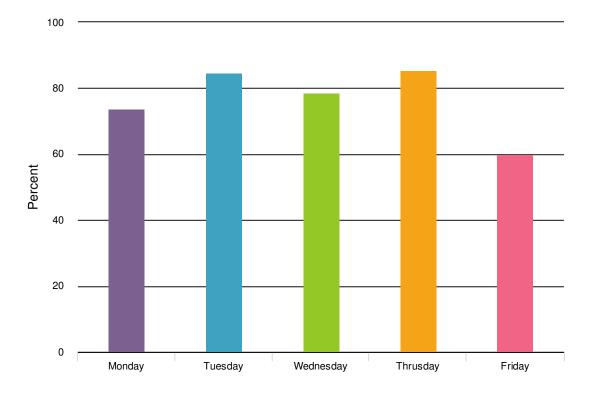


Value	Percent	Responses
T hat would great	47.1%	186
Doesn't matter either way	42.3%	167
Would be upset	10.6%	42

Totals: 395

41. If the SDSURed & Black Shuttle expanded it's evening route off campus to a few surrounding neighborhoods for transportation, would you utilize this service?

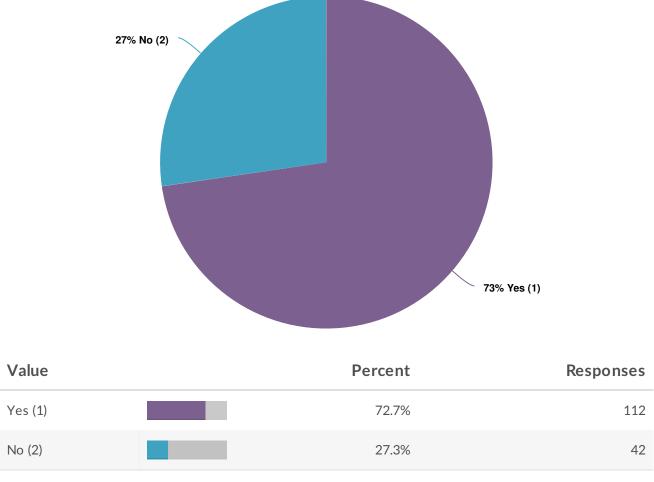




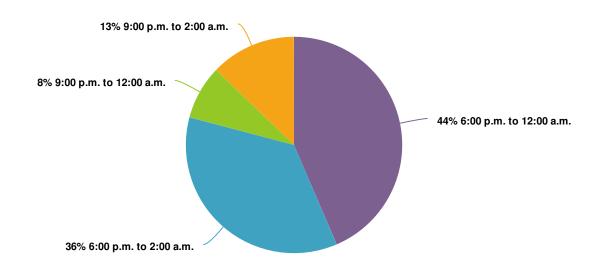
Value	Percent	Responses
Monday	73.8%	107
Tuesday	84.8%	123
Wednesday	78.6%	114
Thrusday	85.5%	124
Friday	60.0%	87

42. What days would you utilize the shuttle? (Check all that apply)



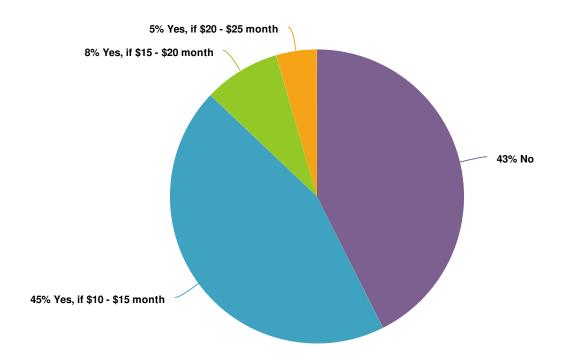


44. What times would you prefer to utilize the shuttle?



Value	Percent	Responses
6:00 p.m. to 12:00 a.m.	43.6%	65
6:00 p.m. to 2:00 a.m.	35.6%	53
9:00 p.m. to 12:00 a.m.	8.1%	12
9:00 p.m. to 2:00 a.m.	12.8%	19

45. Would you be willing to pay to ride the shuttle if it was expanded? (If yes, please put the highest you would be willing to pay)



Value	Percent	Responses
No	42.6%	66
Yes, if \$10 - \$15 month	44.5%	69
Yes, if \$15 - \$20 month	8.4%	13
Yes, if \$20 - \$25 month	4.5%	7

46. Thank you for your time in taking this survey. If you would like to be entered into a drawing for prizes, please click 'Yes' to submit your name and email address.

