### ABM GreenCare®

Green Cleaning Program LEED Certification Support Documentation for Lehigh University – Williams Hall

Provided by:

ABM Janitorial Services

Prepared by:

Alan France, Director of Sustainability <u>alan.france@abm.com</u> (469) 348-8175



October 3, 2014

### TABLE OF CONTENTS

#### Page(s)

Purpose	.3
Scope	.3
Definitions3	-4
Responsibilities	.4
References	.5
ABM GreenCare <sup>®</sup> Cleaning and Janitorial Maintenance Plan	10
ABM GreenCare <sup>®</sup> Sustainable Cleaning Operating Procedures Manual11-2	29
ABM GreenCare <sup>®</sup> Chemicals	31
ABM GreenCare® Equipment	34
ABM GreenCare <sup>®</sup> Paper/Plastic	39



### Purpose

Provide a Facility Maintenance Service Program that includes effective cleaning while maintaining and promoting an environmentally responsible janitorial maintenance plan.

The intent of this program is to maximize ABM's cleaning efficacy and efficiency while minimizing the environmental impact of the program, ensuring any potential health risks related to indoor air quality, chemical exposure, particulates and/or biological contaminates related to the janitorial maintenance of the building are minimized or eliminated.

To ensure the objective is met, ABM with Lehigh University at Williams Hall will implement procedures that follow industry standards related to sustainable cleaning operations. These procedures include:

- High Performance Cleaning Program
- Vulnerable Site Population
- Custodial Effectiveness Audit
- Sustainable Chemicals and Cleaning Materials
- Sustainable Tools and Equipment
- Entryway Systems and Maintenance
- Solid Waste Management: Ongoing Consumables
- Indoor Integrated Pest Management

#### Scope

This Facility Maintenance Service Program shall apply to all normal and customary cleaning activities performed by ABM during their execution of services in an academic campus building. The program applies to 31 Williams in Bethlehem, PA.

#### Definitions

Green Cleaning – Effective cleaning which protects health without harming the environment. Utilizing products and services that reduce the health and environmental impacts when compared to similar traditional products and services used for the same purpose.

Green Seal – A 501 (c)(3) nonprofit organization that provides science-based environmental certification standards for products and services. http://www.greenseal.org

Environmental Choice - Started by the Government of Canada in 1988, the EcoLogo<sup>M</sup> Program is a certification program designating products and services for their environmental leadership. <u>http://www.ecologo.org/en/</u>

USGBC – The United States Green Building Council is a non-profit composed of leaders from every sector of the building industry working to promote buildings that are environmentally responsible, profitable and healthy places to live and work. <u>http://www.usgbc.org</u>

LEED – Under the direction of the USGBC, the Leadership in Energy and Environmental Design (LEED) Green Building Rating System<sup>™</sup> is the nationally accepted benchmark for the design, construction, and operation of high performance green buildings.

Microfiber – Cloths, mops and dust covers constructed in a blend of 80/20 ratio of polyester/polyamideams comprised of wedge-shaped polyester filaments with a core of nylon. The extremely small wedge-shaped filaments follow surfaces, lift dirt and through the capillary effect between the filaments and nylon core create a high absorbency effect allowing cleaning and polishing to occur simultaneously.

CRI Green Label – Certification program from the Carpet and Rug Institute that certifies carpet, cushions, adhesives and vacuum cleaners to enhance product longevity and enhanced Indoor Air Quality.

CRI SOA (Seal of Approval) – Certification program from the Carpet and Rug Institute is designed to ease concerns about the perceived difficulty of cleaning carpets and helps identify superior carpet cleaning products and systems.

EPP (Environmentally Preferable Product) – A product or service that has a lesser or reduced impact on human health and the environment when compared with competing products or services that serve the same purpose.

Vulnerable Populations – Persons identified as having increased susceptibility to chemicals, poor indoor air quality, etc. (i.e. – Children).

#### Responsibilities

ABM's responsibility will include management of its cleaning and janitorial maintenance services with overall risk reduction in mind and promoting a safe and effective work environment, while minimizing environmental impact.

All operations must meet federal and local regulatory requirements at a minimum.

Green cleaning practices will be used in development and selection of contractual requirements and specifications and include detailed processes and procedures. The results of following these processes and procedures shall be documented as required to show evidence of their successful implementation.

The concepts of green cleaning shall, as they apply in each instance, be used in other related tasks whenever possible, such as construction clean up.

Standards, product registrations, and sustainable cleaning practices are constantly evolving. ABM will strive for continual improvement in performance and environmental achievement.

Green cleaning policy is defined by the 'ABM GreenCare<sup>®</sup> Cleaning and Janitorial Maintenance Plan' included in this standard.

#### References

U.S. Green Building Council, "LEED for Existing Buildings: Operations and Maintenance", 2008

U.S. Green Building Council, "LEED 2009 for Existing Buildings: Operations & Maintenance", 2009

http://www.usgbc.org

Green Seal Product Certification:

Industrial & Institutional Cleaners (GS-37) Green Facilities Operation and Maintenance Criteria (GS-39) Industrial & Institutional Floor-Care Products (GS-40) Industrial & Institutional Hand Cleaners (GS-41) Tissue Paper (GS-01) Paper Towels and Paper Napkins (GS-09)

http://www.greenseal.org/

Environmental Choice Product Certification:

Environmental Choice CCD-110 Environmental Choice CCD-146 Environmental Choice CCD-148 Environmental Choice CCD-112 Environmental Choice CCD-113 Environmental Choice CCD-115 Environmental Choice CCD-147 Environmental Choice CCD-082 Environmental Choice CCD-086 Environmental Choice CCD-104

http://www.ecologo.org/en

Carpet and Rug Institute:

Green Label/Green Label + Program Seal of Approval Program

http://www.carpet.rug.com

### ABM GreenCare<sup>®</sup> Cleaning and Janitorial Maintenance Plan

#### **High-Performance Cleaning Program**

The High-Performance Cleaning (HPC) program goal is to reduce the exposure of building occupants and maintenance personnel to potentially hazardous chemical, biological and particulate contaminants, which adversely affect air quality, human health, building finishes, building systems and the environment, by implementing, managing and auditing cleaning procedures and processes. The reduction of the environmental impact of cleaning products, disposable janitorial paper products, trash bags and the cleaning equipment used is a crucial component of the program.

ABM's HPC program includes the creation of an appropriate staffing plan that, at a minimum, details the ability to successfully complete the contractual requirements of the client while adhering to industry standard sustainable cleaning operations. The use of concentrates, wherever feasible, will be implemented with appropriate dilution control systems ensuring the proper mixing of cleaning products to minimize use. Training is a critical aspect of any janitorial maintenance plan and shall include detailed direction on the proper use, safety, maintenance, disposal and recycling of cleaning products, dispensing equipment and packaging.

The products used in general cleaning, hard floor care and carpet care must be effective and meet the health and sustainability criteria demanded by today's ever changing environment. These products include, but are not limited to, general purpose cleaner, bathroom cleaner, hand soaps, glass cleaner, degreasing compounds, carpet/upholstery cleaner, floor stripper and floor finish. Additionally, the products relating to disposable janitorial paper products and trash liners shall meet client performance requirements and meet the sustainability requirements for post-consumer and total recovered content. Training is a critical aspect of any janitorial maintenance plan and shall include detailed direction on the proper use of these products with occupant and ABM personnel safety in mind.

Sustainable janitorial tools and equipment are vital to ABM's HPC program. Working closely with our suppliers ABM ensures that the tools and equipment in use are appropriate and effective for the task, while meeting current sustainability requirements related to particulate capture, water/chemical efficiency, operator ergonomics and safeguards that mitigate potential building damage. In addition to following currently established guidelines, ABM continually investigates emerging trends for innovation in all of the aforementioned categories.

#### **Vulnerable Populations**

Vulnerable site populations are to be identified to ensure adequate precautions are in place relating to the janitorial maintenance plan. The client will determine the appropriate manner in which vulnerable site populations are initially identified, updated as population changes occur and notified of janitorial maintenance operations that may affect those populations. ABM GreenCare<sup>®</sup> is designed with vulnerable site populations in mind, however at each site will review the products, equipment and processes in place related to cleaning to ensure vulnerable site populations are protected.

#### **Custodial Effectiveness Audit**

In order to ensure that the cleaning procedures are properly implemented and the cleaning specifications are appropriately matched to the client's expectations, ABM will conduct an APPA Custodial Effectiveness audit with the client's representative. The audit will include a walk through that evaluates a representative sample of the building and a space study.

#### **Sustainable Chemicals and Cleaning Materials**

To reduce the environmental impact of cleaning products, disposable janitorial paper products and trash liners ABM implements and maintains a sustainable purchasing program of Environmentally Preferable Products (EPP) and certified products. ABM may not control the purchase of all of the items listed below that are used in the building. Whenever possible, concentrates dispensed from closed dilution systems must be used as alternatives to open dilution systems or non-concentrated products. Concentrates, properly diluted on site reduce the environmental impact of the chemical program relating to transportation, packaging and storage. ABM employees who dispense chemicals from the dilution system are properly trained in use, maintenance and disposal of the chemicals and packaging and logs documenting that training will be used.

General cleaners, glass cleaners, bathroom cleaners and carpet cleaners shall meet one or more of the following standards:

- Green Seal GS-37
- Environmental Choice CCD-110
- Environmental Choice CCD-146
- Environmental Choice CCD-148

Disinfectants, metal polish, floor finishes, floor strippers or other products not addressed by the above standards shall meet one or more of the following standards:

- Green Seal GS-40
- Environmental Choice CCD-112
- Environmental Choice CCD-113
- Environmental Choice CCD-115
- Environmental Choice CCD-147
- California Code of Regulations maximum allowable VOC levels for the specific product category

Hand soaps shall meet one or more of the following standards:

- No antimicrobial agents except where required by health codes and other regulations (i.e. – food service, health care)
- Green Seal GS-41
- Environmental Choice CCD-104

Disposable janitorial paper products shall meet the minimum requirements of one or more of the following standards:

- U.S. EPA Comprehensive Procurement Guidelines
- Green Seal GS-09
- Green Seal GS-01
- Environmental Choice CCD-082
- Environmental Choice CCD-086
- Janitorial paper products derived from rapidly renewable resources or made from tree-free fibers

Plastic trash liners shall meet the minimum requirements of one or more of the following standards:

- U.S. EPA Comprehensive Procurement Guidelines
- Liners less than 0.70 mil thick
- Liners of a biodegradable design and less than 0.70 mil thick

ABM will maintain a log detailing the total annual purchases of products that meet the above requirements and submit copies of these logs to the client.

#### **Sustainable Tools and Equipment**

The equipment used has a significant impact on our performance and environmental impact within the facility. Beyond improving the Indoor Air Quality (IAQ) and maximizing our productivity, these equipment choices benefit our employees through ergonomic design, reduced sound levels and safety. In situations where the current equipment has not reached its end-of-lifecycle, establishing regular preventive maintenance, emptying or replacing the vacuum bags at half full and having proper ventilation in battery charging locations improves the positive environmental impact and is aimed at reducing occupant and employee health risks. Once the equipment has reached its end-of-lifecycle the replacement equipment is purchased from our ABM GreenCare<sup>®</sup> Standard Equipment list. The equipment that is on our ABM GreenCare<sup>®</sup> Standard Equipment list meets the following requirements:

Vacuuming Equipment

- Carpet and Rug Institute Green Label/Green Label+/Seal of Approval certified
- Capture 96% of particulates at .3 microns and operate with a sound level less than 70 dBA at operator's position
- Battery-powered vacuums are equipped with environmentally preferable gel or AGM batteries
- Ergonomically designed to minimize vibration, noise and operator fatigue
- Mark resistant bumpers or wheels to prevent damage to building surfaces

Carpet Cleaning Equipment

- Carpet and Rug Institute Seal of Approval certified
- Hot water extraction equipment (if used) is capable of removing sufficient moisture to allow carpets to dry in less than 24 hours
- Battery-powered carpet equipment is equipped with environmentally preferable gel or AGM batteries
- Ergonomically designed to minimize vibration, noise and operator fatigue
- Mark resistant bumpers or wheels to prevent damage to building surfaces

Hard Surface Floor Equipment

- Equipped with vacuums, guards and/or other devices for capturing fine particulates (Active filtration preferred over passive filtration).
- Operate with a sound level less than 70 dBA at operator's position.
- Propane-powered equipment has high-efficiency, low emission engines with catalytic converters and mufflers that meet the California Air Resources Board (CARB) or EPA guidelines and operate with a sound level of less than 90 dBA at operator's position.
- Automated scrubbing machines are equipped with variable-speed feed pumps for optimum use of cleaning fluids. Scrubbing machines that use tap water only, with no added cleaning products, are preferred.
- Battery-powered floor equipment is equipped with environmentally preferable gel or AGM batteries.
- Ergonomically designed to minimize vibration, noise and operator fatigue.
- Mark resistant bumpers or wheels to prevent damage to building surfaces.

ABM shall keep a log of all powered cleaning equipment in use detailing the date purchased and all maintenance and repair activities including the manufacturer's specification sheets detailing the compliance with the above requirements.

Wherever possible, microfiber cloths, dusting tools and flat mop systems are preferred. By virtue of its design, microfiber gathers dust and dirt more effectively and with its high absorbency rate allows for both cleaning and polishing to occur. In order for this to occur the microfiber, when soiled must be exchanged for a clean microfiber. Proper training and reinforcement is required to ensure associates fold and re-fold cloths to efficiently use 8 cleaning sides and exchange flat mops and dust sleeves in a timely manner. ABM has adopted the following microfiber color coding to reduce the likelihood of cross-contamination:

- Blue Cloths For use on restroom counters, fixtures, mirrors, damp dusting etc.
- Red Cloths For use on toilets, urinals, etc. only
- Red/Red Trimmed Flat Mops For restroom floors only
- Green Cloths For general cleaning
- Green Dust Sleeves/Mitts For general dusting
- Green Flat Mops For general sweeping and damp mopping

Additional colors are available when necessary (i.e. – Food preparation areas, health care) however care must be taken to ensure that too many color choices do not complicate the process. Laundering considerations will be addressed on a site by site basis.

#### Entryway Systems and Maintenance (Indoor Pollutant Source Control)

To reduce the amount of dirt, dust, pollen and other particulates from entering the building appropriate entryway systems (grilles, grating, matting) are to be in use and maintained regularly. In addition to the permanent entryway system, supplemental matting may be required during times of inclement weather to ensure adequate protection of occupants as well as the building surfaces at the direction of building management.

ABM is responsible for the daily and periodic deep cleaning of the entryway systems following the procedures outlined in our ABM GreenCare<sup>®</sup> procedures manual. ABM will maintain a log detailing the entryway systems maintained and the maintenance performed and submit copies of the log to the client.

#### Solid Waste Management: Ongoing Consumables

Solid waste reduction and recycling helps reduce the amount of material going into the landfill or incineration facilities. ABM will work with building management and their recycling company to ensure the proper collection, segregation and storage of recyclable materials on site. In the event that the recyclable materials have been contaminated with non-recyclable items, ABM shall notify the client to determine the proper course of action. Training is a crucial aspect of any janitorial maintenance plan and shall include detailed direction on the proper collection, segregation and storage of recyclable materials.

#### **Indoor Integrated Pest Management**

Pest prevention is everyone's responsibility. Simply removing the food sources, water and shelter that attracts pests is the first step in an environmentally sensitive integrated pest management program. ABM employees are trained to not store food or drinks in the janitorial closets and/or storage areas as well as to keep these areas tidy with as little clutter as possible. ABM will work with building management to establish an appropriate notification program to report leaking faucets/fixtures to reduce the availability of water that attract pests.

Trash that contains food and/or liquid is to be removed promptly from the building in accordance with the specifications. While removing the trash from the building, ABM employees try to minimize the time that the exterior door is open to reduce the opportunities for pests to gain access to the building. Once removed from the building the trash will be stored in approved containers designated by building management ensuring that the covers, doors or lids on the dumpsters/compactors are closed properly. In the event that the covers, doors or lids are not adequately containing the trash, building management will be notified to address the issue.

Following our ABM GreenCare<sup>®</sup> procedures manual, proper cleaning and sanitization of areas in which food is prepared and consumed protects occupant health and eliminates the items that attract pests.

#### **Building Exterior and Hardscape Maintenance**

The exterior maintenance activities of commercial buildings can be completed in an environmentally responsible manner while maintaining the aesthetics and safety desired. ABM may not perform or participate in the exterior cleaning-related maintenance activities. In the instances that ABM does perform or participate in the exterior cleaning-related maintenance activities, this plan is to provide guidance in completing those tasks in a safe and environmentally preferable manner.

Sidewalk/Courtyard cleaning is to be performed as infrequently as possible while still maintaining the site appearance and minimizing safety issues. Where possible, activities that minimize water consumption and decrease runoff are to be deployed (i.e. – use automatic scrubbing machines with squeegee recovery instead of pressure washing). Cleaning chemicals used on the building exterior and hardscape should meet the IEQ Credit 3.3 guidelines by category.

Gas powered equipment should be serviced according to manufacturer specifications to minimize fuel consumption and emissions and records of this service will be maintained. Wherever possible, traditional gas-powered equipment (pressure washers, blowers, etc.) used for the exterior maintenance activities should be replaced with battery or corded electric models.

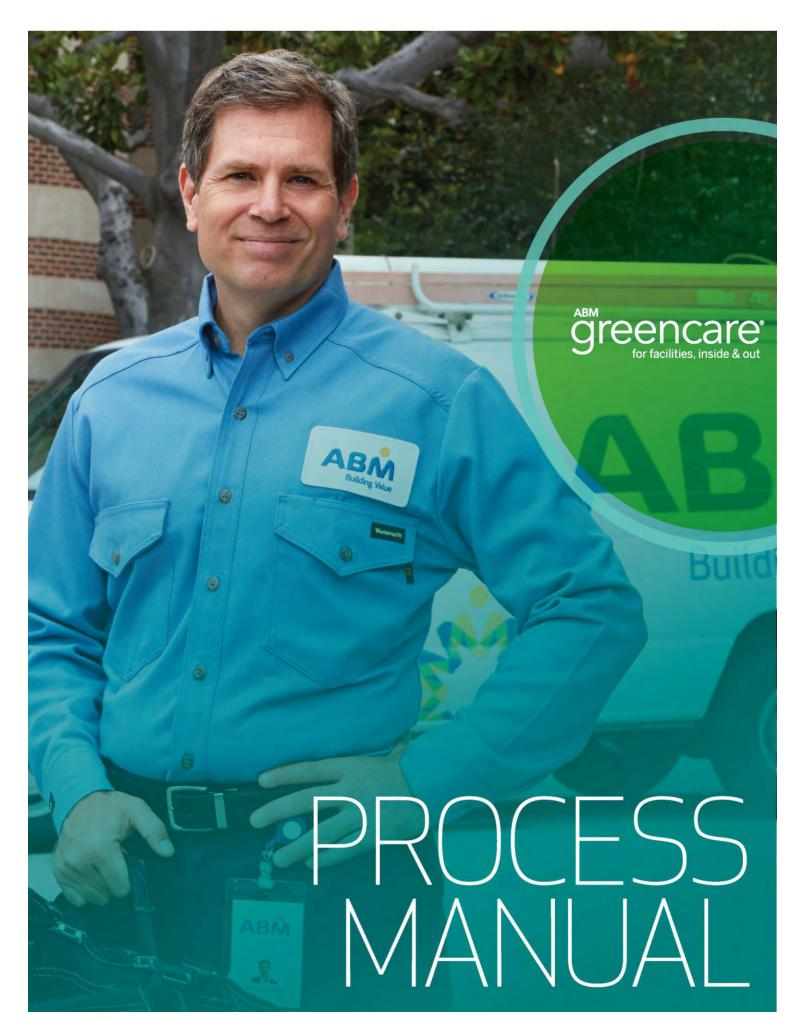
#### Snow and Ice Removal

Snow and ice removal in an environmentally responsible and safe manner requires a multi-pronged approach based upon the facility, the climate and resources available. If it is possible to effectively and safely close unnecessary pathways, sidewalks, parking areas etc. and therefore eliminate the need to use ice melters in those areas it is desirable as this reduces the overall use of ice melters and allows ABM personnel to focus time and materials on a smaller area. For those areas requiring snow removal, anytime that the snow can be effectively removed without chemicals with shovels, blowers or sweeping it is best. These methods should be deployed as soon as possible before the snow can be compacted by foot and vehicle traffic, resulting in the need for de-icing chemicals.

When conditions create the need for de-icing chemicals (freezing rain, wet snow, sleet, compacted snow, etc.) the ice melter(s) are to be used in a manner consistent with the manufacturer's specifications. When possible, applying small amounts of the ice melter or anti-icing compound before the snow and ice accumulate can prevent the heavy build-up that requires significant amounts of material and labor to remove. The ice melters work by creating a brine that breaks the bond of the ice to the sidewalk or road, allowing physical removal of the ice. Whenever possible, use less toxic de-icing chemicals such as potassium chloride, magnesium chloride or anhydrous sodium acetate. Regardless of the de-icing chemical used a properly setup spreader for pellets or sprayer for liquids is to be used to ensure even distribution and overall less de-icing chemical applied.

The mechanical equipment used in removing snow and ice must be well maintained to ensure that it is in proper working condition before the winter season starts. In addition to preventive maintenance suggested by the manufacturer all equipment should be examined and tested several months before the winter season.

Appropriate cold weather clothing, shoes, gloves and protective equipment is to be provided for workers. Initial training and refresher training is to given prior to the winter season emphasizing the proper techniques for snow removal, equipment and chemical usage and warning signs related to frost bite, hypothermia and other cold weather safety concerns.



### TABLE OF CONTENTS



- 2 Safety
- 3 Training
- 4 Floor Care Procedures
- 4 Entryway Systems
- 4 Entryway and Matting Maintenance
- 5 Carpet Care
- 5 Vacuuming
- 6 Spot Cleaning
- 6 Extraction Cleaning
- 7 Hard Floor Care
- 7 Dust Mopping
- 8 Damp Mopping
- 8 Auto-Scrubbing
- 9 Burnishing
- 9 Deep-Scrub before Recoat: Using Mop/Bucket/Wringer, Floor Machine, Wet Vac
- 10 Deep-Scrub before Recoat: Using Auto-Scrubber
- 11 Floor Stripping
- 12 Floor Finishing
- 13 Break Rooms & Cafeterias
- 14 Restroom Care Procedures
- 14 Restroom Care
- 16 General Cleaning Procedures
- 16 Dusting
- 16 Trash Removal
- 17 Glass Cleaning
- 18 Infectious Spills Cleanup

### Sustainable Cleaning Operations

ABM GreenCare<sup>®</sup> is specifically designed to minimize the environmental impact of facility cleaning operations and improve indoor air quality. Wherever possible, ABM will implement the use of procedures and products that meet current requirements to improve the overall sustainability of daily, interim, and restorative custodial cleaning methods, including Green Seal certified and environmentally preferable products.

The overall goal of the program is to reduce the exposure of building occupants and maintenance personnel to potentially hazardous chemical, biological, and particulate contaminants, which adversely affect air quality, human health, building finishes, building systems and the environment.

The procedures outlined in this manual will be utilized by all cleaning personnel on site. The operational procedures will be managed by ABM supervisors and documentation of procedures and results will be provided to the property owner/manager upon request.

All ABM personnel will be trained in the proper use, storage and disposal of all products and equipment used in the program. Training records and documentation of training will be provided to the property owner/manager.


### Safety

Current Material Safety Data Sheets on all chemicals used on-site will be kept on file and will be available for review at any time.

Personal Protection Equipment (PPE) will be provided, according to law for all cleaning procedures. Specific requirements are outlined in the procedures section including:

- Eye protection: Glasses, goggles, face shield as directed in the MSDS
- Hand protection: Appropriate gloves as directed in the MSDS
- Dust masks: Appropriate respiratory devices as directed in the MSDS
- Proper footwear: Appropriate slip resistant footwear as directed in the MSDS and/or ABM Safety Guidelines
- Barricade Equipment/Signage: Control/Advise pedestrian traffic around known hazards with barricade equipment and wet floor signage
- Biohazard waste containers: Don't touch or remove unless trained and directed to do so by the supervisor

Safety training is part of all product and procedure training including Hazard Communication, prevention, response, and reporting.



# ALL CLEANING PERSONNEL WILL BE TRAINED ON THE FOLLOWING PROCEDURES:

- Safety
- Entryway Maintenance
- Hard Floor Care

- Chemical Mixing and Dilution
- Carpet Care

Restroom Care

General Cleaning

- Tools and Equipment
- Chemical Use, Storage and Disposal

### Training

ABM's GreenCare® training program addresses all cleaning procedures in the following format:


Safety: creating the safest work environment for the procedure(s)

Tools: having the right tools available for the procedure(s)

Execution: the procedures to get the job done right the first time

Pride: inspection follow-up to be sure the work is completed

- ABM GreenCare<sup>®</sup> reference cards go with ABM personnel to the job-site as a ready resource for proper completion of work.
- Sign-in sheets will be used for all training sessions
- ABM GreenCare<sup>®</sup> cards and wall charts will be used to support field operations



# FLOOR CARE PROCEDURES

# Entryway Systems

Indoor air quality and environmental impact start at the door. Entrances to any building require routine cleaning procedures and specialized materials (matting) to capture dust and dirt before it gets spread through the building.

Grit, primarily sand and salt, will work its way down into carpet causing the carpet to wear prematurely, and abrades floor finish leading to increased maintenance and materials costs, and increased contaminants inside the building. Proper soil and grit control is essential. Appropriate matting, properly placed and maintained, is a key component of the routine maintenance system. Preventing soil, grit and moisture from entering the building reduces cleaning time and labor requirements. Matting should cover a combined minimum of 10 linear feet including exterior scraper matting/grating; foyer scraper/absorbent matting and interior absorbent matting.

# Entryway and Matting

### Maintenance

- Use appropriate Personal Protection Equipment as directed by the manufacturer MSDS
- Place wet floor signs and appropriate barricade equipment.
- Proper slip resistant footwear is required whenever damp mopping the floor or cleaning/extracting walk off mats.

- 1. Empty trash cans and ash urns; clean as required.
- 2. Use general purpose cleaner, sprayed on wiper cloth to clean doors, door handles, and kickplates; use glass cleaner for windows.
- 3. Sweep exterior sidewalk and entryway daily.
- 4. Vacuum matting daily.
- 5. Sweep/vacuum and damp mop under matting weekly or as required.
- 6. Shampoo, extract or pressure wash matting monthly or as required.



Carpet is a preferred flooring material because it can be aesthetically more pleasing than hard surface flooring, it lowers sound levels, and it hides dirt. Because it has depth and will trap and hold soils, it can be a source of indoor air quality concern. Deep-down soils can also damage carpet fibers leading to premature wear and replacement.

ABM implements a complete carpet care program starting with entryway maintenance and matting, and continuing with proper vacuuming, spotting and extraction for deep-down soils. When extracting, ABM will pre-spray with detergent solution and rinse with the extractor with clear water wherever possible. Use ABM GreenCare® approved pre-spray and extraction (as needed) detergent.

### Vacuuming

Use ABM GreenCare<sup>®</sup> approved vacuums which operate with a sound level of less than 70 dBa. Vacuum bags are to be changed when half full to ensure optimum particulate capture and removal.

- Inspect vacuum cord; do not use if damaged; report to supervisor.
- Do not run over the cord.
- Do not pull plug from outlet by tugging cord.

- 1. Remove large debris.
- 2. Inspect bag and replace as required.
- 3. Move vacuum back and forth, overlapping strokes.
- 4. Turn and vacuum in opposite direction to lift nap.
- 5. Don't bump into furniture legs and corners.
- 6. Use attachments for corners and baseboards.
- 7. Note spots and stains and report to supervisor.

### Spot Cleaning

### Safety

- Use appropriate Personal Protection Equipment as directed by the manufacturer MSDS.
- Place wet floor signs and appropriate barricade equipment.

### Procedures

- 1. Remove solid soils with a scraper.
- 2. Identify type of soil causing spot and select appropriate spotting detergent.
- 3. Apply spotter to spot area. Use scraper to work spotter toward center.
- 4. Blot with microfiber cloth.
- 5. Extract residual soil and detergent.
- 6. Repeat steps 3-5, use secondary spotter if necessary.
- 7. Repeat blotting until stain is removed.
- 8. Always rinse with water and blot or extract with spotting equipment.

### **Extraction Cleaning**

To minimize environmental impact, use ABM GreenCare® approved Pre-Spray and Extraction detergents.

- Use appropriate Personal Protection Equipment as directed by the manufacturer MSDS.
- Inspect vacuum cord; do not use if damaged; report to supervisor.
- Do not pull plug from outlet by tugging cord.
- Place wet floor signs and appropriate barricade equipment.
- Proper slip resistant footwear is required whenever extraction cleaning.

- 1. Remove furniture from area to be cleaned if possible.
- 2. Remove large debris.
- 3. Vacuum area to be extracted.
- 4. Dispense cleaning solution and fill tank of extractor.
- 5. Pre-spray heavy traffic areas, spots and stains.
- 6. Run extractor over area, overlapping passes; turn 90° and extract again.
- 7. Don't let carpet get too wet.
- 8. Allow carpet to dry thoroughly.
- 9. Vacuum carpet when dry. Replace furniture.



Finished, hard floor (e.g. vinyl tile, terrazzo, etc.) provides a very durable surface that can be periodically restored to new condition. The restorative process must be done properly to prevent negative impacts on indoor air quality. ABM will utilize products and procedures that reduce the amount of chemicals used and the related cost and disposal. Certain hard floor types (e.g. – ceramic) can be maintained without floor finish, and when this is feasible it is preferred.

# Dust Mopping

To best improve indoor air quality and minimize environmental impact, use ABM GreenCare<sup>®</sup> approved vacuums and microfiber flat mops on floors for dust mopping.

### Safety

• Use appropriate Personal Protection Equipment as directed by the manufacturer MSDS.

- 1. Vacuum and remove walk-off mats.
- 2. Remove large debris from floor (use scraper for gum and stuck-on debris).
- 3. Use flat mop, preferably microfiber flat mop or vacuum with hard-floor attachment.
- 4. Mop/vacuum at an angle away from the wall.
- 5. Mop with same leading edge without lifting mop or moving backwards.
- 6. Overlap passes.
- 7. Sweep towards the exit.
- 8. Use brush and dustpan for corners and to remove sweepings.

# Damp Mopping

To reduce environmental impact, use an ABM GreenCare<sup>®</sup> approved neutral cleaner for daily mopping, unless otherwise specified.

### Safety

- Use appropriate Personal Protection Equipment as directed by the manufacturer MSDS.
- Place wet floor signs and appropriate barricade equipment.
- Proper slip resistant footwear is always required when damp mopping.

### Procedures

- 1. Remove walk-off mats.
- 2. Remove large debris from floor.
- 3. Dust mop floor, preferably with a microfiber flat mop.
- 4. Select approved detergent.
- 5. Mix cleaning solution into bucket; attach wringer; select cleaning mop.
- 6. Dip mop into cleaning solution and wring.
- 7. Break large areas into several smaller 10'x10' areas with mop.
- 8. Mop in an overlapping pattern.
- 9. Change mop when soiled.
- 10. Change cleaning solution when dirty.

# Auto-Scrubbing

To reduce environmental impact, use an ABM GreenCare<sup>®</sup> approved neutral cleaner for daily cleaning, unless otherwise specified.

- Use appropriate Personal Protection Equipment as directed by the manufacturer MSDS.
- Place wet floor signs and appropriate barricade equipment.
- Proper slip resistant footwear is always required when auto-scrubbing.

- 1. Dust mop floor, preferably with a microfiber flat mop.
- 2. Select approved detergent and dispense cleaning solution into auto-scrubber.
- 3. Select and install pads or brushes.
- 4. Single-scrub with auto-scrubber, dispensing and picking up cleaning solution in one pass; overlap passes.
- 5. Mop corners and edges manually and remove any extra solution (if required).
- 6. Empty and rinse auto-scrubber solution tanks.

### Burnishing

To improve air quality, ABM will only burnish finished floors and will only use burnishers that have dust-control systems.

### Safety

- Use appropriate Personal Protection Equipment as directed by the manufacturer MSDS.
- Place wet floor signs and appropriate barricade equipment.
- Proper slip resistant footwear is always required when damp mopping.

### Procedures

- 1. Dust mop floor, preferably with a microfiber flat mop.
- 2. Damp mop, preferably with a microfiber flat mop, or auto-scrub.
- 3. Use only approved burnishers; select and install burnishing pad.
- 4. Burnish the floor in straight lines, overlapping passes.
- 5. Flip pad when soiled on one side; replace when soiled on both sides.
- 6. Dust mop floor, preferably with a microfiber flat mop.

### Deep-Scrub Before Recoat:

### Using Mop/Bucket/Wringer, Floor Machine, Wet Vac

To minimize environmental impact and reduce material use, ABM minimizes stripping frequency by emphasizing lower impact scrub and recoat floor care methods. Scrub and recoat will only be performed as required.

- Use appropriate Personal Protection Equipment as directed by the manufacturer MSDS.
- Place wet floor signs and appropriate barricade equipment.
- Proper slip resistant footwear is always required when scrubbing and recoating

- 1. Remove walk-off mats.
- 2. Remove large debris from floor.
- 3. Dust mop floor, preferably with a microfiber flat mop.
- 4. Select approved detergent.
- 5. Mix cleaning solution into bucket; attach wringer; select cleaning mop.
- 6. Apply liberal amount of solution to floor.
- 7. Select and position pad on floor machine; scrub floor overlapping passes.
- 8. Scrub corners and edges with edge pad/brush.
- 9. Pick up scrubbing solution with wet vacuum.
- 10. Rinse floor with clean water and clean mop.
- 11. Damp mop backwards covering your tracks.
- 12. Allow to completely dry before applying finish.

### Deep-Scrub Before Recoat:

### Using Auto-Scrubber

To minimize environmental impact, reduce material use, ABM minimizes stripping frequency by emphasizing lower impact scrub and recoat floor care methods. Scrub and recoat will only be performed as required.

### Safety

- Use appropriate Personal Protection Equipment as directed by the manufacturer MSDS.
- Place wet floor signs and appropriate barricade equipment.
- Proper slip resistant footwear is always required when scrubbing and recoating.

- 1. Remove large debris from floor.
- 2. Dust mop floor, preferably with a microfiber flat mop.
- 3. Select approved detergent.
- 4. Dispense cleaning solution into auto-scrubber.
- 5. Select and install pads or brushes.
- 6. Double-scrub with auto-scrubber, dispensing and scrubbing cleaning solution without picking up solution; overlap passes.
- 7. When entire area has been scrubbed, make final pass scrubbing and picking up solution.
- 8. Scrub corners and edges with edge pad/brush.
- 9. Allow floor to completely dry before applying finish.

# **Floor Stripping**

To minimize environmental impact, ABM will reduce the frequency of stripping by emphasizing good daily maintenance, utilizing scrub/recoat finish methods, and performing stripping only as needed. When stripping, use ABM GreenCare<sup>®</sup> approved floor stripper, unless otherwise specified. The choice of stripper may depend upon the previous finish applied.

### Safety

- Notify building occupants when stripping is scheduled.
- Schedule during off-peak hours.
- Adjust schedule to accommodate anyone with sensitive needs.
- Properly ventilate the area.
- Use appropriate Personal Protection Equipment as directed by the manufacturer MSDS
- Place wet floor signs and appropriate barricade equipment.
- Proper slip resistant footwear is always required when stripping floors.
- To avoid skin irritation, take special precaution to avoid contact between this cleaning product and clothing.

- 1. Remove large debris from floor.
- 2. Dust mop floor, preferably with a microfiber flat mop.
- 3. Select approved stripper.
- 4. Mix stripper according to label instruction into bucket; filling halfway.
- 5. Apply stripping solution liberally to floor with mop.
- 6. Allow solution to dwell for the manufacturer's recommended time (typically a minimum of ten minutes); do not let dry.
- 7. Select and position pad on floor machine or auto-scrubber and scrub floor overlapping passes, removing finish.
- 8. Pick up solution with wet-vac or auto-scrubber.
- 9. Dispose of stripper slurry according to local code.
- 10. Select neutralizer and dilute in clear water in bucket and/or auto-scrubber.
- 11. Damp-mop/auto-scrub floor with neutralizer.
- 12. Allow floor to completely dry before applying finish.

# **Floor Finishing**

To minimize environmental impact, use ABM GreenCare® approved floor finish unless otherwise specified.

### Safety

- Use appropriate Personal Protection Equipment as directed by the manufacturer MSDS.
- Place wet floor signs and appropriate barricade equipment.

- 1. Floor must be deep-scrubbed or stripped, properly rinsed and completely dry prior to finish application.
- 2. Pour finish into lined bucket.
- 3. Using finish mop saturate mop with finish and lightly press into wringer being careful not to cause excessive foaming.
- 4. Outline area to be finished, applying finish with mop.
- 5. Apply finish in a "figure-8" motion, filling in the outlined area; covering any missed spots.
- 6. As mop dries, re-saturate with finish and lightly press into wringer being careful not to cause excessive foaming and continue.
- 7. Allow 30-45 minutes of dry-time between coats; actual time will vary based upon air flow and humidity levels.
- 8. For Scrub/Recoat apply 1-2 coats of finish, for Strip/Refinish apply 4-6 coats of finish.
- 9. Discard liner and unused finish; never mix leftover and new finish.
- 10. Thoroughly rinse finish mop to ensure no finish is left in the mop.





Proper cleaning and sanitization is crucial in areas where food is prepared and consumed to protect occupant health and eliminate the items that attract pests. By employing the proper cleaning steps and products used pesticides used to control pests can be significantly reduced and sometimes eliminated in these areas.

### Safety

- Use appropriate Personal Protection Equipment as directed by the manufacturer MSDS.
- Do not put hand in trash or push down on trash.
- Never combine two chemicals.
- Spray chemicals with a coarse/stream setting to reduce airborne irritants.
- Lift with your legs, not your back.
- Place wet floor signs and appropriate barricade equipment.
- Proper slip resistant footwear is always required when damp mopping

- 1. Remove trash by pulling up sides of liner and tying off; Spot clean containers as necessary and install a new liner.
- 2. Remove recyclables from recycling containers keeping them separate from the trash.
- 3. Use clean high duster to perform high dusting.
- 4. Clean sinks, counters, tables and chairs with an ABM GreenCare<sup>®</sup> approved sanitizer; Spray cleaning solution on microfiber cloth; don't spray on surfaces.
- 5. Move around the room from left to right.
- 6. Use microfiber cloth to wipe surfaces, folding as necessary for clean dry surfaces.
- 7. Replace with clean microfiber cloth when soiled.
- 8. Refill dispensers (if present).
- 9. Sweep/dust mop floor to remove debris/litter.
- 10. Select approved sanitizer for floor.
- 11. Mix cleaning solution into bucket; attach wringer; select microfiber flat mop.
- 12. Mop in an overlapping pattern working towards the door.
- 13. Change mop when soiled.



Restroom cleanliness is one of the most important areas of focus for any property. The high-use/high soil load, not to mention the presence and potential spread of germs require repetitive specialized cleaning, including the use of disinfectants.

To minimize environmental and health impact, use ABM GreenCare<sup>®</sup> approved bathroom cleaner and EPA registered disinfectants.

### Restrooms

### Safety

- Use appropriate Personal Protection Equipment as directed by the manufacturer MSDS.
- Do not put hand in trash or push down on trash.
- Identify biohazards.
- Never handle supplies with soiled gloves.
- Never combine two chemicals.
- Spray chemicals with a coarse/stream setting to reduce airborne irritants.
- Handle bowl cleaner with care.
- Lift with your legs, not your back.
- Place wet floor signs and appropriate barricade equipment

### Procedures

- 1. Knock, announcing yourself and ensuring the restroom is not occupied.
- 2. Remove large debris from floor (use scraper for gum and stuck-on debris).

When waterless urinals and/or composting toilets are used, follow the manufacturers' specified cleaning techniques only and NEVER pour water or cleaning chemicals into these fixtures unless specifically directed by the manufacturer.

- 3. Apply approved toilet/urinal bowl cleaner under rim and inside of the bowl.
- 4. Spray approved disinfectant to the outside of the toilet/urinal with a coarse spray.
- 5. Spray disinfectant cleaner on all dispensers, sinks and counters with a coarse/stream setting.

- 6. To allow sufficient time for the disinfectant to work according to manufacturer's directions continue with steps 7-11 while product works.
- 7. Remove gloves and refill dispensers; replace the following as needed.

Towels		Toilet Tissue
Hand Sc	bap	Feminine Hygiene Products
Seat Co	vers	Odor Control Products

- 8. Put gloves back on and remove trash by pulling up sides of liner and tying off; Spot clean containers as necessary and install a new liner.
- 9. Clean mirrors using approved glass cleaner with trigger sprayer on a coarse/stream setting and preferably a microfiber cloth.
- 10. Work top to bottom, from left to right refolding cloth when soiled and replacing as necessary.
- 11. Wipe dispensers, sinks and counters preferably with a microfiber cloth, refolding cloth when soiled and replacing as necessary. Use color-coded microfiber to ensure cross-contamination does not occur.
- 12. Scrub toilet/urinal bowls with toilet bowl brush, rinse the bowl brush in the clear water while flushing; take care when moving the brush between other bowls and when finished to prevent contamination.
- 13. Wipe toilet/urinal ceramic and chrome, preferably with a microfiber cloth. Use color-coded microfiber to ensure cross-contamination does not occur.
- 14. Dry and polish chrome faucets and spouts.
- 15. Use tongs to remove and replace old deodorant screen/blocks (if needed).
- 16. Clean high-contact surfaces such as light switches, push plates and door knobs with approved disinfectant applied to cloth.
- 17. Spot clean, using the approved cleaner, the walls, toilet partitions and doors with a damp microfiber cloth. Use color-coded microfiber to ensure cross-contamination does not occur.
- 18. Damp mop the floor, preferably with a microfiber flat mop, working your way to the door. Recheck that the Wet Floor sign is properly setup and DO NOT remove until floor is dry. Use colorcoded microfiber to ensure cross-contamination does not occur.
- 19. Report any broken fixtures or areas needing repair to supervisor.





### Dusting

To best improve indoor air quality and minimize environmental impact, ABM utilizes vacuums and/or microfiber cloths on hard surfaces for dusting.

### Safety

• Use appropriate Personal Protection Equipment as directed by the manufacturer MSDS.

### Procedures

- 1. Use microfiber cloths. Spray cleaning solution on microfiber cloth; don't spray on surfaces.
- 2. Start on high surfaces and work down.
- 3. Move around the room from left to right.
- 4. Use clean high duster for small surfaces.
- 5. Use microfiber cloth to wipe surfaces, folding as necessary for clean dry surfaces. Replace with clean microfiber cloth when soiled.
- 6. Pick up dust don't move it around.

### Trash Removal

- Use appropriate Personal Protection Equipment as directed by the manufacturer MSDS.
- Do not put hand in trash or push down on trash.
- Identify biohazards Don't touch or remove unless trained and directed to do.
- Lift with your legs, not your back.

- 1. Don't lift the container, just replace the liner.
- 2. Pull up sides of liner and tie off.
- 3. Place full bags at collection area.
- 4. Spot clean containers as necessary.
- 5. Install a new liner.

### **Glass** Cleaning

To improve indoor air quality and reduce environmental impact, use ABM GreenCare<sup>®</sup> approved glass cleaner, unless otherwise specified.

### Safety

• Use appropriate Personal Protection Equipment as directed by the manufacturer MSDS.


### Procedures

#### Large area

- 1. Use approved glass cleaner.
- 2. Apply cleaning solution with sponge.
- 3. Rub smudges and loosen stuck-on dirt.
- 4. Squeegee high to low; left to right. Collect solution at bottom with sponge or wiper.
- 5. Spot clean trim with wiper.

### Small area

- 1. Spray approved glass cleaner on cleaning cloth, not on surface; do not overspray.
- 2. Wipe left to right, then top to bottom.
- 3. Scrub smudges and stuck on dirt.
- 4. Fold wiper as necessary for clean dry surfaces.
- 5. Spot clean trim with wiper.



# Infectious Spills Cleanup

### Safety

- Use appropriate Personal Protection Equipment as directed by the manufacturer MSDS.
- Place wet floor signs and appropriate barricade equipment.
- Identify biohazards Don't touch or remove unless trained and directed to do so.

### Procedures

#### Large area

- 1. Use authorized products.
- 2. Gently sprinkle enough powder on spill to completely absorb all fluid.
- 3. Use spatula and dust pan to pick up contaminated powder.
- 4. Discard into biohazard container.
- 5. Disinfect the area with mop and germicidal detergent.
- 6. Empty mop water into slop sink.
- 7. Use germicidal detergent to disinfect all equipment.

### Small Area

- 1. Spray area with germicidal detergent from spray bottle.
- 2. Wipe the area with disposable cleaning cloths.
- 3. Discard wipers in biohazard container.
- 4. Spray again and allow to air dry.



### **Chemical List**

### ABM Greencare\* for facilities, inside & out

	Sus	tainability	Criteria			
		Certified Green Seal GS-37	Certified Green Seal GS-40	USDA Biopreferred Certified	California Air Resources Board VOC Compliant	USGBC LEED Compliant
	Quik Fill® Peroxide Multi-Surface Cleaner Multi-Surface/Glass Cleaner	•		•	•	•
ខ	QC™ Peroxide Glass & Surface Cleaner Multi-Surface/Glass Cleaner	•		٠	•	•
Products	Quik Fill® Glass Cleaner Non-Ammoniated Glass Cleaner	•		٠	•	•
ĕ	QC™ Ultra-Concentrated Glass Cleaner Non-Ammoniated Glass Cleaner	•		٠	•	•
	Quik Fill® High Performance Neutral Floor Cleaner Hard Surface Floor and Surface Cleaner	•			•	•
OSe	QC™ High Performance Neutral Floor Cleaner Hard Surface Floor and Surface Cleaner	•			•	•
Daily I	Quik Fill® Neutral Bathroom Cleaner Daily Bathroom Cleaner	•		٠	•	•
ñ	QC™ Ultra-Concentrated Neutral Bathroom Cleaner Daily Bathroom Cleaner	•		٠	•	•
	Quik Fill® Acid Bathroom Cleaner As Needed Acid Bathroom Cleaner			٠	•	•
	QC™ Ultra-Concentrated Acid Bathroom Cleaner As Needed Acid Bathroom Cleaner			۰	•	•
	HYDRIS™ Sanitizer/Glass Cleaner Electrolyzed Water Sanitizer/Glass Cleaner				•	•
	HYDRIS™ Floor Cleaner Electrolyzed Water Floor Cleaner				•	•
	HYDRIS™ Disinfectant Cleaner Electrolyzed Water Disinfectant Cleaner				•	•
	Orbio® Multi-Surface Cleaner Electrolyzed Water Multi-Surface Cleaner	•				•
	Radiance Furniture Polish Wood Polish				•	•
ល	Lime-A-Way Mineral Deposit Remover				٠	•
roducts	Ecoshine® Metal Polish Metal Cleaner and Polish				•	•
	Pathways Grease Digestant/Drain Maintainer				•	•
<u>א</u>	Zephair Mountain Mist Deodorizer				•	•
ialty	QC™ Laundry Fresh Room Refresher Deodorizer				٠	•
spec	Quik Fill® Neutral Disinfectant Cleaner Hospital Grade Disinfectant				٠	•
ע	QC™ Neutral Disinfectant Cleaner Hospital Grade Disinfectant				٠	•
	TB Disinfectant Cleaner RTU Tuberculosis Disinfectant				٠	٠
S	Low Maintenance Floor Finish Zinc Free Floor Finish		•		•	•
Products	Heavy Duty Low Odor Floor Finish Remover Zinc Free Floor Finish Remover		•		•	•
ĕ	First Base Sealer VCT Floor Sealer				•	•
are P	Rivet Concrete Sealer Concrete Sealer				•	•
Car	Revitalize™ Defoamer Carpet Defoamer				•	•
FIOOL	Revitalize™ Carpet & Upholstery Prespray Cleaner Carpet Prespray Cleaner	•			•	•
P	Revitalize™ Carpet & Upholstery Extraction Cleaner Carpet Extraction Cleaner	•			•	•

 Meets California Code of Regulations maximum VOC Levels by category

 • Wood Cleaner (non-aerosol) ≤ 4% • General Purpose Cleaner (non-aerosol) ≤ 4% • Metal Polish/Cleanser ≤ 30% • Air Freshener (liquid/pump sprays) ≤ 18%

 • Floor Polishes or Waxes (resilient flooring) ≤ 7% • Floor Polishes or Waxes (nonresilient flooring) ≤ 10% • Carpet and Upholstery Cleaner (non-aerosol) ≤ 0.1%

### **Chemical List**

	reer	าса	re
J	for faci	lities, inside	e & out

	Sust	ainability	/ Criteria				
S		Certified Green Seal GS-41	Certified Ecologo CCD-104	Non- Antimicrobial	USDA Biopreferred Certified	Certified Ecologo CCD-170	USGBC LEED Compliant
Sanitizers	Ecolab Clean & Smooth® Lotion Skin Cleanser Hand Soap	•		٠			•
niti	Ecolab DigiClean® Mild Foam Hand Soap Hand Soap	•		٠			•
Sa	GOJO® Green Certified Foam Hand Cleaner Hand Soap	•	•	٠			•
and	GOJO® Green Certified Lotion Hand Cleaner Hand Soap	•	•	٠			•
e sd	GOJO® E1 Handwash Hand Soap	•	•	٠			•
oap	Ecolab Pink Lotion Soap Hand Soap			٠			•
S.	GOJO® Deluxe Lotion Soap with Moisturizers Hand Soap			٠			•
Hand	GOJO® Enriched Lotion Soap Hand Soap			٠			•
Т	GOJO® Pink & Klean Skin Cleanser Hand Soap			٠			•
	Ecolab Endure® Cida-Rinse® Gel Alcohol-Based Waterless Hand Sanitizer				٠		•
	Ecolab Quik-Care™ Waterless Foaming Antimicrobial Hand Rinse						•
	PURELL® Instant Hand Sanitizer Alcohol-Based Waterless Hand Sanitizer				٠	•	•
	PURELL® Instant Hand Sanitizer Foam Waterless Foaming Antimicrobial Hand Rinse				٠	•	•

#### What is Green Seal and Ecologo?

They are independent, non-profit organizations. To become certified, a product goes through rigorous testing by Green Seal or Ecologo.

To carry out the Green Seal or Ecologo Certification, the product must:

- Reduce health risks to product users and building occupants
- Reduce environmental impact
- Be cost effective
- Work as well as or better than traditional products
- Meet current testing requirements by the organization

http://www.greenseal.org htt

http://www.ecologo.org

\*Green certification standards only exist today for a limited number of chemicals.

#### **Green Seal Criteria**

Acute Toxicity – Undiluted product acute oral LD50 is ≤ 5000 mg/kg, and the inhalation LC50 is ≤ 20 mg/L at 1 hr.

Skin And Eyes Irritation – Undiluted product is not corrosive to skin or cause serious eye damage as defined by the GHS. Furthermore, it does not have a pH of 2 or less, or a pH of 11.5 or greater.

Carcinogens, Mutagens Or Reproductive Toxins – Undiluted product does not contain any ingredients or components that are carcinogens, mutagens or reproductive toxins.

Ingredients That Cause Asthma – Undiluted product does not contain any ingredients that have been identified as asthmagens. Skin Sensitization – Undiluted product is not a skin sensitizer as tested by the LLNA or following the EPA test guidelines for skin sensitization.

Skin Absorption - Unditude product is not a skin sensitizer as tested by the LLNA of following the EPA test guidelines for skin sensitization.

Skin Absorption – Undiluted product does not contain ingredients that are listed on the ACGIH Threshold Limit Value carrying a skin notation. Prohibited Ingredient – Undiluted product does not contain: Heavy Metals (including zinc, lead, cadmium, cobalt, hexavalent chromium, mercury or selenium), alkylphenol ethoxylates,

phthalates or 2-butoxyethanol.

Ozone Depleting Compounds - Undiluted product does not contain any ingredients that are ozone-depleting compounds.

Volatile Organic Compound Content – Undiluted product does not contribute significantly to the production of photochemical smog, tropospheric ozone or poor indoor air quality, and the volatile organic content of the product as used does not exceed 0.1% by weight for dilutable carpet cleaners, 1% by weight for general purpose, restroom, glass and ready-to-use carpet cleaners, as determined by California Air Resources Board Method 310.

Inhalation Toxicity – The product as used does not contain ingredients that cause chronic inhalation toxicity as evidenced by Green Seal's approved testing methods.

Toxicity To Aquatic Life – The product as used (or all ingredients in the formula) has an acute LC50 for algae, daphnia, or fish ≥ 100 mg/L.

Bioaccumulating Compounds – Product as used does not contain any ingredients that bioaccumulate or that form degradation products that bioaccumulate.

Aquatic Biodegradation – Each organic ingredient exhibits ready biodegradability in accordance with OECD definition (except a FIFRA registered bathroom cleaner active), as measured by ISO 9439 carbon dioxide (CO2) evolution test, ISO 10708 (two-phase closed bottle test), ISO 10707 (closed bottle test), or ISO 7827 (dissolved organic carbon removal). Within a 28-day test, the ingredient shall meet one of the following criteria within 10 days of the time when biodegradation first reaches 10%: Removal of dissolved organic carbon (DOC) > 70%; Biological oxygen demand (BOD) > 60%; % OO2 evolution of theoretical > 60%. For organic ingredients that to not exhibit ready biodegradation, the biodegradability in sewage treatment plants using the Coupled Units Test found in OECD 303A has demonstrated dissolved organic carbon (DOC) removal > 90%.

Eutrophication – Product as used does not contain more than 0.5% by weight of total phosphorus.

Combustibility – Undiluted product is not combustible and 99% by volume of the product ingredients have a flash point above 150°F.

Fragrances – Fragrances added to the product must follow the Code of Practice of the International Fragrance Association.

Color Components - Any color component shall be FDA certified and permitted for FD&C use or be a natural color component.

**Optical Brighteners –** Undiluted product does not contain any ingredients that are optical brighteners.

**Concentrates –** Product is a concentrate except toilet bowl/urinal cleaners, dry/absorbent compound carpet cleaners or pdocuts solely labeled as carpet spot removers, with recommended minimum use dilution for General Cleaners: 1:32; Glass, restroom and carpet cleaners: 1:16.

Animal Testing – Animal testing is discouraged and mixtures need not be tested if existing information demonstrates that each of the ingredients complies with a criterion. Recyclable Packaging – Primary package is recyclable.

#### ABM-08025-1113 MOHAWK WINDOWER 🔣 🍪 Made with 30% recycled content

### EQUIPMENT LIST





Vacuums		
Model	Туре	Manufacturer Website
Nobles V-BP-6 Backpack Vacuum		
Standard Paper Inner Bag with Standard Outer Filter	Back Pack	www.nobles.com
Nobles V-SMU-14 Upright Vacuum Type F Micro-fiber inner bag; HEPA outer filter	Upright	www.nobles.com
ProTeam AviationVac	oprignt	www.hobles.com
Micro Lined Inner Bag	Back Pack	www.pro-team.com
ProTeam CoachVac		
Micro Lined Inner Bag	Back Pack	www.pro-team.com_
ProTeam GoVac BP		
Micro Lined Inner Bag	Battery Back Pack	www.pro-team.com
ProTeam LineVacer HEPA		
Micro Lined Inner Bag	Back Pack	www.pro-team.com
ProTeam LineVacer ULPA		
Micro Lined Inner Bag	Back Pack	www.pro-team.com
ProTeam MegaVac		
Micro Lined Inner Bag	Back Pack	www.pro-team.com
ProTeam ProForce 1500	Lie sieht	
Micro Lined Inner Bag ProTeam ProForce 1500XP	Upright	www.pro-team.com
Micro Lined Inner Bag	Upright	www.pro-team.com
ProTeam ProVac BP	ohieur	www.pro-team.com
Micro Lined Inner Bag and XOver Performance Floor Tool	Back Pack	www.pro-team.com
ProTeam ProVac CN		www.pro-team.com
Micro Lined Inner Bag	Canister	www.pro-team.com
ProTeam QuarterVac		
Micro Lined Inner Bag and XOver Performance Floor Tool	Back Pack	www.pro-team.com_
ProTeam QuietPro CN HEPA		
Micro Lined Inner Bag	Canister	www.pro-team.com
ProTeam QuietPro HEPA		
Micro Lined Inner Bag	Back Pack	www.pro-team.com
ProTeam RunningVac		
Micro Lined Inner Bag	Canister	www.pro-team.com
ProTeam Super CoachVac		
Micro Lined Inner Bag and XOver Performance Floor Tool	Back Pack	www.pro-team.com
ProTeam Super CoachVac HEPA Micro Lined Inner Bag	Back Pack	www.pro.toom.com
ProTeam Super HalfVac HEPA		www.pro-team.com
Micro Lined Inner Bag	Back Pack	www.pro-team.com
ProTeam Super QuarterVac HEPA		
Micro Lined Inner Bag	Back Pack	www.pro-team.com
ProTeam Super QuarterVac		
Micro Lined Inner Bag	Back Pack	www.pro-team.com
ProTeam TailVac		
Micro Lined Inner Bag	Back Pack	www.pro-team.com
Sanitaire Quiet Clean SC889A		
Type ST synthetic disposal dust bag with Arm & Hammer® odor control	Upright	www.sanitairevac.com
Sanitaire SC5713B		
Type SD Micro-lined Paper Inner Bag	Upright	www.sanitairevac.com
Sanitaire SC5815B		
Type SD Micro-lined Paper Inner Bag Sanitaire SC5845B	Upright	www.sanitairevac.com
Bagless	Upright	www.sanitairevac.com
Sanitaire SC889A	oprignt	www.samtanevac.com
Type ST synthetic disposal dust bag with Arm & Hammer <sup>®</sup> odor control	Upright	www.sanitairevac.com
Sanitaire SC9150B		
Type SD Micro-lined Paper Inner Bag	Upright	www.sanitairevac.com
Sanitaire SC9180B		
Type SD Micro-lined Paper Inner Bag	Upright	www.sanitairevac.com
Tennant V-BP-6 Backpack Vacuum		
Standard Paper Inner Bag with Standard Outer Filter	Back Pack	www.tennantco.com
Tennant V-DMU-14		
Micro-lined Paper Inner Bag, Standard Filter	Upright	www.tennantco.com
Tennant V-LWU-13		
Type F synthetic inner bag; cloth outer bag	Upright	www.tennantco.com
Tennant V-SMU-14		
Type F Micro-fiber inner bag; HEPA outer filter	Upright	www.tennantco.com

Sweepers		
Model	Туре	Manufacturer Website
Tennant S3	Self-Contained, Manual	www.tennantco.com
Tennant S3B	Self-Contained, Battery Operated	www.tennantco.com
Tennant S5	Self-Contained, Battery Operated	www.tennantco.com
Tennant S9	Self-Contained, Battery Operated	www.tennantco.com
Carpet Extractors		

Carpet Extractors		
Model	Туре	Manufacturer Website
Nobles EX-SC 1020	Self-Contained	www.nobles.com
Nobles Strive - ReadySpace	Self-Contained	www.nobles.com
Nobles Strive Rider Restorative Extraction Mode	Rider	www.nobles.com
Nobles Strive Compact With ReadySpace	Self-Contained	www.nobles.com
Nobles EX15	Self-Contained	www.nobles.com
Tennant EX-SC-1020	Self-Contained	www.tennantco.com
Tennant Model R1610 - ReadySpace	Self-Contained	www.tennantco.com
Tennant R3 - ReadySpace	Self-Contained	www.tennantco.com
Tennant E5	Self-Contained	www.tennantco.com
Tennant EX-CAN-15HPH	Portable	www.tennantco.com
Tennant R14	Rider	www.tennantco.com
Wet/Dry Vacuums		
wet/Dry vacuums		

Model	Туре	Manufacturer Website
Tennant V-WD-15	Wet/Dry Canister	www.tennantco.com
Tennant V-WD-16P	Wet/Dry Canister	www.tennantco.com
Tennant V-WD-16B	Wet/Dry Canister	www.tennantco.com

Automatic Scrubbers		
Model	Туре	Manufacturer Website
Nobles Speed Scrub - 17" - 32"	Self-Contained, Battery Operated	www.nobles.com
Nobles Speed Scrub - FaST <sup>®</sup> 17" - 32"	Self-Contained, Battery Operated	www.nobles.com
Nobles Speed Scrub - ec-H20 <sup>™</sup> 24"-32"	Self-Contained, Battery Operated	www.nobles.com
Nobles Speed Scrub XC - 24"	Self-Contained, Battery Operated	www.nobles.com
Nobles Speed Scrub XC - FaST <sup>®</sup> 24"	Self-Contained, Battery Operated	www.nobles.com
Nobles Speed Scrub XC - ec-H2O™ 24"	Self-Contained, Battery Operated	www.nobles.com
Nobles Speed Scrub Rider - 28"/32"	Self-Contained, Battery Operated	www.nobles.com
Nobles Speed Scrub Rider - FaST <sup>®</sup> 28"/32"	Self-Contained, Battery Operated	www.nobles.com
Nobles Speed Scrub Rider - ec-H2O™ 28"/32"	Self-Contained, Battery Operated	www.nobles.com
Tennant T1B Micro Scrubber	Self-Contained, Battery Operated	www.tennantco.com
Tennant T2 - 17"	Self-Contained, Battery Operated	www.tennantco.com
Tennant T3 - 17"/20"	Self-Contained, Battery Operated	www.tennantco.com
Tennant T3 - FaST <sup>®</sup> 17"/20"	Self-Contained, Battery Operated	www.tennantco.com
Tennant T3 - ec-H2O™ 17"/20"	Self-Contained, Battery Operated	www.tennantco.com
Tennant T3 - Orbital	Self-Contained, Battery Operated	www.tennantco.com
Tennant T3+ - 24"	Self-Contained, Battery Operated	www.tennantco.com
Tennant T3+ - FaST <sup>®</sup> 24"	Self-Contained, Battery Operated	www.tennantco.com
Tennant T3+ - ec-H2O™ 24″	Self-Contained, Battery Operated	www.tennantco.com
Tennant T5 - 24"-32"	Self-Contained, Battery Operated	www.tennantco.com
Tennant T5 - FaST <sup>®</sup> 24"-32"	Self-Contained, Battery Operated	www.tennantco.com
Tennant T5 - ec-H2O™ 24"-32"	Self-Contained, Battery Operated	www.tennantco.com
Tennant T7 Rider - 26"-32"	Self-Contained, Battery Operated	www.tennantco.com
Tennant T7 Rider - FaST <sup>®</sup> 26"-32"	Self-Contained, Battery Operated	www.tennantco.com
Tennant T7 Rider - ec-H2O™ 24"-32"	Self-Contained, Battery Operated	www.tennantco.com
Tennant T12 Compact Rider	Self-Contained, Battery Operated	www.tennantco.com
Tennant T12 Compact Rider - ec-H2O™	Self-Contained, Battery Operated	www.tennantco.com
Floor Machines		
Model	Туре	Manufacturer Website
Tennant FM-17-SS	Self-Contained	www.tennantco.com
Tennant FM-20-SS	Self-Contained	www.tennantco.com
Tennant S14 Orbital Scrubber	Self-Contained	www.tennantco.com
Burnishers		

Burnishers		
Model	Туре	Manufacturer Website
Tennant BR-2000-DC	Self-Contained	www.tennantco.com
Tennant B10	Rider	www.tennantco.com



### Paper Supply List

Manufacturer	Product #	Product Description	Sustainability Criteria
Georgia-Pacific	12520	Tissue Cormatic 2-ply EPA Comp 1000/36	EPA CPG
Georgia-Pacific	12798	Tissue Jumbo Jr 2-Ply Envision 1000/8	EPA CPG, Ecologo CCD-082
Georgia-Pacific	13102	Tissue Jumbo Sr 2-Ply Envision 2000/6	EPA CPG, Ecologo CCD-082
Georgia-Pacific	16840	Tissue Std Bath Angel Soft ps 450/40 4.0	EPA CPG
Georgia-Pacific	16880	Tissue Std Bath Angel Soft ps 450/80 4.0	EPA CPG
Georgia-Pacific	19371	Tissue AS 2ply ps Compact Sml Rl	EPA CPG
Georgia-Pacific	19372	Tissue Angel Soft ps Compact 1125/18	EPA CPG
Georgia-Pacific	19374	Tissue Compact 3000/18 1-ply Big RL	EPA CPG
Georgia-Pacific	19375	Tissue Compact 2-ply Small RL	EPA CPG, Ecologo CCD-082
Georgia-Pacific	19376	Tissue Compact 2000/36 1-ply Small RL	EPA CPG
Georgia-Pacific	19378	Tissue Compact 2 ply Big RL	EPA CPG, Ecologo CCD-082
Georgia-Pacific	19500	Tissue SofPull 925/6 2 Ply	EPA CPG, Ecologo CCD-082
Georgia-Pacific	19524	Towel Roll Towlmaster X-Key White	EPA CPG
Georgia-Pacific	19724	Towel Roll Towlmastr X EPA Brwn	EPA CPG
Georgia-Pacific	20389	Towel M-Fold Preference White	EPA CPG
Georgia-Pacific	20885	Towel Folded Big-Fold Z White 260/10	EPA CPG
Georgia-Pacific	20904	Towel S-Fold Envision White	EPA CPG
Georgia-Pacific	21825	Towel Roll Towlmastr Y-Key Whte	EPA CPG
Georgia-Pacific	21924	Towel C-Fold Envision Brown	EPA CPG
Georgia-Pacific	22025	Towel Roll Towlmaster Y EPA Brwn	EPA CPG
Georgia-Pacific	23304	Towel M-Fold Envision EPA Brown	EPA CPG, Ecologo CCD-086
Georgia-Pacific	23504	Towel S-Fold Envision EPA Brown	EPA CPG, Ecologo CCD-086
Georgia-Pacific	24590	Towel M-Fold Envision EPA White	EPA CPG, Ecologo CCD-086
Georgia-Pacific	25190	Towel C-Fold Envision White	EPA CPG, Ecologo CCD-086
Georgia-Pacific	26008	Towel Roll Envision 2 EPA Brown	EPA CPG
Georgia-Pacific	26100	Towel Roll Preference White	EPA CPG
Georgia-Pacific	26200	Towel Roll Envision EPA Brown	EPA CPG
Georgia-Pacific	26301	Towel Roll Envision EPA Brown	EPA CPG, Ecologo CCD-086
Georgia-Pacific	26302	Towel Roll Envision Brown	EPA CPG
Georgia-Pacific	26401	Towel Roll Envision EPA Brown	EPA CPG, Ecologo CCD-086
Georgia-Pacific	26470	Towel HRDWD SofPull White 1000/6	EPA CPG
Georgia-Pacific	26480	Towel HRDWD SofPull Brown 1000/6	EPA CPG, Ecologo CCD-086
Georgia-Pacific	26601	Towel Roll Envision White	EPA CPG, Ecologo CCD-086
Georgia-Pacific	26910	Towel HRDWD SofPull White 7" 1000/6	EPA CPG, Ecologo CCD-086



1



Manufacturer	Product #	Product Description	Sustainability Criteria
Georgia-Pacific	26920	Towel HRDWD SofPull White 7" 1000/6	EPA CPG, Ecologo CCD-086
Georgia-Pacific	28706	Towel Roll Envision White	EPA CPG
Georgia-Pacific	29222	Wiper Brawny Industry LightDuty PopUpBrEPA	EPA CPG, Ecologo CCD-086
Georgia-Pacific	32002	Napkin EasyNap Interfolded Disp Nap 6m	EPA CPG, Ecologo CCD-084
Georgia-Pacific	33587	Towel Folded Renaissance White	EPA CPG
Georgia-Pacific	46580	Facial Cube Angel Soft ps 96/36	EPA CPG
Georgia-Pacific	47410	Facial Flat Envision 100/30	EPA CPG, Ecologo CCD-083
Georgia-Pacific	48100	Facial Flat Preference 2 Ply 100/30	EPA CPG
Georgia-Pacific	48580	Facial Flat Angel Soft ps 100/30	EPA CPG
Georgia-Pacific	81464	Towel Roll MAX 2000 X-Key EPA Brown	EPA CPG
Georgia-Pacific	82165	Towel Roll MAX 2000 Y-Key EPA Brwn 700/6	EPA CPG
Georgia-Pacific	82765	Towel Roll MAX 2000 Y-Key White	EPA CPG
Georgia-Pacific	89430	Towel Roll enMotion Rec EPA White	EPA CPG
Georgia-Pacific	89440	Towel Roll enMotion Rec EPA Brown	EPA CPG, Ecologo CCD-086
Georgia-Pacific	89470	Towel Roll enMotion Rec EPA White	EPA CPG, Ecologo CCD-086
Georgia-Pacific	89480	Towel Roll enMotion Brown EPA	EPA CPG, Ecologo CCD-086
Georgia-Pacific	89490	Towel Roll enMotion EPA White	EPA CPG
Georgia-Pacific	14448/01	Tissue Std Bath 1-Ply Envision 1500/48	EPA CPG
Georgia-Pacific	14580/01	Tissue Std Bath 1-Ply Envision	EPA CPG, Ecologo CCD-082
Georgia-Pacific	18240/01	Tissue Std Bath 2-Ply Preference 550/40	EPA CPG
Georgia-Pacific	18280/01	Tissue Std Bath 2-Ply Preference	EPA CPG
Georgia-Pacific	19448/01	Tissue Std Bath 2-Ply Envision 1000/48	EPA CPG
Georgia-Pacific	19841/01	Tissue Bath 1PLY Emb Envision 550/40 4.0	EPA CPG
Georgia-Pacific	19880/01	Tissue Std Bath 2-Ply Envision	EPA CPG, Ecologo CCD-082
Georgia-Pacific	19881/01	Tissue Std Bath Envision 1PLY EMB 550/80	EPA CPG
Georgia-Pacific	2910P	Towel Roll Cormatic Brown	EPA CPG, Ecologo CCD-086



Confidential and Proprietary 2



Manufacturer	Product #	Product Description	Sustainability Criteria
Kimberly Clark	1000	Scott Hard Roll Towels White	EPA CPG, Ecologo, FSC
Kimberly Clark	1005	Scott Hard Roll Towel White	EPA CPG, Ecologo, FSC
Kimberly Clark	1010	Scott Centre Flow Htwl	EPA CPG, Ecologo, FSC
Kimberly Clark	1020	Scott Protector RI Twl	EPA CPG, Ecologo, FSC
Kimberly Clark	1032	Scott Roll Con Towel 1 ply	EPA CPG, Ecologo, FSC
Kimberly Clark	1040	Scott Hard Roll Towels White	EPA CPG, Ecologo, FSC
Kimberly Clark	1052	Scott Hard Roll Towel	EPA CPG, Ecologo, FSC
Kimberly Clark	1061	Scott Center Pull Towel 1 ply	EPA CPG, Ecologo, FSC
Kimberly Clark	1080	Kleenex Rls Hand Towel White	EPA CPG, Ecologo, FSC
Kimberly Clark	1510	Scott Surpass C-Fold Hand Towel White	EPA CPG, Ecologo, FSC
Kimberly Clark	1804	Scott Multifold Hand Towel White	EPA CPG, Ecologo, FSC
Kimberly Clark	1807	Scott Multifold Handtowel White	EPA CPG, Ecologo, FSC
Kimberly Clark	1890	Kleenex Multifold White	EPA CPG, Ecologo, FSC
Kimberly Clark	1960	Scott Scottfold White 175	EPA CPG, Ecologo, FSC
Kimberly Clark	1980	Scott Scottfold White	EPA CPG, Ecologo, FSC
Kimberly Clark	2000	Scott HRT White 950 1.75" Core	EPA CPG, Ecologo, FSC
Kimberly Clark	2021	Scott Hard Roll Towel Brown	EPA CPG, Ecologo, FSC
Kimberly Clark	2031	Scott Hard Roll Towel Handtowel	EPA CPG, Ecologo, FSC
Kimberly Clark	2920	Scott C-Fold White	EPA CPG, Ecologo, FSC
Kimberly Clark	4007	Scott Coreless Toilet 2 Ply	EPA CPG, Ecologo, FSC
Kimberly Clark	4142	Scott Rolls Roll Towel Brown	EPA CPG, Ecologo, FSC
Kimberly Clark	4460	Scott Surpass Toilet Tissue	EPA CPG, Ecologo, FSC
Kimberly Clark	04460	Scott Bathroom Tissue 2 Ply - GS-1	EPA CPG, Ecologo, FSC
Kimberly Clark	5102	Scott Toilet Tissue	EPA CPG, Ecologo, FSC
Kimberly Clark	7005	Scott Coreless Jrt Jr Toilet 1 Ply 9" Coreless	EPA CPG, Ecologo, FSC
Kimberly Clark	7006	Scott Coreless Jrt Jr Toilet 2 Ply 9" Coreless	EPA CPG, Ecologo, FSC
Kimberly Clark	7410	Scott Personal Seats	EPA CPG
Kimberly Clark	7805	Scott Jrt Jr Toilet Tissue 9"	EPA CPG, Ecologo, FSC
Kimberly Clark	11090	Kleenex Hard Roll Towels	EPA CPG, Ecologo, FSC
Kimberly Clark	12388	Scott Slim Roll White Core	EPA CPG, Ecologo, FSC
Kimberly Clark	13253	Kleenex Scottfold White	EPA CPG, Ecologo, FSC
Kimberly Clark	13254	Kleenex Scottfold White	EPA CPG, Ecologo, FSC
Kimberly Clark	17713	Kleenex Cottonelle Bathroom Tissue	EPA CPG, FSC
Kimberly Clark	21340	Surpass Facial Tissue White 100	EPA CPG, Ecologo, FSC
Kimberly Clark	41482	Scott Perfed Roll Towel 1 ply	EPA CPG, Ecologo, FSC
Kimberly Clark	50606	Kleenex Rolls Handtowel 1.75" Core	EPA CPG, Ecologo, FSC
Kimberly Clark	67805	Scott Jrt Jr 2-Ply Toilet Tissue 9" - GS-1	EPA CPG, Ecologo, FSC



Manufacturer	Product #	Product Description	Sustainability Criteria
Wassau/Bay West	10020	EcoSoft 2-ply roll tissue	EPA CPG
Wassau/Bay West	14000	EcoSoft 1-ply roll tissue	GS-01
Wassau/Bay West	45700	EcoSoft 8" White Universal Roll Towels	EPA CPG
Wassau/Bay West	48190	DublNature Green Seal White Multifold	GS-01
Wassau/Bay West	48300	EcoSoft Natural White Multifold	GS-01
Wassau/Bay West	48500	EcoSoft White Multifold	EPA CPG
Wassau/Bay West	49300	EcoSoft Natural White C-Fold	GS-01
Wassau/Bay West	49500	EcoSoft White C-Fold	EPA CPG
Wassau/Bay West	54900	EcoSoft 2-ply roll tissue	GS-01
Wassau/Bay West	59890	DublNature Green Seal 2-ply roll tissue	GS-01
Wassau/Bay West	61600	EcoSoft 2-ply roll tissue	GS-01
Wassau/Bay West	61990	EcoSoft 2-ply roll tissue Opticore	GS-01
Wassau/Bay West	314/714	EcoSoft 8" Natural White Controlled Roll System	GS-01



ABM provides custom facility solutions in urban, suburban and rural areas to properties of all sizes — from schools and hospitals to the largest and most complex facilities, such as manufacturing plants and major airports. ABM builds value for the global community through sustainable practices in the workplace, marketplace and environment. The ABM GreenCare<sup>®</sup> program focuses on products, tools, equipment, processes and policies. Our program promotes a healthier and more comfortable environment for your building's occupants while significantly reducing any harm done to the environment.





abm.com