My account (/user) Log out (/user/logout?current=cmap/reports/annual)

SUSTAINABILITY INDICATOR MANAGEMENT & ANALYSIS PLATFORM



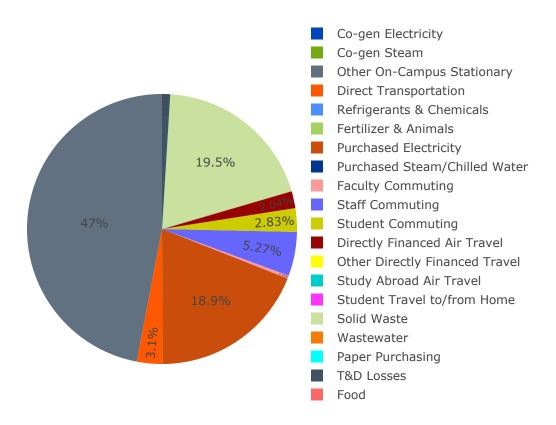
Reports

The selected year is not marked as complete on the Status form (/cmap/progress)					
Using Location-Based Scope 2 Method.			<u>×</u>		
Report	Footprint *	Year *			
Annual Report	Carbon	2019			
More information on Second Nature report (/cmap/resources/second-nature-report)	Nitrogen				
More information on the Food Report (/cmap/resources/food-report)					
	DISPLAY	A EXPORT			

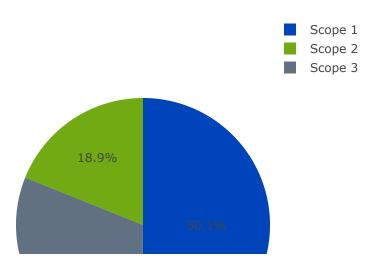
(/cmap/resources/graphs-instructions) Get help with graphs (/cmap/resources/graphs-instructions)

Reports | SIMAP

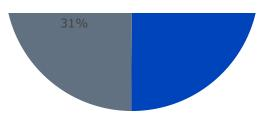
Carbon: 2019



Carbon: 2019



Reports | SIMAP



Categories								
Fiscal Year	Scope	Source	CO2 (kg)	CO2 (MTCDE)	CH4 (kg)	CH4 (MTCDE)		
2019	1	Other On-Campus Stationary	18,005,099	18,005.10	78,278	1,956.94		
2019	1	Direct Transportation	1,327,703	1,327.70	40	1.01		
2019	2	Purchased Electricity	8,128,059	8,128.06	578	14.45		
2019	3	Faculty Commuting	161,246	161.25	8	0.21		
2019	3	Staff Commuting	2,247,182	2,247.18	121	3.03		
2019	3	Student Commuting	1,205,002	1,205.00	65	1.63		
2019	3	Directly Financed Air Travel	877,116	877.12	10	0.24		
2019	3	Solid Waste	0	0.00	336,610	8,415.26		
2019	3	Wastewater	0	0.00	42	1.06		
2019	3	T&D Losses	417,176	417.18	30	0.74		

opes						
Fiscal Year	Scope	CO2 (kg)	CH4 (kg)	N2O (kg)	GHG MTCDE	
2019	1	19,332,802	78,318	1,083	21,613.5	
2019	2	8,128,059	578	64	8,161.6	
2019	3	4,907,722	336,887	140	13,371.5	
			<u> </u>	I		

Totals

Fiscal Year	CO2 (kg)	CH4 (kg)	N2O (kg)	Gross MTCDE	Offsets (MTCDE)	Compost (MTCDE)	N
2019	32,368,583	415,783	1,287	43,146.78	0.00	-25.49	
							L



UNH Sustainabline billing institution (https://sustainableunh.unh.edu/calculator)

Questions? Tell us here (https://unhsimap.org/cmap/resources/support).

SIMAP | The Sustainability Institute at the University of New Hampshire 131 Main Street, Durham, NH 03824 | P: 603-862-8564 | F: 603-862-0785