

8 Buildings onboarded
169 Equipment connected
1931 Points monitored
185 Analyses applied

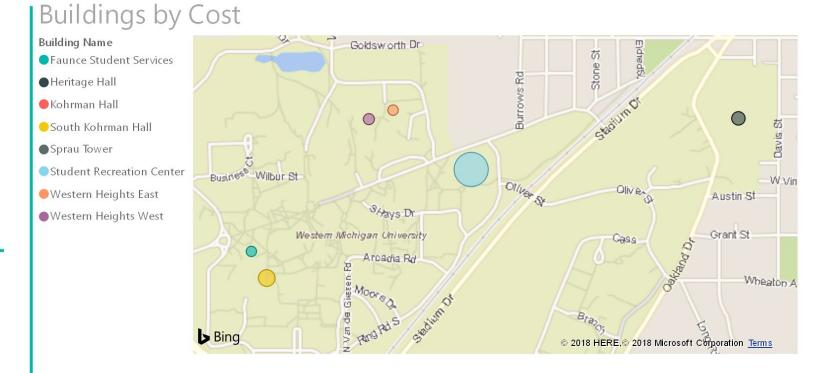
Last 90 Days

9049 Diagnostics generated

98 (58.%) Equipment have identified f...

20 Tasks created

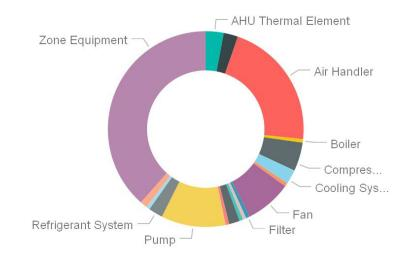
28 Tasks completed



Equipment Count by Building

Western Heights West Sprau Tower Student Recr... Heritage Hall

Equipment Count by Class



Average Daily Avoidable Costs \$64

Avoidable Cooling Use (Ton-Hrs) \$5K 38,133

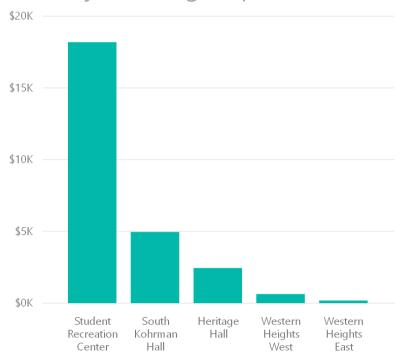
Avoidable Electric Use (kWh)

92,155

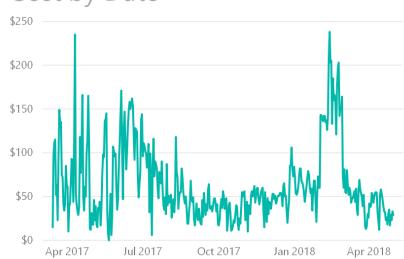
Avoidable Heating Use (kBTU)

2,610,936



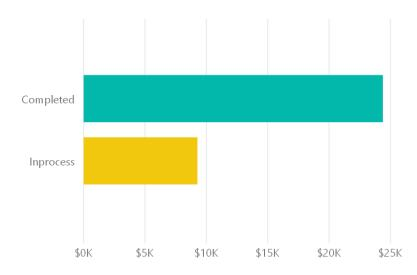


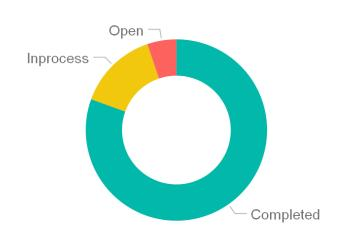
Cost by Date



Annual Projected Task Savings

\$33,657





Equipment

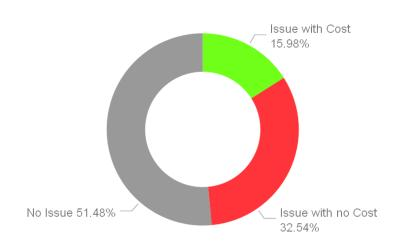
Total Connected

169

With Issues

107

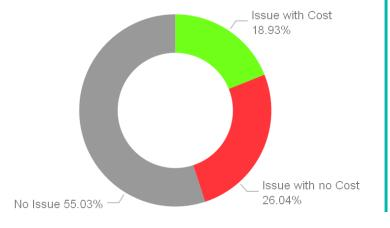
With Comfort Issues 82



With Energy Issues 76

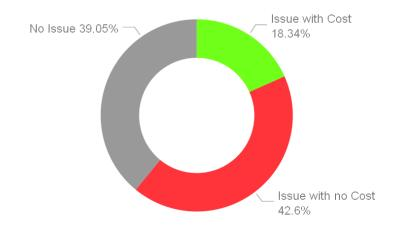
With Energy Issues Costs

32



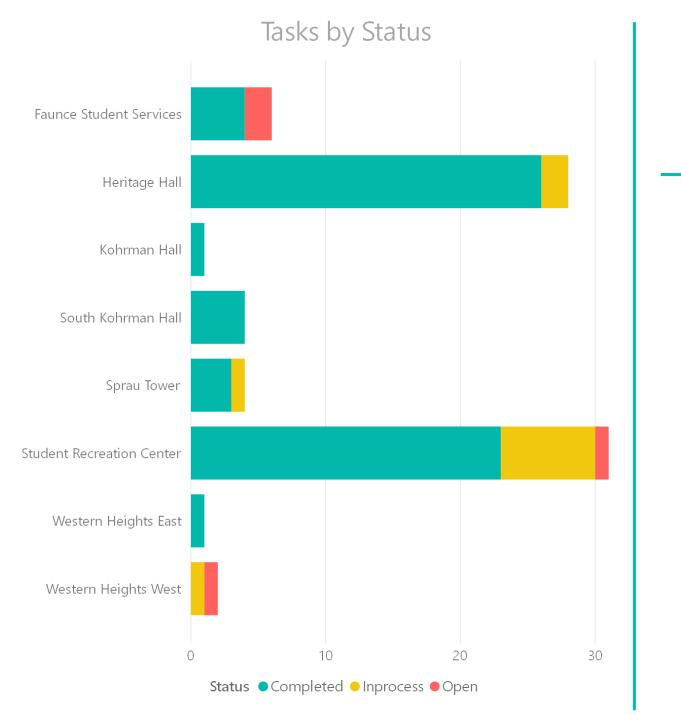
With Maintenance Issues

103



● Issue with Cost ● Issue with no Cost ● No Issue ● Issue with Cost ● Issue with no Cost ● No Issue

● Issue with Cost ● Issue with no Cost ● No Issue



Completed Tasks Open & In Process Tasks
62 15

Summary of Completed Tasks

Annual Projected Task Savings

\$33,657

With Energy Impact

6

With calculable savings

23

With non-calculable savings

With Comfort Impact

31

With Maintenance Impact

61

Costs by Building

Building Name	Cost
Student Recreation Center	\$18,188
South Kohrman Hall	\$4,963
Heritage Hall	\$2,452
Western Heights West	\$637
Western Heights East	\$185
Faunce Student Services	\$105
Kohrman Hall	\$0
Sprau Tower	\$0
Total	\$26,530

Top Most Costly Equipment

Building Equipment Name	Cost	Max. Comfort Priority	Max. Energy Priority	Max. Maintenance Priority	Notes Summary ^
HV-1 / Student Recreation Center	\$5,118	10	10	6	Damper stuck closed. Sensor error (high). Mixed air te
AHU-1 / South Kohrman Hall	\$4,963	10	10	6	Excess cooling.
AHU-4 / Student Recreation Center	\$4,271	10	10	5	Fan on while unoccupied.
HtgWtrSys / Heritage Hall	\$1,650	0	6	6	Diff pressure higher than setpoint.
AHU-7 / Student Recreation Center	\$1,393	10	10	6	Fan on while unoccupied.
HV-6 / Student Recreation Center	\$1,231	10	9	6	Damper short cycling.
HV-4 / Student Recreation Center	\$832	10	10	6	Fan on while unoccupied.
HV-3 / Student Recreation Center	\$781	10	4	6	Damper short cycling.
HV-2 / Student Recreation Center	\$628	10	8	6	Damper stuck closed. Mixed air temp higher than exp
AHU-2 / Student Recreation Center	\$566	10	8	6	Damper short cycling.
RTU-1 / Western Heights West	\$501	10	7	6	Compressor short cycling.
Total	\$26,530	10	10	6	Abnormal fan current.

Notes Summary

- Excess heating.
- Excess mechanical cooling. OA Damper should be m... \$200
- Malfunctioning heating face/bypass damper.
- Malfunctioning heating face/bypass damper. Room ...
- Malfunctioning heating face/bypass damper. Room ...
- No static pressure reset. Flow sensor error. Flow sens... \$100
- No static pressure reset. Supply static pressure small...
- Possible simultaneous or excess heating and cooling.
- Possible simultaneous or excess heating and cooling...
- Possible simultaneous or excess heating and cooling...

