

Sp21 UofL Employee Climate Survey - FULL QUANTITATIVE REPORT_FINAL

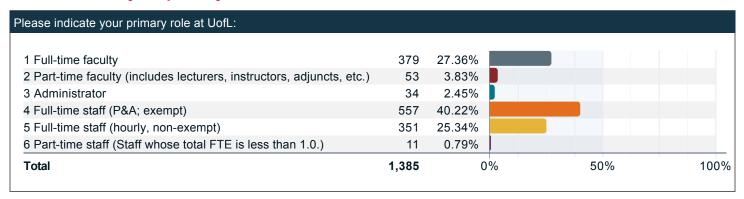
Project Title: 2021 UofL Employee Climate Survey

Survey Audience: 6997 Responses Received: 1390 Response Ratio: 19.87%

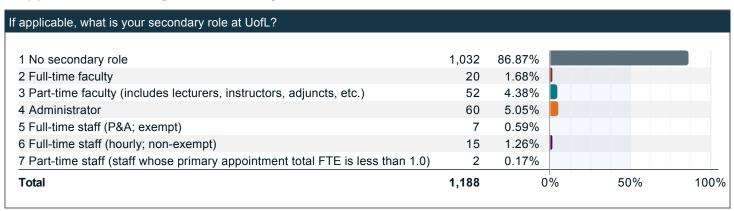
Prepared by: **IE Survey**Creation Date: **April 2021**



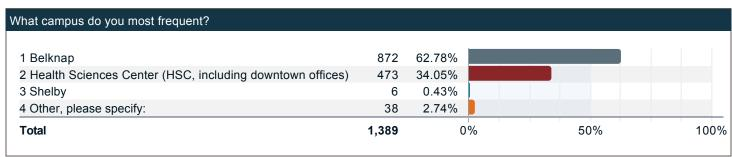
Please indicate your primary role at UofL:



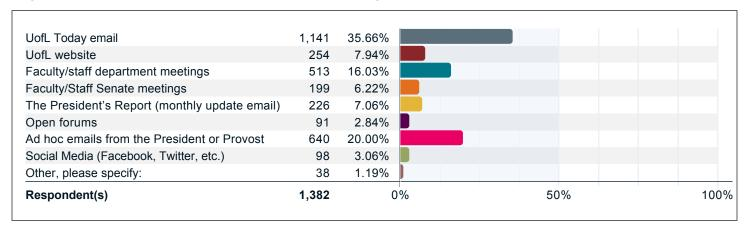
If applicable, what is your secondary role at UofL?



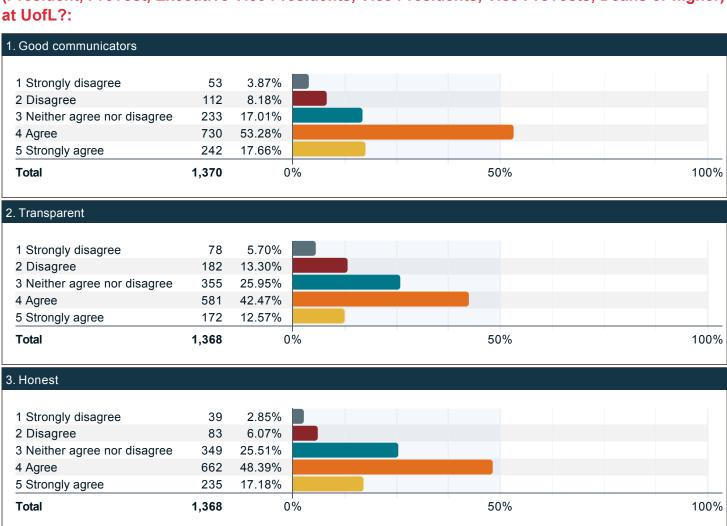
What campus do you most frequent?

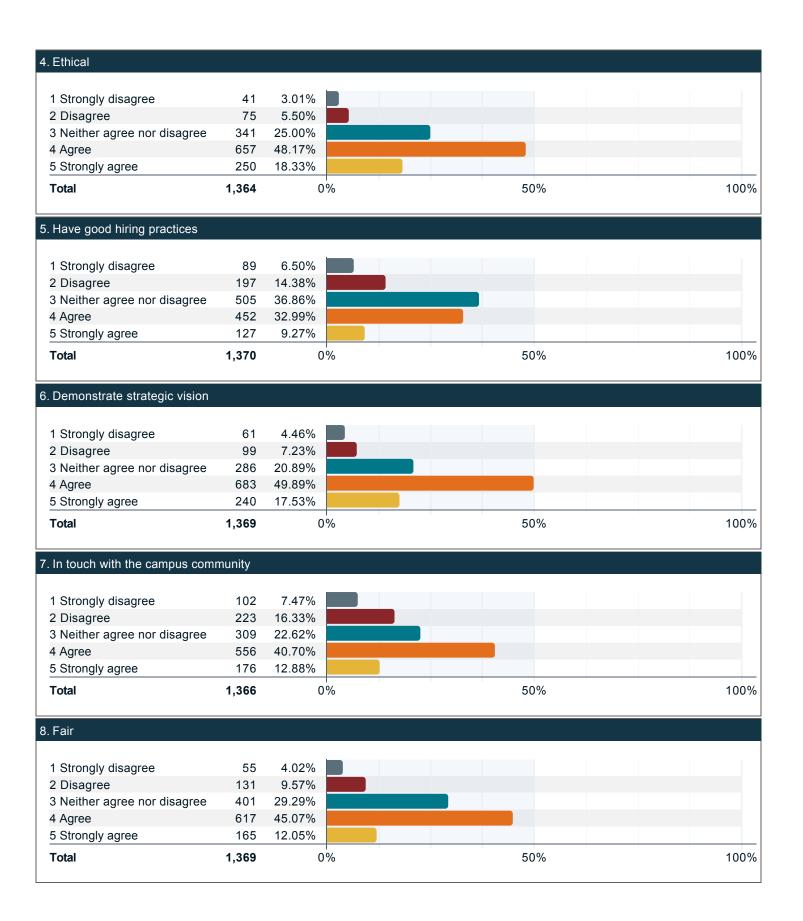


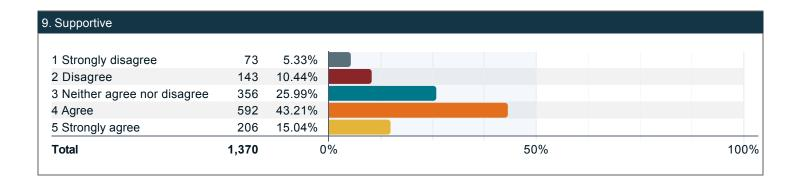
From the list below, please select the best communication method(s) for you to receive important UofL information from UofL Leadership:



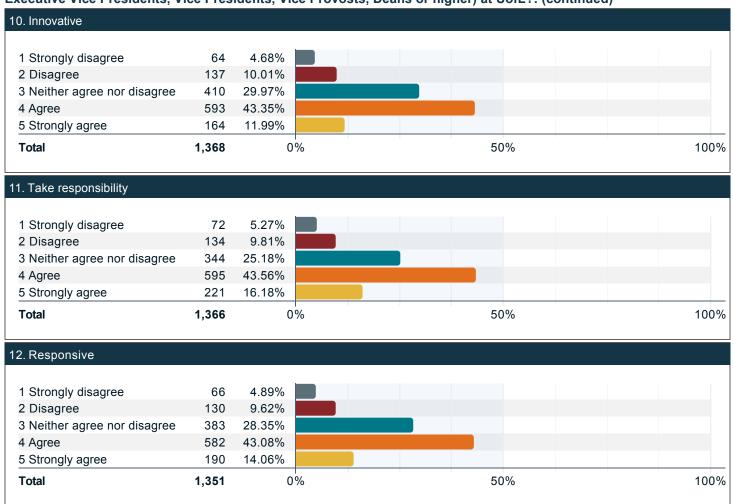
To what extent do you agree with the following characteristics of the current senior leadership (President, Provost, Executive Vice Presidents, Vice Presidents, Vice Provosts, Deans or higher) at Hofl ?:



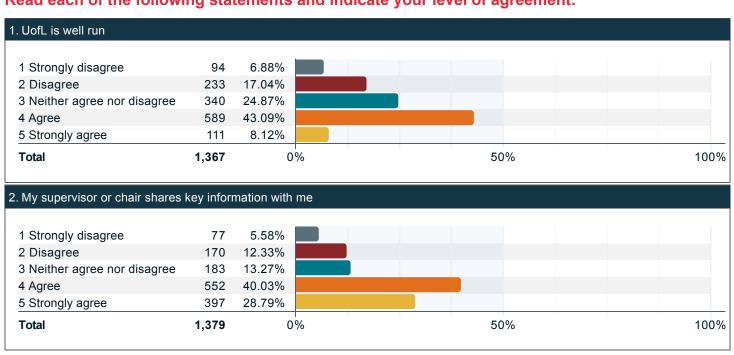


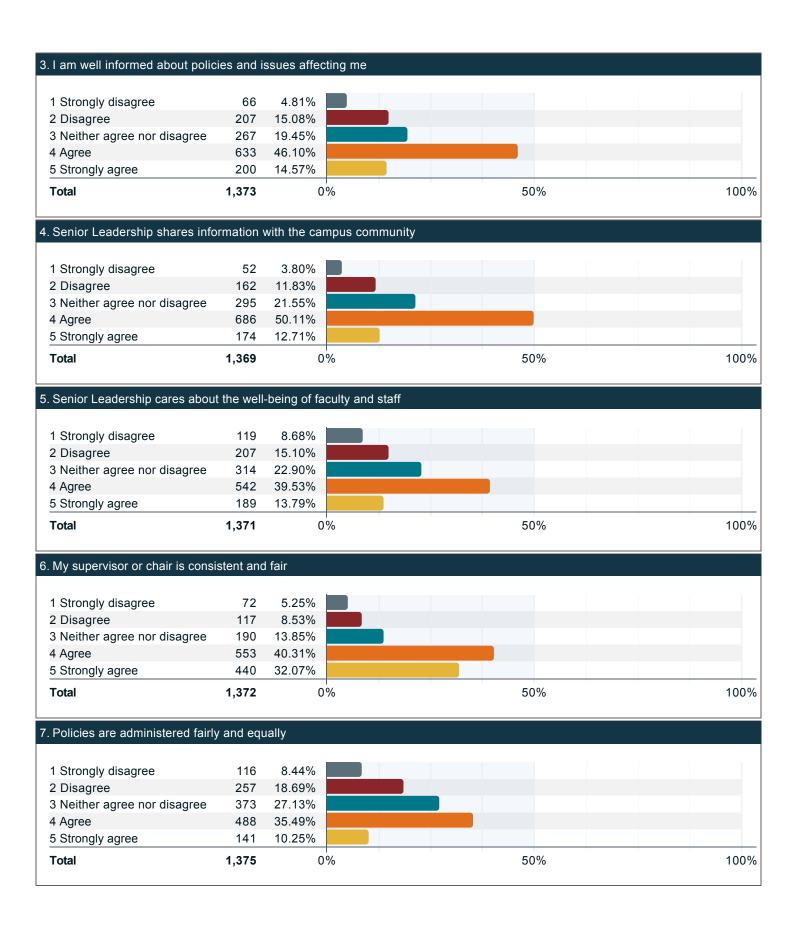


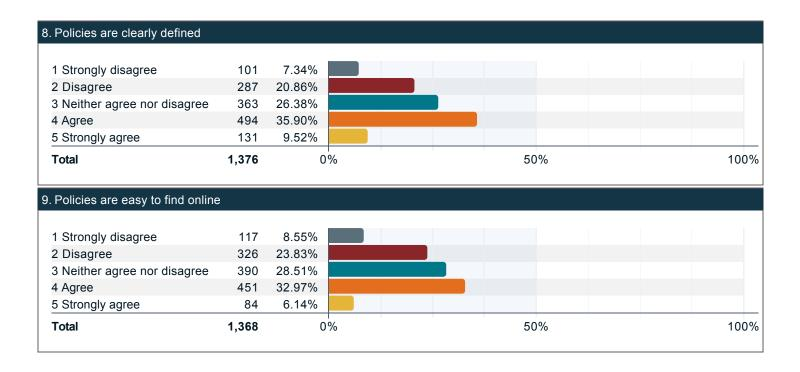
To what extent do you agree with the following characteristics of the current senior leadership (President, Provost, Executive Vice Presidents, Vice Presidents, Vice Provosts, Deans or higher) at UofL?: (continued)



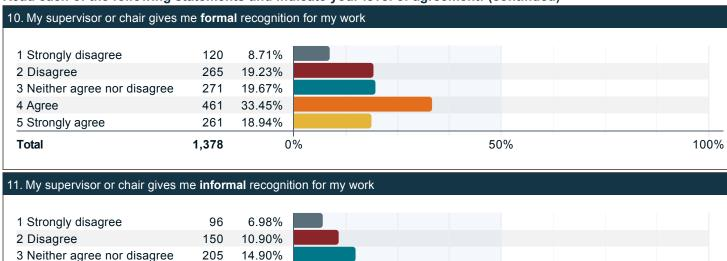
Read each of the following statements and indicate your level of agreement:







Read each of the following statements and indicate your level of agreement: (continued)



How familiar are you with UofL's Cardinal Principles?

584

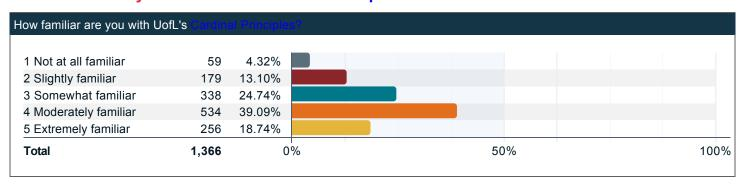
341

1,376

42.44%

24.78%

0%



50%

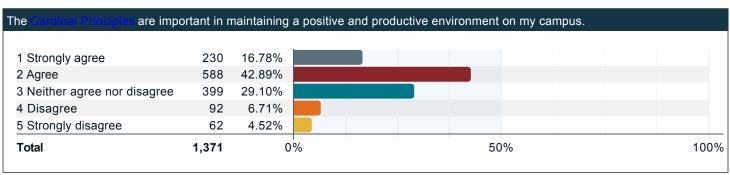
Note: Scale direction change below.

4 Agree

Total

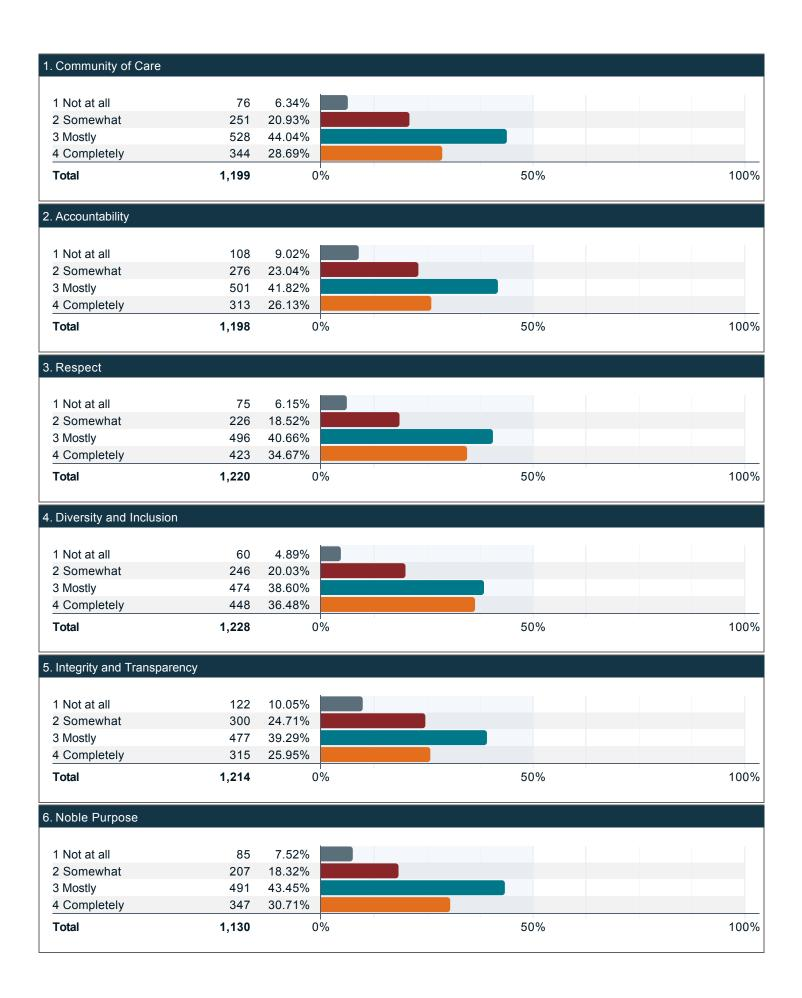
5 Strongly agree

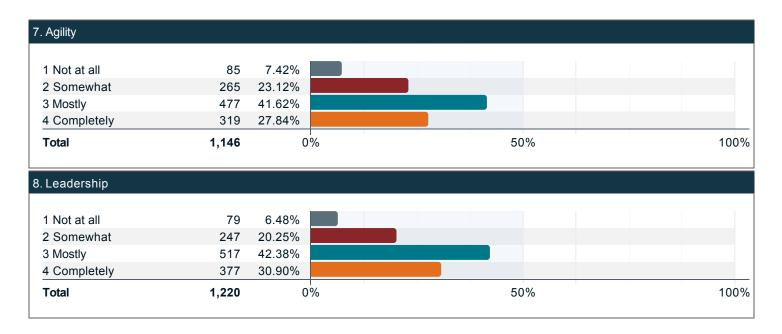
The Cardinal Principles are important in maintaining a positive and productive environment on my campus.



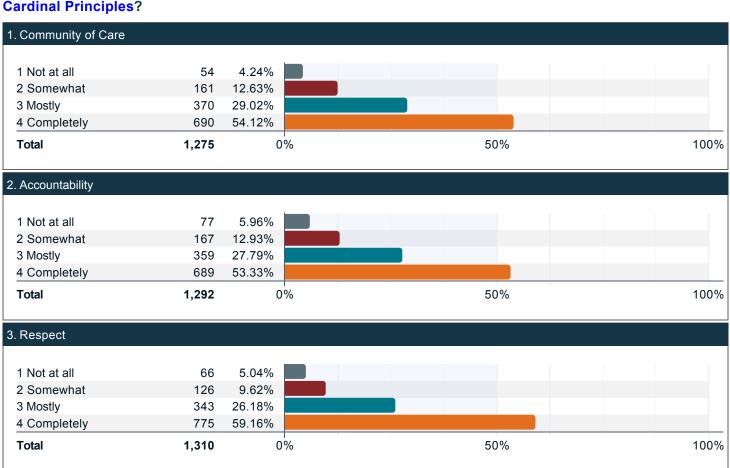
How well is senior leadership (Associate Vice Provost/President, Dean, or higher) living up to the Cardinal Principles?

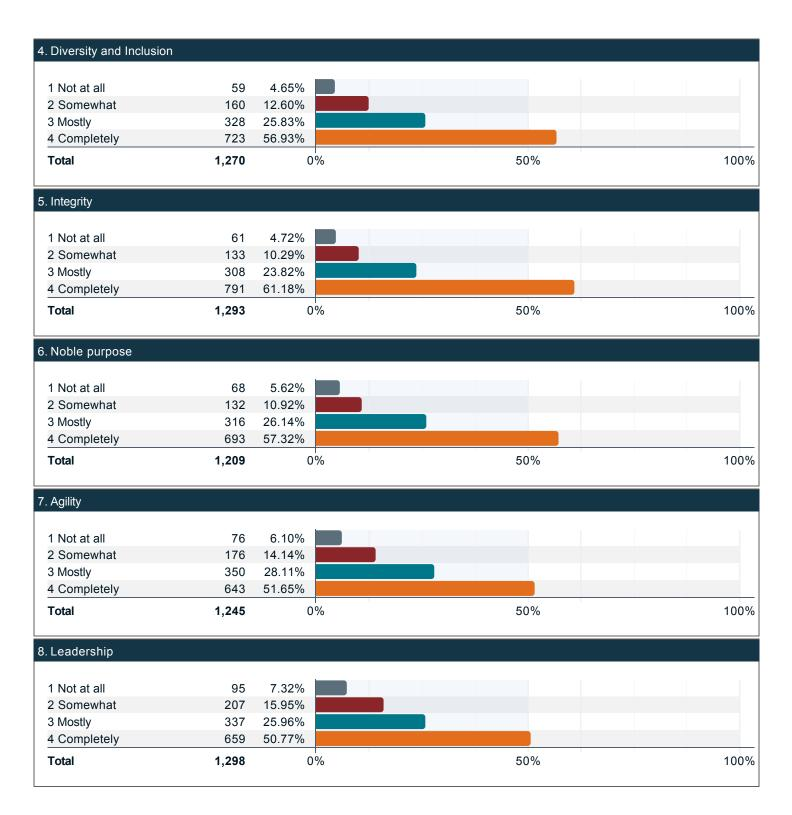
100%



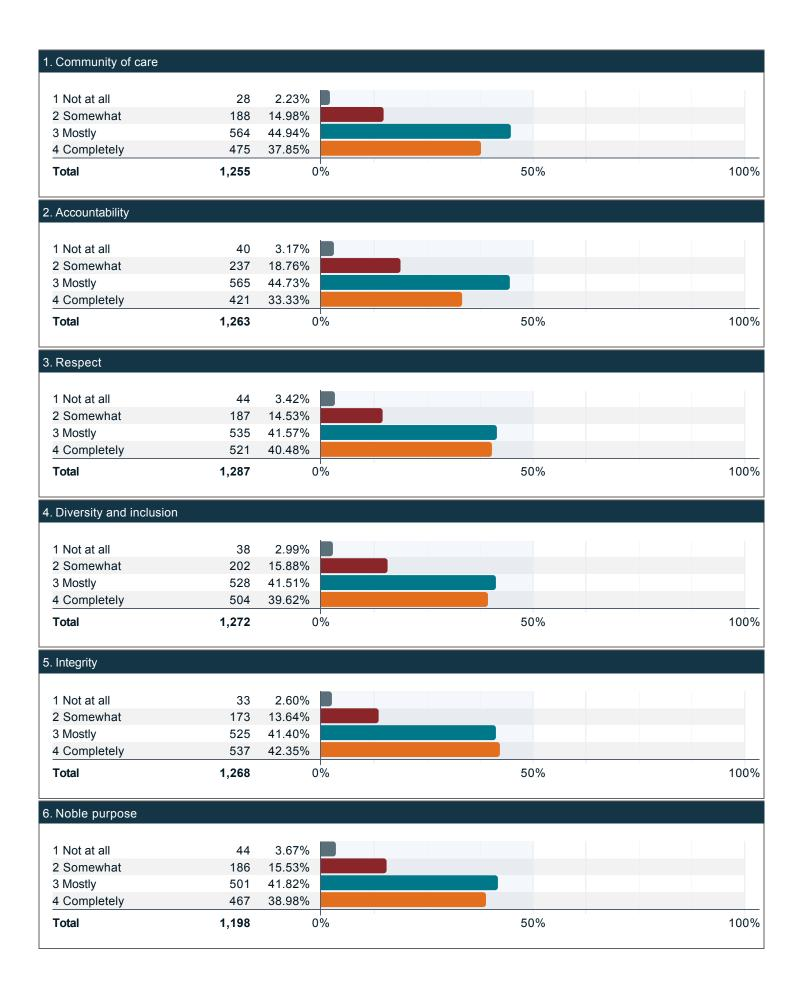


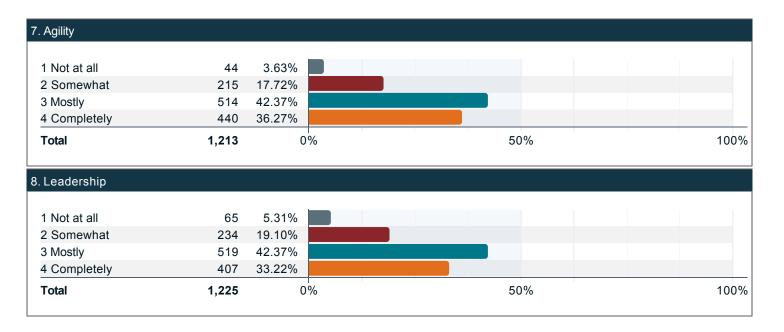
How well is your direct supervisor (the person who completes your annual evaluation) living up to the Cardinal Principles?



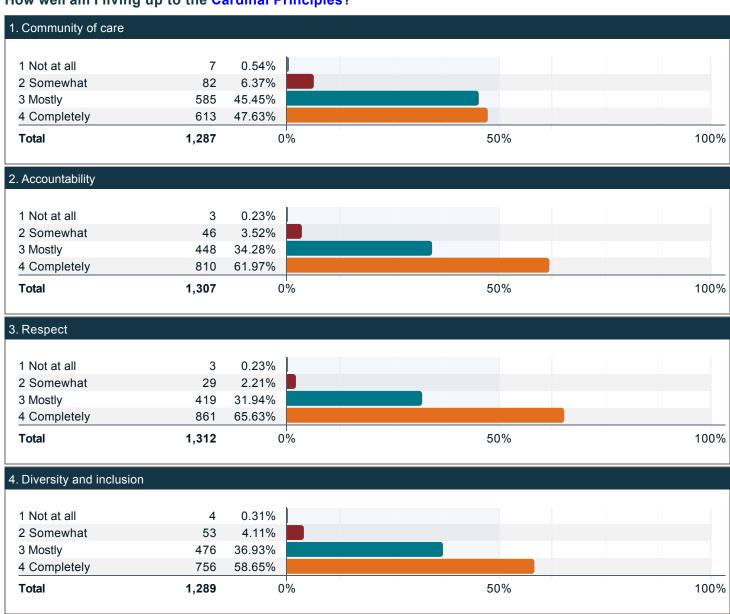


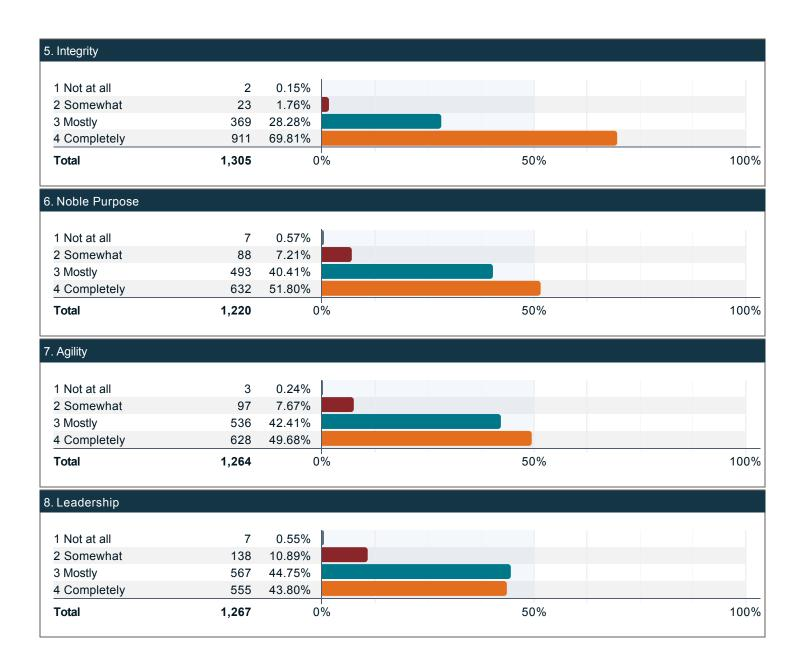
How well are your colleagues (other employees in your department/unit) living up to the Cardinal Principles?



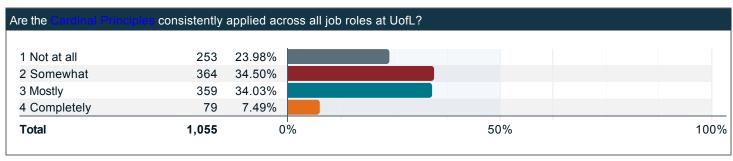


How well am I living up to the Cardinal Principles?

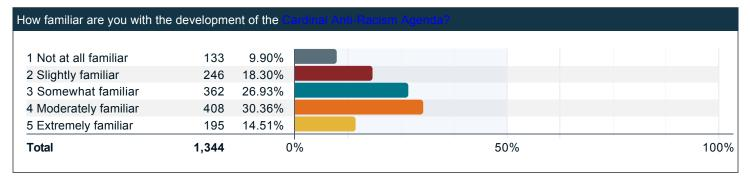




Are the Cardinal Principles consistently applied across all job roles at UofL?

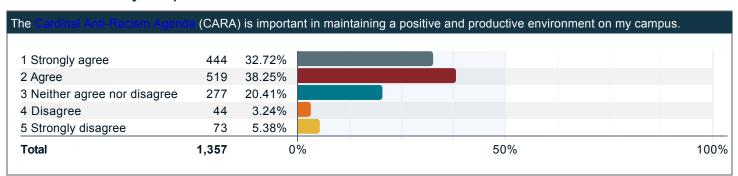


How familiar are you with the development of the Cardinal Anti-Racism Agenda?

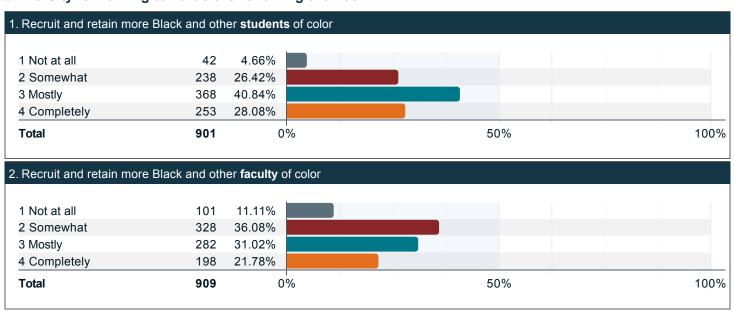


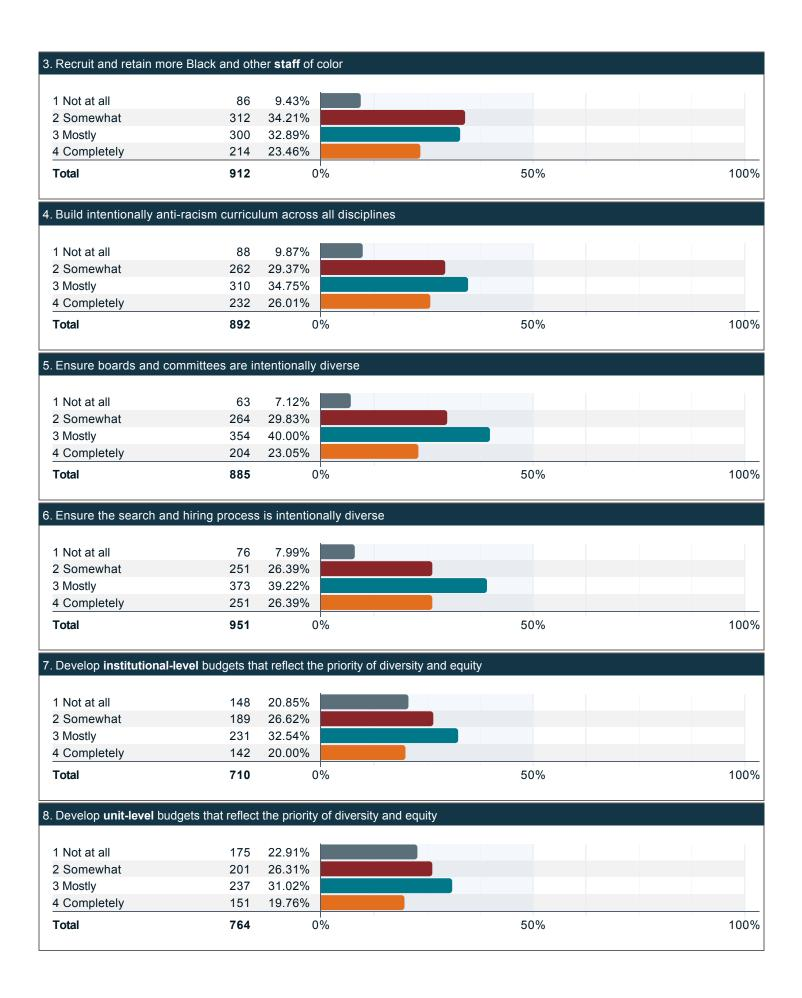
Note: Scale direction change below.

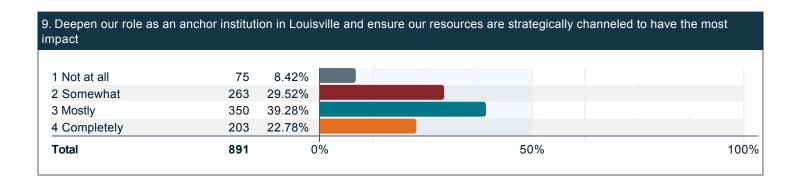
The Cardinal Anti-Racism Agenda (CARA) is important in maintaining a positive and productive environment on my campus.



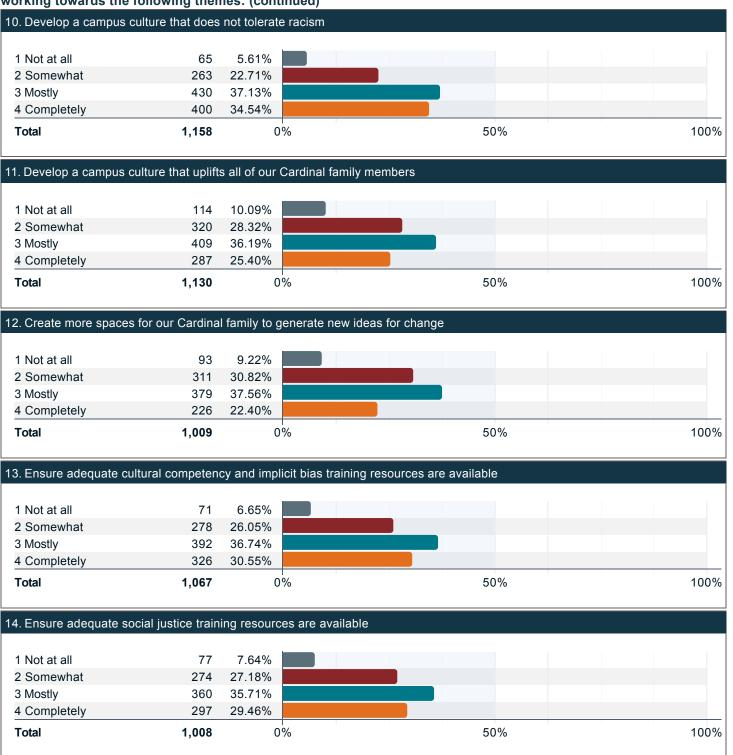
Although the Cardinal Anti-Racism Agenda (CARA) is still being developed, please rate how well the university is working towards the following themes:



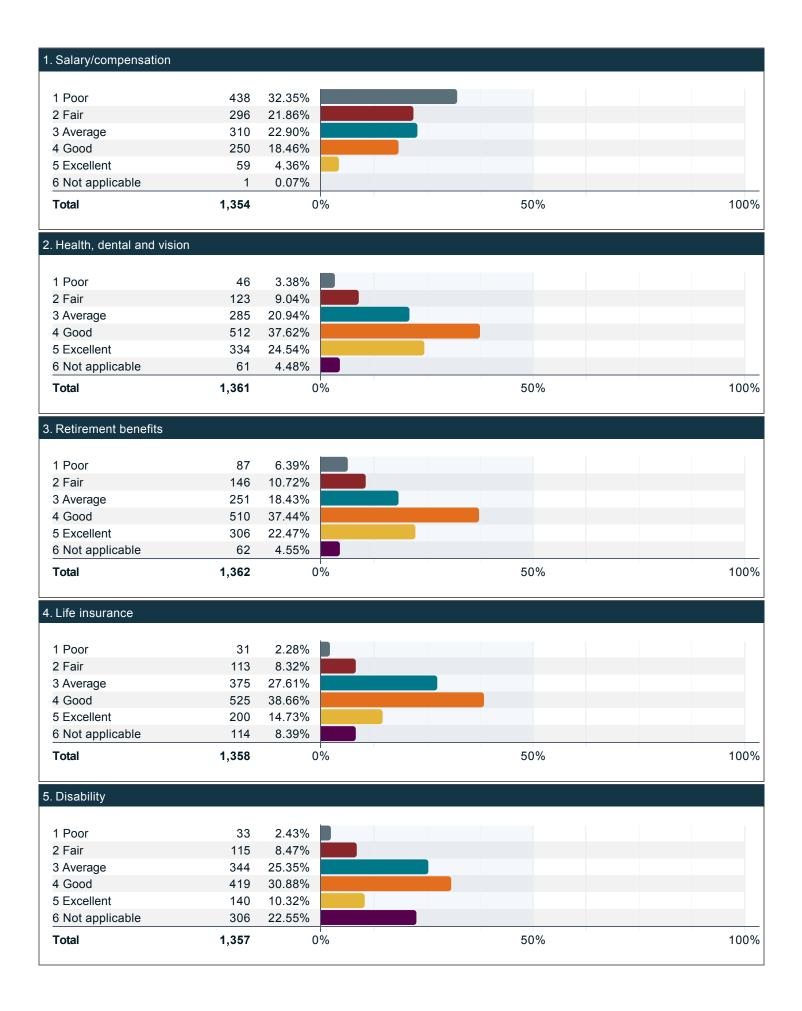


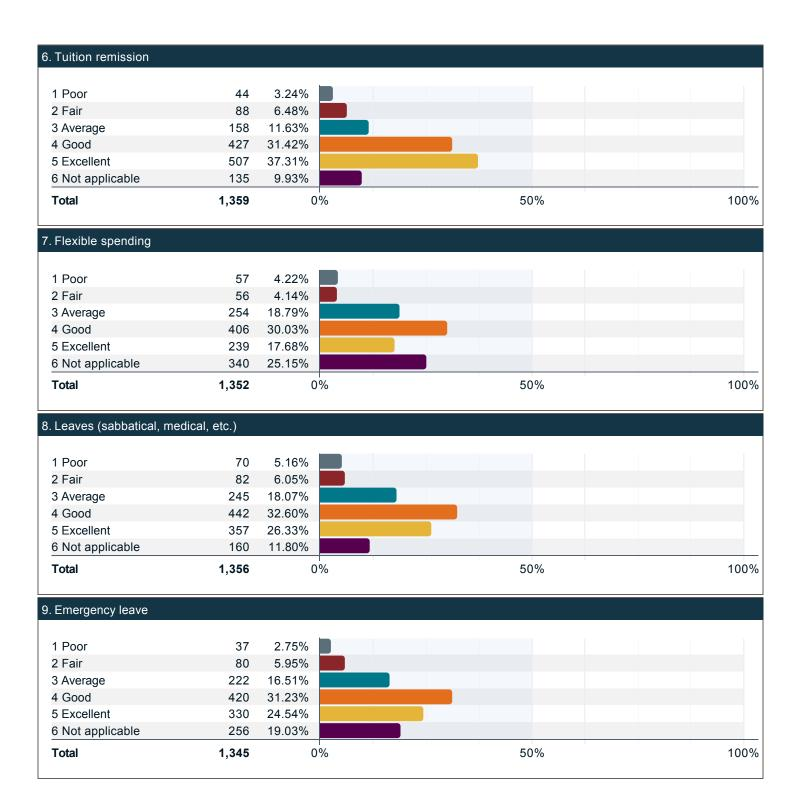


Although the Cardinal Anti-Racism Agenda (CARA) is still being developed, please rate how well the university is working towards the following themes: (continued)



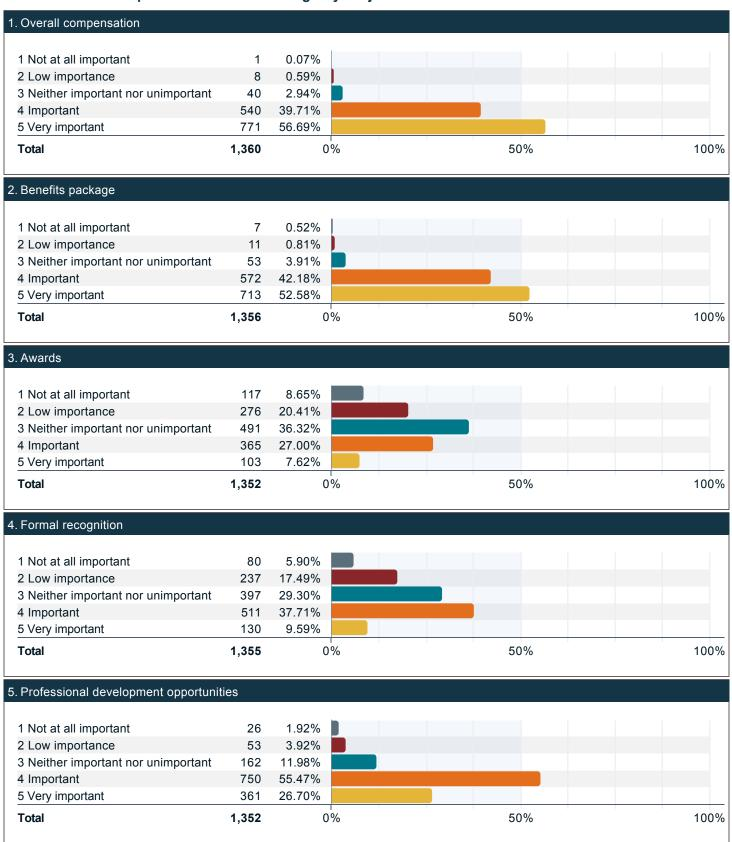
Please rate the following university benefits:

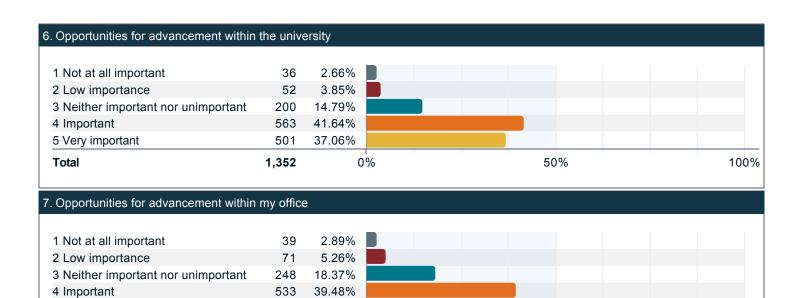




Please rate the following university benefits: (continued)

Rate the level of importance of the following to your job satisfaction:





459

1,350

34.00%

0%

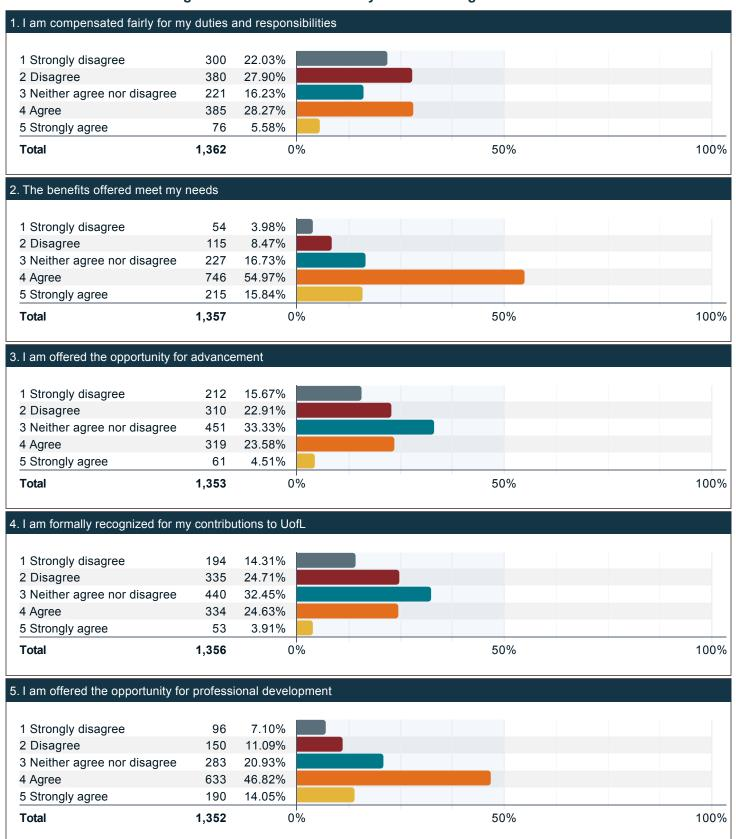
5 Very important

Total

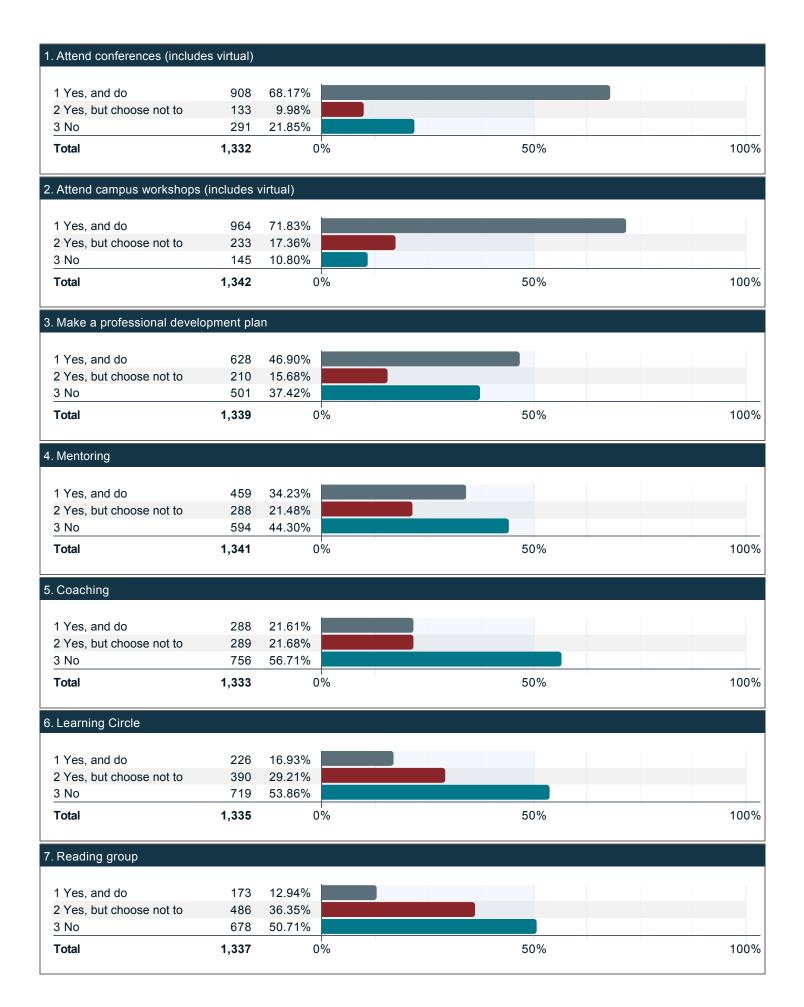
100%

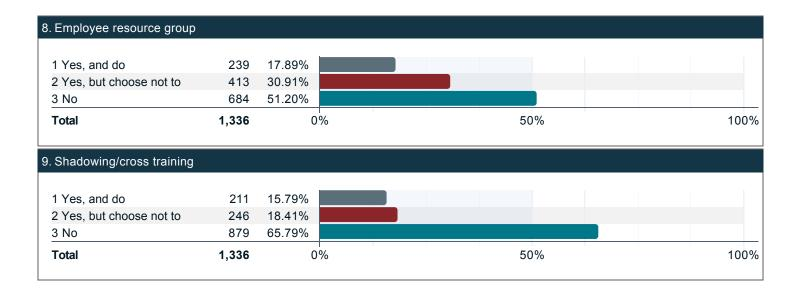
50%

Read each of the following statements and indicate your level of agreement.

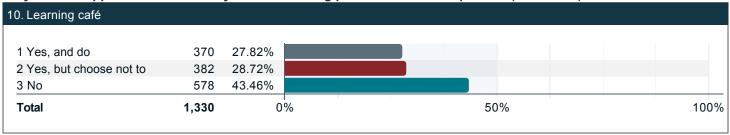


Do you have opportunities to do any of the following professional development?

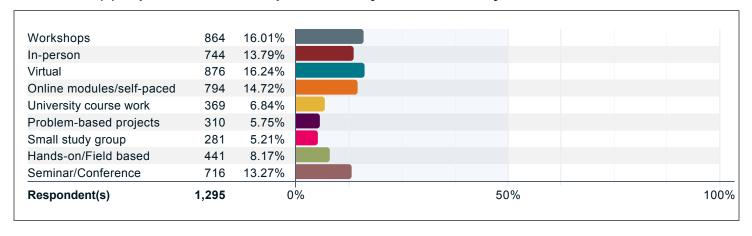




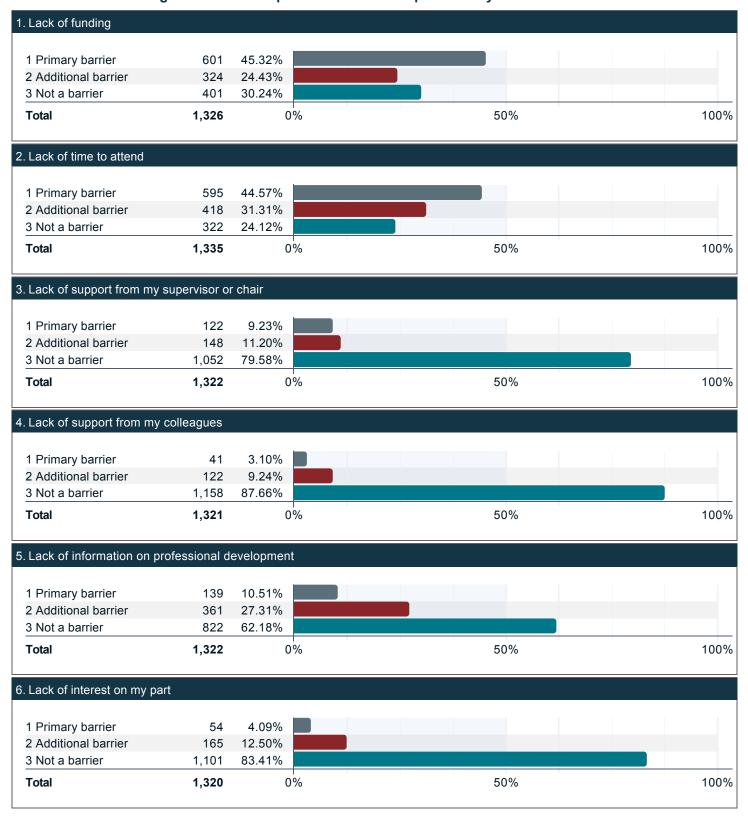
Do you have opportunities to do any of the following professional development? (continued)



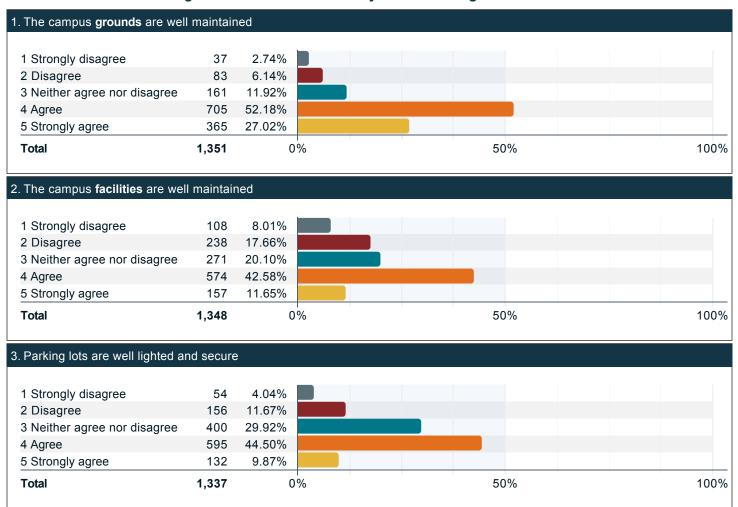
What format(s) of professional development delivery methods would you like at UofL?



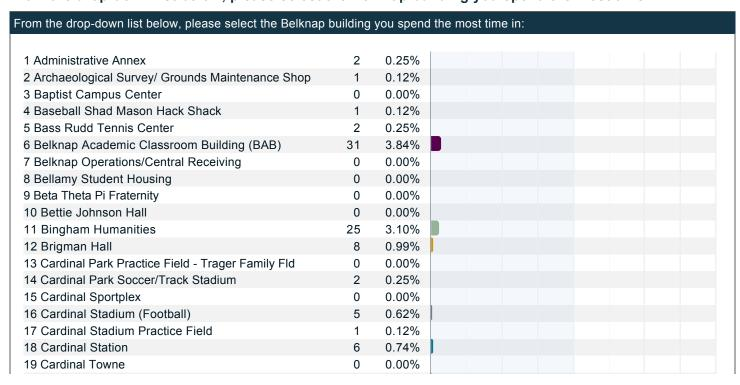
Which of the following are barriers to professional development for you?



Read each of the following statements and indicate your level of agreement.



From the drop-down list below, please select the Belknap building you spend the most time in:



20 Center for Urban & Feanemia Beasarch CUED	4	0.500/			
20 Center for Urban & Economic Research - CUER	4	0.50%			
21 Chemistry Building	11	1.36%			
22 Chi Omega Sorority	0	0.00%			
23 Child Development Center	1	0.12%			
24 Civil Engineering small bldg	0	0.00%			
25 College of Business - CBPA	64	7.93%			
26 College of Education - Porter Building	45	5.58%			
27 Community Park Dorm	0	0.00%			
28 Cultural Center	0	0.00%			
29 Davidson Hall	1	0.12%			
30 Delta Zeta Sorority	0	0.00%			
31 Dougherty Hall	1	0.12%			
32 Duthie Center	8	0.99%			
33 East Lee St KI Lumber	0	0.00%			
34 Ekstrom Library	62	7.68%			
35 Environmental Health & Safety Building - EHS	2	0.25%			
36 Environmental Protection Service Center	0	0.00%			
37 Ernst Hall	5	0.62%			
38 Facilities Building - Football Training Complex	0	0.00%			
39 Fairfax Building	24	2.97%			
40 Floyd Street Parking Garage	5	0.62%			
41 Ford Hall	4	0.50%			
42 Gardiner Hall	18	2.23%			
43 Gottschalk Hall	8	0.99%			
44 Grawemeyer Hall	22	2.73%			
45 Grounds Services	0	0.00%			
46 Honors House	0	0.00%			
47 Houchens Building	40	4.96%			
48 HPES/Studio Arts Building	5	0.62%			
49 Humana Gymnasium	0	0.00%			
50 Institute for International Development	0	0.00%			
51 Interfaith Center	0	0.00%			
52 International Center	5	0.62%			
53 Inventory Control/Stockroom	0	0.00%			
54 JB Speed	22	2.73%			
55 Johnston Scholar House	0	0.00%			
56 Jouett Hall	4	0.50%			
57 Kentucky Trailer	0	0.00%	J		
58 Kurz Hall	1	0.12%			
59 Kurz Visitors Center	0	0.00%			
60 LaCrosse Stadium	0	0.00%			
61 Lambda Chi Alpha Fraternity	0	0.00%			
62 Law School - Wyatt Hall	14	1.73%			
63 Lee Street Building	2	0.25%			
64 Life Sciences	16	1.98%			
65 Louisville Hall Dorm	0	0.00%			
66 Lutz Hall	12	1.49%			
67 Marshall Center	0	0.00%			
68 McCandless Hall - SPI 69 McDonald Soccer Field	2	0.25%			
	0	0.00%			
70 Mech/Elec Elec Trailor	0	0.00%			
71 Mech/Elec Office Trailor	0	0.00%			
72 Mechanical/Electrical Services	2	0.25%			
73 Miller Hall Dorm	0	0.00%			
74 Minardi Hall Dorm	0	0.00%			
75 MITC - Miller Information Technology Center	57	7.06%			

76 Music School	24	2.97%				
77 Natatorium	0	0.00%				
78 Natural Sciences	14	1.73%				
79 North Information Center	0	0.00%	•			
80 Northeast Services Building	1	0.12%				
81 Oppenheimer Hall	12	1.49%				
	0					
82 Paint Shop		0.00%				
83 Patrick Hughes Bldg North	0	0.00%				
84 Patrick Hughes Bldg Southeast	0	0.00%				
85 Patrick Hughes Bldg Southwest	0	0.00%				
86 Patrick Hughes Field	0	0.00%				
87 Patterson Baseball Stadium	0	0.00%				
88 Patterson Hall	4	0.50%				
89 Pavilion - Joe Kitchen Memorial Pavilion	0	0.00%				
90 Phi Kappa Tau Fraternity	0	0.00%				
91 Phoenix House	0	0.00%				
92 Planetarium	0	0.00%				
93 Playhouse	0	0.00%				
94 Red Barn	0	0.00%				
95 Sackett Hall	3	0.37%				
96 Schneider Hall	5	0.62%				
97 Scholar House - Building "A"	0	0.00%				
98 Scholar House - Building "B"	0	0.00%				
99 Scholar House - Building "C"	0	0.00%				
100 Scholar House - Building "D"	0	0.00%				
101 Scholar House - Building "E"	0	0.00%				
102 Scholar House - Offices	0	0.00%				
	20	2.48%				
103 Service Complex						
104 Shumaker Research Building	4	0.50%				
105 Sigma Chi Fraternity	0	0.00%				
106 Sigma Kappa Sorority	0	0.00%				
107 Sigma Phi Epsilon Fraternity	0	0.00%				
108 Soccer Stadium	0	0.00%				
109 Soccer Stadium Facility Building	2	0.25%				
110 Softball Field	0	0.00%				
111 Solvent Storage Bldg	0	0.00%				
112 Southern Kitchens	0	0.00%				
113 Speed Museum	0	0.00%				
114 Steam and Chilled Water Plant	0	0.00%				
115 Stevenson Hall	12	1.49%				
116 Strickler Hall	29	3.59%				
117 Student Activities Center (SAC)	56	6.94%				
118 Student Recreation Center (SRC)	1	0.12%				
119 GE Frist Build	0	0.00%				
120 Human Resources	7	0.87%				
121 The Clubhouse	0	0.00%				
122 The Nine	0	0.00%				
123 The Province Student Housing	0	0.00%				
124 The Retreat	0	0.00%				
125 The Ville Grill	0	0.00%				
126 Thornton's Academic Center for Excellence		0.740/				
	6	0.74%	,			
127 Threlkeld Hall Dorm	6 0	0.74%				
127 Threlkeld Hall Dorm	0	0.00%				
127 Threlkeld Hall Dorm 128 Throws Field	0 0	0.00% 0.00%				

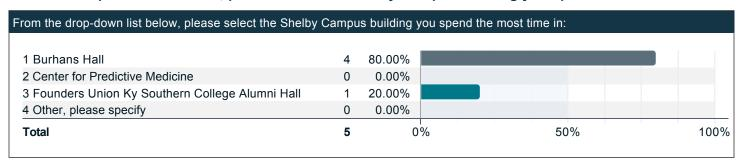
Total	807	0%	50%	100
141 MedCenter One Downtown	1	0.12%		
141 kueber center	1	0.12%		
141 I worry this questions takes away confidentiality	1	0.12%		
141 I am in all bldgs about the same	1	0.12%		
141 Grounds crew	1	0.12%		
141 Floyd Street Garage	1	0.12%		
141 Floyd St Parking Garage	1	0.12%		
141 Early Learning Campus	1	0.12%		
141 DEHS	1	0.12%		
141 College of Business Building	1	0.12%		
141 Broadcast Center	1	0.12%		
141 all over campus	1	0.12%		
141 all buildings/complex's	1	0.12%		
141 All	1	0.12%		
141 Wyatt Hall	1	0.12%		
141 Whole campus	1	0.12%		
141 West Lee St (Dismas House)	1	0.12%		
141 Urban Studies Institute	1	0.12%		
141 UPA	1	0.12%		
141 University Pointe	1	0.12%		
141 Stevenson Hall 141 transportation building	1	0.12%		
141 Stevenson Hall	1	0.12%		
141 Stream plant	1	0.12%		
141 Since I was hired I have been virtual	1	0.12%		
141 Refuse to Ariswer 141 several	1 1	0.12% 0.12%		
141 rather not say 141 Refuse to Answer	1	0.12%		
141 Police Station	1	0.12%		
141 Parking lot yellow	1	0.12%		
141 Parking Garage	1	0.12%		
141 Online teaching	1	0.12%		
141 not answering	1	0.12%		
141 No thanks	1	0.12%		
141 nearly all athletics buildings	1	0.12%		
141 N/a	2	0.25%		
140 Yum Center	1	0.12%		
139 West Information Center (Oval)	1	0.12%		
138 W.S. Speed	1	0.12%		
137 Vogt - CAE	8	0.99%		
136 UTA	0	0.00%		
135 UPDC	6	0.74%		
133 Unity Place Student Housing 134 University Club	3	0.37%		
	0	0.00%		

From the drop-down list below, please select the HSC building you spend the most time in:

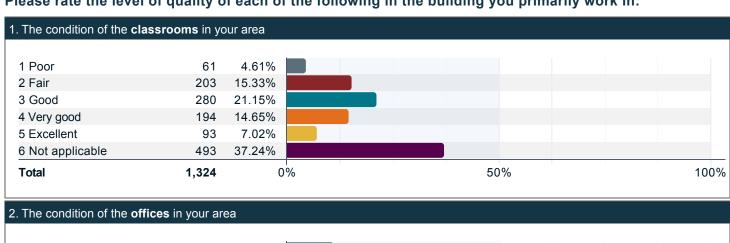
rom the drop-down list below, please select the HSC building you spend the	most tim	e in:			
1 620 Garage	1	0.22%			
2 A Building	21	4.71%			
3 Abell Administration Center	28	6.28%			
4 Abraham Flexner Outpatient Center (UofL Health-Jewish Hospital OCC)	3	0.67%			

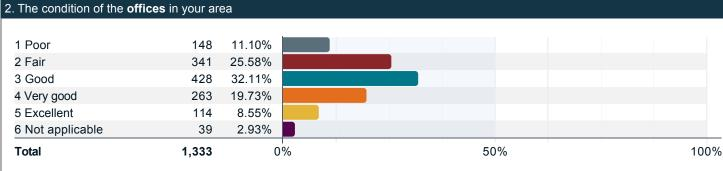
5 ACB (UofL Hospital Ambulatory Care)	33	7.40%	
6 Alliant Medical Pavilion	1	0.22%	
7 Ambulatory Surgery Center - Chestnut street	1	0.22%	
8 Autism Center	0	0.00%	
9 Baxter I	6	1.35%	
10 Baxter II	14	3.14%	
11 Brown Cancer Center	15	3.36%	
12 CCB (UofL Hospital Concentrated Care)	5	1.12%	
13 Chestnut Street Parking Garage	0	0.00%	
14 Children's Foundation Building	0	0.00%	
15 CII (Cardiovascular Innovation Institute)	8	1.79%	
16 CTR (Clinical and Translational Research Building)	33	7.40%	
17 Developmental Biology Building	0	0.00%	
18 Arthur Keeney House (Former Brown Foundation Building)	2	0.45%	
19 522 East Gray Street Building (Former Home of the Innocents bldg 2)	1	0.22%	
20 Frazier Rehab	15	3.36%	
21 HCOC (Health Care Outpatient Center)	11	2.47%	
22 HSC Exercise Facility	2	0.45%	
23 HSC Instructional Building (Health Sciences Building)	15	3.36%	
24 J.D. Nichols Campus (Atria)	8	1.79%	
25 KDP Building (Kidney Disease Building)	3	0.67%	
26 Kornhauser Library	11	2.47%	
27 Kosair Charities Pediatric Center	19	4.26%	
28 KY Lions Eye Building	3	0.67%	
29 Lampton Building (Ky One)	0	0.00%	
30 MDR (Medical Dental Research Building)	22	4.93%	
31 Med-Dent Apartments	2	0.45%	
32 Medical Center One	16	3.59%	
33 Myers Hall	0	0.00%	
34 Norton Children's Hospital (formerly Kosair)	10	2.24%	
35 Norton Medical Towers South	0	0.00%	
36 Nucleus iHub	1	0.22%	
37 PMOB (Novak Center for Children's Health)	1	0.22%	
38 RRC (Research Resources Center)	0	0.00%	
39 School of Dentistry	65	14.57%	
40 School of Nursing	21	4.71%	
41 School of Public Health and Information Sciences	22	4.71%	
42 ULH Institutional Services - Parking			
ü	0	0.00%	
43 UofL Health - Jewish Hospital	12	2.69%	
44 .	1	0.22%	
44 All	1	0.22%	
44 All Buildings at HSC	1	0.22%	
44 brown cancer center	1	0.22%	
44 do not wish to answer this	1	0.22%	
44 I refuse to answer this question	1	0.22%	
44 Main Hospital	1	0.22%	
44 Medcenter One	1	0.22%	
44 Norton Childrens – Stonestreet	1	0.22%	
44 Trager Institute	1	0.22%	
44 U of L hospital area	1	0.22%	
44 UL Hospital	1	0.22%	
44 University Hospital	1	0.22%	
44 UofL Health – University Hospital	1	0.22%	
44 UofL Hospital	1	0.22%	

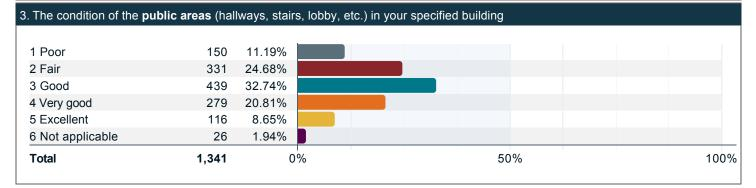
From the drop-down list below, please select the Shelby Campus building you spend the most time in:

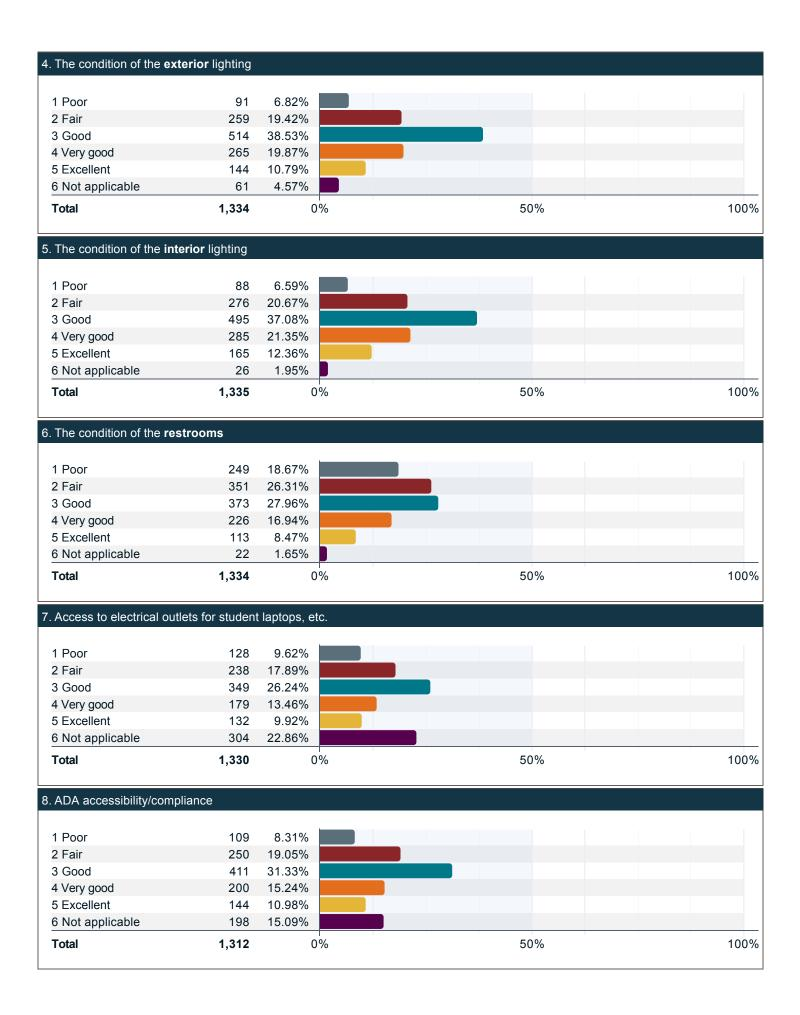


Please rate the level of quality of each of the following in the building you primarily work in:

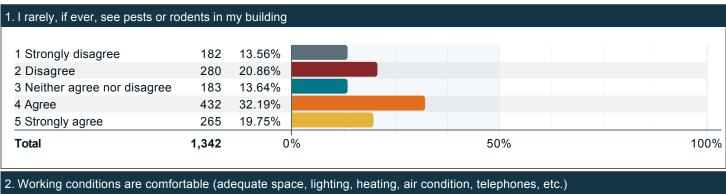


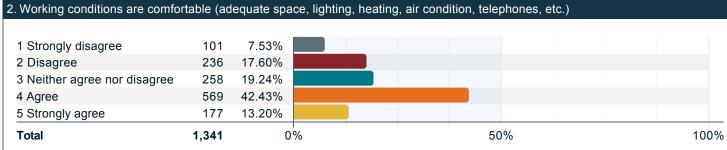


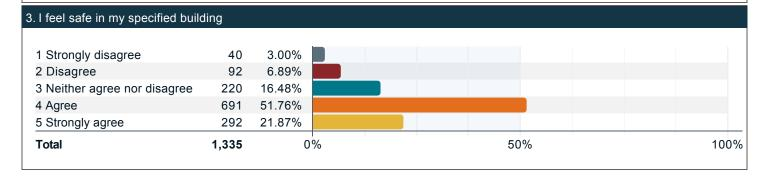




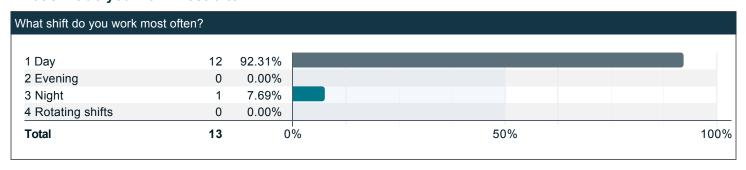
Read each of the following statements and indicate your level of agreement.



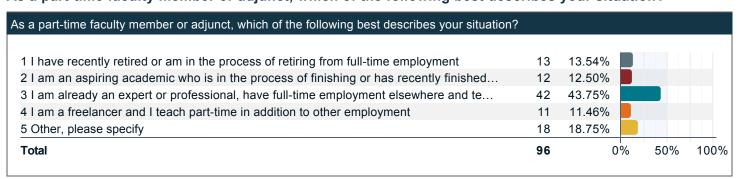




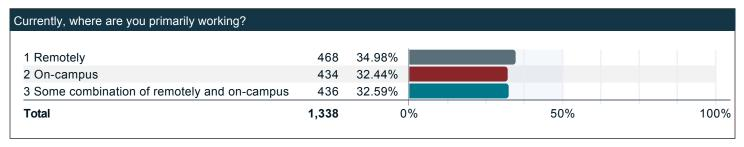
What shift do you work most often?



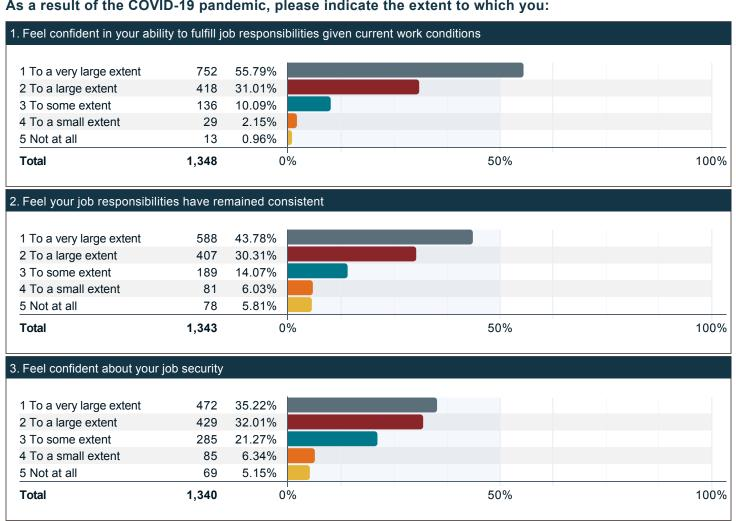
As a part-time faculty member or adjunct, which of the following best describes your situation?



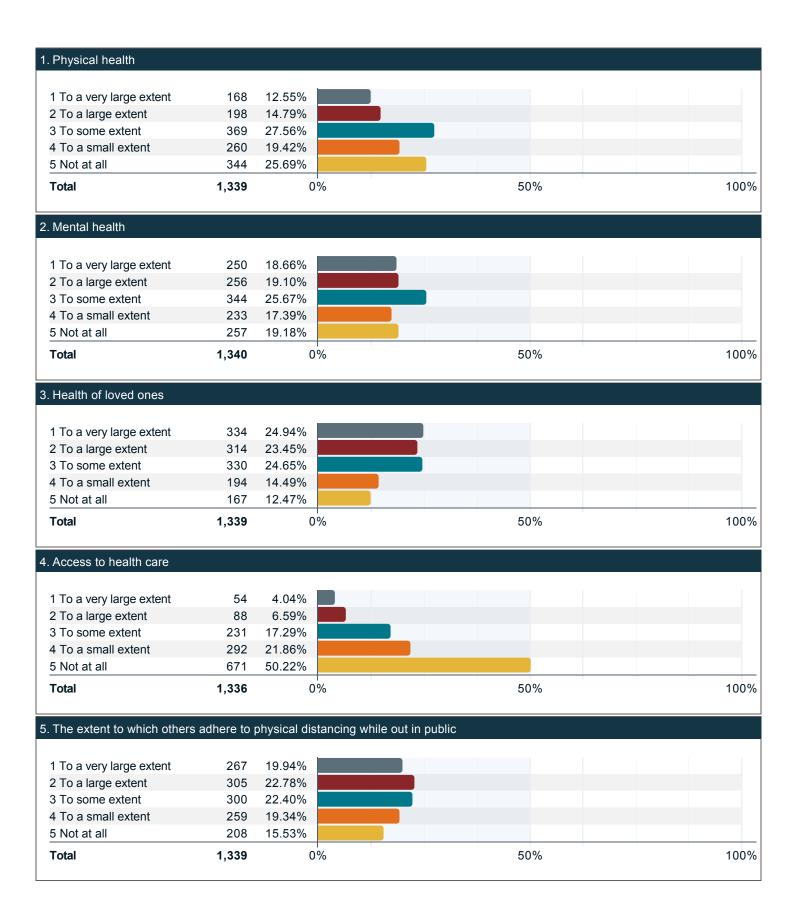
Currently, where are you primarily working?

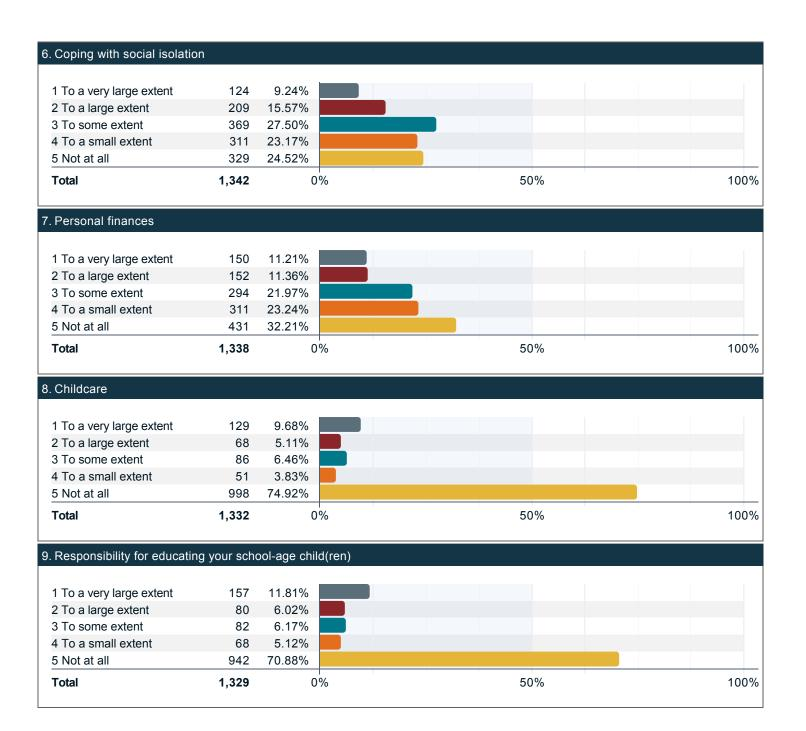


As a result of the COVID-19 pandemic, please indicate the extent to which you:



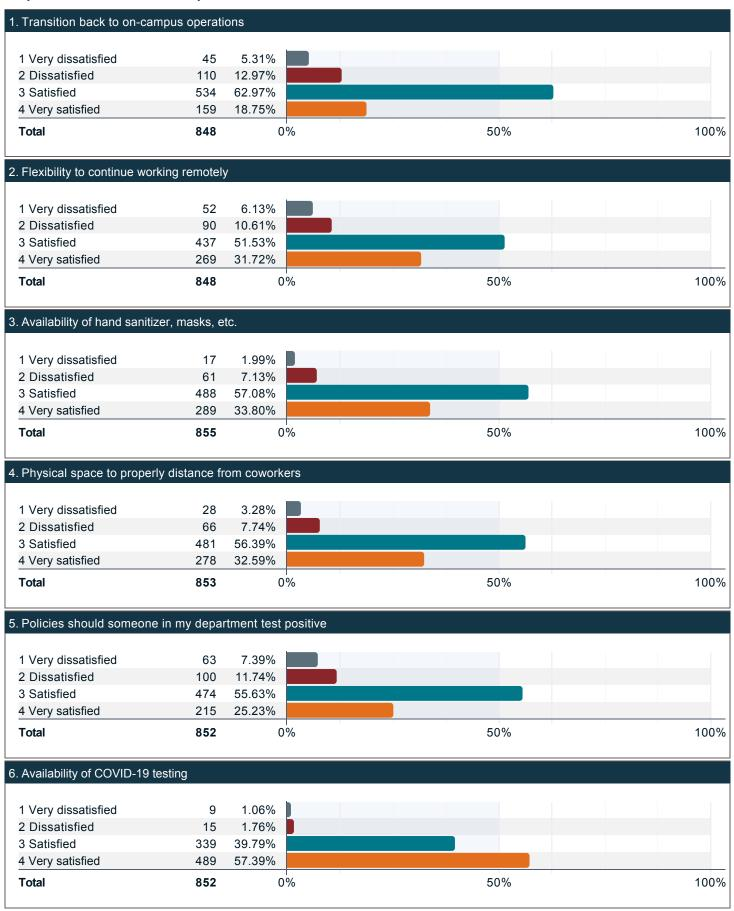
Rate the extent to which each of the following has been a source of stress for you during the COVID-19 pandemic:



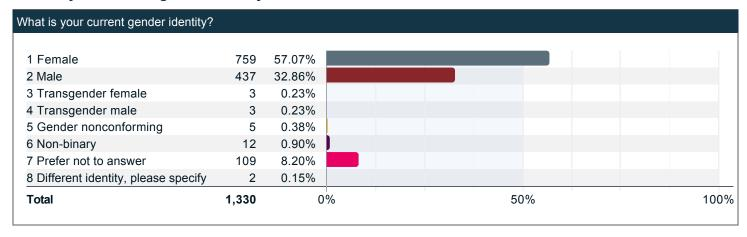


Rate the extent to which each of the following has been a source of stress for you during the COVID-19 pandemic: (continued)

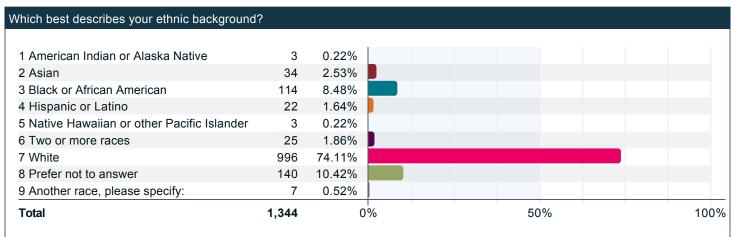
With UofL's current in-person operations, to what extent are you satisfied with the following institutional responses to the COVID-19 pandemic?



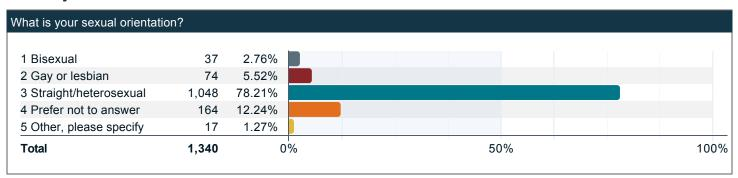
What is your current gender identity?



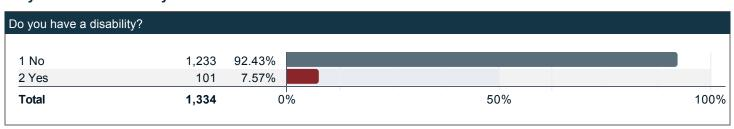
Which best describes your ethnic background?



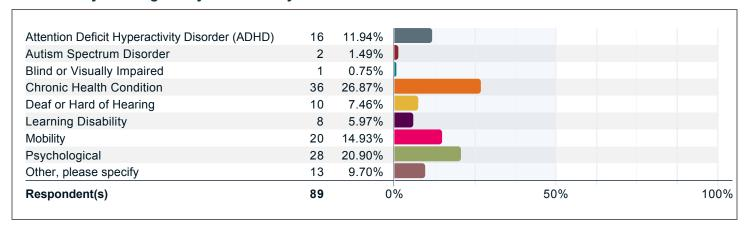
What is your sexual orientation?




Do you have a disability?



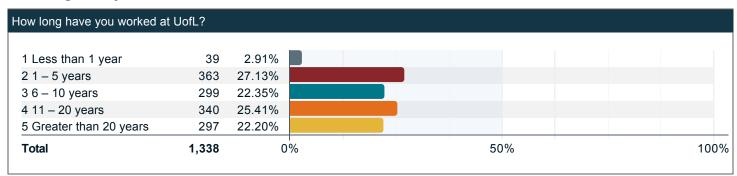
How would you categorize your disability or disabilities?



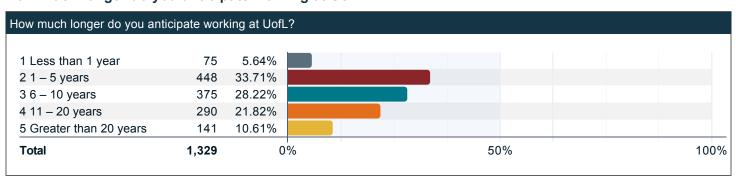
Are you a veteran or currently serving in the military?



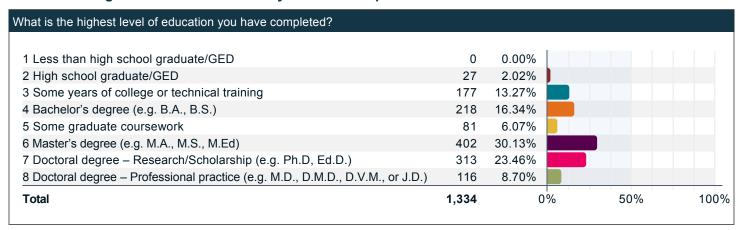
How long have you worked at UofL?



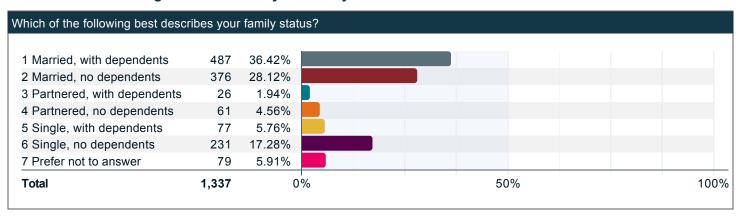
How much longer do you anticipate working at UofL?



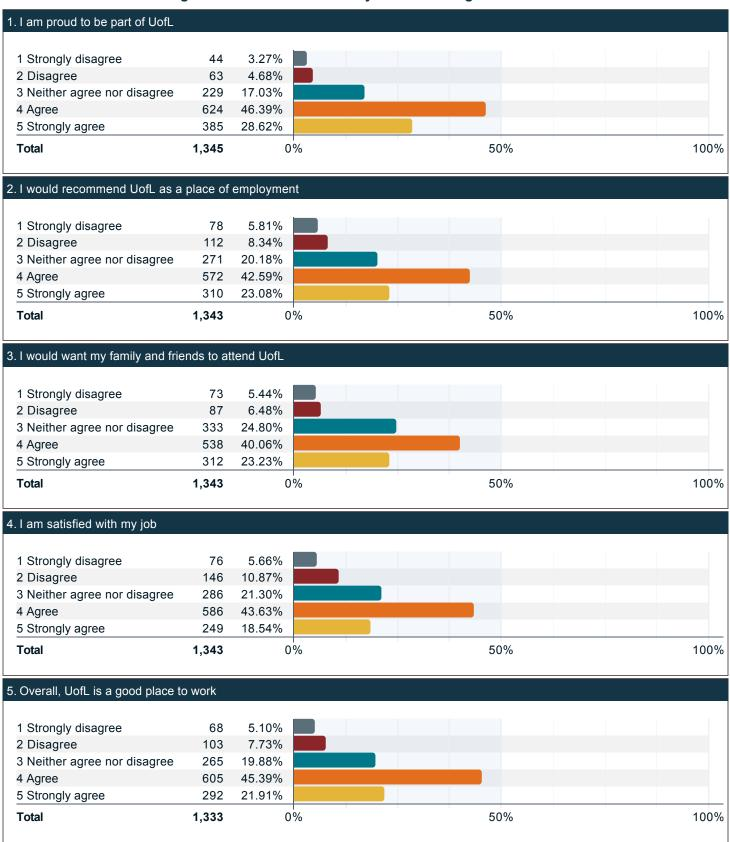
What is the highest level of education you have completed?



Which of the following best describes your family status?



Read each of the following statements and indicate your level of agreement.



Overall, how satisfied are you with the climate at UofL?

