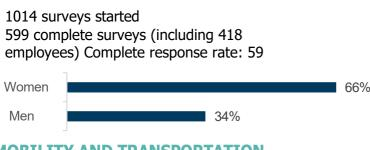
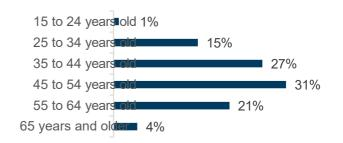
# **UNIVERSITY OF MONTREAL** (employee version) **Customized report - ARTM**



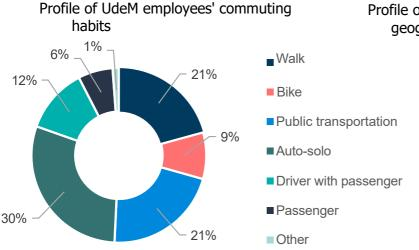
The objective of the Mobility Outlook Survey is to draw a portrait of new travel habits in the context of the gradual return to school and work, as well as the pursuit of telecommuting for many workers in the Montréal metropolitan region. This first in a series of surveys will also allow us to follow the evolution of the modes of transportation used by citizens, whether by car, by public transit, by bicycle or on foot. To thank you for your participation in the survey, the ARTM, in collaboration with the Metropolitan Transportation Management Centres (MTCs), is offering you a personalized report on the mobility profile of the respondents in your organization, as well as a series of possible actions to consider. In the fall of 2021, your organization has not indicated that it has a return-to-work/study policy, so we hope this report helps you move forward with that process. This report represents a snapshot of respondents only. For a more accurate picture of your organization, please contact your DMC.

# **PROFILE OF RESPONDENTS**

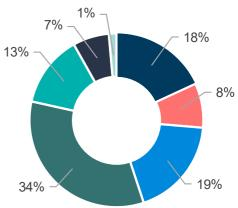




### MOBILITY AND TRANSPORTATION



# Profile of the travel habits of employees in the geographic region where UdeM is located



# Commuting and telecommuting

Employees in your organization report traveling to work an average of 2.4 days per week, and telecommuting an average of 2.3 days per week. 51% live in the same area as their workplace.

#### **AUTO**

- 80% of respondents live in a household with at least one car (of which 4% are plug-in hybrids and 5% are fully electric)
- 33% of respondents used their car to get to work on the day of the survey
- 12% use Communauto
- 1% work on the road (e.g. driver, inspector, police officer, etc.)

### **PUBLIC TRANSPORT**

- 32% of respondents have a monthly TC pass
- 45% of respondents used CT to get to work on the survey day

# **ACTIVE TRANSPORTATION**

- 72% of respondents own at least one bicycle (of which 2% own at least one electric bicycle)
- 10% of respondents have a BIXI subscription
- 13% used a bicycle to get to work on the survey day
- 10% used walking to get to work on the survey day







### SOME COURSES OF ACTION RECOMMENDED BY THE CGD

# ACTIVE TRANSPORTATION

- ✓ Offer benefits to your employees who walk or bike
- ✓ Join the 70+ employers who encourage their employees to use bicycles through the <u>BIXI for Business program!</u>
- Optimize your site and premises for the needs of walkers, cyclists and runners

#### **PUBLIC TRANSPORT**

- ✓ Join the 500+ employers who encourage their employees to use public transit through the OPUS & Co. and OPUS + company programs!
- ✓ Inform and educate staff about alternatives to driving alone

#### **AUTO**

- ✓ Develop a sustainable business travel program
- Encourage car sharing for business trips with the Communauto for Business program!
- ✓ Implement a carpooling program
- ✓ Optimize your parking management

#### REDUCE TRAVEL

- ✓ Anticipate returning to the office in a hybrid work model
- ✓ Adjust work schedules to meet employee needs
- ✓ Encourage the use of sustainable modes for face-to-face days

# **TAKE ACTION BY CONTACTING YOUR CGD!**

Contact: info@cgd-metropolitain.com

The Centres de gestion des déplacements (CGD) of the metropolitan region, the Laurentians, Lanaudière and Montérégie offer consulting expertise in sustainable mobility and solutions to reduce the use of solo cars.

#### TRAVEL MANAGEMENT PLAN

It is a complete and continuous process that allows you to target, with the help of a detailed diagnosis, the most appropriate solutions for the different contexts of your organization.



# CONSULTING EXPERTISE IN SUSTAINABLE MOBILITY

- Travel Management Plan (TMP)
- Mapping, survey and GHG calculations
- Eco-responsible parking
- Help with financing

# **CORPORATE PRODUCTS**

- Corporate subscriptions
- Mobility Passport
- Carpooling platform

# **PROMOTION AND AWARENESS**

- · Activities and events
- Kiosks and conferences
- Leaders in Sustainable Mobility Awards
- Solo Car Free Challenge
- ✓ Facilitate the recruitment and retention of your employees
- ✓ Reduce your greenhouse gas emissions
- ✓ Affirm your social responsibility and your commitment to sustainable development
- ✓ Improve the well-being and productivity of your employees

Adapted services to your needs

Visit the <u>site!</u>







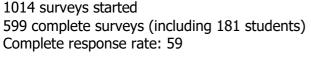
https://www.cgd-metropolitain.com/

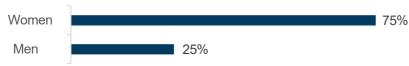
# UNIVERSITY OF MONTREAL (student version) Customized report - ARTM

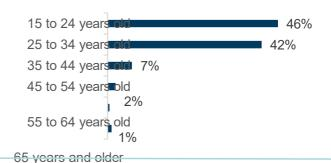


The objective of the Mobility Outlook Survey is to draw a portrait of new travel habits in the context of the gradual return to school and work, as well as the pursuit of telecommuting for many workers in the Montréal metropolitan region. This first in a series of surveys will also allow us to follow the evolution of the modes of transportation used by citizens, whether by car, by public transit, by bicycle or on foot. To thank you for your participation in the survey, the ARTM, in collaboration with the Metropolitan Transportation Management Centres (MTCs), is offering you a personalized report on the mobility profile of the respondents in your organization, as well as a series of possible actions to consider. In the fall of 2021, your organization has not indicated that it has a return-to-work/study policy, so we hope this report helps you move forward with that process. This report represents a snapshot of respondents only. For a more accurate picture of your organization, please contact your DMC.

# **PROFILE OF RESPONDENTS**



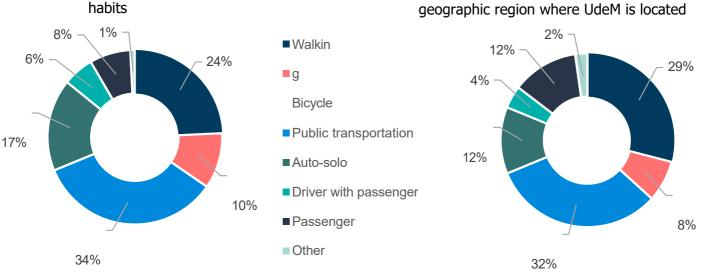




# **MOBILITY AND TRANSPORTATION**

Profile of UdeM students' travel

# Profile of the travel habits of students in the geographic region where UdeM is located



# **Commuting**

Your students report traveling to study an average of 2.8 days per week. 70% live in the same area as in the their place of study.

# **AUTO**

- 65% of respondents live in a household with at least one car (of which 2% are plug-in hybrids and 6% are fully electric)
- 20% of respondents used the car to get to the university on the day of the survey
- 7% use Communauto

# **PUBLIC TRANSPORT**

- 61% of respondents have a monthly TC pass
- 55% of respondents used the CT to go to university on the day of the survey

# **ACTIVE TRANSPORTATION**

- 55% of respondents own at least one bicycle (of which 1% own at least one electric bicycle)
- 8% of respondents have a BIXI subscription
- 13% used the bicycle to go to the university on the day of the survey
- 16% used walking to get to the university on the survey day









### SOME COURSES OF ACTION RECOMMENDED BY THE CGD

# ACTIVE TRANSPORTATION

- ✓ Offer benefits to your employees who walk or bike
- ✓ Join the 70+ employers who encourage their employees to use bicycles through the <u>BIXI for Business program!</u>
- Optimize your site and premises for the needs of walkers, cyclists and runners

#### **PUBLIC TRANSPORT**

- ✓ Join the 500+ employers who encourage their employees to use public transit through the OPUS & Co. and OPUS + company programs!
- ✓ Inform and educate staff about alternatives to driving alone

#### **AUTO**

- ✓ Develop a sustainable business travel program
- Encourage car sharing for business trips with the Communauto for Business program!
- ✓ Implement a carpooling program
- ✓ Optimize your parking management

### **REDUCE TRAVEL**

- ✓ Anticipate returning to the office in a hybrid work model
- ✓ Adjust work schedules to meet employee needs
- ✓ Encourage the use of sustainable modes for face-to-face days

# TAKE ACTION BY CONTACTING YOUR CGD!

Contact: info@cgd-metropolitain.com

The Centres de gestion des déplacements (CGD) of the metropolitan region, the Laurentians, Lanaudière and Montérégie offer consulting expertise in sustainable mobility and solutions to reduce the use of solo cars.

#### TRAVEL MANAGEMENT PLAN

It is a complete and continuous process that allows you to target, with the help of a detailed diagnosis, the most appropriate solutions for the different contexts of your organization.



# CONSULTING EXPERTISE IN SUSTAINABLE MOBILITY

- Travel Management Plan (TMP)
- Mapping, survey and GHG calculations
- Eco-responsible parking
- Help with financing

# **CORPORATE PRODUCTS**

- Corporate subscriptions
- Mobility Passport
- Carpooling platform

### **PROMOTION AND AWARENESS**

- · Activities and events
- Kiosks and conferences
- · Leaders in Sustainable Mobility Awards
- Solo Car Free Challenge
- ✓ Facilitate the recruitment and retention of your employees
- ✓ Reduce your greenhouse gas emissions
- ✓ Affirm your social responsibility and your commitment to sustainable development
- ✓ Improve the well-being and productivity of your employees

Adapted services to your needs

Visit the site!





https://www.cgd-metropolitain.com/